
1950 UNITED STATES CENSUS OF HOUSING

U.S. DEPARTMENT OF COMMERCE - BUREAU OF THE CENSUS



AUSTIN, TEX.

BLOCK STATISTICS

U. S. CENSUS OF HOUSING: 1950

Volume

- I General Characteristics
- II Nonfarm Housing Characteristics
- III Farm Housing Characteristics
- IV Residential Financing
 - V Block Statistics

Housing statistics for census tracts are to be included in the Population reports on census tracts.

U. S. CENSUS OF POPULATION: 1950

Volume


- I Number of Inhabitants
- II Characteristics of the Population

Succeeding volumes will cover the following subjects:

Census Tracts, Nativity and Parentage, Nonwhite Population by Race, Persons of Spanish Surname, Institutional Population, Differential Fertility, Labor Force Characteristics, Occupation, Industry, Income, Internal Migration, Education, Characteristics of Families and Households.

UNITED STATES CENSUS of HOUSING: 1950
U.S. DEPARTMENT OF COMMERCE
CHARLES SAWYER, Secretary

BUREAU OF THE CENSUS
ROY V. PEEL, Director



BLOCK STATISTICS

AUSTIN TEXAS

Prepared under the supervision of Howard G. Brunsman, Chief Population and Housing Division

1950 HOUSING CENSUS REPORT
VOLUME V, PART 12

UNITED STATES GOVERNMENT PRINTING OFFICE 1952

BLOCKS · CENSUS TRACTS



BUREAU OF THE CENSUS

ROY V. PEEL, Director

A. Ross Eckler, Deputy Director

Howard C. Grieves, Assistant Director

Conrad Taeuber, Assistant Director

Morris H. Hansen, Assistant Director for Statistical Standards

Robert Y. Phillips, Assistant Director for Operations

Calvert L. Dedrick, Coordinator, International Statistics

Frank R. Wilson, Information Assistant to the Director

Population and Housing Division-

HOWARD G. BRUNSMAN, Chief WAYNE F. DAUGHERTY, Assistant Chief for Housing ROBERT B. VOIGHT, Assistant Chief for Operations HENRY S. SHRYOCK, Jr., Assistant Chief for Population EDWIN D. GOLDFIELD, Program Coordinator

Quality and Equipment Statistics—Robert C. Hamer, Chief Inventory Statistics—Carl A. S. Coan, Chief Developmental Programs—J. Hugh Rose, Chief Residential Financing—Junia H. Honnold, Chief Territories and Possessions—Joel Williams, Chief Statistical Sampling—Joseph Steinberg, Chief Statistical Procedure—Morton A. Meyer, Chief Processing Operations—Milton D. Lieberman, Chief

Administrative Service Division—Walter L. Kehres, Chief Agriculture Division—Ray Hurley, Chief Budget Officer—Charles H. Alexander
Business Division—Harvey Kailin, Acting Chief Field Division—Lowell T. Galt, Chief
Foreign Trade Division—J. Edward Ely, Chief
Geography Division—Clarence E. Bayschelet, Chief
Governments Division—Allen D. Manvel, Chief
Industry Division—Maxwell R. Conklin, Chief
Machine Tabulation Division—C. F. Van Aken, Chief
Personnel Division—Helen D. Almon, Chief

SUGGESTED IDENTIFICATION

U. S. Bureau of the Census. U. S. Census of Housing: 1950. Vol. V, Block Statistics, Part 12.
 U. S. Government Printing Office, Washington, D. C. 1952

For sale by the Superintendent of Documents, U. S. Government Printing Office, Washington 25, D. C., or any of the Field Offices of the Department of Commerce - Price 20 cents

PREFACE

This report presents statistics on characteristics of dwelling units by blocks for the city. The tabulations are based on data from the 1950 Census of Housing, taken as of April 1, 1950. Authorization for the 1950 Census of Housing as part of the Seventeenth Decennial Census was provided by the Housing Act of 1949, approved July 15, 1949.

The major portion of the information compiled from the 1950 Census of Housing appears in Volume I, General Characteristics; Volume II, Nonfarm Housing Characteristics; Volume IV, Residential Financing; and Volume V, Block Statistics. Volume V consists of separate reports, issued as bulletins for each of the 209 cities which in 1940 or in a subsequent census had a population of 50,000 or more. These reports will not be bound into a single publication.

The subjects covered in both the 1950 and 1940 reports on characteristics of dwelling units by blocks are substantially similar.

This report was prepared under the direction of Howard G. Brunsman, Chief, Population and Housing Division, and Wayne F. Daugherty, Assistant Chief for Housing. Robert, C. Hamer, Chief, Quality and Equipment Statistics Section, was in charge of coordinating the content and the format of the report with assistance from Carl A. S. Coan, Chief, Inventory Statistics Section; Floyd D. McNaughton, Chief, Equipment and Facilities Unit; Beulah Washabaugh, Chief, Tenure and Vacancy Unit; and Walter A. Hines. The compilation of the statistics was under the supervision of Robert B. Voight, Assistant Chief for Operations.

The collection of the information on which these statistics are based was under the supervision of Lowell T. Galt, Chief, Field Division. The geographic work, including the assignment of all block numbers and the preparation of maps, was under the supervision of Clarence E. Batschelet, Chief, Geography Division. The data were tabulated under the supervision of C. F. Van Aken, Chief, Machine Tabulation Division.

March 1952.

AUSTIN, TEXAS

CONTENTS

INTRODUCTION

General Related reports Census tracts	Condition and plumbing facilities	
Use of data	1 Color of occupants	. 2 . 2 . 2 . 2
Occupancy and tenure	TABLES	
Table 2.—Characteristics of housing by census tracts: 1950	s: 1950	Page 3 3

Map of city, by blocks, appears following last page of tables.

VΙ

BLOCK STATISTICS

INTRODUCTION

GENERAL

Volume V of the Reports on Housing consists of a separate report for each of the 209 cities which in 1940, or in a subsequent census prior to 1950, had a population of 50,000 or more. Each report presents for the city, by blocks, tabulations for a limited number of subjects obtained in the Census of Housing. The subjects in these reports are similar to those in the block statisthe supplements to Volume I of the reports of the 1940 Census of Housing. The subjects in this report present the number of dwelling units classified by occupancy and tenure, condition and plumbing facilities, persons per room, color of occupants, average contract monthly rent of renter-occupied and selected vacant units, and the average value of one-dwelling-unit owner-occupied ind selected vacant structures. In table 1, the statistics for these subjects are summarized for the city. Table 2 contains the statistics for census tracts. In table 3, the data are presented by blocks within census tracts. Maps identifying the location of mch block and the census tract boundaries are a part of this

Related reports.—Related statistics for this city are contained in the Reports on Housing, Volume I, General Characteristics; and in the Reports on Population, Volume I, Number of Inhabitants, and Volume II, Characteristics of the Population.

The Reports on Housing for each State in Volume I present data on the characteristics of dwelling units for the State by tesidence (urban, rural nonfarm, and rural farm), for standard metropolitan areas, urbanized areas, counties, for urban places, places of 1,000 to 2,500 inhabitants, and rural-nonfarm and rural-farm dwelling units for each county. Each report includes the following subjects: occupancy, tenure, race of occupants, type of structure, year built, condition and plumbing facilities, water supply, toilet and bathing facilities, number of rooms, number of persons, persons per room, electric lighting, heating equipment, heating and cooking fuels, refrigeration equipment, kitchen sink, radio, television, and, for nonfarm units, the contract monthly rent, gross monthly rent, and value of one-dwelling-unit structures.

Volume I of the Reports on Population shows the 1950 population of each county and of each minor civil division within the county. It also contains figures for each incorporated place, for each unincorporated place with 1,000 or more inhabitants, and for incorporated places of 5,000 or more by wards. A special series of tables presents data for each urbanized area giving the incorporated places and portions of minor civil divisions within it.

Volume II of the 1950 Population Reports contains statistics on the general characteristics of the population. Chapter A of this volume repeats the figures on number of inhabitants as shown in Volume I; Chapter B presents demographic, economic, and social characteristics of the population; and Chapter C gives more detailed cross-classifications for States and large cities and standard metropolitan areas.

Census tracts.—Census tracts are small areas into which certain large cities have been subdivided for statistical and local administrative purposes. In most cases the tracts are permanently established, so that comparison may be made from census to census. The boundaries of tracts are established so as to include approximately equal numbers of inhabitants or equal areas; and each tract is designed to represent an area that is fairly

homogeneous in population characteristics. Although the tracted areas of some cities extend into the suburbs, the data shown in this report are restricted to the tracts within the corporate limits of the city.

Use of data.—The tabulation of housing characteristics for areas as small as city blocks provides descriptive material of considerable value for technical studies of housing in the city. The statistics will be useful in compiling totals for special types of areas that may be defined to meet the requirements of individual investigators. Users of the data should bear in mind that in practically all cases the data for a given block represent the work of only one enumerator. Consequently, housing characteristics for blocks are subject to a wider margin of error than is to be expected in the figures for tracts or wards which represent returns made by a number of enumerators. Misinterpretation of instructions by one enumerator may cause a significant bias in the statistics for a block even though it may have a negligible effect upon the figures for larger areas. In particular, the enumeration of "condition" depended to a considerable extent upon the judgment of the individual enumerator. Also, failure to indicate the correct block number for a significant number of dwelling units may introduce errors into the block data.

Comparability with 1940 Housing Census data.—In the 1940 Census of Housing, reports entitled "Block Statistics" were issued as supplements to the first series of Housing bulletins. These supplements consisted of separate reports for each of the 191 cities which had 50,000 inhabitants or more in 1930.

In the 1950 reports, the block numbers used are different, in most cases, from those used in the 1940 reports. Therefore, to compare 1940 and 1950 data for a given block, it is necessary to locate the block on the maps to obtain the corresponding 1940 and 1950 block numbers.

The subjects in both the 1940 and 1950 reports are substantially similar. However, data on number of structures, year built, and mortgage status have been omitted from the 1950 report. Furthermore, in the 1940 reports average contract or estimated monthly rent was reported for all dwelling units while in 1950 average contract monthly rent is reported for some, and average value for other, dwelling units.

DEFINITIONS AND EXPLANATIONS

More detailed and complete definitions are presented in Volume I of the Housing Reports.

Dwelling unit.—In general, a dwelling unit is a group of rooms or a single room, occupied or intended for occupancy as separate living quarters, by a family or other group of persons living together or by a person living alone.

A group of rooms, occupied or intended for occupancy as separate living quarters, is a dwelling unit if it has separate cooking equipment or a separate entrance. A single room, occupied or intended for occupancy as separate living quarters, is a dwelling unit if it has separate cooking equipment or if it constitutes the only living quarters in the structure. Also, each apartment in a regular apartment house is a dwelling unit even though it may not have separate cooking equipment. Excluded from the dwelling unit count are large rooming houses, institutions, domitories, and transient hotels and tourists courts.

In the 1940 Census, a dwelling unit was defined as the living quarters occupied or intended for occupancy by one household.

A household consisted of a family or other group of persons living together with common housekeeping arrangements, or a person living entirely alone. However, the enumerator was not explicitly instructed to define rooms as dwelling units on the basis of cooking equipment or separate entrance.

The number of dwelling units in the 1950 Census may be regarded as comparable with the number of dwelling units in the 1940 Census. Some living quarters may have been classified as separate dwelling units in the one census and not in the other. Further, in the 1950 Census, living quarters with five or more lodgers were not tabulated as dwelling units; generally, such quarters were included in the 1940 dwelling unit ccunt. However, the net effect of these changes is probably small.

Occupancy and tenure.—Dwelling units are classified by occupancy and tenure into four groups: owner-occupied; renter-occupied; vacant nonseasonal not dilapidated, for rent or sale; and other vacant and nonresident. A dwelling unit is classified as owner-occupied if it was owned wholly or in part by the head of the household or by some related member of his family living in the dwelling unit. All other occupied units are classified as renter-occupied whether or not cash rent was actually paid for living quarters. Rent-free units and living accommodations received in payment for services performed are thus included with the renter-occupied units.

A dwelling unit is considered vacant if no persons are living in it at the time of enumeration. New units not yet occupied were enumerated as vacant dwelling units if construction had proceeded to the extent that all the exterior windows and doors were installed and final usable floors were in place. The classification "Vacant nonseasonal not dilapidated, for rent or sale" is descriptive of the vacant dwelling units reported in this classification. "Other vacant and nonresident" units include all dilapidated and seasonal vacant units as well as the not dilapidated units which were not for rent or sale.

Because of changes in enumeration procedures, the counts of total vacant units in 1940 and 1950 are not strictly comparable. In 1940, vacant units were enumerated if they were habitable; units uninhabitable and beyond repair were excluded from the enumeration. In 1950, units were included regardless of condition if they were intended for occupancy as living quarters. Therefore, no comparison should be made between the data on "vacant nonseasonal not dilapidated, for rent or sale" units from the 1950 Census and data in the 1940 Census reports.

In both censuses, dwelling units occupied entirely by non-residents were included with vacant units not for rent or sale. Trailers, tents, houseboats, and railroad cars which were vacant were excluded from the dwelling unit inventory in both 1950 and 1940.

Condition and plumbing facilities.—Data on condition of a dwelling unit are shown in combination with data for selected plumbing facilities and are, therefore, limited to units for which both condition and plumbing facilities are reported. Plumbing facilities include water supply, toilet facilities, and bathing facilities.

The category "with private bath" includes those dwelling units reported with both a flush toilet and a bathtub or shower inside the structure for the exclusive use of the occupants of the unit. The category "no private bath" includes those dwelling units not having private flush toilet or not having private bathing facilities. The "no running water" category includes units with only piped running water outside the structure or with only other sources such as a hand pump.

A dwelling unit is "dilapidated" when it is run-down or neglected, or is of inadequate original construction, so that it does not provide adequate shelter or protection against the elements or it endangers the safety of the occupants.

Persons per room.—The number of persons per room has been computed for each occupied dwelling unit by dividing the number

of persons in the dwelling unit by the number of rooms in the dwelling unit. All persons enumerated in the Population Census as members of the household (including lodgers, servants, and other nonrelated persons) are counted in determining the number of persons that occupy the dwelling unit. The number of rooms in the dwelling unit includes all rooms available for living quarters throughout the year. Not counted as rooms are bathrooms, closets, pantries, halls, screened porches, and unfinished rooms in the basement and attic.

Color of occupants.—Occupied dwelling units are classified by color of head of household according to the definition used in the 1950 Census of Population. The group designated as "non-white" consists of Negroes, Indians, Japanese, Chinese, and other nonwhite races. Persons who are not definitely Indian or of other nonwhite race are classified as white.

Contract monthly rent.—Contract monthly rent is the rent, at the time of enumeration, contracted for by the renter regardless of whether it includes furniture, heating fuel, electricity, cooking fuel, water, or personal services.

Monthly rent for vacant dwelling units is the amount asked for the dwelling unit at the time of enumeration. The average monthly rent relates to renter-occupied dwelling units and vacant nonseasonal not dilapidated units for rent. Dwelling units which are occupied "rent-free" are not included with the units reporting rent.

Value of one-dwelling-unit structures.—Average value is shown for owner-occupied dwelling units and vacant nonseasonal not dilapidated units which are for sale only. Value is shown only if the unit is in a one-dwelling-unit structure without business and if it is the only dwelling unit included in the property. The value represents the amount for which the owner estimates that the property, including such land as belongs with it, would sell under ordinary conditions and not at a forced sale. For vacant units, value is the sale price asked by the owner.

Number reporting.—Occupancy and tenure are reported for all dwelling units, and color of occupants is reported for all occupied units. The corresponding distributions for these subjects in table 1 are based on all dwelling units and on occupied units, respectively. For all other subjects, the distributions are based on the units for which the specific characteristics are reported, that is, the "Number reporting."

The number of dwelling units for which the enumerator obtained no report on a particular item is shown for the city totals only; however, the number "not reported" can easily be derived for each area in tables 2 and 3 by subtracting the number reporting from the total number of dwelling units (or total occupied).

Block identification.—A map or series of maps is included in this report showing block numbers for each block, number and letter designations for tracts, and the names of principal streets.

Blocks are identified by serial numbers, a separate series of numbers being used for each tract. Thus, the location of each block for which data are presented in table 3 may be determined by referring to the tract and block number shown on the map. Similarly, data for a specific block may be located in the table by reference to the map for identification numbers of the tract and block.

If no dwelling units are reported for a block, the block number is not listed in table 3, although it is shown on the map. Dwelling units for which the block number was not reported are indicated in the table by the symbol "NR." Detailed data are not shown for such dwelling units, nor for blocks containing fewer than three dwelling units. Average monthly rent is not shown when the monthly rent was reported for fewer than three dwelling units. Average value is not shown when the value of one-dwelling-unit properties was reported for fewer than three dwelling units. All dwelling units are included, however, in the statistics for the city and for each tract.

AUSTIN, TEXAS

Table 1.—CHARACTERISTICS OF HOUSING FOR THE CITY: 1950

Subject	Number	Percent	Subject	Number	Percent
OCCUPANCY AND TENURE			PERSONS PER ROOM		
All dwelling units	37,342	100.0	Occupied dwelling units		•••
Owner occupied Renter occupied Vacant nonseasonal not dilapidated, for rent or sale Other vacant and nonresident	18,385 17,100 1,170 687	49.2 45.8 3.1 1.8	Number reporting 1.50 or less. 1.51 or more Not reported	32,375 2,734	100.0 92.2 7.8
CONDITION AND PLUMBING FACILITIES	*		CONTRACT MONTHLY RENT		
All dwelling units	37,342 36,614	100.0	Renter-occupied, and vacant nonseasonal not dilap-		
Number reporting With private bath, not dilapidated	29,584	80.8	idated units, for rent—Number reporting	16,622	
No private bath, with running water, not dilapidated No running water or dilapidated	2,887 4,143 728	7.9 11.3	Total contract monthly rentdollarsdollarsdollarsdollars	741,716 44.62	•••
No private bath or dilapidated	7,030	19.2	VALUE OF ONE-DWELLING-UNIT STRUCTURES		
COLOR OF OCCUPANTS		¥.	Owner-occupied, and vacant nonseasonal not dilap-		
Occupied dwelling units	35,485	100.0	idated units, for sale only—Number reporting	15,417	•••
White Nonwhite	31,097 4,388	87.6 12.4	Total value or sale price dollars. Average value dollars.	145,034,100 9,407	

¹ Restricted to 1-dwelling-unit properties.

Table 2.—CHARACTERISTICS OF HOUSING BY CENSUS TRACTS: 1950

	I		units by o	occupancy		by co	welling unit ndition and ing faciliti	i	Oce	cupied dwe	lling un	its		et monthly rent ¹	Value ² of c unit s	ne-dwellin g – tructures
Census tract				Vacant non- season al	Other vacant		No	No run-		Persons roon		Occu-		Average	.,	Average
	Total	Owner occupied	Renter occupied	not dilap., for rent or sale	and non- resident	Number reporting	private bath or dilap.	ning water or dilap.	Total	Number reporting	1.51 or more	pied by non- white	Number reporting	monthly rent (dollars)	Number reporting	value (dollars)
TOTAL	37342	18385	17100	1170	687	36614	7030	4143	35485	35109	2734	4388	16622	4 4.6 2	15417	9,407
1 2 3 4 5 6 7 8 9 1 0	95388369 27737189371 257749371 257747	3205 17333 12259 5300 4366 17366 1477 839	1992 851 1272 1150 1307 1465 1661 1867 851	1589 1417 972 552 644 552 31	742 672 672 127 775 24	5333 36445 2511 1255 17735 18475 3417 1678		58 75 69 119 14 65 172 1196 1256 233	5197 2584 35009 1237 1737 18397 3344 1690	5153 2559 3484 23996 1717 1788 3379 3659	55 63 61 77 8 112 134 427 916 242	7 316 16 61 2866 774	1905 819 1245 11584 1285 1467 1584 1734 823	57.6.3 53.9.6 55.3.8.3 50.3.9.3 50.3.3 50.3.3 22.3.5 22.3.5	1621 1939 1109 379 242 200 1452 1103	15,542 9,534 8,946 15,655 18,511 41,660 4,246
11 12 13 14 15	1517 1571 2986 1698 1399	304 647 1731 961 934	1137 821 1137 668 240	44 72 73 42 137	32 31 45 28	1461 1556 2932 1673 1383	510 259 464 209 69	369 171 227 65 54	1441 1468 2868 1629 1174	1394 1463 2837 1607 1164	16.7 78 253 83 58	136 119 6	1112 816 1076 648 274	39.30 44.26 40.89 51.24 54.58	.506 1481 726	15276 8466 6923 9751 7591

¹For renter – occupied dwelling units and vacant nonseasonal not dilapidated units, for rent.
¹For owner – occupied dwelling units and vacant nonseasonal not dilapidated units, for sale only.

Table 3.—CHARACTERISTICS OF HOUSING FOR CENSUS TRACTS, BY BLOCKS: 1950

[Detailed statistics not shown for blocks containing fewer than 3 dwelling units, nor for dwelling units not allocated by blocks (designated by NR)]

		A	ll dwelling an	units by o	cupancy		by co	welling undition a ing facil	and	Oc	cupied dwe	lling un	its		ct monthly rent ¹	Value* of c	ne-dwelli tructures
Census tract	Block	Total	Owner occupied	Renter occupied	Vacant non- seasonal not dilap., for rent or sale	Other vacant and non- resident	Number reporting	No private	No running water or dilap.	Total	Persons root Number reporting		Occupied by non- white	Number reporting	Average monthly rent (dollars)	Number reporting	Averag value (dollars
1	1 2 3 4 5 6	3 1 9 1 1	4	3 1	3	1	3 9	1	1	3 5	3 5	-		1		6	13.9
	7 8 11 13	1 1 3 3 2 2	3				3			3	3 3					3	46.6
	14 15 16 17 18 19 20 21	2 4 4 6 5 3 2 3	32312	1	1 2 4 1	2	4 4 6 5 3			3 2 4 1 2	3 2 4 1 2					4 2 5 5 3	22.2 19.6 13.4 21.6
	23 24	8 8	2 8 4	а	2	-	3 8 8			2 8 6	2 8 6	·		1		3 8 6	17.5 21.7 10.3
	257901254557 22355555555	5729230110 1230110	3 8 8 11 14 11 17 2	2 1 1 2 3 2 1 3	4		572923011844	1	1	5 8 9 12 3 16 11 49 14	5589236118 1184	1		1 1 1 13 7	4 5.8 4 5 4.0 0	3 7 12 7 11 3 17 11 14 2	7.3 9.5 9.5 12.6 11.7 10.7 18.0
	38 39 41 42 43 445 47	8 3 1 4 4 5 1 3 2	7 3 26 11 1 4 4	1 3 2 1	4 3	1	8 32 14 2 4 5	1 2	1 2	8391 21345 3	8 37 11 3 4 5	1 1 1	•	1 2 2		7 38 14 1 4 3	8.7 9.5 10.1 14.4 9.7 7.0
	489 512 553 555 557	26 14 16 23 27 13 10 14	9 4 9 15 19 10 5 10 5	15 36 66 35 10	2 7 1 1	2 1	26 14 15 26 10 17 10	1 1 1 3 1	1	2 151550740 1221111	24 15 21 24 13 10 17 14	2		15356535935	5 8.6 0 6 4.3 3 5 4.4 0 5 6.0 0 7 5.0 0 4 8 8.6 6 4 0.0 0	7993 11784 495	9.1.7.9.8.8.9.3.2.9.6.1.
	58 59 60	17 1 4.	9	7	1		17	2	8	16	16			7	5 4.60	8	5.8 6.9
	61 62 64 65	2 3 17 15	1 4 8	1 2	1		3 16	4	4	4 2 16	4 2 16	4		2 2 1 0	47.40	1 4	6.6
	6 6 6 7 6 8	32 7	12	18	2	1	15 31 7	5	1	15 30 6	15 29 5	1		19	53.42	8 7	8.0 10.9
	69 70 71 72 73 75	4 30 79 6 28 2	1 21 59 6 25	2 5 17 2	1 3 1	1 2	4 30 78 6 27	1 3 1	1 2	3 26 76 6 27	3 26 76 6 26	1		3 5 6	6 0.0 0 7 3.0 0 7 7.5 0	3 1 23 56 4 19	19.3 12.9 14.0 11.6 25.8
	77 78 79 80	18 10 27 17	5 9 22 7	1 2 1 5 9	1		18 10 27 17			17 10 27 16	17 10 27 16			13 1 5 9	8 9.5 3 1 1 4.0 0 7 5.3 3	20 7	13.3 13.5 12.9 11.2
	81 83 84 85 86 87 88 89 90	8 16 19 16 7 6 17 20	7 13 11 9 11 4 6 16 16	1 3 8 5 2 1 4 1	1 2		8 16 18 7 15 7 17 18 12	-		8 16 19 16 6 17 20	8 16 19 16 6 6 17 20			128 42 141	7 0.1 2 5 9.5 0	62 10 10 10 35 13	12.0 11.7 12.4 13.8 15.0 13.3 14.1 11.9
	91 92 93 94 95 97	12 13 5 6 10 18 21	12 12 4 5 7 13	1 3 5 5 5	1	1	11 12 5 10 18 20			11 12 13 45 10 18 21	11 12 13 4 5 10 18 21			3 5 4	66.66 80.60 71.25	12 12 3 4 7 11 15	9.8 13.9 15.3 13.1 16.6 14.6 12.6 13.3

Table 3.-CHARACTERISTICS OF HOUSING FOR CENSUS TRACTS, BY BLOCKS: 1950-Con.

		Al	l dwelling an	units by o	cupancy		All dy	welling un ndition s ing facili	nits ind ities	Oc	cupied dwe	lling un	its		et monthly		ne-dwelling- tructures
Census tract	Block				Vacant non-	Other	pra	No	No		Persons				Average		
uaci		Total	Owner occupied	Renter occupied	seasonal not dilap., for rent or sale	vacant and non- resident	Number reporting	private bath or dilap.	running water or dilap.	Total	Number reporting	1.51 or more	Occupied by non- white	Number reporting	monthly rent (dollars)	Number reporting	Average value (dollars)
1	98 99 100 101 102 103	23 12 17 17	19 9 15 12	4 3 2 5			23 11 15 17			23 12 17 17	23 12 15 17	1		4 3 1 3	5 8.7 5 5 1.6 6 7 1.6 6	16 7 14 11	12406 14142 12928 12863 11631
	104 105 106 107	21 4 32 6	18 3 24 6	2 1 8		1	21 4 31 4			2 0 4 3 2 6	20 4 32 6			1 2 1 7	9 1.4 2	17 3 22 6	11123 14000 13513 15333
	108 109 111 1112 1113 1114 1115 1117	21 24 43 24 14 16 18 13 10	16 23 40 18 12 11 14 12 8 25	5 1 3 6 1 4 4 1 2 5	1	1	21 24 41 22 14 11 18 12 10 30	1	1	21 24 43 24 11 11 11 11 10 13	21 24 43 24 13 15 18 13 10 30	1		4 15 13 4 11 3	6 6.7 5 6 0.0 0 7 0.0 0 7 2.5 0	120 120 11 120 11 120 120 120 120 120 12	18,000 27,852 12,722 118,075 13,283 15,0714 18,200
	118 119 120 121	35 28 11	26 25 8	5 8 8	1	1	33 28 11			3 4 2 7 1 0	33 27 10			7 2 2	9 0.0 0	25 25 8	15020 11668 16500
	122 123 124 125 126 127	13 8 12 14 17	11 8 10 12 10	1 1 6	1 1	2	13 8 12 14 17			11 8 11 13 16	11 8 11 13 15			1 6	11833	10 8 11 13	15.650 30.312 15.590 17.292 24.444
	1289 1230 1331 13347 1337 1339 140	8 26 22 14 14 28 21 23 25	70 18 12 14 23 19 12 22	1 64 1 2 2 6 5 3	1 2	1 2	852 2144 128 2357			862345 2211221355 2255	86224 21145 22134 225			1 4 3 3 2 6 4 3	78.25 86.33 91.66 641.6 86.25 85.00	798123 11397 1158 119	20.000 18.052 24.944 25.6538 28.5326 28.526 30.208 21.308 21.3052
	143 144 145 146 147	29 14 30 5 11	25 11 23 4 8 16	3 7 3 3	1	1	29 14 30 5 11			28 14 30 4 11	28 14 30 4 10 19			2 2 5 3 3	77.00 81.66 91.66	24 11 20 5 5 15	19312 16372 22475 37000 15000 15653
	149 150 151 152	2 27 16 8	23 15 6	2 1 2	1	1	27 16 7	2		25 16 8	25 16 8			2 1 1		23 14 6	16891 20642 17500
	153 156 157 160 165 167 168 169 171	15 6 24 8 13 17 21 24 20	13 6 19 8 11 12 16 20 12	1 5 2 4 5 2 5 5 5	2 2	1 1	15 24 8 13 17 21 24 20			1 4 6 2 4 8 1 3 1 6 2 1 2 2 1 7 1 4	14 6 24 8 13 16 21 22 17	1		1 5 23 5 4 5 4	95.00 60.00 88.20 78.75 95.00 77.00	13 6 17 8 9 10 16 19 12	12415 20666 25117 30506 27200 12466 13462 16125 16222
	172 173 174	10 12 9	8 9 7	5 5	1	8	10 11 8			10 11 7	10 11 7			1 2		8 7 6	21875 25928 19333
	175 176 177	2 8 21	7	1 7			8 8		7.	8 21	8 21			1 6	7 5.8 3	132	11500 16615
	178 179 180 181	10 15 13	3 6 14 9	3 1 2	1 2		10 15 13			3 9 15 11	3 9 15 11			3	91.25 83.33	14	16.416 20.571 14.437
	182 183 186 187 188 189 199 1991	13 12 7 22 7 24 15 16	10 12 7 12 6 19 6 11 6	3 9 2 1 4 10 1	1 1	1 2	13 12 7 22 7 24 15 16 9			13 12 7 21 21 21 15 16 9	13 12 7 21 6 21 7 15			3 9 1 2 1 4 9 1	6 8.3 3 6 3.1 1 6 1.2 5 7 2.0 0	10 7 9 5 20 6 10	15,250 14,350 18,887 18,8770 11,510 16,650 10,600
	194 195 196 197 198 199 200	10 8 17 27 11 28 32	9 7 16 15 9 21 22	1 1 9 1 5 10	1 2 1 2	1	9 8 17 27 11 27 32			10 8 16 24 10 26 32	10 8 15 23 10 26 32	1		1 11 5 10	7 6.8 1 5 3.0 0 6 7.6 0	80	37142 35000 47266 9521 10177 12970 16325

Table 3.—CHARACTERISTICS OF HOUSING FOR CENSUS TRACTS, BY BLOCKS: 1950—Con.

		Al		units.by od d tenure	cupancy		by co	velling u ndition s ing facili	nd	Oce	cupied dwel	lling un	its		et monthly rent ¹		ne-dwelling- ructures
Census tract	Block	Total	Owner occupied	Renter occupied	Vacant non- seasonal not dilap.,	Other vacant and non-	Number reporting	No private bath or dilap.	No running water or	Total	Persons room Number		Occupied by non- white	Number reporting	Average monthly rent (dollars)	Number reporting	Average value (dollars)
-					for rent or sale	resident		unap.	dilap.		reporting	more			(donars)		
1	201 202 203 204 205 206 207 208 209 210	45 14 14 23 35 17 14	45 12 110 25 31 14 12	1 3 3 4 4		1 1 3	45 14 143 29 38 17			453 1439 357 144	4 5 13 14 23 8 35 7 14 14			1 2 3 4 4	8 0.0 0 7 8.7 5 1 1 6.2 5	4 5 11 10 20 5 31 7 14	11.000 11.800 14.090 16.150 15.000 12.000 14.970 23.071 17.071 16.909
	211 212 213	16 12 2	12 10	3		1 2	16			15 10	15 10			3	81.66	12	16,291 14,312
	214 215 216 217 218 219 220	6 5 10 7 4 11 14	6 4 8 5 3 8 13	1 2 1 3	1	1	6 5 10 7 4 11 13			6 5 10 6 3 11 13	6 10 6 3 11 13			121	8 5.0 0	6 3 8 5 3 7 14	2 4.333 1 0.833 1 3.85 0 1 3.30 0 1 2.66 6 1 6.81 4
	223 223 223	2 3 1	3		. 1		3			2	2			1	er.	1	
	234 225 236 227 228 239 230	9 5 7 15 18 8	7 5 6 13 18 7	2 1	1		9 5 7 15 18 8			8 5 6 15 18 8	8 5 6 15 18 8	1		2 1		7 5 7 13 18	12,57 18,20 27,00 12,92 13,69 14,69 18,41
	231 232 233	5 8 4	1 7 4	4 1			5 8 4			5 8 4	5 8 4			4	7 5.0 0	1 7 4	12.27 16.12
	234 235 236 237 238 239 240	10 14 26 6 9	8 12 22 5 7	2 1 3 1 2 10		1 1	10 14 26 6 9 23			10 13 25 6 9	10 13 25 6 9			2 1 3 2 10	77.66	8 12 21 5 7	1 3.31 1 4.65 1 3.88 1 3.90 1 8.00
	242 243 244 245 246 247 248	12 10 13 12 21 12	11 5 7 9 16 5	1 5 5 2 5 7		1 1	12 10 13 12 21 12			12 10 12 11 21 12	12 10 12 11 21 12	1	1	5 5 1 5 6	61.80 51.00 66.00 53.33	11 5 7 8 13	16.90 12.16 13.50 11.75 18.46 30.66
	249 250 251	14	10	4 2			14			14	14	1		: 3	71.66	10	18.88 29.37
	25545567 255567 255567 255601	27 23 46 9 37 35 10 10 48	165 188 232 77 359	11 84 11 12 12 3 13 8	4 2	1	27 22 44 37 37 10 47	2 2	2	273 429 3340 100 48 17	27 22 40 9 35 34 10 10 48 17	1		11 8 26 11 11 3 12 8	66.63 127.87 87.69 67.27 70.18 90.00 51.66 74.83 83.50	15 9 14 8 22 20 6 32	2936 2440 3110 1114 2333 1733 1846
	263 263 264 265 2657 268 269 270 271	23 8 5 14 9 8 9 6 5 3	13 55 13 66 8 24 4	8 3 1 1 1 4 1 1	1 1 1	2	23 8 4 14 98 96 53			2185 14679653	21 8 4 14 6 7 9 6 5 3			9 3 1 1 1 4 1 1	72.22 76.56	13 54 12 57 81 13	14.80 111.40 22.37 9.85 12.35 14.35 1 25.00
	272 273 274 275 276 277 278 279 280 281	6 7 11 21 9 11 18 12 11	5 6 7 5 4 7 7 8 9	1 1 3 2 1 6 2 1 9 2	1 1 1	2 1 1	67 11 79 19 11 17 12 11			6 7 10 7 20 9 8 17 11	6 7 10 7 18 9 8 17 11	1		1 1 4 2 1 5 2 1 8 2	7 8.7 5 1 1 2.0 6 6 8.5 0	3 2 6 8	12.50 15.60 11.98 12.83 11.08 8.73 12.93 14.13
	282 283 284 285 2867 288	6 6 37 12 17 30 69	5 5 25 11 12 18 28	1 12 15 12 41			66 36 12 17 30 65	2		6 37 12 17 30 69	6 6 36 12		3	1 11 11 5 12 38	7 2.3 6 5 7.8 0 7 4.0 0 7 8.0 0	11 12 15	13,40 11,90 14,11 12,36 13,58 17,13 15,45

Table 3.—CHARACTERISTICS OF HOUSING FOR CENSUS TRACTS, BY BLOCKS: 1950—Con.

	T		l dwelling u	mits by oc		S OF	All dw	velling un	its nd		upied dwel			Contrac	et monthly	Value ² of on	e-dwelling- uctures
Census tract	Block	Total	Owner occupied	Renter occupied	Vacant non- seasonal not dilap., for rent or sale	Other vacant and non- resident		No private bath or dilap.	No running water or dilap.	Total	Persons room Number reporting		Occupied by non- white	Number reporting	Average monthly rent (dollars)	Number reporting	Average value (dollars)
1	28991 28999 289999 289999 28999999999999	658922845 131 22	6956987203	462330010 20102149	1 4 1 1 1	1	50892 1318453	1	1	5579288174 24422	5079227127144422	1	2	423 133 230 102 14	77.59 83.33 55.00 78.82 54.60 66.14 61.70	633365 4168	22.166 18.3333 20.333 36.666 25.416 27.800 17.875 11.166 9.125
	300 301 302 303 304 305 306 307 310	20 36 25 22 38 30 144 1	6 12 3 6 4 10 6 5	6 21 3 19 17 33 19 12 39	8 6 1 1		20 38 6 25 28 38 30 18 43			13365 25179 21344	123 336 251 279 284 44	1 1		13 27 19 18 34 20 12 38	70.38 70.18 77.00 73.88 94.50 101.75 61.08 68.81	562534854	21,000 18,833 16,000 9,333 14,000 22,187 20,000 10,625
	31123 31145 31145 31168 31190 3120	10 16 143 36 41 17 143 14	6 8 7 7 12 16 8 8 5 9	4 8 7 4 4 1 9 5 8 4	2 2	2	106 143 361 1143 1143 13	1		106 114 216 337 133 133	10 16 14 21 337 17 13 13	1	1	3866239674	4833 6937 6083 6256 71.04 6386 6977 10000 5828 8875	7 2	15.000 11.000 10.916 15.450 11.325 14.085 9.185 23.875
	234456891134 22222223333	159726674 132441	1 4 76 20 46 2	1 2 1 6 20 1	4	4	1 4 9 7 2 6 6 8 3 4	5	5 1 1	15 9 7 26 66	3		3 2	1 2 6 18	8 5.8 3 6 3.4 4		20.692 19.333 20.000 12.973 12.276
	3337 3337 3341 33443 33443 33443	1 8 53 15 12 14 14 12	36 8 10 12 15	1 3 2 5 1 2 2 1 2 2 1 2	3 1 1 2 1		7 4 9 1 3 1 4 1 2 1 4 1 8 1 2 5		1	5 49 10 13 11 14 17 11	4 8 1 0 1 3 1 1 1 4 1 7 1 1		2 1	1 3 3 6 22 23 3 1 2	71.66	8 8 9 12	10.528 110.765 6.7275 4.888 8.433 8.2763 9.166
	3 4 5 6 7 8 4 9 8 9 5 5 5 5 5 5 5 5 5 5 5 5 5 5 5 5 5	17 17 5 8 21	6 15 9 7 2 4 9 4	6 22 7 10 33 11 2	1 1 1		1 2 1 7 1 7 1 7 5 8 2 1	2			12 17 16 17 20		1	525 825 824 142 142 142	4 2.0 0 3 8.0 0 4 4.7 0 6 0.0 0	1 5 5 6 5 4	5,375
	357 357 357 357 356 3661 3663 3665	16 20 12 3 5 5 6	8 7 7 7 9 5 9 5 9 5	8 1 0 5 4 1 4 6 4	3	7	1 6 1 9 1 8	3 5 5 7 8 7 8 7 8 7 8 7 8 7 8 7 8 7 8 7 8	1 2		1 1 1 1 1 1 1 1 1 1 1 1 1 1 1 1 1 1 1 1	1	1 0 1	1 463	61.1 45.0 28.2 3 54.0 3 0.5	0 3 0 4 5 5 2 0 4 9 36	8.833 5.000 1.900 2.375 3.797
	101111111111111111111111111111111111111	188	3 161 3 161 5 163 6 12 6 12 6 26 7 26 8 16	1 5 2 2 2 2 2 4 3 5 5 5 5 5 5 5 5 5 5 5 5 5 5 5 5 5 5	2 2 5 5	5 3 3	3 18	5 B 4 0	L	1 17 1 1 1 2 2 3 1	5 17 0 1 4 1 4 2 9 2 2 1	0 3 4 8	5		6 5 6.5 1 2 3 8 1.6	1 2 2 2 2 2 2 2 2 2 2 2 2 2 2 2 2 2 2 2	6.547 9,900 10.175 14.342 8,990 9,420 10.090
	111111111111111111111111111111111111111	5 1 7 1 8 1	7 1 2 2 1 5 1 1	7 7 1 2 4	3		1	7 1 2 5 5	6 1	1 1 1	7 1 1 5 1 5 1	5	9		3 55.0 1 9 52.7	1	13,050 1 19,454 8,991 7,546

Table 3.—CHARACTERISTICS OF HOUSING FOR CENSUS TRACTS, BY BLOCKS: 1950—Con.

		A		units by o	ccupancy	,	by co	welling undition : oing facil	and	Oc	cupied dwe	lling un	its		ct monthly rent ¹	Value ² of cunit s	one–dwelling structures
Census tract	Block	Total	Owner occupied	Renter occupied	Vacant non- seasonal not dilap., for rent or sale	Other vacant and non- resident	Number reporting	No private bath or dilap.	No running water or dilap.	Total	Persons room Number reporting		Occupied by non- white	Number reporting	Average monthly rent (dollars)	Number reporting	Average value (dollars)
2	2234567890 2233234567890	58957911535 222791222 5	1 4 15 17 20 14 16 19 15	4 4 14 5 5 3 6 7 1	3 1	188	5895779 2221122 1122	3		5892579525 2221122 5	58922578525 22211225	2		333 138 432 67	6 5.0 0 8 8.3 4 4 9.1 2 6 2.0 0 6 5.0 0 5 6.4 2	1416035954 110011111	11.47 11.75 7.84 8.31 6.70 6.84 5.84 6.12
	31 32 34 35 36 37 38 39 40	6 11 27 15 27 12 36 1	5 8 19 13 15 11 25 20	1 3 4 2 11 9	2 1 1	2	5 117 127 127 123 134	1 2 3 1 13	2 1 1 4	6 123 125 26 113 23	5 11 23 15 26 11 32	4 1 2	1	1 3 3 8 9	31.66 61.66 3512 52.44	4 8 21 13 15 11 13	7.62: 6.053: 9.043: 4.56: 6.87:
	41 42 43 44 45 46 47	20 22 8 18 139	5 17 5 11 32	3 4 4 3 4	1 1 2	1	11 20 22 4 18	1 2 2 1	1 1 1	9 21 8 15	23 9 19 20 5 15	1 1		3 3 4 2 6	5 0.0 0 5 8.3 3 4 2.5 0 6 1 .6 6	20 8 16 16 3	7.23 5.66 7.50 9.11 14.46 6.28
	49 50 51 53	19 32 5 3	14 25 3	6	1 2	1	37 19 32 5 3			39 18 31 3	39 18 31 3	1		7 4 6	5 21 4 8 3.7 5 8 4.1 6	28 14 24 4 2	8.05 9.70 9.90 12.90
	54 556 57 58 60 61	16 19 26 7 3 17 21	13 15 20 5	3462358142	1		16 18 26 7 3 17 21	1		16 19 26 7 3 16 21	16 19 26 7 3	-		3 4 5 2 3 6 8	71.66 5825 5860 35.00 5316	13 14 20 5	10.50 9.64 8.68 10.30
	62 63 64	19 20 9	17 16 7			1	19 20 9			18 20 9	21 18 20 9	}		8 1 4 2	6 8.7 5	10 17 14	9.71 10.44 9.32 9.94
	66 67 68 69 70 71 72	31 16 20 16 17 21	23 10 12 13	3 7 5 7 3 17	1 1 1	1	21 31 16 19 16 17 20	1	1	21 30 15 19 16 17	21 30 15 19 16 17	1 1 1		3 7 6 7 3	63.33 50.42 74.00 5714 63.00	17 20 10 12 11	9.70 9.57 9.27 9.80 9.36
	73 74 75	16 7 2	12 12 6	8 4 1			20167	1		20 16 7	20	1		1 1 8 3 1	5 0.5 4 5 0.1 2 4 0.0 0	11 11 6	8,25 8,43 7,27 10,16
	76 77 78 79 81 82 83 84	1995345812 11212	12 26 14 10 83 8	7 3 8 9 3 7 4 3	1	1	19 31 23 14 15 28 11	1	1	19 34 23 13 15 27	19 30 23 12 15 27	1		63 69 37 53	5 6.3 3 6 7.6 6 7 7.5 0 6 5.8 8 7 9.3 3 6 7.8 5 7 0.0 0 3 1.6 6	11 3 24 12 10 7 22 7	9.00 9.66 9.95 10.16 17.20 10.64 9.47 9.28
	85 86 88 89 91 92 94	18 10 10 8 15 8 15 7	1 4 8 9 6. 8 4 11 6 7 6	3 2 1 2 5 4 4 1	1	1	18 10 10 8 14 8 15 7	1		17 10 10 8 13 8 15 7	17 10 10 8 13 8 15 7			4 2 1 1 6 4 4 1	47.50 62.50 48.75 54.50	1 2 8 9 6 8 4 7 6 7	7.333 6.675 5.823 8.114 8.000 6.256 7.923 9.207 12.000
	95 96 97 98 99 101 102 103 106	16 16 13 10 16 10 5 14 20	12 15 8 3 8 7 4 7 2 15	4157721723	1 2	1	16 15 13 10 15 10 15 13 4 20	23513331	2 1 1 1 1 1 1	16 16 13 10 15 9 5 14 4	16 16 13 10 15 9 5 14 18	1 1 1		3 57 7 2 1 7 2 5	7 3.3 3 5 9.0 0 3 2.8 5 4 6.4 2 3 9.0 0	11 12 8 3 6 6 4 7	9.827 9.316 8.512 6.006 9.336 6.916 5.506 7.71
	107 108 109 110 111 112 113	20 10 22 7 6	17 7 8 6 4 2	3 2 1 5 3 3	1 1		4 18 7 10 22 7 6	2 1	2	20 7 10 21 7 5	20 7 10 21 7 5	1		5 3 2 16 3 4	51.66 72.81 34.00 46.25	13 4 17 6 7 5 4	8.100 8.625 9.435 9.000 10.400 9.160 6.750

Table 3.—CHARACTERISTICS OF HOUSING FOR CENSUS TRACTS, BY BLOCKS: 1950—Con.

	Ī		ll dwelling	<u> </u>			All do	welling u	nits ind		cupied dwe			Contra	ct monthly	Value ² of o	one-dwelling- tructures
Census tract	Block	Total	Owner occupied	Renter	Vacant non- seasonal not dilap., for rent or sale	and non-	Number reporting	No private bath or dilap.	No running water or dilap.	Total	Persons room Number reporting		Occupied by non- white	Number reporting	Average monthly rent (dollars)	Number reporting	Average value (dollars)
8	114 115 116	3 3 1 6 1	17 9	16 7	-		33 16	9 2	6 2	33 16	33 16	5		15	5 0.0 6 3 2.8 5	1.5 8	9.413 5.812
	117 118 119 121 122 123 124	13 11 15 10 10	2 10 9 3 3 4 6	1 3 2 1 2 6 4 1 1	1 1	1	13 11 15 10 10	1 4 1	1 2 1	13 11 15 9 17	13 11 15 9 8	1 3 1	1	1 2 1 2 1 7 5 11	42.75 5228 2860 45.81	10 9 33 33 6	13100 9477 2400 3933 3333 7.700
	1256 1228 1228 1230 1333 1334	5 43 7 19 8 24 8	3 2 5 4 5 2 4 1 1 3 5	2 3 17 11 7 4 12 4	3	1	55 42 7 18 9 7 24 8	2 223 2	2 3 2	55 427 169 83 89	5517698389 4 1 2	2	1	2352464255	4033 53.73 47.50 31.33 35.75 54.41 37.00	3 1 8 2 2 1 3 1 3 5	5.000 8.850 10.000 11.045 5.166 5.200
	1356 1357 1338 1339 1441 1443 1443	9 110 111 8 7 23 21 26 22	6428352659	157252 114812	2 1 1 1	2 1 2 1 .	9 110 118 7 231 25 22	311 12 62	1 2	7991087230231	7 9 9 1 0 8 7 2 3 2 0 2 2 2 1	1 1	1 1	178252115712	49.42 58.12 39.00 58.27 65.26 57.47 62.41	5 4 1 7 3 4 2 5 3 7	2.800 4.350 3.928 4.4375 8.550 21.0600 13.571
	145 146 147 148 149 150 151 152	19 13 5 10 23 1 17 9	8 2 2 5 14 11 2	11 9 3 4 9 6 7 2	1	1	19 13 5 8 23 17	1 1 3 4 1	1 1 2 1 1 1	191593 2793	19 11 5 23 17	1	1	99339 6527	3822 4322 27.66 29.00 4922 37.33 57.20	6 25 11 8 21	18.250 5.100 9.936 9.125
	154 1555789 155011560116623 16623 1664	12 2359 111 119 198	15 818322499 105	7 15 14 10 10 18 8 5 10 9 3	1 1	1	12 2259 1300 199 198	3	1	12 2358 1300 199 198	12 2358 110 99 1198	1		7 154 109 185 883	6 0.8 5 5 1.8 0 5 9.2 2 2 5 1 2.5 0 5 1 2.5 0 4 8 5 7 4 5 0 4 8 5 9 3 5 5 4 3 5 9 3 5	15 5963 14794	10.433 16.160 8.000 10.416 7.933 13.750 15.071 13.111 15.625
	165 166 167 168 169 170 171	15 31 33 15 39 20	13 15 4 1 5 8	10 17 16 11 2	1 2 1	1 1	15 31 33 15 39 20	2 2	1	14 30 31 15 7	14 30 31 15 7	1 1 1		10 17 16 11 2 3	5 6.2 0 5 5.5 2 5 8.3 7 5 4.0 0 4 6.0 0 5 3.1 0	3 9 2 1 5 7	13500 9.666 9.722 6.040 8.214
3	1 2 3 4 5 6 7 8 9	25 27 13 13 11 23 17 37	14 16 4 12 4 7 9 15 13 25	10 8 1 13 5 2 4 2 10	1 4 2	1 2	256616311313167	1 2 1 1 1	1 2 1	244 253 17 1119 1155	244 25 137 121 119 155	1 2		10 9 1 13 5 16 3	58.50 57.88 45.66 55.00 69.16 60.00 54.80	12 18 5 11 3 7 9 15 14 24	6.741 5.988 10.800 7.093 6.714 7.022 7.233 7.187
	112 123 14 15 17 18 18 120	32 23 14 11 13 10 11 92 5	28 15 9 10 10 6 9 4	24 5 1 1 4 2 4	1	1 1 1	31 18 14 11 10 11	1 2	1	30 19 14 11 10 11 8	30- 19 14 11 10 11 8	1		1 4 4 1 4 2 2	63.75 48.75 48.00	24 13 7 10 10 5 8 3	6.579 7.338 9.085 7.710 8.510 8.025 5.900
	21 22 23 23 24 25 26 27 28	15 7 31 25 13	10 20 15 20 97	1 5 1 12 5 3 3	3	1	15 7 3 31 25 13	2 6 4 2 1	2 3 1	15 7 37 27 25 12	15 15 7 37 25 12 10	1 3	1. 1.	1 15 1 13 2 3 3 3	29.00 4230 39.00 50.00	3 10 6 2 12 18 7	6,325 8,333 7,500 5,816 6,375 6,866 7,575 6,285

Table 3.-CHARACTERISTICS OF HOUSING FOR CENSUS TRACTS, BY BLOCKS: 1950-Con.

_		A	ll dwelling aı	units by o	ccupancy		by co	welling u indition a oing facil	ınd	Oc	cupied dwe	lling un	its		ct monthly rent ¹	Value ² of o	ne-dwelling tructures
Census tract	Block	Total	Owner occupied	Renter occupied	Vacant non- seasonal not dilap., for rent or sale	Other vacant and non- resident	Number reporting	No private bath or dilap.	No running water or dilap.	Total	Persons roor Number reporting	1.51 or more	Occupied by non- white	Number reporting	Average monthly rent (dollars)	Number reporting	Average value (dollars)
			·		-								-				
3	290 331 3334 3334 3390 40	7 3 6 7 7 6 11 16	6136645589	1 2 3 1 6 7	1	1	7 33 6 7 7 6 11 16 13	1	1	73366761153	7 3 6 6 7 6 11 15 13	1		12 3 167 4	6 0.0 0 4 2.5 0 6 3.8 5 7 1.2 5	6136645549	8.1 6 6 7.9 3 7.0 0 6 6.5 8 7.3 7 7.3 8 7.4 0 7.0 5 7.4 8
	41 42 43	20 7 2	11 5	7		2 1	17			18 6	18 6			6 1	6 0.8 3	10	6.070 8.750
	4 4 4 5 4 6	67	38 4	25	4		6.7 5	8	1	63	63	2		26	5119	34	7.28
	47 48 49 50	12 11 14 9	7 6 14 7	4 5 2	1		11 11 13 9			5 11 11 14 9	5 11 11 14 9			1 4 4 2	4 8.7 5 5 8.7 5	2 7 3 14 7	6.728 6.333 8.021 7.400
	512355555555556061	11 10 11 15 12 8 90 20 54	7 7 5 13 10 7 5 7 39 6	3 5 2 2 2 7 9 7	4	1 4 8 2	11 10 11 14 11 8 90 19 5	1 5 2 5	3	10 10 15 12 86 16 46 7	10 10 15 12 86 166 47	1 1 1 1 1 3		2 3 4 2 2 2 8 4 1	6 6.4 0 5 3.1 2 5 1.2 5	7 7 5 11 10 5 5 7 3 5	7,928 7,948 7,100 6,500 7,040 1,0047 8,885 7,448
	63456689012 7777	23 11 15 14 10 17 11 18 45 23	16 6 13 8 6 9 6 9 34 21	5415384891	1 1 1 1 1	2	23 115 14 107 117 44 23	æ	2	21 10 14 13 97 10 11 14 22	21 10 14 13 17 10 117 422	1 1		5426473881	69.60 38.75 61.66 46.25 47.57 50.00 45.00 65.87	16 4 11 8 4 7 6 7 32	8.100 8.800 6.699 5.879 6.800 6.666 7.188 8.388
	73 74 75 76 77 78 79 81 82	24 19 31 15 15 12 16 14	19 16 21 22 13 14 19 10	4 3 2 4 7 1 1 7 3	7 1 1 1	1	24 18 16 15 16 11 11 13	2	2	239 256 1 1 1 1 1 1 1 1 1 1 1 1 1 1 1 1 1 1 1	239 24 169 1462 1163	1		3 3 2 4 7 1	36.00 68.33 75.00 25.00	18 16 26 12 14 17 11	7,36: 7,63: 7,18: 7,47! 11,07! 9,64: 9,86: 6,98:
	8 3 8 4	18 1	. 8	8	2		17	1	1	16	16			8	60.62	7	6,91
	85 86 87 88 90 91 92	5 11 10 11 39 18 16 8	7 4 7 23 10 10	4 5 4 14 7 4	5 1 1	1 2 2	5 11 8 11 38 17 14 8	8		11 9 11 37 17 14	11 8 11 37 17 14 8	1 1 1		4 5 3 13 6 4	52.50 37.00 35.00 53.46 62.00 68.75	7 2 6 19 10 10	6.242 5.750 11.231 10.700 9.750 11.785
	93 94 95	16 14 15	7 10 10	9 4 5			15 13 15	1	1	16 14 15	16 14 15			9	51.66 58.75	6 8	6,216 7,275
	96 97 98 99 100 101	10 26 15 25 18	22 10 18 15	6 4 7 1 3	1	1	10 26 15 24 18			10 26 14 25 16	10 26 14 24 16			4 3 4 4 7 1 3	5 9.5 0 5 1.6 6 8 8.7 5 7 8.7 5 8 0.0 0	10 3 21 10 16 16	7.550 6.266 11.576 10.300 12.100 11.875
	103 104 105 106 107 108 109 110	7 4 14 17 11 13 1 7 6 26	3 20 10 11 8 8 6 7 6 15	3 2 3 5 3 3 3 1 0	1	1 1 2 2	7 4 14 17 11 12 11 7 16 26			6 4 3 6 1 1 1 9 7 6 5 1 2 5	6 4 13 16 11 11 9 7 16			3 1 3 5 3 3 3 1	85.00 69.33 70.00 71.00 55.00 65.00 61.66	5 1101178676	7.400 8.318 11.788 12.688 6.888 17.450
	113 114 115 116 117 118 119	24 31 29 39 32 18	11 17 15 22 18 13	13 12 14 16 14 5	1	1	24 30 29 38 32 18	22 3 5 2 2 5 2	1	2 499828 222331	25 24 28 29 38 32 18	2 1 2 1		10 12 11 13 15 15	41.90 48.50 44.09 48.46 47.53 47.92 53.80	14 9 10 13 14 14 12	8.07 : 7.33 : 6.95 : 5.96 : 6.45 : 6.96 : 9.41 :

Table 3.—CHARACTERISTICS OF HOUSING FOR CENSUS TRACTS, BY BLOCKS: 1950—Con.

		Al		units.by oc d tenure	cupancy		by co	velling ur ndition a ing facili	nd	Occ	supied dwel	ling un	its		et monthly		ne-dwelling- ructures
Census tract	Block	Total	Owner occupied	Renter occupied	Vacant non- seasonal not dilap., for rent or sale	Other vacant and non- resident	Number reporting	No private bath or dilap.	No running water or dilap.	Total	Persons roor Number reporting		Occupied by non- white	Number reporting	Average monthly rent (dollars)	Number reporting	Average value (dollars)
3	1223 1223 1223 1225 1227	1150 120 120 120 91	5 3 14 10 17 8	6 12 6 8 3			1150809 29	2 6 3 1	1 1 1	11 15 20 18 20 9	11 15 20 18 20 9			6 11 6 7 3 1	3 9.6 6 5 6.3 6 4 5.0 0 4 6.8 5 5 5.0 0	3 1 9 7 15 8	6.833 5.666 7.100 7.786 7.150
	128 129 130	29 20 11	13 12 9	15 8 2	1		2 9 2 0 1 1	2		28 20 11	28 20 11			15 8 2	5 2.7 3 5 7.1 2	11 11 8	8,909 12,863 14,750
	131 132 133 134	11 18 4 17	8 11 4 10	2 7 2	5	1	11 18 4 16	1	1	10 18 4 12	10 18 4 12			2 7 1	7 2.8 5	8 7 4 9	9,87 11,57 9,87 9,11
	136 137 138 139 141 142	1 20 37 12 21 10	17 17 12 17	2 15 3 2	1 3	2	20 37 12 21	1		19 32 12 20 10	19 32 11 20 10			3 17 4 1	7 5.0 0 7 0.0 5 7 7.5 0	16 16 12 17	12.08 14.93 15.91 15.09 9.14
	143 1445 1445 146 147 149 150	17 24 20 15 19 6 19 22	127 1098 65 122	5 7 10 10 1 7	1 2		17 24 20 15 19 6 19 21	1 1 2	1 1	17 24 20 15 18 7 6 19 22	1730 205 1177 692	1	. 1	5 7 10 6 11 1 1 7 10 9	67.00 50.14 51.50 67.00 55.81 43.71 48.80 39.11	11588544886	8,926 7,050 7,750 113,755 9,255 10,08
	152 15545 15578 15578 15601 1662	17 155 187 22 141 229 17	8 7 10 12 9 4 4 11 11 11	8 8 154 5 170 9 978	2 2 1 1 1	1	1 3 5 5 5 7 7 2 2 4 4 1 0 9 7 1 7	1 7 5 4 13 8 4	3 1 3 2	16 15 25 16 14 21 14 20 20 18	16 15 25 14 21 14 20 20 17	1 1 1	-	7 146 7 189 99 86	51.42 45.85 343.3 44.85 373.8 44.00 38.33 481.1 595.83	6 7 8 5 1 1 7 8	14.08 7.07 7.31 8.20 8.006 7.00 8.78
	1665 1667 1667 1667 1772	14 10 18 10 10 10 11 11 24	8 6 6 5 4 7 1 0 8 2 0 8	540553133	1 2	1	14 10 18 10 9 10 11 11 24 8	1 1	1	13 10 16 10 9 10 11 23	13 10 16 10 9			5 4 1 2 4 3 3 3 3	66.00 56.25 49.58 62.50 58.33 61 58.33 733		9.1.4 10.4.0 8.5.0 10.3.7 10.3.0 20.3.5 15.4.3 16.8.7
	175 1776 1779 1188 1188 1188 1184	37 635 417 20 112 133 27	24 20 4 9 11 6	7 11 7 8 5 4 4 8	5 1 3 1 1	1	35 4 17 20 11	1 2	1.	3 1 4 3 1 1 6 1 1 1 1 1 1 2 7	4 30 4 16 19 11 11			7 10 6 9 5 4 4 8	8 0.5 0 7 8.3 3 4 8.6 6 4 7.6 0 6 1.2 5 4 7.2 5	22 3 6 7 5 6 7	17.64 23.25 20.33 17.33 20.00 11.23 9.20 9.50 19.03
	185 186 187 188 189 199 199 199 193	14 17 18 14 15 21	6 10 9 10 13 11 3	1.5 1.3	1	1	14 17 18 13 15 27 18 18	1 4 4 6 4	1 2 3 2 1	26	17 17 14 15 21 26		1 1 3 1 1 1	7 7 9 5 4 7 1 5 1 2	53.28 59.88 46.42 42.50 41.42 41.66 41.33 30.93 32.83	6 4 8 7 1 3 9 3 2 5 5 5 5 5 5 5 5 5 5 5 5 5 5 5 5 5 5	
	195 1997 1998 1999 2001 2006 207	18 21 23	19 9 11 8 11 9	6 2 8 3 5 5 7 9	1 3 2		1 99 65 4 53 1 1 1 1 1 1 1 1 1 1 1 1 1 1 1 1 1 1 1	2		1 5 4 7 1 8 1 8 1 8 1 8 1 8 1 1 1 1 1 1 1 1 1	6 4 6 1 2 5 1 5 5 1 5 5 1 5 5 1 5 5 1 5 5 5 1 5 5 5 1 5 5 5 5 1 5	5 5 5 5 8 8 8	3	2 8 3 5 5 7 1 C 1 1 5 5 7 1 1 5 5 7 1 1 5 5 7 1 1 5 5 7 1 1 5 7 1 1 1 5 7 1 1 1 1	47.8 52.7 36.6 55.0 39.0 47.5 59.5 72.6	5 9 5 8 9 6 7 7 7 10	7.6 11.5 10.4 12.2 10.6 9.2 20.4 13.8
	208 210 212 215 215 217 218	1 7 7 1 1 1 7	4 6 10 12	1 5	3		1 7	1	1	(4 5 1 1:	4 5 1 7		1		1 1 5 6 6 9 1 0 1 0 1 0 1 0 1 0 1 0 1 0 1 0 1 0 1	11.8 15.8 11.8 9.3

Table 3.-CHARACTERISTICS OF HOUSING FOR CENSUS TRACTS, BY BLOCKS: 1950-Con.

		A	ll dwelling ar	units by o	ccupancy		by co	welling u ndition : ing facil	and	Oce	cupied dwe	lling un	its	Contra	ct monthly rent ¹		ne-dwellin tructures
Census tract	Block	Total	Owner occupied	Renter occupied	Vacant non- seasonal not dilap., for rent or sale	and non-	Number reporting	No private bath or dilap.	No running water or dilap.	Total	Persons room Number reporting		Occupied by non- white	Number reporting	Average monthly rent (dollars)	Number reporting	Average value (dollars)
3	9123456789 222222222222222222222222222222222222	18 16 12 16 12 7 22 10	1525 10115 11545 6	3 1 2 6 6 1 2 3 7 4	3	-	18 167 12 16 127 2210	1 2 1 25 3	2	1837 123 1162 772 210	1837 12 162 1662 210	1		3 1 22 4 5 1 3 6 5 1 5 6 5 1	4 6.6 6 2 9.5 0 6 4.0 0 3 8.0 0 4 4.8 7 4 1.6 6	123 133 560 154 43	9.08 11.66 18.66 8.50 8.50 7.81 8.26 97.86
	2332 2332 2334 2334 2335 2336 2336 2338 2338 2338 2338 2338 2338	337 237 239 195 182 3150 18	20 14 12 11 5 9 18 7 24	122 112 14 8 128 55	1 3	1 1 1	31 27 23 18 18 32 15 30	3 4	1	326355 1570598	30 25 23 15 17 30 15 29 18	12		10 12 10 7 8 12 8 4 3	51.00 50.50 69.50 8 0.00 6 6.3 7 4 9.60 6 7.50 7 1.66	150 109 95 812 2012	7.70 9.63 16.70 17.65 15.50 9.53 25.80 11.86
	240	1 3	3	1			3			3	3	1	-	1.		1	
. 4 	2 3 4 5 6 7	15 18 32 30 46	12 7 24 22 24	1 8 8 9	2 11 11	2	15 18 32 30 45	1	1	13 7 32 30 33	13 7 31 30 32		1	1 8 8 8	8 1.8 7 7 6.1 2 7 2.6 2	14 18 21 22 32	8.6 8.4 9.6 9.1 8.8
	8 9 10 11	9 7 16 14	7 5 15 11	2 2 1 2	1	,	8 7 16 14			9 7 16 13	9 7 16 13	1		2212		6 5 14 12	6.8 10.5 10.4 8.4
	12 13 14 15 16 17 18 19 20 21	18 31 16 7 115 9 5 18 32	12 23 11 37 37 63 11	5 5 5 5 7 6 3 2 6 1 3	1 2	1 2 1	18 31672 112 4958 132	1	1	17 28 16 7 113 95 17	17 28 16 7 111 39 4 17 30	1	1	5 7 5 7 4 7 3 16 11	68.80 54.71 73.00 58.25 66.10 75.00 76.66 64.36	1120 102 102 103 103 103 103 103 103 103 103	8.0 8.2 8.1 10.8 28.3 22.8 21.7 8.0
	23456790113	28 29 22 25 25 22 103	200 202 188 22 195 67	89 2751152 33	6 2 2 1	1	89929439223 222 224223 10	2	1	8929553 8229553 824809	89929533009 222242199	1	1	87 1655 21143	6 4.3 7 7 6.4 2 7 0.8 3 7 5.0 0 6 6.8 0 8 0.0 0 6 0.66	2092 192 17 183 21 59	7.8.4 8.3 7.4 9.1 9.2.8 7.6 7.5
	34 35 36 37 38 39	16 11 22 30	12 5 12 24	2 4 5 8 6	1	2	16 4 11 22 30			1 4 1 0 2 0 3 0	14 / 10 20 30	1 1 1	. 3	2 4 6 8 6	3 2 2 5 4 1 8 3 5 1 2 5 5 5 8 3	12 5 11 24	7.3 5.7 8.4 10.0
	40 41 42 43	9 11 15 13	11 13 12	4 1 1	1		9 11 15 13			8 11 14 13	8 11 14 12		1	4 2 1	62.50	2 11 12 11	115 133 121
	445 446 478 499 55125 553	41 22 10 12 117 116 119 114	31 42726380 10	6 10 6 13 4 8 6 4 1	1 1 10 1	1 1 1	41 22 10 3 12 17 114 119 111	2 2 1	1 1 14	38 21 10 10 10 10 12 11	38 21 10 10 10 10 11 11	1 8	16	7961446651 8651	7 2.8 5 4 8.3 3 7 1.5 0 7 5.7 5 7 7.5 0 7 3.7 4 4 9.8 3 5 6.0 0	32 8 2 1 5 10 21 10 7	114 120 164 130 51 105 150
	54 55 56 57 58 59	21 22 36 26 16	16 19 25 21	5 3 10 5 3	1	y 1	21 22 36 25 16			21 22 35 26 16	11 21 22 35 26 16	. 1		1 5 3 9 5 2	63.00 41.00 58.88 65.00	10 16 17 20 18 12	9.6 11.5 10.6 11.5 12.6 10.1
	60 61 62 63	9 11 7 20	6 8 6 5	3 2 1 1 3	2	1	9 1 1 7 2 0	1 6	2	10 7 18	9 10 7 18	3	9	2 2 1 14	4 2.6 4	5 6 5 3	9,1 10,5 11,2 6,0
	64 65	17 13	7 6	5 7	3	2	16 13	4	3	1 2 1 3	12 13	2	6	7 7	4 5.0 0 4 4.8 5	6	2.3 13.7

Table 3.—CHARACTERISTICS OF HOUSING FOR CENSUS TRACTS, BY BLOCKS: 1950—Con.

		Al		units by oc d tenure	cupancy		by co	velling ur ndition a ing facili	nd	Occ	upied dwel	ling un	its		et monthly		ne-dwellin g- ructures
Census tract	Block				Vacant non-	Other	Promo	No	No		Persons				Average		Average
tract		Total	Owner occupied	Renter occupied	seasonal not dilap., for rent or sale	vacant and non- resident	Number reporting	private bath or dilap.	running water or dilap.	Total	Number reporting	1.51 or more	Occupied by non- white		monthly rent (dollars)	Number reporting	value (dollars)
- 4	66 67 68	11 6 3	7 4 3 7 5	3 2 103		. 1	11 6 3 110	1 4	1	10 6 3 110	10 6 3 110	3		3 2 102	5 8.3 3 3 1.9 5	7 4 3 1	13.114 10.375 10.500
	69 71 72 73 74 75 76	110 14 8 9 5 13 28	5 7 6 3 8 20	7 1 3 2 5 8	2		110 12 8 9 5 13 28	1		12 8 9 5 13 28	10 8 9 5 13 28	1		8 1 2 1 5 8	4 8.0 0 6 8.0 0 4 4.3 7	6 5 3 6 17	10.583 8.160 5.833 7.950 7.394
	77 79 80 81 82 83	5 5 8 1 5 9 2 4 3 3 1 3	19 7 7 3 8 5	3 4 1 8 5 1 6 2 3	1 1 5	1	5 5 8 1 5 9 2 4 3 3 1 3	2 1 1	,	5.3 8 1.5 8.4 2.8 1.3	53 8 15 8 24 28	2		3 2 1 8 6 15 28	4 6 2 5 7 1 8 7 5 5 1 6 5 5 7 3 6 4 8 9 7 7 7 7	16 5 3 3 2	9.168 11.500 13.000 13.666 6.400
	87 88 89	2 5 16	3 7	2 7	2		5 16			5 1 4	5 1 4	2		2 9	5222	3 4	10.666
	90 91 93 93 94 996 997 98	49 2 22 14 13 12 10	1 4 3 2 6 4	17 10 10 6 4	1 1 1 2		22 14 13 12 10	3	1	21 13 12 12 8	21 13 12 11 8	1		18 11 11 5	7 5.5 0 6 4.8 3 5 8.2 7 5 3.1 8 5 4.1 6 6 8.0 0		15.000
	1001 1002 1003 1004 1005 1006 1007 1009	124 148 906 767 676	4 4 2 4 4 4 5 5 6 4	2 82 1 2 4 5 4 2 2 1 2	1	1	6 12 14 8 9 10 5 7 6	1 1 1	1111	12 14 8 9 10 66 66	12 14 89 10 66 66	3 3	1 6 4 1	12 3 4 4 2 3 1	4 3.7 1 4 6.7 5 3 7.0 0 3 9.2 5 4 7.5 0 3 4.3 3	4 3 5 4	7,375 7,66 8,300 4,500 5,400 6,520 9,500
	1112 1112 11134 1115 1116 1117 1119	6 11 12 15 11 11 18 18	5 7 9 2 8 6 9 12 10	1322652657		1 2 1	6 11 12 6 13 11 11	1 6 5 6 5 1 7 12 2	1 2 6 3 11 2	6 10 11 4 14 11 11 11 17	10 10 4 14 11 11 18		1 1 1 1 1 1 1 1 1 1 1 1 1 1 1 1 1 1 1	2 2 2 4 2 2 4 5 5 2 6 6 6 6 6	19.75 21.66 30.00 27.16 25.00	9 2 6 6 7 5 11	4.500 6.285 4.833 3.400 4.000 4.642 2.509 2.8625
	121 1223 1224 1225 1227 1229 1290	13 14 4 35 13 22 8 21	8 1 6 3 2 11	6 3 28 12 17 6	1 1 1		13 14 4 33 13 22 8 21	4	7 4		1 4 3 3 3 1 2 0 8 8 2 0		3 1 1		6 5.0 (6 1.6 (7 2.8 5 3 3 9 5 4 9 .4 5 5 7 .5 (3 1 .4 6)	65 1 9 1 1 3 1 3 1 1 0	11.833
	131 132 133 134 135 136	12 17 2 1 14 12	6 4 1 6 6	1 3 1 3			1 1 1 7 1 4 1 2 1 0	13 8 8 8	1	1 1 1 1 1 1 1 1 1 1 1 1 1 1 1 1 1 1 1	1 1 1 1 2 1 2 1 2 1 2 1 2 1 2 1 2 1 2 1		-	7 13 12 2 6 9 4 3 2	17.7 32.9 17.6 23.5	1 1 6 6 6 8	4.750 4.416 3.660
	1390 14434 1444 1446 1448 1450 1551	10 8 11 11 15 15 16 16 16 17 18 18 18 18 18 18 18 18 18 18 18 18 18	4 6 6 6 6 6 6 6 6 6 6 6 6 6 6 6 6 6 6 6		5 1 7 3 4 8 4 4 4 4 4 4 4 4 4 4 4 4 4 4 4 4 4 4	L	1 0 8 8 1 0 8 1 1 6 1 6 1 6 1 6 1 6 1 6 1 6 1 6 1 6	5 2 3 3 3 3 5 8 5 5 5 5 8 5 5 5 6 8 5 5 5 6 5 6 6 6 6	1 2 4 2 5	1 1 2	1 1 1 1 1 1 1 1 1 1 1 1 1 1 1 1 1 1 1	3 3 1 5 4 5	1 1 2 1 1	6 8 14 14 15 15 15 15 15 15	3 1.6 7 20.8 3 25.6 3 15.8 L 23.0	66 55 66 3 91 1 1	8.833 7.240 5.300 4.300 3.700 3.733
	151 152 153 157 157 157	19 32 10 28	3 5	5 2	3 :	2	1 19 1 10 2 1	3 6	3	2 1	1 3 9 6 2 0 1 3	0 9 6	2	2	4 0.2	0 8 3	3 14,000 9,000 1 6.62

Table 3.—CHARACTERISTICS OF HOUSING FOR CENSUS TRACTS, BY BLOCKS: 1950—Con.

			ll dwelling				All d	welling undition a	nits and		cupied dwe			Contra	1950 – Co	Value ² of c	one-dwelling- tructures
Census tract	Block	Total	Owner occupied	Renter occupied	Vacant non- seasonal not dilap., for rent or sale	Other vacant and non- resident	Number reporting	No private bath or dilap.	No running water or dilap.	Total	Persons roor Number reporting		Occupied by non- white	Number reporting	Average monthly rent (dollars)	Number reporting	Average value (dollars)
5	1234567890	17 12 12 19 14 10 14 24	8 7 5 10 10 6 8 12	8 5 7 8 4 4 6 12	1	1	17 12 12 19 14 10 12 23	2333	1 3	16 12 18 14 10 14 24	16 12 12 18 14 10 24	1		8 5 6 6 3 4 6	5 4.3 7 6 4.0 0 5 0.6 6 5 3 3.3 3 4 6 2.5 4 8 3 3 5 0 3 6	4 4 5 8 10 4 5 10	13625 10250 12000 12000 10350 9750 8600 7680
	10 112 133 145 115 1189 201	45 47 38 9 25 22 22 19 13 15	25 24 12 6 13 7 14 11 5 8	19 212 263 124 88 77	1 2 1		45 473 389 252 211 112 114	1 2 2 2	1	4 4 5 2 8 9 5 5 1 2 2 9 2 2 1 2 5 1 2 5	44 452 37 25 22 12 12 14	2		19 203 263 125 157 856	4 7.6 3 4 1.5 6 5 3.3 8 5 7.6 0 5 9.1 7 4 8.1 0 6 1.3 3	18 8 4 7 3 10 8 25	7,900 7,988 7,000 7,000 8,328 6,666 9,750 10,437 18,200
:	2345678901	10 10 11 11 10 22 15 11	75516228551	3 5 10 3 6 19 7 6	1 1 1	1 1	1 0 5 1 1 1 1 1 1 0 2 0 5 1 1 7			10 10 10 11 8 21 11 17	1050 1198 2051 117			3 10 4 6 19 7 6	5.33 7.5.60 5.8.25 5.8.23 9.3.8.45 5.5.83 8.2.55 8.2.55	655 151 1646	12,916 12,200 15,000 19,400 9,583 10,500 21,000
	3356789012 3356789012	19 29 14 19 13 14 36 18 20	6 11 8 11 3 8 5 4 4	13 185 699 103 152	1 1 3 18	1	121115897 13145897			199 117 118 118 119 46	17 29 13 17 11 14 18 46	1		11 12112 12112	8 2.4 1 5 7.3 8 5 4.4 0 7 2.5 8 5 0.4 1 6 9.7 7 6 1.5 7 7 0.6 8	1 8 7 10 2 1 4 1 18	22.000 16.928 19.730 15.750 10.625 13.705
	3456780123 4455555555555555555555555555555555555	21 27 312 117 117 110 211	11 18 13 8 2 3 7 4	9 9 15 4 15 8 10 4	1 1 2	1.	27027160 111111 11	2	1	20 27 28 12 17 11 17 8	19 27 27 12 17 11 17			10 8 14 15 8 96	5 6.1 0 67.3 7 7 1.5 7 4 4.2 5 5 1.8 5 5 1.6 5 6 6.6 6	8 17 12 7 2 2 6 1	11.312 16.311 21.158 22.000
	55578012345 566666666666666666666666666666666666	3 5 5 1 1 1 4 9 2 3 5 4 4 4 1	14 18 5 18 13 10 15 14	16 18 17 35 26 10	4 1 3	8	30610 110 4 8 8 8 3 3 6 3 3	1 2 1	1	30 336 11 35 48 32 61 24	30 36 11 35 4 8 32 60 24	1		15 17 69 19 19 44 10	4 2.7 5 6 9.3 5 6 4 1.5 7 7 8.3 0 5 7 6.3 6 5 1.4 0	7 13 4 13 15 18	17.885 12.142 17.576 13.500 14.576 19.800 10.7537
	66 67 68 69 70 71 73	379 177 15 24 13	8 3 6 1 7 1 5	27 159 127 173 8	2 1 1 2	1	37 18 14 15 24 4	1	1	35 18 15 13 24 4	35 18 15 13 24 4	1 1		27 16 9 11 16 3	63.77 59.18 55.55 53.27 68.87 48.66	5 1 5 1 5	12160 17300 11740
6	1 2 3 4 5 7 8 9 1 1	10323427272 133427272 119	2 10 5 14 96 7	73128 23128 51112	1 1 3	1	12233 5279 6213	8 2 11 3		93123 2133 627	92122 227	1 1 1 5 1	1	4 11 23 27 50 13	49.00 41.36 51.91 59.66 49.24 72.76 47.81	2 35 562	13333 16800 17000 10833
	12 13 14 15 16 17 18	12 58 27 36 17 15 25	8 27 9 13 8 3	27 12 12 12 14 14	2	22121	12 57 27 36 165 25	10 1 2 3	8 1 3	19 1245 347 124	19 12 54 25 34 17 13 24	1 2 1	3	1 2 4 2 9 1 6 2 2 9 9 1 4	6 0 .7 5 5 4 4 1 1 2 7 3 3 6 7 1 1 1 5 5 7 9 2	5 7 18 3 8 6	1 0.8 0 0 1 2.1 4 2 1 1.2 2 2 1 2.3 3 3 1 3.1 2 5 1 0.3 6 6 2 0.0 0 0

Table 3 -- CHARACTERISTICS OF HOUSING FOR CENSUS TRACTS, BY BLOCKS: 1950-Con.

		Al	l dwelling i	units by oc d tenure	cupancy			velling ur ndition a ing facili		Occ	upied dwel	ling uni	ts		et monthly rent ¹	Value ² of or unit st	ne-dwelling- ructures
Census tract	Block	Total	Owner occupied	Renter occupied	Vacant non- seasonal not dilap., for rent or sale	Other vacant and non- resident	Number	No private bath or dilap.	No running water or dilap.	Total	Persons room Number reporting	1	Occupied by non- white	Number reporting	Average monthly rent (dollars)	Number reporting	Average value (dollars)
6	1901 221 2235 2267 233	9572317522 3 224	95351357	982 251 171 38	1224111	1	1957 323 217 44	1 3 1 6 8	1	1835 8820 882 8845	12582062 2242	1 9 1	1	9 18 4 29 1 16 19 38	61.667 45.003 8.003 52.005	8 1 1 2 2 2	18375 23.000
	32 334 35 36 37 38	14 27 15 20 55 7	1 5 4 2 1 2 3 3	12 21 10 18 37 22 4	1 1	1	11 215 1189 257	2 10 4 2		136402 1202 1202 17	13 25 14 20 50 24 7	3 1 1 2		122 108 155 24	4125 5827 5720 73.00 5635 837.50	1 3 7 2	14.00
	442 4467 4467 44945 555	13 48 37 95 21 37	1 5 10 1 2 2 1 2 3	10 41 27 9 4 18 25	1 2	1 1 1	13 48 35 95 21 33 6	1 1 4 2	1 1 2	11 46 37 9 5 20 23 7	11 46 36 9 5 20 23	10	3	26 9 37 27 25	5 3.1 8 4 8.9 5 6 2.4 6 5 6.6 6 6 0.0 0 6 3.7 6	1	8 2 .0 0 6 .0 0
	56 57 58 59 60	13 30 8 22 52	12 5 8 27	10 17 3 14 21 10	4	1	13 30 8 22 52	1	1	13 29 8 22 48 20	13 29 8 22 46 20	1		10 16 3 13 24 11	6 5.9 0 5 5.9 3 6 5.0 0 6 3.4 6 7 0.2 5 5 8.1 8	10 4 8 24	14.30 23.12 16.12 15.20 14.00
	623 645 667 666 666 666	21 24 23 39 42 28 26	10 12 7 9 4 4 33	11 14 29 43 16 22	1 1 1 2 2	1 1	21 23 38 44 29 26	1 1 7 4	5	23 21 38 47 20 25	23187995 22187995		1	11 12 30 43 17 6 23	6 8.7 8 6 1.4 1 6 0.0 3 4 5.5 8 5 8.0 5 4 9.1 6 4 7.6 9	12 1 4 4 3 2 2	14.75
	70 734 75 76 778 789 81	3 6 33 18 14 21 34 35 41	1 6 8 5 12 12 12	236709 1628 288	1 1		33638 3814 214 335 41	3 6 2	1	336 338 1814 211 344 3440	3 6 33 18 14 21 34 40	1 1 1 1 2	:	2367895199	5 6.6 6 4 8.5 1 9 5.0 0 4 7.0 0 4 6.1 3 5 6.7 6 6 4.3 1	3 3 3 3 3 3 3 3 3 3 3 3 3 3 3 3 3 3 3 3	16,00 25,00 15,00 11,53 17,33 20,57
	823 834 856 887 889 991	2139396 229396 22731	56125232 8	167 1122 224 165 18	1	1 1 2	20 227 235 26 19 26 36	1 5 4 7 1 1 17	1 4 7 1 1	21 22 23 23 27 69 27 31 66	21 22 23 27 6 19 26 31 64	2 1 2 1	1 4 2 1	1 4 2 5	6 3 7 8 1 8 5 9 8 8 8 8 9 8 8 8 8 9 8 8 8 9 8 8 8 9 8 8 8 9 8 8 9 8 8 8 9 8	5 2 1 1 5 2 1 5 5	15.75
	9 2 9 3 9 4	23 30 15	4 4 2	18 25 12	1 1	1	2 3 2 9 1 5	2 3 3	2 1 2	2 2 2 9 1 4	22 29 14	8	4	18 23 12	5 4.0 0) 1	
7	1 2 3 4 5 6 7 8 9	1 33 21 47 27 3 9 26 11 13	3 8 2	15	1 2	1	4 4 2 7 3 2 7	12323	1 10 3 1	33 17 44 27 33 8 23 11	27 33 8 21 11	3	1		2 5.68 6 5.9 4 6.38 5 0.5 6 8.40 5 2.56 6 4.3	3 2 3 1 1 1 3 5 5 2 3 3 8 3 8 3 8 3 8 3 8 3 8 3 8 3 8 3 8	6.3 21.6 25.3
	112 123 145 166 180	27 16 6 50 1	23	8 3 2 5	1	1	12	1 4	1 1 1	25 7 16 6 48 14	13 6 41		1 1 1 1 1 1 1 1 1 1 1 1 1 1 1 1 1 1 1 1	1 9 3 7 3 2 2 2 6 1 1 1	2 8.3 6 5.7 8 4.66 6 3.1	3 3 1 7 6 3 3 12 0 8	31.6 29.7 14.0 24.2 30.3
	19 20 21 22	130 20 75	6 6		1 2		13920			118	1 7		1	114	5 8.5 4 8.4	0 2 2	19.0

¹For renter - occupied dwelling units and vacant nonseasonal not dilapidated units, for rent.
²For owner - occupied dwelling units and vacant nonseasonal not dilapidated units, for sale only.

Table 3.-CHARACTERISTICS OF HOUSING FOR CENSUS TRACTS, BY BLOCKS: 1950-Con.

		A	II dwelling	units by o	ccupancy		by co	welling undition a	ınd	Oc	cupied dwe	lling un	its		ct monthly rent ¹	Value ² of o	ne-dwelling- tructures
Census tract	Block	Total	Owner occupied	Renter occupied	Vacant non- seasonal not dilap., for rent or sale	and non-	Number reporting	No private bath or dilap.	No running water or dilap.	Total	Persons room Number reporting		Occupied by non- white	Number reporting	Average monthly rent (dollars)	Number reporting	Average value (dollars)
7	2345 225789 229012	89 155 404 27 114 181	1 7 7 2 9 4 3 7 6	7 7 8 30 22 18 11 11	1 1	2	39 155 246 29 148 21	1 4 2 6 3	1 2 2	7857247011480	78 157 237 237 114 188 20	2 3		687 3218 1111115	33.56 63.514 49.80 657.05 32.33 46.81 51.20	43 54253	27.500 10.266 7.600 5.250 8.900 10.666
	3 3 3 4 3 5 3 6 3 7 3 8 3 9 4 0 4 2 4 3	14 21 26 18 27 57 14 3 21	5 8 6 5 2 4 2 7 6	9 19 19 25 12 51 13 19	2	1 1 1	14 21 26 18 26 51 4 20 14	3 6 1 10 1	1 6 1	140 255 177 551 430 15	140 257 257 251 205 125	5		9292527338 12527338	36.7 7 57.50 45.00 39.33 58.38 53.14 53.33 54.00 65.37	3 4 3 4 1 1 6 3	7333 14750 10000 18500
	445 447 449 55123	16 19 12 22 20 9 18 26 35	5 5 1 1 1 4 5 3 3 2 2	9 137 11 18 14 8 14 23 32	1 1 1	1 1	16 19 12 21 19 17 22 35	1 3 1 3 3 4	1	14 18 12 22 19 17 26 34	12 15 7 12 21 19 8 17 25 34	1 1 3 5 1		9 116 116 116 118 123 32	7 2.4 4 7 2.0 0 3 9 3 3 5 0 4 5 5 4 9 3 4 0 4 0 3 3 2 5 7 3 4 6 9 0 4 7 6 1 .8 4	311134 111	26.666 11.333 18.875
	556789 555556234	23 15 22 9 13 11 7 17 4	3635552435	18 9 19 4 7 6 4 12 1	1	1	23 15 22 9 13 6 7 17 4 16	3 1 1 11	1 1 7	21 15 22 9 12 16 16 4	21 15 22 9 12 11 6 16	1 1 3	. 8	20 9 19 4 6 5 12 1	63.95 41.11 50.89 62.50 43.33 30.83 32.80 18.00	&5&45&5A54	10.333 14500 17.000 6.440 16.666
	65 667 68 69 70 71 72 73	14 42 62 30 41 14 15 10 15	4212322112	10 38 58 23 35 7 13 10	2 2 1 5	3 3 2 1	149 598 27 36 14 15 10 15	21 31 4 18 2	24 2 15	140 595 23 95 110 112	149 585 585 150 1136	4 9 1		10 39 58 24 36 10 13 13	57.90 49.56 44.50 43.75 40.44 56.80 65.00 64.90	2 1 11 2	
	77 78 79 81 82 83 85	10 21 21 31 31 31 31 21 21 22	67231 146	12698386717	1 1 2	1111	100 200 23 31 31 81 25	1 22 2 1 6	1 1 1	10 19 18 12 29 30 20 23	10 19 18 12 23 90 22	2 1	1	13 16 89 18 17	6050 5223 5468 5812 5827 5137 5920 4205	3 3 3 3 1 1 1	13000 16666 20666
4	86 87889 90 9123 9934 9956	29 217 4 303 161 223 151	4 1 2 2 2 4 5 1	23 166 188 30 125 114	1 2 2	2	28 20 17 28 29 16 22 14	18 17 9 20 27 15 17	16 7 3 20 18 10 7	27 20 17 4 30 32 149 21 15	27 20 164 30 332 14 29 215	9 3 8 11 12 7 10	1 17 13 1	166 166 27 29 10 26 18	2 4.0 4 2 0.3 1 3 4.5 6 3 5.7 5 1 5.2 5 1 8.1 7 1 2 4.5 3 5 0.9 4 5 4.6 4	4 1 2 2 3 1	3.500
	98 99 100 101 102	3 9 24 48 30	5 3 13 8	3 4 19 32 22	1 3	1	3 8 24 47 30	1 4 1 1	1	3 9 22 45 30	3 8 20 45 30	1		3 4 20 34 20	47.66 5625 51.70 54.00 46.65	3 1 7 5	69.333 21.714 30.800
8	2 3 4 5 6 8 9 10 112	133 45 227 122 155 15	10 22 29 20 4 6 1 10 12 14	1 16 22 26 9 55 3	1	2	133 412 72 125 155 155	31 22 12 10 10 10 8	1 4 3 4 3 6 7 2 2 2	113 45 226 120 115 115 115	11 43 22 62 120 15 15	1 4 1 3 1 3 2 2	36 21 6 12 10 15	1 12 1 1 5 9 5 1	1991 2240 1566 2100 1833	11 22 22 19 4 4 7 12	4.31 8 3.41 3 2.90 0 5.00 0 3.35 3 2.85 0

Table 3.—CHARACTERISTICS OF HOUSING FOR CENSUS TRACTS, BY BLOCKS: 1950—Con.

	T							velling u		CENSU	O IKA	.C15,	DI BI	 	1950 — Co	T	
		A.		units by or d tenure	cupancy		by co	ndition a	and	Oce	cupied dwe	lling uni	its		ct monthly rent ¹	Value ² of o unit s	ne-dwelling- tructures
Census tract	Block	Total.	Owner occupied	Renter occupied	Vacant non- seasonal not dilap., for rent or sale	Other vacant and non-resident	Number reporting	No private bath or dilap.	No running water or dilap.	Total	Persons room Number reporting		Occupied by non- white	Number reporting	Average monthly rent (dollars)	Number reporting	Average value (dollars)
8	13 14 15 16 17 18 19 21 22 23	13 9 13 14 10 17 31	11599664386	2445286245 12	1	1 1	139 133 133 130 166 33	5585425111 11	226431218	19348 1184 1152	139 134 83 115 215 32	1 1 1 3 1	1 1 1 7 1 0 1 1 6 1 3 7	133327534	28.33 19.33 10.66 27.00 20.40 36.15 32.25	11 4 8 8 6 4 3 3	3.1 4 5 5 2 5 2 5 2 5 2 5 3 5 4 1 2 5 5 4 1 2 5 6 3 5 6 3 5 1 0 3 5 0 0
	24 25 26 27 28 29 31 32 33	8 20 10 7 14 10 13 10	3 15 8 6 6 6 7 5 4 11	5 5521837837	8	1	11 8 19 10 7 14 10 14 10 18	5 4625858950 1	4 412 235926	11 820 10 7 14 9 14 13 7 18	11 8 20 10 7 14 9 14 12 7	1 2 1 2 1 3	8 20 8 7 14 8 12 13 7	5 5 5 1 1 8 3 7 7 5 6	1 8.6 0 2 8.2 0 1 9.0 0 2 1.6 2 1 7.3 3 1 5.4 2 1 7.7 1 2 6.6 0 2 0.1 6	3 137 6 4 6 4 5 3 8	4.000 3.069 4.100 2.3160 2.466 1.450 2.500 2.737
	356 37 38 39 40 412 43 44	10 1 2 20 10 11 9 9	, 17 6 9 7 7 9 5	2 3 2 2 2 3	1	1 1 1	10 20 10 11 9 9	3 8 7 8 3 8 5	1 2 7 7 1 5 4	19 11 11 9 9 8	19 9 11 9 9	1 2 2 1	1 9 8 1 0 9 9	132222	25.00	8 1.5 2.9 7 7 9,5	4.875 4.620 3.066 1.400 3.357 1.588 2.980
	45 467 489 490 55 55 55 55	11 13 14 15 27 19 21 12	3 8 4 9 13 7 10 2	7 5 10 6 14 10 9 4 8	2 2	1	11 13 14 14 26 19 2 12	3 4 1 4 14 3 5 2	3 3 10 1	10 13 14 15 27 17 19 6	10 13 14 15 27 17 19 6 12	1 3	15	7 5 10 5 14 12 11 4	2714 2140 1940 2180 1985 4066 4236 5825 5325	3 8 4 6 8 2 7	5.666 4.812 4.750 5.416 4.125 6.000
	5678901234 5555666666	10 13 8 12 13 9	4 7 8 11 8 5 9 7 6 2	6 4 1 5 4 1 4 7 7		2	10 13 8 12 13 10 10 12 9	1223768396	1 1 2 4 6 3 7 2	10 11 8 12 13 9 10 111 13 9	10 11 8 12 13 9 10 10 13	1 1 1 1 2	10	62 1541266	38.50 23.80 13.00 13.50 18.16	3 6 8 11 6 5 9 7 6	6,000 7,066 5,725 6,181 4,333 4,400 4,611 4,357 2,416
	6567 667 689 701 775 77	26 17 11 20 10 5 2	4 6 6 15 8 4	2 2 1 1 5 4 1	1	1 1	26 16 11 20 10	18 7 5 11 1	12 6 5 9	26 17 11 19 9	26 16 11 19 9	4 1 4 3	17	21 10 5 4 1	18.33 22.80 15.80 17.75	4 5 5 1 3 8 5	2,575 2,520 5,800 1,861 6,000 5,800
	78 79 80 81 82 83 84 85 86	17 20 18 14 17 16 15 14 25	15 12 12 9 6 7 7 5 15 7	6 5 4 9 8 5 7 10 7	1 1 1	2 2 1 1 2 2	16 18 18 14 17 16 15 12 23	2 14 11 9 11 13 11 8 10	2 6 6 5 4 1 2 5 4 8 2	187355 117355 1122 1251	19.73551 11.73551 11.254	2 2 1 2 2 2 4 3 2	17 13 12 15 12 10 24	6 4 4 10 8 4 6 10	19.00 23.00 16.25 19.10 24.87 16.00 22.83 17.00 16.57	13 12 12 9 4 55 4 14 6	65483 24083 240845 24085 2400 3400 3400 3400 3400 2500
	8890123 999999999999999999999999999999999999	15 16 13 19 11 9 11 15	6625656877	8 10 4 8 13 6 33 6 4	2	2	15 16 13 19 9 11 15 13	11 12 57 11 64 84 3	7 11 4 2 10 6 3 4 4 3	14 16 13 19 11 13 13	14 16 13 19 11 13 13	1 1 1 3	16 13 18 11 8	6 9 2 6 12 4 3 8 4	17.00 19.44 21.83 21.25 22.75 12.66 12.33 32.87 53.75	3223 4566666	4,000 5,000 2,900 2,620 3,686 4,083 5,250 5,966
	98 99 100 101 102 103 104	14 14 16 20 22 16 12	5 4 7 7 6 8 8	8 10 9 13 14 8	1	1	14 13 16 20 22 16 12	7 7 7 11 10 10	1 5 4 11 10 8 4	13 14 16 20 20 16 12	13 14 16 20 20 16 11	3 2 5 2 1 1	11 20 19 16	9 7 9 13 14 6 3	4 0.0 0 1 7.7 1 2 7.7 7 1 7.0 0 2 3.7 1 2 7.5 0 1 9 3 3	4 2 6 6 4 6 7	5.500 3.666 6.666 6.625 2.900 5.000

Table 3.—CHARACTERISTICS OF HOUSING FOR CENSUS TRACTS, BY BLOCKS: 1950—Con.

		Al		units.by oc d tenure	cupancy		by co	velling ur ndition a ing facili	nd	Occ	upied dwel	ling uni	ts		ct monthly rent ¹	Value ² of or unit st	ne-dwelling- ructures
Census tract	Block	Total	Owner occupied	Renter occupied	Vacant non- seasonal not dilap., for rent or sale	Other vacant and non- resident	Number	No private bath or dilap.	No running water or dilap.	Total	Persons room Number reporting		Occupied by non- white	Number reporting	Average monthly rent (dollars)	Number reporting	Average value (dollars)
8	105 1067 1008 1109 1112 1112 1113	258 114 1162 118 117 115 110	13735679357	12111960 108593	1	1 1 1	258 144 1128 1155 1155 1155 1155	8635963544	4632722421	25 18 14 127 177 18 14	25 18 114 117 117 118 110	1122221331	238 144 1106 117 110	11 10 10 10 10 15 19 3	23.36 20.75 20.60 16.50 19.75 28.75 22.14 14.3	9313479354	5.500 6.600 3.666 4.075 3.428 3.122 3.400 2.400
	115 116 117	15 25 8	9 12 7	1 0 1	3		13 25 8	10 14	6 11	15 22 8	15 22 8	2 6	15 22 8	1 0 1 1	2 2.0 0 2 6.3 0	7 1 4 7	2.642 4.207 5.714
	118 119 120 121 122 123 124	31 64 128 13 10 16	11 10 38 4 6	19 42 83 7 2	11 2 1 2	1 1 5 1	30 64 127 13 9	24 40 93 9 2 13	17 20 73 3 1 9	30 52 121 11 8 16	29 52 121 11 8 16	14 24 2	30 47 116 10 7	18 49 80 5 3	2 4.66 2 3.1 4 1 6.27 2 6.8 0 2 3.0 0 1 8.6 6	7 7 37 3 6 3	2.171 6.171 3.200 2.666 3.350 3.933
	125 126 127 128 129 130 131 133 134	16 27 20 28 20 21 5 4 18	9 12 10 11 9 16 4 4 3	14 9 17 10 5 1	1	1 1 1	122222 222 116	10149952137	8 9 4 5 9 4	121212 121212 111	12698915456 112121116	2 2 5 1 1 4 2 2	19 27 18 20 5 4	12 17 17 5 1	31.50 21.66 25.00 23.82 26.66 28.60	11 7 7 7 13 4 43 5	2,983 6,618 9,785 6,142 8,428 9,100 4,750 4,750 4,600
	135 136	10	5 5	5 2		1	9 8	3 2	1 2	10	10	1		5 2	3 5.20	4 4	6.750 5.750
	137 138 139 140 141 142 143	2 4 17 17 27 18 16 2	6 8 4 13 13	15 9 12 14 4 7		3 1 1 3	23 17 17 26 18 16	19 14 15 21 7 12	16 9 15 18 1	21 17 16 27 17	21 17 16 26 16 13	4 2 3 2 1	19 17 16 27 14 12	15 8 12 14 4 3	1 9.9 3 1 5.1 3 2 2.3 3 1 8.3 5 2 7.6 6	2 6 3 10 11 4	3,48 3 4,16 6 4,00 (4,09 (4,25 (
	145 146 147 148 149 150 151	7 3 23 41 15 27 11	16 18 7 14 7	2 3 6 2 3 8 1 3		1	7 3 23 41 15 26 11	2 6 12 8 15	1 1 2 12 5	6 3 22 41 15 27 11	6 3 22 41 15 26 11	2 3 5 2 2 3	19 37 1.4 27 11	2 3 6 22 8 13 4	4 0.0 0 3 6.6 6 2 7.4 0 1 3.5 0 1 5.3 8 1 7.7 5	1 4 1 3 7 1 1 5	4.65 7.49 7.78 4.59 4.60
	153 154 155	26 17 3	8 5 2	1 8 1 2			2 5 1 6 3	23	21	26 17	25 17 3	9	25 17 3	16 11	1 5.5 6 2 1.6 3	6 5 2	2.61 3.60
	1557 1557 1559 1661 1663 1664	10 14 5 19 12 6 11 18 41	19 28 11 5 7 8	10 13 10 26	1	1	10 14 5 18 12 6 11 16 40	1683 1894 94 143	5 7 3 10 8 3 7 11	14 5 18 12 6 10 18 41	9 1 4 5 1 8	7 22 23 35	9 14 5 18 12 6 10 18	8 5 2 9 1 1 3	17.25 20.80 21.11 19.00 16.00 22.44	1 7 2 6 9 3 6 2	4.42 3.58 3.22 3.46 2.85 4.38
	165 166 169 171 172 173	5 9 23 ·4 6 11	4 6 14 4 6 10	8 4 2 5	1	1 3	5 9 23 4 5 11	2954395	1 8 2 4 3 9 4	4 6 22 4 6 11	11	2 1 2	6 11 11	4 2 5 1	31.00 23.75 21.60	2 4 8	3.05 1.78 3.64 3.50 3.50
	175 176 177	15 10 13	5 4 6	1 0 6 7			15 10 13	10 9	1 0 7	15 10 13		2	15	10	2 3.4 0 1 9.3 3 2 5.7 1	3	3,33
	178 179 180 182 183 184 185 186 187	35 18 17 10 9 21 9 13 17	19 60 105 79 55 78	15 126 55 22 11 4 8	1	1	34 16 17 10 9 21 9 13 17	27 12 5 23 12 33 10	27 12 1 5	3 4 18 16 10 9 20 9 13 17	18 16 10 9 20 9 13	1 1	1 5 1 5 1 5 1 0 1 0 1 1 8 1 3 1 3 1 3 1 3 1 3 1 3 1 3 1 3 1	12 5 4 12 4 8	17.91 22.25 25.62 16.87	2 7 4 7 7 5 5	2.45 4.14 9.75 7.97 4.97 3.36 2.71 4.48
	189 190 191 192 193 194 195	12 65 58 88 42 25	7 29 24 31 12	5 34 31 87 10	1	3	5 8 8 7	7 20 16 26 10	12 9 20	1 2 6 3 5 5 8 7 4 1 2 5	63 55 87 41	1	1 2 1 2 1 2 1 2 1 2 1 2 1 2 1 2 1 2 1 2	3 2 3 0 8 8 1 0	1 8.7 8 2 0.7 6 2 1.8 4 1 4.1 0	21 21 27	2.62 3.37 3.85 2.53

Table 3.—CHARACTERISTICS OF HOUSING FOR CENSUS TRACTS, BY BLOCKS: 1950—Con.

			ll dwelling	units by o			All do	welling us indition a	nits and		cupied dwel			Contra	ct monthly	Value ² of o	ne-dwelling- tructures
Census tract	Block	Total	Owner occupied	Renter occupied	Vacant non- seasonal not dilap., for rent or sale	Other vacant and non-resident	Number reporting	No private bath or dilap.	No running water or dilap.	Total	Persons room Number reporting		Occupied by non- white	Number reporting	Average monthly rent (dollars)	Number reporting	Average value (dollars)
8	196 197 198 199 200	3 48 56 1	1 27 45	2 19 11	1 2	1	3 48 56	3 3 9 4 3	3 14 13	3 4 6 5 6	3 46 56	2 7 9	3 4 1 4 8	2 18 9	1938 1833	1 22 42	1.527 1.776
	201 202 203 204 205	15 55 17 14 22	7 5 14 11 13 11	8 41 5 1	Z.	1	12 13 55 17 14 21	6 11 4 7 4 12	6 5 4 2 5	103 556 142 2	10 13 55 16 14 21	4 9 2 2	5 11 5 16 12 22	4 8 41 5 1	3 0.0 0 1 2.5 0 2 1.6 5 2 1.8 0 2 1.4 5	7 5 14 7 10 8	4.057 1.720 4.235 6.800 7.000 4.250
	207890123 20011123 2211113 22115	18 13 21 16 37 46 38	1 1 9 8 2 9 5 2 4 2 2 4	6 7 3 1 8 1 7 2 1 6 3	1 1 1	1	17310 11637 17598	49 11 15 15 11 44 38	4 5 6 4 4 1 7 3 8 3 5 7	18200 1063 1468 7	11200636687	1 52 4 2 4 10 11 2	18 113 122 122 181 124	67 3 16 18 19 13	19.33 20.28 15.00 14.00 27.68 16.84 16.00	1589728295 21	1 2,318 4,520 2,105 2,222 1,428 2,987 2,5864 3,333
	216 217 218	9 2	6	3		-	9	1	1	9	9	~	1	2	21.00	5	4.620
	219 222 222 222 222 222 222 222 222 222	35 7 5 7 3 9	7 3 3 4 3 6	25 3 2 3 3	1	8	3 5 7 5 7 3 9	3 3 7 5	29 6 5	3 2 6 5 7 3 9	32 6 5 7 3	1622		26 3 1 3	18.65 21.66 51.66 36.66	4 4 2 3 3 6	2.250 7.075 4.833 4.666 3,333
	2289012333333333333333333333333333333333333	25 88 10 14 8 5	15759601033	7 1 1 3 4 5 2	1	2 1 1	25 8 10 9 14 8 5	8 2 1 4 5 3 2	7 2 1 4 5 2 1	22 7 6 10 9 14 8 5	22 7 6 10 9 14 8	1 1 1 1	1	7 11 12 3 4 2	1 2.0 0 3 9.2 5	157366823	4.400 6.214 8.333 5.883 8.833 18.875
9	1 2 3 4 5 6 7 8 9 10	14 15 21 21 18 7 17 17 14	8 7 13 14 11 5	3 7 5 7 2 7 8 4	1	2 1 3	14 15 21 21 18 7 7	13 12 15 10 9 3	131 156 11 45	114 18 218 77 173	11 14 18 21 18 7 6	4 1 2 2 1 3 3	11 14 20 18 7 163	4 6 4 7 6 2 7 7	21.25 20.15 25.75 25.28 25.00 30.28 26.75	67 10 10 94 89	2.333 3.5460 3.030 3.133 3.500 3.525 4.111
	11 12 13 14 15 16 17 18 19 20	12 7 18 28 52 50 23 13 7	7 44 9 8 5 8 4 22 5	539 250 444 159 544	3 2 1	2	12 77 28 508 483 137 28	6 1 3 24 27 43 12 2 3	2 1 7 10 21 7	127 185 489 237 29	12 7 18 25 47 49 23 13 7	1 16 10 15 5 14 5	1 6 5 6	5 2 8 2 6 4 1 4 4 4 1 5 8 4 2 1	1 4.4 0 2 6.2 5 2 6.4 2 1 7.5 8 1 3.3 6 2 3.0 0 2 5.3 7 2 9.5 0 1 4.6 1	738 7164 25	3.971 3.733 5.062 2.500 4.300 8.625 4.500
	21234567890 2234567890	21 25 19 16 13 18 26 25 19	10 13 15 8 8 9 16 9	11 12 3 8 5 9 10 14 9	1	1 2	21 25 19 11 11 25 11 25 11	16 15 12 12 13 10 24 23 18 31	10 3 9 6 10 8 24 20 18 29	2586386399 1122312	21 257 1163 1186 2399 29	7 2 6 3 2 4 1 0 7 8 1 6	25 13 12 9 11 8 11	11 123 5 3 7 6 15 9	1318 25.83 11.00 2020 1666 18.00 11.66 18.00	9 10 10 4 7 7 6 4 8 8	3.420 5.200 2087 2087 24.214 3.025 23.702 1.8
	3123345 3345 3367 3390	311 27 181 217 212 268 26	13 13 11 12 13 10 7 6 9	17 85 68 5 14 19 18 9	1 1 1	1 1	31 21 26 12 12 12 26 26 26 26	279 117 122 131 101	26 13 10 1 3 10 11	30168125 20125 201225 201225 201225 201225 201225 201225 201225 201225 201225 201225 201225 201225 201225 201225 20125 20125 20125 20125 20125 20125 20125 20125 20125 20125 20125 20125 20125 20125 20125 20	3168151 2151 2276	9 7 7 4 4 4 7 11 5	13 23 13 19 14 18	17 8 14 5 8 6 14 20 18 7	1547 15.75 1742 17.80 17.00 1416 18.07 24.60 24.22 23.57	9 13 7 6 4 8	2.333 4.002 2.722 3.192 3.385 4.665 4.625 5.090
	41 42 43 44 45 46 47	23 47 29 20 19 20	7 19 11 11 4 8 11	14 28 18 10 9	1 1		21 47 27 20 5 19 20	13 19 13 3 9	6 4 4 4 6	21 47 29 19 18 20	20 47 28 19 5 18 20	8 1 0 8 4 1 3 2	2 3 3	13 26 16 8 10 8	2 2.4 6 2 0.8 8 1 9.5 6 4 3 2 5 1 2 3 0 2 3 1 2	15 6 8 4 5	5.575 5.406 6.166 6.537 5.700 5.900

Table 3.-CHARACTERISTICS OF HOUSING FOR CENSUS TRACTS, BY BLOCKS: 1950-Con.

		A	ll dwelling an	units by o	cupancy		by co	velling u ndition a ing facili	nd	Occ	cupied dwe	lling un	its		ct monthly rent ¹	Value ² of o	ne-dwelling- ructures
Census tract	Block	Total	Owner occupied	Renter occupied	Vacant non- seasonal not dilap., for rent or sale	Other vacant and non- resident	Number reporting	No private bath or dilap.	No running water or dilap.	Total	Persons roor Number reporting		Occupied by non- white	Number reporting	Average monthly rent (dollars)	Number reporting	Average value (dollars)
9	489 55123 5534 555 557	68 26 19 14 14 46 37 21	41 13 13 9 6 9 8 26 19	2522641461165	1 5	1 1 1 1 2	6869 1148 1144 331	39 15 13 10 12 24 32	135 14 125 790 28 18	6659 137 1177 1177 331	6659 137 1147 334 21	1275544552111186010	4 0 9 2 5 2 3	25054 156933	23.40 15.80 17.60 13.25 18.60 17.50 18.63 11.00	29 109 855 383 13	5.5.5 4.0.5.5 4.0.5.5 3.6.6.0 2.8.0 4.1.9.6 1.9.6 1.9.6
	58 59 60 61 62	14 18 21 20	9 10 15 13	3 7 5 6	1	2	14 18 21 20	13 17 20 19	11 11 15 15	12 17 20 19	12 17 20 19	7 12 11 11		3 6 4 6	19.33 16.16 17.00 30.50	8 8 12 11	2,537 2,262 1,983 2,209
	63 64 65 67 69	2 9 22 24	7 22 13	1	1 4	1	9 22 24			8 2 2 1 9	8 22 19	1 2		1 5	43.60	8 20 14	8.175 7.310 12.571
	70 71 72 73 74 75 76 77 78	10 33 14 18 14 34 23 11	9 1 3 9 10 12 24 4 17 5	1 2 4 7 2 6 1 5 6	1	. 1 3 1	10 33 14 18 14 34 35 23	6 8 1 9 3	3 5 1 6 1	10 33 137 174 30 5 22	10 33 137 14 30 5 22	2 3 1 2 1		1 1 4 7 2 5 1 4 6	61.25 32.85 50.00 26.25 40.83	9 13 9 8 123 4 153	8.033 7.833 10.444 6.568 7.783 6.213 4.000
	81 83 84 85 86 87 88 89 90	21 24 22 22 26 40 16 34	12 13 19 18 8 13	11 5 6 7 24 6 20	S	1 2 1 3 1 3	242 225 225 3163	7 14 21 15 25 15 29	5 9 15 13 1 23 20	238 125 25 25 37 131	238 125 225 237 131	5 7 10 9 12 12 12	20	11 4 6 5 24 6	30.54 20.00 19.16 22.80 13.83 14.66 17.10	9 13 15 13 60 8	5.777 31.63 34.45 4.783 2.459 3.451 3.924
	925 966 977 989 1001 1002 1003	61 33 19 30 18 18 14 18	972676227	4 105 257 24 111 116 7	1 1 1 1 1	2 1	61 31 18 28 18 18 13 18	60 18 14 21 11 8 11 14 10	6612096936 12096936	192 3 190 3 177 113 114	47 32 19 29 17 17 13 18	3 6 7 7 1 0 4 5 9	1 4 5 1 0 3 1	9 26 17 24 10 12 11 16	33.88 25.76 19.94 14.70 22.30 36.66 17.98 32.50	551545226	7.70 11.40 6.50 2.67 13.33
	104 105 106 107 108 109 110 111 112 113	324 145 292 238 184	2 3 1 1 1 1 1 1 6	1 13 14 26 20 27 46	1	2 1	3 4 14 15 29 22 3 18 53	2 11 117 19 16 35	2 10 8 27 19 14 32	3 4 14 15 27 21 3 18 52	3 4 14 15 27 21 3 18 51	1 5 2 15 11 3 3 15	15 10	1 12 14 26 18 17 44	15.91 16.42 14.92 14.05 13.00 21.40	1 1 1 1	10.50
	114 117 118 119 120 122 123 124 125	10 34 22 16 20 4 25 7	23 15 12 9 8	6 16 10 7 12 4 20 4		1 3	26 34 21 16 20 4 24 7	198 161 16 187 4	14 18 10 10 13 8 5	29 31 22 16 20 4 25 7	29 31 205 15 19 25 7	1 6 1 5 8 8 5	2 8 1	5 11 7 7 9 4 19 3	21.60 24.72 18.28 18.71 18.11 15.00 14.84 15.33	18 9 6 5 4 4	1.63 1.68 1.46 3.76 6.62 5.25
	126 127 128 129 1332 1333 1334 1335 136	2 19 17 11 24 20 21 7	3 1 7 1 7 2	92 120 179 14 57	1	1	9 17 11 24 19 21 7	7 14 11 21 19 17 7	3 12 10 15 17 7	9 15 11 24 20 21 7	9 15 11 24 20 21 72	4 7 5 10 11 8 3	1 2 4 2 6	8 13 10 15 17 14 5	1 3.6 2 11.0 0 1 0.6 0 1 6.6 0 1 4.4 7 1 8.9 2 7.4 0 2 4.5 2	213122	4.33
	137 138 139 140 141 142 143	87 132 15 19 21	1 9 21 9 12 10 7	8 5 8 5 6 1 0 1 1	1	3 1 1	86 13 32 15 19 21 18	3 9 23 10 9 16 17	3 2 10 2 12 16	86 13 29 14 18 20 18	86 12 29 14 18	1 6 1 4 6 3 1 1	1	8 4 6 5 6 9 6	21.86 21.25 15.00 20.60 22.50 15.77 25.50	6 15 8 11 7 5	1.83 2.00 2.82 2.68 3.35 3.20

Table 3.-CHARACTERISTICS OF HOUSING FOR CENSUS TRACTS, BY BLOCKS: 1950-Con.

:		Al		units by od d tenure	cupancy		by co	velling u ndition a ing facili	nd	Occ	upied dwel	ling uni	ts		ct monthly		ne-dwelling-
Census tract	Block				Vacant non-	Other		No	No		Persons				Average		. 1
		Total	Owner occupied	Renter occupied	seasonal not dilap., for rent or sale	and non-	Number reporting	private bath or dilap.	running water or dilap.	Total	Number reporting	1.51 or more	Occupied by non- white	Number reporting	monthly rent (dollars)	Number reporting	Average value (dollars)
9	1445 14467 14490 11512	184 121 117 125 4	13 4 6 8 11 8 4 2	5 505412	1 1	1	17 12 11 17 12 5	153601942	10130 622v	184 1106 1154	18 4 11 10 16 12 5	7 6 5 5 6 3	1111	3 4264 25	17.00 26.25 56.66 13.50	11 4 5 8 11 63 25	2627 4125 31551 6718 3190
	1534 1556 1557 15589 16612 1663 164	12 45 437 29 115 115 127 402	62 183 199 478 85 211	62 24 857 57 59 29	2	1 2 1	12 44 436 255 1155 127 35	9 32 167 1961 261 233	6 24 9 2 14 4 11 5	124 4077 1125 1137 40	12 44 407 25 1125 1137 36	5 21 115 8 26 11 26	3 1	57 2132 647 565 24	27.60 20.00 39.19 28.66 26.48 39.720 33.500 26.62	16 129 140 88 3	2.340 3.318 5.025 4.7115 4.117 4.8100 5.666 6.750
	1656 1667 1668 1670 1771 1773 1774	39 16 18 11 26 19 6 10 21 22	10 11 8 4 9 5 2 3 3	29 10 7 16 14 7 18		1	39 168 118 126 176 100 222	32 7 8 11 8 10 32 4 9	19 3 4 7 5 2 2	36 118 125 196 101 222	358115960122 22	13 4 6 5 5 1 1	1	26 59 6 13 13 7 17 13	16.76 16.83 15.846 20.83 20.844 20.95 29.35 28.55 28.55 28.55	10 4 16 31 13 2	6.100 4.075 4.500 6.166
,	175 176 177 178 179 180 188 183 184	23 126 32 125 16 10 25 8	103785489115	13 18 23 11 12 123	1 1 1	1	211622 3125 1156048	3 7 8 16 2 6	5 4 4 4	2315 1251 1156038	2150 1250 1156 1156 128	4 5 1 5 2 3 1 3		1 2 6 1 8 2 4 7 1 1 7 1 3 3	43.25 21.16 36.44 27.04 40.00 38.27 29.14 48.92 15.33	5155534855	5.960 6.300 5.900 4.700 6.333 6.4275 6.200 5.040
	185 186	3 9	4 19	18		2	5 3 9	13	3 11	3 7	. 5 37	29		. 17	3 5.9 4	18	4.500 6.788
10	123 45 67 89 10	15 11 16 16 17 22 18	9 8 8 10 3 7 7 14 3	5 286668 1265	1 1 3	1	15 11 16 15 17 22 21 8	1 4 5 1 2 6 1 2 2	1 1 2 1 2	1 4 1 0 1 6 1 6 1 5 1 9 1 5 1 9 2 0 8	14 10 16 16 15 19 20 8	1 2 1 1 1 1 1		6 35568465 165	3 8.0 0 4 7.66 3 2.60 3 1.20 5 5.8 3 3 5.3 7 4 6.0 7 4 4.0 0	8 3 6 7 13	5.22 2 7.14 2 5.33 3 3 5.83 3 3 6.54 6
	112 113 115 115 117 118 120	054450111306 33333346	10 8 11 12 7 13 15 13 20	1071223 238110025	2 1	2	19332 335 30926 30835	7 8 5 1 6 7 9 5 1 1 6 8	1 2 2 1 3	20 25 32 34 30 31 31 33 40	34 30 23 20 32 38	1	1	18	3 0.4 0 2 7.5 0 3 4.9 0 3 3.7 2 4 2.6 1 2 5.5 3 3 15.0 0 3 15.4 5 3 0.2 7	7 8 5 4 7 12 11 12	4.1 0 0 6.42 8 7.87 5 5.22 5 3.40 0 3.69 1 4.60 6 5.78 5
	21234578901 222222222233	39 27 5 6 16 20 12 18 21	17 7 3 3 5 13 5 8 7	19 20 1 3 1 15 4 11		1	39 27 5 6 16 20 12 18	27 11 3 1 4 2 10	9	3 6 2 7 4 6 6 1 6 2 0 1 8 2 1	27 4 6 16 20 12 18	1 1 1 1 1 1 1 1 1 1 1 1 1 1 1 1 1 1 1 1		16 18 1 2 1 2 14 4 10	37.35 32.75 32.80	3 3 2 4 11 4 7	3.850 5.666 4.000 5.100 5.572 4.825 6.171 5.916 4.923
	3345 335 337 337 339 441	12 10 16 13 13 24 22 14 19	14 5 9 10 10 8	7 4 11 11 6 9	3 1		13 24 22 14 19	1 1 1 5 6 6	1 2 2		9 16 12 13 21 21 14		L L 2 2 L 6 6 6	3 1 1 6 4 13 1 5 9	27.83 21.00 24.07 25.16 33.00 27.00	7 12 3 9 7 6 7 6 7 6 7 6 6 7	4,000 4,133 5,133 5,014 3,000 4,883
	42	2 9 2 5	15	12	2		2 9 2 5	5 1 1		27	27		2 1	129	29.25 37.86		

Table 3.—CHARACTERISTICS OF HOUSING FOR CENSUS TRACTS, BY BLOCKS: 1950—Con.

		A	ll dwelling ar	units by o	ecupancy		by co	welling u ondition a oing facil	and	Oc	cupied dwe	lling un	its	Contra	et monthly rent ⁱ	Value ² of o unit s	ne-dwellin tructures
Census tract	Block	Total	Owner occupied	Renter occupied	Vacant non- seasonal not dilap., for rent	Other vacant and non-resident	Number reporting	No private bath or dilap.	No running water or dilap.	Total	Persons roor Number reporting		Occupied by non- white	Number reporting	Average monthly rent (dollars)	Number reporting	Average value (dollars)
10	445445448955123553	33 232 22 14 25 16 12 30	17 16 13 12 10 8 32 12	1 6 7 9 1 0 9 1 4 8 1 1 0 1 7	or sale		33 228 121 24 24 16 1130	4 2 1 4 5 6	22 13 1	33322 224446 121 129	333 222 200 124 164 1129	1 1 1 2 1 1 1 3	1	1679195 10915811016	3537 3742 25720 2877 28366 27662 2793 2793	13 14 13 11 37 82 19	3.71 3.63 3.75 3.99 3.36 5.01 4.01
	555555556666	25 25 14 19 21 19 117 16 17 20	15 15 11 112 10 39 11 11	906898557	1 1 2	1 2 2	25439 1391 1156 177	4 6 2 5 8 2 9 4 7	2 3 5 3 4 4 4	24 253 19 21 114 116 118	24 24 13 19 21 18 114 16 16	1 4 1 3 1 2 7 5 3		9968984858	365.35 345.00 315.53 34.50 325.33 327.80 327.80 327.75	10 13 6 9 10 32 6 11	4.8.3 2.1.6 2.5.6 2.6 2
	5678901237734	315 338 332 19 17 19 23 18	20 16 21 17 13 6 14 13 8	11 16 13 13 15 11 13 8 5	2 2	1 2 2	29 34 336 17 16 23 18	12 8 17 17 3 4 8 3	4 5 2 5 2 5 1 6	31 32 34 30 118 117 22 18 18	31 32 34 30 17 17 19 21 18	9901243117		10 165 11 41 13 7 40	267.3.3.3 267.3.3.3 267.3.3.5 267.3.3.5 267.3.5 267.3.5 367.3 367.3.5	14 160 15 11 55 14 17	4.64 4.88 4.04 3.84 4.55 4.55 2.99 4.44 3.64
	77778901234 8888	17 26 19 26 11 23 10 15 1	14 10 7 7 3 10 8 4 4 6	15 10 18 7 13 7 5	1 1 1	1 1 1	1639 259 2314 1051	6982955639	4 5 1 5 2 5 4 3 4 2 3	16 25 17 25 10 23 15 95 11	165 175 103 159 11	8 1 1 0 2 1 5 1 2 2		261188272 11111111111111111111111111111111	21.43 16.36 10.00 20.25 27.25 24.14	1 4 3 6 7 2 9 8 4 4 4	2.83 3.83 2.93 1.90 3.36 2.73 3.13 2.63 2.23
11	1234568	15 31 10 19 7 5	1 1 2 4	1 4 2 6 8 1 5 2	1	3	13 28 10 19 75	11 26 4 12 3	10 26 3 5 3	15 27 10 19 55	15 16 99 195 5	1 4 3	1 2 1 2 3	13 27 8 14 5	21.38 13.74 20.12 32.92 54.40	1.	3 5.0
	9 10 11 12 14 15 16 17	11 15 21 22 69 22 7	3 7 3 21 5 1 7	7 10 11 17 46 16 6 22	1 2 2 1 1	1 1 1	11 15 20 22 67 21 7	3 1 3	1	10 13 18 20 67 21	9 18 20 66 21	2 1 1 3 2		7 10 12 19 47 17	4 1.1 4 6 2.4 0 5 9.9 1 5 7.1 0 4 9.5 5 5 2.8 8 6 8.6 6	1 2 3 15 1	13.3
	19 21 23 24 25 26 27	3 13 29 24 40	1 3 4 2 2	2 2 1 0 2 4 2 2 3 7 6	1	1	3 13 27 22 37	1 6 2 3 2 9 5	1 6 2 2 2 5	29 3 13 28 24 39	28 33 18 23 25 36	1 3 2 9 2	4	20 1 10 23 21	4 9.4 5 3 6.9 0 5 3 2.8 6 3 7 2.8 2 5.9 6	2 2 3 1	17.68
	28 29 31 32 33 34 35 36	2 15 21 12 26 11 7	1 6 2 5 1	1 4 1 5 1 0 2 1 1 0 6	1		15 21 10 23 11 7	13 15 4	1311	15 21 12 26 11 7	14 20 12 25 11 7	3 8 2	5	14 15 9 18 10 5 3	8.8 3 1 5.5 0 1 6.8 0 3 2.1 1 5 9.6 0 4 5.0 0 5 0.0 0	1 3 1 1	8.8
	38 41 42 43 44 45 47	10 110 120 22 22 4	2 4 2 5 17 9 4 2 2	8 47 137 132 2 1	223121	1	98 1197 2295 4	5 55R9	1 7	10 89 18 20 27 22 3	989740743 15222	2 1		8 4 8 1 4 9 1 2 2 2 3	5 6.5 0 5 3.7 5 7 0.5 0 5 4.6 4 5 7.4 1 4 9.8 3 4 5.2 5 4 8.0 8	1 2 2 4 10 6 1	6.5 110 26.2
	48 49 50 51 52 53	6 1 4 2 3 8 2 4	3 7 3	3 4 29 21	2	*	5 4 30 24	2 3 11	3 1.1	3 6 2 4	4 4 28 24	2		1 3 4 26 20	5 0.0 0 4 0.0 0 4 9.7 6 4 1.1 0	1	4 3 3

Table 3.—CHARACTERISTICS OF HOUSING FOR CENSUS TRACTS, BY BLOCKS: 1950—Con.

		Al		units by oc d tenure	cupancy		by co	velling un ndition a ing facili	nd	Occ	upied dwel	ling uni	ts		et monthly cent ¹		ne-dwelling- tructures
Census tract	Block	Total	Owner occupied	Renter occupied	Vacant non- seasonal not dilap., for rent or sale	Other vacant and non-resident	Number reporting	No private bath or dilap.	No running water or dilap.	Total	Persons room Number reporting		Occupied by non- white	Number reporting	Average monthly rent (dollars)	Number reporting	Average value (dollars)
11	55555566666	18807 1680647	4 12 4 3 2 1	137 128 128 1156 116635	1 1 1	1	18 17 36 15 18 26 47	5604965 24965	146 164 154 15	178 180 188 186 186 186	1771375 15818 18236	279255± 2	6	125361147544	2339 22399 2245 2845 27764 7360 58775	1 1 2 1	
	66990123 7777777777	7 24 16 17 28 20 19 10	555422211	2 16 11 12 23 16 15 7	2 1 3 1 1 2	1 1 1	7 23 16 16 26 19 19	2 1 1 13	1 6 4	7 216 16 25 18 17 18	7 20 16 16 25 18 17 8	1		2 18 11 13 25 17 16 8 11	47.22 60.00 55.76 39.80 38.41 45.62 68.25 46.63	3 2 2 1	40,000
	8 0 8 1 8 2 8 4 8 5 8 7 8 8 9 1	2 9 7 5 16 1 2 3	1 5 1	8 2 4 14	1	1 1	9 7 5 14 3 3	9 7 5 13	5 7 4 5	9 7 4 15	9 7 4 15	3 2	1 1 1	6 2 4 14	17.83 23.00 15.14	1 1	
	935 997 997 990 1002 107 1111	1 1 4 1 0 6 1 1 1 1 1 1 1 1 1 1 1 1 1 1 1 1 1	1 1 2	395		1	3 10 6 10	3 1 5	1 5	3 10 6	3 10 6 10	1 2		3 9 5 8	4 0.66 3 5.00 4 6.66 5 8.60 2 2.87		
	11145 11145 1116 11235 11337	1 4 4 13 8 9 1 2 6	1 1 1 3 3 2	3 2 1 1 7 4	2	2 1 2	4 4 13 8 8	4 4 13 5 8 4 3	1 4 13 5 7	4 2 1 2 8 7	1286	1 7 1 2	1 1	11	2 6.66 1 5.18 1 3.66 1 0.25 2 8.33 4 6.88	1	
	139 142 143 1445 1145 150	11 2 7 5 13 10 14 4	2 1 2 1 3 3	9 6 3 12 5 10 4	1 1		11 7 5 13	6 5 1	4 5 1 10 4 3 2	1 1 7 5 1 3 8 1 3 4	7 4 13 8 13 4	1 1	2	9 6 3 11 6 11 2	21.00 38.33 38.18 33.00 43.00	1 3 1 3 1 1	
	1 5 2 1 5 3 3 1 5 5 5 1 5 5 6 1 5 5 7 1 5 6 8 1 6 6 4	8 2 4 6 4 1 9 5 1 1 6 1 8 1 1 2 2 2	6 13 2 21 8 5 6 8	17 37 3 6 12	1	1	2 4 6 3 1 9 5 8 1 1 6 1 8	10 30 13 20 5	3 20 6 5 15	2 4 6 2 1 9 5 8 1 1 6 1 7	2 4 62 1 9 5 7 1 1 6 1 7	11	4 2 5 1	18 47 16 37 36 99	31.76 39.25 31.94 48.33 15.00 17.00 18.00	5 7 5 1 4 1 6 3 6 0 3	3.78 3.53 4.16 2.16 2.07
12	1 22 33 45 66 77 89	17 23 24 26 19 17 24	2 11 13 15 12 11 13	1 1 1 1 1 1 1 1 1 1 1 1 1 1 1 1 1 1 1	1 2 1	. 2	19 17 24 12	1	s 1	1 1 2 1 2 1 1 1 1 1 1 1 1 1 1 1 1 1 1 1	17 22 22 22 23 18 17 17 17 18 18 18 18 18 18 18 18 18 18 18 18 18		5 2	1 6 1 1 6 1 1 6 1 1 6 1 1 6 1 1 6 1 1 6 1 1 6 1	3 8.0 5 0.0 4 2.0 4 7.3 7 2.5 6 1.2 4 9.0	6 8 8 8 8 9 9 9 9 9 9 9 9 9 9 9 9 9 9 9	8.87 10.04 8.10 9.22 9.27 9.75
	1 1 1 2 1 3 1 4 1 5	22	5 9 5 8 5 8	1 1 1 1 1 1 1 1 1 1 1 1 1 1 1 1 1 1 1 1	5 1		2 2 2	1 1 2 1 2 1 2 1 2 1 2 1 2 1 2 1 2 1 2 1	1 10	2 1 2	21		5 1 1 2 1 4 1 1 1	6 1 6 6 1 7	5 0.5	6 0 5	2,97 10,80 7 2,64 3 3,83 7 2,35

Table 3.-CHARACTERISTICS OF HOUSING FOR CENSUS TRACTS, BY BLOCKS: 1950-Con.

		Al	l dwelling u	inits by oc d tenure	cupancy		by co	velling un ndition a ing facili	nd	Occ	upied dwel	ling uni	ts		et monthly ent ¹		ne-dwelling- ructures
Census tract	Block	Total	Owner occupied	Renter occupied	Vacant non- seasonal not dilap., for rent	Other vacant and non- resident	Number reporting	No private bath or dilap.	No running water or dilap.	Total	Persons roon Number reporting		Occupied by non- white	Number reporting	Average monthly rent (dollars)	Number reporting	Average value (dollars)
12	167 1189 221223 223 24	18 11 5 5 7 17 18 124	12333444499456	64 7 1 1 2 7 4 61	1 1 4	1 1 3	17 8 11 5 7 17 18 122	5 6 10 1 1	2 3 8 1 1	18 7 10 5 5 6 16 18 117	18 7 10 5 5 6 16 8 116	312	1 8 7 8 3 3 3 9	6455 1 27464 34	22.83 18.25 18.40 39.28 27.50 38.50	12 3 2 3 4 4 9 2 45	2.875 5.000 4.000 6.625 7.750 6.833
	25 26 27 28 29 30 31	5 75 23 27 5 4	3.5 11 10 1	36 12 15 4 3	1 2	3	7 4 2 3 2 6 5 4	15	9	5 71 23 25 4	7 0 2 3 2 5 5 4	1		3 4 1 2 1 7 4 2	41.79 44.83 44.70 46.75	27 7 9 1	8,38: 10,32: 11,22:
	32 33 34 35	5 9 4 9 5 0	15 12 14	6 40 34 27	4 3 7	2	5 9 4 9 5 0	16 3 11	13	8 55 46 41	8 55 46 41	1 11 1 4		43 37 33	36.33 43.32 48.18 52.27	1 11 6 7	5.71 26.58 12.07
	36 37 38 39 40 41 42 43 44 45	56 41 50 47 46 10 51 23	2 12 20 11 13 22 28 6 24	33 139 28 100 16 44 10	1 2 1 1 5 2	2 2 2	56 241 49 247 460 151 22	2 5 3 1 7	2 1 3 5	559933344 440440480	55 259 339 233 42 44 10 48 20	1 1 2 1		3 14 21 35 10 23 17 25 11	4 0.0 0 5 8.21 4 9.30 8 5 35.7 0 5 0.8 2 4 8.0 5 4 8.1 6 5 3.2 7	946083567 1122 17	7.66 8.78 11.50 8.27 11.48 9.63 9.14 10.67 9.42
	46 47 48 49 50 51 52 53 55	2 18 51 14 36 24 7 18 111	8 28 11 21 11 5 4 6 14	912 1133 115 22	1 1 1 3	1	18 51 14 35 24 17 17 11 35	1 2 2 2	1 1 2 2	179 134 134 27 15 116	17 49 133 24 7 14 11 36	1 3 1 1 1 3		9 2 2 3 3 1 2 1 2 1 2 2 1	5311 5390 5500 54.53 48.08 53.83 48.80 39.90	7 210 211 43 59	8,59 8,79 8,79 110,40 110,5
	56 57 58 59 60 61 63 64 65	276 12 19 20 17 37 37	7526424634	20 10 7 13 14 7 9 3	2 3	1 1 3	27 16 12 19 20 17 36	2 1 1 2 2 2 21 9	1 21 9	27 15 19 18 13 34 15	27 15 19 18 18 12 34 15	1 2 2 4		18 10 13 16 7 12	5350 4890 5266 63556 63556 6322 4225 3138	7 4 1 2 1 3 6 1 4	9.44 11.75 13.66 6.66
	66 67 68 69 70 71	12 8 1 19 5	2 5 6 1	9 2 13 4	1	1	12 7 19 5	6 1 14 5	6 1 14 2	11 7 19 5	11 7 19 5	2 4 1	 	9 2 9 2	2 4.3 3	5	8.21 5.4:
1.3	14568011456	28 127 20 166 33 33 8	89 5 1 1 8 7	8 34 160 2 33 79	2	2 1	8 121 164 3 33 8 17	1	8 8	165 33 33 8 17 8	8 121 164 3 33 8 17	1 7 2 1	7	1 30 159 133 79	4 4.7 6 3 5.0 1 3 3.9 0 4 7.1 4 6 2.0 0	3	20.25 6.3 8.4 15.4
	178901233456 233456	37 29 31 7 12 11 14 12 6	19 223 4 9 8 5 10	7 4 7 3 3 3 3 3 3 1 2 2 1	1 2 1	1	27 29 31 7 11 11 14 12	1	1	26 26 30 7 12 11 5 13	2660 3 72 115 12	1	L	666733333	57.50 671.6 53.57 46.66 41.66 37.66	20 20 21 4 8	9.7: 10.4(8.6: 10.0(8.9: 6.1: 7.6: 8.8: 11.1
	278 289 3334 335 337	11 11 48 18 21 26 29 15	5 6 31 1 2 14 15	6 4 17 16 5 7 10 10	1	1	11 11 46 17 21 24 28	1 9 3 2 2 4 5	5 1 2 1 2 4	1 1 1 1 0 4 8 8 1 7 2 2 5 2 9 1 5	11 9 47 17 21 25	1	9 9 1 3 3	6 4 14 14 3 6 9 9	4 7.0 0 3 1.5 0 3 8.4 2 4 8.6 6 4 4.0 0 3 5.8 6 3 7 5.5 5	5 4 26 26 2 1 1 1 5 1 7 1 7 1 7 1 7 1 7 1 7 1 7 1 7	8.5 7.5 6.3 4.2 5.9 5.9

Table 3.-CHARACTERISTICS OF HOUSING FOR CENSUS TRACTS, BY BLOCKS: 1950-Con.

		Al	l dwelling an	units by od d tenure	cupancy		by co	velling un ndition a ing facili	nd	Occ	upied dwel	ling uni	ts		et monthly		ne-dwelling-
Census tract	Block	Total	Owner occupied	Renter occupied	Vacant non- seasonal not dilap., for rent or sale	Other vacant and non- resident	Number reporting	No private bath or dilap.	No running water or dilap.	Total	Persons roon Number reporting		Occupied by non- white	Number reporting	Average monthly rent (dollars)	Number reporting	Average value (dollars)
13	8934567890 554444445	199 168 188 207 177 110	1088 1623 1311 1105	6171676615	1	1	189 168 188 207 177 110	6 2 1 1	22	169 157 188 207 111 20	169 155 17 18 20 37 11 20	122	1	8 17 15 7 6 6 1 4	5 7.5 0 4 7.8 5 6 3.8 0 5 5.4 2 7 2.5 0 4 8.0 0	666711391 11391 1105	5.666 4.1650 9.129 7.0630 11.837 7.5500 9.366
	1234567890 55555555556	18 19 16 14 3 16 8 7 84	124 132 122 128 135 42	452212 312 3	1 1 8	1	16 19 16 14 3 16 8 7 82 4	3 2	1	16 19 15 14 14 86 76	1695 1143 1486 74	2 1 5	6	452212 452 452	7 3.2 5 4 8.0 0 6 3.7 5 5 5.7 7	133 112 122 133 142	8.400 9.4230 8.200 8.500 6.369 7.612 8.0045
	623 665 667 668 670 71	165 168 385 126 126 14	8 9 6 15 9 5 10 4 14 8	7501676716716	1	1 2 3	1655 1584 1552 2455 2164	7 6 12 6 4 7 3 7 6	6 4 11 5 4 7 2 6 3	1146655261261514	15 14 15 36 24 126 125 14	8 1 4 3 4 1 8 5	1	7 4 10 16 16 13 15	4 3.57 18.75 4 0.4 0 3 0.9 4 4 0.2 8 3 2.9 2 3 7 2.1 6 3 2 2.0 0	3860957408	6.6.6.6.6.6.6.6.6.6.6.6.6.6.6.6.6.6.6.
	7234 7745 7767 7789 7812	246 1532 1531 106220	1528 1622 1622 165	8469918155	1	1	216532531530 220	2 1 4 5 1 5 4	21 35 14 3	2 6 4 4 2 5 3 0 5 1 0 5 1 0 2 2 0	20 14 35 15 10 20	3 1 1 1 4 2	1	6349918155	4 5.8 3 3 0.0 0 2 9.7 5 3 4.6 3 3 2.4 4 2 5.5 0 6 2.4 0	1 3 2 7 7 6 1 4 5 1 4 4 5 1 4 4 5 1 4 4 5 1 4 4 5 1 4 4 5 1 4 4 5 1 4 4 5 1 4 4 5 1 4 4 5 1 4 4 5 1 4	6.1 1 5 4.28 5 5.32 8 3.8 3 3 2.67 5 8.1 6 6 3.9 4 2
	85678899123 9923	18 24 26 25 47 18 13 17 4	128 118 115 119 55 1	4 6 10 9 16 7 4 3	2 1	2 1	18 24 26 24 45 17 1 1 1 4	4 8 9 16 1 1	5 5 7 1	164 244 244 468 138 154	16 24 24 44 18 13 15 4	2 5 5 11	5 5 12 1	5597 147 432 11	3720 5400 28257 2044 2842 3425 3500 512	128 133 133 24 119 53	4.641 5.988 2.969 3.092 3.350 5.833 15.400 4.666
	94 95 96 97 98 99 100 101	15 14 28 11 4 22 2	13 11 15 5 3 17	22 23 13 3 11 1	3	1	4 15 14 28 11 4 21	8 4	5 1	15 14 28 8 4 18	4 15 14 28 8 4 18 10	9	5	1 2 3	4 1.0 0 3 3.0 7 2 8.6 6 4 5.0 0 5 9.8 0	11 7 2 20	7.641 6.863 4.909 5.514 10.425 12.250 7.250
	103 104 105 106 107 108 109 110	17 20 12 11 9 14 12	12 14 9 5 5 9	5 5 3 6 4 5	1	-	17 19 12 11 9 14	4 5 4	1 4 3	19 12 11 9 14	18 12 11 9 14	1	1 6	5 3 6 3 5	63.20 36.66 31.00 28.33 35.60	14 6 5 4 9	6.957 6200 2580 3.625 6277
	1123 1115 1116 1117 1118 1120 1221	10 35 18 18 4 13 26 9 10 14	36 36 35 15 68 118	1 8 1 1 8 9 2 2 4 4 6 5 5	1			1 4		105 11184 134 134 105 1147	35 11 17 4 13 24 8 10	1 1	16	19 8 11 1 7 9	1716 14.57 21.00 45.09 37.57 25.66 36.66 37.50	13 45 33 31 14 88 7	3.750 2.730 4.000 6.303 5.333 4.425 5.625 5.137 5.214
	1 2 3 1 2 4 1 2 5 1 2 6 1 2 7 1 2 8 1 2 9 1 3 0	7 8 33 14 17 38 34 18	5 21 11 22 26	1 2 3 5 1 5 8 5 5	1 1		8 33 13 17 38 27 18	28	1 5	8 33 14 16 37 34 18	8 33 13 16 36 28	:	3	10 3 6 15	37.00 3430 56.60 44.60 61.00	18 18 11 21 21	7.222 6.590 7.000 7.381

Table 3.—CHARACTERISTICS OF HOUSING FOR CENSUS TRACTS, BY BLOCKS: 1950—Con.

	units by oc	2 OF	All dy	velling u	nits					T	1950 — Co et monthly	Value ² of one-dwelling-					
		AI	an awening	d tenure				ndition a ing facili		Occ	eupied dwel		ts .	1	rent ¹	unit st	ructures
Census tract	Block	Total	Owner occupied	Renter occupied	Vacant non- seasonal not dilap., for rent or sale	Other vacant and non- resident	Number reporting	No private bath or dilap.	No running water or dilap.	Total	Number reporting		Occupied by non- white	Number reporting	Average monthly rent (dollars)	Number reporting	Average value (dollars)
13	1334 1334 1336 1336 1338 11339 1141	111 233 184 239 101 12	633 11069 1579	488781 18233	1 2 1	1	11137 227 229 1209 102	5 7 2 1 3 2 2	12 1 1	101 217 217 208 170 112	10 21 21 17 24 20 18 7	2 1 1 7 2 1	5 1	48877117233	47.50 38.25 35.00 22.54 32.71 45.00 49.33	5 11 8 8 11 9 10 5 6 9	4.900 4.863 5.200 4.112 2.872 7.440 10.800 7.166
	142 143 1445 146 147 148 149 153	19 28 59 24 8 9 10 7	33265 11365 1351 85834	1 12 20 8 3 1 2	1 3 1 2 . 1	1 1 1 1	19 28 56 24 8 9 10 7	5 12 25 3 2	2 11 21	4746388955 1252	47 1246 25 27 89 55 55	1 3 9 2	1 2 16	1 4 14 18 8 2 1	33.75 21.92 35.11 45.37	2 1 8 3 2 1 2 7 5 6 1 3	4,950 5,03° 3,11° 7,41° 5,35° 7,10° 7,08° 9,83°
	154 1556 1557 1580 1661 1664 1665	8 9 14 10 5 6 7 10 6 4	6 8 12 8 3 5 6 10 6 3	2 1 1 2 2 2 1	1	1	8 9 1 4 1 0 5 6 7 1 0 6 4			8 9 13 10 5 7 10 6 3	8 9 13 10 5 6 9 6 3	1		2 1 2 1 1		6837356963	8.00 7.50 7.02 6.77 9.33 7.60 8.66 8.05 9.16
	167 1689 1770 1772 1773 1777 1779	75 116 8 15 114 47 15	7 10 15 10 7 6 34 13	2 1 2 3 5 3 5 3 8 8 2 2 2	1	2 1 1	75 116 85 111 147 15	1 4 5 1	2 1 1	7 3 11 3 8 15 10 14 46 15	7 3 11 3 8 15 10 14 46 15	1 2 1 1		4 1 2 2 5 3 8 2 2 2 2	63.75 39.00 41.66 62.00 59.58	6 92504692 1 22	6.66 9.83 3.84 4.62 4.75 10.50 10.31
	180 181 182 183 184 185 186 189 190	15 56 29 3 4 12 5 4 7	11 34 14 22 9 3 25	4 15 15 2 2 2 2 2	5	3 1 1	13 569 3 4 125 4 7	9 1 4 1	6	15 49 29 24 11 5 46	13 49 28 24 11 5 46	2 1 1 4		2 14 13 2 2 2 2 1	51.07 51.69	9 3112288314	8.1 6 5.3 1 1.3 1 : 4.8 6.3 5.1
	192 193 194 195 196	7 14 6 4	6 11 4 3	3	1 1 1		7 1.4 6 4	. 8	3	6 1 4 5 3	6 1 4 5 3	2		3	47.66	6 9 5 4	4.9 5.5 5.5 6.0
	197 198 200 203 207	1 3 34 7 6	2 13 4 6	203	1	1	3 32 7 6	10	1	2 33 7 6	2 33 7 6	14		19	4 8.8 9 5 0.3 3		3,0 8,0 5,7 6,6
	212	1 5	1		4		5			1						5	9,0
14	1 2 5 6 7 8 10 11 12 13	233 111 7364 441 3624	10 6 4 20 11 9 3	2 2 5 3 1 5 8 2 2 3 2	5	1	117	7 2 27 8	7 2 27 2	3 2 1 1 7 3 5 3 9 3 1 6	1 1 7 3 4 3 9 3 1 6	31	1	21 55 22 12 32 18 33 8	31.78 46.16 81.66	5 3 16 1	11.4 12.2 13.3 12.8 11.8 13.5
	145 167 178 190 2123	28 16 16 22 9 21 10 19 30	199 100 106 126 100	3 9	1 1 3	1 1	16 21 9	1 1	2 1	275 162 216 299 2992	15 16 21 8 9 20 9			9 5 6 11 23 7 4 9	4 8.6 0 5 9.1 6 6 0.6 3 5 3.5 7 6 7.5 0	9 8 9 6 5 7 5 9	8 6 9 6 8 2 1 0 1 1 0 9 1 4 6 9 7 6
	24	4 9	18	27	4		4 9	s	1	4 5	4 5			30	5 2.6 3	11	10.

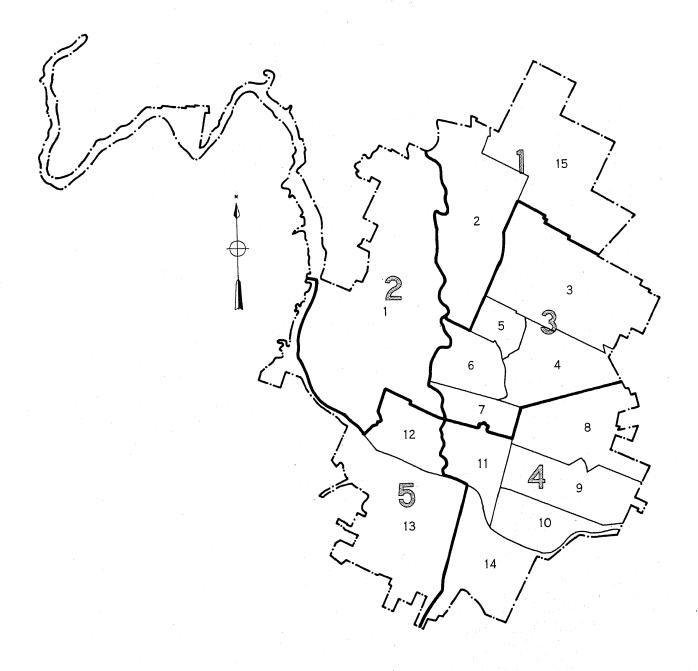
AUSTIN, TEXAS

Table 3.-CHARACTERISTICS OF HOUSING FOR CENSUS TRACTS, BY BLOCKS: 1950-Con.

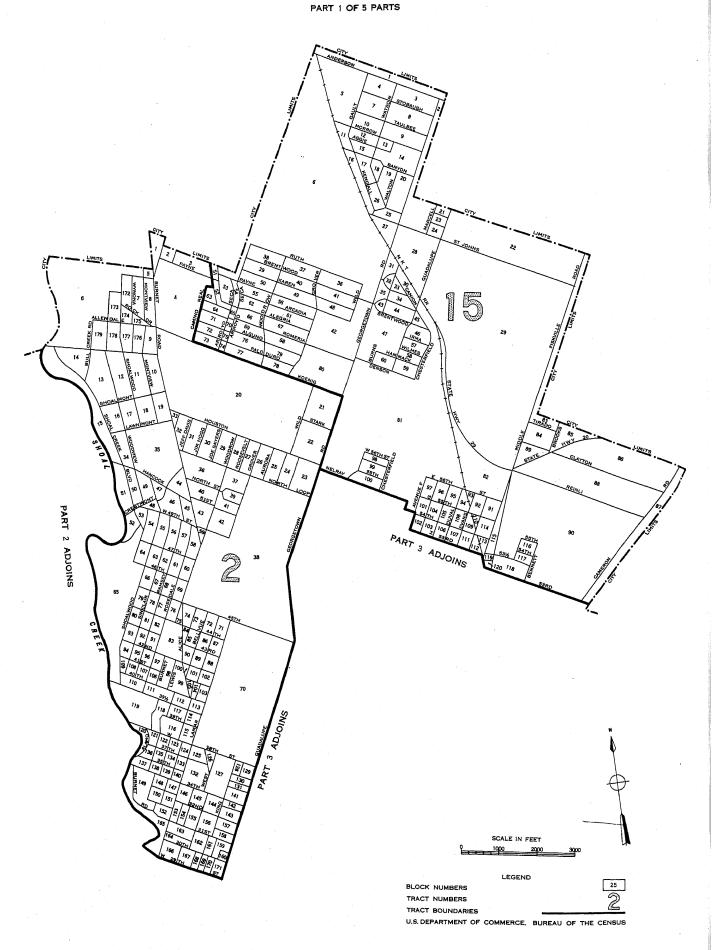
		Al		units by o	cupancy		by co	welling us ndition a ing facili	ınd	Occ	cupied dwel	ling uni	ts		et monthly		ne-dwelling- ructures
Census tract	Block	Total	Owner occupied	Renter occupied	Vacant non- seasonal not dilap., for rent or sale	and	Number reporting	No private bath or dilap.	No running water or dilap.	Total	Persons room Number reporting		Occupied by non- white	Number reporting	Average monthly rent (dollars)	Number reporting	Average value (dollars)
14	25 267 289 283	11 12 10 6	# R S R S S R R R G	3 8 4 4 1 4	2 1		11 12 10 5 6	4 3		11 10 96 69	11 10 9 6	1		3 1 0 5 3 1	5 3.3 3 4 7.0 0 2 7.8 0 2 6.6 6	5 1 2 2 4 5	9,940 8,875 8,300
	31 32 33 34	15 9 15 28	2 3 6 10	12 6 8 15	1 3	1	15 9 15 28	2 5 1	1	1 4 9 1 4 2 5	1 4 9 1 4 2 5			1 2 5 8 1 8	4 0.2 5 5 1.6 0 3 5.6 2 5 3.4 4	1 1 4 9	9.625 9.833
	3789011423445	3 4 1 4 1 2 1 5 1 0 1 2 1 18 2 4 1 6	19 3 11 10 6 12 16	1 4 1 3 1 5 4 6 6 7 3		1 1 1 1	3 4 4 1 4 1 2 1 4 1 1 0 1 1 8 2 3 1 6	1	1	3 4 4 1 1 1 1 1 1 1 1 1 1 1 1 1 1 1 1 1	3 4 4 1 1 1 1 1 1 1 1 1 1 1 1 1 1 1 1 1	. 1		141314466673	4 8.0 7 6 3.3 3 7 5.0 0 6 1.2 5 6 4.1 6 6 7.5 0 6 0.5 7 5 6.0 0	183 1190 106 111 115	9.038 7.508 8.845 7.611 11.710 7.9100 10.672 11.843 15.254
	4678014555555555555555555555555555555555555	32 30 8 8 4 9 15 14 30	19 20 66 38 13 10 20 9	1 0 6 1 1 1 1 4 10 4	2 2	1 2 1 1	32 29 7 8 4 9 15 14 29	33	2	29 26 77 48 14 130 13	29 24 67 4 8 14 130 13	2 3 1	4	961 1 1483	5 3.3 3 5 5.8 3 4 6.2 5 5 6.5 0 5 7.6 6	15756364869 1 1 1 9	11.060 10.529 9.420 8.083 7.9200 9.300 9.3056 1035
	59 63 64 66 66 67 69	1 6 19 28 14 11 17 14 10	5 13 11 7 3 4 6	15766984	1 1	1 1 4	69 28 111 116 110	3 4 1 4 4	1 1 1	6 18 28 13 13 14	18 27 13 12 14 10	1 2 1		1 5 17 5 6 8 7	5 6.0 0 4 0.3 5 4 6.0 0 5 0.8 3 4 8.3 7 3 5.0 0 5 6.2 5	2 2 3 4	7.70 0 7.13 3 6.11 4 7.83 3
	7 0 712 773 7745 776 7789	1 7 5 7 3 6 5 9 9 3 5 5 5 5 5 5 5 5 5 5 5 5 5 5 5 5	11 55 87 8 11 19 17 15 2	5 10 11 5 8 7 17 6 93	1 1 1	1	17 15 17 13 15 29 18 21 24 5	3 9 2 2	1 1	16 15 16 13 13 15 28 19 23 45	20	1 1		6 8 115 6 77 17 5 103	5 0.5 0 5 2.6 2 4 1.3 6 5 7.0 0 5 5.3 3 4 7.1 4 5 2 2 3 5 1.6 6	2 1 7 6 7 9 19 15 13	7.166 7.273 9.752 6.526 7.013 8.596 6.726 8.269
	85 86 87 88 89	9 10 14 39 10	6 7 6 28 5	3 3 7 11 4	1	1	9 10 14 38 10	1 2	1 2	9 10 13 39 9	13 39	2	1	3 7 9 4	5.0.33 3.5.00 5.9.28 5.9.44 7.0.00	25	8.30 (11.61 (14.16 (9.81 (9.62 (
	9 2 9 3 9 4 9 5	11 9 10	6 4 9	5 · 4 1.		1	11 9 10	3 4	2	1 1 8 1 0	8	2	3	4 4 1	4 0.0 0		8.62 8.87
	96 97 98 99 1001 102 103 104 105	10 16 8 14 17 30 23 12 8	9 13 6 10 13 22 16 8 5	24 4 8 5 3 3		1	8 1 4 1 7 2 9 2 3	1	1	10 15 8 14 17 30 21 11 8	15 8 14 17 30 21 10	1	L	22 4 4 8 6 3 3	81.25 66.25 64.18 72.83	10 20 13 7	9,00 8,08 12,28 14,03 8,81 14,73 12,10 8,35 17,33 8,60
	106 107 110 111 112 113	24 3 15 59 23 6	. 3	2 7 3 8 9	2		2 4 3 1 4 5 9 2 3	2 2		2.4 3 1.5 5.7 2.3	3 15 55 22	;	1	4 2 7 3 8 9 3	5 2.5 7 4 7.0 2 5 1.6 6	1 6 1 5 1 1 1	11.25 7.65 7.50 7.16
	115 117 118 119	3 3 4 9 5 1 4	15	2 3	1		3 3 4 8 9 1 4	6 4	8	3 1 9 4 1 4	91	2:	1	17 3 18	5 6.6 6 3 8.5	5 3	
15	1 2 3		17			1	28		1 1	28			1 2	117	5 0.0 4 3.2		7.22 7.50

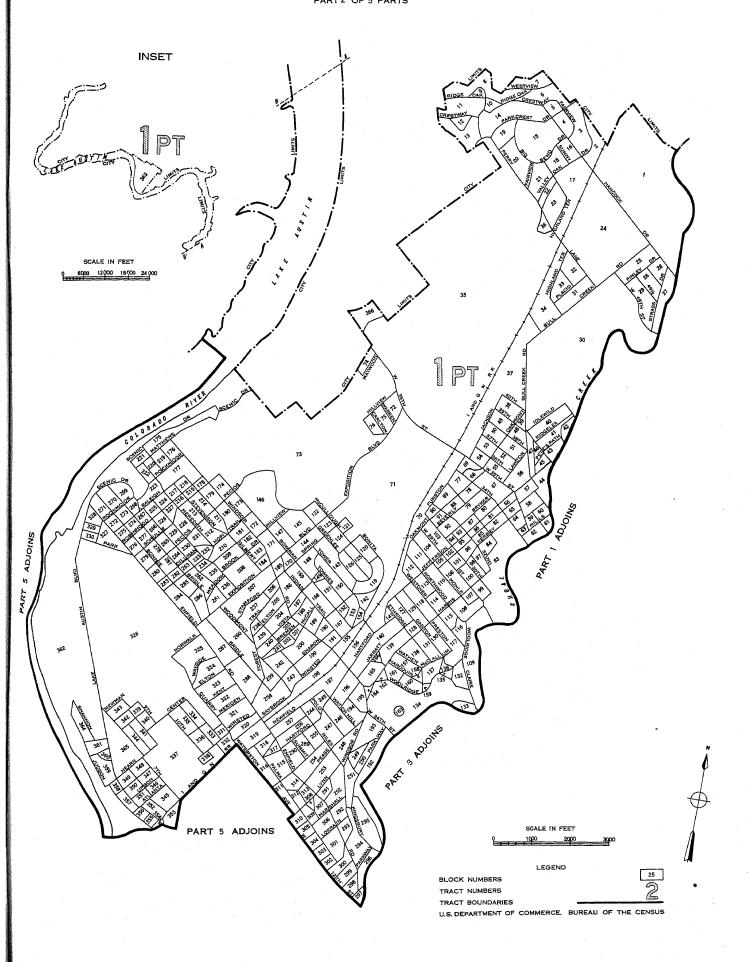
Table 3.—CHARACTERISTICS OF HOUSING FOR CENSUS TRACTS, BY BLOCKS: 1950—Con.

		A		units by o	cupancy		by co	welling u ndition a ing facil	and	Occ	upied dwel	ling uni	its		ct monthly rent ¹	Value of one-dwelling unit structures	
Census tract	Block	Total	Owner occupied	Renter occupied	Vacant non- seasonal not dilap.,	and non-	Number reporting	No private	No running water or	Total	Persons roon Number reporting		Occupied by non- white	Number reporting	Average monthly rent (dollars)	Number reporting	Average value (dollars)
15	4	11 265	11 166	23	for rent or sale	resident	11 264		dilap.	11 189	11 189	more		49	6 5 5 3	11 168	7,31; 8,26;
. •	4 6 7 8 9 10 13 14 20 21	201 35 21 34 10 11 32	19 8 17 6 3 10	2 2 2 2 6 4 1 1 1	4	1 1	21 35 24 10 3 11	1	1	21 30 23 10 3	21 30 23 10 3 11	6		2 2 3 6 4 1 1	3 6.6 0 4 6.8 3 6 7.5 0	19 8 16 6 3 10	7.86 8.00 4.37 7.36 5.25
	223 224 229 335 356 378	19 6 11 15 4 11 115 116	16 5 6 8 8 8 11 12	2 3 2 6 2 1 2 4	1 1	1 1 6 2	199 611 14 51 115 116	5	1 5	18 8 6 10 14 5 5 13 16	18 8 6 9 14 5 5 13 15	2 1 3	5	23 21 21 23	38.33 65.00	16 66 88 7 43 49 12	624 5841 642 507 525 733 7371 886
	39 40 41 42 43	1 12 13 17	1.0 8 6	11	1 2	1 3	11 13 16	4	S	10 8 17	10 8 16	3		10	49.70	10 10 3	8.47 7.99 10.53
	4 4 4 5 4 6 4 7 4 8	2 5 3 6 4 4	4 3 '4 2 3	1 1 1	1 1	1	5 3 6 4 4			5 3 5 3	5 3 5 3 3	1		1 1		4 3 2 2 4	5.66 9.42
	49 50 51 55 55 55 57 58	17 4 8 19 11 17 4 3	7 4 5 19 3 9 4	1.	6 3	4 3 2 5	17 4 8 19 11 17 4			10 4 5 19 3 9 4	10 4 5 19 3 9 4			3	7 0.0 0	10 4 5 19 9 12 4	8.89 7.82 6.60 6.81 9.00 8.85 7.25
	59 60 61	24	8	1 2	1 4	6	10			9 14	9			1		9	7.0 0 8.4 4
	62 64 66 67 68 69 72	9 10 22 5 24 32 13 22 19	10 19 20 28 5 17	2 1 5 2	7 4 3 2 5	1 1 1 2	9 10 22 5 24 31 13 22 19	1	1	10 21 20 30 6 22 19	10 21 20 30 6 22 19	1		2 1 5 2	71.60	7 10 19 4 22 30 10 17	8.2 2 7.4 0 7.9 5 8.2 2 8.1 9 7.7 0 8.5 5
	73 76 77 78 79 80 81 83	14 22 8 14 20 8 1	12 13 6 11 20 5	1 1 1 3	1 7 1	2 1 1	14 22 8 14 20 8			13 13 7 12 20 8	13 13 7 12 20 8	1 1 1		1 1 1 2		13 20 5 12 20 4	8.4 7.4 8.6 8.8 8.4 4.6
	8 4 8 5 8 6	3 4	2 1 2	1 3	2		3 4			3	3 4			1 3	51.66	2 1	
	87 88 89	9 8 10 1	5 7	4 3 2	3	1	9 8 9	1 2 1	2	6 8 9	6 8 9	1	2	6 3 2	6 5.8 3 4 0.0 0	3	8.1 5.8
	90 91 92 94 95 96	136 15 4 5 4 9	107 14 1 5 3 6	28 1 3	1		135 15 4 5 4 8	9 13 1	12	135 15 4 5 4 8	134 15 3 5 4 8	5 2 2	7	28	5 2.3 5 3 9.0 0	9 8 1 4 5 3 6	7.6 1.7 7.6 7.3 7.8
	97 98 99 1001 1002 1003 1004 1005 1006	8 9 8 6 37 16 6 6 7	53 34 24 5 4 6 3	2 4 3 1 4 5 1 1 3	1 2 2 1 9 5 1	1	69 86 37 16 66 7	8	1	77658 2805647	7 7 6 5 28 10 5 6 4	1		26 5 22 120 10 3	5 2.5 0 4 2.2 0 6 4.0 8 5 7.0 0 6 5.0 0 5 4.0 0	52 24 20 55 63 4	6.4 7.5 7.4 7.4 8.3 6.8 8.0
	107 108 109 1111 112 114 116 117	8 10 7 15 14 16 7 12 18	55 55 11 110 7 111 12	25 25 23 26 14	1 1 1	1	8 10 7 14 13 14 7 12 18	1 5 1 14	1 3 1 13	7 10 7 14 13 16 7 12	7 9 7 13 13 15 7 12	2 1 6		352226 13	5 6.66 5 7.00 1 0.8 3	5 4 5 9 12 7 6 11	6.0 5.5 5.2 4.8 6.5 7.5 6.7



AUSTIN, TEXAS. BY CENSUS TRACTS AND BLOCKS: 1950

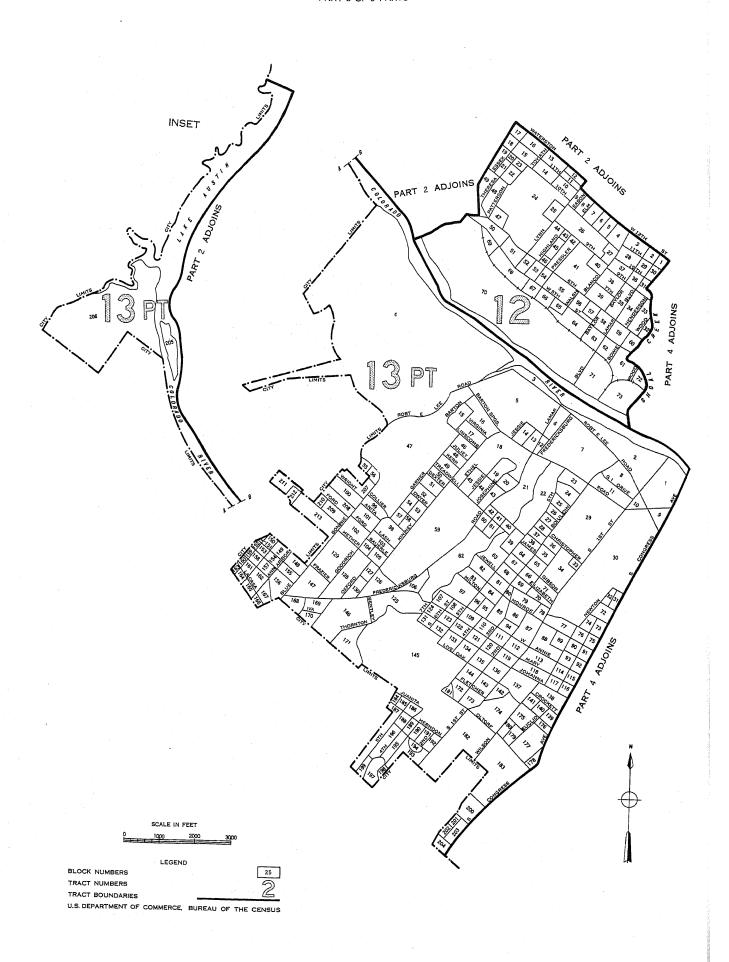







PART 4 OF 5 PARTS PART 3 ADJOINS PART 3 ADJOINS PART 5 ADJOINS SCALE IN FEET 1000 LEGEND BLOCK NUMBERS TRACT NUMBERS TRACT BOUNDARIES U.S. DEPARTMENT OF COMMERCE, BUREAU OF THE CENSUS

AUSTIN, TEXAS. BY CENSUS TRACTS AND BLOCKS: 1950



1950 UNITED STATES CENSUS OF HOUSING

U.S. DEPARTMENT OF COMMERCE - BUREAU OF THE CENSUS



BALTIMORE, MD. BLOCK STATISTICS

U. S. CENSUS OF HOUSING: 1950

Volume

- I General Characteristics
- II Nonfarm Housing Characteristics
- III Farm Housing Characteristics
- IV Residential Financing
- V Block Statistics

Housing statistics for census tracts are to be included in the Population reports on census tracts.

U. S. CENSUS OF POPULATION: 1950

Volume

- I Number of Inhabitants
- II Characteristics of the Population

Succeeding volumes will cover the following subjects:

Census Tracts, Nativity and Parentage, Nonwhite Population by Race, Persons of Spanish Surname, Institutional Population, Differential Fertility, Labor Force Characteristics, Occupation, Industry, Income, Internal Migration, Education, Characteristics of Families and Households.

UNITED STATES CENSUS of HOUSING: 1950
U.S. DEPARTMENT OF COMMERCE
CHARLES SAWYER, Secretary

BUREAU OF THE CENSUS
ROY V. PEEL, Director



BLOCK STATISTICS

BALTIMORE MARYLAND

Prepared under the supervision of Howard G. Brunsman, Chief

CORRECTIONS

U. S. Bureau of the Census. <u>U. S. Census of Housing: 1950</u>

Volume V, <u>Block Statistics</u>

Part 13, Baltimore, Maryland

- Page 4 (table 2) In Census Tract 14-2, the "Average value of one-dwelling-unit structures" should be \$6,571, not \$13,548.
- Page 31 (table 3) In Census Tract 14-2, the "Average value of one-dwelling-unit structures" for the blocks specified should be changed as follows:

Block 2 - should be $\frac{$6,778}{}$, not \$48,500.

Block 3 - should be \$7,045, not \$62,750.

Block 4 - should be $\frac{$6,900}{}$, not \$48,666.

Block 5 - should be \$5,660, not \$32,000.

U. S. CENSUS OF HOUSING: 1950

Volume

- I General Characteristics
- II Nonfarm Housing Characteristics
- III Farm Housing Characteristics
- IV Residential Financing
- V Block Statistics

Housing statistics for census tracts are to be included in the Population reports on census tracts.

U. S. CENSUS OF POPULATION: 1950

Valuma

UNITED STATES CENSUS of HOUSING: 1950
U.S. DEPARTMENT OF COMMERCE
CHARLES SAWYER, Secretary

BUREAU OF THE CENSUS
ROY V. PEEL, Director



BLOCK STATISTICS

BALTIMORE MARYLAND

Prepared under the supervision of Howard G. Brunsman, Chief Population and Housing Division

1950 HOUSING CENSUS REPORT
VOLUME V, PART 13

UNITED STATES GOVERNMENT PRINTING OFFICE 1952

BLOCKS · CENSUS TRACTS



BUREAU OF THE CENSUS

ROY V. PEEL, Director

A. Ross Eckler, Deputy Director
Howard C. Grieves, Assistant Director
Conrad Taeuber, Assistant Director
Morris H. Hansen, Assistant Director for Statistical Standards
Robert Y. Phillips, Assistant Director for Operations
Calvert L. Dedrick, Coordinator, International Statistics
Frank R. Wilson, Information Assistant to the Director

Population and Housing Division-

HOWARD G. BRUNSMAN, Chief WAYNE F. DAUGHERTY, Assistant Chief for Housing ROBERT B. VOIGHT, Assistant Chief for Operations HENRY S. SHRYOCK, Jr., Assistant Chief for Population EDWIN D. GOLDFIELD, Program Coordinator

Quality and Equipment Statistics—Robert C. Hamer, Chief Inventory Statistics—Carl A. S. Coan, Chief Developmental Programs—J. Hugh Rose, Chief Residential Financing—Junia H. Honnold, Chief Territories and Possessions—Joel Williams, Chief Statistical Sampling—Joseph Steinberg, Chief Statistical Procedure—Morton A. Meyer, Chief Processing Operations—Milton D. Lieberman, Chief

Administrative Service Division—Walter L. Kehres, Chief Agriculture Division—Ray Hurley, Chief Budget Officer—Charles H. Alexander Business Division—Harvey Kailin, Acting Chief Field Division—Lowell T. Galt, Chief Foreign Trade Division—J. Edward Ely, Chief Geography Division—Clarence E. Batschelet, Chief Governments Division—Allen D. Manvel, Chief Industry Division—Maxwell R. Conklin, Chief Machine Tabulation Division—C. F. Van Aken, Chief Personnel Division—Helen D. Almon, Chief

SUGGESTED IDENTIFICATION

U. S. Bureau of the Census. U. S. Census of Housing: 1950. Vol. V, Block Statistics, Part 13.
U. S. Government Printing Office, Washington, D. C., 1952.

For sale by the Superintendent of Documents, U. S. Government Printing Office, Washington 25, D. C., or any of the Field Offices of the Department of Commerce - Price 60 cents

PREFACE

This report presents statistics on characteristics of dwelling units by blocks for the city. The tabulations are based on data from the 1950 Census of Housing, taken as of April 1, 1950. Authorization for the 1950 Census of Housing as part of the Seventeenth Decennial Census was provided by the Housing Act of 1949, approved July 15, 1949.

The major portion of the information compiled from the 1950 Census of Housing appears in Volume I, General Characteristics; Volume II, Nonfarm Housing Characteristics; Volume III, Farm Housing Characteristics; Volume IV, Residential Financing; and Volume V, Block Statistics. Volume V consists of separate reports, issued as bulletins for each of the 209 cities which in 1940 or in a subsequent census had a population of 50,000 or more. These reports will not be bound into a single publication.

The subjects covered in both the 1950 and 1940 reports on characteristics of dwelling units by blocks are substantially similar.

This report was prepared under the direction of Howard G. Brunsman, Chief, Population and Housing Division, and Wayne F. Daugherty, Assistant Chief for Housing. Robert C. Hamer, Chief, Quality and Equipment Statistics Section, was in charge of coordinating the content and the format of the report with assistance from Carl A. S. Coan, Chief, Inventory Statistics Section; Floyd D. McNaughton, Chief, Equipment and Facilities Unit; Beulah Washabaugh, Chief, Tenure and Vacancy Unit; and Walter A. Hines. The compilation of the statistics was under the supervision of Robert B. Voight, Assistant Chief for Operations.

The collection of the information on which these statistics are based was under the supervision of Lowell T. Galt, Chief, Field Division. The geographic work, including the assignment of all block numbers and the preparation of maps, was under the supervision of Clarence E. Batschelet, Chief, Geography Division. The data were tabulated under the supervision of C. F. Van Aken, Chief, Machine Tabulation Division.

May 1952.

BALTIMORE, MD.

CONTENTS

INTRODUCTION

General 1 Definitions and explanations—Continued Related reports 1 Condition and plumbing facilities Census tracts 1 Persons per room Use of data 1 Color of occupants Comparability with 1940 Housing Census data 1 Contract monthly rent Definitions and explanations 1 Value of occupants Dwelling unit 1 Number reporting Occupancy and tenure 2 Block identification TABLES Pag Table 1.—Characteristics of housing for the city: 1950		Page		Pag
Related reports 1 Condition and plumbing facilities 1 Census tracts 1 Persons per room 1 Use of data 1 Color of occupants 1 Comparability with 1940 Housing Census data 1 Contract monthly rent 1 Definitions and explanations 1 Value of one-dwelling-unit structures 1 Dwelling unit 1 Number reporting 1 Occupancy and tenure 2 Block identification 1 TABLES Table 1.—Characteristics of housing for the city: 1950	General	_ 1	Definitions and explanations—Continued	
Use of data	Related reports	_ 1.	Condition and plumbing facilities	
Comparability with 1940 Housing Census data 1 Contract monthly rent. Definitions and explanations 1 Value of one-dwelling-unit structures 1 Number reporting 2 Block identification 1 TABLES Table 1.—Characteristics of housing for the city: 1950	Census tracts	_ 1	Persons per room	
Comparability with 1940 Housing Census data 1 Contract monthly rent. Definitions and explanations 1 Value of one-dwelling-unit structures 1 Number reporting 2 Block identification 1 TABLES Table 1.—Characteristics of housing for the city: 1950	Use of data	_ 1	Color of occupants	
Dwelling unit	Comparability with 1940 Housing Census data	. 1		
Dwelling unit	Definitions and explanations	_ 1	Value of one-dwelling-unit structures	
TABLES Table 1.—Characteristics of housing for the city: 1950	Dwelling unit	. 1		
TABLES Page Table 1.—Characteristics of housing for the city: 1950	Occupancy and tenure	_ 2	Block identification	
Table 1.—Characteristics of housing for the city: 1950				
Table 1.—Characteristics of housing for the city: 1950		TAI	BLES	
	Table 1.—Characteristics of housing for the city: 1950			Pag
Table 2.—Characteristics of housing by census tracts: 1950	Table 2 —Characteristics of housing by census tracts: 1950			
Table 3.—Characteristics of housing for census tracts, by blocks: 1950	Table 3.—Characteristics of nousing for census tracts, by blocks	3: 1950		

Map of city, by blocks, appears following last page of tables.

VI

BLOCK STATISTICS

INTRODUCTION

GENERAL

Volume V of the Reports on Housing consists of a separate report for each of the 209 cities which in 1940, or in a subsequent census prior to 1950, had a population of 50,000 or more. Each report presents for the city, by blocks, tabulations for a limited number of subjects obtained in the Census of Housing. The subjects in these reports are similar to those in the block statistics supplements to Volume I of the reports of the 1940 Census of Housing. The subjects in this report present the number of dwelling units classified by occupancy and tenure, condition and plumbing facilities, persons per room, color of occupants, average contract monthly rent of renter-occupied and selected vacant units, and the average value of one-dwelling-unit owner-occupied and selected vacant structures. In table 1, the statistics for these subjects are summarized for the city. Table 2 contains the statistics for census tracts. In table 3, the data are presented by blocks within census tracts. Maps identifying the location of each block and the census tract boundaries are a part of this report.

Related reports.—Related statistics for this city are contained in the Reports on Housing, Volume I, General Characteristics; and in the Reports on Population, Volume I, Number of Inhabitants, and Volume II, Characteristics of the Population.

The Reports on Housing for each State in Volume I present data on the characteristics of dwelling units for the State by residence (urban, rural nonfarm, and rural farm), for standard metropolitan areas, urbanized areas, counties, for urban places, places of 1,000 to 2,500 inhabitants, and rural-nonfarm and rural-farm dwelling units for each county. Each report includes the following subjects; occupancy, tenure, race of occupants, type of structure, year built, condition and plumbing facilities, water supply, toilet and bathing facilities, number of rooms, number of persons, persons per room, electric lighting, heating equipment, heating and cooking fuels, refrigeration equipment, kitchen sink, radio, television, and, for nonfarm units, the contract monthly rent, gross monthly rent, and value of one-dwelling-unit structures.

Volume I of the Reports on Population shows the 1950 population of each county and of each minor civil division within the county. It also contains figures for each incorporated place, for each unincorporated place with 1,000 or more inhabitants, and for incorporated places of 5,000 or more by wards. A special series of tables presents data for each urbanized area giving the incorporated places and portions of minor civil divisions within it.

Volume II of the 1950 Population Reports contains statistics on the general characteristics of the population. Chapter A of this volume repeats the figures on number of inhabitants as shown in Volume I; Chapter B presents demographic, economic, and social characteristics of the population; and Chapter C gives more detailed cross-classifications for States and large cities and standard metropolitan areas.

Census tracts.—Census tracts are small areas into which certain large cities have been subdivided for statistical and local administrative purposes. In most cases the tracts are permanently established, so that comparison may be made from census to census. The boundaries of tracts are established so as to include approximately equal numbers of inhabitants or equal areas; and each tract is designed to represent an area that is fairly

homogeneous in population characteristics. Although the tracted areas of some cities extend into the suburbs, the data shown in this report are restricted to the tracts within the corporate limits of the city.

Use of data.—The tabulation of housing characteristics for areas as small as city blocks provides descriptive material of considerable value for technical studies of housing in the city. The statistics will be useful in compiling totals for special types of areas that may be defined to meet the requirements of individual investigators. Users of the data should bear in mind that in practically all cases the data for a given block represent the work of only one enumerator. Consequently, housing characteristics for blocks are subject to a wider margin of error than is to be expected in the figures for tracts or wards which represent returns made by a number of enumerators. Misinterpretation of instructions by one enumerator may cause a significant bias in the statistics for a block even though it may have a negligible effect upon the figures for larger areas. In particular, the enumeration of "condition" depended to a considerable extent upon the judgment of the individual enumerator. Also, failure to indicate the correct block number for a significant number of dwelling units may introduce errors into the block data.

Comparability with 1940 Housing Census data.—In the 1940 Census of Housing, reports entitled "Block Statistics" were issued as supplements to the first series of Housing bulletins. These supplements consisted of separate reports for each of the 191 cities which had 50,000 inhabitants or more in 1930.

In the 1950 reports, the block numbers used are different, in most cases, from those used in the 1940 reports. Therefore, to compare 1940 and 1950 data for a given block, it is necessary to locate the block on the maps to obtain the corresponding 1940 and 1950 block numbers.

The subjects in both the 1940 and 1950 reports are substantially similar. However, data on number of structures, year built, and mortgage status have been omitted from the 1950 report. Furthermore, in the 1940 reports average contract or estimated monthly rent was reported for all dwelling units while in 1950 average contract monthly rent is reported for some, and average value for other, dwelling units.

DEFINITIONS AND EXPLANATIONS

More detailed and complete definitions are presented in Volume I of the Housing Reports.

Dwelling unit.—In general, a dwelling unit is a group of rooms or a single room, occupied or intended for occupancy as separate living quarters, by a family or other group of persons living together or by a person living alone.

A group of rooms, occupied or intended for occupancy as separate living quarters, is a dwelling unit if it has separate cooking equipment or a separate entrance. A single room, occupied or intended for occupancy as separate living quarters, is a dwelling unit if it has separate cooking equipment or if it constitutes the only living quarters in the structure. Also, each apartment in a regular apartment house is a dwelling unit even though it may not have separate cooking equipment. Excluded from the dwelling unit count are large rooming houses, institutions, domitories, and transient hotels and tourists courts.

In the 1940 Census, a dwelling unit was defined as the living quarters occupied or intended for occupancy by one household.

A household consisted of a family or other group of persons living together with common housekeeping arrangements, or a person living entirely alone. However, the enumerator was not explicitly instructed to define rooms as dwelling units on the basis of cooking equipment or separate entrance.

The number of dwelling units in the 1950 Census may be regarded as comparable with the number of dwelling units in the 1940 Census. Some living quarters may have been classified as separate dwelling units in the one census and not in the other. Further, in the 1950 Census, living quarters with five or more lodgers were not tabulated as dwelling units; generally, such quarters were included in the 1940 dwelling unit ccunt. However, the net effect of these changes is probably small.

Occupancy and tenure.—Dwelling units are classified by occupancy and tenure into four groups: owner-occupied; renter-occupied; vacant nonseasonal not dilapidated, for rent or sale; and other vacant and nonresident. A dwelling unit is classified as owner-occupied if it was owned wholly or in part by the head of the household or by some related member of his family living in the dwelling unit. All other occupied units are classified as renter-occupied whether or not cash rent was actually paid for living quarters. Rent-free units and living accommodations received in payment for services performed are thus included with the renter-occupied units.

A dwelling unit is considered vacant if no persons are living in it at the time of enumeration. New units not yet occupied were enumerated as vacant dwelling units if construction had proceeded to the extent that all the exterior windows and doors were installed and final usable floors were in place. The classification "Vacant nonseasonal not dilapidated, for rent or sale" is descriptive of the vacant dwelling units reported in this classification. "Other vacant and nonresident" units include all dilapidated and seasonal vacant units as well as the not dilapidated units which were not for rent or sale.

Because of changes in enumeration procedures, the counts of total vacant units in 1940 and 1950 are not strictly comparable. In 1940, vacant units were enumerated if they were habitable; units uninhabitable and beyond repair were excluded from the enumeration. In 1950, units were included regardless of condition if they were intended for occupancy as living quarters. Therefore, no comparison should be made between the data on "vacant nonseasonal not dilapidated, for rent or sale" units from the 1950 Census and data in the 1940 Census reports.

In both censuses, dwelling units occupied entirely by nonresidents were included with vacant units not for rent or sale. Trailers, tents, houseboats, and railroad cars which were vacant were excluded from the dwelling unit inventory in both 1950 and 1940.

Condition and plumbing facilities.—Data on condition of a dwelling unit are shown in combination with data for selected plumbing facilities and are, therefore, limited to units for which both condition and plumbing facilities are reported. Plumbing facilities include water supply, toilet facilities, and bathing facilities.

The category "with private bath" includes those dwelling units reported with both a flush toilet and a bathtub or shower inside the structure for the exclusive use of the occupants of the unit. The category "no private bath" includes those dwelling units not having private flush toilet or not having private bathing facilities. The "no running water" category includes units with only piped running water outside the structure or with only other sources such as a hand pump.

A dwelling unit is "dilapidated" when it is run-down or neglected, or is of inadequate original construction, so that it does not provide adequate shelter or protection against the elements or it endangers the safety of the occupants.

Persons per room.—The number of persons per room has been computed for each occupied dwelling unit by dividing the number

of persons in the dwelling unit by the number of rooms in the dwelling unit. All persons enumerated in the Population Census as members of the household (including lodgers, servants, and other nonrelated persons) are counted in determining the number of persons that occupy the dwelling unit. The number of rooms in the dwelling unit includes all rooms available for living quarters throughout the year. Not counted as rooms are bathrooms, closets, pantries, halls, screened porches, and unfinished rooms in the basement and attic.

Color of occupants.—Occupied dwelling units are classified by color of head of household according to the definition used in the 1950 Census of Population. The group designated as "non-white" consists of Negroes, Indians, Japanese, Chinese, and other nonwhite races. Persons who are not definitely Indian or of other nonwhite race are classified as white.

Contract monthly rent.—Contract monthly rent is the rent, at the time of enumeration, contracted for by the renter regardless of whether it includes furniture, heating fuel, electricity, cooking fuel, water, or personal services.

Monthly rent for vacant dwelling units is the amount asked for the dwelling unit at the time of enumeration. The average monthly rent relates to renter-occupied dwelling units and vacant nonseasonal not dilapidated units for rent. Dwelling units which are occupied "rent-free" are not included with the units reporting rent.

Value of one-dwelling-unit structures.—Average value is shown for owner-occupied dwelling units and vacant nonseasonal not dilapidated units which are for sale only. Value is shown only if the unit is in a one-dwelling-unit structure without business and if it is the only dwelling unit included in the property. The value represents the amount for which the owner estimates that the property, including such land as belongs with it, would sell under ordinary conditions and not at a forced sale. For vacant units, value is the sale price asked by the owner.

Number reporting.—Occupancy and tenure are reported for all dwelling units, and color of occupants is reported for all occupied units. The corresponding distributions for these subjects in table 1 are based on all dwelling units and on occupied units, respectively. For all other subjects, the distributions are based on the units for which the specific characteristics are reported, that is, the "Number reporting."

The number of dwelling units for which the enumerator obtained no report on a particular item is shown for the city totals only; however, the number "not reported" can easily be derived for each area in tables 2 and 3 by subtracting the number reporting from the total number of dwelling units (or total occupied).

Block identification.—A map or series of maps is included in this report showing block numbers for each block, number and letter designations for tracts, and the names of principal streets.

Blocks are identified by serial numbers, a separate series of numbers being used for each tract. Thus, the location of each block for which data are presented in table 3 may be determined by referring to the tract and block number shown on the map. Similarly, data for a specific block may be located in the table by reference to the map for identification numbers of the tract and block.

If no dwelling units are reported for a block, the block number is not listed in table 3, although it is shown on the map. Dwelling units for which the block number was not reported are indicated in the table by the symbol "NR." Detailed data are not shown for such dwelling units, nor for blocks containing fewer than three dwelling units. Average monthly rent is not shown when the monthly rent was reported for fewer than three dwelling units. Average value is not shown when the value of one-dwelling-unit properties was reported for fewer than three dwelling units. All dwelling units are included, however, in the statistics for the city and for each tract.

BALTIMORE, MD.

Table 1.—CHARACTERISTICS OF HOUSING FOR THE CITY: 1950

Subject	Number	Percent	Subject	Number	Percent
OCCUPANCY AND TENURE		· ·	PERSONS PER ROOM		
All dwelling units	277,880	100.0	Occupied dwelling units	268,722	•••
Owner occupied Renter occupied Vacant nonseasonal not dilapidated, for rent or sale Other vacant and nonresident.		50.0 46.7 1.8 1.5	Number reporting	264,307 255,022 9,285 4,415	100.0 96.5 3.5
CONDITION AND PLUMBING FACILITIES All dwelling units	277,880		CONTRACT MONTHLY RENT		
Number reporting With private bath, not dilapidated No private bath, with running water, not dilapidated		100.0	Renter-occupied, and vacant nonseasonal not dilap- idated units, for rent—Number reporting	125,507	•••
No running water or dilapidated	27,476 17,711 8,828	10.2 6.6	Total contract monthly rentdollars Average monthly rentdollars	5,415,756 43.15	•••
No private bath or dilapidated	45,187	16.8	VALUE OF ONE-DWELLING-UNIT STRUCTURES		
COLOR OF OCCUPANTS	044 500		Owner-occupied, and vacant nonseasonal not dilap- idated units, for sale onlyNumber reporting	102,843	
Occupied dwelling units	268,722 216,546 52,176	100.0 80.6 19.4	Total value or sale pricedollarsdollars	832,288,400 8,093	

¹Restricted to 1-dwelling-unit properties.

Table 2.—CHARACTERISTICS OF HOUSING BY CENSUS TRACTS: 1950

		All dwelling	units by o	occupancy		by co	welling uni ondition an oing faciliti	d	Oc	cupied dwe	lling un	its		et monthly rent ¹		one—dwelling— structures
Census				Vacant non-	Other		No	No		Persons		0		Average		
tract	Total	Owner occupied	Kenter occupied	seasonal not dilap., for rent or sale	vacant and non- resident	Number reporting	private bath or dilap.	run- ning water or dilap.	Total	Number reporting	1.51 or more	Occu- pied by non- white	Number reporting	monthly rent (dollars)	Number reporting	Average value (dollars)
TOTAL		138817	129905	5093	4065	269052	45187	17711	268722	264307	9285	5 2 1 7 6	125507	4 3.1 5	102843	8,0 9 3
1 25 4 5 1 25 1 2 1 1 1 1 1 2 2 2 2 3 3 3	1828 1725 1347 10870 13386 14802 1630	1303 1217 1011 693 709 575 587 199	488 482 308 355 692 608 767 799 1532 1039	170 89 213 24 412 44	206 206 206 206 200 200 304 400 449 50	1815 1688 1243 1058 13544 1365 1427 1750 1570	271 1932 576 427 499 618 891 748 903	20 13 200 62 98 79 120 1112 359 425	1791 1799 1319 1048 1321 13317 1342 1386 1731 1536	1778 1677 1309 1036 1317 1297 1331 1349 1713 1520	61169 2299 550 848 129 140	11 32 1 532	462 439 3365 5144 159	3 0 2 9 3 6 8 4 4 2 6 2 4 9 3 7 7 4 2 7 7 4 2 7 7 5 7 2 5 3 7 2 5 3 7	1 0 2 4 9 1 2 7 9 6 4 8 4 3 7 3 2 8 8 3 0 6 8 4 2 7 3	5.0409 7.05415739 44.2388 4.35887 4.36475
4	472 2632 2055 1051 1497 17360 1578 1493 1273	3648659535 1128668725 1110264725	350 2282 1872 871 3856 4629 10664 310	45933234715 111213	2456923 125531186553	411 2502 1937 1010 1476 1728 13338 1443 1250	118 2009 750 1129 239 547 102	52 1213 885 454 7 10 78 174 402	403 2446 1979 1473 17218 15337 14265	365 2378 1946 1983 1454 17033 1522 1406 1249	16 451 226 121 31 148 162	1593 1766 741 14 53 417	324 2210 1844 865 353 4394 10396 1280	48.4 2 28.4 4 28.4 4 3 28.4 4 3 38.2 2 35.4 4 3 35.4 4 5 36.4 8 7 36.4 8 7	341 558 84994 89548 706	1 1.586 4 1 5.66 8 2 5.9 2 5 6 2 5.9 3 5 6 3 5.9 3 5 6 4 5.7 3 5 6 4 5.9 5 6 5 9 5 8
745 77123 8856 8856		1 4 3 2 8 0 0 5 1 12 1 7 1 3 8 2 0 0 5 1 2 7 6 1 1 3 3	498 3504 12245 3644 888 539 698	129329 329 125 124 24 40	195 159 207 277 217 216	1948 1044 1776 1716 2091 1682 11823 11867	14665 1665 6750 11265 11672	122 216 237 49 25 14 41 19	1930 11555 1756 20883 11655 18151	1914 11382 1782 170756 206551 11801	12700 1591230092 16	7 18 58	4549 11829 1182308 123308 50914 5078	32.4.8.7 34.0.9.4.9 44.0.9.4.9 44.6.2.9 44.6.2.9 40.8	1 0 6 5 6 5 4 4 8 3 4 0 7 1 4 4 7 1 3 1 2 1 7 2 1 5 9 1 7	61998 4.59742 9522636377 5.4763 5513
8999456789 99999999999999999999999999999999999	2001 1087 1756 1756 9108 1851 2253 2038	8 5 7 1 2 4 4 8 0 4 1 3 9 7 4 7 6 5 7 8 1 3 3 7 1 0 2 1 1 4 3 6 1 1 0 2	1082 406 1333 329 315 440 472 777 876	3 4 2 4 8 1 8 1 0 2 2 1 9 2 5 2 4	283 1124 1124 1121 1121 216	1894 169467 16991 7807 1693 14214 1985	4 3 3 4 9 5 5 3 6 5 5 8 6 5 5 8 6 6 9 8 5 8 6 8 6 8 6 8 6 8 6 8 6 8 6 8 6 8 6	160 16 37 47 11 28 70 132	1939 1650 937 17265 7793 1777 1493 2213	1909 1632 914 16887 887 17482 1489 1964	134 10 4 27 3 5 13 77	1 124 1 2	1056 3705 3109 2866 4296 4445 842	35.5.7 52.2.5.2 50.5.5.8 50.5.8 4 9.0.8 4 7.8 4 11.3 4 11.3	701 983 678 1167 400 434 1005 1046 857	4215926 9435926 9435926 9435926 67397 6737 6737 474
10-1	2364	956 226	1325	28 20	5 5 2 8	2256	727 748	352	2281	2255	151 138	891 1175	1281 1675	3 3.4 3 3 0.0 5	672	4,582 5,048
10-3 111-2 111-3 112-4 122-123	2 1491 2855 1055 2466 1443 3123 2013	142 276 105 199 572 916 1081	1206 2364 901 2198 849 2157 858	1 0 8 1 2 4 3 2 4 4 8 2 8 4 3	35 91 17 25 14 27 31	1285 2686 1011 2342 1412 3006	190 216 309 674 51 145	46 105 96 280 232 32	1348 2640 1006 2397 1421 3073 1939	1239 25586 23591 237951 1995	99 79 54	12 210 402 1653 11	1080 2328 892 2100 795 2041 851	55.82 52.92 39.343 114.30 71.29 49.75	53 103 43 97 308 680 772	10.622 13.280 9.274 7.648 23.846 10.652 7.550

¹For renter – occupied dwelling units and vacant nonseasonal not dilapidated units, for rent.

²For owner – occupied dwelling units and vacant nonseasonal not dilapidated units, for sale only.

Table 2.—CHARACTERISTICS OF HOUSING BY CENSUS TRACTS: 1950—Con.

	. A	all dwelling	units by o		ACIEKI	All dy	velling unit	s i		cupied dwel	ling uni	its		et monthly	Value ² of or unit st	ne-dwelling- ructures
Census tract	Total	Owner occupied	Renter occupied	Vacant non- seasonal not dilap., for rent or sale	Other vacant and non-resident	Number reporting	No private bath or dilap.	No run- ning water or dilap.	Total	Persons room Number reporting		Occu- pied by non- white	Number reporting	Average monthly rent (dollars)	Number reporting	Average value (doliars)
4567123456 111111111111111111111111111111111111	184047 184047 165331 17628 117628 147628 147628 147628 147628	498 470 783 375 6629 909	1286 1786 1092 796 1401 1495 540 141 486	40 75 32 30 49 70 16 63 8	598 331 4169 275 27	1754 2227 1580 1547 1790 2071 1673 1188 1389	469 702 1333 255 22 209 306 48 50 153	18302 436 13122 1223 1236	1784 2262 1582 1579 1780 2042 17260 1395	17155 12175 1514 1520 1764 1997 111538 1384	869 1652 1550 1550 1190 30	392 610 48 300 129 1368 111	1226 1726 10245 13479 1479 105534 458	43.671 43.671 33.671 70.87 40.973 47.682 37.82	23562 2352 2532 2532 5208 2087 2087 2087 2087 2087 2087 2087 2	5.775 5.4815 4.118 12.6847 5.772 7.2016 5.194
78123123 1114555555 111411111111111111111111111	1851 1753 3188 2728 2475 2208 1915 14377 743	1148 1173 481 377 6002 10939 1182 368	669 562 2434 2265 1876 421 596 365	18 11 190 47 28 10 13 40 55	16 76 39 23 20 29 37 42	1801 1734 3029 2603 2363 2147 1870 1480 1406 715	167 171 638 981 597 605 357 111 210	38 21 117 501 284 231 124 10 43 2	1817 1735 2915 26424 22178 1873 1360 1783	1786 1722 2782 2582 2582 2133 1841 1345 1760	144	2238 2111 2062 1514 312	0641438155 6542778453 2211	5 4 2 8 3 5 5 1 9 4 0 1 6 2 3 7 6 5 6 5 3 7 6 6 6 3 7 6 4 9 9 5 7 5 6	906 9050 154 207 365 305 814 7900 271	9.06 4 8.917 9.50 5 13.54 1 4.817 5.90 9 6.60 0 9.80 2
155-78AB 1558BB 155112511551	2387 784 11258 489 1585 21660 2681 1995	1 22 0 5 1 2 7 0 3 7 9 6 1 6 0 1 0 2 5 1 2 2 5 1 3 0 4 1 3 1 9	1086 241 398 902 298 520 861 610 597	479 197 294 250 558 294	342 128 1317 1227 1227 26	2345 775 11197 482 1575 21051 1903	191 22 37 22 19 47 33 12 127 136	22 22 26 5 4 16 11 17	2306 753 1101 1698 4545 2606 1914 1916	2281 747 10952 16522 15369 25882 1888	4 0 4 8 3 4 3 8 3 1 3 1 3	1 2 1	1038 227 3888 3005 8305 966 571 561	4 6.8 5 60.7 4 5 5 9.8 9 5 8 7.7 6 5 8 1.0 7 0.9 3 4 7.2 4	752887915 669857 18557	6.599 11.318 10.262 14.017 10.291 12.192 14.611 8.074 7.224
16-2 16-4 16-4 16-4 16-7 16-7 17-2	1849 2097 13759 1578 1599 22616 2613 1723	381 390 336 1041 1017 1122 1585 19148 269	1446 1666 991 676 503 449 6558 1232 1425	344554897159	19 27 117 24 10 17 18 30	1745 17368 17388 17558 15587 25918 1644	490 1013 581 530 69 140 121 832 689	256 619 147 177 8 26 29 21 514 285	1827 2056 1327 1717 1520 1571 22481 1380 1694	1788 2005 1314 1702 15063 22467 1351 1656	116 132 16 18 18	117	1387 1617 9990 659 476 432 6257 1190 1376	35.47 32.92 37.69 42.69 48.15 48.77 560.03 30.215	225901179798 115 11 1	6223 50827 50825 50825 6290 7288 94831 5417
112312312311231123112311231123112311231	1400 1694 1704 1708 1588 1918 1469 1650 18281	240 189 306 525 413 234 6897 10661	1145535311158248776274	6834 1234 111 1531 142 47	12228 1152 201 450 419	1258 1636 16662 1501 1837 1451 1584 1220	593 734 775 852 577 1107 3340 2644 155	355 490 360 452 133 446 52 84 8	1382 1644 1659 1640 1566 1823 1413 1734 2215	13015 1615 16617 15012 14093 14717 17172	165	1538 1173 45 60 780	1088 14395 1096 1120 1569 712 7300 512	3 1.5 4 3 1.1 5 3 1.8 3 2 8 1.7 6 3 5 4.4 0 3 2 2.7 8 4 1.3 8	3618926583 111322149738 6728	5 9 9 4 5 3 0 4 5 3 7 3 2 1 7 0 7 3 4 7 0 6 1 8 7 0 7 1 8 7 0 6 1 8 7 0 6 1 8 7 0 7 1
3456781212 00000011122 20000011222	1228 12876 1475 2548 9985 2285 21531	622 809	531 498 546 334 647 278 1109 816 916	16 8 9 6 23 18 14 18	57 12 18 22 39 20 19 31	1201 1265 1653 1391 2523 901 1924 21736 1495	151 218 173 129 144 42 744 400 556	289 180 195	1207 1266 1655 1391 2500 19175 1145 1488	1375 2493 890 1893 2154 1137		3 3 6 3 1 5 7 6	258	3 5.9 4 3 1.9 5 3 2.1 3 4 0.4 0 4 7.0 2 4 1.7 0 2 6.0 5 2 9.7 4 3 7.7 6	860 1398 506 680 1151 136	41.70 52.758 54.758 7.961 7.0541 4.0741 4.0748
12512 333412 22344112 2222445555 222222222		368 894 638 608 902 393 456	479 273 203 321 599 335 160 426	1 0 1 3 1 1	27 8 10 7 10 19 8	1527 11634 1099 944 1161 1215 545 886 1576	8 4 9 3 1 5 9 2 1 7 8 7 3 3 6 2 1 8 3 2 2 2 3 7	171 70 9 18 118 115 18	641 1097 959 1207 1237 553 882	1180 634 1087 936 1156 1213 542 875	2	3 3 5 2 5 1	552 305 154 415	5 3.7 1	573 296 801 559 4681 781 379	3.967 4.2763 3.7593 4.5643 4.3448 9.873 6.477
2 2 3 3 3 4 5 6 1 2 3 	748	532 513 568 1793 1110 166 1282 1242	201 607 235 1797 1573 650 473 439	2 5 2 4 0 7 4 1 8 4 1 1 7	13 4 9 21 65 12 21	246737 1097 1765 3580 2737 820 1796 1697	178 315 229 92 137	54 69 54 42 119 154 16	733 1120 803 3590 2683 816 1755	723 1110 772 3557 2657 809 1743	1: 6: 1: 1: 1:4 7: 1:	2 389 9 12 7 22 8 365	592 206 1770 1554	4 1.9 3 3 7.4 7 2 9.9 0 3 7.9 0 3 7.9 0 4 7.8 2 4 5.0 3	376 460 442 1273 849 138 937 912	7.271 6.791 6.298 7.268 7.269 2.759 8.759 9,00
266-4 A B 2266-6 B 2266-7 B 2266-8	853 1764 2421	630 1175 731 657 805	214 560 1635 70 341	17 15 6	12 12 40	2382 70 998 1126	125 226 126	14 11 80	844 1735 2366 70	1545 831 1689 2345 70	4 2 1 6	9 1 2 387 1 1	1490 201 516 1585 70	3 9.9 6 3 6.1 7 4 5.3 3 3 2.4 7 7 6.6 0 4 0.9 7	524 689 535 7 469	9,804 6,279 7,689 7,324 6,358 5,417

For renter - occupied dwelling units and vacant nonseasonal not dilapidated units, for rent. For owner - occupied dwelling units and vacant nonseasonal not dilapidated units, for sale only.

Table 2.— CHARACTERISTICS OF HOUSING BY CENSUS TRACTS: 1950—Con.

					ICILIK			Com				1010.	1770			
	· 1	All dwelling	units by o	occupancy		by co	welling unit ndition and oing faciliti	d	Осо	cupied dwel	ling uni	ts		ct monthly rent ¹	Value ² of c unit s	one-dwelling- structures
Census tract				Vacant non- seasonal	Other vacant		No	No run-		Persons roon		Occu-		Average		Average
	Total	Owner occupied	Renter	not dilap., for rent or sale	and non- resident	Number reporting	private bath or dilap.	ning water or dilap.	Total	Number reporting	1.51 or more	pied by non- white	Number reporting	monthly rent (dollars)	Number reporting	value (dollars)
26 - 9	4 (70	0.7.6		_												
26-10 26-11 26-12	1478 1615 1136	976 1170 781	480 426 338 3	1 1 5	15 8 12	1441 1567 1121	246 161 182	53 26 12	1456 1596 1119	1450 1572 1109	27 25 19	29	442 385 307	33.72 36.88 31.26	690 918 570	5,864 6,244 5,716
27-1 27-2 27-3 27-4A 27-4B	2400 1183 1417 1370 1153 2294	1827 818 1028 881 757 1738	505 344 349 436 363 510	19 11 11 25 18 21	49 10 29 28 15 25	2359 1098 1382 1360 1141 2250	66 40 42 63 47 94	7 15 2 18 8	2332 1162 1377 1317 1120 2248	2302 1122 1360 1308 1106	14 12 3 10 4	1 6 4 4 1	469 311 335 437 345	4 8.2 4 5 0.3 6 5 0.3 4 6 2.1 6 5 4.4 6	1402 549 712 674 492	10,515 9,526 10,435 10,475 10,365
0788901234 777777777777777777777777777777777777	10751 187863 2453865 258455 18815 158	7 6 2 3 5 3 1 4 9 0 0 1 6 8 4 2 2 6 4 0 0 1 5 2 7 9 3 0	295 442 1460 871 817 8190 254 621	11 35 344 75 13 10 23 11	5 21 185 27 18 34 17 6	1052 18657 26855 23485 2525 2525 18767 1534	9 4 9 6 4 4 9 2 2 3 4 1 1 2 2 4 4 1	67 9 16 9 62 9 180	1 0 5 7 5 5 1 1 2 2 3 6 0 1 1 2 2 5 2 2 5 2 2 5 2 2 5 2 1 1 5 5 1 1 5 5 1 1 5 5 1 1 5 1 1 5 1	2 2 0 3 1 0 4 8 1 7 7 9 3 2 3 3 6 2 4 6 9 1 7 7 9 9 3 1 7 5 0 5	1 4 4 4 4 4 4 4 2 8 4 2 8	1 2 42 99 43	458 87066475889752803 16887752803	5 0 5 7 5 4 8 8 5 3 9 9 0 6 7 2 2 2 6 6 3 2 1 6 6 4 7 8 7 0 1 1 2 7 8 2	1 2 3 3 5 3 8 5 9 6 6 7 1 4 9 8 0 2 1 4 9 3 7 4 2 2 2	10.085 9.5234 10.44545 110.44740 110.47740 80.827749 223.7499 177.828
567890AB 11111121125 7777778888 88888888888888888888888888	1476 15797 3099 1255 2505 1646 1792	1110 1084 1310 2106 857 1374 503 1032 1165 411	28448 44382 3298 3895 5688 289	284 192 4395 1366 3390 14	21 28 30 19 63 11 25 29	1366 15758 17758 3053 1208 2435 7601 1761	557865565 5684459 22166019	17 8 12 63 5 12 16 37 4	1391 1524 1748 3038 11772 2272 708 1593 1747	1332 1502 1733 3001 1228 703 1560 1725 683	17 11 6 29 5 4 8 4	17 1 3	244 413 403 891 3260 15264 268	5 6 5 8 3 8 4 6 0 0 9 4 6 0 0 9 4 5 2 8 5 0 7 5 5 8 3 2 4	937 796 1000 1565 6009 392 715 8133	13.462 7.392 8.731 7.5619 12.5194 8.3505 112.295
28-4	3596	1840	1410	289	57	3500	4 0	8	3250	3193	9	1	1590	71.61	1571	12,475

¹For renter – occupied dwelling units and vacant nonseasonal not dilapidated units, for rent. ²For owner – occupied dwelling units and vacant nonseasonal not dilapidated units, for sale only.

Table 3.—CHARACTERISTICS OF HOUSING FOR CENSUS TRACTS, BY BLOCKS: 1950

[Detailed statistics not shown for blocks containing fewer than 3 dwelling units, nor for dwelling units not allocated by blocks (designated by NR)]

		A	ll dwelling ar	units by o	cupancy		by co	velling u ndition a ing facil	ınd	Oce	cupied dwe	lling un	its	Contra	ct monthly rent ¹		ne-dwelling tructures
Census	Block				Vacant non-	Other	piumo		No		Persons				Average		
tract	Diock	Total	Owner occupied	Renter occupied	seasonal not dilap.,		Number reporting	No private bath or dilap.	running water or dilap.	Total	Number reporting	1.51 or more	Occupied by non- white	Number reporting	monthly rent (dollars)	Number reporting	Average value (dollars)
1 - 1	1234567	56 44 56 51 52 27	41 34 44 42 42 42 81	14 9 10 12 9 10		1 1	563 434 555 552 27	11 5 6	3	553 554 551 552 552	553 554 556 550 46	2		14 9 10 10 7 9	3892 3244 3300 3400 4057 3922 4800	28 30 35 35 34 36	5.73 5.85 6.27 7.66 7.39 7.60
	8 9 10	48 33	3 4 2 6	14			4 8 3 3	-		4 8 3 3	4 8 3 3	4		14	0.08	27 22	5.95 4.86
	1234567890	54224274542 5474542	38 38 20 23 38 31 40 18 23	1252 1251 1270 128	1 2	1 1 2 2 1 3	51 452 224 497 525 336	2 5 4 5 2 13 13 7 19	2	54224 54225 54225 5425 5539	50 42 22 49 46 51 43 55	5 3 1 1 3 4 1 5		1 2 6 2 1 1 1 1 5 1 2 7 1 0 2 7	2 6 3 3 3 4 3 3 5 1 8 3 2 8 0 4 2 2 5 2 3 1 0 0 3 0 6 2	35 31 20 21 30 24 27 15	4.78 3.77 3.81 45.70 55.43 4.67
	12345678990 222223	4999045 40540625 20625	42 34 36 32 20 14 17 21 23	19 11 8 10 35 8	1 1 1	3 1.	499 599 40 25 20 45 20 45 25	152 5 8 5 5 2 2 6	3	483 4740 242 2045 314	48 537 40 24 29 46 31 23	4 3 1 4 1	1	7 18 9 7 3 10 3 24 8	19.00 31.27 29.44 31.57 39.00 30.20 24.30 237.25 31.28	35 23 34 27 18 10 13 17 14	4.0 0 3.9 4.5 2 4.8 4 4.2 1 5.1 0 4.2 4 4.9 5
	323 334 333 333 333 334 442	261 443 452 453 456 35 35	11 30 36 42 42 24 32 20 21	14 9 7 6 10 7 13 15 8	1 1 1	1	26 40 43 45 53 45 36 35 35	4 4 6 2 5 6 3 11	1 1 4	2593482 4482 5345593	249248215592 2392	1 1 3 1		13 6 5 10 13 14 8	41.69 41.50 341.20 26.83 31.61 22.887 23.87 23.80	8 22 28 34 35 17 29 13 18	5.8.9 5.4.9 5.0.5 4.4.0 4.0.9 4.4.9 4.4.9 4.4.9 4.4.9
	4 4 4 5 4 6 4 8 4 9 5 0 5 1	40 21 58 95 15	2 4 1 0 5 3 2 5 8 1 0 8	16 11 6 36 5 10	1		40 20 38 95 18	9 6 3 13 5	2	40 21 38 39 15 18	40 21 38 94 18	1 9 1 3		16 11 5 36 5	21.87 28.81 24.00 24.47 17.40 22.88	17 5 5 29 44 9 5	3.53 4.06 5.14 3.53 3.93 9.36
1 - 2	1 2 3 4 5 6 7 8 9	21 60 63 61 65 63 64 70	14 36 39 47 43 39 45 43 44 45	6 20 19 16 18 25 18 24 18 24	1	1 3 2 1 2 1	2568133938 6666666666666666666666666666666666	4553959918 118	1	256831 5566666666666666666666666666666666666	20 6 8 8 6 6 8 8 8 8 8 8 8 8 8 8 8 8 8 8	2 1 1		667662728 111212121212121	44.75 34.29 35.50 38.86 374.18 342.87	1258 2384 237 238 238 238 238	478 586 631 641 661 661 772
	12346789012 1222	350 862 660 416 316 47	27 364 44 41 29 40 24 152	8 14 14 18 19 10 6 7 10	2 2 1 1	2	34 48 76 59 58 41 46 31 26 47	3 7 5 8 16 7 6 3 8 6	1 1 4 3 1	350 782 60 361 254	34 50 78 59 60 39 46 31 25 44	1		8 14 14 14 17 9668 10	35.75 36.78 38.85 38.85 33.55 31.66 42.87 45.10	239 57 358 223 35 19 24	5.8.4 6.0.1 7.0.2 6.3.0 6.0 6.0 6.0 6.0 6.0 6.0 6.0 6.0 6.0 6
	2457890123 22223333	556015555555555555555555555555555555555	399 335 335 439 434 445	157 157 166 172 133 155	1	1 1 1	3670963600 5555555555555555555555555555555555	9 5 2 2 1 1	1	4601913690 5555555555555	557 557 559 559 559 559	2 2		147 124 144 221 1144	296 397 397 430,42 395,38 395,41 394,50 394,50	10001156496 55085585585	7,92 7,56 6,86 7,55 7,50 8,99 7,80 6,80
	34	3 8 6 0	30 39	21	1		37 60	2 14		37 60	37 60			20	3657 33.80	28 25	6.8
1 - 3	1 2 3 4	1 47 51 49	40 37 41	5 12 7	1 1	1 1 1	4 5 4 9 4 7	3 8	1 6	45 49 48	4 5 4 9 4 7	2 2		5 11 7	27.40 33.00 37.85	33 27 34	6,3 (7,0) 6,1 (

For renter - occupied dwelling units and vacant nonseasonal not dilapidated units for rent.

For owner - occupied dwelling units and vacant nonseasonal not dilapidated units for sale only.

BALTIMORE, MD.

Table 3.—CHARACTERISTICS OF HOUSING FOR CENSUS TRACTS, BY BLOCKS: 1950—Con.

		A	ll dwelling ar	units by o	-		All d	welling u indition a	nits and		cupied dwe		ts		et monthly rent ¹		ne-dwelling- tructures
Census tract	Block	Total	Owner occupied	Renter occupied	Vacant non- seasonal not dilap., for rent or sale	and non-	Number reporting	No private bath or dilap.	No running water or dilap.	Total	Persons roor Number reporting		Occupied by non- white	Number reporting	Average monthly rent (dollars)	Number reporting	Average value (dollars)
1 - 3	567890234 1134 115	5475513 55313 111314313	421 411 293 114 3183	12622 122 54936	4	2	555306911812 55526913812	552437 585 111 25	121	573139111429	5553139101427	1128 1		115 112 447 20	32.00 29.33 26.36 17.75 45.00 22.25	35 29 26 24 11 21 21 5	118773000 27870000 2603000 250300 2490 2490 2490 25030
	117890122345	5907550199553	30 36 40 45 35 39 43 47 46	26 14 17 7 15 18	1	1 4	54431089355 5554555	4 4 4 3 2 2 4 3 2 2 3 9 1	39 31 22 20 16 33	5555555 555555555555555555555555555555	549620799453 5555555555555555555555555555555555	5 1 1 1		22 115 146 146 87	19.90 23.54 21.316 19.21 25.18 27.12 37.71	1900 346 387 340 42	7552684 7552884 7552884 759812 749212 7498 7598
	27 28 29 33 33 33 33	35010952 555443	24 3 4 4 5 2 2 7 6 2 4 3 4 3 5 2 7 6	123 13657 11 13		1 1 1 3	333108 4108 449 449	3 1 7 12 21 17 12	1 2 4 8 1	34900959 455442	339900959 455442	1 1 2 1 1		100 134 146 72	29.50 33.40 21.30 28.35 25.35 27.93 25.14	142 179 177 277 22	7.314 5.181 5.519 4.572 5.451 4.481 4.581
1 - 4	1 2 3 4 5 6 7 8 9 10	2586710136 233374522	8 11 16 22 33 27 24 12 93	17 21 11 41 12 83 13	13111 2211	2 2 1 4	25354619136	112162312	13	252733740440226	232 337 330 330 3430 226	2 1 2 1 2 1 1 1		1201938923 131193	25735 25940 25940 31028 24966 19603 1103	1 30904612 2121	3.000 3.055 2.542 3.370 3.650 4.250
	1123556012234	106178455248554485	4 22 11 58 36 44 37 45 39	6 12 10 11 10 18 9 5 3	1	2 1	850 177 553 48 51	79621266559	3 8 6 8 4 4 1	13218843 1321855448 155445	1340 127 127 155 148 151	1 3 2 1 1		629 8657 53 11	32.00 21.23 19.00 24.33 26.35 26.57 28.33 14.00	2271168193 1233333	3.29 8 2.29 8 2.29 8 2.29 2 3.29 2 4.49 9 4.79 9
	2567 267 289 233334	39 47 40 110 16 8 30 75 2	33 41 31 84 8 3 25 40	6 6 7 2 4 6 4 5 3 3	2 2 1 1	2	39 46 40 110 16 8 28 72	10 18 10 35 14 37 42	1 1 1	39 47 38 108 14 730 73	39 47 38 108 14 7 30 72	2 1 5		66 9 24 64 55 27	21506 257444 277466 277466 227766 22770 221	268524291 122	5,907 5,186 4,800 3,893 3,250 3,673 4,023
1 - 5	123 44 567 89 10	862 73576 884 556	1855 1000 129 2248	6161556374586 247586	S	518 112 22	8512 7347 3355 555 552	22580358793 1793	11567313593	9165656824 7263335655	9155655824 7263335655	4 53111532	4 7	6160461 2461 443 24	42.87 35.06 44.30 30.87 24.75 40.85 44.56 32.59 29.20	4 1 4 7 9 5 3 7 5 1 5	5.750 5.250 4.6143 4.920 8.833 5.050 4.033
	1123 1145 1178 1190	5768 11865 12557 5561 5516	3315 456 46633 4401 226	22 41 73 74 11 15 28 8	3 5 1 1	1 1 1 1 1 1 1	57686463611 112565555555555555555555555555555555	1781 23127 4174 12079	1 1 4 1 5	72805571594 112565543	57180556159 1125655543	158332 321		2423559466711486	2 54 4 2 98 3 3 3 56 0 3 3 56 0 2 3 62 1 4 0 7 8 2 1 7 7 1 2 2 2 0	26 20 27 29 42 37 43 79	3,9030 4,2300 5,0070 4,8664 4,0868 3,9567 4,200
2 - 1	21 22 23 24	247 227 227 58	13 18 20 37	10 8 5 30	1 1 1 5	1	237 226 7 262 58	8 19 10 21	1 2	23 26 25 67 57	23 26 25 67 57	2 5		9 7 6 33	2 8.3 3 2 3.4 2 3 6.1 6 4 0.1 8	5 15 17 22	6,200 3,046 4,505 4,636
, -	1	1	~-	"	1	-				"	1	,		"	4 0.5 0	16	4,187

¹For renter - occupied dwelling units and vacant nonseasonal not dilapidated units for rent.

²For owner - occupied dwelling units and vacant nonseasonal not dilapidated units for sale only.

Table 3.—CHARACTERISTICS OF HOUSING FOR CENSUS TRACTS, BY BLOCKS: 1950—Con.

		A		units.by oo d tenure	cupancy		by co	welling u ndition a ing facil	and	Oce	cupied dwe	lling un	its		ct monthly rent ¹		ne-dwelling- tructures
Census tract	Block	Total	Owner occupied	Renter occupied	Vacant non- seasonal not dilap., for rent or sale	Other vacant and non- resident	Number reporting	No private bath or dilap.	No running water or dilap.	Total	Persons room Number reporting		Occupied by non- white	Number reporting	Average monthly rent (dollars)	Number reporting	Average value (dollars)
2 - 1	23567890112 1112	8 4 68 68 76 5 8 79 1 3 0 0 1 7 1	37647 3377 3390 35671	9827607488 3234353648	2 2 4 2 1 5 3	642 122522	82 67 68 763 87 97 1200	21225030085 21225030085	2 7 2 1 9 28 5 3	7646 76674 7896459	75445 7665 7789 1896	3 26 5 3 1 2 2	1	4079537208 437208 436481	74.447 24.477 26.662 26.662 26.662 26.5817 26.6817 26.6817 26.6817	20 27 14 116 135 337	42423 42423 34663 47660 47600 4260 4335 385
	3456789012 1112222	5 2 5 5 8 3 7 6 6 6 4 4 8 5 5 8	375585142298 4122288	121 8900188 12111	1 2 2 1	1 5 3 2 2	45556304398 4398	17552962 12962 2127	1 4 4 5 1 1 1 3 2	5 6 5 7 6 6 3 3 6 6 4 4 4 3 7 4 6	56376314370	1 1 3 1 2		12008998284 1984	2670 243142 2413145 2215234 258834 4991 4992 2688 2688 2688 2688 2688 2688 2688 2	19 118 26 3 4 120 28 18	6580 55756 545765 453400 29410 3411 451
2 - 2	1234567890 10	5998 76564026 899	1653 1032 1022 339 44	399729922 33663322 4189	2 5 2 1 3 2 2 2	253 312 21	5773423005 658899	239 299 255 450 410 46	2 1 42 23 123	5 4 4 0 2 2 4 4 9 0 8 3 9 8 3	5530 7121 5780 57889	33 126 163 14 185		5820796899 3366323344	326.050 326.05	1 5 4 3 0 1 1 2 2 2 3 7 2 3 7	4,000 4,541 4,800 6,830 4,200 4,119 4,947 3,859
	11234567890 11234112	1 429 652 652 557 478	56 17 14 40 29 33 26 31	8312293707 831221214	3 1 1 1	1 2 3 1 2 1	1 417 457 450 5553 470 7	6 1 1 0 8 3 8 3 8 3 8 9 3 8 9 3 8 9	17 10 1 2 3	1 45 6 2 1 2 6 3 1 8 7 8	1 35 56 2 1 2 5 5 5 5 4 7 8	8 5 1 4 2 5 1		7882330986334	20.87 25.97 24.91 30.80 29.50 190.93 24.00 26.00	19781 21830 230 133	4.778 4.5487 4.833 3.463 5.7253 4.923 5.253 5.253
	21 22	3 1	5 11	20			9 31	5 15	2	9 31	9 31	. 2		3 19	18.66 24.05	2 3	3,000
2 - 3	23456789 101	49 11 732 335 49 77 16 19 62	2 4 9 9 17 16 4 2 6 5 6 7 17	2 3 2 5 7 4 0 8 3 3 4 3 4 3 3	1 1 9 1	1 2 2 2	48 10 712 3358 753 19 6	26 43 12 18 25 36 10 47	1 0 5 1 4 1 1	91112386390 1116	48 11 70 32 38 61 18 58	5 2 3 1 1 4		22 29 157 177 38 110	2 0.1 7 3 4.0 3 3 9.7 0 2 4.4 7 2 9.6 1 3 1.1 9 1 7.3 5	14 21 10 10 14 9	6,078 3,750 3,376 5,750 3,935 4,788
	1345678901 1222	54 43 85 31 30 115 37 24	28 10 16 18 48 18 13	24181667839 51000000000000000000000000000000000000	2 2 3 5 2 8	5 1 4 2 1 2	50 422 79 38 114 37 24	34 264 142 152 151 245 16	1 1 1 1 4 2 9 3 5	5414775455672	461 237 254 1037 22	2 1 2 1 1 1 2 6 1 2 6 1 2 6 1 2 7		18147853637 15161	2059 21685 21589 219472 314760 21775 219131 2871	15 4 13 7 14 20 10 10	3.200 2.075 3.600 4.914 3.542 3.448 2.266 2.820
	2567890123 2222233333	43 19 59 24 44 103 105 20	12 11 12 16 12 16 14 12 10 12 10	298623775037 61037	1 3 1	2 1 5 3 4 4 2	42 17 55 24 41 88 101 203 20	370 414 1159 814 814 811	17 7 4 20 2	4197499896887	39648875587 29291	1 2 2 1 0	1	2 212 5 5 8 6 6 5 6 6 6 6 6 6 6 6 6 6 6 6 6 6	25.46 16.26 27.85 27.85 19.57 21.72 21.73 21.73 21.73 21.73	191 278 9141 1175	3,238 3,230 4,810 3,400 2,407 2,957 2,540
	34 35 38 39 41	57 28 33 5 13	13 10 17 2	3 9 1 5 1 2 3 8	1	5 2 4	50 27 33 5 13	27 12 15 4 8	1 4 1 3	5 5 5 9 5 2 1	51 24 29 5	2 1 1		33 11 11 9	30.30 25.30 21.00 8.33 29.66	9 20 20 20	3.888 3.230
3 - 1	1 2 3 4	32 17 74 56	3 4 8 7	28 13 65 48	1	1 1	32 17 71 54	1 6 5 4 4 3 0	12 18 16	31 17 73 55	31 17 69 54	3 1 9 5	1 3 4 6 4 2	28 133 68	33.03 39.38 28.22 29.75	1 4 3	2.875 6.000

For renter - occupied dwelling units and vacant nonseasonal not dilapidated units for rent.

For owner - occupied dwelling units and vacant nonseasonal not dilapidated units for sale only.

Table 3.—CHARACTERISTICS OF HOUSING FOR CENSUS TRACTS, BY BLOCKS: 1950—Con.

		A.	ll dwelling an	units by oo d tenure	cupancy		by co	welling u ndition a ing facil	ınd	Occ	cupied dwe	lling un	its	Contra	ct monthly rent ¹	Value* of o	ne-dwelling- tructures
Census tract	Block	Total	Owner occupied	Renter occupied	Vacant non- seasonal not dilap., for rent or sale	and non-	Number reporting	No private bath or dilap.	No running water or dilap.	Total	Persons room Number reporting		Occupied by non- white	Number reporting	Average monthly rent (dollars)	Number reporting	Average value (dollars)
3 - 1	5679023456	648 21849 5534 4125 105	1 6223 45	63741715379	1	1 211352	638 184 387 390 105	43311146123784	20 10 16 14 15 61 37	638 184 379 338 77 102	63 18 37 49 338 76 102	134 664 133 13	6353550518 21 1333379	63749970528 217497733728	237.640 237.650 237.650 237.650 232.334.9 244.99 221.99	1 2 1 1 2 2 3	0.00
	1112223456 22222	28 407 7 100 187 170 8963	2 10 1 2 2	250 221 961 1877 8961 551	1 5 1 2	2 1 1	28 40 26 99 1683 953	16 13 13 2	14 11 13 2	27 40 26 98 187 896 55	27 40 21 98 176 166 82 96 53	9 4 3 1 2 3 1 1	20 8 4	26 30 17 94 178 166 813 51	2 5 2 6 3 9 6 8 2 2 6 5 5 0 4 2 5 3 3 2 4 4 3 5 2 6 5 8 3 1 1 1 3	1 1	
	2789 223 333 333 333 333 333	2 9 3 3 4 1 2 5 5 1 4 6 6 3 5 5 6 6 3	8 15 15 16 15 3	2 1 3 1 6 3 3 1 0 9 3 2 1 2 1	1 2 1	1 5 5 1	2 7 3 2 1 1 1 0 5 5 5 6 3 1 5 6 3	10 194 394 31 52	3 1 2 3 10 21 2 4 2	2 3 3 9 6 6 6 4 4 6 5 3 4 4 4 6 5 3	293096662 334662 42553	4 3 3 2 4	6 27 14 22 3	1924 13288 133288 121	35.47 18.14 21.72 25.78 21.82 19.28 37.53	1 9 1 4 8 6 2 2	2.511 3.625 3.162 5.133
	39 40 41	43 50 62	16 20 15	2 2 2 7 3 4	2 4	5 1 9	4 2 4 9 5 8	29 40 41	19 12 10	38 47 49	38 46 49	4 7 5	20	21 28 38	3038 1942 2634	11 12 7	2.05 4 2.38 3 2.35 7
3 - 2	1234567893 13	26665 1977 23 59	1 9 8 1 1 2 2 1 4	24 556 1850 442 22	3 4 1 3	1 3 2	2455559777558	135 44 12 10 13 26	12 20 41 9 10 7	250459725556	250645971546	3 8 9 2 5 2 1 3	7 2 47 7 5	24 5563 17 103 54 21	28.87 30.32 27.41 28.31 15.10 39.09 29.00 65.50 22.57	1 3 1	4.000
	145 156 178 190 212	54 18 1162 1429 133	263 162 124 5	51 65 05 1 4 3	3	2	53 17 9 108 41 19 9	41 66 79 14 6 3	21 4 1 57 1	52 16 9 111 42 19 32	52 16 9 110 41 18 9	11 24 3 2 1	10 5 47 9 4 12	506 950 1 930 1 4 23	2 015 16.70 2 0.66 3 3.41 2 2 6.80 2 9.75	1 1 2 5 4 5	4.0.4 (3.5.0 (5.5.0 (
	8 88888890145 8 8888833333	54 458 77 448 319 320 22	9 1420 204 1503 1708	42 29 43 48 31 17 26 9 12	2 2 1 7 1	2 2 4 1 1 3 1 2	54 428 550 444 37 132 200	39 29 44 41 40 31 45 29 7	1 18 37 34 38 23 1 16 43	5 4580679390 13580679390	51 435 560 466 369 318 20	5 7924 8 1	3 10 34 9 18 10 1	41 263 48 349 17 29 11	21.07 28.07 26.50 27.55 21.94 23.3.55 23.3.55 13.09	3 80 11 27 96 396	3.1 6 6 2.55 5 3.29 6 4.97 1 6.18 8 3.66 6 5.33 5 5.66 6
	36790412434467	76 31 68 41 17 52 18 16 12 30	22158 1142 8985 15	43 107 203 24 10 64 15	1	3 5 3 4 1	6503 6417 158 1152 113	2 9 6 5 5 1 7 5 8 5 6 7 0 2 0	3 1 7 1	72 312 317 488 115 1130	71 301 377 48 115 120	5 1 5 2 1 3	1	37 9 36 18 3 19 8 3 4	21.78 23.88 20.38 23.11 16.00 24.50 20.00 18.50 29.57	16 14 13 9 11 5 7 6	5.756 5.756 4.955 4.566 6.460 5.4256 4.066
	48 49 55 58 60 71	14 33 19 12 13 52 81	115 167 163 18	3 7 3 5 27 3 58	6 2 2	1 3 1 3	14 33 19 12 50 79	4 11 8 7 44 8 72	1 1 2 2 2 41	14 32 19 12 43 76	14 32 19 12 43 76	215	8	3 7 3 5 2 5 5 5 2	35.00 25.00 27.00 20.20 33.76 11.66 17.75	20 14 4 9 3	4,750 3,690 4,214 3,500 1,900 1,733 2,253
4 - 1	3 4	34	1	18	14	1	32	32	41	19 7	18	4		30 7	4 0.9 6 3 4.4 2		

For renter - occupied dwelling units and vacant nonseasonal not dilapidated units, for rent.
For owner - occupied dwelling units and vacant nonseasonal not dilapidated units, for sale only.

Table 3.-CHARACTERISTICS OF HOUSING FOR CENSUS TRACTS, BY BLOCKS: 1950-Con.

		A	ll dwelling ar	units by o	ccupancy		by ec	welling u indition a	and	Oc	cupied dwe	lling un	its	Contra	ct monthly rent ¹	Value ² of o	ne-dwelling- tructures
Census tract	Block				Vacant non-	Other		No	No		Persons				Arronaga		
		Total	Owner occupied	Renter occupied	seasonal not dilap., for rent or sale	vacant and non- resident	Number reporting	private bath or dilap.	running water or dilap.	Total	Number reporting	1.51 or more	Occupied by non- white	Number reporting	Average monthly rent (dollars)	Number reporting	Average value (dollars)
4-1		12		11	1		10	1	1								
# - 1	5 6 7 8 9	47 23 1 2	2 3 2	4 0 1 2 0		5 3 1	12 33 2 14	1		11 42 4 22	11 31 2 19		1	11 27 10	5 2.0 9 5 6 1 8 5 9.0 0		
	11 13 14 15	14 32 9	1 3 3	9 24 6	2 1	2 4	13 31 9	12 12 3	12	10 27 9	10 26	2	3 1	10 24 5	35.60 4937 28.00	1	
	17 18 19 20 21	13 7 18 4 8	1 2 1	1 1 4 1 4 4 6	1 2	5 T	12 7 17 4 2	9 6 10	6 7	12 4 16 4 7	12 4 15 4 7	1 2	8 1 3 1	8 3 11 2	32.75 65.33 46.18		
	2 4 2 5 3 0 3 3 3 4	36 11 6 5	1 3	2 7 8 5 5	8	1	3 4 1 1 6 5	.4 3 1	1	28 11 5 5	27 11 5 5		3	3 4 7 5 5	6 0.8 8 4 8.7 1 1 5.4 0 8 5.4 0	1	
	3 9 4 2 4 3 4 4 4 5 5 3	1 10 5 2	1 2	3 10 3			10 4	2 4 2	3 2	1 0 5	10 4	3	4 2	10 3	37.00 31.80 30.00	1	
	5 6 5 8 5 9 6 3	29 6 12	6 2	19 5 10	4	1	28 6 12	7 2		25 5 12	22 5 12	1 1	. 1	15 4 10	4 6.6 0 4 5.7 5 4 2.0 0	·	
	64 70 72 74 81	8 8 5 8 8 8 8 8 8 8 8 8 8 8 8 8 8 8 8 8		. 2	1		3	: -		3	2			3	4833		
	89 90 102 106 115	1 3 1 3 1	2	8		1	2			3	2	-	:	2		-	
	122 123 127 128	18 20 9	1 2	1 4 1 4 7	4 5		18 19 8	1	1	1 4 1 5 9	14 15 9			17 19 7	69.70 6815 6000	-	
	130 143 147 149 150 151	1 1 4 2 13	1	3 1.1	1		1			4 12	1	1		1	26.45		
	155 156 168	2 1 1 7	2	4		1	7	4	4	6	б			4	18.00		
4 - 2	1 2 3 4 5 6 7	43 46 59 148 139	4 7 7 6 3	36 35 52 141 131	2	1 4 5 2	131 33	23 38 37 139 130 27	3 21 17 139 129	40 42 59 147 134 31	40 42 58 138 128	5 8 14 18 28 4	21 25 143 1330	33 33 52 137 124 31	4 0.5 1 3 7.2 4 3 9.0 0 2 8.3 2 3 2.1 6 2 7.1 6	1 2 1 4 2	3,400
	8 9 10	26 66 89 102	6 8 7	26 57 78 94	. 2	1	26 66 87 101	21 34 63 80	16 11 18 65	26 63 86 101	26 63 85 101	1 5 7 1 5	25 62 83 99	25 58 80 94	3 0.8 0 2 5.7 5 2 5.2 2 3 2.4 3	5 4 2	3.180 4.475
	11 12 13 14 15	43 48 63 29 58	8 3 1 7	35 44 61 26 40	1	1 3 5	4 3 4 8 6 2 2 9 5 6	39 39 59 22 41	37 7 59 19 6	43 47 62 26 47	43 47 56 25 46	5 6 9 1 8	43 46 47 15	3 4 4 5 5 8 2 6 4 2	31.67 31.48 24.29 28.76 35.95	5 1	2,660
	16 18 19 20 21	1 1 12 12	3	109		5	1 2 1 2	12 12	12	10 12	10 12	1 3	8 1 2	10	39.50 28.22	2	
	23 23 24 27 29 20 30	105 34 41 14 9 9	5213413	97 37 37 4 8 32	a	3 1 3 4 1	91 24 36 14 9	8131 05562650	822 352 1532	102 33 38 10 8	101 33 38 10 8	3 3 5 1 3	8 8 3 2 2 2 3 1 7	93 30 35 7 4	37.07 36.86 36.20 41.42 38.00 36.50	3 1 2 1	2.800
4	31 32 33	68 79 93	9 26	5 0 6 3 7 1	8 4 1	3 5 14 15	42 67 66 79	29 55 49 46	18 51 18 9	35 59 65 77	3 4 5 9 6 5 7 6	8 11 10 17	7 27 26 14	3 8 5 3 6 2 6 8	38.05 3216 29.95 40.92	7 1 1	2.157
177	3 4 3 5	184 231	7	171 210	3	5 11	163 221	147 202	77	175 217	149 212	3 2 5 9	142 182	139 207	3 3.9 3 3 6,3 1	1 2	

For renter - occupied dwelling units and vacant nonseasonal not dilapidated units, for rent.
For owner - occupied dwelling units and vacant nonseasonal not dilapidated units, for sale only.

Table 3.—CHARACTERISTICS OF HOUSING FOR CENSUS TRACTS, BY BLOCKS: 1950—Con.

		A	ll dwelling an	units by o	cupancy		by ec	welling u ndition a bing facil	ınd	Occ	cupied dwel	ling un	its		ct monthly rent ¹		ne-dwelling- tructures
Census tract	Block	Total	Owner occupied	Renter occupied	Vacant non- seasonal not dilap., for rent or sale	Other vacant and non- resident	Number	No private	No running water or dilap.	Total	Persons room Number reporting		Occupied by non- white	Number reporting	Average monthly rent (dollars)	Number	Average value (dollars)
4-8	3333445678 4444	1758 1081 13748 287660	4233 51235 5255	1590 527 1824 248 584	1 4 2 1 1 9	11221 2251	16431 6137 2287 2050	1 401 848 112 117 288 24	52 186 60 103 18	1632 1055 1735 2256 49	15023 1023 1073 2261 49	45561 1 32306	117 42 8 37 22	154617784 5578422544	353912 3539712 3773331 273491 37349 47349 47349 3732	6 2 1 1 1 1 2	3,433
,	50 514 555 557 5	2 2 1 7 6 2 7 5 0 4	4 1 1, 3 1	2 1 1 3 4 2 4 4 0 3	1 1	1 1 1 6	2 2 1 7 6 2 6 5 0 4	21 3 12 3 21 43 3	11 2 1 15 32	21 17 25 25 43 4	21 5 17 24 40 4	2 2 4 2	10	21 12 12 24 27 37	2033 2320 3125 2950 1862 2324 323	1	
5 - 1	1234568902 12	6 1 5 9 4 3 8 3 8 8 5 5 5 8 8	102 571 2675	498 258 3739 455 477	1 1	1 5 2 1	58 27 64 47 417 600 47 36	433 539 195 435 435 100 435 100 100 100 100 100 100 100 100 100 10	34 23 57 39 57 40 24	5903 6444 65327 5557	90001115227 536436555	65 40 55 77 15	7908014286 46554	47999 53679 42554446	2 2 3 3 2 3 3 3 3 3 3 3 3 3 3 3 3 3 3 3	7 1 2 3 2 4 6 5	4.928 6.666 3.225 4.816 2.480
	1456789012 222	43678 72635 73635 179	1 7 2	404 13167 2653435 179	1	1 1	24 134 166 271 332 178	172 111 173 321 14 145	32 11 91 32 10 4 62	405 135672 272635579	384 1346 2724 335 19	29 24 97 5	331670622578	9467543578 12632 1	22232 567429 262012544 27123445 27123 2712	6	4.000
	3456789012 22222333	491 624 331 872 3 4 58	4 6 4 1 3 2 4	45341237636254	1 1	2 4 7 1	47730789458 28	46 48 30 68 60 18 427	46 40 22 30 37 39 6 47	4523762 28	984405117448 23762 2448	8541923 123 21	486221 5221 7625 27	553511284144 4523762 2	29443 29443 231278 221298 23308 2408 38004	12 2 12 3	4.566
	3345601123445	110 110 29 44 35 289 12	47 214 2122	9847 25840 24128	1 2 6 7 1	8 8 1 3 2 5 2	110 108778 4443465212	84551734623 11123	54 845 117 38 106	101 107 279 446 193 10	101 1007 269 44 257 230	14 10 2 9 32	9 6 5 1 4 5 2 7 1 4 7 1	94 94 25 8 39 27 160 7	30.9466 30.99681 30.51968 30.653 30.785 30.7858 20.885 20.	2 1	
5 - 2	12012456	65 45 45 59 1 11 25 91	17 12 2 4 2	433 433 1103 119	2 2 1	1 2 2 4 1	47 56 15 14 14 25	3 4 4 9 4 1 1 2 1 3 3 1 8	25 44 2 4 7 2	605 43 10 15 23 18	5 4 6 4 1 3 1 4 2 3 1 7	8 1 1 1 3	4 9 6 1 1 3 1 0 1 4 1 2	39 51 4 13 10 11 21	28.87 28.76 14.00 22.00 28.00 17.54 30.29	9 7 2 1	2.222 1,985
!	17 18 19 20	2 24 32 41 11	5 33 2	17 24 35	1 1	2 5 2	24 31 41 10	16 20 28 4	2 3 13 2	22 27 38 10	22 27 38 10	5 3 5	11	17 24 35	32.29 33.54 28.34 24.55	3 1 1	5.333
	21 23 34 25 26 28 29	13 2 14 5 17 6 11	3 2 4	8 3 1 1 2 1 7 4 6	1	3	1 4 3 3 1 7 6 1 1	1 2 2 0 1 6 5	11 5 11	11 35 17 6	11 33 17 6	1 7 7 1	1 10 24 17	93 11 317 47	16.00 18.90 31.29 25.29 20.00 36.42	2 2	
:	30 31 32 33 35 36 37	3 1 7 8 4 2 2 6 2 6 5 6	11 1 1 4 2 3	17 76 41 22 24 52	1	1	31 73 42 25 26 54	922 6401 202 401 202	1 37 26 14 14 35	2 8 3 7 7 4 2 6 6 5 5 5 5 5	2 8 3 7 6 2 5 2 6 3 5 5 5	2 16 10 2 2 7	73	18 3 74 41 22 24 49	3 4.5 5 2 1.3 3 2 5.5 2 2 6.8 0 2 4.0 0 2 6.8 7 2 5.6 1	1 1 1 1 1	4.250

¹For renter - occupied dwelling units and vacant nonseasonal not dilapidated units, for rent. ¹For owner - occupied dwelling units and vacant nonseasonal not dilapidated units, for sale only.

Table 3.—CHARACTERISTICS OF HOUSING FOR CENSUS TRACTS, BY BLOCKS: 1950—Con.

	•	T	ll dwelling				All d	welling u	nits and		cupied dwe			Contra	1950 — Co	Value ³ of o	one-dwelling- tructures
Census tract	Block	Total	Owner occupied	Renter occupied	Vacant non- seasonal not dilap., for rent or sale	Other vacant and non- resident	Number reporting	No private bath or dilap.	No running water or dilap.	Total	Persons room Number reporting		Occupied by non- white	Number reporting	Average monthly rent (dollars)	Number reporting	Average value (dollars)
F ~4 6	11789 1189 1283 2282 2286	3768007386994	12 8 10 16 10 11 4 6 14	288 145 1333 2333 24	2 1 1 1	1 16	326 336 277 632 3368 3368 363	1281575424 1323475424	22383 831 22240	76898459 85633335 77	3388645965 337355	66 29 13 89 99 22	8 4 12 21 28 6 2 3 3	248 182 456 21 23 22 41	27.87 27.855 29.855 28.557 29.46 27.14 33.02	5233331132 1132	4.400 5.166 4.000 7.000 5.000 5.000 3.750
	27 289 33 33 33 33 34	398 336 344 559 550	20 9 7 8 13 6 6	19995 2259450 39	2 2 1	1 2 1 2	388 1344 344 539 4	10 13 14 24 31 42 26 33	17 11 32	39 18 33 42 55 47	3984332255545	4 2 5 7 9 11 9	1 3 8 17	17 24 25 30 46 49 39	1835 2711 3645 3224 3426 2860 3767 2784	95325113	2.677 5.400 3.500 6.300
F-47	1234567890 10	114 286 772 762 470 88	317 128 7 11 21 10 18 20	791449 6813 3798	2 1	3 2 1	11857 7152 6450 484	96 28 47 65 90 59 38 41 78 48	986 386 37 33 78 48	1 1 0 2 8 5 6 7 7 8 8 7 4 5 2 4 7 7 7 4 8	110 28 56 77 86 72 49 46 77 48	22 15 26 19 16 13 23 11	707455832755554768	91136999698 72467523552	17339 14778 14777 14777 1677 1676 11877 1478	22 4 10 23 8 12 8 12	4,950 1,975 2,290 2,333 5,125 3,191 3,287 3,941 2,008
	11234567890	88534588407 687 688 688 688 688 688 688 688 688 68	13 8 7 7 3 11 15 13 7	3055865190 1242423366	.1		275515620666666666666666666666666666666666	14 26 45 30 45 27 23 65 5	6 20 45 30 45 21 15 27 9	268 552 45 345 447 67	26 27 48 345 342 44 68 65	7 8 19 16 8 6 6 26 16	17802534574406	1925210980 1242423266	21.69 15.57 12.88 16.08 17.73 15.90 17.10 15.96 12.07 31.16	8 4 1 2 1 5 7 10	3.350 1.525 2.540 4.000 3.650
	1234568 222222	29 425 44 7 29 3	5 4 5 9 3 11 11	2705461 2312		& &	29 40 24 43 37 27 34	20 40 17 38 35 19 28	7 31 33 33 25 22 22	29 41 25 44 37 27 32	29 41 25 43 36 27 31	4 14 7 17 12 7	126 231 28 37 49	24 37 20 33 34 15 21	26.25 10.24 13.65 23.42 16.38 29.73 23.66	1 3 7 2 6 6	3.333 4.357 5.250 2.600
F-48	23456789112	1566 1049 1058 2566 1353 43	1 2 1 7 9 2 1 3 9	1557 1047 1045 1643 1333 34	2	1	154 1067 1072 1072 1072 1072 1073 1074 1074 1074 1074 1074 1074 1074 1074	1 44 90 48 25 12 33	1 27 67 45 24 10 24 24	152 105 109 109 255 663 1332 43	15599 1052552 1552 1552 1552	4 17 37 15 10 7 4 16	30 98 51 24 14 40 43	151 104 47 108 45 14 62 132 339 31	33.53 29.73 15.89 13.04 18.91 13.50 27.38 31.21 19.56	1 5 7 5 2	2,980 1,714 3,640
	1345 1156 1178 1189 221	58 135 95 866 83 75 71 41	16 12 7 12 20 13 11	423 8776 54463 6983 0	1		57 128 94 73 64 79 71 67 39	43 110 81 49 70 650 28	24 697 164 2653 17	53545 5398633511 6835741	1 1 1 1 1 1 1 1 1 1 1 1 1 1 1 1 1 1 1	11 51 31 23 19 21 19 15	57 134 55 465 88 75 23	391 85 752 669 588	17.00 13.10 24.92 20.52 16.85 15.14 13.91 24.85	5 2 4 6 3 3	3.900 4.375 4.000 4.166 4.200 2.750
F-49	1 2 3 4 5 6 7 8 9	354403994187 525235294	8 7 7 172 118 21 83 22	24660112301701	2 1 1 2	1 2 1 3	35428277 282341166	18 47 19 17 17 31 47 13	6 31 3 7 2 8 1 42	3537393 42393 42393 42393	8536373115 8536373115 894	5 1 5 7 8 1 5 5 3 1 8 4	1 13 8 41	21 45 16 30 21 31 71 18	27.00 14.75 21.31 18.33 29.55 25.66 28.80 23.23 18.11 31.44	235 1190 1053 159	4.500 4.040 5.590 5.000 4.850 4.600 4.166 5.000 5.631
	11 12 13 14 15 16 17	3 3 9 5 8 5 4 4 5 9 9 3 0 O	12 17 21 24 19 12 8	21 217 28 25 27 20	1 2	1 2	30 38 547 428 26	21 27 34 30 28 12	4 9 21 11 12	338 388 582 449 28	30 37 58 49 42 29 27	1 5 9 6 1	3	19 18 36 25 27 20	26.84 31.11 24.86 26.52 31.12 23.64 32.95	3 7 8 13 8 8 4	8.833 6.214 5.125 5.092 4.662 6.700 5.125

¹For renter - occupied dwelling units and vacant nonseasonal not dilapidated units, for rent.
²For owner - occupied dwelling units and vacant nonseasonal not dilapidated units, for sale only.

Table 3.—CHARACTERISTICS OF HOUSING FOR CENSUS TRACTS, BY BLOCKS: 1950—Con.

	T	A	ll dwelling	units by o	ccupancy	,	All d	welling u	nits	000	cupied dwe	lling an		Contrac	et monthly		ne-dwelling-
			ar	d tenure	I.,	Ι		ing facil			Persons		168	ı 	rent ¹	unit s	ructures
Census tract	Block	Total	Owner occupied	Renter occupied	Vacant non- seasonal not dilap., for rent or sale	and non-	Number reporting	No private bath or dilap.	No running water or dilap.	Total	Number reporting		Occupied by non- white	Number reporting	Average monthly rent (dollars)	Number reporting	Average value (dollars)
F-49	189 221 223 223 225 227	369 3325 361 319 118 24	165 133 177 43 130 155 11	20 24 19 12 17 2 17 17 13	1		359 331 24 34 369 117 24	176 201 10 155 114	1	3325 3325 31983 1183	331 233 346 289 1183	463 5 5	1	1827 1182 15832 112	36.08 36.08 36.08 36.08 36.08 37.2 37.2 37.3 37.3 37.3 37.3 38.3 38.3 38.3 38.3	8766845643	5,342 5,040 7,333 6,000 6,100 7,500 7,500 7,666
	28 29 30 312 33 34 35 37 38	3 5 4 0 1 3 2 6 4 9 5 5 5 4 0 1 8 2 2 8 2	18 14 10 24 23 12 14 15 33	17 26 32 126 236 267 1645	1 4		3503469 13469 35380 76	21 20 32 8 14 24 8 4	13223	350 134 269 350 418 21 78	3.5 4.3 4.6 4.9 3.5 9.1 2.0 7.5	3 2 3		12 1163576 2 12222 1 4	35.866 29.866 29.233 32.654 29.71 36.81 38.8	7 5 8 1 1 4 6 5 9 3 1	6.600 7.900 7.062 7.000 6.000 5.800 6.888 6.833
F-50	3 4 5 6 7 8 9 10 11 12	123 233 233 244 304 424 7	4 8 10 14 12 5 3 3	65 153 131 20 18 97 20 5	1	1 1 1	122 232 132 232 144 404 7	12 15 14 10 17 22 7 23 26	87 137 12 126 35	103332123443344337	103322230433349237	295349165		64311989705	133.85 157.78 15.66 25.66 25.90 15.90	3 3 8 1 3 5 3 3 1	3365 3365 5426 27660 555 555
	134 1157 1189 212 222 24	516 303 234 12 124 21 43	14 10 9 8 4 7 10 13 18	37 16 21 120 4 14 14 25	1		51 267 233 233 7 12 22 21	19 113 133 18 4 7 10 6 14	1043332	5603348 3228 12413	50 25 24 23 37 11 22 19 43	23 16 73 14 22		355550 1150 14483 23	2440 24466 244265 274265 274265 207262 207262 2082	921633360B	6.188 3.633 3.166 5.000 3.206 4.030 6.625
	56789123 22222333333	396 324 318 254 554 47	20 112 16 12 125 26 18	195 114 146 138 135 284	3	1 1 1 1	366 327 278 2184 253 4741	12 12 9 8 1 8 36 12 25	3 5 2	39 333 330 125 53 646 42	96278422 27842 51641	4 4 3 1 1 3 7 5	3	173 110 110 1185 22	33.59 24.90 24.90 28.83 34.44 32.94 45.92 30.13	97 72 1063 975	7.2.24 6.2.15 6.2.17 6.2.17 6.2.17 6.2.2.15 5.5.2.0 6.2.2.5 7.0.0 6.2.2.5 7.0.0
	36 37 38 39 40 41 42 43 44	44 39 35 30 30 40 28 40	17 214 16 22 15 15 22 8	27 18 21 14 13 24 15 18	1		44 39 35 30 30 30 40 28 31	20 20 11 6 6 4 20 11 11	1	44 39 35 335 29 29 40 11	44 39 35 29 35 29 38 40 11	2 2		27 18 19 14 12 7 24 15 18 3	33.59 37.33 35.52 34.28 33.91 35.66 30.96 30.96 35.00	8 8 6 8 15 7 6 8 11 5	7.062 8.250 7.083 7.000 6.457 6.916 6.3751 7.000
	47 48 49 50 51	5 2 26 11 18	17 5 12	3 9 6 5	1		24 10 18	4 6 2 8	3	26 11 17	26 11 17			3 9 6 6	3 3.3 3 4 1.0 0 4 3.1 6 3 2.5 0	1 15 2 7	14.413 6.371
F-51	123 456 789	4661515922 3782237829	2 41 45 8 76 9 23 120	2 2 4 6 7 2 3 1 3 1 3 7	1	1 1 1	450 147 2357 2378	1555358 1452	1 5 5 2 1 1	4 65 51 15 99 22 367 27	45147 65147 1923 267	2 1 2 1		23 65 8 1 1 2 1 2 3 7	38.82 39.00 30.00 52.11 29.72 39.33 47.42	12	9.600 5.947 7.537 8.920 9.500 7.750 8.810
F-52	1 2 3 4 5	20 75 45 29 20	30 21	3 9 14 8 3	1 1		19 73 44 27 18	5 2 15 4	1 1 5 1	20 74 44 29 20	20 73 44 29 20	2 1 1	.	1 8 12 4 1	5 0 6 2 2 3 5 0 4 8 7 5	21	10.357 7.567 7.238 10.606 9.018

For renter - occupied dwelling units and vacant nonseasonal not dilapidated units for rent.

For owner - occupied dwelling units and vacant nonseasonal not dilapidated units for sale only.

Table 3.—CHARACTERISTICS OF HOUSING FOR CENSUS TRACTS, BY BLOCKS: 1950—Con.

		A	ll dwelling ar	units by oo	cupancy		by co	velling undition a	ınd	Oc	cupied dwel	ling un	ts		ct monthly rent ¹	Value of o	ne-dwelling- tructures
Census tract	Block	Total	Owner occupied	Renter occupied	Vacant non- seasonal not dilap., for rent or sale	Other vacant and non-resident	Number	No private bath or dilap.	No running water or dilap.	Total	Persons room Number reporting		Occupied by non- white	Number reporting	Average monthly rent (dollars)	Number reporting	Average value (dollars)
5 - 2	38 39 40 41 42 43	26 80 34 89 84 55	3 16 1 3 5 19	23 62 32 83 70 34	2 1 1	1 3 8 1	26 80 34 89 84 55	22 50 27 85 71 33	20 10 4 83 56 22	26 78 33 86 75 53	26 78 33 86 75 5	3 5 1 14 11 5	22 43 32 84 33 10	26322 6322 73	25.52 25.79 21.25 21.75 26.79 23.91	2 12 2 2 13	4291
6 - 1	123567890111	59773326653 6655433 35	30 5 5 3 2 4 2 6 4 4 4 4 1 2 7 3	113 22 10 216 169 1411 12	2	1 2	94773381595 554335	1 12 7 6 9	1	4937 333 633 535 458 35	48 86 33 63 63 63 63 63 63 63 63 75 75	8	•	932913139112	35.33 37.34 32.88 40.52 35.38 36.77 45.00 41.54 40.41	27447945228 4 1235228 1235228	280 280 280 270 281 290 277 277 277 277 277 277 277 277 277 27
	1 2 1 4 1 5 1 6	15 14 43 32	14 5 31 23	1 8 12 9	1		15 14 43 31	3		15 13 43 32	15 13 40 30			1 8 10 9	36.62 38.10 40.11	11 4 21 18	5490 6378 63905
	17 19 20 21 22 23	1 66 69 70 73 69	5 5 5 4 5 4 5 6 5 3	11 13 15 17	1	2 1	65 69 70 72 67	1 1 1 3 8	1	66 67 69 73 67	66 67 69 72 67	1		10 12 13 15	40.60 41.00 36.00 34.13 37.50	45 47 44 45 46	6.352 6.352 5.745 5.440 5.491
1.45	24567899012 223333	68696558964555	583091 4391 435 435	96555622 11622 1148	1 5 1	1 2 1	6858655559 6455555	4 12 9 4 14 32 4	1 2	684 685 5538 635 635 6463	677886555534865555	2 1 2 2 1 1		922 224 144 212 111 17	3633 3659 4557 3728 3790 36.00 45.70	9083113969 33333838	51778 51778 51278 51278 51279 51278 51278 51278 51278 51278 51278
6 - 2	1 2 3 4 5 6 7 8 9 10	55484 5548648098 5471	46729 437333333437 43644344	6634 1172 1117 1117	1	1 1 3 1	5 5 7 4 4 8 0 9 7 4 6 9 5 4 6 9 5 5 5 5 6 9 5 5 6 9 5	36 14 10 43 395	1 3 1	2355370977 5556464577 6546	52 53 54 63 47 60 49 57 47 51	2 2 2 1 3 2	13	6 15 11 22 11 16 11 11	38.33 36.66 43.63 34.237 41.50 48.09 46.09 386.12	9940 3833 3333 3333 3334	60000000000000000000000000000000000000
	11 12 13 14 15 16 18 19 20	5936 5533 474 5767	3239 449 1331 555 555	2591 143 143 200 12	1 1 1 2 2 1	1 1 1 1 1 1	9353337 65512472049	5 4 1 4 5 8 2 5	1	514543124764 768	56 60 54 121 47 63 69 62 68	2	1	25 19 10 4 2 14 13 19 10	36.72 34.84 42.70 35.75 50.85 42.46 3415 39.00 41.41	2824 755 1533 437 40	5.076 5.079 6.079 6.077
	223455678901	650775757302 555555555555555555555555555555555555	5529 5543666493 334	11117191999	2 1		6597646398 66597645398	3212762122	1	665866755734885	6586555728 65755728 6485	2 3 2 1		152 125 118 118 125 130 10 10 10 10 10 10 10 10 10 10 10 10 10	37.40 42.33 38.86 37.66 38.94 37.80 36.23 36.23 42.00 33.37	363 400 333 237 231 297	\$4577 \$4577 \$4577 \$4777 \$477 \$477 \$477 \$
	3 2 3 3	71	4 5	26			71	10	1	71	71	2	-	26	3 5 1 9	31	5.700
6 - 3	1234567890 10	493 6178 6178 51043	29 4 5 4 5 3 1 1 1 2 9 8 3 0 1 0	11276592200	1	1 1 1 2 1 3	481 7064 451 4930 46330	1 2 1 4 8 4 9 3 1 6	1 9 1	437 72 60 460 501 533 20	43 47 68 57 43 47 49 33	2 3 1 4 3		13 11 27 25 18 12 9 8	3 0.69 3 3.36 3 3.68 4 2.23 3 1.88 3 2.54 4 0.15 2 9.00	26 25 24 22 19	9155859074 44465847158
	11 12 13 14	3 9 1 2 5 7 3 5	2 2 8 2 8 1 5	16 4 28 19	1 1 1		39 12 56 33	6 17 24	8 19	3 8 1 2 5 6 3 4	38 12 54 31	1 2 2	11 19	1 4 2 2 7 1 8	2 9 .2 8 2 8 .2 2 3 3 .0 5	14 3 14 8	7,477

¹For renter - occupied dwelling units and vacant nonseasonal not dilapidated units for rent.

²For owner - occupied dwelling units and vacant nonseasonal not dilapidated units for sale only.

Table 3.—CHARACTERISTICS OF HOUSING FOR CENSUS TRACTS, BY BLOCKS: 1950—Con.

		A	ll dwelling ar	units.by o	ccupancy	•	by co	welling u ondition a oing facil	and	Ос	cupied dwe	lling un	its		et monthly		one-dwelling- tructures
Census tract	Block	Total	Owner occupied	Renter occupied	Vacant non- seasonal not dilap., for rent or sale	Other vacant and non-resident	Number reporting	No private bath or dilap.	No running water or dilap.	Total	Persons roor Number reporting		Occupied by non- white	Number reporting	Average monthly rent (dollars)	Number reporting	Average value (dollars)
6 - 8	15678901234 1222234	76613693036 423231226	425 985 110 85	32913972031 11972031	2 1 2 1 2	1 1 1	765916820126	147 185 1086 353	6 3 1 0 4 2 4 1 2	7640 214 232 323 1216	7630 199 344 282 1216	33 77 23 11 22 21	6 11 6	2250098301111111111111111111111111111111111	36.42 407.42 26.42 30.4.40 32.4.10 40.00 40 40.00 40 4	28 23 4 7 10 14 6	4.060 4.469 4.200 3.370 5.777 3.833
	2567 2789 2333	5 2 5 4 7 6 5 9 2 6 6 8 5 7	21 16 24 26 13 30 39	31 34 47 31 13 35 16	4 5 2	2 1 2	51 71 56 56 56 56	17 21 16 5 3 1	2 1 1 1	2017655 5575265	55717655 752655	33322		31 37 52 30 11 312	35.87 55.35 36.71 35.36 39.36 43.51 34.00	12 11 8 13 5 9 29	3.38 3 2.94 5 5.50 0 4.87 0 3.10 0 6.1 2 7
6 - 4	1234567890	6637708 55554776	31289420002 1120002	22 0 3 4 8 2 3 8 8 3 5 9 7 4 1	1 1 1 2	1 1 3 1 2	9235 555 555 4776	4 12 12 12 12 12 12 12 13 13 13 13 13 13 13 13 13 13 13 13 13	1 5 9 1 2 3 20	5655554666	562175508 55555466666666666666666666666666666666	2957253867	140 240 1957 357 33	0935288870 24235288870	32.40 28.87 32.49 301.66 307.76 287.72 27.72	30 8 19 7 9 9 10 19	4487 4487 33908 5466 3228 4650 2888
	1234567890	8732 470 562 498	271 419 153 82 102 6	492 2293 410 297 11	1	3 1 1 1	761 711 457 619 17	38 18 10 13 7 13 27 8 5	19 12 4 2 1 14 3 4 11	76 73 31 446 49 62 39 17	76 73 30 446 49 61 39 17	113 43 29 35 1	3 10 13 16 27 7 1	471203 3203 43797 11	30.44.54 31.8.08 31.8.09.5.79 31.09.5.79 31.09.5.79 31.09.5.79 32.05.70 32.05.70 32.	14 26 13 14 15 5	4.407 4.415 3.700 4.123 4.500 5.966 3.200 5.133
	127456789 22222222	22389653999	9 8 10 26 23 13 13 14	1132795534 3565	1 1 1 1 4	1 1 3 2 2 2 1	1222039886 95576	15 61 23 33 24 9 30 17	13 13 10 2 2	2012333 8920 55768	18122 8910 58767	221098524 1098524	1 2 7 1 1 0 1 4	1405865554 112563365	34.57 34.50 35.50 35.57 29.77 26.73 26.11	8 1 6 10 6 18 4 7	2,962 4,416 3,090 2,366 2,850 4,750 4,214
6 - 5	1234578901	53648551887 1116	4 4 4 3 4 5 4 2 6 8	393555747019 11359	1	1 1 5	3636 3663240 5480 1400 154	2915 315 2091 243	29 312 42 25 12 28	336 336 325 554 1136	3536 3366 3851 5542 1437 60	1225257 1147	5 0 4 5	19255665903 11355	27.31 26.320 34.202 31.73 24.33 25.16 28.26 26 26 26 26 26 26 26 26 26 26 26 26 2	3 3 9 4 3 1 1 1 6	4.000 3.833 8.444 9.750 4.266
	1456789012 11112222	651 442 558 37 1389	9 16 2 1 3 63	5 4 1 6 1 5 5 6 4 3 1 4 4 6 1 5 6 4 3 1 4 4 6 1 6 1 6 1 6 1 6 1 6 1 6 1 6 1 6	1 4	1 10 1 2 17	668 482 482 5366 1338	20 65 41 26 47 26 47 8 47 8	15 18 41 17 13 14 12 37	637 481 556 37 137 49	63 1556 460 555 26 13 459	12 16 76 32 11 55	5 5 3 4 2 6	543 4413 5354 1408	777334.621 434.931 202.8225 22922.225 577 577	5 1 2 1	4.300
	23 24 25 26 27 28	1 0 3 5 4 2 4 9 3 2 9 3	1 4 2 9 3 14	950 366 366 74	4 2 3 3	S S	1 0 3 3 4 2 4 9 3 2 9 0	3 10 24 12 15 35	6 16 3 2 2	10 29 42 45 29 8	10 29 42 45 29 86	16 9 3 5 1 4	ł	870591 24327	43.62 47.00 40.90 38.14 34.75 37.71	11 22 23	4.500
7 - 1	4678901234 11111	1:405377352449 55541855	11 34 425 314 433 443 443	19 11 11 10 20 11	2	1 1 1	10 44 55 43 18 55 53	1 3 1 9 5 6		120 45 55 55 43 14 55 55	11 445 515 53 120 548	1	1	1 6 11 8 9 8 16 10	4 0.50 3 4.27 3 9.25 3 8.88 3 7.00 3 2.43 3 7.80 4 2.86	92255540992334	9.5555 8.1950 6.709 6.779 6820 7278 6.38

¹For renter - occupied dwelling units and vacant nonseasonal not dilapidated units, for rent.

²For owner - occupied dwelling units and vacant nonseasonal not dilapidated units, for sale only.

Table 3.—CHARACTERISTICS OF HOUSING FOR CENSUS TRACTS, BY BLOCKS: 1950—Con.

	T	able 3	-CHAR	ACTER	LISTIC	SOF				CENSU	IS TRA	CTS,	BY BI	LOCKS:	1950 — Co	n.	
		Al	l dwelling i	units by oc d tenure	cupancy		All di by co plumb	velling u ndition a ing facili	nits and ties	Oce	cupied dwel	ling uni	its	Contra	ct monthly rent ¹	Value ² of or unit st	ne-dwelling - ructures
Census tract	Block	Total	Owner occupied	Renter occupied	Vacant non- seasonal not dilap., for rent or sale	Other vacant and non- resident	Number reporting	No private bath or dilap.	No running water or dilap.	Total	Persons room Number reporting	n	Occupied by non- white	Number reporting	Average monthly rent (dollars)	Number reporting	Average value (doliars)
7 - 1	5678901234 1111122222	56 44410554957 56555227	34121483990 4443493	100399116667	1		5444195547 555555555227	4 4 7 3 1 2	1	34411054957 56555522	54 4 4 5 6 5 5 5 5 5 5 2 2 7	1 2 3 1		7629991153 1057	47.14 36.68 36.44 39.52 32.40 38.60 40.76 42.71	34 30 31 30 32 34 35 15	6735 6450 64936 6487 6482 74946 6484
	25 26 29 33 33 33	5246122 554555	40 36 33 31 37 42	13 16 11 14 24 9	1		50359 4590 5555	10 7 8 9 3 2	1	532 445 451 552	52 49 44 55 51 52	1		13 14 11 13 23 8 10	3323 3923 40.90 36.53 40.82 39.75 34.40	27 21 24 24 24 35 33	6.670 70.61 6.616 6.583 7004 8297 6.803
7 - 2	4567890 1123	28 48 45 46 53 28 11 46	17 43 39 37 35 22 30 36	11569266499	2	2	28 48 45 46 53 28 11 46	2959224	3	248545 4456 4183395	28845 455 455 418 139 45	1		103682552 119	35.80 32.00 30.16 40.62 32.00 39.80 40.27 38.55	10 37 28 29 29 17 24 29	54455 56035 5495 6039 60910 69100 7775
	145 167 178 199 201 223	5555555555554	431 374 430 422 423 337	12 11 19 20 11 12 11 12 13	1	1 1 1	555555555554	5 8 7 8 2 1	1	5 2 6 4 4 2 3 4 2 9 5 5 5 5 5 5 5 5 5 4	5863413489 55555555554	1 2 1		10 11 16 18 10 12 12 12 12	3420 3572 3831 3394 3410 4108 3125 3183 3241 4436	31 34 22 30 29 27 27 27	7,000 6,796 6,841 6,417 6,016 5,731 5,311 6,237 6,318
	2456789901123	3316719886 55555555555555555555555555555555555	22371942593 442593	83115675382 11112	1 1 1	2 2 1 2	3 3 3 3 3 3 4 5 5 6 6 4 7 9 8 8 5 5 5 4	4 37 2 39 2	2	31865 44865 5575 5575	34486597862 555555	1 1 1 1 1		70 10 12 16 13 11 18 18	53.00 38.00 50.91 332.65 32.65 35.29 37.72	30 24 30 29	5.761 5.078 6.222 5.880 6.924 6.937 7180 6.937 6.658 5.807
	34 36 37 38 39 40 41 423 43	53541136918 5564	37 301 28 41 335 38 39 3	1 8 6 2 1 2 8 8 0 0 2 0 2 1 4	1 1 1 1	1 1 1 1	546353 41026 559 618	1 4 8 6 2	1 1 1	5562 499425 568 68	54632 40941 5558 57747	1 2 1		18 19 11 8 80 19 17 14	4 0.50 8 9.00 4 5.78 3 5.09 3 5.62 3 3.75 3 6.60 3 6.64 3 4.71	24 24 22 33 29 26 27 25	5213 6241 4466 5632 5646 6192 6437 6956
	4 5	5 6	4.4	12			5 6	13		5 6	5 6	1		11	35.09	30	4.860
7 - 3	2345 67890 111	66578268970 65344555	4573458246 43468246	211002221122	1 1 1 2	1 1	5574875849750	25 7 3 3 7 10 4	s	68 636 866 51 364 49 548	63 86 46 51 36 47 49 51	3 1 1 1 1	3	22 11 100 10 1 1 2 9 11 3	26.45 29.27 31.50 41.80 38.77 37.81 51.66	49 67 29 44 33 43 32 32	2.83 0 4.37 5 4.67 6 5.82 3 1 5.91 0 6.40 4 5.87 8 7.81 2 5.36 2
	11145678901	99040 362434 55168	986422408 23223 116	1 12 11 10 2 2 6 6		1 1 1	35 41 32 51 23 16	5 6 6	2 5	998 383 433 1433 1437 2167	9 38 35 42 33 51 23	1	1 2 1	6	2616 3687 3532 4215 2716 5596	77 18 173 236 25 173 8	5.856.7 5.866.7 5.861.8 5.861.8 5.861.8 5.861.8 5.861.8 5.861.8 5.861.8 5.861.8 5.861.8
	22 23 24 25 27	6 20 36 28 25	9 17 15 9	6 11 17 12 16	1		6 20 34	2 6 9	2 3	6 2 0 3 4 2 7 2 5	6 20 34 26	1 1	L 8	6 11 16 10	3833 2416 2731 4990 4031	3 7 11 5	5.07 1 41 3 6 5.60 0 4.87 5

¹For renter – occupied dwelling units and vacant nonseasonal not dilapidated units, for rent.

²For owner – occupied dwelling units and vacant nonseasonal not dilapidated units, for sale only.

Table 3.—CHARACTERISTICS OF HOUSING FOR CENSUS TRACTS, BY BLOCKS: 1950—Con.

		A	ll dwelling an	units by o	cupancy		by co	velling un ndition a ing facili	ind	Occ	cupied dwe	lling un	its		ct monthly		ne-dwelling- tructures
Census tract	Block	Total	Owner occupied	Renter occupied	Vacant non- seasonal not dilap., for rent	Other vacant and non- resident	Number reporting	No private bath or dilap.	No running water or dilap.	Total	Persons room Number reporting	1.51 or	Occupied by non- white	Number reporting	Average monthly rent (dollars)	Number reporting	Average value (dollars)
7 - 3	28 29 30 31 32	3 6 4 4 5 2 3 8 3 8	15 20 16 19 28	18 24 36 19 10	or sale	3	35 43 51 38 38	4 2 25 11 8	9 7	33 44 52 38 38	33 44 51 38 38	more 1 3 1 4	2 3 10 3	18 22 34 18	3916 2822 2394 2677 2290	13 15 11 14 24	5.30 7 5.93 3 4.39 0 4.46 4 4.55 4
7 - 4	1234567890	447 669 697 611493	2322662730 123231	17 28 43 60 53 47 28 107 40	1 2 8 8 3	1 1 2 4 1	447 667 685 71 1035 155	5259970910 410	11 8 3 40 2 12	46682 6682 676980 150	436672 6672 6651 6975 1350	1 6 12 4 4 4 8 18 9	1366976602 666485 455	17732068699 10346542703	26774 267760 267760 269778 4137780 3368915	22 33 31 11 21 21 21 11 11	4216 4218 45278 4526 41638 4984 5247 3550
	1123 1134 1156 1189 1189 120	44 57 14 57 66 86 53 4	1072 7028 121 216	34 391 455 365 378	1 1 2 1	1 1	4553035559943	6633601532 23231	532833181	44632554320 4515758653	4453155230 555230 6434	6 4 2 4 2 12 7 2 3	44 55 152 74 67 50 318	3823515538 146363338	25.5.59 3.5.5.59 3.5.5.77 3.2.7.7.1.19 3.2.7.9.6.3 2.7.9.6.3 4.1.5.0	4 13 1 4 7 20 13 19 11 3	3.450 10.107 2.950 6,614 4.080 3.300 6.289 3.790 5.166
	223456789 222222222	42 42 40 76 73 38 100 75 64	1795 221823 15523	313 311 520 46229	2 1 1	2	428 337 774 735 968 58	1631124 1890 357	3 4 7 2 7 4	420 400 76 73 38 74 62	400 409 762 728 97 62	1 2 3 1 2 9 1 1 1 2 1 2 1	410 400 473 771 35 84 23	30 30 30 51 19 47 19 27	37.80 31.33 31.26 37.62 34.33 30.75 28.351 25.18	8 7 18 17 17 47 44 26	13,587 3,2885 4,272 3,500 4,917 4,4961 3,461
7 - 5	1234567890	223 39 514 406 227 50	11 36 24 27 25 16 27 107	1145 145 1439 1185 1185	2	1 3 5 1	20666984179 2534539224	1482094926	3 4 8 8 8 4 3 0 3 1 2	2098996150 2534559225	2995993140	1 4 2 2 2 8 1	12 12 125 55 34 90 20 40	1125 1125 234 227 1184	3 2.3 6 4 0.1 6 3 1.2 6 3 7.0 6 3 5.1 3 2 7.0 4 3 4.2 7 5 5 6.6 4	8 30 21 24 21 15 24 10 4	5312 4983 4771 38038 22037 38037 38030 4833
•	112 13 145 167 189 20	77 644 321 217 227 35 45	2025 1532 2323 44	570 299 114 119 24 310	2	2	7643907126339	2091999411086	29 13 9 14 3 28 14	772 4 4 2 2 1 7 1 2 2 7 5 4 4	760 441 217 217 27 342	3 8 3 2 1 1 2	40 32 17 13 21 26 33	59979939310 21119310	2 6 2 4 3 2 6 2 4 3 2 2 5 3 3 7 9 3 8 9 4 3 4 7 6 3 0 6 3 0 2 9 5 8 4 7 7 5	16 8 14 2 2 2 1 2 3 3	5.012 4.975 5.242 2.033 5.000
	21 22 23 44 25 26 26 26 27 31	38116516350 350	6492113 13137 237	33 162 122 103 113	8 2 1	1	36 28 31 16 5 11 3 5 5 0	12 14 2 5 2	2 3	390 311 113 116 334 50	36 20 31 14 3 11 5 3 34 50	3 1 2 2	9	29422439229212	32.34 34.75 42.72 31.57 61.66 34.66	4 2 6 2 1 3 1 4 29	6.050 4.750 7.333 4.314 7.268
	335567890 3353334412	9024750925	8 22475464	3908 158 497 434 335 141	122	2 1 1 4 1 2	4 10 0 4 4 7 3 9 9 2 2 4 5 5 3 3 2 2 2	16 24 18 27 34 23 21 10	11 1 4 1 8 11	7001159905 4165653322	4700 5003 539 204	3 8 2 1 0 1 2 1 3	59 49 55 53 37 17	310774568435540 3120	4692 5140 2636 2917 2742 2798 2857 2857 2345	6 2 4 6 3 4 6 3	3.700 2.766 2.300 2.500 2.983 1.666
	4 3 4 4 5 4 4 5 4 4 7 4 8 9	389 10666 562 59	24 39 191 336 33	365 764 464 323 22	11132	3	37 25 10 65 61 56	19 16 8 11 11 3	11 16 1	38 29 10 65 55 54	79 10 16 55 55 55	6 1 1 1 1	24 1 16 13	35 24 7 45 33 24 19	25.94 28.91 48.00 53.96 45.54 37.10	15 13 28	4.0 2 5 4.6 2 0 4.5 0 7 4.4 5 7 4.3 0 0
8 - 1	1,	6	1	5			6	2		6	6			4	4 5.0 0		

¹For renter - occupied dwelling units and vacant nonseasonal not dilapidated units for rent.

²For owner - occupied dwelling units and vacant nonseasonal not dilapidated units for sale only.

Table 3.—CHARACTERISTICS OF HOUSING FOR CENSUS TRACTS, BY BLOCKS: 1950—Con.

		A	ll dwelling ar	units by o	ccupancy		by, co	welling us ndition a sing facili	ind	Ос	cupied dwe	lling un	its		et monthly	Value of o	ne-dwelling- tructures
Census tract	Block	Total	Owner occupied	Renter occupied	Vacant non- seasonal not dilap., for rent or sale	Other vacant and non- resident	Number reporting	No private bath or dilap.	No running water or dilap.	Total	Persons roor Number reporting		Occupied by non- white	Number reporting	Average monthly rent (dollars)	Number reporting	Average value (dollars)
8 - 1	2367890123	10 24 33 34 267 136 39	8779990 23082334	2 7 3 1 1 4 9 1 2 3	1	1 1	10 24 32 30 143 20 65 13 39	1		10 24 320 140 267 1357	10 24 310 30 144 266 1357			17 22 14 9 123	5 6.8 5 5 0.7 8 5 3.1 1 8 5.0 0	49588707914 22125 33	12000 13666 16505 11661 90517 7388 14032 15779
	11111112223	5129126608199	44 123 626 748 358 7	8 1 6 8 6 11 1 10 4 2	1	1 3 1	51291250512768505139	3 1 2	1	51390259529 419	51398 66859 4129	1 2		6 1 6 8 4 1 1 7 3 2	4 6.8 3 4 3.0 0 4 8.7 5 3 9.7 5 4 6.3 0 7 1.1 4 8 0.0 0	7105635254 2557 2	134354 7254 84446 92440 15477 24400 257
	24 25 26 27	16 38 81	13 32 64	3 5 16	1 1		1 5 3 8 8 1	1		16 37 80	16 37 79	1		2 5 15	4 5.4 0 4 3.0 6	9 32 53	21.111 7.656 8.583
	28 29 30 31 32 33	25 62 54 48 20	5 43 48 39 1	15 19 6 8 3	1	5	21 62 54 48 4	11 2 4	1	20 62 54 47 4	20 61 54 47 4	1		14 17 5 7	5 6.21 4 6.82 3 9.80 3 7.1 4 3 2.7 1	1 26 43 35 1 6	8.000 7.779 9.488 8.250
	35567890155 3333344156	77 476 116 152 19 30 24 23	7 29 10 10 36 19 12 21 22 21	18 6 6 16 8 7 9 2			7 4 4 5 6 1 1 5 2 7 9 0 4 3 2 2	6 1		77 476627 1527 1322 2323	76661 1527 1304 23	1		17 6 16 18 7 7	35.8 2 47.16 34.00 41.50 41.25 46.71 37.00	72880285119	8.0415 9.6212 8.6415 8.6415 8.415 9.233 7.50
1 1 1 1 1 1 1 1 1 1 1 1 1 1 1 1 1 1 1	47 48 49	19 6 6	17 5 4	2 1 2			19 6 6			19 6 6	19 6 6			2		15 4 2	6.700 8.000
	51 553 554 556 57	13 43 59 50 61 37	9 35 54 45 54 33	3 8 4 5 7 4	1	1	13 43 57 49 61 37	2 4 4 2		12 43 50 50 61 37	12 43 57 50 60 37			3 8 4 5 7 4	3533 3937 41.75 42.00 47.28 38.25	7 32 51 41 45 32	8.500 6.556 6.549 6.492 6.948 6.968
	550123 666666666666666666666666666666666666	8 2 7 1 3 4 4 3 4 2 7 6 4 6 4	6 0 6 2 2 4 3 9 3 8 6 3 2 8	18 9 8 4 3 11 17 2	1 1 2	3 1	81 71 31 43 76 46 3	2 3 1 4 5 2 2	1	78 71 32 43 41 74 45	78 71 31 43 41 74 45	1		18 9 7 4 3 12 16	5 0.77 4 7.22 3 8.28 3 5.0 0 3 7.6 6 4 3.3 3 4 6.3 7	46 53 19 35 36 50 18	6.882 6.760 6.826 7.128 6.630 6.646 7.722
8 - 2	2345678901	134 99 69 98 101 45 24 187	10 9 4 39 75 65 37 19 13	2949138554 223	3 1 2	131 231	11 22 8 68 901 43 23 18	6 2 2 2		188 698 45 28 17	11 18 67 96 98 423 17	2 1 2 2 1		1 11 29 14 36 42 4	3990 36.75 40.34 37.21 42.66 37.00 42.00	97 33998 3592 119	3,944 6,285 5,600 4,304 4,413 6,436 6,038 5,866
	2345678901 1111122	9 4 8 8 7 5 2 6 6 8 5 5 5 6 6 8 5 5 5 6 6 8 5 5 5 6 6 6 6	630 565 30 429 612 41	3 1 8 0 2 5 2 2 4 9 2 4 1 2 2 1 2	2 2	2	91522483945	182 139 102 84 10	3 1 1	91860268523 755648523	948 769 491 5648 501	4 1 1		2 8 8 4 9 1 9 2 6 2 1 2 2 6 2 1 2 1 2 1 2 1 2 1 2 1 2	2924 3512 37291 3873 38752 4133 4033 3833	1655191555 412254557	444556 244556 50352 50352 40256 40356 4047
	23456789	47 52 50 81 44 50 54 58	42 41 26 46 26 38 40 40	5133 1231 1146	1 2	1 2 2	47 44 50 81 44 54 56	2312222412	1 2	47 52 49 79 41 50 56	4 4 5 9 7 7 4 9 5 5 5	5 1 1 1 2		5 113 30 129 134	28.80 35.63 36.73 28.80 35.55 40.84 36.35	332 332 352 352 3748	5,7365 5,846 4,5436 4,5434 5,4345 5,4345 5,52

For renter - occupied dwelling units and vacant nonseasonal not dilapidated units, for rent.
For owner - occupied dwelling units and vacant nonseasonal not dilapidated units, for sale only.

Table 3.—CHARACTERISTICS OF HOUSING FOR CENSUS TRACTS, BY BLOCKS: 1950—Con.

		Al		units by od	cupancy		by co	velling un ndition a ing facili	nd	Oce	cupied dwe	lling un	its		et monthly ent ¹	Value ² of on unit str	e-dwelling- uctures
Census tract	Block	Total	Owner occupied	Renter occupied	Vacant non- seasonal not dilap., for rent or sale	Other vacant and non- resident	Number reporting	No private bath or dilap.	No running water or dilap.	Total	Person root Number reporting	1.51	Occupied by non- white	Number reporting	Average monthly rent (dollars)	Number reporting	Average value (dollars)
8 - 2	301233455 332333333333333333333333333333333	45 111 29 52 52 52 6	39 115 126 810 203	6354 1145 1126 82	1212221	1	44 114 31 29 53 21 419 16	6		41407197 25197 415	44 14 30 27 51 19 41 85			436551592 11212	31500 455020 4553204 555500 55550 55577	35 8 1 2	5.925 6.312
8 - 3	123455678910	1059 2293 4455 577 431 445	49 118 132 25 40 330 313	5051 1015 1150 1151 1148	2 4 1	1 2 1	1017 22248 3555 435 445 21	1 2 7 6 2 1	1	1023 223 227 355 435 411 444 21	991 221 477 355 533 421 422	1	. 1	52 103 11 14 9 13 10 2	50.57 55.37 55.27 55.42 58.55 54.38 37.44 41.20	10 24 1 16 17 24 28 18 20 8	10.700 9.687 8.712 9.535 8.141 5.893 6.355 6.250
	11234567111111111111111111111111111111111111	4457 279 279 1516 3741	36 37 47 17 22 10 41 43 32	77794559101359		1 1 1	4436 2057 4937 45378	1 2 5 6 2	1 1 1	43 44 56 217 19 51 56 37	55 21 26 18 49 54	2		1 1 5 8 9 11 5	32.80 37.37 43.66 36.00 56.00 52.22	3098 3312 3016 3361	6,000 6,513 8,073 4,933 5,405 5,300 4,706 10,251 10,519
	2456789012 222223333	46 407 36 55 55 55 53 60	35 14 25 35 45 35 46 37 44	160 111 13 10 114 116	1	3 1 3	44 357 362 554 554 551 557	2 2 2 2 3 5 7	2	4 6 4 4 4 3 6 5 3 5 5 0 5 3 9 6 0	4 0 4 4 3 6 5 5 5 5 5 5 5 5		3	11 3 29 17 6 13 116	47.45 41.66 47.44 36.23 35.00 37.23 34.72 38.06	2 19 11 19 36 24 23	9,720 10,184 8,277 6,989 7,277 5,937 5,191 4,91
	3456789012 3333333444	4 4 4 2 3 5 5 2 3 4 5 5 5 7 7 8	36	7 5 15 18 19 27	1	1 1 1 1	23 34 23 24 55	1 1 1	1		3 2 3 3 3 3 3 3 3 3 3 3 3 3 3 3 3 3 3 3	5	1 1 1 1 2 1 1 1	11 12 7 4 15 16 19 25	37.40 4537 4221	17 17 9 16 31 7 32 26	6.1 3: 5.1 7: 5.4 5: 5.9 5: 6.9 2: 7.3 1: 7.8 7: 8.4 4: 5.3 7:
	434445644749051253	7 5	4 0 3 8 4 1 4 2 6 4 5 5 5 3 8	1 1 2 1 2 2 2 2 2 2 2 2 2 2 2 2 2 2 2 2	1	1	7 6	2 2 2 2 2 2 2 2 2 2 2 2 2 2 2 2 2 2 2 2		5 : 4 : 6 : 7 : 7 :	5 1 5 5 6 5 5 6 7 7 4 7 4	2 1 6 8 5 6 3 3	2 2 2	2 13 5 26 11 14 5	4 4 3 5 4 6 5 6 0 5 6 0 6 4 9 4 4 5 9 6 6 0 6 6 6 6 6 6 6 6 6 6 6 6 6 6 6 6	33 33 33 33 5 40 243 028	6.0 4 1 8.4 3 1 6.5 8 7.0 4 4 9.1 1 6.8 3 5.6 7 5.5 9
	5 5 5 6 5 5 5 6 6 1 8 6 6 8 6 6 8 6 8 6 8 6 8 6 8 6 8	5 4 9 3 7 7 4 3 6 5 5 4 5	28 33 4 4 2 3 4 3 3 4 3 3 3 3 3 3 3 3 3 3	1 1 1 1 1 1 1 1 1 1 1 1 1 1 1 1 1 1 1	7 3 5 5 5 5 5 5 5 5 5	1 1	44			5 4	8 4 6 3 7 6 5 5 5 4	7 6 4 6	2	3 20 3 17 1 24 1 5 1 0	2 9.4 3 9.8 3 6.8 4 6.0 3 7.7 7 3 3 2	7 22 30 7 27 0 6 0 33 5 24	8.73
8 - 4	11 2 2 2 2 2 2 2 2 2 2 2 2 2 2 2 2 2 2	3 4 4 5 3 5 3 3 3 3 3 3 3 3 3 3 3 3 3 3	33 23 23 23 23 22 3 22 2	5 1 3 8 1 8 7 4 8 1 1 1	9 8 7 4 1	1 2 1	2 4 4 4 4 4 4 4 4 4 4 4 4 4 4 4 4 4 4 4	7 5 3 4 4 3 2 8 8 5	4 5 7	1 4 4 1 3 3 3 3 3	7 4 4 4 4 6 4 4 8 9 7 8	2720648968	1 1 1	5	7 38.4 7 28.5 4 51.7 0 41.2 6 31.9 2 39.0	8 31 26 20 21 32 7 5 5 6 8 1 2 1 3 1 3 1 3 1 3 1 3 1 3 1 3 1 3 1 3	5.78 5.79.55 5.9.55 5.9.55 6.9.57 6.9.57 6.9.57 6.9.57 6.9.57 6.9.57 6.9.57 6.9.57 6.9.57
	1:	L 3 3 4 4 4 5 4 6 4	2 2 2 7 3 3 4 8 3	0 1 6 2 0 1	2 1 2 4 9	1 1 2	3 4 4 4 4 6	7 2 2 8 8 0	0 8 2 4 9	4 4 4 6	2 3 4 7 4 7 6	1 7 2 7 6 0	2 1 1 2		2 33.7 4 31.7 9 36.2	5 1 5 2 5 4 2 3	6.25 6.40 5.37 5.52

¹For renter - occupied dwelling units and vacant nonseasonal not dilapidated units for rent.

²For owner - occupied dwelling units and vacant nonseasonal not dilapidated units for sale only.

Table 3.—CHARACTERISTICS OF HOUSING FOR CENSUS TRACTS, BY BLOCKS: 1950—Con.

		A	ll dwelling an	units by o	cupancy		by co	velling u ndition a ing facil	and	Ос	cupied dwe	lling un	its		ct monthly rent ¹	Value of o	ne-dwelling tructures
Census tract	Block	Total	Owner occupied	Renter	Vacant non- seasonal not	Other vacant and	Number reporting	No private bath or	No running water	Total	Persons roor Number		Occupied by non-	Number reporting	Average monthly rent	Number reporting	Average value
-					dilap., for rent or sale	non- resident		dilap.	or dilap.		reporting	or more	white	, ,	(dollars)		(dollars)
8 - 4	18 19 20	58 41 42	39 26 28	18 14 14	1 1		5 8 4 1 4 2 6 3	3 6 6	2	57 40 42	5 7 4 0 4 2	3	3	17 14 14	34.05 37.42 38.42	31 24 24	5,480 4,704
	22 23 24 25	6 4 5 8 2 9 5 9	43 49 21 42	18 8 7 15	2	1 1 2	56 29 51	1 4 7 5 7		61 57 28 57	61 57 28 55	3 2 4	_	15 7 7 12	38.42 38.73 42.42 38.00 40.91	24 33 45 19 33	4.954 6.687 5.255 6.073 5.615
	26 27 28	11 71 37	9 5 4 3 4	1 16 3		1	11 65 37	2	1	10 70 37	10 68 36	1		13 2	3315	6 46 31	4.666 5.143 4.861
	29	28	53	4	1	1	24			26	25			4	34.25	22	4.181
8 - 5	1 2 3 4 5 6 7	71 129 102 29	52 100 77 17	19 25 23 10	4 1 1 4	1 1 1	70 128 101 29	2 3 5 2		71 125 100 27	71 125 100 27	2		17 24 21 6	4 2.4 1 4 2.1 2 3 8.3 3 3 2.8 3 4 0.8 5	42 87 65 14	7.1 6 4 6.787 6.1 6 1 6.0 4 2
	5 6 7 9 10	199 105 19 33	146 81 8 28	48 24 11	4	1	198 103 19	25 6 1	1 1	194 105 19 33	193 105 19 33	2		48 24 8 4	4 0.8 5 4 2.8 3 4 1.2 5 6 7.5 0	105 66 4 26	6.523 6.022 5.000 6.211
	11	14 32 62	13 20 48	1 11 14	1		14 30 62	2	:	1 4 3 1 6 2	13 30 61			1 11 14	5 2.3 6 4 3.8 5	12 15 35	8.000 7.353 6.171
	13 14 15 16	20 62 14 34	18 49 13 23	11 11	2	1	20 62 14 33	4		20 60 13 34	19 60 13 34	1		2 8 9	37.62 37.00	14 35 12 17	5.821 4.234 3.708 6.288
	17 18 19 20 21	51 41 68 59 125	29 7 39 31 59	21 33 26 22 61	1 1 3	1 5 2	49 41 66 51 121	10 7 12 3 8	4 7 1	50 40 65 53 120	49 40 65 52 118	3 1 2	2 6 1 3 6	18 31 25 20 53	3305 3658 4632 4665 3958	20 30 25 44	4,800 4,500 5,276 5,840 5,493
	22 23 24 25	3 8 4 7 9 0 6 9	21 29 67 47	16 11 23 20	1 3	4	37 42 89 68	7 10 14	1	37 40 90	36 40 90	1 2	8 5	13 12 23	32.76 38.25 44.69	16 18 57	5.093 5.544 5.312
	267 27 289 31	33 38 34 23 32 37	1988058 2058	120 105 79		2 2 1	8668 3343 237 37	17 4 7	16 4 5	67 31 38 33 23 32	67 317 332 3237	1	un.	20 12 10 5 7	36.60 33.08 34.70 42.20 34.00 40.57 36.44	40 18 22 26 18 20 24	4.612 4.033 4.200 5.042 5.294 5.600 5.683
	32 33 34 35	46 33 21 53	3 4 2 0 1 2 4 0	11 13 8 13	1		46 33 21 53	2 6 2 3		45 33 20 53	4 4 3 3 2 0 5 3	1 1 1		11 11 9 11	38.54 47.00 31.66 37.27	28 14 8 35	5.378 5.178 5.875 5.042
8 - 6	1 2 3	5 0 6 1 5 5 4 2	39 48 39 30	10 10 14 11	1 2 2	1	5 0 6 0 5 5	2 1 3 7		49 58 53	4 9 5 8 4 7	1		10 9 14	38.60 35.55 40.92	33 44 35	5.593 5.863 5.445
	5 6 7 8 9 10	42 49 90 60 78 43	32 32 59 30 37 31	10 15 37 34 12	1 1 2 7	1	4 2 4 6 9 9 5 7 6 3	5 9 10 3	2 3	41 42 47 89 57 71 43	38 42 47 89 55 71 43	1 2	9 18 13	10 8 13 27 28 34 12	41.00 32.12 34.38 36.03 44.25 51.41 54.58	26 30 30 50 23 33 28	5.1 3 4 5.5 1 3 5.0 0 0 3.5 4 6 5.7 3 4 5.4 6 9 5.2 6 4
- '	11 12 13 14	5 5 6 1 5 4 5 2	29 28 28 30	26 32 20	4 2	1	55 60 53 51	18 26 10 5	4 1 1	5 5 6 0 5 0 5 0	5 5 6 0 5 0	1 4 2	3 0 4 9 3 4	2 4 2 7 2 4	3329 4977 3525	20 20 19	4.50 5 4.32 0 5.81 5
	15 16 19 20 21	52 66 63 44 41 47	45 45 35 32 26 33	21 25 10 14 13	1 2 2	1 1 1	52 66 61 44 41 47	2 7 10 7 5	1 1	51 660 42 40	4 9 5 1 6 5 5 9 4 2 4 0 4 6	1 1 3	33 12 11 14	20 21 25 12 13	2990 3583 3795 4564 3591 2938 3616	27 40 37 20 24 24 33	4,722 5,000 4,789 4,575 4,125 4,495 3,875
	223	5 2 4 9 5 5	35 32 30	16 16 25	1	1	5 1 4 9 5 5	1 2 1	1	51 48 55	4 9 4 3 5 4	1 1 3	-	1 6 1 4 2 4	37.81 36.71 37.00	28 29 23	5.089 5.379 5.086
	2678901 222333	24192902 435544	16 30 25 23 34 22 31	7 84 128 18 18	3	1	2 4 4 0 9 5 2 8 4 0 4 0	4 3 3 6 3		23 38 39 59 59 49	23 35 39 51 58 40	1 1 1	1 3	8 13 26 22 17	4812 4400 3569 3800 3104 3558	15 23 21 17 24 20	5,333 5,386 4,580 4,294 5,737 4,440
	3 2 3 3 3 4 3 5 3 6	7 0 8 3 6 2 4 9 6 5	29 33 33 28 24	38 48 27 18 40	3	1 2 3 1	7 0 8 2 6 2 4 8 6 4	21 25 12 11	2	67 81 60 46	38 67 79 60 46	2 7 1 3 4 4	23 19 14 30	8 40 47 23 18	3 4.0 0 6 3.5 7 4 6.1 4 4 2.9 5 3 3.9 4	29 17 16 23 24	8.637 6.288 5.387 5.530 4.737
8 - 7	2	41	13	24	æ	2	41	11	8	6 4 3 2	63 36	5	49	39	3625 3117	12	5.675 3,833

For renter - occupied dwelling units and vacant nonseasonal not dilapidated units, for rent.
For owner - occupied dwelling units and vacant nonseasonal not dilapidated units, for sale only.

Table 3.-CHARACTERISTICS OF HOUSING FOR CENSUS TRACTS, BY BLOCKS: 1950-Con.

		A	l dwelling an	units by oo	cupancy		by co	velling un ndition a ing facili	ınd	Occ	cupied dwel	ling un	its		ct monthly rent ¹		ne-dwelling tructures
Census tract	Block	Total	Owner occupied	Renter occupied	Vacant non- seasonal not dilap., for rent or sale	Other vacant and non- resident	Number	No private bath or dilap.	No running water or dilap.	Total	Persons room Number reporting		Occupied by non- white	Number reporting	Average monthly rent (dollars)	Number reporting	Average value (dollars)
8 - 7	34567890112	5568170937 55614170937	3758 384 257 1138 48	150613395419 22419	2 2 3 3 4	1 1 1	94428960927 14383	8 18 11 4 1 8 18 11	353 541	55545869797 13337737	55515769797 3737373737	3131 2426	131 134 233 31	4051495529 13211 2232	3 8 0 0 6 0 0 0 0 0 0 0 0 0 0 0 0 0 0 0 0	25 20 34 15 12 43 8	3.60 3.97 3.41 3.92 4.25 4.74 3.79 4.46
	1456789012 222	373737327325 3737325 377325 19	765 155 200 153 132 1	2728810235 1152115	1 2	1 1 1 1 1	3331 3315 6355 4	36 71 119 35 105 32	1 7 16 32 8 4	337341 2327327 325556	3637 2371 268 355 16	2322662311	327723367503 203267503	297978802135	4.9.1 4.3.0.0 3.2.4.1 3.0.1.5.5 4.0.1.4.5 2.0.1.6.0 3.1.6.0	6 4 12 13 15 15 12	6.50 4.62 4.63 4.57 3.55 4.1.0 4.0.0
	3456789012 22222333	493 582 427 119 247 120	2483331 5231 46756	244 145 289 127 127 265	1 1 2	1 1 1 7	411 718 822 422 117 227 112	10 6 4 23 13 8 7 4	6 4 2 3 1 2	48 728 581 426 111	482 728 8812 118 226 110	5 3 4 2 1 2 2 7	2 2 3 3 1 8 0 4 6 2 7 2 2 3 3 1 8 2 2 3 7 3 8 9 9 9 9 9 9 9 9 9 9 9 9 9 9 9 9 9 9	244 11569 1261 1261 1261 15	24.85 41.40 36.57 37.80 20.83 35.61 35.16	2539 421 157 35	448 448 356 359 338 338 44
	3345 3356 3378 3391423	47215444 764244 75629	19 46 25 13 13 38 11 14 6	25641 3180 3369 433	2 4	1 1 2	42283107989 442464589	.3602 133 137 994	9 1 8 7 8 3	44294443 594443 475629	4 4 7 2 5 7 4 4 4 2 7 3 4 6 2 9	3 8 4 1 10 3 8 4	25093223 554223 6357 27	14499784273 2232123442	343800 343800 3438000 338000 3050 3050 3050 3050 3050	14180 1133 133 16	6.0 T 5.1 T 4.5 6 8.4 5 5.1 T 4.0 8 4.0 8 4.0 0 4.0 0
	4 4 4 5 4 6	62 82 27	26 16 16	35 64 11	2	1	5 8 7 2 2 7	12 20 5	4 1	61 80 27	59 75 25	1 0 3	37 75 15	31 63 11	32.03 38.07 32.54	22 10 15	3.6° 3.6° 3.9°
9 - 1	13 4 5 6 7 8 9 10 11	3629528692 41435221 22	205039636361 203039636361	2 0 6 7 8. 12 3 2 3 3	1	1	42 16 42 19 34 31 21 68 22	2	2	2628528692 41413321 2	4162 4162 4185 338 819 22	1		19 6 5 8 11 3 23	73.47 40.83 55.00 56.00 46.18 55.33 53.00	14 8 30 5 19 25 11 6	8.5.5 10.3.1 11.3.1 8.3.5 7.3.5 9.3.5 9.3.0
	123 145 115 117 118 1190 21	864 124 58 416 463 661 29	76 74 38 25 24 57 58 74 17	10 45 20 14 18 23 8 12 11	5 1 3 1	2 3	85 118 57 41 46 74 61 80 29	1 12 5 8	1 1 3	81539206093 1539486893	86 117 58 39 473 66 79 29 52	2 3 1 1		10 44 17 14 19 20 2 4 11	5 5 2 0 4 5 2 2 4 6 2 9 4 4 5 2 1 4 4 1 1 5 4 6 8 5 1 2 0 0 0 6 1 0 9 5 5 0 0	6857 1186 137 149 116	7.6 8.7 9.3 7.4 12.5 10.8 10.8
	2345 2267 2267 227 227 2333	920 998 107 199 257 2716	815 7732 925 112 233	9 133 14 4 3 12 233	2 2	1	91 89 97 107 199 25 25 16	1 5	1	9088966 1009 1247 266	98555994746 1 2 216			9 1133 133 125 213	5 5 2 2 9 5 5 5 4 5 6 5 1 5 3 3 3 3 3 4 9 2 0 0 4 2 2 5 1 5 8 3 3 3	71 55 60 71 4 10 6	9.7 8.4 9.4 8.7 7.6 9.7
	3 2 3 4 3 5 3 6 3 7	52 17 60 62 76	39 12 49 41 51	1 3 8 2 0 2 1	2 2 4	1 1	51 17 55 61 75	2 4 2 5	1 3 2	52 15 57 61 72	52 15 56 61 71	1		11 3 7 20 23	62.81 61.00 48.71 53.85 49.86	30 11 42 29 39	10.5 7.1 8.3 6.1 8.4
9 - 2	12345	10 13 23 14	7 11 12 7	3 2 11 7			10 12 23	2		10 13 23 14	10 12 23 14			3 1 9 7	5 5.0 0 6 1.0 0 6 5.0 0	4 9 7 3	16.6 15.1 15.1 15.5

¹For renter - occupied dwelling units and vacant nonseasonal not dilapidated units, for rent.

²For owner - occupied dwelling units and vacant nonseasonal not dilapidated units, for sale only.

Table 3.—CHARACTERISTICS OF HOUSING FOR CENSUS TRACTS, BY BLOCKS: 1950—Con.

		Al	dwelling u	nits by oc	cupancy		by co	velling ur ndition a ing facili	nd	Occ	upied dwel	ling uni	its		et monthly		ne-dwelling- ructures
Census tract	Block	Total	Owner	Renter occupied	Vacant non- seasonal not dilap., for rent or sale	Other vacant and non- resident	Number reporting	No private	No running water or dilap.	Total	Persons room Number reporting		Occupied by non- white	Number reporting	Average monthly rent (dollars)	Number reporting	Average value (dollars)
9 - 2	8901234567	181 1058 4460 4404 8871	1711182501776	1 3 1 1 12 18 11	1 2	22	18 103 103 40 46 40 817 86			18 104 1048 43 460 483 857	17 110 28 40 460 479 853			3 16 12	8 5.0 0 6 6.3 7 5 6.0 6 5.5 3 3	14 111 98 28 42 38 42 38 49 52	22.237 15.894 115.736 115.736 115.736 115.747 129.255 10.165
	2234567890	1935 2943 3093 344 274 114 10	14344222605 1432322 15	15224745	1 1	6	1935943593311498			13359 3359 3344 2634 110	133 435 335 234 24 26 114 8			15213334	71.00 62.33 61.66 53.33 55.25	133 330 320 320 200 35	14.8 42 12.87 25 13.82 4 15.37 5 16.92 5 19.22 0 15.16 0
	31 32 33 34 35	12 21 24 18 18	8 15 17 9	3 6 7 8 8	1 1	1	11 18 20 16 18	2	2	11 21 24 17 17	11 18 24 17 16			2 4 1 8 9	5 6 2 5 7 0 2 5 5 8 7 7	6 9 6 6	9166 9466 14750 16933 9866
9 - 3	123455678910	81718334194	8 19 17 28 25 29 318 38	1 33332246	1	1111	8177 3173 334 138 40	1	1	8 20 17 31 28 32 30 29 44	80 17 31 28 33 23 23 33 43			1 3 3 3 2 2 3 4	51.66 48.33 50.00 43.66 62.00	19 24 30 17 30	17000 13750 10705 9.593 7315 9.333 11,900 12,3500 7,529
	1123 1156 1156 1167 1199 20	310347546558 115617546558	28 51 42 59 14 72 48 41 44	90 50 95 31 127 44 12	5 1 2	1	34 103 53 61 175 74 48 81 57	2 4 5 5 2 9 4	2	37 101 51 64 175 184 55 85	3511 511 561157 494 54	1 1		9 51 9 5 3 11 11 40 13	3 8.7 7 4 8.5 8 4 6.2 2 4 8.6 0 4 6.6 6 4 3.0 0 4 4.5 7 3 8.6 0 4 1.9 2	37 30 50 13 12 64 41 32	6,969 7,514 7,148 7,188 10,530 8,66 7,157 6,871 8,011
	1234567890 2223232333333333333333333333333333333	87 35 50 49 465 16 15 12 5	73 26 39 44 40 15 14 10	14 9 10 4 6 4 1 1	1 1	1	86 35 50 486 465 16 15	3		87 35 49 48 46 16 15	16 15 11			14 9 10 5 4 1 1	5 4.00 6 2.1 7 5.50 6 3.00 7 3.20 5 3.50	19 31 40 34	780: 1123: 1175: 1182: 1207: 953: 964: 1583: 1700: 1910:
	31 32 33 34 37 38 9 41 42	90 71 36 40 17 27 25 11 38	25 22 17 26 24 11 30	17 16 10 18 1 1 6	2		9 0 6 4 3 3 3 8 1 7 2 7 2 4 1 1 3 7 5 4	10 2 2		8 9 7 0 3 5 4 0 7 2 7 2 7 1 1 3 6 5 3	40 16 27 24 11	1	. 1	16 16 10 18	4 8.1 2 4 1.8 4 2.8 5 4.7 2 6 1.5 5 5 1.3	39 16 14 16 23 24 11 7	7.55 7.60 6.65 7.14 13.21 14.73 16.62 8.74 8.54
	4 3 4 5 4 6 4 7 4 8	1 0 5 2 3 5 1 1 2 4	39 32 11	1 2 2 1		1 1		1	1	1 0 5 1 3 4 1 1 2 4	51 33 11			112	63.00		4.50 9.28 8.96 17.72 17.76
9 ~ 4	1 2 3 4 5 6 7 8 9	68 57 69 25 28 25	55 35 53 19 14 41 19	11		1	65 68 27 5 6 8 27 5 6	7 11 8 8 6 7 1 1 5 5 6 7 7 1 5 6 7 7 7 7 7 7 7 7 7 7 7 7 7 7 7 7 7 7	34 3 1	5622243	6 6 7 6 6 6 6 6 6 6 6 6 6 6 6 6 6 6 6 6		1 :	2 1 11 17 10 1 9 4 13 15	3 9.5 4 2.8 5 2.8 3 2.1 4 6.4 4 8.1 4 1.7 2 3.1	8 34 3 53 0 12 4 16 1 8 5 38 5 17	5.44 6.48 6.09 6.76 5.41 5.04
	1 1 1 2 1 3	1 5 1 6 6 4	7	1 8	1 1		15	5 7	6	1 1 5	1 5 1 5 1 5 1 5 1 5 1 6 1	i I	3 4	3 26	28.3		5.04 2.35 2.80

For renter - occupied dwelling units and vacant nonseasonal not dilapidated units for rent.

For owner - occupied dwelling units and vacant nonseasonal not dilapidated units for sale only.

Table 3.—CHARACTERISTICS OF HOUSING FOR CENSUS TRACTS, BY BLOCKS: 1950—Con.

		Al	l dwelling an	units by o	ccupancy		by co	velling u ndition a ing facili	nd	Oce	cupied dwe	lling uni	its		et monthly ent ¹		ne-dwelling- ructures
Census tract	Block	Total	Owner occupied	Renter occupied	Vacant non- seasonal not dilap., for rent or sale	Other vacant and non- resident	Number reporting	No private bath or dilap.	No running water or dilap.	Total	Persons roor Number reporting		Occupied by non- white	Number reporting	Average monthly rent (dollars)	Number reporting	Average value (dollars)
9 - 4	14 15 16 17 18 19	59 93 22 10 . 50	41 42 10 6 18 16	14 50 11 4 32 46	1	4	572200 220 559	11 4 7 13	4 3	552 210 562	54 92 21 10 49 59	2 6 1 2 2	3 1 2 3 2 2 3 2 3	13 50 8 4 32 42	3 8.5 3 3 4.3 0 2 9 2 5 2 3 0.5 3 2 8 0.0 4	31 35 8 6 16	5 & 2 & 2 & 3 & 4 & 8 & 3 & 5 & 8 & 5 & 3 & 5 & 4 & 5 & 5 & 2 & 5 & 5 & 5 & 5 & 5 & 5 & 5
9 - 5	3 4 5 6 7 9 0 11 12 13	481 19 157 20 515 46	37 25 15 12 30 136 4	1 0 4 4 1 2 4 1 4 1 6 1 1 2	1 2 1 1	1	43195620555 1112514	2 2 1 4		47991162651465465466	479913526456		1	10 4 4 13 4 14 18 2 10 2	56.50 63.75 45.00 56.92 53.75 46.00 41.22 40.10	31 26 12 17 2 24 11 25 2	9.54 8 8.36 5 8.36 2 5 8.92 8 7.39 1 5.52 7 6.24 8
	11567890235 1102235	42300 105519 1759 29	30 16 69 34 38 33 11 1	117 29 163 135 20 55 12	1 1 1 2	1	41300 500 5517 6707 59	3 1 6 4 1 2 1	1 1	4238018 95563657	41 28 98 551 63 65 27	1		107 295 125 135 196 514	5 5 8 8 8 8 9 9 9 3 3 4 4 7 9 1 4 4 4 6 9 6 0 7 3 3 3 0 7	26 99 32 29 21 1	5.838 8.333 7.683 5.334 5.509
	267 289 290 331 3	29 45 60 9 54 26 18	20 31 42 8 17 20	9 12 13 1 36 6	2 4	1	29 45 69 53 25 17	5 2 8 1 7 2	2 5 1	2935 455 5368 1	293599267 5267	1		7 13 16 1 34 6	36.42 45.76 41.75 29.26 56.33 45.00	15 23 38 6 11 16	6,330 5,592 5,493 6,458 6,150 7,25
9 - 6	1 2 3 4 5 6 7 8 9 10	92 174 79 71 226 861 339	4983255 63562255262	23018335857	1 1 1	5 &	81179 705564 6319	8 2 2	1 1	869 771 2560 860 339	8 4 167 78 705 256 800 31 39	. 3	•	0098332837 231 22	5.58 5.41.3.7.00 5.58 5.41.0.02 4.1.0.2.7.5.6.8 5.77.3.2	436 4160 428 117 418 121 27	10.4170 11.737 10.2851 10.2851 12.8655 11.330 9.648
	112 113 114 115 116 117 119 20	45432185665451	33 46 323 38 40 30 43 30	7 8 10 9 17 18 24 14 9	1 2 1 2 1		40 52 43 32 51 662 44 43	2 1 3	.1	40433066443541	3 5 4 3 2 0 3 6 4 3 2 1	1	1	6809783591 11221 1	5623311 623311 473114 57764 49788 40145	85878799481 8581858858	93,844881518 88,84881518 99,55039 99,55039
	212334 2234 225678 2230	50739231553195371682	408 302 352 7133 568 58	9995 1995 219433	2 1 1 1	1 2 1	50796127756668	7 4 2 3 1 2 1	3 121	4979111228851 73956881	4979991 53991841	1		10 18 9 17 5 21 11 15 22 24	5 4.60 5 1.05 4 1.29 6 4.4.76 4 8.7.5 4 8.7.5 4 8.7.70	27850261923 4261923 443	8,970 7,272 8,521 6,521 7,125
9 - 7	34578901123 1123	2 1 2 8 4 7 6 9 8 6 7 7 2 7 4 9	1542 37742 417 5210 7	52127605642 521222	88	1	2 5 4 7 8 8 8 7 7 2 6 4 9	2 10 7 4 5 11 3 1 2	1 2 1 1 3 1 2	2 1 5 5 7 9 7 7 7 7 7 2 4 9	2 0 9 4 4 7 8 5 7 7 5 7 5 7 2 2 4 9	1 1 1		5212112 5212112	4 5.8 2 3 8 2.6 3 8 0.0 4 6 2.1 4 4 3.7 3 6 2.2 4 8 2.0 4 0.0 3 0.0	11251 3184332677	6.425 6.425 6.425 6.205 6.206 6.206 6.207 6.207 6.207 6.207
	11111222	31 52 47 21 104 112 70 65	2053115 1154 856 854 45	117308 1185599	1 1	1 1 3 1 3	30 51 46 21 1009 771 65	3 8 10 4 2 15	3 8 2 1 2	312 46 213 1039 767 64	312 552 451 2108 1008 767 63	2		11 16 30 9 15 22 15 18	4 5.00 5 5.81 1 0 0 9.6 4 4.44 4 2 2.6 3 9.1 8 4 7.26 3 7.4 4 4 0 2 2	68 43 30	7.225 6.834 7.399 6.980 7.3435 6.972 7.400 6.308

¹For renter. - occupied dwelling units and vacant nonseasonal not dilapidated units, for rent.

²For owner - occupied dwelling units and vacant nonseasonal not dilapidated units, for sale only.

Table 3.-CHARACTERISTICS OF HOUSING FOR CENSUS TRACTS, BY BLOCKS: 1950-Con.

		A	ll dwelling ar	units by o	ccupancy		by co	welling u ndition a ing facil	and	Oc	cupied dwe	lling un	its		ct monthly rent ¹		ne-dwelling tructures
Census tract	Block	Total	Owner	Renter	Vacant non- seasonal not	Other vacant and	Number	No private	No running water	Total	Persons roor	n. T	Occupied by non-	I TA CITTORI	Average monthly	Number	Average value
		Total	occupied	occupied	dilap., for rent or sale	non- resident	reporting	bath or dilap.	or dilap.	10041	Number reporting	1.51 or more	white	reporting	rent (dollars)	reporting	(dollars)
9 - 7	23 24 25 26	75 65 77 71	55 34 37 45	20 31 40 25		1	75 65 77 69	1 4 5 2	1	75 65 77 70	75 65 77 68	1		20 31 40 24	39.85 39.96 40.70 52.91	45 28 15 35	6.54.4 9.01.0 6.58.6 6.41.4
9 - 8	2567801456 11156	1 1 4 34 27 44 10 11 40	24 16 3 6 21	1 8 11 8 4 10 18	1	1 2 3 1	32 327 420 118 16	1 6 4 1	1	32 27 410 110 39	3 31 27 41 10 38 16	2		1 7 10 7 3 10 18 5	5128 3200 3614 3533 3840 47500	2 15 12 28 6	4700 4591 4900 3300 6900
	7890123456 22222	17630 12662 334499	16 20 15 26 14 28 37	1 5 1 10 11 19 15 12 14	1	1221	7638669489 12 232345	1 16522	1	1753 1065 123399 3399	17530 12359379 12359379	1		16 10 9 4 14 5 11 13	4 5.8 3 2 8.3 0 3 2.8 8 3 6.5 0 3 5.0 0 5 3 9.4 5 4 5.5 3	14 16 2 6 19 10 24 26 33	7.1.2.1 7.0.6.2 4.0.8.3 5.5.3.6 9.6.0.0 6.7.6.2 6.6.5.4.5
	22890134567 2333333333	530 1077 1660 57	38 36 3 188 39 42	1 28 66 7 7 15 7 1 1 4 1 5	1 4	2 1	5402 11077790 154027 24657	8 1 1 5 17 8 7 6	5 2 1	50 39 12 10 7 16 25 40 57	509 1207 168 4617	1 1 2		13 7 6 7 16 67 12 12	277335 4223335 5368825 21342 415497 43557 43553	25 19 5 2 141 27 41 35	6.75 6 7.14 2 6.38 0 6.07 3 5.43 3 5.77 4
	390123 443 445 47	586552386664 14047557	521 221 309 313 433 338	1 555123523 121323	122 13		58 26 15 41 101 48 755 73	7 3 2 1 7 14 8 23	1 1 2 2 3	586551 104665 1046557	5755085359 3214947559	1 1 2		16 5 10 22 14 32 35	3 3 3 1 4 7 0 0 3 6 6 0 5 7 0 0 4 5 1 8 4 4 7 8 4 5 5 8 5 1 0 4 4 9 8 8	2999 11 265 262 211 262 211 212	4763 5368 4983 5353 7635 6725 6788
	4901456789 5555555555	1813348992 6344245755	0 7 8 5 1 4 5 6 6 1 4 2 2 5 1 2 2 4 5 4	2107293231 1133231	1 1 1	1 2 1	637733335592 43375592	4 3 2 3 7 31 20 5 12	1 2 1 28 11 4	0688338898 6334845755	068823288892 425755	3 1 2 3 2 5	26 18	1110 1282 1128 33128	4909 4009 4009 3757 84861 3271 4122 4126 4275	2549070242 1122323	7.698 5.933 5.3110 5.3188 3.490 4.818 5.718
	60 61 62 63	69 96 68 2	3 4 4 1 3 1	35 53 35	1 2	1	69 95 68	18 17 17	2	69 94 66	69 93 66	3 2 1		3 5 5 3 3 5	51.62 46.00 41.97	21 18 20	6.976 7388 7520
9 - 9	1 2 3 4 5 6 7 8 9 10	98597 95637 9637 126	372 438 459 403 1139 27	54254 54254 54254 54254 54254	1 1	3 2 1 1 3 1 1	984855563722 116	6 3 1 3 4 6 4 7 3 8	211211444333	98579421625 116	98579152624 21124	52 22112 6	50	53287340 127340 135	30.50 41.85 40.44 40.55 39.06 24.00 29.30 31.66 40.40	260 334 338 338 1107 18	54767 54767 54497 54497 3497 3497 3497 3555 50555
	112 13 14 15 16 17 18 19 20	53 59 130 61 50 41 44 57	22669053355 143235	212 2944592 1111 1	1 1 2	3 1 1 1 2 2 2 1	51563857904254	11 8 1 4 3 6 6 1	1 4 3 5 2	49 44 58 119 59 47 344 57	444 5118 547 445 4454	3 5 1 2 1	19 336 5 31	27 18 21 18 11 14 15 10	42.59 48.33 43.71 35.88 27.15 32.07 29.66 36.11 22.10	79276782239 328233	4.1 4 4 5 1.2 9 6 5 1.4 4 2.2 8 6 1.4 1.1 1.1 1.1 1.1 1.1 1.1 1.1 1.1 1.1
	21 22 23 24 25	51 54 25 51 53	39 28 17 43 29	11 25 7 8 21	1 2	1	5 1 5 2 2 5 5 0 5 2	1 2 1 1 2 9	3	5 0 5 3 2 4 5 1 5 0	50 53 24 51 50	2 4 3	1 6 21 34 32	11 24 6 7 22	36.09 34.50 65.66 47.71 57.09	19 16 9 37 25	2000 3000 1966 3791

¹For renter - occupied dwelling units and vacant nonseasonal not dilapidated units for rent.
²For owner - occupied dwelling units and vacant nonseasonal not dilapidated units for sale only.

Table 3.—CHARACTERISTICS OF HOUSING FOR CENSUS TRACTS, BY BLOCKS: 1950—Con.

		A	ll dwelling	units by o	ccupancy	,,,,,,,,,,,,,,,,,,,,,,,,,,,,,,,,,,,,,,,	by ec	welling undition ing facil	and	Oe	cupied dwe	lling un	its		ct monthly rent ¹		ne-dwelling tructures
Census tract	Block	Total	Owner occupied	Renter occupied	Vacant non- seasonal not dilap., for rent or sale	and non-	Number reporting	No private bath or dilap.	No running water or dilap.	Total	Person room Number reporting		Occupied by non- white	Number reporting	Average monthly rent (dollars)	Number reporting	Average value (dollars)
9 - 9	6789012345 222333333	154 3753 553 469 21	26 133 418 318 167	3 9 4 3 2 1 1 1 4 0 3 3 4 4 3 4 4	1	1 1 3	5 47021691 5 3355422	10 11 8 4 5 28 17 8	1 76 23 23 20	546422391 6 3355422	6 4 4 5 5 4 1 5 5 2 2 2 2 1	2 3 5 1 2 4 1	62 323 8 1	3 9 17 18 10 128 2214	41.180 33.594 33.59.13 34.29.91 337.53 34.7.1	15 8 11 36 34 10 4	5.68 4.06 4.77 4.36 4.10 4.03 3.85 4.06
	333390123445 445	5636267228 125434414	52598451 128221 128221 1	47 32 12 11 20 27 36	1 1 1 2	1	5635245127 125434414	1 6 19 7 8 7 17 13	112542556	562 125 545 435 4128	56 22 54 45 44 41 48	5 1 4	1 3 1 8 2 4 0	4 8 3 1 2 1 1 1 8 2 7 3 6	23.75 39.37 43.41 33.45 39.55 31.74 39.57	5 12 11 15 27 21 11 15 10	3,72 4,13 5,31 3,96 4,05 3,81 4,15 3,52 7,09
	4 6 4 7 4 8	31 41 34	9 12 12	22 29 21		1	31 40 34	12 13 8	ı	31 41 33	31 41 33	1 2 1	29 38 33	21 27 21	4 2.4 2 3 6.8 5 4 3.9 5	3 11 8	5.66 4.09 6.31
10 ~ 1	1234567891	441153288711 1055556	11 19 24 19 20 33 31 32	3362319397 81412397	1 1 2 1 1 1	2 3 1 1 2	1282317790 4549165546	12 17 17 51 6 9	2 2 10 34 6	3201315609 101655555	2271315609 4540165555	4 5 6 7 11 3 2 3	452 500 1003 24 47 4	1352308277 33281412277	36.00 34.87 32.80 34.31 42.32 32.83 34.40 36.92 38.44	149 10 182 182 232 127	6.70 4.92 4.67 5.10 3.16 3.37 3.74 5.108
	2345678901 1111122 1201	5414346865 51177366320 1	3 5 47 9 8 5 7 7 3 4 1 2 3 1 7 4 3	1 2133215	2 1 3	1	48 111 711 6557 801	7143612021	3 1 2 4 24 21 22 2	47 1100 7366863 10	47 110 92 63 66 38 50 10	1 1 2 6 2 4	1	1 59 52 3 3 7 7 0 9 8 4 5 8	28.00 58.80 36.20 39.04 31.38 38.87 36.44 38.65 39.89	23 55 43 14 10 16 7 29	4.06 6.10 5.20 4.39 4.19 5.08 6,07 6.07
	2345 245 2789 291 233	5163 7531 764 1017 1170	9825450102 2351112522	7029874825 434546945	2 1 2 1 1 2 2	2 18 251	55 61 71 49 68 72 61 91 112	1 4 3 8 8 5 1 8 9 1 3 6 3	3 318 93 25 44 24	5574222492 55767691167	55822293926 55722293926 116	1 9 5 1 8 5 1 2 8	150912859 576993	29996427045467044	357.8 297.46 397.46 391.12 377.7 317.7 38.0 4	21039880698	4.673 4.09 4.4.43 5.563 5.63 6.95 4.94
	34 356 37 38 39 41 42 43	29021399833 5699833	4222 1237 1164	257086991227 2013217	1	1 133 358	28512855994482	1273742166	8 7 5 7 8 6	2992096928 12465928 431	298 782 206659 4669 4361	3 7 1 1	25 67 8	57085981116 2013116	28555 28555 28557 28577 28577 28577 2857 285	3928391697	4.50 5.06 3.1.3 5.2.8 6.3.2.5 4.0.4 4.0.4
	4 4 4 5 4 6	37 66 24	21 41 18	15 19 6		1 6	35 62 24	6 5 1	4	36 60 24	36 60 24	1 2		13 19 6	3 4.8 4 3 2.3 1 2 8.1 6	17 37 15	3.27 3.81 4.82
10 - 2	1 2 3 4 5 6 8 9 1 1	810 1820 800 51655 1913	27 2 2 9 13 2 2	5266 1605 6564 1911	12192	2 3	80 30 17 30 79 64 303 190 113	52111963121	348 186 125 831 21	77 28 18 29 78 79 2963 1631 111	768 18 28 75 2862 262 1909	1 0 4 2 3 6 6 7 3 1 2	71 26 18 26 78 76	49 24 16 19 65 55 28 190 110	33,73 28,20 31,87 26,20 42,08 31,18 29,00 27,24 27,24	18 1 8 6 18	6.71 3.58 4.66 4.20
	13 14 15 24 25	30 19 44 47 26 39	1 6 3 1	3 0 1 7 3 4 4 4 2 4 3 8		1 4	30 15 39 47 26 39	3 29 34 14	3 22 31 3	30 18 40 47 25 39	30 18 40 47 25 39	1 8 6 5 2	16 31 45 22 32	30 17 33 44 23 38	31.76 43.76 30.81 27.09 33.04 30.15	1	

Table 3.—CHARACTERISTICS OF HOUSING FOR CENSUS TRACTS, BY BLOCKS: 1950—Con.

		Al	ll dwelling an	units by o	ccupancy			welling u ndition a sing facil		Occ	upied dwe	lling un	its	Contra	ct monthly rent ¹		ne-dwelling- ructures
Census tract	Block	Total	Owner occupied	Renter occupied	Vacant non- seasonal not dilap., for rent or sale	Other vacant and non- resident	Number reporting	No private bath or dilap.	No running water or dilap.	Total	Persons roor Number reporting		Occupied by non- white	Number reporting	Average monthly rent (dollars)	Number reporting	Average value (dollars)
10 - 2	26 28 29 33 33 33 35 35	33 8 4 2 8 6 5 5 4 2 9 3 2	5 7 1 2 4 15 13	26 3 1 104 599 74	1 1 1	1 2 2	35427483 12698	24 192 8 16 45 42	2 2 1 1 31 21	31842852 128521 191	31 38 42 128 50 118	66 6 1 2 7 1 3 1 0	12 28 59 108 86	2593 124 510 72	26.00 29.00 27.33 27.33 30.62 37.62 37.14	5 2 1 10 11	2.88 2.82 3.516 55.27
	57 890123456 334444466	324 2868397 1434	64 4924601188	250 8005936354 176936354		1 1 1 2	22 1761196432 1452	156 292 468 13097 463	1 4 221780755 46 3 345	314 2297 31964 31432	32 1761185432 1761131452	1 3 4 2 2 3 4 1 1	16 70 63 18 33	21 165 12124	27.40 24.60 46.95 26.03 34.10 26.03 31.00 26.03 31.00 26.03	5 4 16 2 4 5 15	12.60 3.00 4.25 4.50 7.24 4.11
10 - 3	1	2				2			43	3.2	32	*		44	2325	3	4.56
11 ~ 1	3456781234 1111	40 87 133 90 293 765 289 119	3244 1145 2198 1158	353 731 1100 213 445 2394 59	2 2 4 10 1 5 3 1	4 4 2 4 1 1 4 3	334450 10650 20653153 2855	7 25 1 9 3 17 12 13	22 8 5 1 4 7	855 1855 2664 2657 3167	6783608493 165493	29 3 4 4 8 1 0 5	1 1 2 1	6503743997 3593743997 2657	7819 64031 64031 61735 5714 53115 62919 5919	2 4 9 2 1 10 10 7	12.756 11.77 7.846 9.490 16.428 9.000
	15 16 17 18 19 23 24 27	26 153 72 31 91 128	7 1 1	15 115 64 30 75 124	20 7 16 3	111	16 128 71 31 91 121 2	2 18 20 20	2 15 2	122 122 125 125 125 125 125 125 125 125	14 118 65 30 74 120	7 1 0 8 2 8 1	1	14 113 661 91 119	3 0.0 7 8 0.1 7 5 3.1 6 4 0.7 4 4 6.4 6 3 7.9 1	1	
11 - 2	23467890 1113	4666 466344323 46323	338955588 1111 111	101591888 291888 418	31 12	22311 23	4565698300 48346300	8 7 7 15 16 3	4 7 7 3 10	4334486350 423546300 10	45555000000000000000000000000000000000	1 1 1 1 1 1	1 9 32 27	1 3 2 3 8 3 3 4 6 7 4 6 7 8	5 6.8 7 4 5.0 4 4 6.2 5 5 2.6 0 3 5 6.7 3 8.5 6 5 5.7 5	1 12 12 8 2 5	10.04 10.83 9.25 9.00 11.13
	157 1189 1203 242567	238 1286 122 152 152 131 131	234 411513	1 1 21 3 1 3 1 3 8 9 2 3 6 8 8 8 8 8 8 8 8 8 8 8 8 8 8 8 8 8 8	4	1 2	3 117 33 10 45 10 28 6	1 15 8 17 28	1 13 8 10 2 17	124 362 122 128 128 731	322 122 312 410 212 31	11 10 1 1 2	1 119 28 27	1 121 30 11 34 9 20 5	50.70 40.30 47.27 28.91 2.2.55 31.80 58.03	9 4 3	4.87 2.75 3.83
	28 29 31 33 33 34 35	2 114 60 176 74 40	9 2 11 4 3	80 49 154 64 35	2 10 6	23 9 1 2	105 58 138 71 40	12 9 6 3 2	1.0	89 51 165 68 38	82 50 157 67 38	8 8 4	1	76 48 151 68 33	4 3.0 7 4 6.8 5 5 7.0 9 5 6.8 2 4 1.0 6	3 5	1233
	36 37 38	125 76	5	119	6		120 70	10	10	17 9 119 73	17 9 117	6	2	15	3220 4125 44.70	2	
	39 41 42 43 44 45 46 48	118 238 135 57 121 21 132 98 134	15 8 6 13 11 11 27	104 1008 1116 978 1182 96	114591321 1111111111111111111111111111111111	6 4 2 2 1	13244508983 121 1 1293	11 2 1 9 6 9	2 1 5	1093 1093 1150 1199 1285 1285	7050888952 113012851	3232	1 1 8 1 1	697986334 2004634 1011569	49.6.5.6.5.4.8.5.5.6.5.4.3.3.7.5.5.7.5.2.5.5.4.5.3.7.5.5.7.5.5.5.5.5.5.5.5.5.5.5.5.5.5	2 3344 131	12,16 13,33 10,87 28,25
	49 50 51	36 223 17	1 8 1	35 198 13	11	6 3	35 207 15	8	1	36 206 14	36 196 12	1 1	1 1	31 201 9	71.52 63.19 69.95 75.33	1	

Table 3.—CHARACTERISTICS OF HOUSING FOR CENSUS TRACTS, BY BLOCKS: 1950—Con.

		Al	l dwelling an	units by oc d tenure	cupancy		by co	velling u ndition a ing facili	nd	Occ	cupied dwe	lling uni	its		et monthly rent ¹		ne-dwelling ructures
Census tract	Block	Total	Owner occupied	Renter occupied	Vacant non- seasonal not dilap., for rent or sale	Other vacant and non- resident	Number reporting	No private bath or dilap.	No running water or dilap.	Total	Persons roor Number reporting		Occupied by non- white	Number reporting	Average monthly rent (dollars)	Number reporting	Average value (dollars)
11 - 2	55556666666666666666666666666666666666	7222034618 7222034618	3411131	680 28 161 261 188	1	161132	697070 22608	8 2 2 1	1	71 141 29 192 20 8	67 14 21 8 19 22 17 8	21	1.	62 11 197 15 21 4	5222 5272 5415 5485 5793 54125 4814	1 1 2	
11 - 3	1235678901 11	2566440276 18444986	5808952605 105	576633 1733 1837 659	4 1 3 7 5 2	1 1 1 2 1 7	6145 1844 2402 765	3 2 4 7 1 0 1 3 1 0 3 4 7	9 27 2 4 3	6146 1812 1823 584 764	622 14 180 411 222 353 71	88 61388	6 1327 11164553	5 6 5 5 6 5 1 6 5 1 8 3 3 4 6 3 7	26923 4233 41379 46334 46684 38423 457	2 7 6 5 3	10.14 13.50 11.30 6.63
	11111111901	296 299 2835 27231	8 4 2 5	20 48 27 26 29 27 11	1 3 2	1	2559 2769 28530	10 3 15 7 2 16 13 8	3 3 4 1 1 4 5 8	252798 252798 23972211	28 51 27 28 33 86 22 10	1 3 5 3 1 2 2 1	58 18 28 29 27 22 11	20 49 29 26 29 26 18	51.50 40.67 39.93 30.44 30.00 35.62 29.65 34.66 21.20	2 1 3	2.9 0
	23 24 25 26 28 29 33 3	9 126 45 4 46 111	5 4 4 1	9 11 21 41 2 41 12 10	2 1	1	9 12 26 44 4 4 10 11	5 20 37	2 5 13 16	9 116 45 45 111	9 11 26 45 2 44 10	3 5	9 11 25 44 2	9 11 21 41 43 37 11	31.33 25.81 30.19 26.60 67.50 53.83 47.09 27.40	3 1	2.7
11 - 4	123467890111	3059 1006 1361 83150 1005	211 216 1659 7	17391 11455 76131 14082	1 2 1 1 2 1 0 1 0 1 0 0 1 0 0 0 0 0 0 0	1 5 1 3 1	37 104 105 132 59 86 131 158 101	58537235 437255 194	10 10 26 10 10 9	38 104 130 85 131 147 794	38 1034 125 1257 85 1314 772	7 15 9 5 11 12 4	84	17 81 89 106 54 74 129 15 71	49.47 52.86 47.87 38.43 322.59 25.73 37.06 43.81	14 11 26 3 4	10.3 11.0 8.1 7.1 7.5
	12567890123 112223	106 150 152 90 93 89 91 1025 97	14 7 11 1	90 140 133 90 92 89 91 1017 91	2333	5	106 143 135 88 87 89 90 102 95	6 29 15 2 15 2 91 88 38	4 11 1 2 91 53	1047 1447 1444 903 891 1021 1021	103 146 143 90 91 89 90 1021 92	2963765 10918	24 51 98 88 86 91	51 131 130 90 91 89 102 114	45.01 48.72 35.47 28.70 31.93 31.74 31.41 29.62 32.27 32.95	823	8.4.3 5.50
	22222333334	412 34 14 12 49 96 116 76	7 7239965	31 23 12 9 40 86 8 111 76	2 1	1 3	31 27 11 9 48 73 14 109 75	9 115552 25255 5	1 1 1 3 1 7 8 1 6	38 30 112 49 95 116 116	33 24 13 11 49 90 14 115 75	2 5 2 1 8 2 6 3	37 30 14 8 43 90 13	29 22 12 8 39 84 106	4617 37.09 32.00 2637 2930 2734 36.08 2943	5	3.6 4.5 3.3 2.1
12 - 1	3 5 1 2 3 4	40 1 10 3	10 3	34			103	21	1	103	38 10 3	4		31	29.74	1	4.2
	5 6 8 9 10 11 13	11 2 35 3 19 124	11 14 1 18 43 3	19 2 1 80	1	8	11 33 3 19 123	1		11 33 3 19 123	11 30 3 19 122 3	1	1	15 2 78	110.33	18	42.1 37.0 18.5 20.0 33.3

Table 3.-CHARACTERISTICS OF HOUSING FOR CENSUS TRACTS, BY BLOCKS: 1950-Con.

		A	ll dwelling ar	units by o	ccupancy		by ec	welling u ndition a ing facil	nd	Oc	cupied dwe	lling un	its		ct monthly rent ¹	Value ² of c	one-dwelling tructures
Census tract	Block	Total	Owner occupied	Renter occupied	Vacant non- seasonal not dilap., for rent or sale	Other vacant and non- resident	Number reporting	No private bath or dilap.	No running water or dilap.	Total	Persons roor Number reporting		Occupied by non- white	Number reporting	Average monthly rent (dollars)	Number reporting	Average value (dollars)
12 - 1	5678901234 1111122224	47783525355 15115	47 47 13 15 12 46 11 46	4 3 9 6 4	1	2 2	47533351 151356			47 565 152 152 146	47552 152 152 114 6		2	3 9 8 62 3	117.00 118.87 260.04	1523111521	1726 1456 3615
	25 26 27 28 29 30 31 32	30 244 355 22 8 13	28 4 3 20 8 13 15	1 238 350 2	1 2	2 3	30 4 239 350 22 8 12	1	1	29 41 350 28 16	29 235 342 28 135	1 6	5 2	229 334 1	94.71 103.85	29 4 19	33.89 33.89
	33 34 35 36 37 389 41	16 27 15 17 17	16 26 15 17	20	1	1	16 26 15 15 15	5	1	16 27 15 17	167 15 15 15		1	167	5 4.9 3 6 8.5 7	119 55555 4 121 1	12.57: 18.80: 23.82: 30.76: 45.00: 35.20:
12 - 2	123456802	31 742 324 29 3 51 175	245 432 267 272	6 28 3 3 1 32	1 1		31 68 32 24 28 34	8		30 73 32 24 29 8 34	30 70 32 24 29 33	1 1	2	27 1 1 27	4 3.8 3 6 0.7 0 8 7.4 4	2917561 2312	8.57 13.92 17.37 13.90 16.14 20.00
	14 15	92	25	77	1,	3	171 89 26			172 91 26	164 88 26	1	4 2 1	158 70	104.86 71.60	11	13,95
	178901345 2222	38 8 3 4 4 7 63 125 281	19 22 35 29 15 12	19 6 1 8 1 31 107 244 263	1 1 3 6	2	37 8 3 43 59 1229 279	9 25	2	38 8 3 43 60 122 247 275	38 8 3 43 45 48 119 243 263	1 21 4 9	1 1 1 5 3	18 1 7 1 28 106 231 251	35.00 41.66 77.42 63.50 61.51 81.00 72.90	17 2 33 5 20 10	10.20 7.60 13.10 13.20
	2223334567	86 59 47 14 243 430	23 34 34 5 2 10 42 33	61 28 31 17 8 7 14 10 7	1 1	1 1	85653719310 8564 1 2510	7 1 1 5	1 4	858 6457 1 252 40	8177555 19191 40	1 1 2 1	19 19 10 11	60 27 33 10 7 7 12	5737360 5737360 5537360 554852 5747380 5747380	10 27 30 3 3 8	11.10 13.51 9.43 5.17 3.00 8.81 6.47
	399043 443 445	141 65 261 208 106 87	52 12 8 17 45	85 52 246 187 58	1 1 3 1	3 4 3 3	140 63 248 198 106	æ	2	137 64 254 204 103	136 59 246 199 102	1 1 1	2 1 1 1	7 83 48 237 183 55	6 0.0 0 6 2.4 4 5 4.0 6 7 3.8 9 7 4.0 7 6 1.2 7	28 30 5 29 10	10.56 12.03 13.60 16.66 12.45
	46 47 48	5 1 5 3	38	13		3	86 51 50 3	1 11	10	8 4 5 1 5 3 3	8 4 5 1 5 1 3	1	3	20 10 21 1	6720 4090 3828	53 35 22 2	6.80 6.38 5.26
	90123 555 555	22 47 79 79 17 3	16 30 26 24 20	6 17 53 52 151	1 1	2 1	21 42 72 74 166	2 2	.1	22 47 79 76 171	22 46 79 72 161	1 1 2	1	6 17 52 49 135	37.66 57.76 58.11 60.77 77.45	12 23 23 7 4	7.41 10.28 9.25 12.14 15.50
12 - 3	1234567890	53778896977 5377889667	9685840923 42553333555	7569240548 156211	1 2 2 1 3	4 1 5 2 1 5	9098165801 4366889667	4 2 9 4 2 11	2 11	561 744 80 88 96661	471 773 649 888 648 668	1	3 1 1	65693085547 55211	48.80 41.12 53.23 63.78 63.83 51.35 44.8	4239423362135 843356218	6669 702 7742 10113 1128 948 676 412
	11	6 1 4 6	4 4 3 3 elling units	17 13			5 6 4 6			61 46	60 46	3		1 4 1 3	41.07 34.46	35 28	6.05 5.53

Table 3.—CHARACTERISTICS OF HOUSING FOR CENSUS TRACTS, BY BLOCKS: 1950—Con.

	T .	A	ll dwelling		cupancy		All d	welling u	nits and		cupied dwe			Contra	et monthly rent ¹		ne-dwelling- tructures
Census tract	Block	Total	Owner occupied	Renter occupied	Vacant non- seasonal not dilap., for rent or sale	Other vacant and non- resident	Number reporting	No private bath or dilap.	No running water or dilap.	Total	Persons roor Number reporting		Occupied by non- white	Number reporting	Average monthly rent (dollars)	Number reporting	Average value (dollars)
12 - 3	114567 1189012 222	7709090 669094033	54827794965 234965	35529556178 2213355221	4 2 1 5 4	1 3	77609 7669 7683 66813	1677236522	1 11 1 32	7737 7759 664 67033	77566840033	12322		186262 133522177	36.715 533.50 55.435 55.436 48.92 48.664 47.14	41 34 38 95 15 49 19	4.89358 6.9338 8.7656 7.9660 7.5260 5.523
	23 24 25 26 27	61 107 104 129 135	31 46 51 36 29	27 59 49 86 96	1 2 3 6 5	2 1 1 5	61 107 104 127 133	10 32 16 6 8	2	58 105 100 122 125	58 105 100 120 125	3 8 .3 6	19 36 1	28 551 90 97	4310 4030 49.43 4831 47.04	22 37 31 24 10	5181 5129 7190 7666 10350
12 - 4	1234567890 10	509 1106 1206 1266 3016	2859512212 2212222	220 5435 7435 997 317 14	1 1 5 2 1	x x x 6x	50 59 17 104 319 1113 516 16	22 1 3 2 4 8 1 5 8 2 1 6	18 1 3 2 3 14 16	47 58 18 103 1119 1154 316	47 58 17 101 34 115 106 43 28 16	1 6 4 9 2 1	29731 5 52776	2184 7702988 2114	30.95 31.28 30.75 41.67 49.90 48.80 48.95 40.58 1814	2122 125 56 5	4,938 61,72 5,858 6,800 7,900 8,000 5,820
	1234567890 11234567890	1157652 457213556 14926	437 188 155 163 17	69 221 356 551 174 946	2 3 2 9 1 2 3	15753124 11	102 49 34 54 71 57 137 89 120 65	64 27 23 4 19 11 31 31	552149 53	112 499 5698 130023 116	109 49 38 49 68 55 129 111 63	611531367 1367	31 17 5 13 6 7 13 23	624 230 351 49 1112 983	4 0.59 4 0.75 4 2.35 4 0.05 4 0.54 4 4 9.3 4 5.3 0	19 18 5 4 3 2 2 4 5	6.1.2.6 6.5.6.6 4.9.2.5 5.2.8.0 4.4.5.0 8.5.0 4.0.0 4.9.3.3
	21 23 24 25 26 28	7 9 4 4 4 4 6 8 5 7 5 6	19 18 15 18 13 18	59 24 27 48 36 54 46	12211	15	722 411 615 605	19 11 7 23 11 8	1 10	782426926 4426926	76 42 42 63 47 68 5	1 6 1 6 1 5	15 18 2 13 1	51 229 47 36 46	4 4.03 3 3.62 4 9 3.82 4 9.82 4 3.22 4 2.18 4 2.54	11 14 7 12 2 11	5,445 3,842 4,928 5,516 6,318 6,666
12 - 5	1 2 3 5 6 7 8	78 88 56 40 18	9 4 2 2	62 79 49 37 14	5 1 1	2 4 5 1 3	76 84 55 37 18	5 54 51 11 10	1 45 50 11 10	71 83 51 39 14	71 80 50 39 14	1 4 3	3 1 6 8	65 77 48 37 14	3 6.6 4 4 0.7 5 3 4.6 2 4 3.5 6 4 7.8 5	3211	7.333
	10 11	45 102 35	11 5	39 80 27	1 10 2	5 1 1	4 0 9 5 3 4	20 1	6	39 91 32	37 84 31	3 4 1	8	37 83 24	37.72 4818 39.41	4	9.375
	1115679012 11222	879 4664 5535 4874 117	10 3 19 5 7 21 20 12	75 64 21 15 44 42 65 41 11	3 4 6	2 2 1 2 3	85 65 46 160 53 435 66 114	1 7 6 3 7 2 6 9 6 9	11 13 3 2 13	8575 41615 41653 4166 114	846 455 167 531 862 113	1 1 4 3 4 6 5 1	6 2 36 17 2	71 526 140 140 414 653 112	51.76 4417 46.42 371.87 40.63 50.73 46112	8 12 1 10 10	8.250 6.700 7.450 6.500
	26789901233333333333333333333333333333333333	174 1245 1211 1110 100 7466 36	4 283991365	124 80 64 86 660 37 11	7 8 8 8 1 3	1 12 11 3	16369 6796 1988 7335	13 12 18 27 30 35 38 37 37	8202563133	164 1092 1093 1095 877 733 536	1638 8835 1095 80335 7535	528 1058 1721 1116	12 14 2 7 19 62 61 49 32	11 23 63 57 82 65 61 39	25,99 25,43 55,20 43,35 46,41 39,70 43,45 41,72	1 5 14 13 4 8 6 10 22	6,760 6,250 7,000 4,837 4,483 4,181
	35678990123 333441234439	403 288 288 290 741 1110 56	23 14 18 18 16 23 10	1790558 15182 15374 366	2 1 10	2 2 4 1	383888 88888 687088993 10335	11 4 8 4 5 5 6 8 4 15	9311 23521	423887817796	403 280 280 281 798 56	4 1 3 1 2 3 3 3 4 1 5	35 186 57 24 55	179 109 199 111 522 71 355 45	28.70 32.55 41.30 36.42 31.63 36.21 47.16 44.68 3213	21 12 14 10 7 11 7	32408 4064 5590 4509 6428 7504
1For	51	39	27	12			3 9	10	2	39	39	5	12	12	31.33	20	4.020

Table 3.—CHARACTERISTICS OF HOUSING FOR CENSUS TRACTS, BY BLOCKS: 1950—Con.

y .		A		units by oo	cupancy		by co	welling us ndition a ing facili	nd ·	Oc	cupied dwe	lling uni	ts		ct monthly rent¹	Value ² of o unit s	ne-dwelling tructures
Census tract	Block	Total	Owner occupied	Renter occupied	Vacant non- seasonal not dilap., for rent or sale	Other vacant and non- resident	Number reporting	No private bath or dilap.	No running water or dilap.	Total	Persons roor Number reporting		Occupied by non- white	Number reporting	Average monthly rent (dollars)	Number reporting	Average value (dollars)
12 - 6	123456789	4224386300 614300	16 40 82 62 39 10	26731653 1653 56	1 1 1 1	3 1	4211386308 14108	4 1 1 5 1 5	1 1 1 3	42133866209 614209	40 21 62 68 16 41 10 68	1 4	1 20	26721553 12 1553 57	60.76 63.52 60.77 74.00 102.66 31.66	8 1 34 2 57 10 7	12.625 7.139 10.491 6.524 15.300 9.785
	11 12345678901	31 34 47 114 100 108 766 128 162	23 289 196 225 425 427 14	7 63117129 2585752941142	3 7 1 2 1 3 1 6	1 2 1 2 4	30 3448 110997 5249	15923596	1 13 2 1	30 34 70 1099 1076 1236	30 342 652 102 99 761 105	3554 2121	1 2 1 2 2	7 2475632196 55584	5 3 1 4 4 9 3 8 8 8 7 1 5 6 9 3 1 5 4 9 6 9 3 1 5 4 9 6 9 6 9 6 9 6 9 6 9 6 9 6 9 6 9 6 9	21 2547 1411 15656	6.571 6.987 9.285 1.3200 7.728 1.0420 1.2540 4.540 7.683
	22 23 24 25 27	92 47 13 42 71 102	16 3 11 5 17	7 4 4 4 1 0 3 1 6 1 7 2	3	4 13	90 47 12 27 68 88	1 5 2 1 28 10	9 1 9	90 44 13 42 66 89	87 43 13 28 65 89	8 2 4 7 3	3	61 37 8 22 60 70	4993 4737 5825 4777 4588 46.00	7 2 3 6	4.926 21.666 9.666
12 - 7	34567890111	721 338 747 237 237 52	5899 1525 133	1 4 2 1 3 5 5 3 2 5 3 1 8 3 1 8	1 2 1 1	1 1	6502 747 2559	8 2 2 1 6 2	2 1 5	70 312 78 45 216 316 51	691 332 78 455 21651	2 2 4	16 13	9 2 14 24 25 17 28	37.66 44.14 26.16 32.16 27.58 24.90 27.77	395 17482 42932	6555 6555 5476 4333 44786 4871 4111
	1 2 7890123456	48 44 50 43 37 61 54 54 54 41	35 35 285 222 4 399 408 27	1 2 8 9 8 1 5 5 1 5 2 1 5 2 6 4	1 2 3	1	4 2 4 0 6 4 2 5 9 8 5 5 4 1 5 6 4 0	1 11 16 4 4 1 4 2 4	1 1 6 1	47 437 437 6542 564 41	39 403 430 37 57 554 504 40	1 1 3 3 3 2	14 4 1	10 517558 1151151	3 0.0 0 3 4.2 0 2 7.7 1 3 1.7 0 2 6.8 0 3 6.5 0 4 2.2 6 3 5.4 5 2 8.8 0 3 2.7 2	30 341 211 10 9 77 373 24	3.9.3 3.8.6 4.0.9.4 3.9.9.1 5.4.7 3.0.2 2.8.9.1
W	27899 28931233 333333333333333333333333333333333	5 63 11 18 68 52 36 36 4 21	4 11 4 10 9 11 10 9	1 5 5 6 8 5 3 9 6 6 2 2 6 4 2 1 8		1 1 5 2 3 3	5 61 9 17 63 47 331 59 21	2 38 3 7 4 10 14 14 15	35 1 2 2 12	52083065 1083065 53351 21	50 10 17 58 47 33 59 20	4 2 2 1 2 5 4 4	31 2 24 15 3	1 50 6 5 46 31 25 22 38	23.50 46.33 50.30 42.71 50.54 27.28 40.50 47.86 31.23	3 6 1 3 2 2	4,33 2,66 5,43 7,66
alan di Salah di Sala	38 39 40 41 42 43 44 45 46	4 39 27 54 122 64 215 39	1 16 21 40 17 10 4 1 6	22 23 53 849 19 14 30	1 1 1 7 1 3	16 4 1	37 26 51 110 61 20 15	2 7 28 44 1 1	2 2 23 38 1	3863999356 5995213	366271055 205371055	1 4 4 5 17 9 22 6	1	2159 8857 1141	2519 2480 3344 3143 3666 3964 3857 2590	14 21 36 12 4	3.75 2.96 3.20 3.30 4.57
1 3 - 1 13 - 1	23 45 67 89 11	5505 1405 247 9277 800 1124	9 24 38 29 14 13 12 3	45 1167 4567 4609 6767 3073	1 10 1 3 4 1 1	1	54 1403 2047 86 70 77 498 117	2 1 2	1 1 2	54 140 195 46 89 73 80 410 122	540 1404 1946 883 788 488 1021	1 1 1 1 2	1 1 1	11645 11646 1556 1011	54.08 64.43 57.65 71.34 49.64 51.39 68.44 62.70 1011.0	8 1 5 2 1 1 7 6 9 3 4	16.50 14.93 7.91 9.13 9.92 18.66 11.73 20.00
	12 13 14 15 16 17 18 19 20	450 27 92 59 94 103 81	2 13 15 13 29 22 43	42 149 13 76 41 65 74 34	11114	1	144 149 26 90 59 94 102 79 47	9 1 5 1	8	144 149 26 91 54 96 77 48	43 149 25 89 54 93 75 47	1 1	1 24 90 1 2	39 150 14 71 43 61 75 33	1 6 2 .4 3 8 8 .5 2 4 1 .7 8 4 4 .8 1 6 0 .7 4 6 5 .7 7 6 0 .5 4 6 5 .4 2 5 2 .4 3	2 8 5 2 15	10.68 11.20 11.66 9.45 10.33

Table 3.—CHARACTERISTICS OF HOUSING FOR CENSUS TRACTS, BY BLOCKS: 1950—Con.

		A	ll dwelling an	units by o	cupancy		by co	welling undition a	nd	Oc	cupied dwe	ling un	its		ct monthly rent ¹		ne-dwelling- tructures
Census tract	Block				Vacant non-	Other	piumo	No	No		Persons				Average		
M ACV		Total	Owner occupied	Renter occupied	seasonal not dilap.,	vacant and non- resident	Number reporting	private bath or dilap.	running water or dilap.	Total	Number reporting	1.51 or more	Occupied by non- white	Number reporting	monthly rent (dollars)	Number reporting	Average value (dollars)
13 - 1	21 22	9 5 5 9	4 0 18	5 1 3 5	3 5	1 1	9 0 5 9	1		91 53	90 53	3		51 35	4 9.8 4 6 1.68	20 17	14375 10764
13 - 2	1 2 3 4 5 6 7 8 9 10	75 217 144 155 667 170 1831 6	26932 40438 4448 15	48 154 106 111 334 1126 89 44	1 4 4 4 2 4 4 4 1	2 2126	75 211 143 155 642 162 171 129 58	7 5 2 5 27 19	2 17 16	74 213 138 158 64 164 170 127 59	7 4 2 0 6 1 3 0 1 5 5 4 1 5 5 6 4 3 1 1 6 5 5 7	1532111513	1	449 1495 1113 223 1116 2116 41	60.79 5216 47.46 47.23 46.06 48.41 50.97 48.98 53.36	1803341152 11152 1173	10583 8393 66668478 8563 8700 10541 8528 9333
	112 112 114 115 117 118 119 20	1138 11305 11788 580 5687	255 431 400 92 91 4	8 0 5 2 6 1 6 4 6 7 8 5 2 8 5 2 8	8 8 2 10 6 3 1 13	2 1 2	108 1305 1779 570 555 37	195 195 198 196 135 189 635 189	2 1111 57	1050 1033 1061 1061 1062 1062	103 128 1200 160 81 54 29 566 32	3 4 1 4 7 2 2 4 4 1	1 1 3 1	82212 97326773 4677729	490,255 490,255 490,255 460,205 510,05 460,000	3 26 9 11 7 1	6.566 10.642 7.688 9.590 8.171
13 - 3	1234567890 10	538 80 62 343 537 462 19	1764083124448	35153 353482 12470	1 1 2 1	1	57700895829 5434829	11 22 11 82 37 22 22	1 17 8 1 1 1 4	57751 7751 6355 4618	526 706 5501 535 461 18	145121457	5110 5610 5324 3310 517	3334 300 31136 1136 11	38.71 39.02 34.345 34.7.75 36.221 37.754 37.754 37.754 37.754	11 35 26 4 10 18 21 22 17	5,500 5,400 5,405 5,705 6,209 5,709 5,700 5,000
	12 13 15 16 17 189 21	148 104 138 83 66 106 45 105	3320 330 333 380 380 288 41	111 697 50 427 755 176 3	1 1 1	2 3 1 1 5	148 1036 82 602 102 38 105	14 317 84 29 1	29 4 39 1	144 101 137 817 655 106 83 45	144 100 137 80 71 106 71 304	4 1 4 1 1 2 6 1 6	143 1003 797 503 444 99	110 655 484 75 475 160	400.5 43644 360.11316 355433 4383 4383 3883	25 27 27 27 34 23 130 19	7.1.40 6.5.72 5.4.05 5.4.05 6.5.25 5.4.88 5.4.88 5.4.25 6.2.36
	2 2 2 3 2 4 2 5	113 154 29 54	37 29 7 17	76 117 20 37	3	5 2	107 146 29 51	21 18 7	5 1	113 146 27 54	108 144 27 52	3 2 1 4	110 3 22 34	76 114 19 35	41.09 54.62 50.31 41.42	17 10 3 10	8.241 12.450 5.000 5.650
13 - 4	1 2 3 4 5 6 7 8 9 10	27 127 529 711 600 91	581 1520 423 145 37	61353 1353 44553 48	8 2 4 1 14	1 2	121 34 52 37 115 54 91	1 7 1 10 3 6	5 1	119 34 50 35 70 966 58 85	119 34 49 35 70 95 64 56 85	2 2	11	66 13 34 12 41 60 51 50	48.42 511.5 516.25 50.31 471.5 48.25 48.25 48.36	27 9 1 16 20 13 5 18	9,000 10,055 9,443 7,650 10,538 8,500 9,972
	112 13 14 15 16 17 18 19 20	132734 864794 645	86662 1527 237 2111 429	266177 2127 2123 1129	1 2 2 1 5 1 5 7	, 2	1326526994445 4645	1 7 1 8 3	1	13279264 44498 538	132792 46438 538	1 2	5 57 12 15 19 59	7 26 10 26 26 14 23 14 19 12	5 2.8 5 4 4.8 0 5 2.8 0 4 3.0 7 4 1.3 0 4 7.3 5 4 6.3 9 4 8.0 7 4 2.3 1 4 6.1 6	4 9 36 24 26 68 138 24	9 0 0 0 7 8 3 3 5 2 6 3 8 1 7 3 3 5 9 2 7 6 2 8 8 5 7 2 6 6 7 0 8
îs - 5	21 23 4 5 8 9	17 86 68 60 43 177 99	15 51 45 42 120 72	17 23 13 14 526	1 1 5 1	2	17 84 68 60 43 175 99	2 6 1 12 19	1 1 1	50 17 84 67 59 43 172 98	17 83 66 59 43 172 98	4 3 2	11	18 32 13 13 52 25	3 5 1 8 4 7 6 1 2 0 7 6 3 0 9 4 3 2 4 0	25 13 41 43 41 41 100 60	5.35 3 5.32 9 6.130 3.778 5.37 5 5.31 6 4.03 5
13 - 6	1 2	5 9 5 7	3 3 3 0	26	1		5 9 5 7	10		5 9 5 6	5 9 5 6			25 22	4 4.0 8 3 4 3 6	30 26	7,223 5,438

Table 3.-CHARACTERISTICS OF HOUSING FOR CENSUS TRACTS, BY BLOCKS: 1950-Con.

		A	l dwelling i	units by oc	cupancy		by co	velling ui ndition a ing facili	nd	Occ	upied dwel	ling uni	ts		et monthly	Value ² of or unit st	ne-dwelling ructures
Census tract	Block	Total	Owner	Renter occupied	Vacant non- seasonal not dilap., for rent or sale	Other vacant and non- resident	Number reporting	No private bath or dilap.	No running water or dilap.	Total	Persons room Number reporting		Occupied by non- white	Number reporting	Average monthly rent (dollars)	Number reporting	Average value (dollars)
13 - 6	3 4 5 6 7 8 9	46 141 114 164 70 88 39	25 89 76 109 33 47 23	1906421 535341 111	2 2 1 3	2	460 1403 1590 78 34	55914 142 1361	4 8 7 2	449 13123 1655 889 4	44 138 1127 688 394	14261111	1	18 45 35 54 29 40 1	4 0 5 0 4 2 9 1 3 3 3 4 3 7 4 0 3 6 2 7 3 2 7 5 4 7 8 1	25507197 2376923172 47	5,977 5,379 4,592 5,919 5,918 6,98
	11 12 13 14 15 16	70 21 75 76 84 13 78	5 0 1 4 6 0 5 2 4 4 1 3 5 0	20 5 13 21 39 28	1 2 1	1 1 1	65 18 75 75 83 13	5 1 3 14 20 13	1	70 19 73 73 83 13	69 19 73 72 82 12 78	2 1 1 3 2	-	18 3 14 19 34 28	33.22 43.33 40.85 37.94 3417 28.78	13 54 41 31 13 41	4,86 4,57 5,08 4,80 4,11 5,34 3,95
	18 19 20 21	76 19 38 87	53 16 28 61	22 3 10 24	2		76 19 38 86	5		75 19 38 85	75 19 38 85	2	1	23 3 22	4 5.0 4 3 6.6 6 3 4.2 2 4 5.9 5	49 15 24 52	5.71 4.87 5.36 6.01
13 - 7	1 2 3 4 5 6 7	33 13 4 2 15 62 70	30 13 1 11 21 32	3 4 38, 38,		3	32 10 4 15 57 69	1 4 5	1 4 5 1	33 13 4 15 59 70	33 13 4 15 55 68	2		3 3 3 3 3 3 5	12333 75.66 92.33 75.65 58.28	30 12 7 7 19	17,83 21,37 28,21 23,50 9,43
	10 11 12	116 38 28 49	75 27 20 26 7	38 11 8 22 1 7	1	8	104 38 28 49 7	8 2	1	113 38 28 .48	68 105 38 28 48	1	68	35 33 11 6	4 8.9 6 4 4.5 4 4 4.3 3 4 7.5 7	71 22 14 16 6	8.02 6.72 6.73 5.46 5.83 20.50
	15 16 17 18 20 21 22	13 21 192 54 131	6 18 46 50 89	130 3 41 6	12	1 4 1 1	13 20 179 50 129	14	1	13 20 176 53 130	13 18 174 50 125	8	1	131 2 40 6	9 4.8 3 9 1.2 1 3 0.0 2 3 0.0 0	15 6 43 75	3206 2150 1425 515
	23 24 25 26 27 28 29 31 32 33	80 18 19 40 50 42 24 70 78 73 37	39 1420 207 25149 6549	40 36 19 32 16 10 21 13 19 8	1 1	1 1 1	80 18 19 39 50 423 70 77 72 37	27 47 89 31 27 2	4	79 178 39 49 41 224 70 78 73 37	79 177 349 411 230 708 737	2		37 26 16 31 50 20 18 8	3 2.8 9 3 9.5 0 3 1 9 3 3 4 2 9 3 7 9 9 0 3 6 7 0 4 1 5 3 5 7 5 0	139 120 120 138 473	7.2 4 4.3 3 3.4 4 5.3 5 4.0 1 5.8 1 6.2 1 5.4 9 1 2.3 0
	34 355 36 38 39 40 41 423 43	39 41 35 28 32 14 60 16 8	35 34 30 24 26 8 50 40 9	4 6 5 4 6 6 1 2 0 7 5	1	1	37 40 35 28 32 14 64 60 16	3 1 1 8 155 4	3 1 1	39 40 38 32 14 63 60 18	39 39 35 27 32 14 62 60 16 8	2		465 456 1297 4	5625 5600 60.80 5025 5203 39.50 3610 35.85 35.75	321 293 223 27 415 51	9.75 11.0 11.0 11.9 12.1 4.7 5.9 3.7 8.9
	4 5 4 6	66 61	43	23			66	12	2	66	66 61	1		23	33.91 37.08	28 27	5.83 5.53
13 - 8	1 7 8 9 10 12 14 15	49 98 141 6 3 4 6 45 39	23 74 106 3 4 5 37 26	24 18 34 3 1 8	131	1 3	48 92 140 6 3 4 6 45 39	20	1 4	47 92 140 6 3 4 6 45 39	47 91 139 6 3 4 6 45 39	1 2 4		22 19 27 3 1 8	4 4 1 8 4 5 0 0 3 5 0 7 5 3 3 3 4 4 0 0 3 9 9 0	17 55 91 3 4 3 34 23	10,02 7,65 6,4 8,66 11,00 13,10 5,36 5,7
	17 18 19 20 21 22 23	29 31 14 62 11 14	3 31 32 7 9	14 1 14 30 4 5	1		28 31 14 62 11	3 2 2 12	1	28 31 14 62 11	28 31 14 60 11	3		1 1 1 3 28 3 5	2 4.07 3 6.00 4 8.33 2 5.80	12 3 29 24 4	6.8 4.1 56.5 6.8 5.2 11.5
	24 25 26 27 28	2 7 65 166	44 103 22	7 21 62 2	1		7 65 166	6 9 14	4	7 65 165	7 65 165	1 2 1	-	7 21 59	2100 3095 3520	38	35,0 6,0 7,5
	89	26	21	5			56			26	26			1 5	43.60		7

Table 3.-CHARACTERISTICS OF HOUSING FOR CENSUS TRACTS, BY BLOCKS: 1950-Con.

		A	ll dwelling ar	units by o	ceupancy	•	by co	welling u ondition a oing facil	and	Oc	cupied dwe	lling un	its		ct monthly rent ¹		ne-dwelling- tructures
Census tract	Block	Total	Owner occupied	Renter occupied	Vacant non- seasonal not dilap., for rent or sale	and non-	Number reporting	No private bath or dilap.	No running water or dilap.	Total	Persons room Number reporting		Occupied by non- white	Number reporting	Average monthly rent (dollars)	Number reporting	Average value (dollars)
13 - 8	301 332 334 336 336 3401	3994 3384 10216966 1466	28695792 271348	5255504158 1211158	2		38401115945 21945	24 123 4 33331	1 1	3384 102 126 146 66	33 38 84 10 39 19 25 146 66	1 1 3 3 1		524 124 150 114 114 15	4980 4208 4500 3700 3560 2690 2121 2500 2721 2133	24 18 38 24 9 9 27 37	6237 6194 7794 4,950 4,470 3,666 4,944 4,466 3,925 4,551
	445678901 445678901	96 33 330 132 58 31 73	68 35 5 16 107 39 15 41	2 8 4 8 1 4 3 1 8 1 6 3		2 1	95 39 130 129 58 31 73	2 2 6 5 8 10 14	1 1 3	96 39 130 130 57 31 73	95 39 13 30 128 55 31 73	1 3 1 2 2		28 6 14 21 17 16 31	49.75 36.25 26.66 39.35 40.57 36.76 25.43 28.90	48 32 5 11 93 34 14 33	6.731 7.015 3.800 6.587 4.764 5.742
	51 52 53	18 22 7	12 9 5	13 2			18 22 7	9 1 2		18 22 7	18 22 7			12 2	3625 1908	11 8 4	2.845 4.600 3.500
14 - 1	1234567890	94 127 104 175 1807 2123 64	104 105 115 1265 1253	70699 81129 1243 70510	9 4 3 6 3 1 1 5 8 2 1	53122 385	90 1152 993 1778 1788 22066	40 24 24 15 367 27 315 8	6 14292631	80 120 49 160 169 216 116 163	76 118 495 159 168 206 97 62	253353539731	123 17 26 127 17 1	74 94 35 83 137 145 199 48	4935 5093 4471 4404 5743 5165 4578 6946 4946 5395	3 4 1 12 6 6 1 5 8	6.500 5.000 14.000 7.441 6.583 7.500 7.400 12.500
-	134 145 117 1189 1190 21	116 59 58 41 69 118 226 156 95	28 15 8 7 17 10 8 12 11	808 444 317 966 198 1728 81	726245 1109	14 1174223	1057 555401 1024 1524 19491	7 22 26 5 5 6 49 31	1 1 4 3 5	108 552 58 64 106 204 140 92	106 48 51 38 57 62 202 136 86	1 2 3 1 27 24 6	1 1 7 1 3	78 350 32 45 79 206 134 84	4703 3794 4754 6109 5617 4908 4620 4424 4722 5011	16 9 1 4 1 2 2	8.750 7.886 14.500
	2545689012 2222222355	5646 8854 572 732 45	2 17 15 15 11 2 1 8	518699 1430 44736	35385256 1	4 2 1 1 2	47 845 54 40 57 41 70 12 44	1 30 49 7 8 6 12 21 1	8 13 2 2	5751 434 5752 444	43 759 46 34 36 52 41	3 8 6 1 2 2 2 6 1	7 6 1	55553255425454877	5232 4494 5023 4804 4781 5648 5264 3818 3942 4827	5 6 4 9 4 10 2 3	5.80 4.85 14.00 6.44 9.50 11.00 8.60
	3 3 3 4 3 5	87 156 88	26 23 7	57 120 73	7 6	4 6 2	87 153 84	3 39 10	3 3 4 3	83 143 80	83 140 77	10 8		54 125 74	49.70 41.88 4513	7 9 2	20.85 12.04
14 - 2	1234567891	188 77 103 45 533 24 24 42	7 9 21 13 9 14 6 1	1746 7831 439 177 214	4 2 2 1	3 2 1	177 771 977 452 28 28 442	3192573558394	26 16 17 34 14 18 12	181 799 442 533 28 41	176 74 97 422 532 23 24 41	12 3 1 1 6 2 1 2 7	117 74 97 44 52 33 23 8 24	173 63 73 28 43 19 18 7 21	4386 3984 4550 16951 3552 2685 3100 3418	7 12 9 4 13 5 12 6	48.50 62.75 48.66 32.00 51.6 4.20
The state of the s	1345678901 1201	525 400 609 72 140 226 172 132	3 1 9 7 4 10 10 5 11	47 24 31 49 7664 123 1560	1 22891	1 1 1 1 15 2	441 37 600 771 137 217 167 126	25 33 39 53 116 76	22 9 32 18 63 32	50 25 40 58 78 70 134 203 161 131	50 25 40 58 78 70 133 193 160	9 16 5 9 18 19 20 15	48 24 39 57 78 132 68 33 129	48 24 29 50 71 67 124 193 161	3731 3408 3306 3388 3088 3220 3411 4147 2907	3 1 8 6 3 4 1	5.43 5.62 4.41 6.00 9.25
9	23456789 222222	668 24 562 87 17 27	36 8 5 12 25 1 5	3 0 4 1 1 5 4 8 4 8 6 1 2 1	1 1 1	2	61 39 23 53 686 15 25	12 26 5 20 39 26 2	7 25 1 3 36 3	66 47 23 53 60 86 17 26	63 47 23 52 55 83 16 26	1 1 2 2 2 1	66 46 22 51 60 84 16 25	26 39 15 47 48 61 16 22	4123 2989 3760 3285 3397 30.70 3600 3440	18 26 3 11 22 1	717: 516: 500: 563: 923: 512:

Table 3.—CHARACTERISTICS OF HOUSING FOR CENSUS TRACTS, BY BLOCKS: 1950—Con.

	1		ll dwelling	units by o			All d	welling u	nits and		cupied dwel			Contra	ct monthly	Value ² of o	ne-dwelling-
Census			an	d tenure	Vacant	Other	plumb	ing facil	ties No		Persons	per				unit si	ructures
tract	Block	Total	Owner occupied	Renter occupied	non- seasonal not dilap., for rent or sale		Number reporting	No private bath or dilap.	running water or dilap.	Total	Number reporting	1.51 or more	Occupied by non- white	Number reporting	Average monthly rent (dollars)	Number reporting	Average value (dollars)
14 ~ 2	012345678 3333333333333	3 11 30 40 87 44 22 44 46	2 1 5 11 14 6 15 11	103838175 2273233	1	1 1	308753833446	1692599014	1 4 6 2 14 2 19 10 3	3 11 28 39 87 42 24 46	39 26 38 87 42 22 40 46	25 49 42 1	21 18 18 18 18 18 19 19 19 19 19 19 19 19 19 19 19 19 19	18477330554	37.50 326.55 433.8 35.48 451.22 40.61	2 39 66 29	7.000 15.666 4.750 3.500
	39 40 41 42 43	53 73 109 104	11 21 12 14	76 42 50 94 86	1 3 3	1	51 72 104 99	1 21 43 29	1 10 17 8	53 71 106 100	50 70 102 98	1 6 14 5	53 70 101 65	75 41 48 96 81	49.00 40.65 3116 3330 39.66	3 9 5	6.833 6.277 7.340
14 - 3	2 3 4 5	56 86 56 53	21 28 6 8	35 58 50 43		2	53 75 56 52	15 41 13 14	32 11 5	56 86 56 51	51 82 56 51	7 13 4 2	5 5 8 5 4 8 3 3	2 9 5 5 5 0 4 2	42.06 34.03 34.86 41.16	13 21 5 6	7,346 6,038 5,500 7,250
	6 7 8 9 10 11	96 65 46 62 37	15 27 8 15	8 0 3 8 3 8 4 7 3 5	1		95 65 46 60 37	30 22 6 46 13	25 42 3	95 65 46 62 37	95 64 46 62 37	7 1 13 3	79 65 43 60 37	81 38 37 45 33	4 0.4 6 3 4.7 8 3 2.0 5 2 6.6 8 2 7 3 3	14 18 5 8	6.707 3.894 3.640 3.350
	123 145 156 178 190 21	30 29 52 51 55 34 97 114 71 83	3 5 12 19 27 9 7 19 24 18	2640 274 3274 889 462	1 1 4 5 1 3	2 1	30 29 51 51 53 34 93 112 70 81	4 1 2 5 8 5 3 6 4 6 5	1 1	29 29 52 50 54 33 91 108 70 80	29 29 52 50 54 33 90 107 70 80	22 5 2 4 3 6 1	28 28 49 45 52 65 77	27 24 40 31 27 28 91 46 2	3014 28.04 37.02 44.38 41.76 43.32 51.70 44.96	12 13 19 7 6 8	52850 4290 63928 73883 68250 990 990
	2 2 2 3 2 4 2 5 2 6	48 39 60 42 2	17 21 22 7	31 16 38 33		2	4 4 3 8 5 8 3 8	6 3 8 12	4 3 4 8	48 37 60 40	46 37 59 39	1 4 2 1	47 37 58 38	31 16 36 32	3 3.4 8 3 3.6 8 3 4.4 1 3 5.4 6	13 18 19 4	6,361 4,744 4,089 4,185
	27 28 29 30 31	31 32 59 52 60	1 1 11 28 21	29 28 48 23 39	1		30 30 58 44 54	11 7 14 8 4	10 3 8 2	30 32 59 51 60	30 31 58 45 52	3 4 3 4 2	30 32 58 51 56	27 28 48 17 33	2 6.4 4 3 9 1 4 3 5 0 2 3 2 4 1 3 6 6 0	1 2 10 19 16	7.250 5.642 5.643
	323 334 335 336 338 339 41	106 82 118 98 97 76 56 65 4	21 13 13 18 30 18 28 30	8 7 8 9 9 6 6 5 2 7 3 5 4 5	1 6 1	211 13	106 82 114 96 85 69 52 60 49	37 131 133 133 5 47	2 9 12 1 2	104 80 111 97 96 73 55 65 4 50	104 80 109 95 86 67 52 63 4	3 6 5 6 1 3 2 3		8697632554 65525 3 3 5	4 2.8 8 3 5.8 9 3 9.4 1 4 3.5 7 3 7 4.9 2 3 5.1 6 3 5.8 7 3 3.4 8	8 6 3 1 1 3 1 1 9 1 3 6	5.812 6.100 9.166 8.025 8.615 5.057 6.461 5.666
•	4 2 4 3 4 4	21 15 87	2 6	21 13 77	* .	4	18 14 73	13 10 69	13 10 66	21 15 83	21 15 78	12	19 13 75	21 13 72	41.42 29.69 27.94	2	
15 - 1 15 - 1	1 2 3 4 5 6 7 8 9 10	104 20 40 101 41 191 58 13 75 29	3365 252 1169 286	69 415 59 30 185 49 11 653	1. 1.	2	102 20 37 93 41 179 57 12 73 28	3 4 1 5 2 1 4 9 3 6 5 1 4	28 1 3 1 62 14	102 20 40 101 41 191 58 13 73 29	102 20 39 95 41 188 57 12 69	5 3 2 17 3 1 10	16 30 95 38 185 56	67 4 14 58 29 180 48 11 59 21	42.44 44.75 35.78 31.77 30.13 30.12 32.62 34.00 26.08 34.95	25 13 23 35 10 39 16 2	4.588 7.230 5.978 5.334 3.390 4.000 3.488 5.166
	11 12 13 14 15 16 17 18 19 20	78 51 37 51 54 126 21 38 29 66	15 19 8 6 10 10 6	63 31 29 45 44 115 138 25 54	1	1 1 1	78 51 37 51 53 126 18 38 29 64	2 9 6 5 6 4 1 5 9 1 6 4 1 2 4	10 4 1 1 9 65	78 50 37 51 125 21 38 28 65	77 50 37 49 525 18 36 28 64	2 4 1 6 3 8 1 3 2 6	35 51 53 123 21 38 25	58 329 45 44 113 14 38 50	33.01 33.78 30.86 30.95 32.65 31.18 34.07 27.26 34.08 34.22	10 18 7 3 9 7 4	5,350 4,500 5,142 4,166 3,333 5,014 6,000
	21 22 23 24 25 26	24 22 30 40 56 97	3 6 12 4 24	21 22 24 27 51 73	1 1		24 22 26 40 56 96	1 6 9 18 30 44	1 7 10 4 5	24 22 30 39 55 97	24 22 25 39 55 97	4 4 7 8 12	2 4 2 2 2 7 3 8 5 5	21 22 22 28 52 71	3 9 2 8 2 8 6 8 2 8 6 3 3 8 2 5 4 4 6 3 3 2 3 9	3 4 7 3 16	6.500 4.375 4.942 2.300 5.100

Table 3.—CHARACTERISTICS OF HOUSING FOR CENSUS TRACTS BY BLOCKS: 1950—Con.

		A	ll dwelling ar	units by oo	cupancy		All de by ec plumb	welling u ndition a ing facil	nits und ities	Occ	upied dwe	lling uni	ts	Contra	ct monthly rent ¹	Value of o	ne-dwelling tructures
Census tract	Block	Total	Owner occupied	Renter occupied	Vacant non- seasonal not dilap., for rent or sale	and non-	Number reporting	No private bath or dilap.	No running water or dilap.	Total	Persons room Number reporting		Occupied by non- white	Number reporting	Average monthly rent (dollars)	Number reporting	Average value (dollars)
15 - 1	27 28 29 31 33 33	101 57 94 93 81 84 206	26 13 19 8 18 23	73 41 72 84 60 54 205	2 1 1 1 1	2 1 2 2 7	94 54 89 92 81 82 204	24 25 48 43 40 55	934345 125	99 54 91 92 78 77 205	93 50 91 92 78 75 203	950 110 120 13	8 9 7 7	70 42 72 857 552 203	3 4.4 0 2 9.7 1 3 4.1 5 3 1.6 6 3 3.7 3 3 1.0 5 3 0.3 6	15 11 11 7 14 18	4.32 4.35 3.31 4.27 5.75 4.27
15 - 2	1 2 3 4 5 6 7 8 9 10	399 377 475 661 485	26 18 18 23 31 30 46 39	12 9 15 23 27 35 27 35 216 9	1 1 1 1 1 1	11123 1221	398 366 427 611 5613 483	3 27 12 13 55 55 3	13 4 15 1	387 333 458 568 468 453	387 337 456 658 4644 41	1 3222	271 202 237 417 28 35	129 14 21 226 33 185 110 12	5125 4711 4900 4038 3896 4188 5240 48708	23 11 16 9 23 19 23 40 33	76.753 6.97 6.97 6.97 6.98 6.98 6.98 6.98 6.98 6.98
	1123 1145 1156 1178 1190	457 447 1566 661 518	26 27 18 11 24 38 46 51 39	19 27 26 25 129 16 14 8 11	2	1 1 2 1 1 1 1 1	45 54 437 155 558 57 498	10 13 6 3 4 4 5 2 8 5	1	454 446 153 154 559 507	454 544 446 1514 558 574 27	213931 21	3 4 9 4 1 4 4 8 4 9 2 3 2 0	177 224 225 125 137 108	4 0.1.1 3 9.70 3 1.68 2 9.43 4 6 1.3 4 9.25 4 0.80 4 9.62	20 22 13 10 20 36 41 46 31	5.4.6 5.4.6 5.0.0 5.1.6 5.9.0 6.8.0 6.8.0
14 to 1	2234567890 222222222	7822922546 54665464	241 5431 403 443 1181	137 178 1129 177 260 3465	1	1 2 1	37 671 67 67 67 67 67 67 67 67 67 67 67 67 67	3 4 3 21 3 15 8 31 16	1 1 3 1 10 2 12 7	378 549 600 554 646	3651 651 679 455 4646	2 2415555 5	28 50 42 34 58 51 45 42 63 43	11 1212242	55.76 45.06 53.62 46.27 45.96 45.06 35.1.68 30.1.7 28.00	1405 32610 421359	7.1.2 7.0.8 7.5.4 5.3.3 5.3.3 5.3.3 4.4.3 3.9.9 4.4.4
	31 32 37 38 39	5 3 8 0 8 4 5 6 2 6	31 27 34 19 6	2 2 5 1 4 8 3 7 2 0		2 2	52 77 81 55 25	22 43 42 23 6	2 27 22 13	53 78 82 56 26	52 71 79 55 26	10 13 5	41 77 77 53 20	22 49 48 36 20	3 4.5 0 3 1 1 4 2 6.8 7 3 3.8 8 3 6.3 5	23 24 25 13 6	5.5 3.0 4.3 4.4 5.1
5 ~ 3	1 2 3 4 5 5 7 8 9 1 0	74 50 58 424 74 1069 48 58	328 404 244 435 511 10 36	49 15 16 24 49 3 49 1,1 9	4 2 4 1 6	23323	73 47 54 41 74 107 69 19 47 58	10 6 6 7 25 18	1	72 477 55407 1055 1947 49	72 47 52 40 673 1035 19 47 49	1 1 3 1	25 114 6	38555586900 1100	4 9.0 2 5 12.8 0 3 9.9 4 4 11.3 4 3 9.3 3 4 3 5.3 0 4 7.4 0	24195750 22195750 2310 330	44775984455 6665544455
	11114567890	417 616 5517 8917 7767	30 33 47 38 655 70 16 54 44	839 169 169 1155 117	1 4 6 5	3 5 2 1 4	347 592 590 781 277 65	4 5 7 7 3 1	1 2	38 466 59 78 276 1	38 46 54 589 73 84 19 70	1 2 1 2 1 4	28 53 23 34 2	7 13 16 27 17 13 19 18	5 6.8 5 4 9.3 0 5 3.5 6 4 6.5 1 4 9 3.5 3 7 0.0 0 4 8.4 7 3 9 1	2569924572446 3244572446	9807295094 66665
, s	21 23 24 25 26	54 63 38 26 30	35 50 29 20 17	13 13 8 6	6 1	4	5 4 62 3 7 2 5 2 9	1 4	1 3	48 63 37 26 26	48 62 36 25 25	2	1 33 21 19 5	11 13 8 6 8	4 5.7 2 5 5.4 6 5 6.5 0 5 8.0 0 4 5.1 2	46 26 17	6.1 7.2 7.7 7.9 7.0
5 - 4	123456780	26 24 32 26 35 26 75	17 18 22 19 24 19 55	9 6 5 11 4 12	1 1	4 1 2 1	264 264 265 2667 2677	1 4 2 2	4	6488453 22233 232 4232 4232 4232	2644 2274 2353 265 42	1	2 4 4	9 5 5 6 1 4 1 2 9	61.44 61.60 57.20 47.00 51.20 50.75	15 19 13 17 15	9.1 9.5 8.8 8.3 7.6 8.0
	10 11 13 14	43 49 46 35 62	32 34 25 31 47	10 14 20 4 12	1	1 2	43 49 44 32 61	6 11 6 7	1	4 8 4 8 3 5 5 9	48 43 33 59	1	26	15	3 9.0 0 3 9.4 7 4 3.2 5 5 0.6 3	26 17 24	5.8 6.2 6.1 6.9

Table 3.-CHARACTERISTICS OF HOUSING FOR CENSUS TRACTS, BY BLOCKS: 1950-Con.

		A	ll dwelling an	units by o	ccupancy		by co	welling u ndition a ing facil	ınd .	Occ	cupied dwel	ling uni	its		ct monthly rent ¹	Value ² of or unit st	ne-dwelling- ructures
Census tract	Block	Total	Owner occupied	Renter occupied	Vacant non- seasonal not dilap., for rent or sale	and non-	Number reporting	No private bath or dilap.	No running water or dilap.	Total	Persons room Number reporting		Occupied by non- white	Number reporting	Average monthly rent (dollars)	Number reporting	Average value (dollars)
15 - 4	156 1790 222 234 25	58205476164 56667	452386111982 233486111982	877 156 222 1660	118 232111	1222 11511	5866537 664455667	8 13 7 5	1 3 2 6 1	1903233542 5766445567	5790 6621 452 5567	1 2 8 1 4 4	2370435305 2323221243	7625640578 211122111	477.5360 477.53600 552.50000 41.80.5 40.5 40.5	43182 43382 4248 4218 3344	78255751167 82567551667 85590965927 44855 44855
	267 289 331 333 355 355	4653359 1319164675548	38 34 19 63 30 31 39 38 18	20 10 15 53 30 14 17 28	1 2 1 1	1 1 1 1	46 54 134 116 453 547	6 10 1 9 24 11 5 10 8 21	2 1 1 2 6 2	44 54 134 1160 555 46	44 54 12 34 113 64 54 46	3 8 4 5 2 3	9454190581 2833333	5005284668	4 6.4 0 3 7.3 0 3 1.3 0 4 4 7.7 1 4 7 2.3 7 4 6.3 7 4 5.1 4	35 23 10 43 20 20 32 32	5.847 6.550 6.267 6.270 6.305 5.365 5.503 5.150
	36 37 38 39 40 41	34 57 65 72 39 41	24 38 30 23 22 24	9 17 28 38 11 12	1 5 9 4 4	1 2 2 2 2 1	34 56 65 72 39 39	3 14 7	5 3	33 55 58 61 33 36	33 55 57 60 33 36	2 5 3 1	2 4 3 5 1 1 6	9 16 30 44 13 14	5.5.00 4.0.37 4.4.60 5.2.36 4.4.30 4.9.50	229 216 114 11	5,063 4,244 2,923 6,293 8,300 9,454
15 - 5	124567890111	28 54 67 681 611 1377 86	49 34 61 34 60 44 32 17 34	77 18 5 33 1 16 103 50	1 2 1 1 1 1	1 1 1	113 54 667 6601 1368	3 1 2	1	126 52 667 667 665 1367 85	125 566619 1377 85.	1 1 1	1	72 18 49 14 99 48	5 5.4 4 8 3.7 7 1 4 0.0 0 7 6.4 8 7 1.9 2 4 9.3 1 5 0.2 6	096976038 3858588 1	11170 9689 9000 97245 8730 12453 14333 9583
	12	3 9	3	3 6			3 9	1	1	3 9	3 9	1				3	8.000
15 - 6	12345679011	62 119 69 66 18 40 36 18 20	38 72 47 48 23 5 4 11 9	24 40 21 40 41 13 36 4 9	2 1	7 1 1	62 117 699 668 180 318	1 1 5 16 3	2	622 1 688 8 64 1 8 4 0 3 1 8 2 0	61178386833186489	2 4 1 1	1	237 21 400 400 102 24 8	4 3.8.9.0 4 9.9.9.2 4 6 7.8.0 4 7 7.6.8 5 7 8.9.1 5 7 7.1	188977 1536	6,00 5 6,69 7 6,80 7 6,78 5 17,3 3 3 11,50 0 13,00 0
	12 13 14 15 16 17 18 22 22	21 29 78 21 23 51 25 11 25 15 65	7 16 5 5 7 8 35 23	14 13 65 16 16 10 15 16 38	7 1 3	1	2035 759 2150 2030 2030 2030 2030	1 1 1 3	1	219 70 213 61 236 103 51	16996912360 236012561	1 1 2		11611 1113	531 5344 538493 558693 55650 55657 6270.58	3 10 22 3 3 13 13	13.666 13.100 11.833 6286 4315
	234567899012 2222233333	68 42 26 27 51 25 73 53	26 25 5 19 30 19 36 45 55	42 16 17 8 2 10 46 36 51	2	1 1 1	642675 2251 249 109	22863	8	68 41 22 27 50 27 203 73 106	681 641 2275 2031 2275 106	3 1 1 1 2 1		4134720458 10458 10458 10458	43.51 48.92 54.07 50.28 46.90 37.00 42.34 46.82 41.76	1073 1 151 7 189 140 31	5.38 5 4.56 1 5.47 0
	3345 33567 3367 3390 442	191 76 72 78 38 51 47 39	95 42 32 36 11 2 19 4 32 30	91 336 45 24 3 11 14	2 4 3 4 1	3 132 1 11	188 74 71 77 38 51 47 39	4 2 1 2 2 1 0 7 1 1 4 2	4 3 1	1 8 6 2 8 7 1 5 5 5 3 6 6 6 4 3 8	1 8 3 2 8 7 3 5 5 3 6 6 6 3 8 4 5 8	33 31 55	1	5 5 9 6 8 4 3 0 2 3 7 1 1 7 1 1 7	4 1.7 5 5 0.5 1 4 0.7 2 4 8.6 2 5 7.0 0 4 4.3 0 4 2.2 3 4 6.4 7	552 166 161 153 266	5.398 6.740 5.629 6.187 11.23 13.33 7.687 8.78
	4 3 4 4 4 5 4 7 4 8	10 47 10 53 60	3 4 8 3 6 3 7	3 13 2 15 22	2 1		10 47 10 53 60	1 5		10 47 10 51 59	10 47 10 51 59	1		1 7 1 3 1 3 1 5 2 2	3 3.3 3 3 7.3 0 4 8.6 6 4 4.0 4	28 7 23 23	5.83 6.12 7.71 7.19 6.90

BALTIMORE, MD.

Table 3.—CHARACTERISTICS OF HOUSING FOR CENSUS TRACTS, BY BLOCKS: 1950—Con.

			l dwelling 1				All dw	relling un ndition a ing facilit	its nd		upied dwel				t monthly		e-dwelling- ructures
Census tract	Block	Total	Owner occupied	Renter occupied	Vacant non- seasonal not dilap., for rent or sale	Other vacant and non- resident	Number reporting	No private bath or dilap.	No running water or dilap.	Total	Persons room Number reporting		Occupied by non- white	Number reporting	Average monthly rent (dollars)	Number reporting	Average value (dollars)
15 - 6	490123555555555555555555555555555555555555	41 24 57 84	26 14 45 55	1 4 6 11 25	1 1 1 3	3	41 24 57 82	1 22 3	1	40 20 56 80	4 0 2 0 5 6 7 9	1.	1	14 7 11 23	4 8.1 4 3 5.2 8 4 5.4 5 4 0.4 3	18 10 41 44	6488 6220 6119 5479
	55 55 57 55 55 50 60	1 16 15 30 14	13 12 12 6	2 3 18 6	1 2		15 15 30 13			15 15 30 12 25	15 15 30 12			2 3 16 7	4 2.3 3 5 2.5 6 4 6.4 2 4 6.6 2	12 11 2 1	5.833 5.837 7.391
15 - 7A	2345567890 10	510 330 178 289 456	19 14 15 10 15 15 29 39 39	29 175 157 113 133 517 3	1 1 1 1 1 1	2 2	4900 336899 153642	2 3	1	48 31 30 17 26 29 48 1436 42	47 300 166 28 48 142 45		1	27 16 14 69 12 13 49 23	6096 84.75 71.42 80.33 41.85 41.25 46.53 57.44	11 8 5 7 27 57 37	19.555 22.000 25.000 16.900 15.714 10.277 12.012 9.1315
	11 12 13 14 15 16 17 18	4 2 5 0 5 9 6 6 4 3 7 3 2	3 5 5 4 5 0 9 7 3 2 3 2 3 2 3 2 3 3 2 3 3 2 3 3 2 3 3 2 3	12 14 21 11 9 7	3 3	3 2 1	5 0 5 9 6 5 4 2	4 3 6 1 3	1.	4 7 5 9 6 1 4 0 4 6 3 9	47 59 61 40		2	12 14 23 13 7 6	9 2.9 1 4 6.6 9 5 6.6 9 6 1.7 1 5 2.5 0	33 22 17 28	8.204 9.409 8.763 7.900 9.428 9.977
15 - 7B	123345567890 10	3 0 6 5 1 6 5 1 7 4 2 2 4 3 3 6	52 51 68 47 17 30 28	117	3	1 2 2	61 65 91 84 54 52	6 2		61 65 87 49 50 31	61 65 88 87 49 50 39		1	101 8 13 21 38 31 19 12 7	4 3.0 0 3 6.7 5 6 2.8 5	5 45 41 7 54 29 3 7 14 5 22 22	10242 9004 8520 115857 86836 11235 7833
	11 12 13 14 15 16	4 3 7 4 4 7 4 2 2 3 4 1	3 3 5 4 2 5 2 5 7	10 19 22 15		1 2	4 2 7 3 4 6	2 5 7 1	7	7.2	45		3	10 19 22 14 16 31	4 6.4 4 8.0 4 9.9 5 0.3	2 47 9 18 2 17 7 2	10,200 14,797 6,861 15,852
15 - 8A	1 2 3 4 5 6 7 8 9	4 5 6 8 3 7 4 6 3 8 2 9	27 27 28 28 28 28 28 28 28 28 28 28 28 28 28	16 42 29 18 29	1 1 1 1 1 1 1 1 1 1 1 1 1 1 1 1 1 1 1 1	1 2	1 0 4 4 4 4 4 5 7 4 4 1 1 3 2 5 5 1 1 1 3 2 5 5 5 1 1 1 1 2 3 5 5 5 1 1 1 1 1 1 1 1 1 1 1 1 1 1 1 1	2 1		11.446534443323	4 1 4 2 6 6 6 6 6 6 6 6 6 6 6 6 6 6 6 6 6 6	55	1	1 101 142 21 22 20 20	69.0 67.9 58.6 73.9 64.1 68.1 68.0	0 11 4 11 4 17 0 6 7 2 0 7 5 3	14.227 12.352 17.833 20.571 14.333 16.500
	1123 143 145 171 189 201	2 2 2 4 4 9 2 3 3 7 1 5 1 5 1 5 1 5 1 5 1 5 1 5 1 5 1 5 1	5 1 6 1 5 1 5 1 5 1 5 1 5 1 5 1 5 1 5 1	1 1 1 1 1 1 1 1 1 1 1 1 1 1 1 1 1 1 1	5 1		2 5 4 4 5 4 5 5 5 5 5 5 5 5 5 5 5 5 5 5	1 1 1 3 3 1 2 9	L	2244233712	8 28 4 4 8 4 8 2 8 3 1 3 1 7 8 1	3 4 3 5 1 0 8		1 1 1 1 1 1 1 1 1 1 1 1 1 1 1 1 1 1 1	61.2 68.4 64.0 56.3 64.6 71.9 7 55.4	0 5 6 5 4 11 3 4 5 2 4 0 4 2 8	16.666 17.800 20.363 16.500 20.111 16.250 16.750 18.000 20.000
	200000000000000000000000000000000000000		4 1 3 1 5 1 3 3 7 1 9 1	3 2 3 6 6 1 1 6 6 1 1 1 1 1 1 1 1 1 1 1 1 1	7 1. 4	17	1 1 1 2 2 1	3 3 3 3 3 3 3 3 3 3 3 3 3 3 3 3 3 3 3 3	1	5 6 2 1 1 1 1 2 2	5 6 2 1 1 1 2 2 2 2 2 2	5 3 1 5 3 1 3 1 3 9			2 51.7 6 54.8 1 65.2 5 8.0 7 63.0	3 1 1 35 10 10 10 10 159	17366 11681 14442 5 15300 4 17250 12500 18142 17000
	333333333333333333333333333333333333333	2 2 4 1 1 2 5 1 1 7 1 1	0 1 6 6 6 1 5 9	8 1 6 2 3 1 9 9	2 5 3	1	1 3 1 2 1 1 1 2	9 6 5 1 4 7	3	1 1 1	0 1 1 3 6 2 2 1 8 1 5 1	4 5 2 1 7		1	2 56.3	76 00 71	7 25642 8 12437 8 13875 3 12000 11611 3 15.333

Table 3.-CHARACTERISTICS OF HOUSING FOR CENSUS TRACTS, BY BLOCKS: 1950-Con.

		A	ll dwelling an	units by o	ccupancy		All d	welling u indition a oing facil	nits and ities	Oc	cupied dwe	lling un	its		ct monthly rent ¹	Value ² of c	one-dwelling- tructures
Census tract	Block	Total	Owner	Renter	Vacant non- seasonal not	Other vacant and	Number	No private	No running water	Total	Persons	n.	Occupied by non-	Number	Average monthly	Number	Average value
			occupied	occupied	dilap., for rent or sale	non- resident	reporting	bath or dilap.	or dilap.	2000	Number reporting	or more	white	reporting	rent (dollars)	reporting	(dollars)
15 - 8A	3 9 4 0	4 5 6 3	17 40	26	1	1 3	4 5 6 3	2		4 3 6 0	4 3 6 0		1	2 5 2 0	5 9.4 0 5 2.9 5	3 4 3 2	13375
	41 42 43 44 45	9 17 20 22 12	6 9 9 10 8	3 5 11 10 4		3	8 16 20 21 12	•		9 14 20 20	1 4 2 0 2 0			2 5 10 10	5 9.4 0 5 3.8 0 5 8.8 0	2 4 5 4	13500 14400 11750
	4 6 4 7 4 8	19 21 14	9 6 8	15 5	1	1	19 17 10	1	1	12 18 21 13	12 18 18 11			10 10 3	51.66 65.10 60.00 59.00	4 5 2 4	11.875 14.100 13.750
	49 50 51 52 53	78 56 16 17	42 28 7 7	34 24 9 10	1	3	78 52 16 17	10	1	76 52 16 17	76 46 16 17	1	1	32 23 9 10	5321 5478 4933 4760	24 13 2 4	8.633 10.007 12.000
	.5 3 5 4	· 26	13 13	16 17	1		26 30			25 30	25 30			17 16	5 8.4 7 6 6.7 5	6	9.00,0
15 - 8B	1 2 3	33 12 61 74	16 4 2	1.6 7 5.6 4.6	1 7	1 3 3	33 11 57 73	1 4 5	1 4	32 11 58 64	32 10 54	_	1	16 7 52	61.06 60.14 68.82	1	1 4.225
	4 5 6 7 8	57 39 25 76	18 15 23 10 40	40 16 15 31		2	57 39 25 75	1 2 1		55 39 25 71	6 4 5 5 3 9 2 5 7 0	1		52 39 16 15	59.50 59.48 52.75 5813 52.70	10 12 3	15875 14050 11625 10833
	10	47 65	23 9	2 2 4 9	3 2 1	6	47 65	4		4 5 5 8	4 5 5 8	2	1	23	4 6.56 5 5.8 6	23 12 4	7,334 9,666 10,250
15 - 9	1 2 3	3 4 3 5 2 0 3 9	26 21 15 28	8 13 5 11	1		34 35 20	4		3 4 3 4 2 0	3 4 3 4 2 0	1	1	8 1 3 5	5 5.6 2 5 3.8 4 6 7.6 0	18 14 11	9261 11678 11045
	4 5 6 7 8	18 28 35 34	13 18 18 24	1 0 1 5 8	1	2 1	38 18 28 35 34	4 1 2 2		39 17 28 33 32	39 17 28 33 32	•		11 5 9 14	62.54 52.80 46.88 51.42	20 11 11 10	7,220 8,681 8,045 8,000
	10 11	3 3 4 7 3 9	23 36 21	1 0 1 0	1	1	33 47 39			3 3 4 6 3 7	3 3 4 6 3 6			6 10 10	5 6.0 0 5 7.6 0 5 4.5 0 5 2.0 0	22 18 26	10113 9,777 13,288
	12 13 14 16	48 23 24 134	3 4 1 6 1 8 6 7	14 7 6 60	6	1	48 23 24 134	5 4		48 23 24 127	48 23 24 127	1		12 7 6 60	4791 57.42 53.00 60.78	13 21 8 11	9,923 11,023 11,312 8,545 9,636
	17 18 19 21 22	53 85 46 4 57	28 60 38 4 46	25 24 8	1	1	5 3 8 5 4 6 4	1 3 2	1 1 2	53 84 46	53 83 46			25 24 8	57.76 50.29 56.50	18 38 31 4	10.538 8.784 9.180 9.625
	23 24 25	23 14 11	15 10 8	8 4 3	,	Τ.	56 23 14 11			56 23 14 11	56 23 14 11			9 8 4 2	5 8.5 5 6 7.3 7 6 8.0 0	37 9 7	9,927 14,055 13,000
	26 27 28 29	27 16 34 29	18 8 21 16	9 5 11 11	1 1 1	2 1 1	27 16 34 29	1 2		27 13 32 27	27 13 32 27			8 5 12 11	64.00 70.80 72.08 60.45	10 2 12 11	16.062 13.700 14.916 16.636
	30 31 32	14 9 22	13 6 15	1 3 6		1	14 9 22	2		1 4 9 2 1	1 4 9 21		: :	1 3 6	41.66 51.66	13	11.615 15.000 13.450
	33 34 35 36 37	3 9 4 1 3 1 2	19 5 7	19	1		39 13 12			. 38 13 12	38 4 13 12			19 3 7 5	50.63 63.00 76.28 78.20	11 4 4	13,227 17,000 13,750
	38 39 40 41	8 16 29 32 14	6 11 16 21 11	5 13 11			8 16 29 32			8 16 29 32	8 16 28 32			1 4 13 11	5825 6830 6436	6 8 8	13,750 13,666 13,875 16,875 16,083
	4 2 4 3 4 4	2 47	29	18			14	2		14	47			3	71.33	8	15,750
	45 47 48 49	51 16 59 48	41 12 32 21	1 0 2 2 5 2 4	2	2 3	51 16 55 45	4		5 1 1 4 5 7	51 14 54	1		17 10 3 24 24	51.82 50.70 58.33 50.08	16 33 9 21	11,306 9,130 10,444 9,647
	50 52 53 54	48 29 25 22	34 19 16 13	11 8 9 8	2	2	48 29 25 21	6		45 45 27 25 21	45 45 27 25 21			9 9 9 8	4 8.7 5 5 7.4 4 7 4.2 2 6 6.3 3 5 7.0 0	13 27 13 13	8.769 10.251 15.030 14.761 14.500
	5 5 5 6	3 1 3	22	9			31 3	1		3 <u>1</u> 3	31 3			8 2	63.75	14	16,285
15 - 10	1 2 3	59 5 17	5 0 2 1 1	9 3 5	1		59 5 16	2 1		5 9 5 1 6	59 5 16			9 3 6	56.00 43.00 55.00	41	10,236

Table 3.—CHARACTERISTICS OF HOUSING FOR CENSUS TRACTS, BY BLOCKS: 1950—Con.

		Al	l dwelling an	units by oo d tenure	cupancy		by co	velling undition a	ind	Occ	upied dwe	lling un	its		et monthly ent ¹		ne-dwelling- ructures
Census	Block				Vacant non-	Other	piumo		No		Persons				Average		
tract		Total	Owner occupied	Renter occupied	seasonal not dilap.,	vacant and non- resident	Number reporting	No private bath or dilap.	running water or dilap.	Total	Number reporting	1.51 or more	Occupied by non- white	Number reporting	monthly rent (dollars)	Number reporting	Average value (dollars)
			·				- `								:		
15 - 10	4. 5 6	1 4 2 4 3 4	5 11 17	9 10 17	3		14 24 33			1 4 2 1 3 4	1 4 21 3 4	}		9 13 16	62.88 53.30 55.00	5	14,900
	6 7 8 9	31 76 23	11 33 21	19 42 2	1		33 29 75 23			3 4 3 0 7 5 2 3	30 75 23			16 20 43 2	57.50 84.39	3 28 20	1133 1025 1117
	10 11 12	31 41 28	26 16 13	3 25 14	1 2		31 40 27			29 41 27	29 41 27			2 4 1 4	67.00 76.87 50.71	15	1120 1093 1366
	13	29	17	13	1 5	1	28			26 23 37	26 23 37			10 13 30	5 4.6 0	11 7 2	15,00 17,28
	15 16 17	100 28	11 72 25	26 23 1 25	1	5 1	37 100 28	8		9.5 2.6	95 26 57			22	5 8.7 3 6 0.5 0 4 9.4 0	5 2 2 4 2 0	9.13 9.41 14.17
	18 19 20	6 3 6 4 5 4	32 48 13	11 41 22	1 5 3	2	60 61 52	2	2	57 59 54	5 9 5 4	1		12	5 0.8 3 5 3.3 4	34	10.01 11.12
	21 22 23	40 17 81	16 11 64	6 16	1		4 0 1 6 8 0	2	2	38 17 80	38 17 79			2 4 4 1 5	61.41 51.50 58.33	50	13.66 15.00 9.23
	24 25 26	77 107 93	57 78 51	19 28 37	1 2	1 3	73 103 88	6	6	76 106 88	7 4 10 4 8 6	1		17 27 37	5 9.0 0 5 8.7 7 5 6.4 8	51 55 17	10.95 11.70 12.35
·	27 28 29	25 25 17	18 19 15	5 6 2		2	23 25 17			23 25 17	23 25 17	1		3 6 2	51.66 4416	16 15 13	12.68 10.06 9.69
	30 31 32	53 79 47	3.4 47 3.4	17 29 12	1 2 1 2	1 1	5 3 7 7 4 7	2	2	51 76 46	51 75 46	1		16 28 10	60.87 59.07 69.50	2 4 3 0 2 6	11.00 12.60 13.73
	33	45	29 14 23	14	2		32			43 34	41 33	1 1		12	4 9 3 3 6 9 3 6	18	15.03
	35 36 37	43 17 17	10 15	20			42 17 17			43 17 17	43 17 16			18 5 1	60.72 80.20	4 3 13	15.00 12.00 13.19
	38 39 40	24 39 40	18 17 22	22 18			2 4 3 7 4 0			24 39 40	23 39 40	1		2 2 1 7	4 9.5 0 5 8.0 0 5 5.9 4	16 9 16	13.68 16.71 21.35
ŧ	4 1 4 2 4 3	27 28 43	17 4 9	2 4 3 3	1	1	2 6 2 6 4 2	1 3	1	26 28 42	26 28 38		1	9 17 27	60.66 47.94 51.66	14	18.64 14.66 21.00
	4 4 4 5 4 6	31 31	16 19 5	13	2		3 0 3 1 6			29 31 6	28 31 6			1 4 1 0	6328 59.70	10 3	16.83 18.10 18.33
	47 48 49	25 31 38	7 14 15	1 16 16 20	2 1 1	2	25 30 38	1	1	23 30 35	23 30 35	1		18 15 18	63.72 62.80 56.27	1 4 3	16,00
	51 52 53	25	11	12			22			25	24		1	10	5 5.8 5	5	1240
	54	48	23	2 2	3	1	48	1	1	4 5 3	45			24	53.20	8	13.87
	5 6 5 7 5 8	4 0 2 7 2 5	19 12 14	2 0 1 4 1 0	1 1 1		4 0 2 7 2 5	1		39 26 24	39 26 24			19 14 9	5 3.6 8 5 2.6 4 5 8.5 5	9 6 11	13,00 13,50 9,81
15 - 11	1	5 1	48	3			51			51	51	-		3	48.00		9.44
	2 3 4	57 35 16	45 30 12	1 2 3 3	1 1	1	56 35 15	2	2	51 57 33 15	57 33 13			123	47.66 73.33 47.50	29	9.96 10.74 14.11
	6 8 9	12 35 21	11 26 16	1 8 4	1		12 35 21			1 2 3 4 2 0	12 34 20	:	L	1 9 5	5 7.4 4 6 7.4 0	1 0 2 2 1 3	11.20 10.65 10.07
	10 11 12	15 1 680	270	400	9	1	1.5 673			15 670	15 663		3	401	63.00 73.57	5	10,36
	13 14	5 3 5	5 29	5	1		34			. 5 3 4	5 3 4			6	4 2.3 3	5 2 2	1280
	15 16 17	3 2 4 0 3 1	19 33 27	12 6 4	1		31 39 31	1	1	31 39 31	30 39 31			13 6 4	5715 5916 5725	25	14.20 14.78 14.61
	18 19 20	38 43 27	28 33 24	9 8 3	2	1	38 43 27 25			37 41 27	37 41 27			9 9 3	7 3.1 1 7 9.8 8 5 6.6 6	2 2 2 6 2 2	19.50 15.94 16.18
	21 22	25 19	22	2 3	1		18			24 19	24			5		20 15	15,40
	23 24 25	150 108 159	30	150 52 81	5	1 1	149 108 159			150 82 153	153			147 69 86	5 6.4 2 7 6.8 6 8 2.0 5	31 70	10.0
	26 27 28	135 34 47	116 32 44	18	1 1 1	1	132 34 47			134 33 45	4 5			86	74.20	3 2 4 2	11.7 13.7 13.1 17.9
	29 30 31	49 18 30	4 4 18 28	1			49 18 29	2		49 18 29	49 18 29	1		4	57.50	43 17 29 31	17.5 17.5 18.3 17.5
	32 33 34	3 4 3 0 2 2	30	1	1		34 30 22			29 34 30 22	3 4 3 0 2 2	į.		1		28	20.7

Table 3.-CHARACTERISTICS OF HOUSING FOR CENSUS TRACTS, BY BLOCKS: 1950-Con.

		A	l dwelling an	units by od d tenure	cupancy		by co	velling un ndition a ing facili	nd	Occ	upied dwel	ling uni	ts		et monthly	Value ² of or unit st	ne-dwelling- ructures
Census tract	Block	Total	Owner occupied	Renter occupied	Vacant non- seasonal not dilap.,	Other vacant and non-	Number reporting	No private bath or	No running water or	Total	Persons room Number		Occupied by non- white	Number reporting	Average monthly rent (dollars)	Number reporting	Average value (dollars)
	i ;					resident		dilap.	dilap.	· · · · · · · · · · · · · · · · · · ·	reporting	more		-,	(donars)		
16 - 2	33 34 35 36	20- 10 73	10 2 10	3 10 8 59	2	1.	1 8 9 7 0	3 8 5 13	2 5 5	3 20 10 69	3 20 10 69	1 2 11	3 19 10 65	3 10 8 61	16.00 38.20 31.87 28.03	7 2 5	6.1.4.2 4.56.0
	37 38 39 40 42 43	68 10 66 49 124 101	2 6 11 9 12	68 8 58 37 110 84	1 1 3	1 5 2	65 10 65 45 114 100	9 41 10 67 53	30 8 47 31	68 10 64 48 119 96	67 10 59 42 116 95	7 3 12 8	68 10 64 47 119 96	68 8 58 38 107 86	25.61 32.50 35.50 38.28 36.00 35.24	2 6 1 1	8.500
16 - 3	1 2 3 4	41 59 81 35	12 17 36 20	29 42 42 42	3 1		38 52 71 33	10 23 22 8	6 13 7	41 59 78 34	41 59 73 33	1 5 5	4 0 5 9 6 7 3 2	28 42 42 13	40.92 44.35 43.16 38.84	9 14 17 12	6.388 5.250 6.441 6.083
	5 6 7 8 9 10	23 26 63 31 46 50	13 25 19	19 16 48 28 40 31	1 1	2 1	22 26 26 29 46 49	9 3 8 8 2 7 2 2	27 7 3	23 25 61 30 45 50	25 25 60 25 49	3 2 6 1 1 4	23 25 60 28 43 49	19 17 47 28 40 31	39.89 43.94 33.57 32.60 35.05 34.22	7 4 2 3 11	5.500 3.500 3.700 6.000 5.954
	11 12 13 14	25 23 31 81	6 3 6 4	18 20 23 71	1 1 6	1	25 23 31 81	15 14 21 36	8 10 1	2 4 2 3 2 9 7 5	2 4 2 3 2 9 7 5	4 4 1 11	24 23 29 74	17 20 24 76	3511 2895 4037 4506	3 1	6.666
	15 16 17 18 19 20	56 83 64 41 69 61	17 19 8 7 21 13	36 61 53 34 48 47	1 3 2	1	53 82 64 41 68 59	2 2 4 3 1 2 2 2 3 2	11 5 4 3 22	53 80 61 41 69	53 80 61 41 67 58	7 6 8 3 10 4	50 79 61 41 68 58	37 61 52 34 47 46	43.83 34.83 35.53 34.41 3734 2234	10 10 7 3 13	4.400 4.050 4.585 6.600 6.900 7.550
	21 22 23 24	66 74 58 30	28 21 13 6	35 52 43 24	3	1 2	6 6 7 3 5 8 3 0 2 0	35 27 43 10	1 16	63 73 56 30	63 73 56 30 19	3 1 8 5 3	61 71 55 30	3 4 5 2 4 3 2 4	4 6.1 4 3 5.7 6 3 6.6 9 3 4.0 8	23 11 4 6	4,86 6,27 5,85 6,28
	25 26 27 28	20 30 28 71	1 6 10 10	18 23 17 59	1	1 1 1	29 27 70	16 11 20		19 29 27 69	29 27 69	2 1 7	19 29 27 69	18 23 17 58	4511 3091 4258 4031	9 3	5.37° 6'.66
16 - 4	234567890	354304698 34656565	2351188 33535535353415	7281958 2295 128144	1	1 1 1	344383367 346555651	538843406 1388212206	1 130 241 47 54	3443 550 567 17	3333203677 5655551	216212321	199365345 545551	7 117 217 227 127 127 127	5 4.7 1 3 9.6 3 4 9.4 0 4 5.8 5 3 9.2 2 4 4.2 8 4 5.0 0 3 8.4 0 3 8.4 0	247 228 228 230 232 333	52808 5288 5288 5288 6629 5567 5567
	11 12 13	17 59 49 46	37 38	18	1		17 55 49 46	16	1 4	5 9 4 9 4 5	57 49 45	1 2	5 4 4 8 3 5	17	51.83 35.00	30	6.58 6.15 5.78
	14 15 16 17 18 19 20	9621 5941 5946 2951	2335603 4403 137	62 37 4 12 19 19 10	2 1 1	2 1	95 71 40 57 58 42 27 47	621 211 207 62 1207	53 15 3 23	90 71 39 58 59 42 28 49	90 71 39 57 59 42 28 48	10 3 3 1 6 4 3	83 62 38 45 58 40 18	55 38 12 18 19 10	47.81 47.65 56.00 52.33 43.83 44.05 41.90	18 27 33 40 28 19	5.92 6.00 5.76 6.38 6.76 5.14 5.28 5.26
	22 23 24 25 26 27	57 52 60 40 36 51	435 419 25 17	12 17 18 10 9	1 1 2 2	1	54 52 59 40 36 48	5 9 10 4 4 14	1 1	55 52 59 39 34 51	51 52 57 39 34 51	4 2 3 2 5 5	47 46 45 37 25 44	11 17 18 11 8	4 4 1 6 5 5 4 5 3 9 4 1 3 5 0 5 4 5 3 6 3 9 5 0 4 3 2 4	34 32 31 27 22 10	5.38 5.98 5.70 5.25 4.67 7.00
	28 30 31 32	56 44 92 73	20 21 34 36	32 23 55 37	2	1	50 36 92 73	1 2 5 4 2 2 3	1 2	5 2 4 4 8 9 7 3	5 0 4 2 8 9 7 3	6 2 6 1 2	3 9 5 7	32 21 56 36	4531 37.42 34.46 3713	15 17	6.60 6.45 6.10 5.83
	3 3 3 4	7 2 6 9	3 9 3 7	28	4	1 1	71 69	26	1 3	67 68	67 68	1013		31 31	3 4.7 7 4 1.5 1		5,25 5,95
16 - 5	12456789	1 28 27 54 75 14 18	16 15 35 55 7 16	10 8 13 16 7	1 2 1 2 2	1 2 5 2	27 27 51 75 14 18	8 2 10	2	26 23 48 71 14 16	26 23 46 71 14 16 43	4 1 1 1	5	10 8 12 15 7	23.30 49.00 57.58 39.86 39.71	7 17 44 5 16	4.86 9.55 9.32 6.83 8.14 6.73
	11 12 13	4 5 7 3 2 7 4 5	50 16	2310	1	1	73	5		73 26	73 26		in to	22 9	47.86 55.00 51.00	140	7.57

Table 3.—CHARACTERISTICS OF HOUSING FOR CENSUS TRACTS, BY BLOCKS: 1950—Con.

		ADIC 5.	ll dwelling				All dy by co	velling undition a	nits ind		cupied dwe				ct monthly		ne-dwelling- tructures
Census tract	Block	•			Vacant non-	Other		No	No		Persons		Ogguria-1		Average		Average
		Total	Owner occupied	Renter occupied	seasonal not dilap., for rent or sale	and non-	Number reporting	private bath or dilap.	running water or dilap.	Total	Number reporting	1,51 or more	Occupied by non- white	Number reporting	monthly rent (dollars)	Number reporting	value (dollars)
16 - 5	14 15 16	5 3 8 1 3	41 44 3	1 1 3 2	5	1	53 81	6		5 2 7 6 3	5 2 7 6 3	1	3	9 3 5	52.00 56.91	3 4 2 0	8,852 9,000 2,466
	17 18 19 20 21 23	633 735 690 651	3 3 4 2 3 3 2 9 9 9 9 4 3 2 4 3 3 2 4 3 3 4 4 3 3 4 4 3 4 4 3 3 4 4 3 4 3	28 30 13 29 11 22 27	2 2	1 1 1	32 67 45 46 60 61	1 3 12 4	1	60 72 48 40 69	58 72 45 67 40 62 59	1 2 2	14	29 30 11 27 11 21 25	4 4.89 4 4.43 7 3.09 4 6.29 5 3.45 4 6.04 4 4.44	3 16 23 27 27 28 18	8.875 11.647 8.413 8.466 6.448 6.307 7.438
	24 25 26 27 28 29 30 33 33 33	494334343434343434343434343434343434343	25906150277 22233177	170 170 155 113 16	4 1 2 1	3	41382509203 432509203	3 4 3	1	4972609303 433403	425 428 436 433 433 430 433	1 1		1418545 1157922 12	51.84 44.41 46.00 57.60 56.92 48.26 49.21 53.75	1989800650	8.833 8.728 8.588 8.527 8.920 8.910 8.373 8.350
. !	34 35 36 37	41 41 49 44	31 29 31 32	6 10 16 11	3 2 1	1 1 1	3 9 4 0 4 8 4 3	2 1 3	1	37 39 47 43	37 38 47 42			7 7 14 10	41.00 41.57 55.78 50.20	24 23 23 23	8.416 7.569 8.065 8.934
16 - 6	12356789111	38552143154 972652	2532 4203737 14706	9031108574458	2 1 1	1.	3152133023 3854972652	8 10 5 2 11 3 8 4	3 1 1	4350122154 3854972652	385500122144 972652	1 2 2 2	1	601108483557 1157	43.60 44.70 44.71 46.41 46.41 411.53 2961	2620510072 2521451	6.272 6.782 8.309 6.960 7.619 8.600 5.413 4.416
	12456789234	1981 3421 2290 390 17691	28 26 18 28 28 50 44	1193318246	2	1 2	3481690380 1760	823	2	395 345 249 1027 65	39 45 23 99 767 60	1	9	8 19 3 4 17 218 15	41.50 27.6.50 3.6.50 2.6.50 2.6.1.8 3.6.86	26 23 16 20 7 20 40 29	5,961 4,288 6,582 5,142 5,285 6,145
	2 67 80 123 3 4 5 5 6 3 5 5 6	36808597 3697 3697 3697 3697 3697 3697 3697 36	2851 252 8047 3773	1 93 93 0 4 0 2 1 2 0	2 1 1 2	.3	6 6708597925 1 54455	1 28904657	287	60 7808 3808 1557 4913	37 68 30 38 130 547 49 513	1 1 1 1		15 93 93 47 10 12 12 22	53.00 53.15 41.83 40.33 40.33 45.16 37.36	22 41 19 53 634 31 28 22	6,957 6,957 6,350 8,30 8,30 8,30 8,30 8,30 8,30 8,30 8,3
	37 38 39	15 62 73	9 44 53	6 14 19	4		15 61 73	3		15 58 72	15 58 71	1	1	5 17 19	3 6.0 0 4 6.9 4 4 2.7 8	7 33 42	5,714 7,666 7,966
16 - 7	1 2 3 4 5 6 7 8 9	3882 6364 5354 545 19	25526876265 242232425	9307596683 11113	1 1 1 1 1 1 1 1 1 1	2	3582 62335 5455 5459	2 2		3883368848 633368848 1541	3482 33362 33562 45744 18	1		9 12 20 3 5 19 14 16 19 4	43.22 55.25 50.00 51.00 48.26 45.71 518.36 47.50	15 8 34 21 26 27 21 33 14	6.433 8.5079 12.523 6.376 6.722 7.545 7.3916
	1234567 1157 1157 1190	40866709891359127	314 555 198 242 318 56	9262994435 1235	2 1	2	407 668 308 388 387 200	1 1 1 3 10	1 1 1	40666 6667 837 338 551 71	40 666 7 28 33 55 27 7	2		9172992325 1221	4 2.4 4 4 3.4 8 4 5.5 2 4 9.4 4 61.2 2 4 8.0 0 4 4.4 7 4 3.8 0	26 20 36 5 14 20 15 16 40	7.353 7.265 6.633 6.500 7.464 7.150 8.166 8.031 10.412 7.207
No.	21 22 23 24 25 26	20 6 85 51 26 13	1 4 6 9 3 5 2 3 1 0	6 15 15 3	1 3	1	2 0 8 3 5 1 2 6 1 3	5 2	5	20 6 84 50 26 10	2 0 8 3 5 0 2 6 1 0	1		65 145 1	4 5.3 3 4 7.0 0 4 7.7 8 4 5.2 0	1.0 62 30 23 9	7.800 7.291 8.076 8.969 7.388

Table 3.—CHARACTERISTICS OF HOUSING FOR CENSUS TRACTS, BY BLOCKS: 1950—Con.

		A	l dwelling an	units by oo d tenure	cupancy		by co	velling u ndition a ing facili	nd (Occ	upied dwel	ling uni	ts		ct monthly		ne-dwelling- ructures
Census tract	Block				Vacant non-	Other	-	No	No		Persons roon		000000:0-3		Average		Average
urace		Total	Owner occupied	Renter occupied	seasonal not dilap., for rent or sale	vacant and non- resident	Number reporting	private bath or dilap.	running water or dilap.	Total	Number reporting	1.51 or more	Occupied by non- white	Number reporting	monthly rent (dollars)	Number reporting	value (dollars)
16 - 7	9012345678 2333333333333333333333333333333333333	7 0 1 1 4 4 5 2 2 2 4 4 3 3 3 8 4 2 2 0 4 0	0359089805 4213321563	8765543415 1215	1 1 1	1	99993221978 3336638	2 2 3 10 4	1 2 1 1	8014522210 5524333874	4014521906 5243337773	1	1	8765542315 22 121	4635 7470 4000 5100 4750 4483 44172 5480	231054431312324532	7.826 8.150 6.820 7.329 6.791 5.730 7.575 6.171
	390123445678	49 84 77 27 34 74 184 88 79 48	37 62 50 1 27 48 117 66 62 38	117766688170 222211	1 6 1	3	44172770756756744	11 11 2 10 24 22 2	9 2 1	4837 2773 7773 178798	423672 772330 17766746	22 21 11 1	6	1046546077 25221	5 6.00 4 1.4 1 7 5 4.00 4 5 7.00 4 5 7.03 4 5 7.35 4 2 7.5 5 3 8	2451896502 227553	6,340 7,039 6,780 6,303 8,137 7,389 6,028 6,400 6,687
16 - 8	23561234556	5 8 4 3 5 1 3 4 7 4 6 7 7 2 3 3 3	335 2 9 37 36 67 19	151 2 4 10 9 10 4 21	95	3 3 1	5 8 4 3 5 5 3 7 4 6 6 7 7 3 2 3 2	6 1 5	5 1 5	486 32 137 45 77 23 30	486 32 13 47 44 77 23 30	2 1 2 1 1	1 2	151 2 4 9 8 10 43	7 0.0 3 5 7.5 0 4 9.4 4 5 0.5 0 6 0.5 0 5 2.5 0 5 4.8 2	303 2 6 33 29 60 17	9,299 7,083 7,257 9,127 9,127 9,952
	1890123456 2222	19 133 145 477 477 506	15 10 20 11 67 41 43 41 41 74	4 3 13 3 17 6 4 5 8 11	1 1 1	1	183 331 185 477 477 485	4 2 2		1933 1847 477 4695	193 314 447 477 468 84	1 6	•	1 2 1 2 1 4 6 4 6 8 1 0	57.50 50.33 60.07 42.83 40.00 44.00 47.75 56.60	97 129 515 335 335 37	9.611 13.285 9.875 9.777 9.186 9.836 10.043 10.406 10.406
	278990 33333355 3556	133 133 14 25 15 83 47 47 119	10 20 8 11 24 10 74 44 37 96	3352149102 122	1 2 1	1	1333 1145 1255 847 469	1 2 1	1	1333 133 125 143 457 118	133333 135 125 143 457 118	1 1	1	3552 149 38 82	35.00 51.33 61.60 48.75 47.44 56.66 47.87 52.63	8 1 4 7 2 2 7 6 8 4 1 3 4 7 8	11,000 112,333 112,285 114,77 9,155 9,156 8,100
	37 38 39 40 46 47 48 49 50	130 102 64 25 65 44 33 43 51	90 76 56 24 54 39 18 30 35 22	37 24 6 1 9 5 14 13 16	1 1 1	2 2 1 1 1	122 102 64 25 64 32 42 49 32	5 4 4 2 6	3 2	127 100 625 63 44 32 43 51 32	125 99 62 25 63 44 32 43 48 32	1		37151854339	49.48 50.47 51.40 57.75 45.00 48.00 42.84 40.84 39.66	5003922243 12243	7.86 5 7.48 5 7.38 8 7.23 0 7.41 2 7.89 6 8.77 2 8.58 1
	55555555566	28 7331 734 349 5713	23334227 2176225028	5 26 10 4 10 3 9 14 5	1 1 2 1 5		2893317329513	2 2 1	1	28 69 32 1 7 31 8 5 66 3	288217289 318962	1		24 24 11 3 1 11 3 8 16 5	4 0.7 5 5 3.5 8 4 6.8 1 4 3.3 3 6 2.5 4 4 8.3 3 5 7.5 0 5 4.4 3 5 0.4 0	18 30 15 15 6 15 7 42 41 7	8.333 10.113 9.573 8.506 11.714 12.696 12.506
17 - 1	123456789910	1 1 3 3 4 4 3 6 9 8 2 1 3 5 2 5 5 3	7 2 10 3 9 3 6 2	10324497653479	2 1	1 2 1 1 2	1095 3304 3335 2488 27	625783564223332	4 4 1 0 2 3 5 5 4 1 9 2 2 2 2 2	113324269193	109 330 14 30 549 47 493	1122325	326 29 51 47	1 0 3 1 2 2 1 4 4 7 4 8 6 4 6 6 9 4 6 9	3 4 2 3 2 5 9 0 2 7 3 1 2 9 0 7 2 7 6 2 2 7 2 9 3 7 0 3 2 7 9 0 3 0 8 2	4 1 9 2 8 2 3 8 4	3.20 (6.84 (11.11 (6.66 (4.52 (
	11 12 13 14	36 79 54 89	5 3 5 14	31 71 49 75	2	3	26 75 52 89	2 0 5 6 4 0 6 4	17 40 26 36	36 74 54 89	36 74 54 89	3 1 4 5 5	5 4	27 71 49 74	32.74 30.74 23.95 23.16	4 2 3 14	2.85 3.73 2.87

Table 3.—CHARACTERISTICS OF HOUSING FOR CENSUS TRACTS, BY BLOCKS: 1950—Con.

		A	ll dwelling an	units by o	ccupancy		by co	velling un ndition a ing facili	ind	Occ	cupied dwe	lling un	its		ct monthly rent ¹		ne-dwelling- tructures
Census tract	Block	Total	Owner occupied	Renter occupied	Vacant non- seasonal not dilap., for rent or sale	and non-	Number reporting	No private bath or dilap.	No running water or dilap.	Total	Persons room Number reporting		Occupied by non- white	Number reporting	Average monthly rent (dollars)	Number reporting	Average value (dollars)
17 - 1	5678912345 11111222345	716 488 483 681 7446	3139850 10486	6731949 64334 56634 1	1 2 2 2	12 2 1 3 2	71435138 4456639 14	9980827390 2424222 1	30 30 15 15 115 4	70 14 44 48 42 67 68 141 46	70 14 44 47 42 64 666 140	10 22 14 10 8 4 21	412651367 44576714 2444	611083700227 66337	369.07 297.72 237.10 203.31 31.90 407.42 407.2	1 2 4 6 3 4 2 7 4	775 6,566 8,633 4,450 3,742 5,250
	2678291	26 32 9 16	3 10 2 3	20 21 4 10	1	2 1 2 3	25 31 8 14	10 16 2 4		23 31 6 13	23 31 6 13	4 4 1 1	7 3 2	20 21 5 7	39.80 36.76 34.60 43.00	1 4 1	5.625
17 - 2	1234567890	577649 557360 521260 47	146 1122 129 242	420357 5370 443 10916 42	1 1	2 1 1 3 2	53628158294 5111144	5901940568 12326558	1 16 21 1 36 37	53649262304 1124	5566381590002 112242	25325347	536371 5371 558 1108 144	19279966662 4253439814	301.50 303.50 30	113 6 2 6 11 13 4	5,609 5,233 5,683 4,583 4,936 5,938 5,800
	1234567890	38 267 371 677 600 1233 42	4 3 8 16 11 12 12	34382306537 28331	1 1 1	1 1	38641 3365557 6557 11223	27 12 83 51 14 72 13	13 18 35 116 39 1	386631677659312241	38 331 66 753 118 23	2 3 2 1 3 6 4	375 335 36664 11240	342 227 2246 552 1040 30	3 5.58 3 1.37 0 3 1.50 4 1.56 4 1.63 4 2 6.30 3 3.20	3 2 5 7 8 8 7 7	3,433 4,600 5,471 6,087 5,750 9,614 3,185 4,837
	2234556789 22222222	141 71 58 30 36 118 105 14	3375912 12022	105 52 20 35 105 94 116	2	1 3 1 1 1	119 666 57 29 36 110 103 14 8	24 26 32 14 23 47 70 45	12 17 7 12 14 16 2	138 57 29 36 117 104 138	137 66 57 29 36 113 103 138	10 3 4 2 3 8 6	137 68 57 29 35 115 103 18	102 49 52 20 34 103 91 12	31.38 31.69 32.25 32.47 31.57 32.45 22.45 32.45 32.45 32.46	23 10 4 9 10 10 2	4,595 5,920 3,950 4,000 3,850
17 - 3	1234567890	851 663 1043 533 595	8 17 27 17 51 2 4 8 1 5 2	773764739442572	2 4	1.	81068 9568 8603 8603 591	36 28 14 8 10 15	18 13 2 2 10 12 18	89643832395 5955 595	82 88 47 28 783 48 57 94	85 1 1 1 3 7 6	85 63 43 97 61 52 59	760 700 163 343 343 54	3118 33.626 44.76 31.25 43.97 48.81 34.04 34.88 37.50	5 6 3 1 4 19 7	4.500 6.366 7.500 4.625 7.084 14.142 7.500 6.116
	112 13 145 157 1189 20	552867855263784574791	4263347391	51 49 48 23 344 37 437 79		1 1 1 1	54446652 544500	32620916110	212737550553 253	551 554 237 444 468 71	5025575 503575 444771	2242253437	51 546 368 435 450	50 49 48 23 34 43 36 41 71	27.72 33.69 33.75 35.73 24.94 27.94 26.91 28.32 24.12	4 2 3 3 3 3 3 6 5 1	4.1 2 5 4.5 0 0 2.3 3 3 2.7 0 0 2.6 6 6 3.9 0 0
	21 22 23 24	3 9 4 5 6 4 6 3	5 3 3 6	3 4 4 2 6 0 5 7		1	35 28 33 59	26 26 29 39	23 19 21 29	3 9 4 5 6 3 6 3	38 45 61 61	3 3 10 6	51	3 3 4 0 5 8 4 9	2 4.60 2 4.57 2 4.13 2 7.73	2 2 4	6.65(
8 - 1	1 2 3 4 5 6 7 8 9	9670786918	9622315139	9548451657 3541255214	2	1 3 1 2 2 3	471 855 227 654 289 48	6722 122 58150 15	1 2 7 1 5 10 11 7	8160766678 522655215	8860755669 47522655214	1 2 3 2 4 7 4 1 1	8 0 5 6 1 8 2 6 6 6 5 4 2 7 1 6	35207 417244 549 25124 41	3387,52 406,5,52 406,5,52 406,5,52 405,52 405,68 206,85 206,85	6 2 2 7 1 2 6 3 1	5,500 5,011 2,814 1,360 2,531
	11 12 13	15 31 31	1 3 5	1 4 2 8 2 6			12 31 30	8 2 4 1 5	2 8 12	15 31 31	15 30 30	2		1 4 2 8 2 6	28.78 2610 25.07		2.93

Table 3.—CHARACTERISTICS OF HOUSING FOR CENSUS TRACTS, BY BLOCKS: 1950—Con.

		Al	ll dwelling an	units by o	cupancy		by co	velling us ndition a ing facili	nd	Occ	upied dwel	ling uni	ts		ct monthly rent ¹		ne-dwelling- ructures
Census tract	Block	Total	Owner occupied	Renter occupied	Vacant non- seasonal not dilap.,	and non-	Number reporting	No private bath or dilap.	No running water or	Total	Persons room Number		Occupied by non- white	Number reporting	Average monthly rent (dollars)	Number reporting	Average value (dollars)
18 - 1	1 4 1 5	297 136	5	296 127	for rent or sale	4	297	101	dilap.	296 132	2 9 5 1 2 9	1 2 1 0	295 131	297 124	29.21 27.03	4	2.750
	16 17 18 19 20 21 22 23	88 19 105 125 177 525	15 1 8 17 19 6	71 14 8 17 103 154 46 22	1	1 1 4 4	79 17 25 118 176 52 25	53 4 5 15 109 147 50 21	20 3 3 81 118 48 18	86 199 280 1778 1584	84 19 25 119 172 52	9 1 1 17 33 6	80 19 25 110 162 51 23	68 13 8 17 102 149 46 22	27.01 42.23 30.87 23.00 33.40 34.07 31.47 28.59	10 4 7 7 6 4	2.880 3.525 2.500 4.871 4.250 4.525
•	2 4 2 5 2 6	15 33 147	3 2 16	12 28 115	2 1 2	1 4	15 33 146	11 14 67	11 2 21	15 30 131	14 30 128	2 12	5 11 40	12 29 124	35.50 21.75 28.49	6	3,250
18 - 2	1234567891	9599 55645721116	306 155 170 129 196	612 44 44 352 730 419	3	1 1 1	8699821 54821 102506	265 19 111 24 1662	121564 345	91899 5564578 103545	856 556 444 697 495	7 4 2 4 9 4 2 3 4 3	8 9 5 5 7 6 1 4 4 6 6 1 0 8 3 1 5 0 4 2	599 40 40 347 725 40	39.35 34.92 33.42 33.44 32.19 43.01 37.22 30.17	15 11 9 7 1 1 13	5.933 6.045 6.744 7.071 7.269 5.900 2.875
	123 144 156 117 189 201	47 16 62 6 80 17 63 18 24 14	6 4 12 23 13 15 11 1	40 11 50 56 58 17 23 13	1 1		47 16 59 6 78 17 57 18 24 14	24 9 28 4 29 26 9 17	9 2 3 2 17 11	46 152 66 79 17 68 24 14	46 15 58 6 76 17 60 18 24 14	1 7 14 7 1 2	4 4 1 4 6 2 7 9 1 7 6 0 1 7 2 4 1 4	3 9 4 7 5 4 5 4 1 6 2 2 1 3	2 2.6 4 3 4.6 6 2 8.8 2 3 1.7 4 4 3.2 5 2 8.9 4 2 7.7 5 2 7.4 0 2 8.8 4	429 192 112 111 1	4,050 4,344 5,784 5,000
	2567890123 222233333	18 50 30 65 314 22 27 128	2 11 7 1 3 2 1 3 18	16 39 23 63 31 11 21 24 109	1	1	18 479 653 1422 27 125	1422 122 217 115 164	191 83 116 76	18 50 30 64 33 13 22 27 127	1800 530 6331 225 125	2 6 2 7 7 2 2	18 50 29 11 31 21 26 125	1673 23 399 1184 105	20.56 23.78 24.17 37.12 35.03 43.45 29.66 27.70 27.46	2 8 7 1	3,312 3,014 3,336
	34 35 36 37 39 40	139 99 25 19 18 45	125 152 433 4	121 78 13 11 13 38	3 1 4 4 2	3 5 6	138 99 23 17 17 44	93 74 17 8 10 22	60 61 11 8 9 15	133 93 15 15 42	131 93 14 14 15 42	23 10 2 1 2 4		122 79 11 113 38	28.93 29.62 34.00 35.63 3.007 34.13	4 8 1	8.500 3.687
18 - 3	1 2 3	3 1 8 1	12	17		2	31 8	10	4 6	29	2,9	3	2	17	4111	. 3	5,500
	4 5 6 7 8 9 10	17 13 31 9 60 57	7 5 2 1 10 4 3	8 8 27 6 47 51 30	1 2	2 2 1 3	17 13 28 8 58 56 36	10 23 6 39 33 18	4 3 21 6 31 5	15 13 29 7 57 55 33	14 12 29 7 57 55 33	5 1 9 4 3	1 19 6 11 10	8 8 26 45 53 29	30.62 52.87 27.61 24.00 25.66 27.88 36.58	. 3	4,900 3,333 2,900 3,000
	11 12 13 14 15 17 18 19 20	284499 4439 4439 44533 44533	726912214277	0 1 1 1 2 7 3 2 8 7 1 2 7 3 3 4 5	1121	1 2 2 1 1	8499842522 243344522	159 108 88 86 25 34 15	10 16 9 5 32 22 1 31 13	2737 437 437 334 445 22	27 437 47 38 445 451 22	6 2 1 4 1 4 5 2	10 10 6 6 4	2122296 233296 12632 12632 15	27.61 3637 2887 371.63 18.00 25.26 24.51 26.53	4 8 2 12 18 22 11 21	1,200 4,937 4,333 4,250 4,581 3,433 2,145 2,858 2,783
	2234 234 225 227 289 331	21 33 33 34 28 88 44 48	2 11 11 14 10 10 24 25 15	1851808 31808 1688 332	1 1 3 2	1 9 1	1331 3488 32879 144	829 431 111 5763	3 14 13 20 20 8 41 6	20629 3294888437 147	19 36 31 8 347 28 83 123	3 2 1 7 3	9 5 1 7 4	19328 2895 1181699	2426 2686 2190 3062 2903 2013 2538 2661 2489	6 7 3 6 3 5 5	3,633 4,400 4,500 3,666 3,666 4,700 5,166
17.4	3 2 3 3 3 4 3 5	10 21 37 34	4 6 7 10	6 14 29 23	1	1	10 21 37 34	3, 14 23 20	1 13 7 2	10 20 36 33	10 20 36 33	3 2 1	7		3216 2128 35.72 32.52	6 5	4,666 3,23 3,800 3,000

Table 3.—CHARACTERISTICS OF HOUSING FOR CENSUS TRACTS, BY BLOCKS: 1950—Con.

		A	ll dwelling	units by o	cupancy		by co	welling undition a	nd	Oc	cupied dwe	lling un	its		ct monthly rent ¹		ne-dwellin tructures
Census tract	Block	Total	Owner occupied	Renter occupied	Vacant non- seasonal not dilap., for rent or sale	Other vacant and non- resident	Number	No private bath or dilap.	No running water or dilap.	Total	Persons roor Number reporting		Occupied by non- white	Number reporting	Average monthly rent (dollars)	Number reporting	Average value (dollars)
18 - 3	37890123445	4913277775 22353 2277 2275	4376121321 11121 121	21222 11143 1112	1 3	3 1 1	2910174562 22353 22242	14629961993 1 1 1 1 1 1 1 1 1 1 1 1 1 1 1 1 1 1 1	1 2 5 5 5 3 9 6 1 6	2880277664 28853 2224	488906435A	4 2 2 4 1 1 1	12	05122156339 21222 1111	2197338 297338 29348 33.890 27423 23479 24794	313 213 29 20 1119 16	2.51 3.03 3.03 3.64 3.844 3.71
	4 6 4 7 4 8 4 9	3 5 5 0 4 3 4 0	17 15 23 19	1.8 3.4 2.0 2.1	1		35 49 43 40	9 26 14 21	20 4 14	3 5 4 9 4 3 4 0	3 4 4 9 4 3 4 0	1 2 5 5	6 10	18 34 19 21	2 9.7 2 2 7.4 4 2 7.8 4 2 2.0 4	15 14 20 15	3.06 3.65 4.26 3.60
19 - 1	1 2 3 4 5 6 7 8 9 0	4434776364380 44360	13 18 8 11 7 6 17 14 8	9554807632 226534343 343	1 1	1 1 1 1	1231557000 44376357000	85 80 89 10 10 10 10	14156576	4335564270 4376364270	44224309865 535353	1116946453	44375562710 44376362710	65508935&8 8886584343	4 5.8 0 4 2.4 8 4 0.4 0 3 8.5 3 3 8.9 3 3 8.8 6 2 8.8 3 3 1.5 9	8263525217 117	6.37 6.95 29.41 53.33 7.20 6.20 4.95 4.75
	1123 1134 1166 11890	55479702092 55479752092	10 10 10 37 31 17 16 14	44689 3249 33435 499	1	1 1 1 1 1	49957491672 53572	153 184 208 246 31	6533 33 21	1468601999 5543875351	47458 43850 1982	3643553173	1468501992 5543875351	44367084309 44307084309	34170 3675 3875 2940 3872 39376 3778 37478 3933	5 4 8 6 30 29 14 11 7 3	31.10 5.65 3.9 7.15 6.44 3.55 3.33 4.66 7.00
	2234567890 2232223	2761 218 488 399 438 181	8 55 7 17 15 4 8 6 12	190 116 400 245 342 68	1	1 1 1	2759 443 5379 427 70	111969028 22028 1836	11 96 17 17	251277992880 453 4180	27512245379188 4188	822475 226	27400 1200 4559 4280 180	19956035428 13428	5116668 5018668 5050 5050 507755 507755	643595 14855	1,3,3,2,5,2,8,1,5,8 4433,5,8
	31 32 33 34	34 14 45 120	1 1 14 44	3 3 1 3 3 1 7 1	5		33 12 45 115	15 2 7 45	2 3 5	3 4 1 4 4 5 1 1 5	33 13 45 110	5 3 5 7	3 4 1 4 4 4 1 1 3	33 13 36 66	3212 4400 4319 3630	1 12 34	4.4 6.8
19 ~ 2	1234567890	941 78961 8818 564 76	9 6 4 1 10 9 11 11 17 15	8 4 5 1 7 1 8 1 7 2 6 3 7 4 5 4 6 5 6	1 4 3	4 3 2 1 1	8993955655655573	45 48 35 128 40 16 29 23	88 20 10 13 10 4	9755928886631 1876631	91 55 74 182 71 466 59 70	11 10 9 3 25 16 8 37 5	90 16 53 180 77 47 56 42	8329 559 772 535 43 54	37.59 39.5887 39.4887 240.00 25.70.638 25.760 25.773	4 1 2 1 3 4 8 7 7 9	10.8 6.5 7.0 6.4 5.4 6.8 4.7
	1123 1145 1156 1189	7.5 2.4 7.5 3.0 4.2 8.6	6 6 1 2 4	67 62 62 1112 482	6 1 2 1 1 1 1 1 1 1 1 1 1 1 1 1 1 1 1 1	1 1	74 24 7 25 25 29 40 79 92	40 15 9 13 26 46 52	16 5 24 8 37 19	683 7 240 3 2 412 87	6227 2301 411 87	132 119 125 1516	4637 1802 302 372 42	6776361226 4886	31.55 31.64 27.33 39.86 37.73 37.73 32.79 34.19	5 5 1 4	6.2 4.8 6.1 5.8
	20 3456789012 222223333	7 1 38 109 768 1183 68 74 69	56 6 54611321156	822 6 80552 551 41	61 4 2511 52	3 2 1 3 4 1 4 3	51 71 38 109 768 118 64 73 62	35 18 76 73 97 42 26 42 38	199 323 696 931 92	58 66 304 1033 666 67	53 66 334 103 626 655 67	5 7 3 1 4 1 8 5 6 6 1 3	1 30 79 35 46	64 64 3023 920 552 551 42	3 5 6 8 8 8 8 9 9 4 1 1 5 6 6 3 3 4 1 1 5 6 6 3 4 4 8 4 4 3 0 7 3 3	1 2 1 1 8 5 3 10 15	1.8 1.2 1.5 1.6 2.1
	33	89	12	14	1	2	29	19	2	26	26		12	1.5	2 5.4 0	11	3 .6

Table 3.—CHARACTERISTICS OF HOUSING FOR CENSUS TRACTS, BY BLOCKS: 1950—Con.

		A	ll dwelling ar	units by o	cupancy	,	by co	velling u ndition a ing facil	and	Ос	cupied dwe	lling un	its		ct monthly rent ¹		ne-dwelling- tructures
Census tract	Block	Total	Owner occupied	Renter occupied	Vacant non- seasonal not dilap., for rent or sale	Other vacant and non- resident	Number reporting	No private bath or dilap.	No running water or dilap.	Total	Persons room Number reporting		Occupied by non- white	Number reporting	Average monthly rent (dollars)	Number reporting	Average value (dollars)
19 - 3	2345678901 11	5799375100 2243945120	237 188 104 479	22420545637 147	1 9 2	1 3 4 1	4787965100 22438451200	6965490 11212 123 3	2 2 9 4	5798349006 2243844125	246 48 37 83 448 100 56	1552937 2	1 2	2300245436 2242633 14	3 9 9 9 9 9 9 9 9 9 9 9 9 9 9 9 9 9 9 9	2 112 25 132	6.400 4.191 5.800 8.166
	1156789012 11222	4973584986643	21803128898 2112222212	326335868874	2	2	497344897563 44897563	10 85 14 19 23 73	3 3 2 7 3 3	47713898668 4434485468	477938985462	33351641	4 9 6 10 2 6	32221225 12221225 12225 1	4114 3454 34996 29355 3526 3526 3526 3526 2526 2420	5 10 17 13 18 14 25 7	9.240 4.750 4.447 5.088 4.088 3.528 9.328
	3456890123 2222233333	3 2 3 7 3 7 1 3 4 8 5 5 4 8 5	19765816876 133333	1 49 49 8 6 5 1 1 1 1 1 6	2 2 1 1 1 1	1 2 1	9163702385 9239255545	8 3 3 9 1 3 1 2 7 5	1 2 3	9159792382 2238245545	9159792182 2382455182	3 1 7 1 1	1	7 38 22 98 173 116	4 0.4 2 3 4.6 6 3 9.1 2 2 4.5 0 4 7.8 8 2 7.3 3 2 6.1 9 4 7.6 3 2 6.2 9	17 121 248 127 334 333 333	291 291 291 231 314 254 314 268 314 314 314 314 314
	34 35 36 37	53 30 19 23	40 18 12 9	1 3 7 7 1 0	5	4	52 30 19 23	5 1 5	4	53 25 19 19	53 25 19 19	3		13 8 7 10	23.76 22.87 29.85 22.90	36 19 8 9	3208 2757 3825 3266
19 - 4	1 2 3 4 5 6 7 9 0 11	21156287 32843 447 340	8515214309	13539033129 2033129	1122 1	3 2 2	23156263488 32443488	6 11 8 10 4 6	1	210442 32447 423 368	21044227403 322427403	. 2 3 2 1	1	3641822104 31822104	33.46 36.34 37.75 36.03 31.77 41.04 38.00 32.00 35.25	3 41 135393	4.833 4.325 5.761 7.200 2.633 3.888 4.366
	11567 1167 1190 120 22	8122661525 8235435222	195122911389	8509860886 6188818111	1 1 1	11111	7001114411525 3544315225	24 62 17 15 9 14 8 7 4	5 3647 342	82354551505 8235435222	9911331405 7131331405	51111111	1	5740816022 212212121	39,52 41,40 40,00 33,09 22,87 36,96 31,66 30,06	7 15 18 16 7 9	5,648 4,586 4,637 3,648 3,300 3,685 6,857
	3456789012 222223333	47 487 485 331 5440 50	35 29305416 2125223	14256204094 20914	2	1 1 1	47 48 7 46 31 56 30 50	5 3 11 7 12 13 2 12	1	477 455 3057 4430 50	477 477 4435 306 4430 50	423	1	11 4 5 2 0 4 4 0 9 4 4 1 4 1 4 1 4 1 4 1 4 1 4 1 4 1 4 1	2 4.50 3 2.58 2 3.25 3 7.86 2 9.13 2 9.30 2 7.04 3 0.11 2 4.64	30 32 22 10 16 28 21 19 34	3856 3.556 3.790 3.405 3.6578 3.8578 2.970
	34567899012 335333442	1858030929 44533129	85126117609	3135313329	1 1 1	2 1 1	11 634 47 40 530 339 128	5 10 13 16 5 1	4 2 3 9 1 1	1647920928 15347920928	1647920928 43520928	1 2 1 4 1	10	39 192 114 110 113 19	26.66 26.47 23.75 29.42 23.50 29.20 26.83 31.00	8 420 230 238 153 28 17	25 37 37 37 37 37 37 37 37 37 37 37 37 37
	43 445 467 49 55 5	117 26 14 44 27 15	8 31 33 34 36 16 7	3 6 3 1 1 0 1 7 1 8	. 1		11 36 14 44 23 27 15	2 11 4 8 11 4	7 2 6 8 2	117 26 14 43 26 5	117 26 14 43 26 15	3 1 1 3	11 9 12 8	3 6 12 10 7 17 10 8	40.00 43.33 33.83 271.0 34.28 22.35 29.40 30.00	8 29 10 4 32 6 16	6.0 0 0 4.5 8 2 3.8 3 0 3.3 2 5 4.5 5 3 3.1 0 0 3.1 1 8 4.1 8 5
20 - 1	1	81	33	4 8			73	25		81	80	3	74	48	41.43	80	5,265

Table 3.—CHARACTERISTICS OF HOUSING FOR CENSUS TRACTS, BY BLOCKS: 1950—Con.

		A	ll dwelling ar	units by o	cupancy		by co	welling undition a	ind	Ос	cupied dwe	lling un	its		ct monthly rent ¹	Value ² of o	ne-dwellin g- tructures
Census tract	Block	Total	Owner occupied	Renter occupied	Vacant non- seasonal not dilap., for rent or sale	Other vacant and non-resident	Number reporting	No private bath or dilap.	No running water or dilap.	Total	Persons room Number reporting		Occupied by non- white	Number reporting	Average monthly rent (dollars)	Number reporting	Average value (dollars)
20 - 1	234556789011	1463233384 4766645344	155344553400 15435332400	4515856862 2322211 1	14 2 13112	1 22 21 1	382212333382 666453342	588 967463	1	37659209262 44344	39948209261 4344	1 4 1 2 1 2	5535581884 55324341884	25595667762 112211 1	3 63.8.5 5 63.8.5 5 63.6 6 4 12.8.8 5 12.8.8 5 12.8 6 12.8 7 12.8	105 252 333 241 221 221 319	6.248 4.7715 5.3742 6.2916 5.0731
	12 14 15 16 17 18 19 21	44467536903 76375555	345 4039 3193 426	89268425 128425 1425447	4 2	1 1 1	42 445 7643 7645 469	3 1 9 19 6 15 3 8	1	44 66 66 37 55 60 3 55 55 55 55 55 55 55 55 55 55 55 55 5	413 661 761 3756 435 543	111214113	2875246742675221	8 19 16 30 14 43 48 47	51.62 4821 5925 41.86 40.00 4910 34.92 30.77 28.91	23 139 215 221 13	5322 5322 6466 59676 6285 5897 4666
	22 23 24 25 26 27 28 29 31	883961057772	58 4 8 21 23 4 0 3 1 5 1	13277236399 113119	1 1 3 4 3 2 4	4 2 1 4 1 5 2 1 2	67876895668 57568	6 17 15 9 10 15 7	1	77758160320 77558160320 75757	77322349325 7565	3 1 3 1 3 4	17 43 19 6 1 27 3	13296216095 11315	37.05 48.34 38.50 33.90 37.56 40.33 41.36 36.40	35 30 16 18 16 30 28 22 44	5.782 6.153 6.062 4.944 4.718 5.416 4.017 5.040 5.190
	3 3 3 4	6 0 8 3	3 4 3 8	2 1 4 2	3	5	6 0 8 2	23		5 5 8 0	5 5 8 0	3	1 4	14 36	4 5.3 5 4 7.8 0	22 27	6.113 6.807
20 ~ 2	12345679011	3771542 357528 853752	1783496422017	19863438653 1 1 8 6 5 3	122 2	1 1 1 1 1	5705311851 3575285372	3 1 10 3 3	1	3565275372	5682380850 558275372	4 1 1 1	15	19660338633 1 1 1 1 3 3 3 3 3 3 3 3 3 3 3 3 3 3 3	6 4 5 0 0 4 2 2 5 3 0 0 4 6 3 0 0 4 8 5 3 8 6 6 0 0 4 8 5 0 0 0 4 5 0 0 0	1045 225 333 535 248 412	5.800 5.979 6.383 7.460 6.440 6.340 6.383
	1345 14567 118456	759550 455407 4644 24108	52 40 41 24 28 417 87	2 17 146 119 1 19 2 17	2 1 4 1	2	74840540534 105	24 11 12 11	3	73 47 55 40 46 60 23 108	71 465 540 4563 108	1 1 3 3	30	196316726 1963197	47.00 43.83 43.83 451.2 40.89 48.83 35.05	433 330 119 35 11 759	6,241 5,512 6,206 5,605 5,605 7,354
	27890133455637	18135863A8	4 2 1546 3748 3381	15 890 15 11 116	1 124321	1	5 4 3 4 8 0 9 9 7 4 2 7	5 1011 Q	3	5 7 3368 4580 497	5 23 46 20 9 7 4 9 7	1 2 2 1 1	3 4 5 2 1	12 890 156 116	3 3.5 7 3 3.6 6 4 6.5 0 4 9.0 0 4 3.9 0 4 0.9 3 4 0.5 0 4 3.3 6 4 3.8 3	28 10 6 29 32 30 29	5.000 5.385 8.320 8.166 7.041 5.590 5.440 6.311
	390 412 443 4467 448	32953382775 53382775 4315	2284562152 2283321452	9544879 612 2	1 2 1 3	1 1 1 1 1 1	30743052634 554314834	ଉଉଉଉ ଅତ୍ୟ	1 2	377222552764	31622 522 532 4332 4833	2		9 5 14 18 7 2 4 16	3 8.4 4 4 3.0 0 2 4 9 2 2 6.0 0 3 9.0 0	17 18 30 27 26 17 11 31 49	659313 59313 59313 594000 5545000 55450
	9123456789 55555555555	71922675985 7192267555	0890144674 688255433	1525630149 121119	1 2 1232	4	1215764765 7192267555	6397345 15422	6	71915774713 674713	71822674613 7555	1 1 2		1 4 0 5 4 1 9 1 6 9	4 0 5 5 5 0 0 5 2 5 0 0 5 2 5 0 0 5 3 5 9 9 6 8 5 0 0 5 3 5 2 6 6 6 6 6 6 6 6 6 6 6 6 6 6 6 6 6 6	5 5 5 5 5 5 5 5 5 5 5 5 5 5 5 5 5 5 5	5.7000 5.7000 5.7500 6.160 7.193 4.783 5.480
20 - 3	1	80	5 2	28			78	7	s	80	77	. 3	6	27	41.40	40	6.785

Table 3.—CHARACTERISTICS OF HOUSING FOR CENSUS TRACTS, BY BLOCKS: 1950—Con.

	-	Al		units by o	cupancy		by co	velling undition a	nd	Oce	cupied dwel	ling un	its		ct monthly	Value ² of or unit st	ne-dwelling- ructures
Census tract	Block				Vacant non- seasonal	Other vacant		No	No running		Persons		Occupied		Average		Average
		Total	Owner occupied	Renter occupied	not dilap., for rent or sale	and non- resident	Number reporting	private bath or dilap.	water or dilap.	Total	Number reporting	1.51 or more	by non- white	Number reporting	monthly rent (dollars)	Number reporting	value (dollars)
20 - 3	23456890 10	95494665 95132321	5 4 4 7 2 5 1 1 7 1 0 3	425743762 113762	3		95132364 95132364	15 83 75 44 2	7 2 3 1	95132325 132321	954 1324 324 325	12 11 12 2		4257 127 127 110	4 2.66 3 4.73 4 6.85 3 5.08 2 4.50 2 4.29 2 4.26 2 7.10	43 32 4 19 8 15 10	4.639 3.721 3.000 4.515 4.085 3.553 3.790
	112 134 1567 18901	134 963663659 11339	3 2 111 1 1 4 28 22 24	94 729527825 115	3 1 2	2 2 1	1 960560558	62252142	1	1 2 4 9 3 0 6 6 9 6 6 4 9 1 3 3 9	124 930669649 1339	12		94 738527825 111	3711 10250 2271 4261 44.00 6320 4214 33508 48.86	8 7 4 1 6 15 20	2.375 3.314 875 3.533 4.700
	28 3456789018 2828283333	5 23235125197 5 5 5 5 5 5 5 5 5 5 5 5 5 5 5 5 5 5 5	3 4 9 5 3 8 6 0 7 4 4 4 6 2 2 6	12 1111 2233	1 2		5 25061423077 252555555555555555555555555555555555	4 4 5 8 8 1 6	2 1 4	15 2323515555	5 4 7061424177 232351555555555555555555555555555555555	1 1 3 1 3 2 3		11 11 17 27 5 28	245.7.6 245.7.6 252.7.6 292.4 305.4.8 305.4.8 305.4.8 305.4.8	20 10 11 13 4 9 24 22 12 22	4.456 2.366 2.4054 3.1067 3.7886 4.373 3.818 4.3918
	3 3 3 4 3 5 3 6	59 20 29 85	27 11 20 65	32 9 8 20	1		5 9 2 0 2 9 8 5	8 4 3 14	3	5 9 2 0 2 8 8 5	5 9 2 0 2 8 8 5	2		28 8 8 20	3 4.3 5 3 5.5 0 3 3.8 7 3 8.6 0	21 10 18 56	4,985 4,940 4,888 4,621
20 - 4	1 2	53 79	23 58	29 21	-	1	5 3 7 9	17		5 2 7 9	5 R	2		27	37.37 31.94	8 51	6187 5.774
	3 5 6 7 8 9 10 11	1 51 53 13 48 72 24	38. 29 5 28. 24 47	13 24 6 9 24 24 19	1	2 1	50 53 13 38 48 72 24	3 13 5 6 9 19	2 4 1 13	51 53 11 37 48 71 24	48 51 11 37 48 71 24	1 1 1 2 2 2	The second secon	13 22 6 8 24 23 18	3253 3840 2933 33379 2834 1827	30 17 3 25 21 42	5.683 5.352 4.666 4.920 4.547 4.011
	1345678901 16178901	32 15 80 30 74 64 66 110 50	21313290595 713	102 187 42 14 15 32 29 25	1 3 1	1 1 1	32 15 79 30 74 64 66 107 49 47	5 6 2 7 9 14 20 8	1 2 2 2 6 3 1 3	31 15 79 30 743 65 107 48 50	31 15 79 30 74 62 65 107 48 50	12 233		9 2 18 15 40 12 13 38 24	3 6.8 8 3 3.4 4 3 2.8 6 3 7.2 7 2 9 1 6 3 3 2 3 3 4 3 6 2 8 7 5	1839 498 2444 510 15	7.000 5.961 4.7525 8.1335 4.975 4.436 6.9220 3.786
	23 24 25 26 27	41 54 23 81 14 65	28 39 1 63 9	152 152 153 153 153	1		38 53 22 81 14 63	8 7 2 6	2 3	40 54 23 81 14 65	39 54 23 81 14 63	1		9 15 22 18 2 48	2622 38.73 21.50 31.44 2922	22 34 1 59 10	4,30 4 5,67 6 4,70 0 3,62 2 2,75 0
20 - 5	1234567890 1	87 4423 1385 15512 5533	52 342 937 436 37 436 47	35 10 10 85 14 29 17		2 1	87 44 37 17 53 612 55 63	3 1 26 4 4 7 5 5	3 10 4 4 2 1	87 443 32 181 531 632 633	87 442 1763 553 612 553	1 1 5		350 100 793 133 96 14	40.66 21.00 33.50 35.50 35.84 37.69 2689 28992	1 26 17 68 37 34 35 37	18.996 5.294 6.5297 3.691 3.763 4.3432
	1123 167 189 120 222	53 61 101 28 44 69 30 74 44 88	3 4 3 0 5 4 17 3 1 4 1 2 0 4 6 3 1 7 2	1817 1027 107 127 127 135	1 1 1 1 1	1	52 61 101 27 44 68 30 73 40 88	75821601961	8 3	5 2 1 1 0 1 7 7 4 4 3 8 6 8 7 7 3 4 4 8 7	52 61 101 27 43 68 30 73. 39	22 1 2 1 1		19 31 44 9	30.05 26.67 28.93 38.93 23.75 28.22 43.40 36.07 31.21	39846556667	4.703 5.627 4.906 4.911 3.708 5.155 5.257 5.020
	23 24 25	47 64 56	38 48 37	7 15 18	1	2	4 6 6 4 5 5	2 5 2		4 5 6 3 5 5	4 5 6 3 5 5	1		5 15 18	3 8.8 0 2 6.8 0 2 6.8 3		4.51 4 4.25 3 4.60 6

Table 3.-CHARACTERISTICS OF HOUSING FOR CENSUS TRACTS, BY BLOCKS: 1950-Con.

		Al		units by o	cupancy		by cor	velling un ndition a ing facili	nd	Occ	upied dwel	ling uni	ts		et monthly ent ¹		e-dwelling- uctures
Census	Block				Vacant non-	Other	piumb	No No	No		Persons				Average		Average
tract	Diock	Total	Owner occupied	Renter occupied	seasonal not dilap., for rent or sale	vacant and non-	Number reporting	private bath or dilap.	running water or dilap.	Total	Number reporting	1.51 or more	Occupied by non- white		monthly rent (dollars)	Number reporting	value (dollars)
20 - 5	27 28 29 31 32 33	54 58 32 61 106 14	31 33 24 41 82 13	19 22 7 20 24	2 1	4 1	52 57 31 60 105	6 6 6 7 7	3	50 55 31 61 106 14 35	50 555 30 61 105 14 33	2		17 23 8 20 18 19	36.41 33.82 34.75 29.20 34.50	26 27 18 39 68 13	4.844 5.194 4.594 4.425 5.236 5.465
20 - 6	34 23567890112	145 8745 55138 714 55138 714	25 10 47 19 37 43 33 29 26 28	10 5 18 8 9 25 8	1		3 8 5 4 5 5 0 3 7 5 5 5 5 5 3 3 4 4 5 5 0 3 7 5 3 3 4	3 11 2 2 4	1	177455128714 55553314	155430 1552575 1552575 15533	1		7 8 4 4 4 8 9 4 4 5 4 5	5128 49.75 49.50 55.00 41.66 37.00 57.00	7 384 461 3368 222 222	8.1.7 7.58 9.85 8.903 7.41 6.58 7.65 8.90
	13 16 17	218 28 22	164 11 11 22	5 0 1 7 1 1	-	2	217 28 22 29	1	1 2 1	214 28 22 28	212 28 21 28			46 15 11 4	4 3.58 3 3.06 4 1.63 3 8.75	4	7,72 3,97 5,25 4,16
	18 19 20 21 22 23	29 1 51 70 22 6	37 47 16	1 3 2 3 4 3 3	1	1	51 70 22 6	1 0 7 5	2	50 70 20 .6	50 69 19		1	11 20 3 3	4 11 8 3 3.4 0 5 1.3 3 3 6.6 6 3 7.4 5	10	4.37 4.72 4.25 6.76
	25 26 27 28 29 30	66 52 44 81 37 120	5 7 3 2 6 3	9 1 19 1 1 5 3 1 8	1		6 5 4 9 4 3 7 9 3 7	3 3 9 3	1 3	66 50 44 81 36 111	5 0 4 4 8 1 3 6		1 1 1 1 1 1 1 1 1 1 1 1 1 1 1 1 1 1 1 1	7 19 15 17 3 18	3 0.1 3 3 4.5 8 3 9.3 3	26 21 61 31	6 6 6 8 6 4 .3 2 6 .0 3 6 .6 6 5 .9 4
20 - 7	1 2 3 4 5 6 7 8 9	62	17: 17: 4: 3: 3: 3: 4: 4: 4: 5: 4: 4: 4: 4: 4: 4: 4: 4: 4: 4: 4: 4: 4:	5 2 6 5 4 8 1 1 9 1 1 6 4 1 1 1 1 1 1 1 1 1 1 1 1 1 1 1 1 1 1 1	3 3	. 1	. 67 223 62 45	1 8 5 2 4 4 1	1	56305555 264446 2	66 221 60 45 45 45		1	1 6 1 9 4 6 1 7 1 1 0 1 5 1 3	4 1.9 4 6.9 6 2.5 4 7.8 5 5 0.5 5 2.7	1 32 1 34 2 24 2 20 2 26 3 22 4 0	8.45 8.55 8.33 9.14 8.80 9.15 8.75 8.55
	1 1 2 3 4 1 5 7 8 9 2 2 2 2 2 2 2 2 2 2 2 2 2 2 2 2 2 2	28 35 35 41 42 42 42 42 42 42 42 42 42 42 42 42 42	2 2 2 2 3 1 3 5 3 1 5 5 3	2 3 3 3 6 8 3 1 2 2 1	4 3 9 6 4 0			3 7 7 5 8 3 8 3 8 8 8 8 8 8 8 8 8 8 8 8 8 8 8	3 5 5 5 5 5 5 5 5 5 5 5 5 5 5 5 5 5 5 5	26 37 22 44 22 44 23 44 23 44 24 24 24 24 24 24 24 24 24 24 24 24	2 5 5 5 5 5 5 5 5 5 5 5 5 5 5 5 5 5 5 5		1		41.5 32.6 60.3 52.0 42.2 44.4	0 12 6 18 70 29 13 0 25 40 28	8.6 8.1 8.0 8.2 8.2 7.7 8.5
	22 22 22 22 22 22 22 22 22 22 22 22 22	3 1 1 5 5 8 7 6 1 9 7 1 9	9 2 3 3 7 5 9 4 0 4 5 17 3 6	9 9 7 2 2 3 3 1 1 2 1 2 1 2 1 2	3 5 8 9 6 3 3 8	1	3 8 5 7 6 6 19 1 7 7 1 2 9 1 7 1 7 1 7 1	235590022	7	3 1 5 8 7 6 1 9 7	2 11 2 5 0 7 9 7 0 6 4 19 2 7 6 9	2 8 9 0 3 1	31 2	133122	2 51.5 7 50.3 6 45.3 1 39.0 2 46.5 7 51.0	0 3 3 1 3 1 3 6 2 2 3 1 3 6 6 7 3 6 6 6 8 4 4 5 6 6 6 6 6 6 6 6 6 6 6 6 6 6 6 6 6	8.7 9.0 8.5 8.2 8.0 7.4 7.5 7.5
	3333333333444444	3 6 4 7 5 8 6 5 7 10 8 3 9 5 0 16	7 5 8 5 4 5 8 4 1 8 4 2 7 5 6 1 1	0 1 7 1 3 0 1 3 1	5 9 0 8 8 8 6 3 6	1	1 6 7 8 5 9 3 5 16 3 1	7 3 8 9 4 7 2	4	1 6 3	6 7 1 8 8 5 1 10 4 3 7 5	6 1 8 1 4 7 6	1 2 2		9 3 6.1 9 3 6.1 7 3 9.8 8 4 7.1 8 5 0.5 6 5 9.5	5 4 2 6 8 6 8 6 8 6 8 6 8 6 8 6 8 6 8 6 8 6	7.3 7.8.1 1.8.0 1.7.1 5.8.0 6.6
	4 4	3 1	8	7	7 9	1	1 3	8 1	2	5 3	8 1 3			3	5 4 6.6 9 2 9.0	50 1	9 7.5 7 5.2
20 - 6	100	2 5 4 3 5 2 6 5	9	28	325566	1	1 2 5	3 9 1	7	2 2 5	3 3 8 2 0 5	023805	1		3 37.3 7 37.5 4 2.0 4 51.3 6 3 2.3	17 1 00 2 75 2 33 4	8 8.1 6 6.1 0 5.4 2 5.

 $T_able 3.-CHARACTERISTICS$ OF HOUSING FOR CENSUS TRACTS, BY BLOCKS: 1950-Con.

,		A	ll dwelling ar	units by o	cupancy		by co	welling u ndition a ing facili	ınd	Oc	cupied dwel	ling un	its		ct monthly rent ¹		ne-dwelling- ructures
Census tract	Block	Total	Owner occupied	Renter occupied	Vacant non- seasonal not dilap., for rent or sale	Other vacant and non- resident	Number	No private bath or dilap.	No running water or dilap.	Total	Persons room Number reporting		Occupied by non- white	Number	Average monthly rent (dollars)	Number reporting	Average value (dollars)
20 - 8	890123456 11123456	2314258846 23125258 50	15 24 10 89 34 23 47	9 11 4 4 14 2 4 7 1 8	1	1	454258846 2311252 52 5	2 1 2		454238845 2311252 5	254238845 1258845	1		8 10 4 14 23 7 1	33.62 38.50 46.75 52.07 40.30 53.28 39.14	13 18 7 6 5 26 17	6.153 8.133 1.0000 9.833 1.0800 7.154 6.500 5.565
	17 189 201 223	50 59 56 4 16 2	36 26 31 5	14 32 24 4 11	1 1		4 9 5 9 5 5 4 1 4	8 2 6	4	5 0 5 8 5 5 4 1 6	4 9 5 8 5 5 4 1 4	1 2 1	1	13 30 24 4 10	41.00 41.53 58.00 13.25 31.30	27 19 23	8.259 6.478 7.586
	26 27 28 29	18 24 70 57 31	13 20 49 50 25	5 4 20 7 6	1		18 24 69 57 31	4 2 2	2	18 24 69 57 31	18 24 65 57 31			5 4 15 7 6	2920 5025 4253 4228 3750	9 16 38 47 22	5,266 9,000 8,434 7,755 7,704
	30	12	2	10			12			13	12	1		10	30.70	2	
21 - 1	1 2 3 4 5 6 7 8 9 0	83 46 28 30 47 30 47 45	24 11 14 10 21 22 19 17	88449948280 2311288280	1	12 221	8344885025 542243455 445	7 21 25 16 11 18 12	4 5 1 2 4 7 2 2	82589950 422450 4454	82 45 45 28 45 30 45 44 45	2 1 3 2 3 2 4 1	8 17 18 5 8 4	88314826 11826 2277	173532 25332 25332 253400 25533 265531 26533 2722 2732 2732 2732	23 11 17 16 27 115 7	2891 3,430 3,345 3,000 3,500 3,645 2,690 3,071
	1234 1131 1156 1178 119	354131512 21512	1 13 14 93 38 2	2 4 18 37 14 7 27 19	1	3	35 25 20 20 20 20 20 20	2 1 17 9 5 7	1 3 3	3 5 2 1 5 1 2 1 6 2 1	3 4 21 50 22 10 64 21	1 2	14	1 18 34 13 26 19	1725 3005 2950 1892 2583 2396 2678	1 11 6 3 34 2	3.363 3.500 3.833 3.347
	20	63	19	4 1 2 5	1	3	6 2 3 2	29	9	60 29	60 29	1 4	15 11	41 25	26.12 30.72	19	4.573 5.000
*	234567890 23223	12 28 12 30 21 31 32 64	3 4 4 3 6 10 9 22	7 24 8 26 15 21 22 42	1	1	12 28 12 28 21 26 32 63	2 4 7 1 8 6 1 8 2 9	21 4 2 2 3	10 28 12 29 21 31 31 64	10 28 12 29 21 28 31 63	3 2 3 5 5	3 28 10 29 18 20 16	6 24 85 150 23 41	31.33 25.91 29.00 26.64 26.53 30.69 24.21	1 4 3 3 4 3 6 14	3,500 3,333 3,066 5,17 3,633 4,033
	312 333 344 336 37 38 39	6545542 5542 1767 5545	243 360 333 5118 5118 25	317929344608 120018	1 1 1 1 1 1	9 3 1 2 1 1	64117273603 543173603	45 7 6 4 12 25 14 17 8	12 1 6 4 1 3 6	5052274783	559412774782173482	5 5 2 1 2 1 2 2	14 9	37928336617	1 8 4 3 0 2 9 7 4 2 3 4 4 5 0 2 3 4 4 5 0 2 6 2 8 0 2 6 2 8 0 2 6 8 0 2 6 8 0 2 6 8 0 2	21 22 32 33 11 49 8 121	2,342 4,377 3,778 3,818 2,957 3,66 3,88
	41 42 43 44 45 46	45 56 11 18 23	28 37 2 1	15 15 10 16 21		2 4 1	45 54 11 18 23	12 2 11 14 22	1 11 11 22	43 52 10 18 22	41 49 10 18 22	3 2 2 4	25 46 9 17 22	11 11 10 16 21	32.90 30.81 24.00 21.37 20.95	22 28 1	3,886 3,864
	47 48 49 50	1 4 73 28	10	6 3 2 6			72 28	2 55 18	2 24 14	4 73 28	71 28	12	3 73 26	63 26	26.00 23.57 24.92	10	3020
	1234567890 5555555556	3881110660520 38514661 20	7 18 19 26 27 47 3 1	30 10 11 23 11 17 7	1 2 2 2	1	38 23 31 51 40 66 10 5	29 10 26 33 74	12 11 12 5 4	37 28 30 49 38 64 10	37 23 30 49 38 64 10	1 1 2 1	24	3 0 1 2 2 4 1 7 7	27.66 24.00 20.58 24.75 31.41 23.85	738235 18225 4331	2.57: 2.82: 3.18: 3.20: 4.16: 3.40:
	61 62 66 71	12 37 3	12 2	1225		1	1 2 3 7 3	11 27 3	1012	12 37 2	12 37 2	10	1 12 27	12225	1991	11 2	2.95

Table 3.—CHARACTERISTICS OF HOUSING FOR CENSUS TRACTS, BY BLOCKS: 1950—Con.

		A	ll dwelling an	units by o	ccupancy		by co	velling u ndition s ing facili	nd i	Occ	upied dwel	ling uni	ts		et monthly ent ¹		ne-dwelling ructures
Census tract	Block	Total	Owner occupied	Renter occupied	Vacant non- seasonal not dilap., for rent or sale	Other vacant and non- resident	Number reporting	No private bath or dilap.	No running water or dilap.	Total	Persons room Number reporting		Occupied by non- white	Number	Average monthly rent (dollars)	Number reporting	Average value (dollars)
							_										
21 ~ 1	81	7	6	1			7	1	1	7	7	1		1		5	4.200
21 - 2	3 4 5	2 2 4 3 2	10 16	13 15	1	1	2 4 3 2	14 17	3 1	23 31	23 31	2 5		12 15	24.50 26.86	12	2.211
	6 9 11 12	18 8 4	292	3 8 6 4	1		1 5 8 4	6 3 4	3 2 4	17 8 4	15 8 4	1		3 8 5 4	28.33 29.87 21.00 28.00	2 6 2	3.416
	13 14 15	5 5 4 2 3 3	15 17 19	3 4 2 5 1 4	3	3	5 5 4 2 3 2	12 15 16	4 3 5 7	4 9 4 2 3 3	49 42 32	1 2	9 1 2	35 22 14	36.02 33.09 22.42	11 14 13	4.754 3.542 2.653
	16 17 18	5 8 4 3 4 9	27 25 30	3 0 1 8 1 9		1	5 8 4 3 4 9	29	1 3	5 7 4 3 4 9	57 42 49	3	21	25 18 16	21.92 27.83 33.12	26 20 30	2.65 4.00 2.67
	19 20 22	3 9 3 8 2 6	29 34 13	10 4 13			39 38 26	10 5 7	3	3.9 3.8 2.6	39 38 26	1	18	8 4 11	26.62 22.75 32.81 35.80	28 31 11 5	2.20 4.32 3.31 3.06
	23 24 25 26	11 60 58 49	37 43 26	23 15 23			10 57 57 49	2 0 2 3	17 2 2	11 60 58 49	11 59 58 49	1	14	21 14 23	32.09 35.92 3313	35 40 24	3,72 3,50 3,47
	27 28 29	53 75 83	15 55 66	37 18 14	1 1	1 1 2	5 2 7 5 8 3	15 9 6	1 1 1	5 2 7 3 8 0	52 73 80			37 17 14	24.48 27.35 3114	15 51 60	4,36 4,60 5,26
	30 31 32	87 69 85	57 36 48	3 0 3 2 3 7		1	8 4 6 7 8 4	10 5	4	87 68 85	8 3 6 4 8 4	2 1 1		28 32 34	29.03 25.56 29.23	55 34 46	3.73 3.78 3.93
•	33 34 35 36	4 4 8 8 3 5 8 2	37 73 30 59	13 4 21	2	1 2 1	4 4 8 2 2 9 8 1	1 1 3 11	1 1 1 1	43 86 34 80	4 3 8 6 3 3 8 0	2		10 3 22	2520 30.60 30.00 31.40	34 42 16 53	4.0 2 3.2 1 3.3 8 4.1 1
	37 38 39	76 48 52	49 23 37	27 25 15		:	76 47 52	5 9 2	1	76 48 52	7 6 4 7 5 2	1		26 23 15	2896 3500 4020	46 19 33	4.0 2 5.9 1 5.9 1
	40 41 43	7 4 4 9 2 8	57 36 10	16 11 17	1 2	1	72 48 27	2 2 5	24	73 47 27	71 46 27	4	27	14 12 17	3114 28.50 1911	51 30 10	6.0 2 4.0 9 1.4 7
	45 51 53 54	24 7 46	1 4 4 18	103	1	1	2 4 6 4 6	1 3 2	32	2 4 7 4 4	24	1 3	4 1 29	9 3 27	20.44 17.00 27.25	9 4 18	2.73 6.75 3.22
	5 5 5 6	5 3	25	5 6 5 6	\ \frac{7}{2}	2	5 3	3 9	39	5 <u>1</u>	5 1	3	3 9 1	25	26.68	23	3.63
	57 58 59 60	46 71 69 84	36 54 48 61	1 0 1 6 2 1 2 3		1	4 6 7 0 6 9 8 4	6 8		46 70 69 84	4 6 7 0 6 8 8 4	5 5		10 15 19 19	3250 3220 6921 3336	23 37 36 45	5.1.7 4.83 4.71 4.73
	61 62 63 64	1 2 57 61	22	3 5 3 4		1	5 7 6 0	17	10	5 7 6 0	5 6 6 0	4 8	2 6 5 8	3 1 3 4	2 5.3 2 2 2.5 5	16 25	4.28 2.66
22 - 1	7 8 13	24 18 10	2 4 6	22			23 18 10	19 15 8 5	15 14 5 4	24 18 10	23 18 10 15	4 2 3	15 14 9 13	22 13 3	33.40 34.38 21.33 39.50	2 6	2.46
	14 15 19 20	21 21 34	1 3 6	15 2 18 27	5 1 1	1 1	16 20 33	15	15	15 21 33	20	5 1	1 4	1 8 2 7	38.61	3	3.2
	21 22 23	137 39 6	16 12	111 27 6	1	9	123 39 6	5 5 2 5 4	17 7 3	127 39 6	123 38 6	34	7	109 27 6	35.03 32.96 2516	7	3.68
	24 25 26	4 2. 4 1 3	5 3	3 5 3 7 3	1	1 1	4 2 4 0 3	18 27 1	14	40 40 3	4 0 4 0 3	3 1	11	3 5 3 7 3	2 4.5 4 2 0.7 8 5 4.0 0		2.2
	27 28 43 44	12 56 40	16 11	1 0 4 0 2 9	3		12 55 40 62	8 26 13 32	6 10 1	12 56 40 60	12 56 40 60	1 1 0	5	10 40 29 42	29.00 21.32 38.34 31.61	14	3.0 3.8 4.0
	45 46 47	6 3 4 4 6 4 6	16 2 7 6	4 4 2 3 7 3 8	2	2	4645	21	1 7	4 4 4 4 4	4 4 4 4 4	4 3	10	3 6 3 7	34.00 27.27	1 4	5.2
	4 8 4 9 5 0	41 22 28	1 4 3	3 9 1 8 2 5		1	41 22 28	14 16 21	3	40 22 28	4 0 2 2 2 8	4 2 4	21	38 17 25	3 4.4 4 2 7.0 5 1 9.9 6	3	2.3
*.	51 52 53	33 24 18	3 4 1	3 0 1 9 1 6	1 1		3 3 2 3 1 8	2 4 1 6 1 3	2 2 1 3	33 23 17	33 23 17	2 1 3	3 2 2 0 1 5	30 18 17	22.66 32.05 22.70	3 2	3,0
	54 55 56 57	3 6 5 6 3 3	1 7 7 4	8 2 9 4 9 2 9			3 5 5 5 3 3	16 25 13	10 2 5	36 56 33	3 6 5 5 3 3	8 1 1	10	8 29 47 28	36.75 27.96 37.46 23.67	3	7.0 5.6 3.0
	5 8 5 9	37	14	23			37	10		37	3 7 4 3	1	1	1	3 2.1 7 3 2.7 0	11	3.8 3.8

Table 3.—CHARACTERISTICS OF HOUSING FOR CENSUS TRACTS, BY BLOCKS: 1950—Con.

		A	ll dwelling ar	units by o	ccupancy		by co	welling u endition a oing facil	and	Oc	cupied dwe	lling un	its		ct monthly rent ¹	Value* of o	ne-dwelling
Census tract	Block	Total	Owner occupied	Renter occupied	Vacant non- seasonal not dilap., for rent or sale	Other vacant and non-resident	Number reporting	No private bath or dilap.	No running water or dilap.	Total	Persons roor Number reporting		Occupied by non- white	Number reporting	Average monthly rent (dollars)	Number reporting	Average value (dollars)
22 - 1	60 61 62	39 51 44	15 16 17	2 3 3 3 2 5	1	2 1	38 42 41	20 7	12 3	38 49 42	38 49 42	3 2		22 31 24	3031 2787 3095	11 5 7	3,83 (3,28 (5,71 (
22 - 2	123 467 89 101	1 14 7 38 10 44 60 14 21	6 1 17 4 15 18	761690 26904117		1 2	1 4 7 6 1 2 2 1 2 1 2 1	4 6 23 4 23 29 115	31823003 11003	13 7 38 10 44 58 14 21	13 7 34 10 42 58 13 21	2 5 5 1 2	24 4 22 27 11	7 5 21 29 40 14 17	32.42 35.40 35.447 22.33 27.93 29.80 29.80 29.89	9 12 10	3.15 4.13 3.24
	123 1147 1189 1100 1222	1 9 1 9 5 5 3 4 4 3 8 9 4 5 4 9	4 11 5 7 2 1 4 6 1 5	85836410742342	212 241	3 1 1	1 2 8 10 9 23 61 24 15 7 4 7	1 5 24 16 32 4 5 24 18	1 2 21 8	1 2 6 9 8 2 3 3 2 4 3 3 3 4 7	1 5 9 8 3 3 3 4 4 3 3 7 4 5 4 7	1 05041159	3 6 16 1 25 8 8 7	8 5 10 24 18 41 10 7 45 43	39.62 38.45 38.45 41.94 29.26 40.30 24.42 35.00 25.34	4 4 19 13 4 7 2	4,30 6,00 4,02 4,50 3,75 5,28
	245678900234 2222233333	8320221489 574 5	10 8 8 10 7 11 5	35429 3329 44063 6364 854		3 1 2 1 1 1	47 410 39 52 41 48 59	24 37 28 20 63 37 48 56	10 37 20 11 15 59 37 4 85	45 42 40 39 51 71 41 48 57	4 4 4 4 2 4 4 0 3 9 5 1 1 4 0 4 8 5 5	7097136 136 19	1483653449413857	33417 4485 455 485 54	25.88 31.45 22.07 27.70 30.80 31.75 27.42	3 6 7 5 6 4	8 66 3.38 4.20 5.38 4.60 3.55 5.40
	3337442845674567	8575562305 4824582135	52 4 5 6 16 1 4 7	418 189 460 22 126 46	1	2 3 1 1 3	47333572205 4824582135	8098282021 813512121	31 77 1366 213	460 22442 5862 1303	460222 4225523 1303	4 8 3 7 1 7 5 1 4	50021160057 4582125	41889 47189 47012 4722 47	27.02 27.02 28.03 28.03 28.03 28.03 28.03 28.03 28.03 29.03 29.03 20.03	5 2 4 3 4 12 1 1 15	3,32 2,57 2,33 3,87 5,04
	4 8 4 9 5 0 5 2	41 45 20 53	3 5 2 7	37 40 18 46	1		3 6 4 5 2 0 5 2	3 0 4 4 2 0 4 9	4 4 2 0 4 7	40 45 20 53	40 45 20 53	4 1 5 4	4 0 4 3 2 0 5 2	36 40 18 45	2 2.4 1 2 0.6 0 2 5.0 0 3 2.5 3	3 3 2 6	2.93 1.16 2.18
23 - 1	1 2 3 4 5 6 7	10 50 77 82 121 54	3 4 16 11 17 7	7 42 60 68 99 43	1 1 1	4 1 2 4 3	10 50 73 78 114 49	6 29 60 53 75 35	2 5 19 19 13 7	10 46 76 79 116 50	10 45 72 79 113 49	1 6 13 9 15	1 52 79 112 50	7 40 57 68 90 42	3 0.7 1 2 3.0 2 3 3.2 9 2 6.4 2 2 2.8 1 2 5.8 3	1 6 8 12 6	4.30 2.78 3.36 2.15
	9 10 11	77 135 106	5 15 11	71 116 94	1	1 3 1	73 129 99	66 90 70	4 2 5 4 1 7	76 131 105	74 131 101	12 14 22	76 125 90	67 108 90	2 4.8 0 2 2.0 0 2 6.5 8	2 11 7	2.70 2.47
	23455678901 11111221	252132314446 25213322356	76 113 176 2764	1792655 1265 12770	α α	1 4 1 1 2	4332621305 2321532236	1 6 9 3 5 2 7 9 0 6 6 6 5 5 2 7 9 0 6 6 6	32 52 14 16 13 54	2553922 35214334	24 32 92 32 32 21 24 32 63	1 2 2 3 2 7 6 10	1622 390231	176 198 1569 177 240	2 3.4 3 2 3.8 9 2 2.9 3 3 2 2.6 2.2 4 2 6.5 2 2 4 9.4 5 2 4 9.4 5	5 9 1 1 1 1 5 3 3 3 3 3 3 3 3 3 4 4 4 4 4 4 4 4 4 4	3.20 4.55 3.13 2.43 1.66
	2356789012 22222333	11786890919 1263355	4472136892 236892	7304763026 12212	1	1	10786890887 126325	6 15 21 6 18 16 7	1 14 20 6 18 5 12 5	11 17 27 6 18 29 59 38 31	10 17 27 18 29 53 89 55	1 1 2 1 1 2 1 2 3	9 13 23 6 17 2	5 13 20 4 17 6 21 11 21	2 4.8 0 2 8.3 8 2 4.8 5 2 3.4 1 7 2 9.4 7 3 7.4 7 3 7.4 7 3 7.4 7 3 7.4 7 3 7.4 7	2342 22702124	3.1 6 3.8 2 5.3 4 5.4 7 6.2 6 5.7 7 4.6 8
	334 42 43 44 45	33 53 56 80 31 42	22 20 39 34 7 34	1 1 1 1 1 7 4 4 2 3	1 1 1 1	1	3 3 3 3 5 3 6 9 3 0 4 2	7 6 20 12 14	2 3 15 11 2	33 31 56 78 30 41	33 31 54 72 30 41	1 4 1	1	10 11 13 38 19	29.50 33.09 23.84 33.31 33.73 31.37	14 17 32 22 1	4.34 4.28 3.60 4.60

Table 3.-CHARACTERISTICS OF HOUSING FOR CENSUS TRACTS, BY BLOCKS: 1950-Con.

		A	ll dwelling ar	units by o	ccupancy	in the second	by co	welling u indition a	and	Ос	cupied dwe	lling un	its		ct monthly		ne-dwelling- ructures
Census tract	Block	Total	Owner occupied	Renter occupied	Vacant non- seasonal not dilap., for rent or sale	Other vacant and non- resident	Number	No private bath or dilap.	No running water or dilap.	Total	Persons roor Number reporting		Occupied by non- white	Number reporting	Average monthly rent (dollars)	Number reporting	Average value (dollars)
23 - 2	1 2 3 4 5 6 7 8 9 0	55564190961 32525532 12	20187645233	12 14 87 229 116 127	1	1 6 4 1	31808 2828 316858 118	995 156 156 164 10	665467 1127 115	32564036850 3232531 12	32554 32554 316850 120	3 1211213	12	1487471626 2211626	14285223 2716285223 2795837738 288239338 12368	18 6 25 13 24 4 1	3.422 3.916 3.908 2.923 3.587 3.950
	1123 145 167 189 20	24 86 136 16 17 13 15 24	8628 1157 2843	16 14 5 15 1 2		1	2 7 6 3 6 6 6 9 5 2 1 2 2 2 2 2 2 2 2 2 2 2 2 2 2 2 2 2	5 1 1 7	2	2 4 76 136 16 17 305 24	2763666052 12666052	1		14 14 5 15 1	37.98 23.00 37.80 28.33	4 4 2 4 10 15 137 137 23	2,300 3,500 5,500 3,400 5,000 5,384 5,746 5,000
	21 22 23 24 25 26 27 28 29 30	55453777219 547219	37 14 37 5 8 33 32 39 14 27	130 200 100 233 235 11	2 1 2 1 1 1	2	47 24 51 14 15 46 21 37	8 9 5 7 10 16 2	6 7 4 7 7 2 1	5 2 4 7 5 5 3 6 5 5 2 9 8 6 1 3 8	484 484 1135 455 452 187	1		1076551150 212 10	3 2 5 7 6 3 2 5 7 6 3 2 2 0 0 3 3 2 7 3 3 3 2 1 3 8 0 3 3 4 8 0 0	27 28 22 25 24 23 21 21	7,088 4,687 5,366 4,700 4,550 5,000 5,000 4,358 4,309
	31 32 33 34 35 36 37 38	5124 524 627 418 41	40 32 25 27 161 49 18	117 193 118 23	2 1 1	1	51 51 43 59 27 40 740	1 8 12 20 20 19 33 8	7 9 7 8 23	51 49 44 60 27 39 77 41	50 48 44 60 27 39 77 41	12 225		15921983	27.45 27.66 24.15 23.96 39.63 26.17 31.95	34 28 123 15 18 48 13	3.917 3.464 3.684 2.995 5.353 2.633 3.575 2.823
23 - 3	1 3 4 5 6 7 8 9 10 11	39249041693 5256542593	26 38 35 35 24 28 40 14	114632638889 129	1	2 3	912690168 5501681	15 11 3 9 7 9 6 1 14 16	3 6 3 3 4 4 6 8	35248801683 5525554254	3525544254 4254	25212131	1 1 1	11363 1230 2242 1867	21.015 26.015 26.015 27.72 27.45 27.45 27.45 27.45 27.45 27.45 27.45 27.45 27.45 27.45 27.45 27.45 27.45 27.45 27.45 27.45 27.45	26 36 66 23 11 11 11 11 11	3.219 4.3730 3.150 4.058 3.950 4.082 3.378 3.345
	123 144 158 189 230 230 32	29 28 31 18 16 11 14 1	21 12 17 13 3	863 135 132 123 20		1	28 28 31 18 16 10 11 48	4 1 4 9 1 44	1 3 1 27	298 308 186 111 47	28 28 30 18 16 12 11 47	1 1 1 1 5		8 14 11 15 13 13 15	27.00 19.45 32.45 57.60 21.30 20.83 23.33 19.46	17 10 12 13 3 8	3.535 3.770 3.850 3.976 3.066 3.512 6.437
24 - 1	3567901131145	1 0 9 7 5 1 1 5 5 5 5 5 5 1 1 3 5	889 3021 14336	1772934	3 1	1	108 36 41 55 15 15 14 35	31 6 2 11 4 4 3	1	105 365 3955 15535 1335	1 0 5 5 5 5 5 5 1 5 5 1 2 3 3	1 1		19 62 10 3 4 12 8	29.57 35.00 25.80 18.66 21.75	793 22 11 14 110 20	2,683 4,582 2,636 1,950 2,618 4,200 3,355
	19901234567	18 24 29 67 13 74 79 69 44	113362766114	20 20 20 10 11 13 13 5	5 1	1 2 1	184 27 613 74 79 644 49	3 1 28 8 17 20 9	1 1 2	123963779449	1739 663 677 6844 49	22 3	1	29 6 18 12 7 13 11	2 9 3 3 2 6 6 6 2 1 .4 4 3 5 .2 5 2 3 .5 7 2 7 .5 2 3 4 .7 8 3 2 2 0	16 11 19 45 11 55 635 29	5.125 4.045 4.105 2.686 3.681 3.500 3.607 4.613 3.182
	28 29 30 31 32 33 36	71 53 78 74 54 3	6 1 4 2 6 7 6 3 4 1 2 7	9 10 10 12 1	1 1 1	2	71 53 75 71 53 3	19 4 9 13	2	70 51 77 73 53 3	70 49 77 73 53 3	2 1 2	1	9 4 9 11 11 1 2	2 9.4 4 2 5.0 0 2 6.8 8 3 0.8 1 3 4.6 3	55 39 57 56 37 1	3069 4469 4108 3598 4918

For renter - occupied dwelling units and vacant nonseasonal not dilapidated units, for rent.

For owner - occupied dwelling units and vacant nonseasonal not dilapidated units, for sale only

Table 3.—CHARACTERISTICS OF HOUSING FOR CENSUS TRACTS, BY BLOCKS: 1950—Con.

		A	ll dwelling ar	units by o	ccupancy		by co	welling u indition a oing facil	and	Oc	cupied dwe	lling un	its		ct monthly rent ¹	Value ² of o	ne-dwelling- tructures
Census tract	Block				Vacant non-	Other		No No	No		Persons				Average		
		Total	Owner occupied	Renter occupied	not dilap., for rent or sale	vacant and non- resident	Number reporting	private bath or dilap.	running water or dilap.	Total	Number reporting	1.51 or more	Occupied by non- white	Number reporting	monthly rent (dollars)	Number reporting	Average value (dollars)
24 - 1	37 38	26	22	1 4			7 26	6		26	2 5 2 5	2		1.4	4 0.0 0	6 18	4.283 5.222
24 - 2	23 4 5 10 11 12 13	1 66 12 62 139 17 14 22 59	43 735 58 10 11 48 25	2 55 5 8 8 3 1 1 4	2	1 2 1 2	63 12 61 136 17 14 22 57	16 23 4 11 3	8	6520 65311299 112529	6 3 8 9 5 5 5 5 5 1 1 2 2 6 4 4	1 2 1		2 3 3 3 8 8 2 7 9 4	3 3.4 0 4 3.0 0 2 8.6 9 2 5.0 2 2 9.0 0 2 8.0 0 2 7.3 3 2 6.7 5	35 32 48 49 11 46 23	5008 8387 34970 3600 41006 43556 6300
	156118 1190212235	3 1 6 5 7 8 5 5 2 8 7 2 4 9	23720 4700 2214 694 9	885860043 13143	1	•	295655 105708439	6 14 25 25 27	7	3578 5578 5588 7249	3656 555 1055 1055 281 29	1 1 1 5 1	1	7952 21350 1393	33.00 35.62 31.33 32.90 29.46 19.76 38.33 37.00	19778916949	4.7018 4.7018 4.7018 4.7018 4.718 5.1000 5.000
."	2 6 2 8	21 25	21 22	8	1		21 24	1	1	21 24	21			2		20 18	5.050 4.888
24 - 3	1 3 4 5 6 7 8 9 10 11	1923 134 1378 423 70	10983943706	935 1517 449 4463	2 4 1	1 2	19 20 13 32 64 17 69 70	62277744633 1774633	2 2 3 3 1	123 4682 969 1769	12234582769 14582769	6 8 5		9 1 5 1 1 2 6 4 2 2 7 4 6 3 1	3 1 1 2 7 6 9 4 0 0 7 2 2 8 0 0 2 8 2 9 0 2 2 4 9 8 6 2 6 6 4	9777364896489124	514213 54213 52333 355 4177 4378 538 538 538 538 538 538 538 538 538 53
	1345678901 11222	5 6 5 8 1 2 7 4 4 1 2 2 3 1 6 8 8	13 11 30 39 72 85 45	4 2 5 7 2 4 4 5 0 6 6 6 0 4 9 5 1 4 9 5 9 1 4 9 9 9 9 9 9 9 9 9 9 9 9 9 9 9 9 9		1 4 2	5 6 5 5 1 2 7 4 4 1 2 3 5 4 8 8 8 8	26 3 8 17 10 27 11 3	13 3 7 2 5 7 2 10	5 5 5 8 2 4 4 4 2 1 1 6 1 8 8 8 8 8 8 8 8 8 8 8 8 8 8 8 8	5 4 18 111 7 4 4 119 9 4 8 8 8	5 22512 3		4136 1185 185 48 2198	26333 263835 21355 21352 2152 2152 2152 2152 2152	9 6 2338 534 534	4.722 3.883 4.775 4.378 4.712 4.346 4.651 5.211
	2 2 3 4 2 5 2 6	61 31 11 32 24	42 20 4 16 14	19 11 7 16 10			59 31 11 31 24	14 9 4 13 8	1 1 8 1	61 31 11 32 24	61 28 11 32 24	1 2 1		18 11 7 16 10	28.72 30.45 31.57 32.81 25.40	35 18 3 14 13	3,965 3,733 5,333 3,214 4,653
24 - 4	1234567890	417 51650 4659 5955	347 377 499 527 422 30	7 10 15 11 24 19 21 35	1 1 1	2 1 3 1 2 3 3	47758448 6484589	3 4 4 1 6 16 36 36 16	3 16 30 34 9	417 417 5402 446355 55	17748955235546655	1 2 2 1 4 2	1	691287316 119024	59.641 59.541 55.540 35.540 32.321 26.76 29.87	0225683986 123886	512634 52634 52636 53336 53337 34416 34439 4416334
	123 114 115 224 225 227 28	543 433 87 861 51 493 17	41 38 34 56 49 44 39 35 31 15	135 831 1611 144 191	1 1 1	1	54 422 87 55 85 9 55 15	2 1 22 7 5 3 11 16	1 4 2 1 1 5 1	5432 432 560 560 510 510	542 422 87 559 548 516	1 1 1 1		11 4 8 30 9 15 12 11 18	3 4 3 6 4 0 7 5 3 1 5 0 2 6 5 3 3 4 1 1 2 5 6 0 3 0 7 5 2 2 2 1	237 337 346 41 29 329 15	5491 46859 45554 4686 4686 37996 37996
	29 31 332 355 37 47	7 12 18 41 45 37 30 16	5 9 15 28 37 34 28 13	2 3 1 1 6 2 2 2	2 1	1 1	7 12 18 38 45 35 30 15	1 2 7 3 11 4	1 1 2 1 3	7 18 39 43 36 30	7 12 18 38 43 32 30 15	1 1 3		2333 1252 22	2 2.66 2 2.33 4 0.33 2 7.4 0	5 9 12 33 34 30 28 13	4,300 3,855 3,443 2,961 4,693 5,000 4,346
25 - 1A	s	4.6	4 5	1			46	1		4 6	4.6	1		1		4.3	8,5 1 8

BALTIMORE, MD.

Table 3.-CHARACTERISTICS OF HOUSING FOR CENSUS TRACTS, BY BLOCKS: 1950-Con.

		A	ll dwelling ar	units by o	ccupancy		by co	welling u ndition a ing facil	ind	Oc	cupied dwe	lling un	its		ct monthly rent ¹		one-dwelling- structures
Census tract	Block	Total	Owner occupied	Renter occupied	Vacant non- seasonal not dilap., for rent or sale	and non-	Number	No private bath or dilap.	No running water or dilap.	Total	Persons roor Number reporting		Occupied by non- white	Number reporting	Average monthly rent (dollars)	Number reporting	Average value (dollars)
25 - 1A	34567890114	6890 13482 1979271	65 345 446 15 5 4	3 9 9 6 7 3 2 2 5	2 8	1 3	633 320 1248 185 9	26 4232	26 25 35 25	68 37 121 48 188 9	64 37 119 48 183 7	3 1	4	1 3 9 7 3 0 2 4	96.66 8018 75.50 53.83 50.75	59 320 33 126 33	9.050 10.281 10.800 10.409 9.392 8.333 17.000
	17 18 19 20	9 8 7 1	6 3 4	2 3 1	1	2	8 6 6	3		8 6 5	8 6 5			3 2 1	5 5.0 0	2 2	16.250
25 - 1B	1 2 3 4 6 7 9 10	29 25 17 22 23 4 9	55 24 12 23 23 4	3 1 5		1	57 24 17 21 23 4	1	1	585 1223 48	57 25 17 22 23 4 7	1		2 1 4	37.50	49 20 6 18 20 4 5	7.704 6.875 12.000 13.222 12.600 12.550 14.600
	13 14 15 16	3 5 8 5 0 3 8 4 4	28 12 47 27 3	7 340 3 10 1	1 5 1	1	36 354 48 38 4	1 5 3	1 5 1	352 50 37 4	35 351 48 37 4			5 344 2 11 1	58.60 55.75 41.09	23 7 44 20 3	10.652 9.428 8.568 8.875 10.166
	18 19 22 23 24	10 82 53 22 39	3 5 6 4 3 0 18 3 5	11 21 4 4	1 2	1 6	7 8 5 3 2 2 3 8	1 2 2 1 2	1 2	75 51 22 39	7 4 5 0 2 2 3 9	1	1	1 3 5 21 4 4	3333 4820 4266 2850 2700	5 4 2 1 1 8 3 2	7.335 8.500 7.177 7.365
	25 26 27	23	18	4	1		23	2		5 5	22	1		1		15	6,800
	31 32 39 40	7 2 1 9	8	1			9	2		7 9	9			1	46.56	7	13.333
25 - 2A	24557890113	147 28 25 44 38 98 4 5	5 5 6 2 2 4 3	9338544 34634 921 108	2	1	1469 28 25 44 38 96 45 112	1 4 4 2	1 3 3 2	1469 2854 3664 39 45 111	1459 285 244 36 94 45 110	7 2 3 4 6 1 1	1469 285 444 366 963 4111	903 285 416 932 109	7637 3233 3278 3544 3146 3311 3194	50 5 2 1 1	8.672 7.160
	14567 11890 1222 223	99 82 44 69 427 28 41 1835	88 75 43 5 7 18 25 31	7 5 1 63 42 9 19 5 180 4	1 8	3	97 81 43 65 49 27 40 182 3	1 18	1 2	95 80 448 649 228 3035 1835	95 72 44 58 49 27 26 29 182 32	5 6 1 8 8 3 1 1 7	94 764 44 649 111 28 30 180 35	7 4 59 42 9 19 4 178 3	5114 46.50 38.22 38.00 38.66 38.50 38.50 38.06 37.66	87 69 40 4 7 6 32 3	5.703 5.766 5.447 6.000 7.985 5.666 8.234 6.966 5.720
	24 25	389 64	110	263		16	361 64	4	2	373 59	3 6 5 5 6	3 6 3	372 59	253 55	4 3.8 4 3 1.7 4	96	6.504
25 - 2B	1356890 11123	25 14 15 30 25 38 14 120	20 55 7 10 16 27 12 10	4 8 8 8 1 7 9 1 1 1 2 2 9 9	1	1 1 2	25 115 30 247 130 120	4 13 1 5 6 5 2 2 5	28 15 63 22 5	24 1357 2258 1420	243 1155 277 258 1420	11112		38 8 16 10 11 22 9	30.00 17.00 29.75 34.75 39.75 36.90	192699123511199	3.478 5.116 16.944 7.250 7.313 7.000 8.363 7.777 8.222
	18 19 21	1 3 2	3				3	1		3	3					3	4.333
	2 2 2 6 2 7 2 8 2 9	1 5 10 2 10	4 9 5	1 1 4		1	10 10	3	3	5 10 9	5 10 9	1		1 1 3	5 6 .6 6	3 8	6.566 7.037 5.366

¹For renter - occupied dwelling units and vacant nonseasonal not dilapidated units, for rent.
²For owner - occupied dwelling units and vacant nonseasonal not dilapidated units, for sale only.

Table 3.—CHARACTERISTICS OF HOUSING FOR CENSUS TRACTS, BY BLOCKS: 1950—Con.

		τ	ll dwelling	units by o			All di	welling u	nits		cupied dwe			Contra	ct monthly	Value of or	ne-dwelling-
		ļ		d tenure		<u> </u>		ndition a		Uci	Persons		100		ent ⁱ	unit st	ructures
Census tract	Block	Total	Owner occupied	Renter occupied	Vacant non- seasonal not dilap., for rent or sale	and non-	Number reporting	No private bath or dilap.	No running water or dilap.	Total	Number reporting		Occupied by non- white	Number reporting	Average monthly rent (dollars)	Number reporting	Average value (dollars)
25 - 2B	30 33	11	3 7	1 3	·	1	11	3	2	4 10	10	1		1 3	5 5 6 6	3 6	2.500 8.650
25 – 20	1 4 5 7 8 9 10	8 17 78 58 51 54 6	6 14 38 35 44 5 25	2 2 3 2 3 6 2 1	1	1 3	8 17 78 58 52 54 6	2		8 16 77 58 50 5 4 6	8 16 76 56 50 54 6	1 2		1 2 3 2 2 5 2	4 2.7 8 4 0.7 7 4 3.4 0	10 10 10 37 5	6.625 7.200 8.500 6.600 7.329 8.300
	12 13 14 15 16 17 18 19 20	9 66 9 4 41 7 15 2 13	7 49 7 3 26 3 8	16 2 1 14 4 6		1 1	9 62 9 4 39 7 15	1 4 2 2 8 2 2 2	1	65 9 4 40 7 14	62 9 4 39 7 14	1 1		1 2 1 3 2 1 3 4 5 2	3115 41.00 42.50 36.40	3 5 4 2 9 2 5 9	7.125 5.750 6.777 5.625 4.921 6.500 7.000
	22 2456789012 22 2222222355	1 18 17 15 14 19 15 174 28 10 14 10	14 11 4 11 13 11 132 19 9	4 5 1 2 6 4 9 8 1 3 1		1 1 3 1	17 155 149 154 280 104 10	2 6 1 30 4	2	18 16 15 139 15 171 27 10	17 155 139 151 171 27 10	1 1 2 1	1	4 2 6 4 3 8 3	4425 4225 3433 51.75 47.02 40.00 48.00	13 6 4 8 10 102 14	7.923 7.833 7.735 6.9325 7.600 6.976 5.175 5.714
	33 34 35	7 9 10	5 8 8	2 1 2			7 9 10	2	2	7 9 10	10 7 9 10	1		2 1		8 4 7 8	6.250 6.375 7.100 7.000
25 - 3A	3478901123114	182 155 165 2507 2507 9	3 9 14 18 16 36 24 3	5 6259236	2 1	1	8 15 16 25 25 48 28	2 2 21256	1 1 6	8 156 235 487 29	8 15 16 23 25 45 27 8	1 1 5 2	1	5 62 69 113 5	20.00 21.66 42.33 28.55 35.81 41.60	3 9 14 19 14 31 21	4.333 5,111 4.807 4.526 4.428 4.861 4.585
	1567 117 11890 122 2245	35 36 10 29 24 68 50 48 44	27 28 58 14 63 44 43 38	7 8 5 1 0 5 6 2 5 6	1		34 36 10 28 24 68 50 48 43	1 5 2 4 2 2 7	2 2 1	34 36 10 29 24 68 50 44	34 36 10 29 24 67 50 48	1 1		7 7 5 1 9 4 5 2 5 6	4228 3428 5240 4255 2725 3460 4620 4416	27 21 37 89 59 30 36	4485 5280 5203 5237 5144 5300 4775 9483
	29 331 333 335 335 336 338	162 449 47 331 38 523	1 5 18 31 4	162 544 46 335 1919	1	1	15 51 43 46 32 11 36 48 10	1 1 7 13 15	1 6 8 8 3	16 52 44 97 33 10 37 52 13	16 52 44 9 47 33 10 35 52	2 2 2 3	10 37 50 13	16039635809 435809	4 2,8 1 4 1,9 8 4 1,9 7 3 8,1 1 4 0,3 0 4 1,6 3 3 2,8,7 2 2 8,9,5 2 8,3 3	4 16 26 4	6,375 5,243 4,900 4,100
	39 40 41 42 43 44 45	8 6 2 5 4 4 4 1 4 8 3 2 1 1	355 589 41	820 392 392 398 10		1	83 24 41 39 47 32 11	15 5 6 10 4 1	13 3 4 4 1 1	85 25 44 40 48 32 11	84 25 44 39 47 32	12 3 2 4 8 3	85 25 44 40 47 26 11	820 37 31 38 27 10	36.95 36.25 37.72 34.83 37.68 39.81 39.20	3 5 5 8 8 4 1	3,066 5,300 4,280 4,2862 5,485 6,000
25 - 3B	3 4 5 6 7 8 9 11 12	11 5 8 10 6 12 12 2	3 2 1 2 3 7 4	8 3 7 8 3 5 8			11 8 10 12 12 12	5345223	2 1 1 2 2 2 2 1	11 5 8 10 6 12 12	11 5 8 10 6 12 12	1	2 1 1 2	8276257 4	2612 2114 2216 2720 3114 2450	1 2 1 3 1 2	4.100 6.025

Table 3.—CHARACTERISTICS OF HOUSING FOR CENSUS TRACTS, BY BLOCKS: 1950—Con.

		A	ll dwelling ar	units by o	ccupancy		by co	welling w ndition s ing facili	ind	Oc	cupied dwe	lling un	its		ct monthly rent ¹		ne-dwelling- tructures
Census tract	Block	Total	Owner occupied	Renter occupied	Vacant non- seasonal not dilap., for rent or sale	Other vacant and non-resident	Number reporting	No private bath or dilap.	No running water or dilap.	Total	Persons room Number reporting		Occupied by non- white	Number reporting	Average monthly rent (dollars)	Number reporting	Average value (dollars)
25 - 3B	13 14 15 16	27 47 77 24	20 30 52 17	7 17 24 7 5	1		25 47 65 2	7 28 12 4	5 7 1	27 47 76 24 9	27 47 65 24	1 4		7 16 18 6 5	31.42 26.12 32.44 23.83 21.40	18 14 38 17	4.427 3.314 6.115 5.117 7.333
	18 19 20 21 22	9 3 43 10 23 12	3 3 4 3 10 5	9 7 13 7			9 3 38 10 23 11	6 5 4 11	1	3 43 10 23 12	3 38 10 23 11		1	5 7 11 6	21.60 28.42 25.81 20.33	3 31 3 9 4	4.666 10.751 4.666 4.555 2.875
	2678990123334	9656529715 8514715	6 9 4 7 8 4 8 9 3 3 1 1 9	37 12 64 9 13 46	,	1 1 1	965 6577 477 186 421 225	68 31 37 93	12 3 2591	9656428 8528614615	965680 471845125	2 2 1	2	37 12 33 39 1126	2833 2685 40.00 46.00 32.77 32.27	69 34 67 36 55 26 15	2.703 3.730 4.000 6.770 6.570 6.140
	35 36 37 38 39 44	13 37 40 36 6 33	8 16 35 31 6 24	5 20 4	1	1 5	12 36 36 28 6 33	2 3	2 2	13 36 39 31 6 33	13 36 38 28 6 33	. 2		4 21 4 8	3 4.7 5 3 6.8 5 3 7.5 0 4 9.3 7	6 8 33 24 3 20	5.583 5.362 6.712 6.233 6.600 6.480
25 - 4	1 3 4	7 32 2	7 16	15	1		7 31			7 31	7 29	3		16	4 5.6 2	6	9.383
	5 7 10 11 12 13	6 4 37 24 12	5 2 17 8 8	1 2 19 15 3	1 1	1 1	6 1 37 20 10	1 7 10 2 1	1 5	6 4 36 23 11	6 1 36 23 9 5	2 2 1		1 17 14 3 3	5011 3628 6833 3333	4 3 3 6	6.300 7.000 9.333 4.633
	1 4 56789012334	4 9255283222120	3 60 42 20 22 11 39	1 3 11 32 46 7 1 15 21	1 1 1	1	4 925 3770722222129	1 2 2	2	9 31 7 1 1 2 1 1 2 1 1 6	8 313 770 17 22 12 160	1 4 5 1		1 223557 151	47.75 47.66 46.91 44.42 38.00 51.52	3 5 14 9 2 7 1 22 11 4 21	6.1 6 6 6.8 0 0 5.0 0 0 5.3 6 6 4.9 2 8 6.1 3 6 5.6 9 0 4.6 2 1 9
	2578990123 333333333333	40 59 32 19 16 30 12	33 1 27 15 10 19	7 5 7 5 3 5 1 0	1 1 1	1	4 0 5 8 32 1 9 1 5 2 9	2 4 2	2	405 82 18 15 29	38 58 32 18 14 28	3		7 5 8 4 3 4 10	66.42 64.00 30.62 50.75 43.33 26.50 28.80	32 21 15 9 20	7.885 5.966 5.033 3.730
	35 36 37 38 39	3 9 5 4 4 4 5 3 5	27 25 35 5 23	29 9 10	2		5 3 4 4 5 3 4	7 1 10	1	39 54 44 5 33	5 4 4 4 5 3 3	2		29 9 10	29.81 41.72 17.77 46.50	8 33 5 21	7.033 6.787 6.348 5.840 6.419
	4 0 4 1 4 2 4 3 4 4 4 5	2 69 28 44 47 30	66 22 29 33 29	2 5 13 13	1	1 2	68 24 44 46 30	2 2 1 2	1	68 27 42 46 30	67 26 42 43 30	1		1 4 13 12	4625 5130 6050	62 20 15 19 28	6,938 6,910 6,486 6,863 7,014
	47 48 49 51 52 53	24 35 25 14 32	7 10 2 16 1	16 23 3 9 13	1 2		24 35 5 25 13	3 3 3 6 8 8	1 2	23 33 5 25 14	22 31 4 25 14 3	1	1 3	17 24 26 12 2	3517 3654 3516 2416	2 1 1 1 1 1	8.681
	5 4 5 5 5 6	2 8 15	10	8 5			8 15	10		8 15	15	1	3	8 5	31.62 36.40	9	2.94
	55 6 6 6 6 6 6 6 6 6 6 6 6 6 6 6 6 6 6	4 36 18 18 24 21 12 12 13 15	2 17 9 12 17 15 8 22 8	28 18 9 6 7 6 4 3 5 7	1		4 36 18 18 24 21 11 28 15	2 4 3 1 5 2	1	35 18 18 24 21 11 27 15	45 188 184 201 117 125	1		2 17 8 6 6 5 3 3 5 6	3517 3162 4333 3516 37.60 5633 32.66 42.60 24.66	1 17 7 7 14 11 5 7 16	5.413 4.928 6.17 7.30 5.95 7.90 10.642 7.843

Table 3.—CHARACTERISTICS OF HOUSING FOR CENSUS TRACTS, BY BLOCKS: 1950—Con.

		A	ll dwelling	units by o	cupancy		by co	welling un ndition a ing facili	nd	Oce	cupied dwe	ling uni	its		ct monthly rent ¹		ne-dwelling- ructures
Census tract	Block	Total	Owner occupied	Renter occupied	Vacant non- seasonal not dilap., for rent or sale	and non-	Number reporting	No private bath or dilap.	No running water or dilap.	Total	Persons room Number reporting		Occupied by non- white	Number reporting	Average monthly rent (dollars)	Number reporting	Average value (dollars)
25 - 4	6690 771 773 775 775 777	27 18 19 10 10 10 10 10 10 10 10 10 10 10 10 10	198 128 185 225 238	1 8 9 6 1 1 3 5 8 2 1 2 3 5 8 2		1	37 18 19 16 23 28 47	4 3 2 1		3778963080 118963080 23080	377189196230850			1695 11338 12	4 5.5 0 5 7.6 6 4 7.4 0 4 3.0 0 3 1,3 3 4 9.1 2 5 1.5 8	10 5 11 17 14 17 22 12 30	6.500 9.600 7.600 8.117 7.214 6.529 7.288 5.906
	78 79 80 81 83 84 85 86	28 36 31 52 147 36 18 12 15	22 36 27 25 114 31 15 6	4 27 29 4 1 4 6	2 4 1 1		276 3312 536 1366 182 15	1 2 1	1	26612356725 1 1 1 1 1 1 1 1 1 1 1 1 1 1 1 1 1 1 1	26 31 35 35 14 35 16 7 12 15	3 2	1	3 47 30 4 46 4	4 6.6 6 5 5.0 0 4 3.3 3 4 9.4 0 5 5.0 0 6 0.2 5 3 3.8 3 4 5.0 0	23 36 27 20 87 20 10 10	7217 6,972 7,329 7,475 7,418 7,166 6,900 7,250
	889991 991 993 995 995	29 21 48 30 49 13 26 14	11 10 12 12 7 11 4 9	181368 18022 2243		2	291 48 309 133 26 143	32 122 712	1 1 1	291 480 473 13663 4	29 21 48 30 47 13 26 31	2 2 2		816892222 11313 8	3 2 1 6 4 7 4 5 4 8 5 0 4 7 2 2 4 6 1 0 4 2 5 0	8 8 11 6 6 1 1 5	6.06 2 6.50 0 7.1 3 6 6.50 0 7.3 3 3
	989 1001 1003 1004 1005 1007	5 11 14 10 3 10 8 17 11 62	3 8 11 8 18 7 15 8 58	2332221224	1		5 11 14 10 3 10 8 16 11 62	2 2 1		5 11 14 10 3 10 8 17 10 62	5 11 14 10 3 10 8 16 10 62			& M M & & & & A A M M	39.66 52.66 59.33 55.66	37 96 1662 165 55	9.00 0 9.38 8 9.00 0 9.66 6 1 1.16 6 1 0.16 6 8.00 0 8.1 4 0
	1099 1112 1112 1114 1115 1116 1117	1 0 5 8 2 1 0 0 7 4 7 3 1 5 1 6 6 5	266550 250411 115264	76139921122	2 5 2 1	1	103 82 99 74 72 14 15 4 6	2 2		102 77 98 742 15 16 4 65	102 778 742 115 1465	7 1 5 7 2		77 75 92 49 23 1 12	4 4.55 52.21 4 5.83 4 5.73	412434263 12411	8,750 6,708 6,970 6,569 7,500
	118 120 121 122 123 125 126 127	2 7 7 2 2 1 1 18 10	6 6 8 17 8	1 1 1 2			7 6 9 18 10	1	1	7 7 9 18 10	7 6 9 18 10			1 1 2		5 4 7 17	8.20 (11.75 (12.14) 7.55 (7.07)
	129 1331 1332 1334 1336 1336 1338 140	34 44 9 36 52 34 14 18 19	16 13 19 9 7 3	20 22 29 48 34 11 11	2	1 1 1	34 44 96 50 33 14 18 19			33 33 41 96 51 31 11 11 11 11 11 11 11 11 11 11 11 11	33 33 419 36 511 34 118 19	3 1 1 4 1		17 20 23 29 49 33 14 18	4 2.9 4 4 4.4 0 4 5.7 8 4 5.9 6 5 0.0 6 4 6.0 0 4 1.8 5 4 4.7 2 4 5.7 2	2 8 8	8.75 (
	141 142 143 144 145 1467 148 1150 1151 1152	428 168 439 531 148 440 292	2 1 7 1 4 1	40 187 43 59 31 14 639 337 21		1311	428 1683 531 147 6402 221	2 10 3	2 10 3	428 188 439 114 640 281	4188391459781 633781	2 7 4 5 2 1 9 1 3 4 2	2	40 187 43 59 31 14 60 383 27	42.3.2.4 42.3.4.2 42.4.4.4 42.5.4.4 45.5.6.9.9.9 22.9.9.5	4 1	9 ,5 2
25 - 5	1 2 3 4	39 108 335 14	22 99 56 11	17 9 258 3	17	4	39 108 327 13	1 1 3	3	39 108 314 14	39 108 309 14	2 10		14 7 271 2	4 4.5 0 5 7.5 7 4 7.8 4	6 99 55 11	7.16 6.77 6.53 7.96

Table 3.—CHARACTERISTICS OF HOUSING FOR CENSUS TRACTS, BY BLOCKS: 1950—Con.

		A	ll dwelling ar	units by o	ccupancy		by co	welling u ndition s ing facil	ınd	Oc	cupied dwe	lling un	its		et monthly rent ¹		ne-dwelling- tructures
Census tract	Block	Total	Owner occupied	Renter occupied	Vacant non- seasonal not dilap., for rent or sale	Other vacant and non- resident	Number reporting	No private bath or dilap.	No running water or dilap.	Total	Persons roor Number reporting		Occupied by non- white	Number reporting	Average monthly rent (dollars)	Number reporting	Average value ' (dollars)
25 - 5	5678912356	6584224676 1742 1666	398530 35304524 124	369592 42 33 52 2	1 3	1 1 1 1 3	55582724670 11731 640	1 4	2	657022 417022 114566	457 770 312 456	561113		36 88 35 36 1	37.00 5633 33.87 38.80 39.27	26 28 8 4 5 2 2 S	5,925 5,992 3,950 6,750 8,900
	17 18	6 6 3 5	3 2 2 0	3 4 1 5	'	د ۱	66	12	2	246 66 35	244 66 35	27 5 3		219 33 15	3 4.68 4 6.7 5 4 6.66	11 23 18	7.545 4.891 5.355
	19 20 22 23 24 56	2 60 71 54 49 23 9	32 34 27 41	26 36 24 8 23 9	1 1	\$ \$	5 9 7 0 5 3 4 9 2 3 9	.4		58 70 51 49 23 9	56 69 51 49 23 9	1 2 1 4 1 3		25 36 22 8 39 13	4 5.5 2 4 41 6 4 51 8 4 51 2 2 8.3 9 2 8.8 8 3 0.4 6	8 20 3 39	6.637 8.000 6.666 4.602
	22233333333333333333333333333333333333	12387415 22413	1	1242 1242 1242 1242 1242 1242 1242 1242	8	1 3 1	12387405123 635123	3 2	3 2	123874255292 123874253292	12 23 47 26 51 34 20 9	1 8 4 1 1		123 487 605 209 12	3016 4313 4047 4303 3225 3113 3971 3990 3411 3083		1.
	37 38 39 40 41 43 48	22 4 11 8 16 2	6	20 4 10 8 16	2 ['] 5	1	2 2 4 1 1 . 8 1 6	1	1	20 4 10 8 16	20 4 10 8 16	4 3		22 4 10 8 16	31.04 33.00 30.50 30.12 26.06	5	11.100
	49 50 51	3 0 1 0	6	23 10		1	3 0 1 0			5 29 10	29 10	2 1		23 10	33.60 29.26 29.40	. 6	9.666
	52 53 54 55 58	20 16 14	1	13 16 13	5	2	19 16 12			13 16 14	13 16 12	3 1 2	1	18 16 12	22.00 30.44 30.81 28.50		
	59 61 62 63 64	16 14 32 18 27	1 5 16 10 15	15 7 16 7 10	1 1	2	16 14 32 18 26	9 1 5 7	7	16 12 32 17 25	16 12 32 17 25	1 1		13 7 16 7	31.84 25.00 48.43 36.57 22.81	1 2 4 6 10	5375 5166 4590
	55678946789 77789	1962145814534	8 6 4 5 1 3 1 6 3 1 8	6 13 4 17 57 277 13	3	1 1 5 1	159 461 135 450 450 34	8 2 4 23 14 16	2 2	1961145301 4961345301	14 19 46 11 43 43 439 31	1 1 1 2 1 2 1	1	6 1 3 1 7 5 7 6 3 1 7 8 8 1 1	3750 4125 36.00 40.42 86.60 24.62 33.03 24.46	3 5 46 57 10 31 8 57	2.666 3.828 3.598 3.598 5.612 5.212 4.285
	88888888888888888888888888888888888888	494 6891 9030	215546691 231	2203 127 304 8	1 3 1	5 2 2	918619039 519039	21 16 13 5 3 7 5	17 14 3 1	44 61 8 57 11 9 46 13	44 61 8 56 11 46 13	5 4 1 1 1		21 17 19 1 18 48	29.80 32.29 33.00 38.37 21.75 28.12	14 35 4 29 5 4 4 8 20	5.371 5.014 13.250 3.689 4.166 4.800 6.320 4.875 4.620
	90 91	45 32 41	26 18 27	15 11 13	2	2 3 1	28 36	20 21 12	11 9 3	41 29 40	29	3		15 11 10	4 0.0 6 3 2.7 2 3 4.2 0	25 14 18	3,360 2,671 2,794
	94 95 96 97 98 100 102	6 6 8 10 23 3	2 2 5 16 3	54 556		1 1	8 10 22 3	2 4 10 20 2	1 4 3 8 11	5 6 7 10 22 3	4 6 7 10 22 3	2 1 2	19	5 4 5 4 5	17.00 16.75 22.60 16.00 18.40	2 4 15 3	2,250 4,000 5,666
	115	1 3 20 11	2 10 7	1 8 4	2		3 20 11	1 13 9	1 1 2	3 18 11	3 18 11	1	1	1 8 4	2425 2125	9 5	5.611 4.700
25 - 6	s	253	19	216	1.5	3	251	11	:	235	233	42	197	230	27.52	16	3,843

Table 3.-CHARACTERISTICS OF HOUSING FOR CENSUS TRACTS, BY BLOCKS: 1950-Con.

		A	ll dwelling ar	units by o	ccupancy		by co	welling u ondition oing facil	and	Oc	cupied dwe	lling un	its	Contra	ct monthly rent ¹	Value ² of unit	one-dwelling- structures
Census tract	Block	Total	Owner occupied	Renter occupied	Vacant non- seasonal not dilap., for rent or sale	Other vacant and non- resident	Number reporting	No private bath or dilap.	No running water or dilap.	Total	Persons roor Number reporting		Occupied by non- white	Number reporting	Average monthly rent (dollars)	Number reporting	Average value (dollars)
25 - 6	90 11 12 13 14 15 16 19 21	9642292699 122512215	60 10 7 155 15 3 11 7 48 8	3277551981	1	4 1 1	8131980469 124180469	711218 31218 488 1194 11414	2915165241	9242082669 312512215	9242980569 31241215	1 6 3 9 1 3	6 31 14 21 47 17 17 14	3 19 7 33 15 9	42.66 21.00 20.71 20.00 261.8 25.66 23.44 30.33 33.71	57 33 10 39 45 8	252442 14663 15000 20588 20588 2958 493
en e	234567890 222223	665028181869	7 10	6550281889	1	1	650281866 5332211	14	æб	655028 3381 2851 19	540281859 665332211	1 2 3 4	1	550281888 66533328	41.47 43.98 44.12 43.03 41.89 44.00 43.17 32.00 26.12	7 8	2 & 8 5 3 2 5 0
26 - 1	1234567890	6 22 47 35 4 10 15 17 46	45 15 13 27 36 62 83 38	2768149563 149563	1.3	1	61 47 3 40 11 11 45 45	3 7 2 2 2 4	2	6275405745 1157445	62273440 1157445	1		27 157 139 45 12	4 8.5 7 4 7.8 0 4 6.8 5 4 6.6 6 4 4.6 6 3 6.7 5 4 9.8 5	39 10 20 24 67 27	10.000 10.666 12.038 11.600 8.000 9.666 12.000 9.374
	11 12 13 14 17 18 19 20 22 22	157 142 103 252 276	10 18 7 17 110 316 219 6	5975 2898	1 3		156 142 135 235 366	1 2 3 3	1	15742 12034976	157420342976	1		5 9 7 5 2 8 12 7	5 1.2 0 4 8.0 0 4 5.0 0 5 1.6 0 5 6.8 7 5 2.2 5 4 4.2 8	6533091225	7,233 8,100 7,333 8,230 10,120 9,262 11,272 10,541 10,540
	23 24 25 27	27 6 5 2	18 6 5	8	1		27 6 5			26 6 5	2 6 6 5	1		7	5 4.57	1.2 6 5	11000 11083 9700
	28 29 30 31 32 33	63 40 43 41 39 14	45 25 32 21 23 11	15 14 10 20 15	1	2 1 1	63 40 43 41 38	2		60 39 42 41 38 14	60 39 42 41 38 14	2		15 15 10 18 11	4 9.8 0 4 6.0 6 3 9.5 0 4 7.6 1 4 5.5 4 4 2.0 0	35 19 22 12 13	9.365 10.368 9.409 9.000 9.861 8.285
	3567890123 4443	9 28 21 57 31 135 74 69	8 20 15 30 18 29 49 60 32	1 7 6 23 19 3 4 23 8 7	1 4 2 2 2 1 1		98 26 55 11 57 49 40	3 7 2 1 1	1 1	9 27 23 53 7 13 7 28 39	9 27 213 34 113 718 39	1 1 2		17 6 4 8 3 5 4 8 6	5 4.57 4 6.66 4 8.79 4 6.44 4 1.66 4 7.00 4 2.00 6 0.12 3 8.8 3	76223555197	10.714 11.781 11.583 10.183 8.500 12.200 9.700 11.712 8.328 7.537
	4567890123 444455555	2 1 1 1 47 99 4 7 0 5 6 2 5 8 4 5 8	167 355 551 355 4235 25	25 110 33 148 1188 122	11 4 1 1	8 1 3 1 1	209 479 78 54 61 45 8	9 57 42 13 52	2 1 1 1	192 46 95 74 67 53 60 45 27	192 42 974 663 645 27	2 2 1		25 109 221 1166 1122	5 0.4 0 3 9.9 0 5 2.6 8 5 1.5 0 4 6.5 0 4 7.0 6 4 4.5 0	1 5 4 6 5 5 4 5 3 5 2 2 2 2 2 2 2 2 2 2 2 2 2 2 2 2 2	9.039 11.326 11.577 10.588 7.221 7.980 7.521 7.880 7.885
26 ~ 2	123456780	620 8239 1 5302 9	45 9 54 19 10 5 15 71	19 11 28 4 9	2		502395102 821 29	10 2 2 13	5	64 20 82 23 19 5	64 20 82 23 1 5 1 20	1 2		20 11 27 4 8	4 9.1 0 7 7.1 8 4 4.5 9 4 5.5 0 3 4.8 7	30322533 42533 110	7.326 8.666 8.121 10.133 9.500 9.500
	11 12 13 14 15	16 82 71 66 118	11 63 54 48 65	15 18 17 17 52	1	1 1	16 81 71 66 118	9 2 1	2	92 62 16 81 71 65 117	92 62 16 80 71 65 117	1		18 14 17 16 17 52	5 4.5 0 4 7.4 2 4 0.0 0 4 9.9 4 4 0.1 2 4 6.5 8 4 1.9 6	52 41 70 45 35 23	8.401 8.117 8.000 8.538 9.888 9.857 9,956

Table 3.—CHARACTERISTICS OF HOUSING FOR CENSUS TRACTS, BY BLOCKS: 1950—Con.

		A.	l dwelling an	units by o	cupancy		by co	welling u ondition s oing facil	and	Oce	cupied dwe	lling un	its	Contra	et monthly rent ¹	Value ² of o	ne-dwelling- tructures
Census tract	Block	Total	Owner occupied	Renter occupied	Vacant non- seasonal not dilap., for rent or sale	and non-	Number reporting	No private bath or dilap.	No running water or dilap.	Total	Persons roor Number reporting		Occupied by non- white	Number reporting	Average monthly rent (dollars)	Number reporting	Average value (dollars)
26 - 2	1901234 22234	1 07 226 5 1 0 3 6 1 9	77 20 40 31 20 13	28 10 18 13	2 1		107 26 51 40 33 19	2 1 6	1	105 260 59 336 19	105 26 50 33 33 6	1.	-	2960912 1091	4 0.7 9 5 3.3 3 4 6.7 0 5 0.8 8 4 2.4 1 4 9.3 3	534 131 228 68	9,801 9,892 8,1331 7,365 7,25
	25 26 27	18 4 17	12 3 15	4 1 2	1	1	18 4 17	5	3 5	16 4 17	16 4 17			1 2	5 3.2 5	10 2 13	7.500 8.253
	89012345 333333	56 8 17 21 5 29	37 16 18 21 19	19 4 1 3	1		5 6 8 1 6 2 0 5 8	10 2	2	5 6 8 1 7 2 1 5 8 8 8 8 8 8 8 8 8 8 8 8 8 8 8 8 8 8	56 17 21 5			19 4 1 2	4 6.5 3 4 9.7 5 3 6.0 0	2 4 2 1 4 1 4 5 1 4	7.833 10.500 9.807 9.800 7.664
	35 36 37	19 20 12 23	14 9 22	6 3	1		19 20 12 23	4	1	19 20 12 2	19 20 12 22	1		4 3	3 4.0 0 5 2.3 3	19 9 5 22	8.815 7.777 9.900 7.072
	3 8 4 0 4 1 4 2	5 2 4 7 2 5 6	50 32 23 21	2 15 3	1	1	5 2 4 6 2 3 6	9	9	5 2 4 7 2 3 6	5 2 4 7 2 3 6	ì		1 1 4 1 3	2 9.6 4 2 6.6 6	49 22 21	8.338 9.250 6.371
	4 3 4 4 4 5 4 6 4 7 4 8	25 121 48 9 14 7	21 85 43 7 10	3 4 5 2 3 1	1 2		25 121 48 13	20 5	3	24 119 48 9 13	24 119 48 9 13	4 1		30 5 20 21	4 2.5 0 4 5.7 0 5 3.0 0	15 63 37 5 6	8.533 9.168 8.981 7.300 5.916 9.900
	4 9 5 0 5 1 5 2	8 17 2 38	6 9 20	2 7 13	1	1 4	8 17 38	8	6	8 16 33	8 15 33			2 7 12	3 5.5 7 3 4.7 5	4 9 15	12.500 7.500 10.340
	5 3 5 4 5 5 5 8	7 2 3 2	6	2	***		3	5		3	3	1	,	2	34.73	1	10,400
26 - 3	1234567801	9899131332 5651315188 1	9023027217	10 187 11 113 15 15	9 1 7 9	1	97991111312 151312	1 2 1 4 2 4	1 1 1	589911303 15177	98999130031772	1		9 13 17 6 11 11 11 13	50.00 33.38 50.17 562.27 55.90 71.27 416.60	43 36 36 9 14 90 113 55	8.497 9.689 7.644 8.055 9.050 4.573 8.33
	1146789012 212	5456244379 6894437498	447 7444 3509 4884	1592541195	8 1	1 2 1	684561 95441 7437 88	2	1	5789361 4414 7437 499	57835460 9460 3460 7437 989	8		1 & 6 9 1 5 4 1 0 1 9 3	6 8.0 8 4 2.5 0 4 8.0 0 5 7.4 0 4 9.2 5 5 5.8 0 4 2.5 5 5 0.3 3	49 74 42 32 25 56 37 82 83	7.73 2 8.00 0 9.64 2 10.72 8 11.28 0 8.85 1 7.87 7
	245789901245 22233333333	46 41 15 167 138 724 134 25	438 383 1183 774160 19	33 2866315 4 5555 155	1 1 4 1 1 3	1 9 1	46 41 15 1650 134 706 133 24	2	3	44 155693914 1623633 15312	4413559290 11623630 153632	1 1		32 476 58 1480 55	7 1.0 0 5 4.6 1 5 6.8 3 5 2.7 2 5 1.2 6 5 9.0 0	415319850 17985042 40312	8.1200 9.226 8.1200 10,538 10,538 10,538 10,538 8.123 8.123 8.123 8.29
	36 37 39 40 41 43 44	23 48 296 14 96 27	22 40 214 10 1	1804262 8 9 2	2		24904365 21965	3 1 2	1	238 494 29143 67	24819 66 2 2	1		1 6 74 92 92 81	4 6.3 3 4 5.7 7 4 4.5 5 3 9.8 3 4 4.8 0	19 19 128 6	7.236 9.366 9.226 18.583
26 - 4A	2 3 4	21 3 2	11	10			21 3	10	10	2 <u>1</u> 3	21 3	1		8 1	31.62	10	11100
	5 6 7 9 10 11	1 3 5 12 1 6	2 3 10 3	1 2 2 3			3 5 10	1 1 4 2	1 1 4 2	3 5 1 2 6	3 5 11			1 2 1	36.66	2 2 10 3	5,880 33.500

¹For renter - occupied dwelling units and vacant nonseasonal not dilapidated units, for rent.

²For owner - occupied dwelling units and vacant nonseasonal not dilapidated units, for sale only.

Table 3.—CHARACTERISTICS OF HOUSING FOR CENSUS TRACTS, BY BLOCKS: 1950—Con.

			ll dwelling				All d	welling u	nits and	T	cupied dwe	-		Contra	1950 — Co	Value of o	one-dwelling-
Census tract	Block	Total	Owner occupied	Renter occupied	Vacant non- seasonal not dilap., for rent or sale	and non-	Number reporting	No private bath or dilap.	No running water or dilap.	Total	Persons roor Number reporting		Occupied by non- white	Number reporting	Average monthly rent (dollars)	Number reporting	Average Value (dollars)
26 - 4A	115678902334 1202334	244256623496023 18232	1 1 1	52 183 52 183 231 444 177 192 3	110	4 2 1 3 3 3 1	5483514192 1132	1 2	1 2	52835 1623 1723 1723	52 18 62 25 30 43 174 20 32	1 3 1		282514192 5162514192 1	3 8.8 0 3 3 3 0 6 3 3 5 2 3 3 5 2 3 3 4 0 9 4 2 9 0 4 1 8 4 4 3 8 4		
# 1	25689901233455	3 4 1 17 18 68 31 46 18 19 41	1	3 2 1 1 2 1 4 6 8 2 8 4 6 1 8 1 9 4 1	3 4	1	34 114 18 67 31 46 18 19 40	1	1	32 113 144 688 46 18 19	32 110 14 68 28 46 18 19	2 1 2 1 1 1	1	3 4 1 1 1 1 8 6 6 8 4 6 1 8 1 4 0	41.97 43.21 42.72 43.46 35.89 36.65 45.61 45.68 43.97		
	3 6 3 8 9 9 4 1 1 4 2 4 3 4 4 6 4 7	1978561 431618 1658328	1	197 477 315 556 138	1	3 2	18 377 35 16 57 12 29	1	1	19774756755138	197 377 376 556 137	18 25 2		127 1347 15763 138	43.77 45.40 4112 39.80 38.37 36.49 36.67 37.46 4218		
	8901234567 4455555555555555	44 38 50 18 28 19 12 40	1	3796889829 119829	1	1 1 1	41785889829 139	1	1	447916881982198240	437 49 168 18 19 128	6 3 2 1		43696888888 4128888888888	4 2 5 2 3 4 9 7 3 6 4 2 3 7 7 7 1 3 6 3 3 3 9 8 3 3 6 1 2 4 0 9 9 1		
	5 9 0 2 3 5 6 6 7 6 6 7	18 4 13 5 8 3 16	333613	18 10 2 2		જ	18 4 13 5 8 1	3 7 2 3	3722	18 4 13 5 8 1 3 16	18 4 13 5 8 1 3			18 19 22 2	45.05	213413	4.900 3.750 9.333
26 - 4B	1 2 5 7 8 16 17 18 20 21	3 6 3 4 3 1 0 9 7 9 8	1621396586	2 1 3 2 1 2	-		3634208798	3		3 6 3 4 3 1 9 7 9 8	363420 109798	. 1		2 3 1 3 2 1 2	4 5.0 0	5 295565	5,760 5,977 8,000 6,666 6,000 5,860
	22 23 24 27 28 29 30	15 15 10 10 10 10 10 10 10 10 10 10 10 10 10	9 13 56 63 16 36	1 2 3 3 24 3 8 1 9	-	1 3	10 15 79 54 49 46	1 8 5 11	1 5 4	10 15 79 87 54 49	10 14 79 86 54	3	1	1 2 3 2 3 8 1 2	36.08 38.13 28.76	8 12 47 57 9	6.750 5.800 10.117 4.035 5.222 7.278
	33 4567892 33 333334	436 391081335 881335	28 61 33 68 36 83 60 35 5	15 4 67 112 112 112	1	1 1	31 38 38 38 48 89 85 4	87216	1	4635 38098115 5536	4694 37798014 3798014	1		9 11 5 4 16 10 11 11 12	3 9.4 4 4 1.3 6 3 4.0 0 4 0.2 5 3 3.9 3 3 9.7 0 4 2.4 5 3 1.4 5 3 3.2 5	29 155 35 10 10 13 13 4	6.465 7.375 6.454 7.793 5.811 5.160 6.775 3.877 5.225 7.950
26 - 5	123456789	93337 93137 1115 23567 47	53095 595 482 267 38	3 54 85699	2	1 3 1	890 1017 555 3143	1 1 2	1	892 1114 5272 547	9111336257 8301523557	1 1 1		3 4 2 4 7 5 4 5 7 4 5 7 8	5 0 9 4 4 5 6 1 4 3 2 4 5 0 8 5 4 5 0 0 4 6 8 0 4 8 7 1 3 6 0 0	32330566885 11115	7283 73123 9,025 8,428 7,4631 7,666 8,400

BALTIMORE, MD.

Table 3.—CHARACTERISTICS OF HOUSING FOR CENSUS TRACTS, BY BLOCKS: 1950—Con.

4		A	ll dwelling ar	units by o	ccupancy		by co	welling u ndition a ing facil	ınd	Oc	cupied dwe	lling un	its		ct monthly rent ¹		ne-dwelling- tructures
Census tract	Block	Total	Owner occupied	Renter occupied	Vacant non- seasonal not dilap., for rent or sale	and non-	Number reporting	No private bath or dilap.	No running water or dilap.	Total	Persons roor Number reporting		Occupied by non- white	Number	Average monthly rent (dollars)	Number reporting	Average value (dollars)
26 - 5	10 112 1134 1145 117 118 119	1171 1071 1093 260 203 249	8931 637 332 146 1431	278545 4541 456018	1 1 4	1 1 1	1 0 7 1 8 9 1 3 6 3 6 0 1 1 9 9 4 9	312 445200	1 2 2	112061269259 1049	111 988 76269 1159	2 1 3 4 1 3 2		2 8 8 6 2 4 6 3 3 6 3 6 1 6	486.59.0 486.59.0 463.99.0 563.5 563.5 563.5 543.5	37 18 18 19 8 19 4	8,391 8,933 9,933 9,9300 5,800 9,3714 7,445
	0127456789 2222222222	47226167316 16	30 22 22 23 43 28 36 31	173819851334	1 1 1	2	471 412 451 537 5	9 4 2 2 2 7 10 14	2 1	471 471 3451 3573 5373 15	470 440 453 453 535 1	1 1		14 11 19 19 7 6	4628 3754 4188 4573 2900 4016 4363	22 23 15 12 40 17 25	7.445 7.239 7.366 6.400 6.947 7.305 6.576
	30 31 32 33 34 35 36 37	1231 130 140 431	10 19 9 23 13 9	2 3 1 7 1 1 1 2	1 1 1		15 12 21 11 30 14 10 43	6 3 3 4 6	1	1 2 2 0 0 4 0 2 1 1 2 2 1 4 2 2 1 4 2 2 1 4 2 2 1 4 2 1	13 12 20 10 30 14 10 42			4 2226112	3 5.0 0 6 0.3 3 5 4.7 5	9 18 7 17 12 20	5.666 7,983 7,000 8,647 9,458 5,666 9,995
26 - 6A	1234567802 12312	21078504089	16 14 17 69 27	5602534089		1	21078404988 7404988	252	-	2078404089 76 289	210 227 844 640 2839	2 1 4 1 1 1 1 1 1		5582524089 13 2 3	5 4.4 0 4 7.0 0 4 1 8 6 3 8.5 0 2 5.2 5 2 5.2 3	13 10 11 46 12	8.153 6.740 8.954 8.610 8.500
	1456789012 222	9249106281 12122	1	8249905280 1112112		2 1	9249106281 1221122		i	121121121 121121 121121	122 1 9 9 0 5 2 8 1 1 2 1 2 1 2 1 2 1 2 1 2 1 2 1 2 1	1 2 1 2 1		8 2 4 9 9 0 5 2 8 0 1 2 1 1 2 2 1 1 2 2	230984556685366867994571		
	3567890134	3818555312 11212	10	3 17 18 15 15 13		1	18 18 15 15 15 13	1	1	37 1855553 112	3 17 18 15 13 15 12	2 1 2 2	1	17 18 15 15 15 13	2 2 3 3 3 2 9 6 4 4 0 2 9 5 3 3 2 6 .0 7	7	6,614
	35673441233455555555555555555555555555555555	13372023155 15023155	13 29 20 22 3	3 0 5 2 2 4 4 1	2	2 4	12 61 72 12 48 3	22 4 2 19 3	2 16	139726 146 3 52	137 57 126 146 3	1 4 2 2	1	31 4 1 24	27.06 22.75 24.54 37.50	125 25 19 2 1	7.000 6.440 3.855 3.815
	57 67 67 69 71 72 74 75	11692221108	3	6092222908 1908	3	2	6 1 9 2 2 2 2 1 1 9 7	w w	2	639222 222 1908	609222 10908	3 1 1 2 1 4 1	60	5781222 2221698	3 5 5 5 5 5 5 5 5 5 5 5 5 5 5 5 5 5 5 5	1	
	76 77 78 79 80 81 82 83	11 9 10 9 12 8 10	1	11 9 10 9 11 8 10			11 9 9 11 8 10			119 109 128 100	11 9 10 12 8 10	1112112		8 7 6 9 10 7 9	3112 31.57 35.07 35.44 25.40 34.85 34.11		

Table 3.-CHARACTERISTICS OF HOUSING FOR CENSUS TRACTS, BY BLOCKS: 1950-Con.

	4	A	ll dwelling an	units by o	eupancy		by co	welling u ondition a	and	Oc	cupied dwe	lling un	its		ct monthly rent ¹	Value of c	ne-"dwelling tructures
Census tract	Block	Total	Owner occupied	Renter occupied	Vacant non- seasonal not dilap, for rent or sale	Other vacant and non- resident	Number reporting	No private bath or dilap.	No running water or dilap.	Total	Persons room Number reporting		Occupied by non- white	Number reporting	Average monthly rent (dollars)	Number reporting	Average value (doliars)
26 - 6A	8567890123 88889999	10211429541 3124 12441	14 21 15 12 28 15 16 4	97 28 62 23 7	2	1 1 2 1 2	1027 4714 2142 1394 4	1 2 2		91914083 214083 1234	90 471 114 30 183 3	1 2 1		97762235	33.88 52.29 46.40 50.83 43.33 50.40	110 26 12 12	9,000 9,700 8,038 11,083 10,083 6,750
	945 997 999 1002 1102 110	3 14 24 18 18 18 18 19	3	14 24 14 18 18 18 19 17		1	34428818818818818			3 1 2 4 1 1 8 1 8 1 8 1 9 7	344 244 118 118 118 119	2 2511112	·	14 24 18 18 17 17 19	31.07 29.04 29.07 30.61 33.27 24.05 25.00 30.00 23.41	. 2	
	104 105 106 107 108 109 112 113 114	18 296 27 93 11 12 104	4 4	17 29 94 27 89 10 11 10 2	1	1 2	17 29 96 27 93 11 12 101	1 11 2 5	7 2 5	17 29 4 27 7 910 112 103	179477301122 1022	2 4 1 15 4 27	79 10 11 12 103	169 994 273 881 111 112 102	30.06 25.03 27.26 27.25 33.36 36.29 32.25 33.83	3	7.566 7.666
	11567890122311122234	21 20 15 46 26 18	17 428826 21226	2 1472126542 1	1	ಜಜ	21 20 15 46 26 18	7 4 9 2 4	5	2 1 4 9 9 5 4 4 3 6 8 1 8 1 8 1 8 1 8 1 8 1 8 1 8 1 8 1 8	2 1 4 9 9 5 4 4 4 3 6 7 4 2 2 1 1	3 1 1 1 1	21 4	21 7 3 1 1 4 4	32.95 41.00 35.00 43.33 46.28 49.25 28.00	9 5 3 16 15 20	6,088 6,980 6,666 10,062 8,833 14,050
	12278901231113334	7 4 7 1 6 3 3 3 3 0 4	2334423354 2	5 1 4 16 2 1 19 4	1	1	7 4 7 7 9 6 3 2 3 1 0 4	3 1 2 2 5 2	1 1	7 4 7 40 6 3 2 2 3 9 4	7478532394	1		1 5 3 3 1 2 1 9 5	5 2.0 0 3 7.0 0 4 0.0 7 4 9.7 8 3 4.4 0	15 1 18 2 1 2 3 4	6.533 6.933 6.150
	137 138 139 140 144 145 145 160	2 8 2 3 4 6 6 5 0 3 2 2 3 4 6 6 5 0 3	3 14 3	1 8 8 2 3 4 3 5 4 5 4 5	2	1 1 1	20 12 23 24 14 65 13	1 4 6 4 1 7 3	5 5 1 16	18 123 24 16 54 19 3	188123465 1651493	1 1 3 6 5	17 8 12 22 23	20 72 23 24 13 5 4	31.45 32.00 32.00 31.13 34.50 17.69 22.20 23.25 17.50	2 1 3	6.975 1.261
	161 162 163 164 167 168 169	7 27 37 45 60 30 27	3 19 24 39 52 21 14	3 8 7 5 8 9 13		1	5 2505097 6097	2 3 3 4 7 17	2 1 1 2	6 27 31 44 60 30 27	6 27 30 440 29 27	2 1 1 4	1	3 8 6 5 8 8 10	3 4 3 3 4 3 5 0 3 8 1 6 5 7 0 0 3 8 3 7 3 8 3 7 2 8 5 0	2 2 14 20 37 47 16	9.428 8.375 4.678 4.518 4.318 4.328
26 - 6B	1	70	-	70			70			70	70		1	70	76.60		
26 - 7	12380112 1123113 113115	37 10 98 98 12 83 45 53 4	1521355389550 663283332	1 2 5 6 6 5 1 6 6 6 5 1 6 4 8 8 2 2 2 2 2 2 2 2 2 2 2 2 2 2 2 2 2	2 2	1 2 2 1	3170 1178 1127 12722 54554	5 13 19 4 4 4 3 5	1 4	27 17 896 49 42 53 42	277 88699492 5532	1 2		144 539 151 1617 21	49.64 25.75 41.40 35.64 42.54 44.94 36.57	811284 153849524 125214	6.25 4.572 6.140 6.081 6.708 6.878 6.220 6.734 7.214
	16 17 18 19	25 38 49 48	7 22 31 31	1 8 1 6 1 7 1 7		1	24 38 49 47	6 4 1		25 38 48 48	24 38 47 48	2 1	1	17 15 16 17	3723 40.66 41.00 49.11	16 19 21	6.500 6.375 5.763 6.047

BALTIMORE, MD.

Table 3.—CHARACTERISTICS OF HOUSING FOR CENSUS TRACTS, BY BLOCKS: 1950—Con.

		A	ll dwelling ar	units by o	ccupancy		All d by co plumb	welling u ndition a ing facil	nits and ities	Oo	cupied dwe	lling un	its		et monthly rent ⁱ		ne-dwelling- tructures
Census tract	Block	Total	Owner occupied	Renter occupied	Vacant non- seasonal not dilap., for rent or sale	Other vacant and non- resident	Number reporting	No private bath or dilap.	No running water or dilap.	Total	Persons roor Number reporting		Occupied by non- white	Number reporting	Average monthly rent (dollars)	Number reporting	Average value (dollars)
26 - 7	20 22 23 23 24 25 26	5622585 55454	40 45 35 38 333 31	14 11 17 14 12 24 13	1	1 1	53 54 49 51 45 57 45	4 6 10 7 5 10 6	2	54 552 552 554 574	5 4 5 5 2 5 1 4 5 5 6 4 4	2 1		13 17 13 11 24 13	37.84 38.33 37.64 42.38 56.90 42.20 52.30	34 311 24 20 20 22	5.764 5.300 5.541 5.541 8.233 7.675 7.704
26 - 8	1234567890	12118293050 1420	10 12 56 48 31 17 34	50 623 138 430 5	1	1 1 1	18218180330 186180330	8 2	1	1218192049 1419	12217182049 1449	2 1 1 1 2		5069284395	2720 3690 43548 3441 2950 3600 2755 3620	10 10 49 38 27 28 12	4,900 5,400 6,508 4,786 4,786 4,890 5,460 5,460
	112 113 115 116 117 118 119 20	130 92 1 4 4 2 2 2 2 4 1	10465281386 21281386	36362611743		1	1092442011 241 241	1 1 2	1	3091442029 31442029	130 9 1 4 4 4 2 0 2 2 9 3 1 2 4 3 2 3 2 3	1 3 1		3636269743	41.66 36.50 41.00 36.83 25.83 27.33 38.57 32.75 47.66	1154178872 1178872	4.900 7.090 4.600 5.700 5.882 3.939 4.455 5.387
	21 223 245 256 279 231	45195570637 4377	33 143 30 21 30 21 30 21 39 3	1 2 7 5 5 5 1 1 4 7 9 1 3 4 4	1	2	45195479527 43177	2 2 4 5 1 2	8	4518557 44557 4437 4437	45 21 18 45 47 30 44 12 74	2 2	1	117 533 114 933 131	40.45 32.85 36.60 35.84 34.16 39.66 44.38 29.00 38.04	5286880050 4	48552095375005 8900375005 555899288 5555555555555555555555555555
·	3 2 3 3 3 4 3 5 3 6	20 42 25 25	9 19 16 16	11 22 9		1	2 0 4 2 2 5 2 5	8 4 3 9	8 1 1	20 41 25 25	20 41 25 25	1		8 20 7 8	3 9.62 3 6.55 3 3.00 3 3.7 5	2 11 13 13	. 6,936 6,423 5,107
	37 38 39	20 21 11	13 19 10	7 2 1			20	2 2 .		20 21 11	20 21 11	1		7 2 1	3 4.4 2	13 18 10	5,461 6,722 4,100
26 - 9	234567890 111	21112517257	61339325	152 149 168 465 13	1	1	2137251 1251 1251 1257	3 10 12 3 5 2 3 4	20232 2344	2137251 11251 1157	2137 1125 1155 1157	1 1 1		3237655650 10565650	42.00 20.25 17.07 23.71 36.33 41.60 30.83 37.50	1 1 3 1 2 2	7.000
	13 14 15 16 17 18 19 20 21	29388452300 44823365	187 443 18 18 26 40 34	11644614788 14788	1	1	2837844523308 33648	45 6413893	1 2	958745258 24442 5355	2937 477 4745 23380 50	3 1 1		1053 146 1377 176	4 6.00 4 5.60 3 5.00 3 5.21 2 8.33 2 2.8 4 3 3.4 2 3 8.4 7 3 4.6 2	112 20 111 12 17 215	72727 70415 78757 73090 524161 5416
	2345678901 28345678901	0059749535 67522655562	46 48 36 18 15 47 45 41 40 10	111911164423	1 1 1	3	3859739513 6522655513	2597696683	1	7959659525 5652265562	5652265523	1 1 1 3		8999 1126 1126 1122 1122 11	358.94 358.94 49.75 309.35 309.35 300 300 300 300 300 300 300 300 300 3	322 330 117 36 340 30 6	6.3713 7.0854 7.0854 7.9825 6.7312 6.133 9.75
	32 33 34 35 36 37 39 40 41	363 492 323 668 444	25 28 37 25 17 45 20 34 31	115276556 11663	1	1 2	36 33 439 32 23 62 36 40 42	9 4 6 2 17 12 5 6	1	339230604 43263644	36 33 48 32 23 60 34 40 44	1 1 2 1	2 2 2 1 5 1	10 12 6 5 13 13 15	30.50 19.66 31.66 36.60 35.15 22.53 47.40 36.27	181231359 21359 255	4.733 4.761 3.736 1.500 6.928 5.063 4.1864

Table 3.—CHARACTERISTICS OF HOUSING FOR CENSUS TRACTS, BY BLOCKS: 1950—Con.

		A	l dwelling an	units by oc d tenure	cupancy	***	by co	velling u ndition a ing facili	nd	Occ	cupied dwel	lling uni	ts		et monthly ent ¹		ne-dwelling ructures
Census tract	Block	Total	Owner occupied	Renter occupied	Vacant non- seasonal not dilap., for rent or sale	Other vacant and non- resident	Number reporting	No private bath or dilap.	No running water or dilap.	Total	Persons room Number reporting		Occupied by non- white	Number reporting	Average monthly rent (dollars)	Number reporting	Averago value (dollars)
26 - 9	4 2 4 5 4 6	4 4 20 3 6	3 4 1 4 2 2	9 4 13		1 2 1	4 3 1 9 3 5	7 5 3	2 2	43 18 35	43 18 35	1 1		9 4 12	3 2.0 0 3 4.5 0 3 3.5 8	29 11 17	4.72 4.77 4.76
26 - 10	1 2 3 4 5 6 7 8 9 0	491 515 118 347 411 51	3369 11553 4408 4386	1 5 8 4 3 3 4 1 3 5	1	1	47065886 1188641 41151	134	1	7175887111 445134411	417588871134411 55111344111	1 2	1	1 4 4 4 1 5 2 2 4 1 1 3	38.35 43.50 38.00 36.00 42.33 36.50 42.00	2627911938 27912338 33343	6.93 6.64 6.68 5.61 6.57 7.40 6.97 7.09 7.17 6.90
	112 13 167 118 190 212	47 28 57 64 32 40 68 118 27	406 261 551 287 358 19	6232242198	1 1 1	1 2	4785643266323433431127	1 11 12 25	1	468 47329677 1127	468 464 663 32 34 517 27	1 1 4 3 1 1 1	1	31201147 47468	3 8.6 6 3 0.1 0 3 4.3 3 3 7.5 0 3 8.5 3 4 0.5 8 3 4.2 5	394 215 329 1160 1606	6.60 5.38 5.38 5.60 5.10 5.12 5.43 8.25
	3 4 5 6 7 8 9 0 1 1 2 2 2 2 2 2 3 3 3 3	7 4 6 6 0 1 3 0 8 3 7 6 8 7 4 4 5	4393 448 463824 524	287717037 11037 1231	2 1	2	71 560 600 302 303 674 44	9811751021968	104	7160 6018 1077 7445	71 560 59 28 106 37 67 74 45	1 1 3 1 1		297 1177 1150 2166 1218	3 9 9 9 3 1 0 5 6 6 6 0 0 5 3 2 8 5 1 8 6 1 7 6 6 6 7 2 6 7 2	18822565465 3233142531	5.91 6.91 6.23 7.29 5.29 5.29 5.29
	3 3 3 4	5 7 5 0	4 1 3 7	1 4 1 3	2		5 5 5 0	3		5 5 5 0	5 5 5 0			15 12	3 3.1 3 3 4.0 0	36 29	5.00 5.34
26 - 11	1234567890 1	2787 371 400 366 234 222	16 19 22 27 24 26 11 19 16	1 1 8 3 3 5 1 5 0 7 6 4 5	1 1 1	1 1 1	7870966342 2235332222 223642	6 342325 5	1.	277550965333 533532222 22	2255352 22353322 2235332222	1 2 3		11820587645	3 6 0 0 0 0 0 0 0 0 0 0 0 0 0 0 0 0 0 0	9535923194	76570655555 554655546555465554655546555555555
	11234567890 11234567890	51 502 288 35 135 57 45	40 39 21 18 21 28 42 31	11 11 3 7 9 13 4 7 15	1	1 3	55128853575 13575	4 4 5 1 9 3 2 1 4	2 1 1	5028743572 13572	51 50 128 226 34 135 40	3		8 113 7 9 123 7 121	2 8.0 0 6 8 8.5 7 8 8.5 7 2 5.0 0 0 2 9.2 8 5 8.0 0 2 9.2 8 3 8.0 0	33 7 90 7 65 93 11 1 2 2 2 3	6.1 1 6.0 5 5.5 7 6.0 0 4.7 8 5.3 8 4.3 8 6.6 0
	1234567899 22222223	424 531 29 37 47 50 40 5	318 3246 228 3335 332 332	11673339 115111		2	413 318 35 45 50 45 50 45	72658290315	1 1 1 2	424 5319 5323 478 5400 5503	4031935478 5048 502	1 1 2 1 2		8 1 7 1 0 1 8 1 1 3 1 0 1 9	28337 2837508 275638 276069 223.009 23.00	2097 81 1100020 20020	6.1 5 5.9 1 6.9 1 6.1 5 6.1 5 6.1 5 6.1 5 6.1 5
	31 32	16 19	10 10	6 9			15 17	5	1	16 19	16 19	1		6 9	2 4.3 3 2 6.3 3	7 7	3.2 4.0
26 - 12	1	3		3			3			3	3		3				
27 - 1	1234567890 10	16 47 12 24 20 15 53 24 41	9 40 12 23 17 48 29 24 38	7 7 3 2 6 3	1	1 1 1	16 47 12 24 20 12 53 34 40	1 1	~	167 123 2011 54 324 41	166230122 21222 15224 40	2		6 5 3 2 3 3	6416 4820 51.66 61.00 60.00	7 312 312 105 447 427 433	1122 1136 1125 1126 1116 1116 1140 1137

Table 3.—CHARACTERISTICS OF HOUSING FOR CENSUS TRACTS, BY BLOCKS: 1950—Con.

			l dwelling ı	·			All dv	velling un ndition a ing facili	nits ind		upied dwel			Contra	et monthly	Value ² of o	ne-dwelling- cructures
Census tract	Block	Total	Owner occupied	Renter occupied	Vacant non- seasonal not dilap., for rent or sale	Other vacant and non- resident	Number reporting	No private bath or dilap.	No running water or dilap.	Total	Persons room Number reporting		Occupied by non- white	Number reporting	Average monthly rent (dollars)	Number reporting	Average value (dollars)
27 - 1	1123 1145 115	511928 54328 53	4473707423	7395 148		1 2 2	50 39 39 21 58 33			51 40 32 25 51	51 37 37 21 55 30			7 2 8 4 13	5 9.8 5 5 1.2 5 6 0.0 0 5 5.1 5 4 3.0 0	37 33 25 16 29 16	12.862 12.357 12.400 13.187 11.034 11.856
	17 18 19 20	1 19 17 20	16 13 13	2 4 7		1	19 17 19			18 17 20	18 16 20			2 4 7	5 9.5 0 5 5.7 1	13 11 7	11592 14545 12642
	1235689012	257256861238121	2192 192 4 562 1400 216	4 8 10 1 11 35 1	1	1 8 1 2	257 51 38 177 10 23 18 21	4	2	25 27 52 37 177 10 21 18 20	25 27 52 36 175 10 20 18 20	2 2		1 7 9 10 33 1 13	4 3.5 7 5 3.1 1 3 8.4 0 5 8.2 1 5 8.6 6	17 13 33 12 120 18 16 12	8,964 8,353 8,848 8,000 9,208 111,666 111,125 10,900
	3456789012 333333442	2171227 54417893	2 9 7 3 4 3 8 1 1 3 9 1 6	5 2 1 2 9 1 3 4 5 1 0 6	5 1 1	1	2171217541772253	1 4 2 1 2	1	25 117 462 415 292	25 117 462 411 128 28 21	1 1 1		1693 1554 86	4 9.2 0 5 0.6 2 4 7.2 2 3 9.6 9 4 4.4 0 3 8.7 5 5 0.5 0 3 5.6 6	1667 237 227 256 183 8	9.312 9.416 10.214 9.856 8.959 7.152 8.000 5.727 7.000 8.437
	44567 44567 4455555555555555555555555555	218 552 266 27 368 200	15597857968 1111131	502982 1111 11182	2 1	112	25524557 26571560	4 4 2 4 2 1	1	25516667 2572 25740	203 3166621 2661 27410	1		201 1187 233 1562	50.75 50.65 42.90 40.12 40.57 51.83 52.00 39.20 38.00	10 15 10 99 8 11 24 14 3	6,700 11,233 9,706 10,166 10,222 9,575 10,363 12,895 7,833
X	34556789012 5555555666	41 39 34 35 19 17 163	367 2769 159 1128 1487	1 0 3 6 6 4 9 5 5 8 4 4 9 5 5 8 4	1 2	1 1 2	438434977662	2 7 8	1	40 39 33 22 63 19 17 166 81	40 39 33 22 639 177 66 80	2	1	1 0 3 6 6 4 9 4 5 17 2 6	4 2 3 0 4 0 0 0 3 9 1 6 4 3 5 0 6 0 7 5 5 1 5 5 3 3 7 5 4 7 0 0 4 5 7 0 4 7 2 3	20312 212 15 9 9 9 3 3 4	1 2 6 5 4 8 5 9 5 6 8 5 9 7 6 1 3 8 7 2 2 1 3 1 1 5 7 5 6 8 5 9 6 1 7 8 7 8 7 8 7
	345 667 667 667 667 777	37 105 105 523 117 476 2	240 866 461 87 354	135 184 1184 92	1 2 1	1 5 2	37 15 104 50 23 109 7 47 6	5 2	2	37 15 104 50 22 105 7 44	50 22 103	1		11 18 18 3 1 19 49 2	4 6.1 5 2 7.5 0 4 2.0 0	7 56 43 20 67	7.70 5 6.85 7 10.41 7 9.77 9 14.48 5 7.96 2 9.00 0 7.42 0
27 - 2	1 2 3 4 5 6 7 8 9 10	7 0 8 116 24 117 22 14 25		2 2 5 7 1 1 3 5 5 6 2 2	1	1	7 0 7 7 0 3 3 2 1 1 1 4 4 2 0 4 5			6 9 8 1 1 3 3 4 1 1 6 0 2 4 5	8 11 33 24 11 16 20 24			2 2 5 7 1 3 2 5 5 2 2 5 5 2 2 5 5 2 2 5 5 2 2 5 5 2 2 5 5 2 2 5 5 2 2 5 5 2 2 5 5 2 5 5 2 5 5 5 2 5	5 0.0 0 4 9.1 4 5 5.3 0 4 9.4 0 4 4.8 0 5 3.0 0	3 1 1 5 1 9 1 9 3 7	9.666 9.684 9.333 9.214 8.111 8.320
	1123 1415 116 117 1189	12 8 21 67 47 123 40 25	11 5 14 50 40 12 24 13	1 3 7 1 7 5 5 1 4 1 2	1 1		12 6 13 67 43 12 23 34	31 22	1	1 8 8 1 6 7 7 8 8 8 8 8 8 8 8 8 8 8 8 8 8 8 8 8	2 2 2 3 3 3 3 3 3 3 3 3 3 3 3 3 3 3 3 3	,	1 1 1 1 1	1 1 2 2 2 2 2 2 2 2 2 2 2 2 2 2 2 2 2 2	5 5 5 0 6 0 0 7 5 4 1 3 2 7 4 6 0 4 6 2 5	0 40 4 37 5 9 0 14 7 15	7.666 10,000 9.645 10,056 10,056 10,056 10,157 7,933 7,166 8,55
	2 1 2 2 2 3 2 4 2 5 2 6	1 4 3 9 1 0 9	8 29 8 9	1 (2	3 1	1		1 1		1 3 1 2 2	3 3 3 3 3 3 3 3 3 3 3 3 3 3 3 3 3 3 3 3	9	1	1.	4 9.8 4 9.3 1 7 4 7.4 3 4 8.3	2 2 1	8.580 8.625 8.300

Table 3.—CHARACTERISTICS OF HOUSING FOR CENSUS TRACTS, BY BLOCKS: 1950—Con.

		A		units by o	ccupancy	,	by co	welling w ndition a ing facili	nd	Oce	cupied dwe	lling un	its		ct monthly rent ¹	Value ² of o	ne-dwelling- tructures
Census tract	Block	Total	Owner occupied	Renter occupied	Vacant non- seasonal not dilap., for rent or sale	Other vacant and non- resident	Number reporting	No private bath or dilap.	No running water or dilap.	Total	Persons room Number reporting		Occupied by non- white	Number reporting	Average monthly rent (dollars)	Number reporting	Average value (dollars)
27 - 2	27 28 29 30 31	26 78 36 70	2 4 5 0 2 5 3 9	2 2 8 1 1 2 9	1	1	26 78 36 44	2 1 2	1 1 1	26 78 36 68	26 78 36 37	2		2 24 8 18	5841 4212 5755	21 30 14 16	8380 9140 9214 10143
	32 33 34 35 36	13 20 49 24 21	9 9 31 22 15	11 18 2 4	2		13 19 49 23 21	1 1 8	5	13 20 49 24 19	13 20 49 24 19	8	1 1 1	10 18 2 3	5 0.0 0 4 6.0 0 3 8.2 7 4 8.3 3	5 6 22 18 12	8,800 7,083 10,613 10,861 12,775
	39 42 43 44 45 46 47 48 49	347598442523	233 8 65 369 1051 21	1 1 4 7 3 3 7 3 4 6 9		1 1 1 1 1	325588442521 231	2 1	2	311 47598324110 41123	37 1 8 8 8 3 2 4 1 2 1 2 9	1	1	11463372358	45.45 45.00 48.50 50.00 38.33 50.00 46.66 42.00 45.00	1014W394510	8,000 12,409 10,500 8,666 8,684 16,250 15,000 9,727 9,900
	.50	7	5	2			7		-	7	7			1		3	9,333
27 - 3	3 4 5 6 7 8 9 11 12	20 145 1643 3844 274 150	13 60 10 29 28 18 21 124	7 3 3 5 14 15 7 2 15	3 1 1 1	2 1 10	183 845 153 844 274 274 142	3 2 2 4 2	1	0405383549 1434233 11	20 130 153 438 435 439		9	5 26 120 14 8 24	4 3.0 0 4 8.0 0 5 4.5 0 4 8.6 6 4 7.3 0 5 0.4 2 5 0 .7 5 5 6.5 7	8 8 32 17 23 12 28 110	11,000 81,25 10,687 12,000 12,477 10,417 10,584 91,25 95,42 11,269
	14567 11890 11890 1183	41 130 86 18 38 32 28 24 41	2672391131181	15 412 39 117 110 8	1	121	41 130 18 37 32 28 24 41 105	4 1 1 2 12	1	418 428468 3388 4419	41 128 16 38 32 28 24 41 104	2	1	14 40 21 3 9 11 7 19 28	5 2.8 4 4 9.8 7 5 5 5.0 6 5 1 6.6 3 4 9 0 0 4 8 0 2 0 4 9 3 2	153580333851 1351	12,933 9,360 11,500 10,375 10,900 9,884 11,875 11,766 11,141
	245678990123 2890123	3429770324265	27607 1107 6464 2521	5722489544 119544	1	1 2 6 2	32429 119603 4065	2 4 2		32329543065 11762465	322 1195 430 621 15	1	1	4 8 2 1 1 1 7 8 5 4 4	4 9 2 5 5 5 0 2 1 5 5 4 8 7 5 5 1 8 0 0 2 8 7 5 2 8 7 5	15 10 9 15 49 34 7 11 8	10533 6,917 8,633 8,404 11,428 9,8635 8,271
	34 35 37 38	17 23 6 12	14 21 5 11	3 2	1	1	17 22 5 11			17 23 5 11	17 23 5 11		20 4 9	3 1 1	49.66	13 18 4 10	9,346 12,527 10,250 8,950
27 - 4A	12345 78901	2363 2348 23548 1104 11135	11 21 11 45 20 7 14 81 29	1 5 2 8 8 2 1 2 2 5 3 5	1	1	2534895025 234895025 1125	2 2 4	1	2363389503 25289503 1134	23 22 23 23 23 23 23 23 23 23 23 23 23 2	1 1		124 127 82 1230 6	4 8.5 8 4 5.0 0 4 8.7 5 4 4.7 1 4 7.6 2 5 5.2 0 5 5.5 0	6 16 18 37 15 6 8 6 51 22	10.166 8.406 9.875 10.5286 10.0283 15.975 10.535 8.663
	1345678901 11901	451 411 215 50 514 27	38623 3323 16307 168	7 4 9 5 18 17 14 8 200	6 1 9	3	410 255 195 255 27	12 4 2 4 4 2 2 2	2 2 1 1 8	450 441 285 1817 144 25	4400 4055 1851 5528 25	1 2 1	1	7 4 8 4 19 17 13 8 205	50.425 5062755 48.725 548.725 54.535 54.637 71.30	2618994257940	7.819 9.221 8.017 8.755 9.792 8.956 110.030
	234 245 2567 278 29	52 32 4 15 21 56 36	352 221 110 116 51 29 36	1 0 7 1 4 4 4 2 1 1	1 1 3	6 2 1 1	5304 15160 5335	2 3 2 2	1	45922 14053 306	45 29 22 14 20 53 36			9 8 1 4 4 5	6111 5525 6125 45.00 56.00	24 18 20 7 11 47 27 35	11.379 10.043 9.135 11.142 10.545 15.276 13.814 14.342

Table 3.—CHARACTERISTICS OF HOUSING FOR CENSUS TRACTS, BY BLOCKS: 1950—Con.

		A	ll dwelling an	units by oo d tenure	cupancy		by co	velling u ndition s ing facili	nd	Oce	cupied dwe	lling un	its		et monthly ent ¹	Value of o	ne-dwelling tructures
Census tract	Block	Total	Owner occupied	Renter occupied	Vacant non- seasonal not dilap., for rent or sale	and non-	Number reporting	No private bath or dilap.	No running water or dilap.	Total	Persons roor Number reporting		Occupied by non- white	Number reporting	Average monthly rent (dollars)	Number reporting	Average value (dollars)
27 - 4A	30 31	4 2 5 6	38 23	2 31	1	2	4 2 5 6	\$ \$	8	4 0 5 4	40 54			2 31	6 2.3 2	35 19	10.242
27 - 4B	1234567890 10	21953479813 823382	177644995502 2512	4 2 2 9 1 0 8 1 4 2 9 1 1	1 2	-	20945534539803	2		24953479793 723	2195344537783 783	1		21 9 9 7 14 30	47.50 61.57 56.64 49.44 45.00 54.35 49.43 59.63	122164115596	11.78 6 9.677 0 9.054 2 10.24 6 10.50 10 10.50 10
	11 12 13 14 15 17 19 20	30553580 11580472 82	4 10 10 10 13 16 28 51	2 4 5 3 2 5 7 6 9 8 2 8	3	2 3	30 15 15 11 10 24 75	1 2 4 1	1	25553280279 1112379	2855532 11270173			26 5 3 4 7 5 8 27	6 4.8 0 5 5.0 0 4 8.3 3 7 0.0 0 5 7.5 0 5 9.8 5 6 3.0 0 4 9.0 0 5 2.8 8	3 8 3 9 10 7	8.66 6 10.12 6 7.55 5 9.55 0 10.71 4 9.77 7 9.48 5
	2234567890 2234567890	647 3361 278 3781	4 0 5 1 4 2 7 9 2 5 5 3 6 7 1 7	2 3 2 1 5 9 1 1 1 2 1 3 8 3	1 1 4	1 1 1 1 1 1	647 306 411 278 37721	3 6 3		5796967640 233327322	6 3 7 8 8 3 5 9 2 7 3 5 4 2 0	1		2 1 2 1 2 1 1 2 1 1 2 1 2 1 2 1 2 1 2 1	5 5 2 2 5 1 .6 6 5 1 .6 6 5 1 .3 0 4 5 .6 0 4 7 .5 8 4 5 .9 0	17 25 20 21 11 12 8 13	12205 10900 9,950 9,723 9,566 9,825 11,375 9,88
	3123556789901	111866554117	9756877215	6 5 6 1 7 7 7 2 2	1 2 1	4	1218665417 148665417	2 8 4 1 2	6	1111464417 1114764417	152 1136 444 2417	1		43657981 1 1	3950 6166 5266 6133 6811 5750	6 3 17 29 8 11 18 13	9.916 6.00 11.26 11.65 10.12 10.63 11.05 12.54 12.50
27 - 5	1345789034 1134	12 15 88 139 21 28 175 10	110 44 109 141 154 8	153 3077 212	3	1 1	12588772665510	2 3 3 1 2	1	125749 13218750	1257 15743 13183 12155 10	1		153 24761 2	5 2.8 0 4 0.3 3 5 0.4 1 5 4.2 8 5 6.0 0	10 8 2 4 67 5 10 111 3	8.25 8.66 11.12 10.58 8.40 9.10 8.80 8.90 8.93
	1678901234 12234	86 409 101 882 27 36 10	68383517588 86627588	17711819921	1	2	860 370 1860 275 360	25 13 6 2	1	850914 3088275550	85 37 34 101 84 81 27 35 10	1		16 5 6 18 16 16	51.43 47.40 51.33 52.05 49.12 49.06	469 193 658 447 255 204	9,579 10,958 100,236 100,235 100,235 100,25
	2567899012334 289333333	192 112 114 10 8 13 5	11 8 8 7 8 6 10 3	8 33 7 2 2 4 3	1 1 1	2	17 112 14 10 8 13 8 5	2		19 11 14 10 12 75	18 10 11 14 10 6 12 7	1		8 3 7 2 2 3	42.00 40.00 151.66 47.14 51.00	6 55 27 64 11	7.16 9.46 9.90 10.07 16.50 9.87
•	356 378 399 401 427	16 14 15 27 130 19 32	13 8 11 16 99 14 27	26 4 10 26 5 5		1 1 5	163 156 126 123 191	2 1	1	11126592 11301	15 14 14 26 121 19 31			23 3 5	50.20 66.66 39.14 53.91 29.33 44.20	6 5 8 13 72 10 16	12.16 11.00 12.43 9.00 10.89 12.50 11.21
• 4	4344	5 0 4 0 1 2 8	39 36 104	9 4 16	4	2	5 0 4 0 12 8	6	1	48 40 120	47 40 119	1	. (17	5 5.00 4 2.25 5 8.6 4	34 32 89	11.80

Table 3.—CHARACTERISTICS OF HOUSING FOR CENSUS TRACTS, BY BLOCKS: 1950—Con.

		A	ll dwelling an	units by o	cupancy		by co	welling u ondition a oing facil	and	Oc	cupied dwe	lling un	its		et monthly ent ¹		ne-dwellin tructures
Census tract	Block	Total	Owner occupied	Renter occupied	Vacant non- seasonal not dilap., for rent or sale	Other vacant and non- resident	Number	No private	No running water or dilap.	Total	Persons roor Number reporting		Occupied by non- white	Number reporting	Average monthly rent (dollars)	Number reporting	Average value (dollars)
27 - 5	6890123456 44555555555	18 118 113 164 163 18	13 76 8 10 10 9 16 8 9	5 4 1 3 6 5 1 4 8 4 6	1	1	111136 11136 11364 1137	6 12122		187 117 1136 1136 1306 137	11113630627 1127	2		4933653726	4125 4743 5733 5000 6333 4740 4761 37.85	7647553344	9.80 9.60 12.00 12.14 11.40 10.33 13.33 11.25 9.25
	57 58 59 60 61 62	47 23 5 4 1	37 13 3 3	9 10 1 1	1	•	46 23 5 4	2 4		4 6 2 3 4 4	46 23 4 4	1		10 9 1 1	3720 44.88	22 3 3 3	9,95 8,33 7,50
	63 64 66 67	13 8 15 3	12 8 14 3	1			13 8 15 3			13 8 15 3	13 8 15 3			1		12 8 13 3	7.65 7.87 8.65 10.00
	68 70 71 72 73 75 76	17 20 24 78 66 5 22 17	13 24 63 46 15 13	3 15 18 1 7 3 21	2 2	1	16 20 24 78 62 4 21 17	5 6 2	æ	16048 228 76326 212	16 224 76 63 21 16	1		3 14 17 17 3	8 5.0 0 4 6.2 1 5 5.8 8 6 6.0 0 4 0.3 3 4 6.8 5	11 20 24 46 36 11 75	9.23 11.62 10.77 10.87 10.02 15.31 9.71 9.56
	7 8 9 9 0 1 2 3 4 5 6 8 8 8 8 8 8 8 8 8 8 8 8 8 8 8 8 8 8	2 371927200 200	27 12 23 21 7 19 17	9 8 6 11 2 11 3	1	1	37182 282 37209	3 2		360 292 37 210 20	360 292 371 2190	1	1	10 6 4 10 1 1	4 5.1 0 6 1.0 0 5 2.7 5 5 3.8 0	18651166815	9.47 9.00 9.20 8.98 8.43 10.33 9.70
27 - 6	1278901212122	417 1499 441 2941 1222 13	30 7 11 7 22 38 11 20 18	11 72 55 5	1	1	4 1 7 4 9 9 3 1 1 0 2 1 3 2 1 3	4		4749731023 41223	4 1 7 4 9 2 7 4 3 1 1 0 2 1 3	1 1 1		10 3 1 6 5	5 0.7 0 4 4.0 0 6 4.1 6 4 6.4 0 5 3.2 5 7 9.3 3	2 1 6 8 6 6 6 4 1 1 7 5 8 1 1 7 5 8	6.25 6.75 6.36 7.40 7.35 10.81
	3125567890413	2423 772156309 1109	204055 502140 1103 1005	4 4 2 1 8 7 5 3 3 4	3	1	24127056309 211109	2 3 2 2 3	1.	23870156309 237721111	23820156209 110209		1	4 4 21 17 7 4 23	5 2 5 0 5 0 5 0 5 5 2 2 3 5 4 9 4 4 7 2 8 5 8 7 5 6 0 0 0 7 3 7 5	16 31 36 37 8 4 10 7	8.87 9.03 9.51 9.36 1.0.16 9.00 8.00 9.85
	446789012334	13 12 23 19 3 20 20 23	9 12 6 16 9 22 8 7	3 7 10 8 1 12 14	1 1		13 12 22 18 30 20 31	3		1 293909991 13 213 131	13 129 239 319 319 319 31			4 3 4 10 7 13 13	51.25 48.33 51.25 52.30 47.42 49.61 55.46	12 13 13 14 82 7	16.50 16.08 10.33 10.75 10.35 12.62
	5578901234 5666666	9208585258 208585258	131 8 9 8 32 31 15 4	6 1 2 9 7 2 2 3 1 6 1 8	1 1 2	1 1	11208550058 11211553 2	2 6 2 4 5 1 2	1	9208571156	1208551156 211553	1		61277395 1277395 11518	4 8.3 3 5 2.0 8 5 2.5 7 5 3.5 7 4 4.0 0 4 6.7 3 1 0 3.4 6 5 1.8 7	90 10 55 11 16 73 10	11.61 10.20 9.90 29.10 10.68 10.28 11.00 9.43
	65 66 67 68 69	28 16 19 28 28 22	19 13 13 25 20	926442	1		2769882 2112882	2 1 2	1	859982 11222	27 14 19 28 28	•.		8 3 5 4 4 2	4 3.7 5 5 9.0 0 6 0.4 0 5 4.0 0 5 7.0 0	10 10 19 19 22 20	8.88 11.35 9,95 10.28 11.05

Table 3.—CHARACTERISTICS OF HOUSING FOR CENSUS TRACTS, BY BLOCKS: 1950—Con.

		A	ll dwelling ar	units by o	ccupancy		by co	welling u indition a	and	Oc	cupied dwe	lling un	its		et monthly rent ¹		ne-dwelling - tructures
Census tract	Block				Vacant non-	Other	p-unit	No No	No		Persons				Average		
		Total	Owner occupied	Renter occupied	seasonal not dilap., for rent or sale	and non-	Number reporting	private bath or dilap.	running water or dilap.	Total	Number reporting	1.51 or more	Occupied by non- white	Number reporting	monthly rent (dollars)	Number reporting	Average value (dollars)
27 - 7	234567	17 48 95 87 53 38	15 35 44 37 50	2 11 51 47 2 10	2 2 1.3	1 1	17 465 852 538	3 1	2 1	17 46 95 84 52 25	17 46 95 83 51 25	1 3		2 10 51 47 2 8	5 6.20 5 5.01 5 2.4 2 4 8.8 7	1362 362 386 266	9,961 9,846 10,250 11,767 9,682 9,430
	9 11 12 13	2 11 7 28	7 7 26	2		2	10 7 27		-	9 7 2-8	8 7 27			2		5 7 23	14400 13500 9117
:	14567891201223	8952359909 89623548909	7706153 2331354 2354	121 137 265 555	2	1 1	8993153 83153 8333 833 849 849	2 2 4 1	1	1634257809 8952334242	794032357809 2323342409	1 1		121	6 0.4 0 5 2.4 3 4 9.7 6 5 6.0 0 6 2.5 7 5 6.0 0 4 9.0 0 6 1.0 0	54457085829 1283131	10.875 110.891 11.265 11.776 11.980 11.000 11.052
	2 4 2 5 2 6 2 7 2 8 2 9	27 75 60 68 23	25 58 45 56 21	13 15 10 2		4 2	27 71 59 67 23	5 5 3	-	27 71 60 66 23	27 70 58 66 23	1		2 10 14 9	5 6 2 0 4 8 2 8 5 8 0 0	25 40 34 41 20	10.840 9.050 9.205 10.146 12.500
	3 0 3 2 3 3 3 4	29 3 124 138	28 25 95 93	1 1 24 39	4 4	1 2	29 3 121 136	7 3		29 3 119 132	29 3 116 128	2		1 23 36	5 3.4 7 5 6.9 4	25 2 52 54	9.640 10.971 10.259
	35 36 37 38 39 40	20 27 41 25 14	10 17 32 20 11	9 9 8 4 2	1 1 1 1	1	20 27 40 25 14	2 4 1	1	19 26 40 24 13	19 26 40 24 13			7 10 6 3 2	5 7.1 4 5 9.4 0 6 0.6 6 5 0.6 6	2 4 19 11 11	10.075 13.578 10.254 8.045
	5 1 5 3 5 4 5 5	2 8 77 59	55 50	2 2 2 9			8 7 4 5 9	8 3	1	8 7 7 5 9	8 7 4 5 9		-	2 2 0 9	5 2.1 0 4 5.8 8	36 40	11.500 9.325 9.937
	56 57 58 59	69 54 12 37	49 31 5 23	16 21 7 13	1 1	3 1	6 7 5 3 1 2 3 7	3 2 5 1		65 52 12 36	65 52 12 36	1 2		16 22 6 11	4 6.62 5 0.27 4 1.8 3 5 0.0 9	33 25 14	9,781 9,432 8,428
27 - BA	23 4 5 6 8	72022 2022 194	17 6 52	5 2 86 2	2	1	6 20 188 81		Ē	5 19 92 54	4 19 88 54	1		6 2 133	96.50 68.16	16 1 49	8443
	9 10 11 12	220 32 391 683	62 19 17 298	127 11 166 338	1 1 198 26	30 1 10 21	218 32 370 669	1 1 5	1	189 30 183 636	189 30 182 634	3		105 11 350 354	66.67 110.90 94.74 79.09	56 18 15 211	11016 10861 12400 9942
	14 16 17 18	229 143 201 29	168 56 22	15 138 124 2	3	46 5 18 4	168 141 199 29	3	3 1	183 138 180 24	180 136 179 24	1		15 137 123 2	91.53 83.26 80.80	161 54 20	10,449 9,388 9,485
	20 21 22 23	6 63 57 418	6 48 17	55 388	11	1 4 2 2	6 62 56 407	1 1	1 1	6 48 55 405	6 48 55 401		,	55 392	81.61 80.48	6 49 1	11583 9.669
27 - 8B	1 2 3	326 32 21	153	147.	9	17	321 32 21	3		300 32 20	298 32 20	1.		144 7 18	65.00 77.57 86.00	3 2	3.333
	4 5 6 7 8 9 1 0	25231659 161	18 55 22 12 15 8	7 3 2 5 4 4 11	1 2	1	25670529 1629	1 2	1 2	25 567 29 16 62 19	25 56 26 29 16 61	-		7 3 2 5 4 4 11	5 6.8 5 5 0.0 0 5 6.0 0 5 3.0 0 7 2.7 5 4 3.3 6	17 51 23 23 8 57	12.382 9.784 10.000 10.956 11.312 10.675
	123 145 156 178	12315876 20076	12 13 30 11 18 62 17	3 8 5 7 2 5 1	1 1	1 2	16 215 113 78 722	2 1 2 5	1 4	15 21 35 11 25 87 23	14 20 35 11 25 87 7			3 7 5 6 25 1	56.33 81.57 91.40 47.50 53.32 58.33	10 99 27 11 12 44 5	8,450 1,2,533 13,718 17,636 16,952 14,400 7,990
	19 20 21	7 0 29 3 8	17 49 18 30	1 8 1 0 8	1	2 1	5 2 2 9 3 8	5 1 4	3 1	67 28 38	67 28 38	1		1 4 8	4 4.50 4 8.87 5 5.25	10	8.0 4 6 1 1.0 5 0 1 0,4 0 9

Table 3.-CHARACTERISTICS OF HOUSING FOR CENSUS TRACTS, BY BLOCKS: 1950-Con.

		A	ll dwelling aı	units by o	ccupancy	,	by co	welling u andition a bing facil	and	Oc	cupied dwe	lling un	its		ct monthly rent ¹	Value ² of unit	one-dwelling structures
Census tract	Block				Vacant non-	Other	Family	No No	No		Persons				Average		
		Total	Owner occupied	Renter occupied	seasonal not dilap., for rent or sale	and non-	Number reporting	private	running water or dilap.	Total	Number reporting	1.51 or more	Occupied by non- white	Number reporting	monthly rent (dollars)	Number reporting	Average value (dollars)
27 - 8B	23 4 5 4 2 2 3 4 5 4	32 17 17 47	28 14 14 33	4 3 3 1 4			32 16 17 46	8		32 17 17 47	32 17 17 46			4 3 3 14 23	69.50 50.66 52.00 51.57	21 11 11 24	10333 10723 11363 7683
	26 27 28 29 30 31	1076 4 18 19 15	43 574 10 14 14	23 447 7 5	54	1	68 1060 4 17 12 14	s 3		66 1021 4 17 19	1015 4 17 11 13	3	1	23 482 6 1	49.47 72.30 62.33	36 488 4 7 7	9,978 10,060 11,250 5,285 11,857
	3 2 3 3 3 4 3 5	12 63 59 31	9 34 31 27	27 28 4	1	1	11 61 57 31	4	4	12 61 59 31	12 61 57 31		1	2 27 27 4	6 0.5 5 6 2.7 0 5 2.5 0	7 10 7 24	12428 9.950 9.771 17.854
27 - 9	267812346	43 192 33 112 439 37 47	362 1831 1063 4759 159	10 6 22 215 4		7	43 189 33 112 43 49 35 372	3	3	36 192 31 112 43 49 37 37	36 190 30 112 43 49 35 368	4	10	7 6 2 1 211	72.42 101.66 65.15	360 1830 147 147 155	10,911 11,066 10,751 10,639 12,533 10,410 10,900
	27 2890 331 333 34	114 32 44 66 100 118 39	66 15 38 47 95 116 36	43 16 5 18 2	1 1 1		32 44 65 100 117 39	1	1	4 109 313 655 1008 1119	31 43 65 100 117 9		3	48 17 5 19	71.45 73.64 72.00 63.68 103.00	30 34 37 94 115	8.833 11.220 11.324 11.200 11.200 14.388
	35 36 37 39	180 193 19	71 8 41	179 120 11	1	2	180 180 19	1	1	39 179 191 19	39 178 188 19	:	13 15	180 120 11	7 3.3 3 6 3.3 2 6 4.6 5 6 7.5 4	3 4 6 7 6	12279 11485 10416
	4 0 4 1 4 2 4 3 4 4 4 5 4 6 4 7	327 15292 552	32 27 15 2 45	9 4		3	31 26 15			32 27 15	31 27 15			9 2	6 9.4 4	40 29 27 15	13,715 20,344 13,407 17,166
	4 6 4 7 4 8 4 9	5 2 4 2 3 4 3 8 6 7	45 31 27 37 60	5 1 1 7 1		8	4 9 4 0 3 3 3 8	2	1	5 0 4 2 3 4 3 8	48 41 34 37			5 8 6 1	63.20 50.00 59.16	33 22 21 27	13818 10127 10452 13762
	50 51 52	31 88 161	23 73 129	7 7 12 30	\$ 2	1	67 30 85 151	2	1	67 30 85 159	66 30 84 149			6 7 11 24	5 6.5 0 6 8.7 1 6 6.5 4 6 5.7 9	45 21 59 100	14306 14071 13722 10817
27 - 10	1 2 3 4 5 6 7 8 9 0	3 2 3 5 9 1 9 5 3 7 8 4 5 5 7 8	296404032463 24404032463	4 9 5 5 6 6 6 8 1 1 0 4	1 1	1 3 1 3 4	3289194378 5434553	381266		3596061367 367	3 4 8 6 0 6 1 2 6 7 5 5 3 7	1 1 2	1 4	495666601114	6 6 2 5 5 5 5 5 5 1 0 0 5 5 3 7 4 8 0 0 4 0 4 3 4 6 2 0 5 5 4 5 4 6 7 5	27 121 15 25 15 28 15 29 319 319	9.814 10.791 9.961 10.951 84.607 81.666 7.277 64.373
	11234567890 11234567890	491997 19710925 19710925	37 20 17 18 10 45 16 27 19	1121549345	2 1	2 1 1	4918191521999535	11 12 3 3 4	1	4819959951414	8188399904 11586244 1	4 1 1		11 1480235	5 8.7 5 5 6.3 7 4 3.1 3 4 5.1 5 5 9.2 5 4 7.3 0 6 7.4 0	27 19 16 13 25 39 16 17	7.659 10.426 10.7553 9.6831 7.980 8.115 9.250 9.582
	21234567890	24 17 80 43 41 63 89 6	21762224572 53344572	3219780219 22319	2 2 1 1	2 3 2 1 4 1	24 16 70 40 40 67 36 60	2 4 2 4 6	3	21 8590 4781 63781	21583994760 83994760	2	6	31188612278	61.66 48.62 57.87 50.00 51.14 55.36 54.03	1 8 1 6 2 6 6 1 3 0 1 4 3 1	10.055 9.690 7.750 7.248 8.984 8.246 8.529 8.307 10.980
	31 32 33 34	3 4 3 8 3 9 8	2.4 3.2 2.9 4	1 0 5 1 0 4	1		3 4 3 8 3 9 8	1 2		3 4 3 7 3 9 8	3 4 3 7 3 9 8		8	10 6 10	5 3.7 0 5 1.6 6 4 9.4 0 5 1.5 0	15 26 26 2	9,533 8,623 7,496

Table 3.-CHARACTERISTICS OF HOUSING FOR CENSUS TRACTS, BY BLOCKS: 1950-Con.

		A	ll dwelling ar	units by o	cupancy		by co	velling u ndition a ing facil	nd	Oc	cupied dwe	lling un	its		et monthly ent ¹	Value ² of o	ne-dwelling- tructures
Census tract	Block				Vacant non-	Other		No	No		Persons				Average		
	.,.	Total	Owner occupied	Renter occupied	seasonal not dilap., for rent or sale	vacant and non- resident	Number reporting	private bath or dilap.	running water or dilap.	Total	Number reporting	1.51 or more	Occupied by non- white	Number reporting	monthly rent (dollars)	Number reporting	Average value (dollars)
27 - 10	35 36	1 1 3 4					:		-								
	37 38 39 40	3 4 2 8 1 6 4 5	24 25 14 36	932968	1		34 28 16 45	3 2 3		33 28 16	33 28 16			10 3 1	5920 49.00 48.50	20 22 12 30	7.675 7.827 6.133
	41 42 43 44	16 28 29 64	20 29 51	6 8 12	1	1	14 28 28 64	,		1655893 655893	45 15 28 29 62	2	٠.	8 3 7 12	66.66 54.85 46.41	15 27 49	7,376 7,333 8,600 6,548 7,110
	4 5 4 6 4 7	47 11 11	39 3 4	7 7 7	1 1		4 6 1 1 1 1			46 10 11	46 10 11	2	25 10 10	7 7 6	3828 5071 5600	3 8 3 4	5.560 6.300 10.000
•	4 8 4 9 5 0 5 2	7 4 8 54	4 1 5 40	3 3 3	2	. 1	7 4 7 53	3	1	7 4 8 5 1	7 4 8 51		7 3 8 5	3 3 3	3666 5733 44.00 40.72	4 1 5 3 5	8,375 7,800 6,014
·	53 54 55	78 31 67	51 20 32	20 11 35	7	-	78 30 66	8 2 5		51 71 31 67	51 71 31 67	1		11 22 10 33	46.77 5410 4933	43 17 24	6.595 8.823 8.520
	56 57 58	74 35 11	4 0 1 3 8	33 21 3	1.	1	73 34 11	æ		73 34 11	73 34 11			31 22 3	44.77 51.72 5933	30 6 7	8,390 9,500 8,200
	59 60	38	29 139	182	4	1	37 298	1		38 321	38 306		4	173	49.00 76.21	129	7.857 7.882
27 - 11	1 2 4	31 28 9	12 11 8	17 15	1 2	1	31 28	8		29 26 9	29			17 12	41.94 36.50	12 9 6	4.791 8.611 51.666
	4 5 6 7 8	27 23 44	22 22 25	1 5 1	a		9 7 27 21	1		27 27 23	9 7 27 21			1 4	50.25	21 21	43,333 9,809 10,547
	9 11 12	163	107	1 26 56	ء ا	1	157 10	3	1	41 163 10	156 10	1		27 49 3	8 4 2 5 5 5 1 2 5 6 6 6	1 4 7 5 6	13107 9.789 32266
	13 14 15	10 25 24	20 16	4 5 8			10 25 22	1 1	1	10 25 24	10 25 24			4 5 6	5 4.5 0 5 6.0 0 6 6.0 0	6 13 13	18083 11230 7553
	16 17 18 20	8 0 2 9 1 7	55 20 15 7	3 S	2	1	73 29 17	4		24 77 29 17	73 29 17	1		24 8 2	5 5.0 0 4 6.7 5	33 15 15	9.087 10.026 18.266
	21 22 25	43 17 4	41 16 4	1 1		1	42 17 4			4 2 1 7 4	42 17 4			1		37 13 3	21285 22351 34269 35500
	26 27 30	19 10 3 7	19 9 3		1		19 10 3			19 9 3	16 9 3 7					13 8 3	34.976 36.875 27.500
	31 32 35 36	7 15 4 28	7 15 4 26	2		;	7 15 4 28	,	-	7 15 4 28	7 15 4 28			8		3 7 15 4 25	38.571 33.666 16.750
	37 38 39	15 10 10	14 9 4	1 6	1		15 10 10	,:		15 9 10	14 9			6	16866	10	21,240 29,541 38,900 30,000
* *	4 0 4 1 4 2	13 13 5	13 12 5	-		1	13 12 5	3		13 12 5	13 11 5					7 6 4	41.285 50.833 38.750
	43 44 45 46	9 2 1 12	11		1		12	1		9	10					9	43083
	47 48 49	10	10		-		10		,	10	10					7	29.285
	50 51 52	12 16 6 7	12 16 6				12 16 6			1 2 1 6 6	12 15 6					11 8 2	31.090 26.500
	5 3 5 4 5 5	10 5	10 4	1 1			6 7 8 5			10 5	6 7 6 1	7		1		3	25.333
27 - 12	1 2	7 18	4 11	3 7		J.	7 18	2	s	7	7		6	3 7	2 2.6 6 5 3.0 0	3 9	5.666
	123456	10 7 4	7 7 4 4	3	:		1 6 7 4 4 6 3			18 10 7 4	18 10 6 4			3	6733	6	19.888 23.333 19.333 22.000
	.7 8 9	4 6 3 3	6 3 3				3			4 6 3 3 5	4 3 6 3 3 4					4 3 6 2 3	21.000 26.916 45.000
	11	5 14	5 11	2 7	1		5 13			5 13 37	13			8		3 3 10	66.666 21.400
1170-11	1.3	37	3 0 elling units	١, .			34	2		37	35		! .	6	48.00	21	20.176

¹For renter – occupied dwelling units and vacant nonseasonal not dilapidated units, for rent. ^aFor owner – occupied dwelling units and vacant nonseasonal not dilapidated units, for sale only.

Table 3.-CHARACTERISTICS OF HOUSING FOR CENSUS TRACTS, BY BLOCKS: 1950-Con.

		A	All dwelling	units by o	ccupancy		All d by co plumb	welling u ondition : oing facil	nits and ities	Oc	cupied dwe	lling un	its	Contra	et monthly rent ¹	Value ² of unit	one-dwellin structures
Census tract	Block	Total	Owner occupied	Renter occupied	Vacant non- seasonal not dilap., for rent or sale	and non-	Number reporting	No private bath or dilap.	No running water or dilap.	Total	Persons roor Number reporting		Occupied by non- white	Number reporting	Average monthly rent (dollars)	Number reporting	Averag value (dollars
7 - 12	11567890123 1111122223	31156991599 112299	29836450 1115 1135 1234	2 2 5 14 1 2 6 4	1	1	3065666 116647 12498	1 1 1	1 1 1	1856991598 1111122	288569990587 1112287	1	1	2 1 331252	5 9.0 0 6 5.0 0 5 9.8 0	20 17 12 14 11 29 18 13 3	199,489 209,485 21,09,7 209,73 209,73 17,13
	2456788908334	2 15 19 12 10 5 7 2 7 2	15 18 12 10 4 7	1.	1	1	15 17 9 10 5 7	1	1	15 19 12 10 4 7	15 19 12 10 4 7			1		14 17 12 9 3 6	2735 2261 2850 3250 3500 2833 2666
	3567 357 359 412 443 443 443	27 8 30 37 17 25 52 23 21 139	25 247 1143 1197 57	127 4 19527 7	1 4 1	2 2 2	2764477 2377 2523 2316	4 1 5	1	257263455522314	2 5554542312 2 2 3 1 2 2 2 3 1 2 2 2 3 1 2 2 2 3 1 2 2 3 1 2 2 3 1	2	11	7 4 1 18 5 2 79	47.57 68.50 87.00 75.00 57.21	2 22 22 4 5 4 6 6	24.96 46.66 35.1.70 18.5.20 9.5.8 13.7.8 11.68
	45678901234 55555	62 19 38 27 72 10 25 10 12	46 18 20 17 5 4 23 11 16	16 15 9 17 1	2 1 1	1	6198571040216	1	1	62 19 35 26 71 24 112 16	60 19 34 26 70 23 10 11	resource and the second	2	1 2 1 3 6 1 5 2	71.41 83.07 59.00 59.40	41 16 19 7 23 10 11 16	12.03 13.75 13.73 18.57 30.40 32.09
	5690123456 666666666	1267 1036 170 1267 2372 10	25 17 10 125 315 15	1 1 1 7 5			25 17 10 136 37 21	3		267 1103 267 232 20	26 17 10 13 26 37 22			1 1 6	4 6 5 0	24 17 10 1 1 5	32.50 29.67 30.80
	69 70 712 773 775 779	52001639139 12001639139	39 17 29 50 15 12 18 20	12 3 1 1 1 3		1 1 1	50 17 30 49 15 11 19 23 9			51 20 30 51 12 19 20 39	51 18 30 48 15 12 19 20 39			5 12 1 1	4 9.8 0 5 3.7 5	1 30 16 29 48 11 17 20	16.76 21.95 27.22 25.76 25.90 30.00 33.95
	8123789012 889999	20 34 15 67 48 38 34 19	13156366849 319	3 2	1 2	1	20 34 14 65 48 38 34 19			19 15 15 66 46 38 31 31	19 15 15 64 46 38 34 19	1		2		9 19 345 637 448 4738 349	3 4 4 4 3 5 5 5 6 6 5 5 5 6 6 6 5 5 7 5 9 5 1 2 2 7 7 2 2 3 7 6 2 3 0 6 5 1 2 2 3 0 6 5 1 2 2 3 0 6 6 6 6 6 6 6 6 6 6 6 6 6 6 6 6 6 6
	93 94 95 97 98 99 100	1 10 13 20 16 16 7	9 13 13 13 15 5	7 3 4 2 2	1	1	10 13 19 16 15 7	1	•	9 13 19 16 16 7 2	9 13 18 16 15 7 2		1	7 3 4 1 3	222.85 80.00 57.50 42.66	9 13 8 13 10	31.44 34.00 18.87 17.92 15.50
- 13	1 2 3 4 5 6 7 8	5 28 24 25 20 47 3 3	3 8 8 6 21 17 30 23	2 16 4 2 16 9		1 1 1 1	4 26 21 6 24 16 42 3	5 12 3 1	3 10 3 1	5 28 24 65 19 46 3	5644655522 25522 432	2	1	2 1 4 3 8 5	23.92 46.66 75.37 49.00	20 45 1439 18	28,37 7,25 27,20 26,50 31,76 22,94 31,16

Table 3.—CHARACTERISTICS OF HOUSING FOR CENSUS TRACTS, BY BLOCKS: 1950—Con.

		A.	ll dwelling an	units by o	cupancy		by co	velling us ndition a ing facili	nd	Occ	upied dwel	ling uni	ts		ct monthly rent ¹		ne-dwelling- ructures
Census	Block				Vacant non-	Other	paulo	No	No		Persons roon		0		Average		Average
tract	2.com	Total	Owner occupied	Renter occupied	seasonal not dilap.,	vacant and non- resident	Number reporting	private bath or dilap.	running water or dilap.	Total	Number reporting	1.51 or more	Occupied by non- white	Number reporting	monthly rent (dollars)	Number reporting	value (dollars)
27 - 13	9 10 11 12 13	7 43 6 10	5 4 0 5 9 2	12112	1 1		7 4 2 5 8			6 42 10 4	6 41 5 8			2 2		3 39 4 5	13.833 30.738 23.250 40.000
	14 15 16 17 18	4 41 22 29 12	38 22 7 12	22			3 41 22 29 12		-	41 22 29 12	3 41 22 29 12			3 22	62.00	36 19 7 12	20194 19789 27285 27333
	19 20 21 22	3 4 6 7 2	3 3 5 6	1 1 1			3 4 6 7			3 4 6 7	3 4 6 7			1 1 1		3 3 4 6	23.303 16.000 29.750
	2346789	7 4 5 23 42 31	3 2 5 6 0 6 2 2	3 2 17 20 5	1 . 1	1	7 4 5 22 41 29	1	1	6 4 5 23 40 31	6 4 5 22 39 27			16 21 3	5 8.1 8 5 2.6 1 5 3.6 6	1 4 3 8 23	12,000 11,666 9,875 12,565
	33123456789 3333333333333	2301 484 1 8335 19	14 14 95 11 82 35 16	8 16 29 3	1 3 1	1	21 27 11 47 18 33 59			22 30 11 44 14 18 2 35 18	20 27 11 44 128 2 35 15			7 14 9 2	57.14 67.14 134.22 83.00	119988833552 12	7.65 4 13.500 2 25.220 0 25.220 0 24.75 0 32.75 0 33.73 3 32.24 0 26.54 1
	4 0 4 1 4 2 4 3	47 27 13 37	8 15 5 14	37 12 8 23	1	1	4 3 2 5 1 1 3 4	1	ř.	45 27 13 37	42 25 11 34			32 10 7 20	61.50 50.90 67.57 67.20	5 7 3 9	13200 11285 11333 12000
27 - 14	1 2 3	10 7 16	9 6 15	1 1 1			9 7 12			10 7 16	8 7 12	1		1 1 1		7 6 9	17.000 16.833 14.555
	5 6 7 8 9	1 12 10 3 4 3	10 7 3 4 2 11	2 3	1		11 10 3 4 3			1 2 1 0 3 4 2 1 2	11 10 3 4 2			2 3	78.66	5 5 3 4 2 11	20,200 19,400 33,333 25,000
	12356789	10 13 13 72 50 120	7 3 10 4 7 1	2 1 3 63 47	2 1	1	10 13 4 61 48			9 4 13 4 70 48 20	9 4 12 4 66 48 18			1 3 61 48 16	8 6.6 6 1 1 7.4 7 1 2 2 2 2 9 6.4 3	62934	26.500 24.666 23.333 19.500
	20	10	1 8	6 2			10		-	10	10			8	121.66	1 7 3	20000
	2456789012 222222222	5 5 22 8 13 5 11 5 6	4 13 8 10 5 10 5 7	1 4 8 3 1 1 2	1		5527150549	1	1	5518351569 1569	55 21 12 15 15 49			1 4 8 2 1	100.50	1	16.727 27.142 18.312 15.033 20.800 16.500 18.500
	3345 335 333 333 333	17 12 13 15 65	79993332	9 3 3 3 2 3 3	1 1		17 12 12 13 5 65		*	162 122 125 5	16 12 11 11 5 6			9 2 3 3 2 3 3	8 8.8 8 9 8.3 3 8 1.0 0 8 6.3 3 9 7.3 3	5 4 6 1	26.666 24.000 17.500 25.500
	4 0 4 1 4 2	2 5 3	4 2	1		1	5 3			4 3	4 3			1		1	26.250
	4 3 4 4 4 5 4 7 4 8 4 9	2 8 7 2 4 3 1 2	7 39 4 3	2 7	1	5	8 61 4 3 11	14	10	8 66 4 3	4.	i	-	23	37.47	7 27 4 3 9	13.540 20.375 28.333 33.166
	5 0 5 1 5 2 5 3	2 5 5 4 9	4 5 3	1 2		1	5 5 4 9			4 5 4 9	5 3			1 2		5 3 5	27,666

Table 3.—CHARACTERISTICS OF HOUSING FOR CENSUS TRACTS, BY BLOCKS: 1950—Con.

		A		units.by o	ccupancy	· 	by co	welling u indition of ing facil	and	Oc	cupied dwe	lling un	its	Contra	et monthly rent ¹	Value ² of e	one-dwelli structures
Census tract	Block	Total	Owner occupied	Renter occupied	Vacant non- seasonal not dilap., for rent or sale	and non-	Number reporting	No private bath or dilap.	No running water or dilap.	Total	Persons roor Number reporting		Occupied by non- white	Number reporting	Average monthly rent (dollars)	Number reporting	Averag value (dollars
27 - 14	5678901234 5555566666	12972 22337 22337 1463	8 4 7 12 17 16 47 60 2 3	4 5 9 5 7 4 6 1 9	11 12	4 2 1	1297232326 2326 10963	332	121	1 2971232653 222904 1	1297 2123 231 10443	1	-	4 5 1067 457 419	7750 7500 7530 75333 185537 5606 5531	437888 1184703	244.650 218.554 20.550 20.550 10.550
	656 67 68 70 71 72 73	54440576292 14292	5 27 8 4 5 6 40 16 12	2 6 2 1 2 1 0 2 3	1		5 4 1 1 1 0 7 1 6 4 2 1 9 1 2	1 1	1	5430576292 14392	543057628 110576282			1 7 2 1 2 1 2 3	5 2.1 4 3 8.7 0 8 4.6 6	5127333842 311	1520 541 783 1026 1767 1614 1750
	75 76 77 78 79 80 81 82 83	3 3 7 9 5 8 11 25 14 9 10	29 79 5 8 14 35 8	3 11 9 4 2		8	31 79 58 11 24 14 10	S	,23	3 1 7 9 5 8 1 1 5 2 9 1 0	31695 8115190	1		1 2 9 8 4 2	9 0.2 2 4 6.2 5 4 5.2 5	277958801147	2035 3100 2927 1920 1542 1912 1740 712 707
	856 867 891 993 995 995	15228927162 1221485	10 32 21 17 21 16 9 16 31	30 21 18 66 55 80 83	-	2 1 1	1018805060 128805060	1 4 2 1 3 2 1	1	3228925151 1521221451	3118923199 1521221474	1	1132 122 11	3 16 11 8 5 4 3 8 8 8 8 8	30.00 52.68 35.87 38.40 46.25 81.13 71.27 84.92	8595806036 21111 1 1 1	69880 69890 7995 76789 11493 273
	96 97 98	3 3 1	2 3	1		*.	3 3			3 3	3			1		2 3	26,33
	99 100 101 102	10 15 21	10 14 16	1 5			10 14 21			3 10 15 21	3 10 15 21	1		1 4	80.50	2 8 12 12	42.75 27.83 16.95
7 - 15	1 2 3 6	39 17 4 2	31 13 1	7 4 3	1		3 9 1 7 3	2		38 17 4	38 17 3	1		8 2 2	4 2.00	26 9	9,21 8,33
	7 8 9 10 11	4 6 18 17 7 30	2 6 17 9 7 21	1 6 7	1	2 1 1	4 6 18 17 7 30	1	1	2 6 18 15 7 28	2 6 18 14 7 28			1 7 6	6 4.5 7 5 8.3 3	2 6 17 5 6 17	12.33 19.14 15.40 10.83 12.35
	13 15 17 18	4 4 4 11 5	3 2 6 2	10 4 5 3	1	1.	4 1 4 1 1 5	9 2	1	4 2 4 1 1 5	40 4 10 5	2		11 4 5 3	28.27 50.50 36.60 35.33	29	4.0 9 4.0 0
	19 20 21 22 23 27	1 7 3 9 7 8	6 3 8 7 7	1 1 1			7 3 9 7 8	2		7 3 9 7 8	7 3 9 7 8		7	1	30.23	6 3 8 6 7	13,75 14,33 13,75 6,00 11,21
	28 31 32 33 35 37 38 39	30 106 12 50 23 7 4 27	30 59 4 7 34 10 4 3	38 4 14 12 3 1	5 1 1	1 2	30 102 4 11 48 22 7 4	1.0.	1	30 97 4 11 48 22 7 4	30 95 10 46 22 7 4	1.	22	40 4 14 10 2 1	41.95 64.75 46.21 62.40	9644430523 24430523	19:13:10 9:00 12:68 5:99 19:40 22:33
	40 41 42 43 44 45 46 47 48	22 17 15 23 5 13 23 21	20 14 15 21 10 123 16	2 2 1 2 3 4 5	3 1 6 3	2	197 153 100 216	1	1	26 2175 122 123 1271 221	25 197 152 22 15 199 19	1.	1	2 13 2 13 3 1 3	8 6.3 3 8 1.6 6 6 8.3 3 9 0.0 0	2 2 170 115 2 4 16 18 12	15.18 20.860 20.860 20.77.68 117.50 117.50 117.50 117.50 117.50

Table 3.—CHARACTERISTICS OF HOUSING FOR CENSUS TRACTS, BY BLOCKS: 1950—Con.

			l dwelling	units by o			All dv by co	velling ur ndition a ing facili	nits nd		upied dwe			T	act monthly	Value ² of	one-dwelling- structures
Census tract	Block	Total	Owner occupied	Renter occupied	Vacant non- seasonal not dilap.,	Other vacant and non-	Number reporting	No private bath or dilap.	No running water or	Total	Persons roor Number		Occupie by non- white			Number reporting	Average value (dollars)
27 ~ 15	49 50 51 52	13 37 11 14	11 25 6 9	2 1 2 4 4	or sale	resident	13 28 10	1	dilap.	13 37 10 13	1 3 3 4 1 0 9	more 1		1 10 4 3	67.50 47.50 60.00	9 21 55 53 3	20.555 25.071 15.200 15.200
	53 54 55 56 57 58	16 26 14 19	3 3 14 17 13 18	1 1 2 9 1 1			3 4 14 22 12 19			16 26 14 19	9 3 15 21 13 18			1 7 1 1	7014	10 11 12	13.666 19.666 18.666 20.350 28.818 25.666
	9012456789 56666666666	13 23 39 30 10 10 13 6	13415419945	24 8119		1 1	13 23 38 29 10 13 5	2	2 1	13 23 39 4 29 10 10 13 5	10 422 38 429 100 124			1 4 8 1 1 2		13 21 31 4 17 8 8 4 5	20769 198007 188050 288450 2884500 48500 48500 15200
	70 71 72 74	5 40 12 10	5 26 7 6	1 2 4 4 3	2 1		5 40 11 9 8	1 1 2 2	1	5 38 11 10 9	38 11 7 8	1		1043			17.900 7.187
	76 79 81 82 83	1 62 85 31 23	6 0 6 4 2 4 1 9	2 18 7 4		3	59 80 31 23	9	3	62 82 31 23	62 81 31 22	1 1	3 4	15	5 9.50	20 16	9.575
	8 5 8 6 8 7	7 2 9 5 8	7 1 8 3 6	112		1	72 93 8			7 2 9 4 8	72 91 8			10	39.70	6874	7.1 0 8 6.5 5 5 5.4 2 5
27 - 16	1 2 3 4 5 6	20 51 81 40 28 45	12 26 56 29 14	7 23 22 8 13	1 2 3 2	1 1	20 51 81 40 28 45	6 12		19 49 78 37 27 45	27		1 3	2	0 43.9 0 8 45.8 0 50.0	7 19	8.763 5.728 8.750 11.545
	8 9 10 11	81 131 80		2 4 5 0	6	6	78 129 80	6	2	81 119 79	118		1	1 4 2	9 4 3 3 6 4 4 .0	B 49	6.571 5.361 8.121
	134 1156 117 118 21	5 4 4 4	29 77 62 48	271022	3	1	115 25 38 98 76	2 1 2 6	1	174 114 26 39 75 44 41	1126	7 3 4 3 3	2	2 1	15 46.4 39.2 46.1 38.7 47.4 50.0 44.2 38.7	4 7 12 1 12 5 4 0 0 2	6.679 5.690 7 6.444 7.170 7.891 3 9.197 1 2 9.068 1 6.780
	2 2 4 8 9 9 9 2 3 3 4 5 6	613333333355555555555555555555555555555	3 2 2 3 4 4	5 1 1 1 1 1 1 1 1 1 1 1 1 1 1 1 1 1 1 1	1 7 5 5		3 5 5 5 5 5 5 5 5 5 5 5 5 5 5 5 5 5 5 5			3 3	9 4 9 3 3 3 2 2 5 2 6 5	8 3 9 5 1 6		1	7 55.5 8 49.3 1 47.7 6 44.1 37.0 51.0 6 52.6	7 3 7 2 2 1 6 2 1 6 1 1 8 2	5 6.480 5.250 1 5.709 6 6.281 9 7.905
27 - 1	7 3		3	6	2			3			8	7			2 6 38.3		4 21.250 1 10.521
	6	5 4 7 3 3 3	3 1 2 2	1 8 1 7	3 5	1	4 3 3 1	0 2	2	3	9 3 1 3 2 3	9 1 2 0			9 50.8 5 48.6 5 53.4	38 1	7,400 9,387 5 9,760
	10	D L	1	3	1	1	6	4		1		4 2		:	1 4 4 4 4 8 8 4 6 J	67	6.664
	111111111111111111111111111111111111111	4 4 4 4 5 5 6 7 1 8 2 9 1 1 2 2	2 3 1 0 1 0 1 4	2 6 8 1 5 4 8 1	8 3 5 7 2	8	2 1 1 3 2 1 5	9 1 0 1 4 9	1	1 2 1 1 2 3 3 6 6	9 1 2 1 1 1 1 1 1 1 1 1 1 1 1 1 1 1 1 1	7 8 9 1 0 1 0 7 3 5	1		7 47. 3 70. 10 23. 4 23. 6 47. 12 45. 14 55. 7 51.	85 00 00 00 33 00 42	5 5.45 6 5.64 0 5 6.60 0 5 6.30 3 5 8.00 0 2 3 8.41 3
	S	3 3	5 2	2 1 7 3	8	1	3	1		4		10			8 52	.87	27 7,925

Table 3.-CHARACTERISTICS OF HOUSING FOR CENSUS TRACTS, BY BLOCKS: 1950-Con.

		A	Al dwelling ar	units by o	ccupancy	•	by co	welling u indition a oing facil	and	Oc	cupied dwe	lling un	its		et monthly rent ¹	Value ² of unit	one-dwellir structures
Census tract	Block	Total	Owner occupied	Renter occupied	Vacant non- seasonal not dilap., for rent or sale	Other vacant and non- resident	Number reporting	No private bath or dilap.	No running water or dilap.	Total	Persons room Number reporting		Occupied by non- white	Number reporting	Average monthly rent (dollars)	Number reporting	Average value (dollars)
27 - 17	25678990 27893333333334	47617908 17908 31509	4449968 268 273155	3 2 1 4 2 5 4	1	7 2	46 14 30 31 35 29	1 2 1	1	47609781509	47699681 2881599	1		381 1 2123	41.56 91.66	334637 2373 2373 2313	8.13 9.25 10.25 11.00 9.57 8.46 10.85 8.13
	35678901245 34445	54 96 106 34 70 63 72 87	435 755 237 41 24 63 62	999911781975	2 2 1 2	1	5955 103437 6371 86	2 1 4 7	2	590336 10336 3707	5934 1034 3359 5307 87		1	87 124 117 228 73	4450 4582 5183 5636 5261 4561 5187 5371 5391	455122 165	7.37 8.35 8.45 7.76 9.90 9.66 7.50 9.49 8.98
	46 47 48 49 50	129 8 33 50 1	81 6 31 38 125	38 1 2 11	1	9 1 1	120 7 33 50	1 1 3	1 1	119 7 33 49	118 7 33 49 188	1		37 1 2 11	70.29 50.18	63 25 30	10.96 19.60 12.04 9.93
	5 2 5 3 5 5	23 10 3	18 6 3	4		1	23	2		10	10			6 2 3 4	4629 5166 5550	80 14 4 3	6.68 11.00 10.25 10.66
27 - 18	2345678912 112	1399938938057592	1087058 17028 27125 11546	3 9 11 9 8 29 23 46	2	1	1388838 2838 10355 11389	10	10	1378938845552	1377883884 28388445 11391	1	1	3 10 9 7 28 19	60.66 53.50 42.20 42.66 54.0 69.21 44.57 64.88	8 224. 1337 227 544 1015 16	4.37 9.540 8.80 10.04 9.07 8.50 8.94
	11567 1190 122 222	96 7619 2259 129 444 742	7557052225 1857 1855 1855	12260695624 1244	1 1	2 1 1 2	976097598 11481 1731	2 16 4 3 4 9 11 2 11 5	52142533	96 79 61 47 26 124 17 48 74	95 79 61 47 26 123 16 67 128	122 12 222	13	122113 123	5 4 9 5 9 6 0 9 9 9 6 0 9 5 9 6 0 9 5 9 6 0 9 5 9 6 0 9 8 6 0	640 406 309 78 8167	7,239 5,799 5,596 5,546 6,54 6,54
4.4.4.4	25 26 27 28 29 30 31 23 33	1 23 9 1 1 1 5 2 2 4 6 3 8 4 1	92 41 82 31 27 29 32 30 18	3182 3182 3131 314 37 21	3 1 1 2	1 1 1	122 533 432 4638 41	356448712	2 1 6	1229 11438 448 446 518 39	129 119 119 438 48 39 45 839 450 839	3		98001042 11042 242	3 6 7 6 7 8 7 8 8 9 7 8 7 8 8 9 8 9 8 9 8 9 9 8 9 9 9 9	78 29 48 21 18 20 24 20	5,99 7,96 7,60 7,40 7,12 6,51 5,88 7,66
	34 356 37 389 40 412 43	84568810279 8456365453	484 338 337 337 337 349	3128 2188 2188 2100 1166	5 3 1 1 2 1 3	1 1 1 1	744588 56381 6365479	6 6 6 . 3 12 7 5 8 16	æ	9695707165 445364455	7585707165 485707165	1	1	9185862167 12167	5.4.7.2.0 4.2.2.0.8.7.5.1.4.2.0.5.5.1.8.4.7.1.1.2.2.4.4.5.2.2.2.2.2.2.2.2.2.2.2.2.2.2.2	293251147636 22636	10.01 9.03 8.09 8.30 6.14 8.17 7.28 7.16 8.08
	4 4 7 8 9 0 1 2 3 4 5 5 5 5 5 5 5 5 5 5 5 5 5 5 5 5 5 5	1 5 6 6 1 8 6 4 4 4 4 4 4 4 4 4 8 1 8 1	1 1 3 5 4 4 3 3 6 5 5 6 1 3 5 5 5 5 5 5 5 5 6 6 6 7 6 7 6 7 6 7 6 7	33 8 4 3 8 9 9 2 2 5 1 2 2 4 2 5	1131	1	1 4 8 6 4 9 4 8 3 6 4 4 3 6 5 9 7 9	2 2 2 1	1	1 4 9 9 5 4 8 7 3 6 4 4 4 3 5 5 1 8 0	147 65 47 47 36 44 34 64 178	1 1 1 1	1	3914389902	483844533 494543340 4412334098 45377 45177	920 330 340 383 123 113	8.45 7.36 7.45 8.02 7.61 8.37 7.41 7.23
27 - 19	1 5 6 7 8	23 16 22 23 38	16 15 17 20 31	6 1 5 2 5	1 2	1	23 16 21 23 38	1	1	2 6 2 2 2 6 2 6 3 6	22 16 22 23 36			7 1 5 2 5	5 0.1 4 5 5.6 0 6 1 .8 0	14 15 17 16 25	20.28 9.06 10.58 10.98 12.30

Table 3.—CHARACTERISTICS OF HOUSING FOR CENSUS TRACTS, BY BLOCKS: 1950—Con.

		Al	l dwelling t	inits by oc	cupancy		by co	velling ui ndition a ing facili	nd	Occ	cupied dwel	ling un	its		t monthly		ne-dwelling- cructures
Census	Block				Vacant	Other	piamo		No		Persons				Average		
tract	Diock	Total	Owner occupied	Renter occupied	non- seasonal not dilap., for rent or sale	vacant and non-	Number reporting	No private bath or dilap.	running water or dilap.	Total	Number reporting	1.51 or more	Occupied by non- white	Number reporting	monthly rent (dollars)	Number reporting	Average value (dollars)
27 - 19	9012345678	2965 1122 1236 1436 1141	2000 400 102 102 103 103 103 103 103 103 103 103 103 103	9 14 8 1 10 14 17	7 1 1	2	86559893641 119893641 1111	1 2 2	1	2948 19926 2399 3111 111	2948 1 198 298 398 316 311	2		7 14 8 9 13 1 7	4514 5928 63.00 6122 33.69 68.42	134 928 1114 205 111	15307 17866 13206 13233 13290 8821 13000 10583 17000
	19012456789	29 13 9 36 7 8 8 8 76	6339275588 18	13	1 1 4	1	29 13 9 35 7 8 8 8			233957888 378881	23 13 9 35 7 8 8 8			23 13 23 56	69.00 62.61 69.33 66.55	6239573285 173285	10.400 10.833 9.830 9.222 15.000 17.142 17.833 12.375 13.033
	3123456789 333333333333333333333333333333333333	20 40 10 10 7 16 11 10	11 33 96 55 13 97 60	7513232353	1 1 1	1	190 400 97 14 110 111	1 2 3	1	1880 9761013 11013	17 37 10 9 7 15 11 10 11	1		5613 32253	3920 46.83 60.00 51.66 75.00 71.66	3 17 5 5 4 8 5 3 1 3	10.400 9.882 7.9600 12.750 13.062 10.800 11.666 14.933
	40 41 43 44 46 47 48	16631296	9 6 12 8 16 16	1 3 1 0		7	1 0 6 6 3 1 1 2 2 5 9 2 9	2		11 66 11 11 29 26	11 56 13 11 29 25 29	1		1 2 13 8 12	4 5.5 3 5 6.8 7 4 3.5 8	43653 792	12875 15500 16833 10100 9000 11785 11888 10750
	490 555555555555555555555555555555555555	29 28 5 37 23 19 28 2	17 23 4 30 12 16 22	1 2 5 1 6 1 1 6		1 2	28 5 36 23 18 28	3 5	1 1	28 5 36 23 17 28	28 5 36 23 17 28	1	-	5 1 5 11 1 6	4 4.6 0 4 7.0 0 5 4.3 6 5 8.3 3	20 3 22 7 12 17	11100 13333 9654 10071 10083 12176
	57 59 60 61	16 5 21 9	3 15 6	1 3 2 6 3			16 5 21 9			16 5 21 9	16 5 21 9			13 2 6 3	4 2 3 8 5 7 3 3 3 8 3 3	1 1 11 4	11409 8625
	623456678	7 12 4 14 7 11	3 8 3 10 6 4 4	3 4 1 4 1 7	1		7 11 4 14 7 11 11			1,2 1,4 1,4 7 1,1 1,1	12 13 7 11			2 4 1 3 1 7	68.00 56.66 64.28 53.42	5 2 1	11666
27 - 20	12345678	28 4 52 42 12 14 41	28 24 41 40 11 9	2821	3	ì	28 49 42 11 8 12 37			2849 492 129 121	28 46 41 11 8 11 39		1	2 7 1 1 40	68.00	25 29 34 47 9	13408 20313 38088 14500 22714 18666
	10	9 9	7 9	1		1	8 9			8 9	7 9				6777	6 4	27.333
	11 12 13 14 16 17 18	19 18 15 1 4 19	15 18 10 3	4 3 6	2	1	19 18 15 4 46	1 1	1 1	19 18 13 3 48 8	19 18 13 3 45 8			2	6 3.7 5	12 12 9 4 35	13.625 14.833 13.611 13.750 13.108 10.885
	19 20 21	10	12 2	2		3	124	1	1	12	12			2	,	12 1	7,300
	2 2 2 3 2 4 2 7	5 6 8 1	5 7	1 1 1			5 6 8		-	5 6 8	5 6 8			1 1 1		5 6 4	16.100 13.933 24.250
	3 0 3 2 3 3 3 4 3 5	77 103 4 10	4 2 6 4 9	3 3 8 4 1	3. 11	39	777 96 3 10	1	1	35 90 4 10	35 84 3 10			3 6 9 2	8 8.1 9 8 7.8 2	·	29.000

Table 3.—CHARACTERISTICS OF HOUSING FOR CENSUS TRACTS, BY BLOCKS: 1950—Con.

		A	ll dwelling an	units by o	cupancy		by co	welling u ndition a ing facil	ind	Oc	cupied dwe	lling un	its		ct monthly rent ¹		ne-dwelling tructures
Census tract	Block	Total	Owner	Renter	Vacant non- seasonal not	Other vacant and	Number	No private	No running water	Total	Persons	n.	Occupied	Number	Average monthly	Number	Average value
		Tovar	occupied	occupied	dilap., for rent or sale	non-	reporting	bath or dilap.	or dilap.	10041	Number reporting	1.51 or more	by non- white	reporting	rent (dollars)	reporting	(dollars)
2720	3 6 3 7	9 38	7 25	2 11	2		9 37	1		9 36	9 35			2 8	7525	6 19	31.666 13.421
	38 40 41 42	34 379 48 38	28 128 45 37	209 2	39 1	3	34 370 45 38	1	1	3 4 3 3 7 4 7 3 8	34 336 46 38	4		229 3 1	5250 7981 7666	24 86 42 33	11020 12470 14678 12545
	4 3 4 4 4 5 4 6	30 33 37 21	30 33 26 21	11			30 32 37 21			30 33 37 21	29 32 37 21			9	76.88	00000	13,303 14,551 13,568 15,550
	47 48 49	68 17 17	1.5 5	66 2 12	. 2		67 17 17			66 17 17	64 17 17			,65 2 12	87.40 84.66	14	17,857
	50 51 52 53 55 57	11 25 26 122 80 7	2 7 10 11 69 7	9 16 16 34 10	76	2 1 1	11 22 26 121 76 7	-		11 23 26 45 79	11 20 26 45 77			14 15 106 7	68.62 17614 133.73 8915 8957	2 5 8 12 5 7	26.000 27.812 38.875 26.815 23.357
w	5 8 5 9 6 0	21 20 17	16 15 12	5 5 3 6 2		2	21 20 17	8		21 20 15	21 20 15			4 4 2	6125 5000	15 11 10	9173 9,909 12,500
	61 62 63 64	17 27 13 17	14 19 10 17	1	2		17 27 13 17	2	2	17 25 12 17	17 25 12 17			2 5 1	63.00	11 14 8 17	11.181 10.571 9.931 9.52
	6 5 6 6 6 7	122 8 14	91 8 13	21	10		122	8	2	112 8 14	112 7 14			17 1	80.52	76 8 11	15157 2187 2018:
	68 69 70 71	18 15 17 9	11 12 11 7	716223		3	18 15 17 8			18 13 17	18 13 17 9			7 1 6 2	61.42 95.33	1 0 6 4	1480 1810 3200 1950
	72 73 74 75 76 77	20 17 39 14 26 12	18 13 25 10 15	2 13 4 11 2	1 1		20 16 39 14 26 12		:	20 16 38 14 26 12	20 16 37 13 26 11			2 3 1 3 8 8	5 0.3 3 6 3.9 1 9 6.6 6 8 2.5 0	16 8 16 8 7	1359 1287 2093 2062 2012 1771
	78 #79 80 81	11 10 9	8 9 3 9	3 5		1 1	11 10 4			1 1 9 8	11 9 3			3	5 6.3 3	6 8	21.00 24.12
	8 2 8 3 8 5	10 202	6 30	2 4 165	6	1	11 10 193			11 10 195	11 9 194			1 3 167	3733 82.62	7 3 29	3442 42,33 20,38
	8 6 8 7 8 8	22 58 7	20 45 5	1 8 2	2	3	22 58 7			2 1 5 3 7	20 53 7			1 8 1	7337	19 37 4	16,97 14,22 15,50
	89 90 91	3 5 4 4 3	27 4 39	8	-		35 4 42	1	1	3 5 4 4 3	35 4 43			8	71.62	19 4 35	19.81 19.50 17.97
28 - 1A	1 2 3 6	1 1 11 3	9 3	2			11	2	1	11	11		*	2		8.	4,50
• * *	7 8 9	1 3 6	3				3 5	1	1	3 6	3 3 6					3 6	6.66 7.00 7.50
	10 11 12	5 3 38	63 22 25	2 1 11	2		4 3 3 8	3 7	3 2	5 3 36	5 3 36	1		2 1 7	49.42	20	10.04
	13 14 15 16	8 6 3 5	8 4 2 1	2	1		8 6 3 5			8 6 2	8 6 2			s		8 2 3	10.81
	17 18 19	5 2 1 2 6	7	4		1	12	6	1	5 11	11			3	4 8.7 5 3 0.6 6	5	6,32
	20 21 22	6 19 30	14	1 7	1 9	1.	5 1 9 2 9	s 3		5 21	5 21			1 6	4 4.5 0	3 19 19	5,90 7,73 6,44
	23 24 25 26 27 28	31 74 65 52 149	26 66 59 36 85	2 7 6 14 61	1 1	3 1 2	31 74 65 51 148	3 2 5 3	1	28 73 65 50 146	28 73 63 49 145	1		2 7 5 14 60	5 4.57 6 4.00 6 2.21 6 2.51	21 59 52 24 34	847 907 888 931 844
	29 30 31 32	15 8 9 2	10 3 4	5 4 5		1	15 7 9	3		15 7 9	15 7 9	1		4 3 4	4 4.5 0 5 3.3 3 4 5.0 0	9 2 2	5.77
	3 4 3 6	29 16	14	15 13	1	1	29 16	9	5 1	29 14	29 14			15 14	4013 31.57	7	3.82

Table 3.—CHARACTERISTICS OF HOUSING FOR CENSUS TRACTS, BY BLOCKS: 1950—Con.

		A	ll dwelling ar	units by o	ccupancy		by co	welling u ndition a ing facil	ınd	Oc	cupied dwe	lling un	its		ct monthly rent ¹		one-dwelling- tructures
Census tract	Block	Total	Owner occupied	Renter occupied	Vacant non- seasonal not dilap., for rent or sale	Other vacant and non- resident	Number reporting	No private bath or dilap.	No running water or dilap.	Total	Persons roor Number reporting		Occupied by non- white	Number reporting	Average monthly rent (dollars)	Number reporting	Average value (dollars)
28 - 1A	37 38 39 40 41	20 22 40 28	14 12 39 16 21	6 10 8 4 7	1		20 21 48 20 26	6 4 2 1	1	20 22 47 28	20 22 47 20 27	2	-	6 7 8 4 6	2950 5071 6812 5250 5483	10 5 34 11 16	4.500 6,900 8,794 7,909 10.000
28 - 1B	1 3 4 5 7 8 9	18 12 1 37 10	18 3	7 6 10	2		18 11 37 10	2		18 10 36 10	18 9 34 10	2	1	9	6 0.3 3 5 2.5 0	18 1 28	9.000 7.964
	11 12 13	2 9 17 5	8 13 5	3	1		9 17 5	8		8 16 5	8 1.6 5			3	66.66	9 10 5	12,066 11,850 10,200
	15678901234	6931 274 274 208 8	5 14 2 16 18 14 9 7 4	15 15 9 11 13 47	1	1	6931 27300 288	·		6 19 21 27 33 20 20 8	6931719088			1 5 1 5 8 1 7 1 2 4 7	5 9.8 0 5 3.5 0 5 7.5 8 6 0.6 6 5 5.0 0 5 8.7 5 4 0.4 2	30 131555311	12.566 10.000 11.961 11.981 11.600 10.900 13.333
	222333355 23333333333333333333333333333	4 397 38 10 57 26 21	20 117 215 55 55 23 11	28053 2428	1	2 2 1	46777857651	4 1 2 1	2 1 2	4 38 27 36 8 57 26 59	4866857659 259			1 27 10 14 3 24 29	59.03 51.70 53.00 48.33 61.25 50.33	389355715 1	16.666 15.875 11.222 11.333 9.000 12.764 12.000
	7812345789 444444444444444444444444444444444444	265556 2161 211 114 110 41	157 201 118 485 36	10 16 35 10 47 65 55	1 1 1	1	264461128 108	1		2533 26121 114 114 114	5236128409 1131			116 163 504 4664 4	65660 657660 6574220 54220 542225 6626 6626	78455441522 33	14.714 15.125 14.142 11.400 13.500 16.250 13.200 8.843
	5555555555 555555555556	35214254833 2314254833	28 17 24 119 29 16 21 8 15	7571355 5058	2 1 7	1 2	5111425 23123 23123 23123 2312	7	5	5212241133 12341133	352 302 123 130 130 131	1		7571345957	42.8 49.85 49.85 49.75 49.75 48.82 47.40 58.42	2647 1107 1107 127 117 66	10,169 10,670 10,670 10,200 12,558 10,630 10,708 12,000 11,333 11,333
	61 62 64 65 67	31 9 12 6 25	20 7 12 5 22	1 1 2 1 2	1		31 9 12 6 22			3 1 9 1 2 6 2 4	31 9 11 6 23			10 1 1 2	45.60	13 5 10 4 19	8.807 11.400 10.750 12.875 13.421
	68 69 72 73	30 6 39 31	2 4 6 3 2 2 0	5 7 11	1		30 6 37 31	10	10 5	29 6 39 31	29 6 39 31			5 6 11	68.00 62.16 55.72	19 6 24 9	12394 15000 13229 15111
	7777823457 7888888	7592749022 1122	20 19 17 8 4 7 9	16 16 12 11 35 4	1 2 2 6 1	1	37 34 20 7 14 10	3 2 1	1	365 299 197 123 19	357 277 123 119			1123 1123 1335 5	5731 50175 5275 5353 7866 7233 8400	8 14 7 3 5 6 12 19	12250 12200 10285 11500 13200 11708 10736
	9012345678 9	92937861879	4 17 20 14 24 5 20 15 18 10	5 1333 131 211 29	1 1 1	1	9 18 21 17 37 41 37 21 8	1 4 3	2 1	9 18 23 13 7 37 41 36 27 19	9 183 17 3 5 3 3 6 3 7 1 9			4 1 3 1 2 2 2 2 7	4 4.7 5 3 4.0 0 61.66 60.5 0 4 7.7 5 4 9.4 0 6 5.1 1 6 4.1 4	3 16 13 11 17 4 10 6 9	9.666 15.687 10.384 10.863 11.382 8.500 10.450 10.4333 13.777 15,500

Table 3.-CHARACTERISTICS OF HOUSING FOR CENSUS TRACTS, BY BLOCKS: 1950-Con.

		A	ll dwelling ar	units by o	ccupancy		by co	welling u ondition a oing facil	and	Oc	cupied dwe	lling un	its		ct monthly rent ¹	Value ² of c	one-dwell structures
Census	Block				Vacant non-	Other	prume		No		Persons				A ========		
tract		Total	Owner occupied	Renter occupied	seasonal not dilap., for rent or sale	vacant and non-	Number reporting	No private bath or dilap.	running water or dilap.	Total	Number reporting	1.51 or more	Occupied by non- white	Number reporting	Average monthly rent (dollars)	Number reporting	Avera valu (dolla
28 - 1B	100	4 4 5 6	8 28	36 28			4 4 5 5	3.3	3	4 4 5 6	4 2 5 5		1	34 27	66.00 92.22	6 19	136 115
8 - 2	1234567890	2133933913751 11751	12 15 9 7 5 3 10 11	98 22 12 10 4 12	2	1	21336336 13361 113641	3 3 4		231923651 11112	21 330 18 12 136 15 21	1		7 17 24 11 7 10 7 4	67.00 58.82 64.95 65.09 50.14 40.00 52.14 50.00	5 3 3 1 7 8 3	13.0 17.0 19.0 13.3 10.9 10.0
	1234890123	45 27 47 13 28 22 17 13	35 24 36 10 22 17 17 15 12	9 1 3 6 4 9 2 1	2 1 1 1	1	4573737322 13722 1471	1 1	1	4446381673 122173	3446381672 1222212			8811755881	5 6.5 0 3 4.0 0 5 4.2 0 4 8.2 0 5 2.0 0	0425774158 1111	100 98 126 112 99 88 134 138
	24 25 26 27 28	17 27 23 12	11 15 16 7	6 11 6 4		1 1 1	17 27 23 12			17 26 22 11	17 26 21 11			5 11 6 4	5 0.0 0 6 8.6 3 4 9.5 0 5 6 2 5	7 10 9 2	154 129 145
	29 30 31 33 33	4 4 5 1 2 2 7 2 4	2 4 1 1 1 4 1 1	20 1 11 10	2 3	1	4 4 4 1 2 2 7 2 4			4 4 4 1 2 2 5 2 1	4 4 4 1 2 2 5 2 1			19 1 12 13	77.73 66.00 64.15	15 9 5 4	126 139 135 176 125
	35678901124 4424	243887263116	12 19 22 19 82 90 13	2441832312 11 1 1	2	1 1 1	2078796316	1	1	23687114215 115	24 236 28 15 13 11 15			11369832312	61.27 57.30 60.50 61.44 61.75 55.00 62.75 53.3	160 100 100 151 154 93	198 162 145 135 117 82 111
	4478901345 55555	10 12 12 13 13 13 13 14 17	8 126 143 233 135 155	1186463582	1	1 2 1	10 125 17 20 10 10 10 10 10 10 10 10 10 10 10 10 10	1	1	93 24 20 47 36 18 37	93 124 20 47 3 68 127			1186363572	4 4.00 5 8.00 5 6.5 7 5 0.8 3 5 3.3 3 5 7.60 9 1.00	500094918214	11.1 10.8 13.8 14.2 12.2 12.0 15.0 14.2 13.9
	55556666666666666666666666666666666666	28 37 90 24 14 31 46 4	21 14 27 16 28 19 19 15	532 14754 179	1	2	8790343 22213122	1	-	267 399 193 143 1464	26 39 19 21 10 46 4 24		**	5525552179 21	48.20 56.30 68.00 729.60 66.20 57.28 64.88	156 212 1157 1161	140 126 158 148 160 196 109 94 105
	67 68 69 70 71 72 73 74 75	18686728 1322 1321	20945 110584 110584 110584	118 118 1162 439		1 1	317 228 227 1381	2 2	1	317 25 286 27 137	3065 258 267 137	1		118 16 23 35	5 1.5 4 4 9.8 3 4 5.6 9 5 9.5 0 4 6.0 0 5 3.3 3	14 83 11 4 15 30	11.5 11.5 10.7 10.5 9.8 12.2
	76 78 79 80 81 83	5 4 1 7 1 8 2 8 1 1 7	28 12 10 16	26 4 8 12		1	5 4 1 7 1 7 2 8 1 7	1		21 54 16 18 28	21 54 16 17 28			9 26 3 5 12	5 5.5 5 5 3.4 6 5 9.0 0 5 3.0 0 4 5.0 8	7 19 9 5 11	14.0 12.8 11.1 10.1 9.9 10.8
	8 4 8 5 8 6 8 7 8 8	20 34 10 19	3 9 31 9 18	1 0 3 1 1		1	6 20 34 10 19			19 34 10 19	19 34 10 19			4 3 9 3 1	43.75 61.66 68.22 70.00	11 2 6 30 9 17	11.3 10.7 9.0 9.4
	89 90 92	21 12 2	20 11	1		1	19 12			21 11	18 11					19 10	9.6 10.7

Table 3.-CHARACTERISTICS OF HOUSING FOR CENSUS TRACTS, BY BLOCKS: 1950-Con.

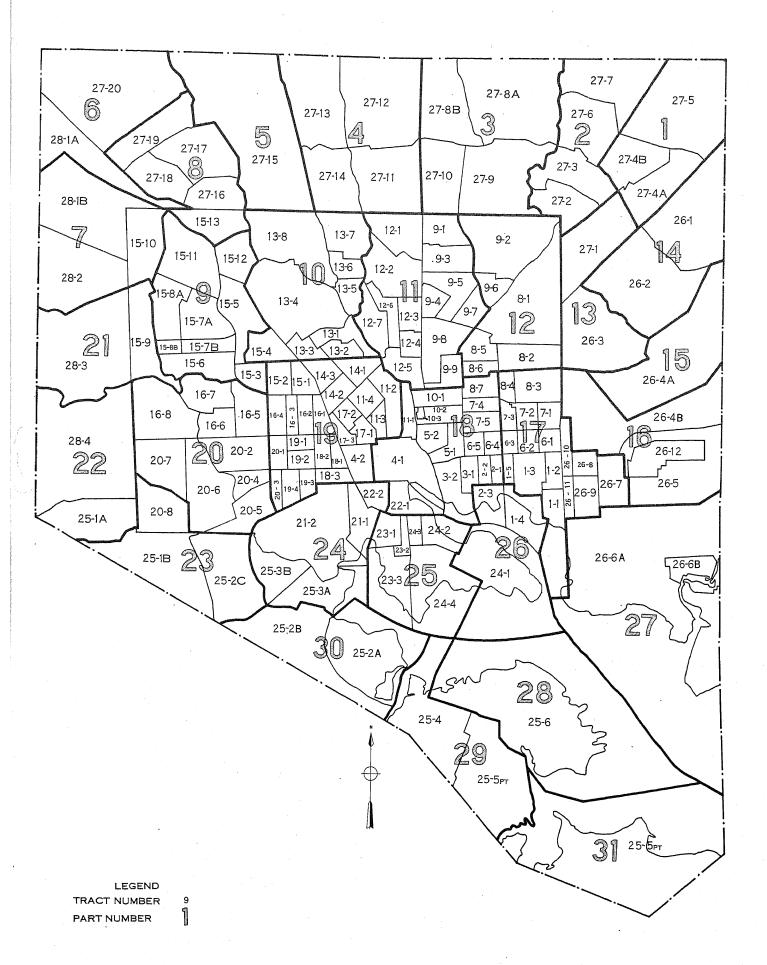
		Al	l dwelling an	units by oo d tenure	cupancy		by co	velling u ndition a ing facili	nd	Occ	upied dwel	ling un	its		et monthly ent ¹		ne-dwelling- ructures
Census tract	Block				Vacant non-	Other		No	No		Persons		-Occupied		Average		Average
		Total	Owner occupied	Renter occupied	seasonal not dilap., for rent or sale	vacant and non- resident	Number reporting	private bath or dilap.	running water or dilap.	Total	Number reporting	1.51 or more	by non- white	Number reporting	monthly rent (dollars)	Number reporting	value (dollars)
28 - 2	94 97 98 99 100	2 6 9 8 18	6 9 8 15	3			6 9 8 18	-		6 9 8 18	6 8 8 18			3	60.00	6 9 8 1 4	21.833 14.777 18.125 14.928
28 - 3	1 2 3	2 31 12 2	20 11	10		1	31 11			30 12	29 11			10	5 8.0 0	10	11.250 11.700
	5 6 7 10 11 12	2 17 15 36 29 19	11 7 19 25 13	1 6 4 5	1 1	6 7	17 15 36 29 19			11 7 35 29 18	11 7 35 29 18			16 4 3	69.56 80.25 50.33	11 8 2 22 10	7.418 8.125 11.163 8.100
	16 18 20 21 22	9 16 8 4 3	9 13 8	2 4	,	1	9 1 5 8 4 3	3	2	9 15 8 4 3	9 14 8 3 3			2 2 2		8 11 7	12.062 17.272 20.142
	2.4 2.4 2.7 2.9 3.1	22 20 1 18 4	20 17 16 2	2 1 3 2 2		1	21 20 18	1		21 20 18	20 20 18			1 3 2 2	12333	17 16 14	14735 15562 9535
	3 2 3 3 3 4 3 5 3 6	3 3 2 8 2 3 4	7 9 15 4	26 19 8			3 3 2 8 2 0 4			33 28 23	33 28 21			26 19 7	7 0.4 6 7 2.3 6 6 6.8 5	2 8 4	10875
	37 38 39 40	4 9 9 14 7 25	4 6 5 10 7 3	3 3	1 2	2	4 7 9 14 7			4 9 8 10 7 24	4 8 8 10 7 24			3 4 21	61.66 83.00 58.33	4 3 11 7	11,750 22,666 15,000 10,381 15,857
	41 42 47	5 4	13	39	1	1	5 3			5 2	49			38	6597	6	11250
	4 8 4 9 5 0 5 1 5 3	1 11 17 3 6	8 13 3 6 2	3 4			10 17 3 6			11 17 3 6	10 16 3 6 14			1 4	81.25 54.60	6 13 3 6 2	15000 20692 23333 20833
	5 6 5 8 5 9	14 59 1 40	27 15	30	4	2	1 4 5 5 3 8	24	7 2	1 4 5 7 3 5	5 4			23	29.73	18	12138 9583
	60 61 62 63 64	5 7 5 2 2	26 5	3	1		5 7 5	2		5 7 5	5 7 5			3 1	4 6.0 0	1 4 5	11,750
	69 71 73 74	1 1 5 2 1 0	4	9		2	13	6	5	13 10	13			8	3 0.7 5 3 0.6 6	1	3.125
	75 76 77 78	12 27 21 2	10 14 7	9 11	5 5	2 1		9 9	5 4	12 23 18	23			7 10	3 6.2 8 3 7.6 0	10 8	12.588 8,900 15.875
28 - 4	234567890	198 149 10 21 13	18 9 6 9	3 3 1 2 2 3 3 3 3 3 1 0 1 0 0 1 0 1 0 1 0 1 0 1 0	1		196 14 49 10 21 11	3 1 1 1	1 1 1	193 14 49 10 21 12	1 4 4 9 1 0 2 1 1 1			30 1 1 2 3 3 10	5 8.0 3 7 4.3 3 5 1.6 6 5 0.8 0	12 46 8 12 6	15181 17833 16613 19500 21200 10000 12500
	12	25		4		1	1	4		2 4		ļ		3	5 3.2 5		9,768
	14 15 16	17 10 26		3 2		26	1 0 2 6			16	10			28	5 6.66	7 8	16.357
	17 18 19 20 22 23	8 15 13 7 3 68 54	5 5 6 3 4 3	8 1 24		1 2	13 7 3 68	1		1 4 4 4 4	1 4 1 3 7 3 6 6		1	9 8 1 22 3	6 5.2 2 5 4.3 7 6 7.6 3 7 9.3 3	2 3 5 3 3 29	13.000 15.600 15.666 14.896
	24 25 26 27	8 12 26 305	5 8 2 5	34			8 12 23		1	1 2 2 6	1 2 3 3 3 3 3 3 3 3 3 3 3 3 3 3 3 3 3 3		1	115	8 4.5 () 4 5 21	11.000

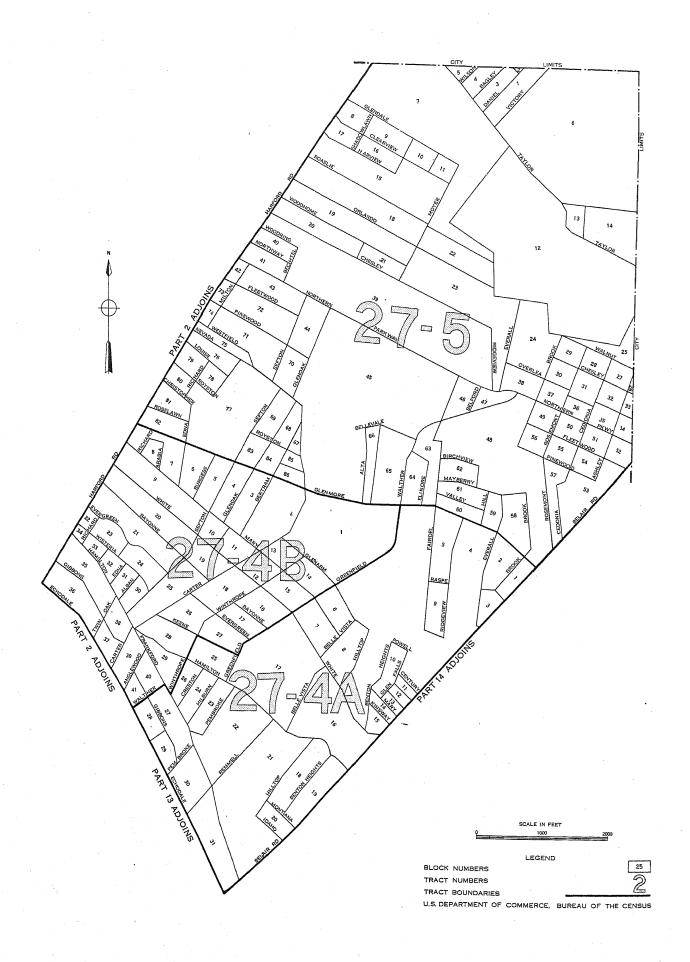
Table 3.-CHARACTERISTICS OF HOUSING FOR CENSUS TRACTS, BY BLOCKS: 1950-Con.

		A		units by oo	cupancy		by co	welling u indition a	and	Occ	cupied dwel	ling un	its		ct monthly rent ¹		ne-dwelling- tructures
Census	Block				Vacant non-	Other		No	No		Persons roon		Occupied		Average		Average
tract		Total	Owner occupied	Renter occupied	seasonal not dilap., for rent or sale	and non-	Number reporting	private	running water or dilap.	Total	Number reporting	1.51 or more	by non- white	Number reporting	monthly rent (dollars)	Number reporting	value (dollars)
28 - 4	28 29 30 32 33 33 35	56 43 44 29 575 13 515	5 38 40 19 83 10	49 3 10 354 391	2 1 1 130 122	1 8 1	490 429 544 514	1 3	1	54139732 43732 3732	499 499 429 423 391	1		45 17 4683 511	8 5.4 2 6 3.2 8 8 6.7 3 6 6.3 3 6 9.8 5	3 28 33 16 65 8	14,333 13,500 16,090 29,562 9,575 14,500
	37 38 39	2 14 21	14	11	1		1 4 2 1			1 4 20	13			11	4 2.0 9	1 4 6	8.250 7.583
	4 0 4 1 4 2 4 5 4 6	12 8 33 256 13	5 4 22 233 8	7 3 11 18 5	1 4	1	12 8 33 253 13	5		12 7 33 251 13	12 7 33 248 13	1 1		7 3 10 14 5	4 5.28 4 8.3 3 4 7.00 6 0.28 5 6.4 0	3 2 16 222 4	8.000 8.393 7.674 13.250
	47 48 49 50	1 161 67 50 51	40 41 47 45	120 23 3 6	1 2	1	159 67 49 51	1 2 4	1	160 64 50 51	159 64 50 51	1		118 24 3 5	5 6.6 1 6 4.8 3 5 1.6 6 3 9.4 0	36 26 44 41	8,925 10,096 7,636 7,219
	5 2 5 3	5 4 1 0 2	2 4 8 3	3 0 1 6	2	1	53			5 4 9 9	5 4 9 9			30 15	5 9.6 0 5 2.0 0	20 69	8.225 8.442
	54 5567 5555 5566	1 16 32 30 19 65 17 58	14 29 19 12 49 14 56	13 115 15632	1	2	16 32 28 19 65 17 58			15 32 30 17 65 17 58	15 32 30 17 64 17 58	1		2 3 8 5 10 3	71.00 54.62 64.80 65.20 69.66	12 26 16 11 43 12 54	20.583 25.000 25.000 18.590 17.662 24.833 19.231
	6 3 6 4 6 5	7 23 27	6 19 24	4 2 2		1	2 3 2 6 3	1	1	23 26	23 26 3			4 2 2	82.50	5 15 19	11.700 11.386 10.947
	66 67 68 69 70 71 72	3 19 24 20 24 98 61	1 18 22 13 21 71 50	2 7 2 25 10	1 1 1 1	1	18 20 20 24 98	3 1	1	18 24 20 23 96	17 24 18 23 95 60	1		2 6 2 2 2 1 1	5 1.6 6 5 5.4 0 4 8.8 1	18 18 10 19 60 41	9.416 10.933 9.600 11.815 11.683 11.621

¹For renter - occupied dwelling units and vacant nonseasonal not dilapidated units, for rent.
²For owner - occupied dwelling units and vacant nonseasonal not dilapidated units, for sale only.

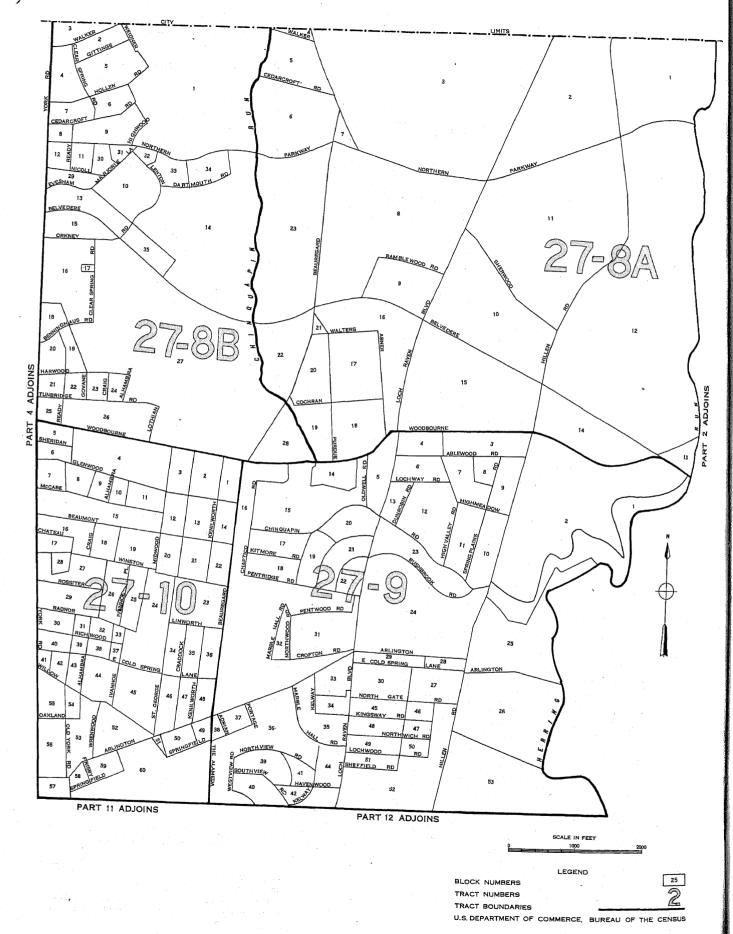
PO 195







BALTIMORE, MARYLAND, BY CENSUS TRACTS AND BLOCKS: 1950 PART 3 OF 31 PARTS



BALTIMORE, MARYLAND, BY CENSUS TRACTS AND BLOCKS: 1950 PART 4 OF 31 PARTS



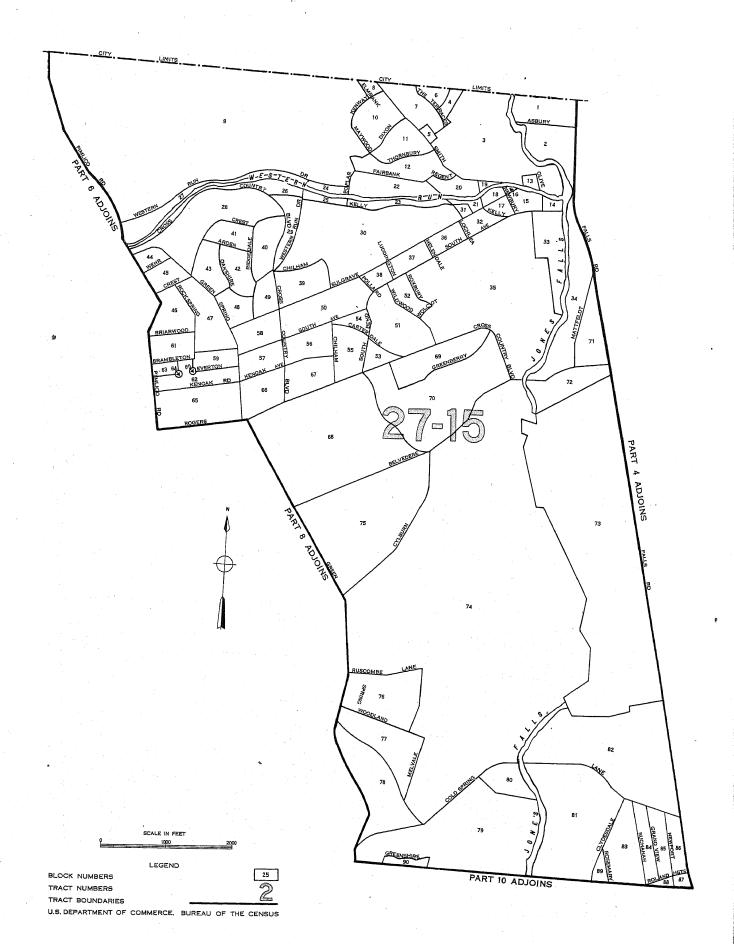
LEGEND

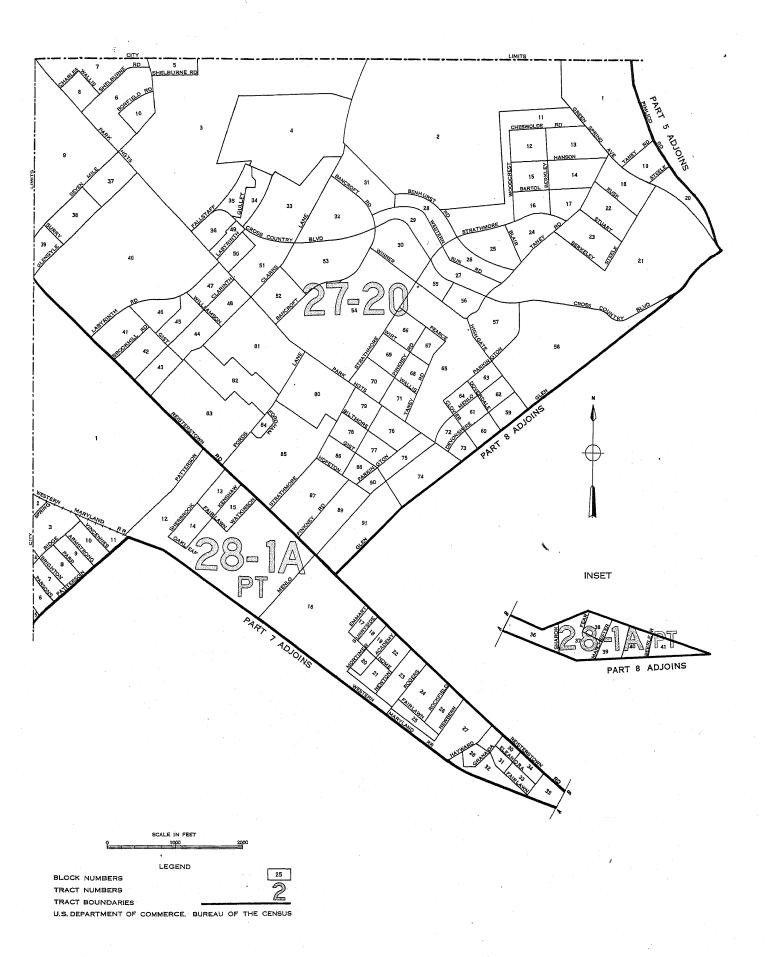
LEGEND

TRACT NUMBERS

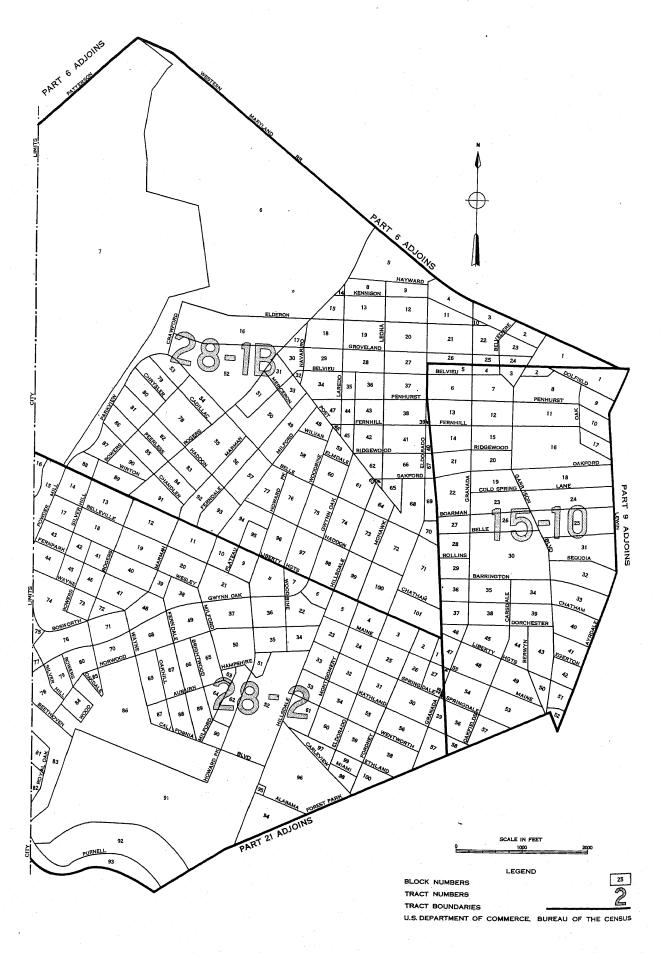
TRACT BOUNDARIES

US DEPARTMENT OF COMMERCE, BUREAU OF THE CENSUS

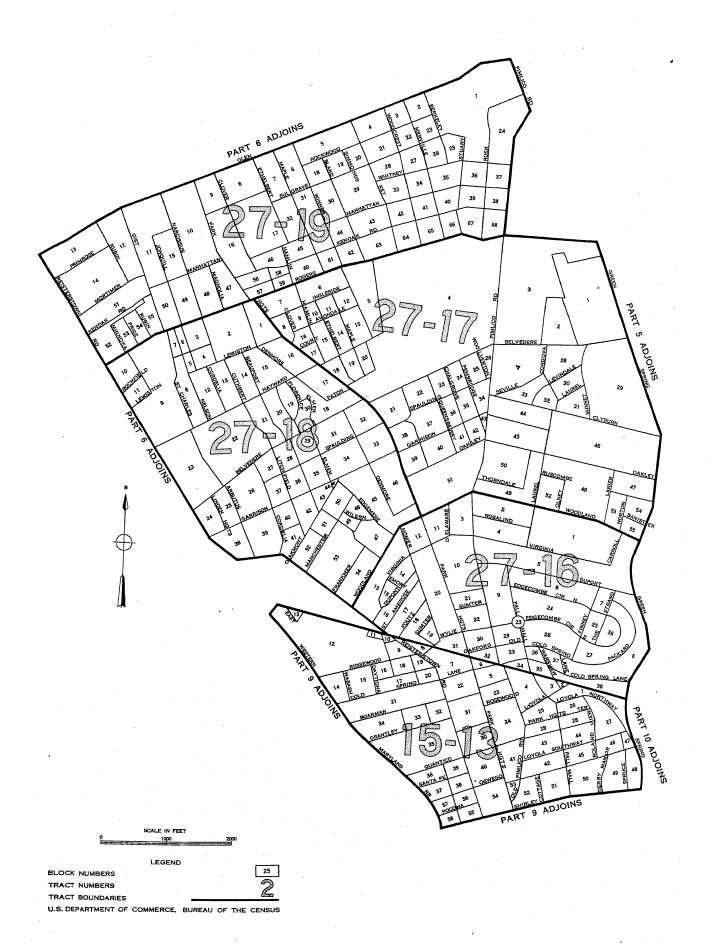




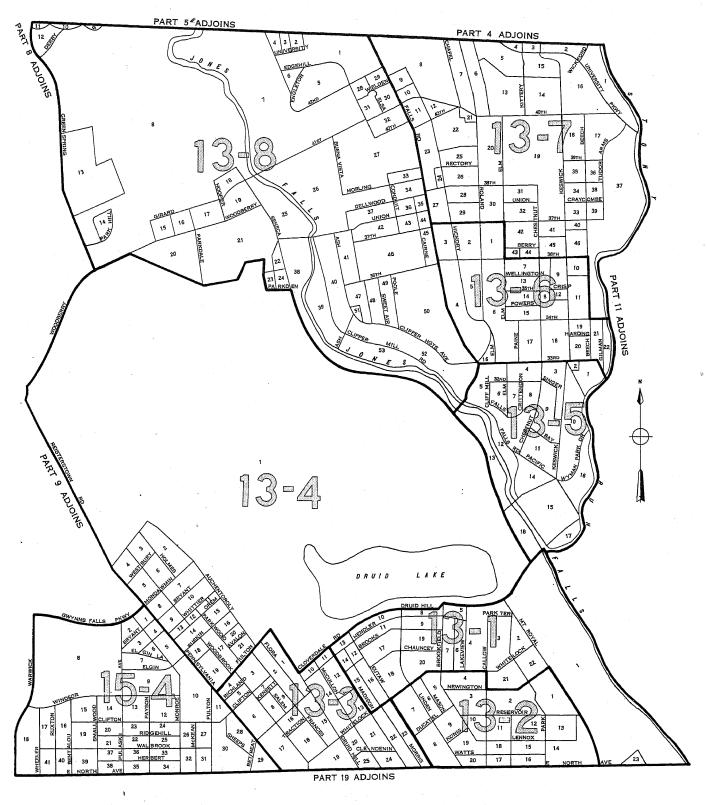
BALTIMORE, MARYLAND, BY CENSUS TRACTS AND BLOCKS: 1950 PART 7 OF 31 PARTS



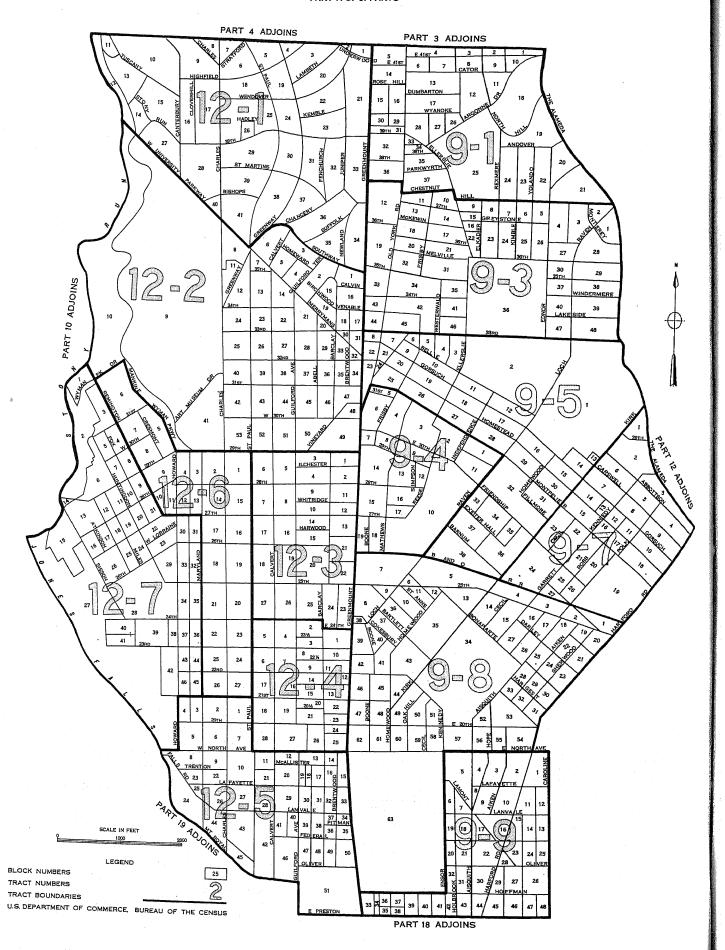
BALTIMORE, MARYLAND, BY CENSUS TRACTS AND BLOCKS: 1950 PART 8 OF 31 PARTS

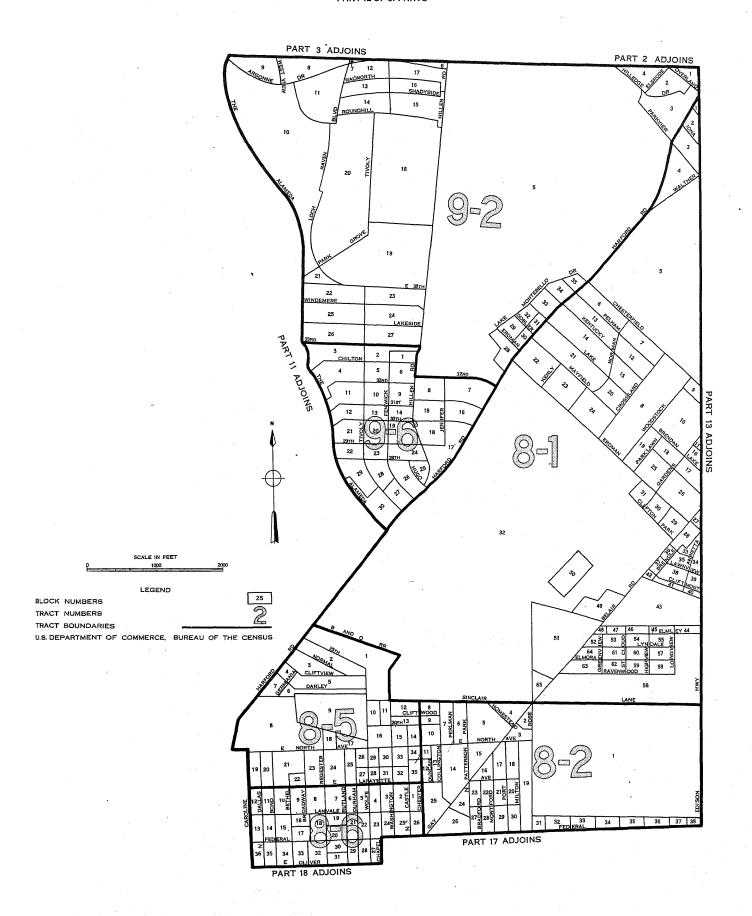


BALTIMORE, MARYLAND, BY CENSUS TRACTS AND BLOCKS: 1950 PART 10 OF 31 PARTS

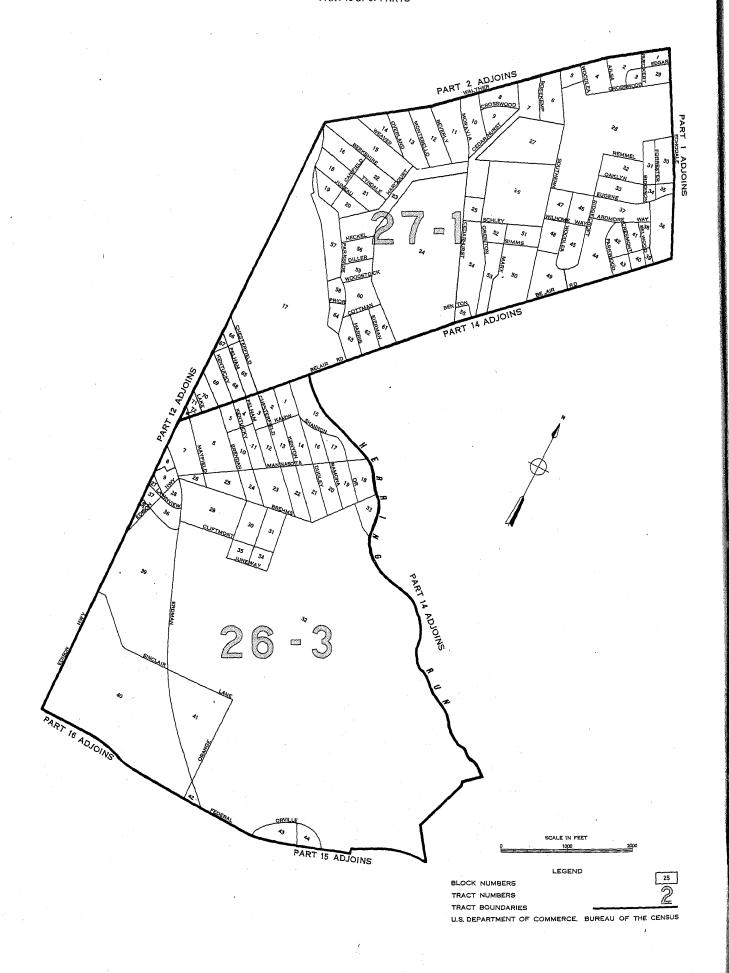




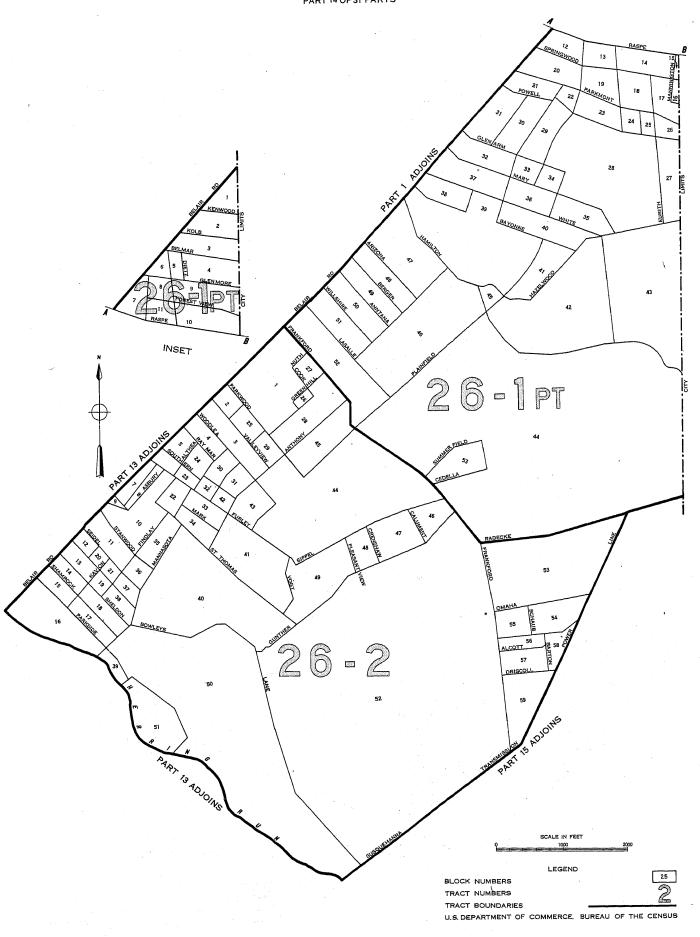




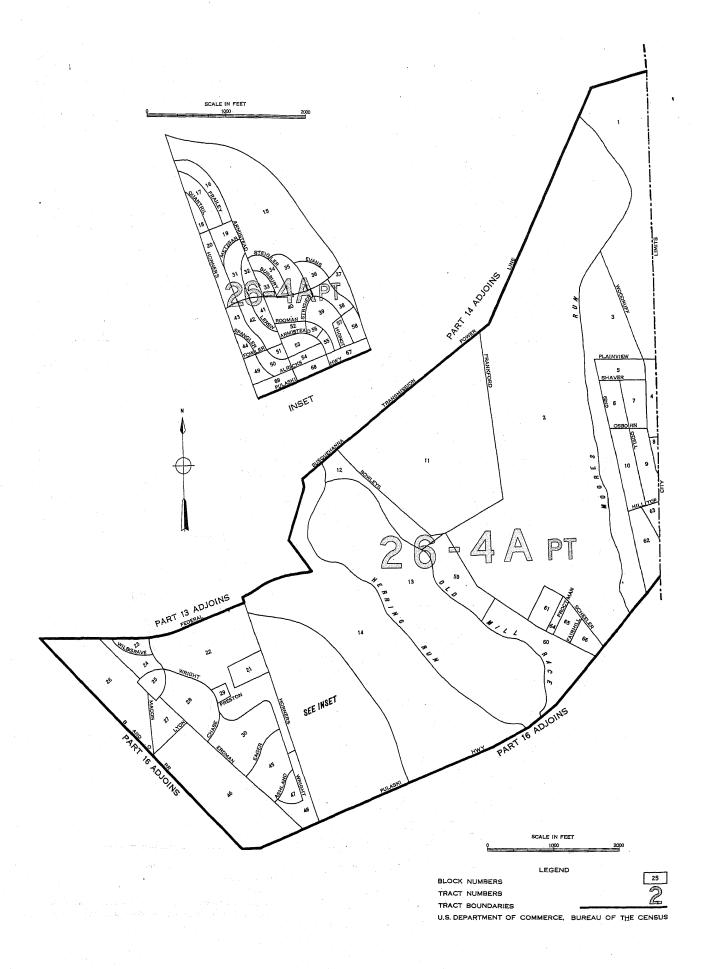
BALTIMORE, MARYLAND, BY CENSUS TRACTS AND BLOCKS: 1950 PART 13 OF 31 PARTS



BALTIMORE, MARYLAND, BY CENSUS TRACTS AND BLOCKS: 1950 PART 14 OF 31 PARTS

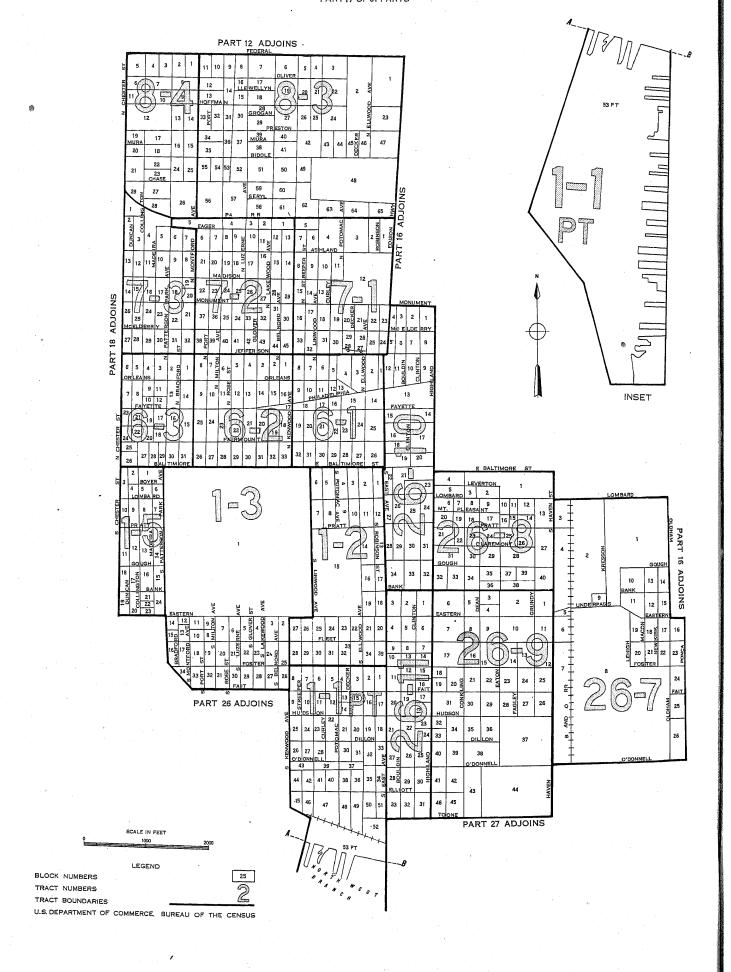


BALTIMORE, MARYLAND BY CENSUS TRACTS AND BLOCKS: 1950 PART 15 OF 31 PARTS

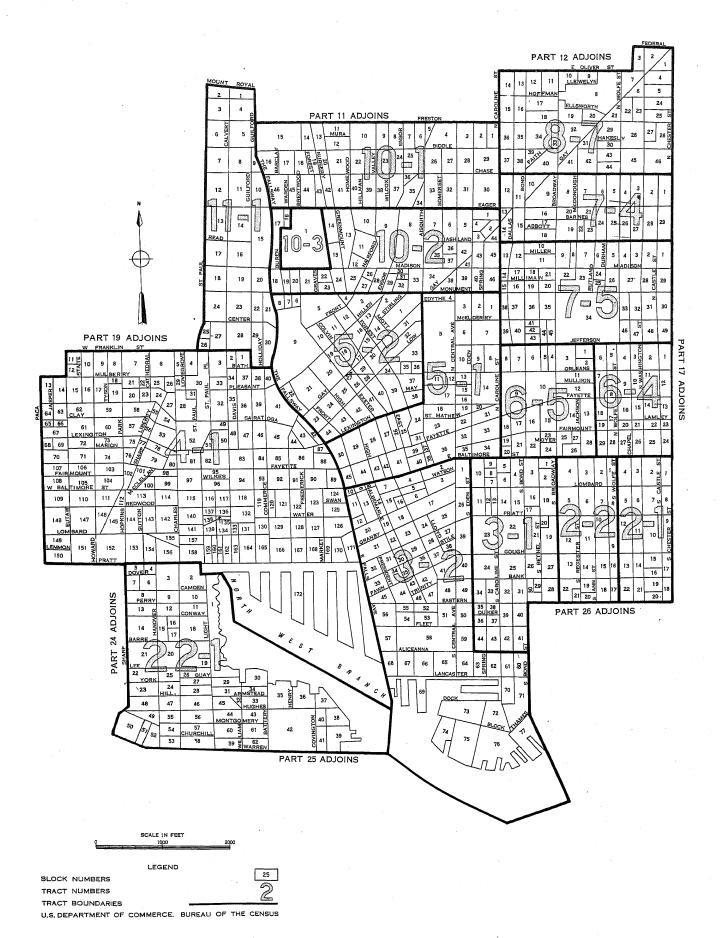


Man William

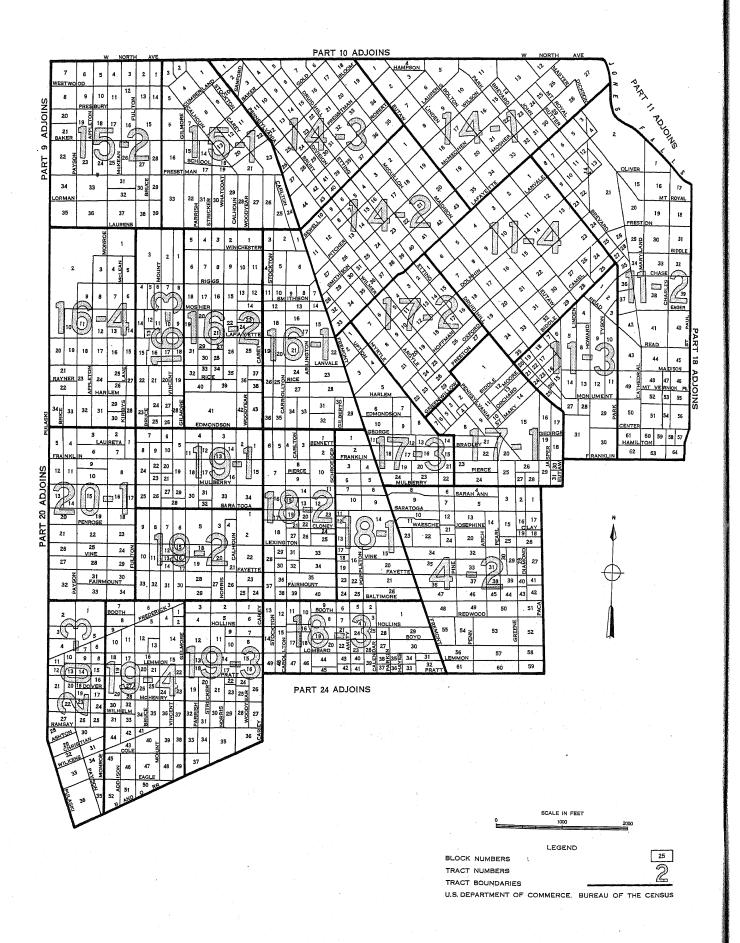
BALTIMORE, MARYLAND, BY CENSUS TRACTS AND BLOCKS: 1950 PART 17 OF 31 PART S

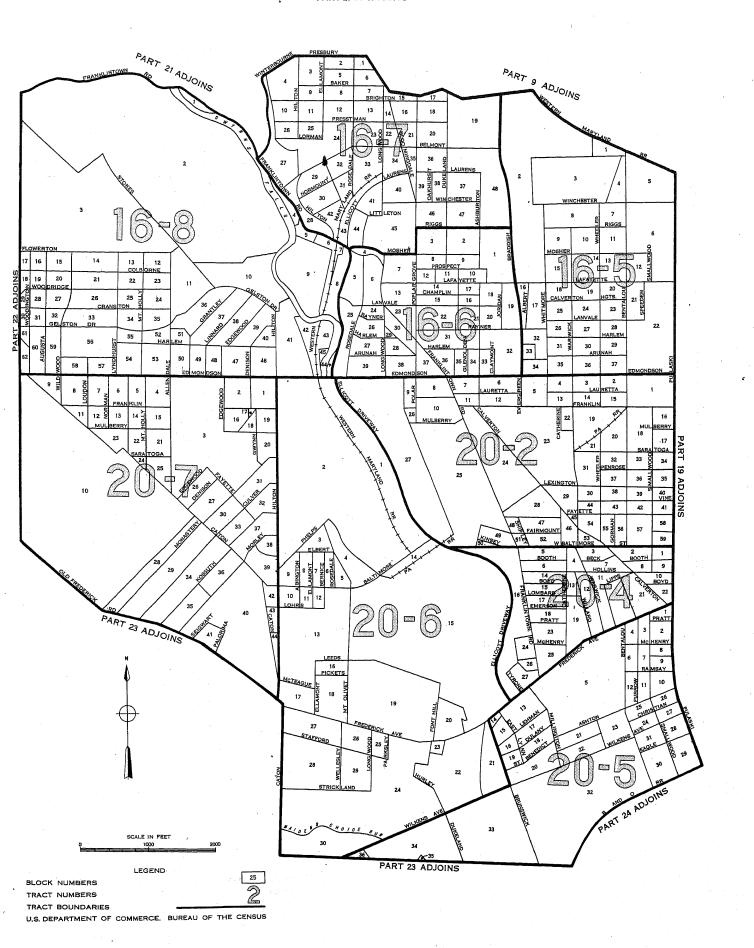


BALTIMORE, MARYLAND, BY CENSUS TRACTS AND BLOCKS: 1950 PART 18 OF 31 PARTS

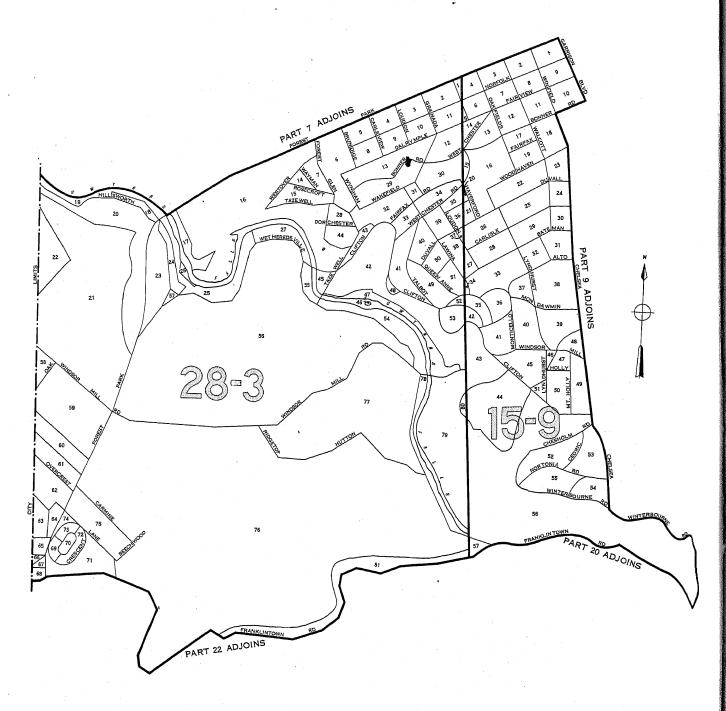



BALTIMORE, MARYLAND, BY CENSUS TRACTS AND BLOCKS: 1950 PART 19 OF 31 PARTS

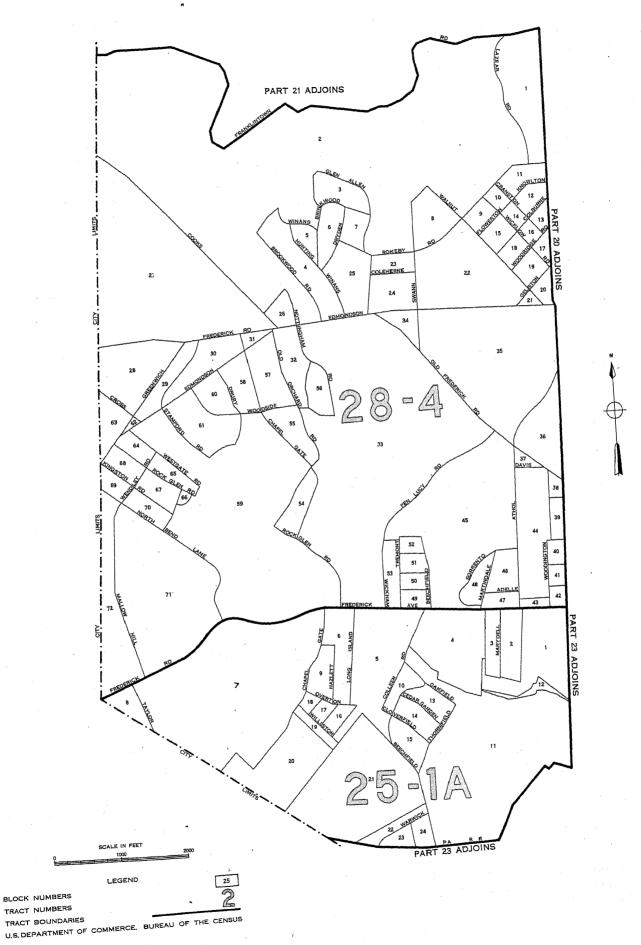


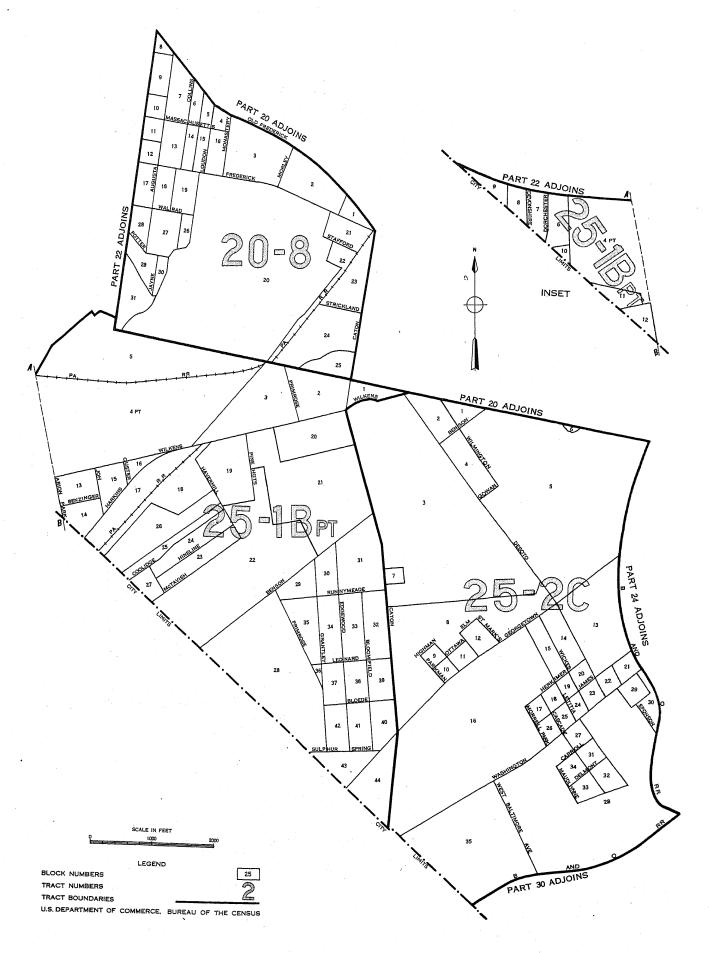


BALTIMORE, MARYLAND, BY CENSUS TRACTS AND BLOCKS: 1950 PART 21 OF 31 PARTS











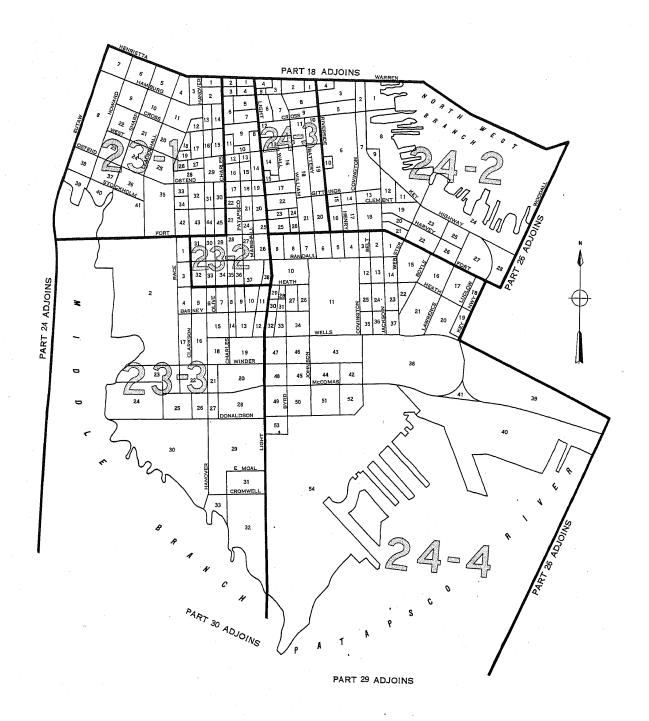
LEGEND

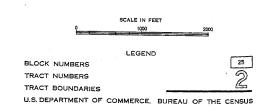
BLOCK NUMBERS

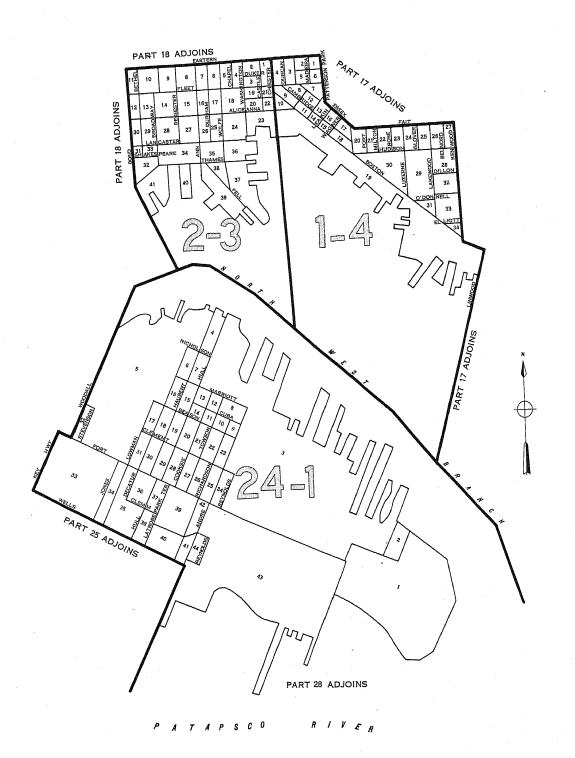
TRACT NUMBERS

TRACT BOUNDARIES

U.S. DEPARTMENT OF COMMERCE, BUREAU OF THE CENSUS







SCALE IN FEET

100 2000

LEGEND

BLOCK NUMBERS
TRACT NUMBERS
TRACT BOUNDARIES
U.S. DEPARTMENT OF COMMERCE, BUREAU OF THE CENSUS

