
1950 UNITED STATES CENSUS OF HOUSING

U. S. DEPARTMENT OF COMMERCE • BUREAU OF THE CENSUS



BOSTON, MASS. BLOCK STATISTICS

U. S. CENSUS OF HOUSING: 1950

Volume

- I General Characteristics
- II Nonfarm Housing Characteristics
- III Farm Housing Characteristics
 - IV Residential Financing
 - V Block Statistics

Housing statistics for census tracts are to be included in the Population reports on census tracts.

U. S. CENSUS OF POPULATION: 1950

Volume

- I Number of Inhabitants
- II Characteristics of the Population

Succeeding volumes will cover the following subjects:

Census Tracts, Nativity and Parentage, Nonwhite Population by Race, Persons of Spanish Surname, Institutional Population, Differential Fertility, Labor Force Characteristics, Occupation, Industry, Income, Internal Migration, Education, Characteristics of Families and Households.

UNITED STATES CENSUS of HOUSING: 1950
U.S. DEPARTMENT OF COMMERCE
CHARLES SAWYER, Secretary

BUREAU OF THE CENSUS
ROY V. PEEL, Director



BLOCK STATISTICS

BOSTONMASSACHUSETTS

Prepared under the supervision of

Howard G. Brunsman, Chief

Population and Housing Division

1950 HOUSING CENSUS REPORT VOLUME V, PART 21

UNITED STATES GOVERNMENT PRINTING OFFICE 1952

BLOCKS · CENSUS TRACTS



BUREAU OF THE CENSUS

ROY V. PEEL, Director

A. Ross Eckler, Deputy Director

Howard C. Grieves, Assistant Director

Conrad Taeuber, Assistant Director

Morris H. Hansen, Assistant Director for Statistical Standards
Robert Y. Phillips, Assistant Director for Operations

Calvert L. Dedrick, Coordinator, International Statistics

Frank R. Wilson, Information Assistant to the Director

Population and Housing Division-

HOWARD G. BRUNSMAN, Chief WAYNE F. DAUGHERTY, Assistant Chief for Housing ROBERT B. VOIGHT, Assistant Chief for Operations HENRY S. SHRYOCK, Jr., Assistant Chief for Population EDWIN D. GOLDFIELD, Program Coordinator

Quality and Equipment Statistics—Robert C. Hamer, Chief Inventory Statistics—Carl A. S. Coan, Chief
Developmental Programs—J. Hugh Rose, Chief
Residential Financing—Junia H. Honnold, Chief
Territories and Possessions—Joel Williams, Chief
Statistical Sampling—Joseph Steinberg, Chief
Statistical Procedure—Morton A. Meyer, Chief
Processing Operations—Milton D. Lieberman, Chief

Administrative Service Division—Walter L. Kehres, Chief Agriculture Division—Ray Hurley, Chief Budget Officer—Charles H. Alexander
Business Division—Harvey Kailin, Acting Chief Field Division—Lowell T. Galt, Chief Foreign Trade Division—J. Edward Ely, Chief Geography Division—Clarence E. Batschelet, Chief Governments Division—Allen D. Manvel, Chief Industry Division—Maxwell R. Conklin, Chief Machine Tabulation Division—C. F. Van Aken, Chief Personnel Division—Helen D. Almon, Chief

SUGGESTED IDENTIFICATION

U. S. Bureau of the Census. U. S. Census of Housing: 1950. Vol. V, Block Statistics, Part 21.
 U. S. Government Printing Office, Washington, D. C., 1952

For sale by the Superintendent of Documents, U. S. Government Printing Office, Washington 25, D. C., or any of the Field Offices of the Department of Commerce - Price 45 cents

PREFACE

This report presents statistics on characteristics of dwelling units by blocks for the city. The tabulations are based on data from the 1950 Census of Housing, taken as of April 1, 1950. Authorization for the 1950 Census of Housing as part of the Seventeenth Decennial Census was provided by the Housing Act of 1949, approved July 15, 1949.

The major portion of the information compiled from the 1950 Census of Housing appears in Volume I, General Characteristics; Volume II, Nonfarm Housing Characteristics; Volume IV, Residential Financing; and Volume V, Block Statistics. Volume V consists of separate reports, issued as bulletins for each of the 209 cities which in 1940 or in a subsequent census had a population of 50,000 or more. These reports will not be bound into a single publication.

The subjects covered in both the 1950 and 1940 reports on characteristics of dwelling units by blocks are substantially similar.

This report was prepared under the direction of Howard G. Brunsman, Chief, Population and Housing Division, and Wayne F. Daugherty, Assistant Chief for Housing. Robert C. Hamer, Chief, Quality and Equipment Statistics Section, was in charge of coordinating the content and the format of the report with assistance from Carl A. S. Coan, Chief, Inventory Statistics Section; Floyd D. McNaughton, Chief, Equipment and Facilities Unit; Beulah Washabaugh, Chief, Tenure and Vacancy Unit; and Walter A. Hines. The compilation of the statistics was under the supervision of Robert B. Voight, Assistant Chief for Operations.

The collection of the information on which these statistics are based was under the supervision of Lowell T. Galt, Chief, Field Division. The geographic work, including the assignment of all block numbers and the preparation of maps, was under the supervision of Clarence E. Batschelet, Chief, Geography Division. The data were tabulated under the supervision of C. F. Van Aken, Chief, Machine Tabulation Division.

May 1952

7

BOSTON, MASS.

CONTENTS

INTRODUCTION

		Page		Page
General	sus data	_ 1 Def _ 1 _ 1 _ 1 _ 1 _ 1	Color of occupants Contract monthly ren Value of one-dwelling Number reporting	2 2 2 2 2 2
		TABLES	•	Page
Table 1.—Characteristics of housing for the Table 2.—Characteristics of housing by certable 3.—Characteristics of housing for the certable 3.—Characteristics of housing for certable 3.—	nsus tracts: 1950			 3 6

Map of city, by blocks, appears following last page of tables.

VI

BLOCK STATISTICS

INTRODUCTION

GENERAL

Volume V of the Reports on Housing consists of a separate report for each of the 209 cities which in 1940, or in a subsequent census prior to 1950, had a population of 50,000 or more. Each report presents for the city, by blocks, tabulations for a limited number of subjects obtained in the Census of Housing. The subjects in these reports are similar to those in the block statistics supplements to Volume I of the reports of the 1940 Census of Housing. The subjects in this report present the number of dwelling units classified by occupancy and tenure, condition and plumbing facilities, persons per room, color of occupants, average contract monthly rent of renter-occupied and selected vacant units, and the average value of one-dwelling-unit owner-occupied and selected vacant structures. In table 1, the statistics for these subjects are summarized for the city. Table 2 contains the statistics for census tracts. In table 3, the data are presented by blocks within census tracts. Maps identifying the location of each block and the census tract boundaries are a part of this

Related reports.—Related statistics for this city are contained in the Reports on Housing, Volume I, General Characteristics; and in the Reports on Population, Volume I, Number of Inhabitants, and Volume II, Characteristics of the Population.

The Reports on Housing for each State in Volume I present data on the characteristics of dwelling units for the State by residence (urban, rural nonfarm, and rural farm), for standard metropolitan areas, urbanized areas, counties, for urban places, places of 1,000 to 2,500 inhabitants, and rural-nonfarm and rural-farm dwelling units for each county. Each report includes the following subjects: occupancy, tenure, race of occupants, type of structure, year built, condition and plumbing facilities, water supply, toilet and bathing facilities, number of rooms, number of persons, persons per room, electric lighting, heating equipment, heating and cooking fuels, refrigeration equipment, kitchen sink, radio, television, and, for nonfarm units, the contract monthly rent, gross monthly rent, and value of one-dwelling-unit structures.

Volume I of the Reports on Population shows the 1950 population of each county and of each minor civil division within the county. It also contains figures for each incorporated place, for each unincorporated place with 1,000 or more inhabitants, and for incorporated places of 5,000 or more by wards. A special series of tables presents data for each urbanized area giving the incorporated places and portions of minor civil divisions within it.

Volume II of the 1950 Population Reports contains statistics on the general characteristics of the population. Chapter A of this volume repeats the figures on number of inhabitants as shown in Volume I; Chapter B presents demographic, economic, and social characteristics of the population; and Chapter C gives more detailed cross-classifications for States and large cities and standard metropolitan areas.

Census tracts.—Census tracts are small areas into which certain large cities have been subdivided for statistical and local administrative purposes. In most cases the tracts are permanently established, so that comparison may be made from census to census. The boundaries of tracts are established so as to include approximately equal numbers of inhabitants or equal areas; and each tract is designed to represent an area that is fairly

homogeneous in population characteristics. Although the tracted areas of some cities extend into the suburbs, the data shown in this report are restricted to the tracts within the corporate limits of the city.

Use of data.—The tabulation of housing characteristics for areas as small as city blocks provides descriptive material of considerable value for technical studies of housing in the city. The statistics will be useful in compiling totals for special types of areas that may be defined to meet the requirements of individual investigators. Users of the data should bear in mind that in practically all cases the data for a given block represent the work of only one enumerator. Consequently, housing characteristics for blocks are subject to a wider margin of error than is to be expected in the figures for tracts or wards which represent returns made by a number of enumerators. Misinterpretation of instructions by one enumerator may cause a significant bias in the statistics for a block even though it may have a negligible effect upon the figures for larger areas. In particular, the enumeration of "condition" depended to a considerable extent upon the judgment of the individual enumerator. Also, failure to indicate the correct block number for a significant number of dwelling units may introduce errors into the block data.

Comparability with 1940 Housing Census data.—In the 1940 Census of Housing, reports entitled "Block Statistics" were issued as supplements to the first series of Housing bulletins. These supplements consisted of separate reports for each of the 191 cities which had 50,000 inhabitants or more in 1930.

In the 1950 reports, the block numbers used are different, in most cases, from those used in the 1940 reports. Therefore, to compare 1940 and 1950 data for a given block, it is necessary to locate the block on the maps to obtain the corresponding 1940 and 1950 block numbers.

The subjects in both the 1940 and 1950 reports are substantially similar. However, data on number of structures, year built, and mortgage status have been omitted from the 1950 report. Furthermore, in the 1940 reports average contract or estimated monthly rent was reported for all dwelling units while in 1950 average contract monthly rent is reported for some, and average value for other, dwelling units.

DEFINITIONS AND EXPLANATIONS

More detailed and complete definitions are presented in Volume I of the Housing Reports.

Dwelling unit.—In general, a dwelling unit is a group of rooms or a single room, occupied or intended for occupancy as separate living quarters, by a family or other group of persons living together or by a person living alone.

A group of rooms, occupied or intended for occupancy as separate living quarters, is a dwelling unit if it has separate cooking equipment or a separate entrance. A single room, occupied or intended for occupancy as separate living quarters, is a dwelling unit if it has separate cooking equipment or if it constitutes the only living quarters in the structure. Also, each apartment in a regular apartment house is a dwelling unit even though it may not have separate cooking equipment. Excluded from the dwelling unit count are large rooming houses, institutions, domitories, and transient hotels and tourists courts.

In the 1940 Census, a dwelling unit was defined as the living quarters occupied or intended for occupancy by one household.

A household consisted of a family or other group of persons living together with common housekeeping arrangements, or a person living entirely alone. However, the enumerator was not explicitly instructed to define rooms as dwelling units on the basis of cooking equipment or separate entrance.

The number of dwelling units in the 1950 Census may be regarded as comparable with the number of dwelling units in the 1940 Census. Some living quarters may have been classified as separate dwelling units in the one census and not in the other. Further, in the 1950 Census, living quarters with five or more lodgers were not tabulated as dwelling units; generally, such quarters were included in the 1940 dwelling unit ccunt. However, the net effect of these changes is probably small.

Occupancy and tenure.—Dwelling units are classified by occupancy and tenure into four groups: owner-occupied; renter-occupied; vacant nonseasonal not dilapidated, for rent or sale; and other vacant and nonresident. A dwelling unit is classified as owner-occupied if it was owned wholly or in part by the head of the household or by some related member of his family living in the dwelling unit. All other occupied units are classified as renter-occupied whether or not cash rent was actually paid for living quarters. Rent-free units and living accommodations received in payment for services performed are thus included with the renter-occupied units.

A dwelling unit is considered vacant if no persons are living in it at the time of enumeration. New units not yet occupied were enumerated as vacant dwelling units if construction had proceeded to the extent that all the exterior windows and doors were installed and final usable floors were in place. The classification "Vacant nonseasonal not dilapidated, for rent or sale" is descriptive of the vacant dwelling units reported in this classification. "Other vacant and nonresident" units include all dilapidated and seasonal vacant units as well as the not dilapidated units which were not for rent or sale.

Because of changes in enumeration procedures, the counts of total vacant units in 1940 and 1950 are not strictly comparable. In 1940, vacant units were enumerated if they were habitable; units uninhabitable and beyond repair were excluded from the enumeration. In 1950, units were included regardless of condition if they were intended for occupancy as living quarters. Therefore, no comparison should be made between the data on "vacant nonseasonal not dilapidated, for rent or sale" units from the 1950 Census and data in the 1940 Census reports.

In both censuses, dwelling units occupied entirely by nonresidents were included with vacant units not for rent or sale. Trailers, tents, houseboats, and railroad cars which were vacant were excluded from the dwelling unit inventory in both 1950 and 1940.

Condition and plumbing facilities.—Data on condition of a dwelling unit are shown in combination with data for selected plumbing facilities and are, therefore, limited to units for which both condition and plumbing facilities are reported. Plumbing facilities include water supply, toilet facilities, and bathing facilities.

The category "with private bath" includes those dwelling units reported with both a flush toilet and a bathtub or shower inside the structure for the exclusive use of the occupants of the unit. The category "no private bath" includes those dwelling units not having private flush toilet or not having private bathing facilities. The "no running water" category includes units with only piped running water outside the structure or with only other sources such as a hand pump.

A dwelling unit is "dilapidated" when it is run-down or neglected, or is of inadequate original construction, so that it does not provide adequate shelter or protection against the elements or it endangers the safety of the occupants.

Persons per room.—The number of persons per room has been computed for each occupied dwelling unit by dividing the number

of persons in the dwelling unit by the number of rooms in the dwelling unit. All persons enumerated in the Population Census as members of the household (including lodgers, servants, and other nonrelated persons) are counted in determining the number of persons that occupy the dwelling unit. The number of rooms in the dwelling unit includes all rooms available for living quarters throughout the year. Not counted as rooms are bathrooms, closets, pantries, halls, screened porches, and unfinished rooms in the basement and attic.

Color of occupants.—Occupied dwelling units are classified by color of head of household according to the definition used in the 1950 Census of Population. The group designated as "non-white" consists of Negroes, Indians, Japanese, Chinese, and other nonwhite races. Persons who are not definitely Indian or of other nonwhite race are classified as white.

Contract monthly rent.—Contract monthly rent is the rent, at the time of enumeration, contracted for by the renter regardless of whether it includes furniture, heating fuel, electricity, cooking fuel, water, or personal services.

Monthly rent for vacant dwelling units is the amount asked for the dwelling unit at the time of enumeration. The average monthly rent relates to renter-occupied dwelling units and vacant nonseasonal not dilapidated units for rent. Dwelling units which are occupied "rent-free" are not included with the units reporting rent.

Value of one-dwelling-unit structures.—Average value is shown for owner-occupied dwelling units and vacant nonseasonal not dilapidated units which are for sale only. Value is shown only if the unit is in a one-dwelling-unit structure without business and if it is the only dwelling unit included in the property. The value represents the amount for which the owner estimates that the property, including such land as belongs with it, would sell under ordinary conditions and not at a forced sale. For vacant units, value is the sale price asked by the owner.

Number reporting.—Occupancy and tenure are reported for all dwelling units, and color of occupants is reported for all occupied units. The corresponding distributions for these subjects in table 1 are based on all dwelling units and on occupied units, respectively. For all other subjects, the distributions are based on the units for which the specific characteristics are reported that is, the "Number reporting."

The number of dwelling units for which the enumerator obtained no report on a particular item is shown for the city totals only; however, the number "not reported" can easily be derived for each area in tables 2 and 3 by subtracting the number reporting from the total number of dwelling units (or total occupied).

Block identification.—A map or series of maps is included in this report showing block numbers for each block, number and letter designations for tracts, and the names of principal streets.

Blocks are identified by serial numbers, a separate series of numbers being used for each tract. Thus, the location of each block for which data are presented in table 3 may be determined by referring to the tract and block number shown on the map. Similarly, data for a specific block may be located in the table by reference to the map for identification numbers of the tract and block.

If no dwelling units are reported for a block, the block number is not listed in table 3, although it is shown on the map. Dwelling units for which the block number was not reported are indicated in the table by the symbol "NR." Detailed data are not shown for such dwelling units, nor for blocks containing fewer than three dwelling units. Average monthly rent is not shown when the monthly rent was reported for fewer than three dwelling units. Average value is not shown when the value of one-dwelling-unit properties was reported for fewer than three dwelling units. All dwelling units are included, however, in the statistics for the city and for each tract.

Table 1.—CHARACTERISTICS OF HOUSING FOR THE CITY: 1950

Subject	Number	Percent	Subject	Number	Percent
OCCUPANCY AND TENURE All dwelling units Owner occupied Renter occupied Vacant nonseasonal not dilapidated, for rent or sale Other vacant and nonresident	54.266	100.0 24.4 73.8 0.9 0.9	PERSONS PER ROOM Occupied dwelling units Number reporting 1.50 or less 1.51 or more Not reported	214,556 207,675 6,881	100.0 96.8 3.2
CONDITION AND PLUMBING FACILITIES All dwelling units Number reporting With private bath, not dilapidated No private bath, with running water, not dilapidated No running water or dilapidated Condition or plumbing facilities not reported No private bath or dilapidated	222,079 217,524 183,976 20,376 13,172 4,555 33,548	100.0 84.6 9.4 6.1 	CONTRACT MONTHLY RENT Renter-occupied, and vacant nonseasonal not dilapidated units, for rent—Number reporting Total contract monthly rent	159,742 6,132,842 38.39	
COLOR OF OCCUPANTS Occupied dwelling units		100.0 94.8 5.2	Owner-occupied,¹ and vacant nonseasonal not dilap- idated units, for sale only—Number reporting—— Total value or sale price————————————————————————————————————	20,283 194,167,800 9,573	•••

¹Restricted to 1-dwelling-unit properties.

Table 2.—CHARACTERISTICS OF HOUSING BY CENSUS TRACTS: 1950

	A		units by c	occupancy		by co	welling unit ndition and oing facilitie	l	Oc	cupied dwe	lling uni	ts		ct monthly rent ¹	Value ² of c unit s	ne-dwelling- tructures
Census tract	Total	Owner occupied	Renter occupied	Vacant non- seasonal not dilap., for rent	Other vacant and non-resident	Number reporting	No private bath or dilap.	No run- ning water or	Total	Persons room Number reporting		Occu- pied by non- white	Number reporting	Average monthly rent (dollars)	Number reporting	Average value (dollars)
				or sale				dilap.			more					
TOTAL	222079	54266	163837	1922	2054	217524	33548	13172	218103	214556	6881	11.337	159742	3 8 . 3 9	20283	9,573
1234561234 AAAAABBBBBBBBBBBBBBBBBBBBBBBBBBBBBBBB	1573 11181 11362 1689 10318 7567 746	6280 4454 4544 38955 23142 1774 206	931 724 1229 961 1261 779 574 674 670 684	64 97 21 8 13 7 8	86 19 102 29 111 6	15705 11705 11705 11359 1677 10250 7451 7438	40791 1991 1995 2888 4961 431	50 51 73 53 53 23 164 78	15564 1683 13456 1016 716 848 727 890	15462 11676 1676 13449 1008 713 843 727 882	178 423 310 312 324 237	2 1 3 3 1 1	919631 11653490 127741 127741 6663	35.75 26.75 26.73 27.29 26.73 22.736 24.24 35.01 21.15	1711 772698 11225	11479 5081 5101 5528 4243 4305 5641 4500
88 B C C C C D D D D	80114 556 8411 1375 3939 3685	96 354 115 311 116 240	704 932 159 55950 20268 429	4 10 6 18 21 7	15 13 13 13 11 7	801 13042 5549 13686 33834 680	618 571 216 323 199 133	24 115 1 97 69 57 15	800 1286 14 550 810 1341 376 321	799 1284 13 547 807 1332 374 318 668	57 64 17 52 43 14 12	1 3 1 1 2	696 932 548 694 1028 259 230 422	20.00 21.42 12.00 41.75 34.70 31.21 19.94 23.99 24.68	65 45 142 73 47 98	3.990 5.028 5.061 3.450 4.200 3.751
0 EEFFFFFG1	850 1037 8849 1259 1457 8752 285	3 0 0 18957 12857 1283 1254 1012 137	530 8089 85137 12294 12940 1600 1236	11 13 13 10 20 4 13 7	9 7684655836	8 4 4 1 0 2 7 6 8 7 3 1 1 2 6 2 1 1 4 2 8 1 4 2 8 1 2 6 1 2 6 1	201 300 211 831 999 1043 690 194	16 41 45 260 25 136 310 11	8 3 9 7 4 4 1 1 2 6 5 9 9 4 4 1 1 4 1 6 4 2 7 3 1 4 1 7 3 1 2 7 3	828 996 835 12492 1405 1132 1405 1130	39 54 29 70 70 14 90 34 19	1 4 3 2 1	527 808 611 844 1118 1255 1103	2355 2394 28663 2092 23722 23774 21774 2224	185 73 94 4 1 1 2 1 2	3.235 3.884 5.395 6.625
G GGHHHH-1-1	25 87600 173204470355 1203951 1203951 1359616	7 4839 156188555 177	50 7512029 112029 10528311 2 74258311 1155	11 12 182 111 187 500 4	1 0 45 337 337 429 429 6	583 741618 22608 458 11609 11009 11324 582	29 0 765 4 1 3 2 4 6 5 3 2 8 5 4 6 5 3 2 8 5 4 6 5 3 2 8 5 6 6 6 7 8 6 7 8 7 8 7 8 7 8 7 8 7 8 7 8	127 57016889 4351944	578 1699 2279 771 4543 11986 11994 586	566 75 158 2257 764 441 11192 1176 1270	2 5 3 1 3 5 5 6 6 3 1 1 1 7 5 5 5 5 6 6 6 7 1 1 1 7 5 5 6 6 6 7 1 1 1 7 5 5 6 6 6 6 6 6 6 6 6 6 6 6 6 6 6 6 6	42 23 6 11 112 334	1041 905 1155	2 5.4 5 3 3.5 4 2 4.9 6 2 8.4 4 2 8.7 2 6 3 1 1.0 8 2 1.7 8 2 0.4 9 2 0.2 3	7 4 11 9 1 44	5.727 6.428 6.500 6.500 14.272 3.488 6.313 4.500
1234512344 	1 45555448 1 555448158039 1 2 3 2 1 2 5 8 1 2 5 8 1 2 5 8 1 2 6 8 1 2	1822 222 570 8447 2640 1114	1213 6093 12005 12005 1818 13904 1068 4526	27 16 11 140 33 48 68 32 7	34366035532 1235532	1 4 1 9	626 3579 128 666 142 777 2217 149	158693 15477 1524	4640	671 877 1236 3856 1903 1671 1934	189	335 1114 163 29	590 855 1054 1754 1767 1316 1639	47.25 43.84 89.77 97.34 7.8.41	29 20 18 45 209 119 66	6,953 4,985 90,963 1262536 123236 2445783 1768

For renter - occupied dwelling units and vacant nonseasonal not dilapidated units, for rent.

For owner - occupied dwelling units and vacant nonseasonal not dilapidated units, for sale only.

Table 2.—CHARACTERISTICS OF HOUSING BY CENSUS TRACTS: 1950—Con.

	A		units by o	ecupancy		by co	velling unit ndition and ing facilition	l	Occ	upied dwel	lling uni	ts		et monthly ent ¹	Value ² of or unit si	ne-dwelling- tructures
Census tract	Total	Owner occupied	Renter occupied	Vacant non- seasonal not dilap., for rent or sale	Other vacant and non-resident	Number reporting	No private bath or dilap.	No run- ning water or dilap.	Total	Persons room Number reporting		Occu- pied by non- white	Number reporting	Average monthly rent (dollars)	Number reporting	Average value (dollars)
5125456125 	2 175565 155452 156152 85131 6829 73845 968	1795 1958 1455 765 1311 214	1920 1374 1374 14567 4552 5136 961	5105 151 151 853	2 4 9 9 9 9 9 9 9 9 9 9 9 9 9 9 9 9 9 9 9	1929 1788 1462 1502 506 647 648 961	2644492 2657993 14793346 1237246	15640 1561334 18344334 18214331 227	95521207475 943312074475	2 8 6 6 3 2 9 9 5 5 5 1 2 8 9 5 6 3 2 9 9 5 5 5 6 8 5 9 5 6 8 5 9 5 6 8 5 9 5 6 8 5 6 6 8 5 6 6 8 5 6 6 8 5 6 6 8 5 6 6 8 5 6 6 8 5 6 6 8 5 6 6 8 5 6 6 8 5 6 6 8 5 6 6 8 5 6 6 8 5 6 6 8 5 6 6 8 5 6 6 8 5 6 6 6 8 5 6 6 6 8 5 6 6 6 8 5 6 6 6 8 5 6 6 6 8 5 6 6 6 8 5 6 6 6 6	84455257323 121557347323 12127	9 86 1237 813 80 8 36	1 8 9 9 4 1 3 3 0 4 1 3 7 5 5 4 2 2 2 3 6 0 2 3 6 5 1 7 9 5 2	8799 9798 35581 32597 26551 7860 1786 430	63 58 36 32 16 3 15 43 101	24373 6.836 5.666 5.859 4.568 3.900 7.353 2.8444 3.325
4123412541 	4523 4548 15555 12023 14254 1354 489	750 440 32667 2667 4677 175 387 120	322 1360 1006 672 1079 1335 1240 766 257 364	88 188 55 183 755 3	314 3 25 8 6 8 6 6 5 2	422 17820 17820 1507 19904 14117 1337 486	364 807 322 2075 1075 154 386 198	2 1 5 1 8 2 2 5 2 8 7 8 7	397 183338 15509 1415 14110 484	368 17613 13000 19003 119902 11032 481	28 47 24 53 46 32 43 14	3 1 1 4	314 13073 6377 10580 122247 2557	1220162 8220162 93201632 932075 832075 83200 83200	28 106 90 50 113 245 133 18	2539 44651 6278 6168 5283 4533 4533
BC 1125456125 	10539 11103 111331 12457 1357	122 1422 37686 2248 3296 106	1011 405 1049 828 858 872 893 383 1257 1167	55677557666 1	2 2 6 3 5 2 2 9 8	1005 1425 11078 11125 11125 1362 1324	3 786 141 183 102 145 124 429 163	3 36 19 83 123 64 7 290 87	104416 1409902299 110022453 133	1 0 0 2 5 4 1 0 1 0 6 9 1 1 0 6 9 1 1 9 6 4 4 8 1 3 4 0 1 3 1 5	5 5 5 3 5 4 2 5 4 2 5 7 5 7	15 39 1 8 255	1000 1025 819 8362 8665 384 1213	40.59 284 30.45 32.50 40.88 20.75 40.75	41 48 56 497 11220 54	5.012 7.131 6.196 7.110 7.253 8.553 8.359 6.360 6.516
4512312345 	95198 15608 11308 1133210 1133210 11033	1737 2774 1723 619 37 2857 257	758 1214 2383 1240 1271 1189 857 1517	10 13 6 7 32 8 15 7	135 155 155 135 135 8 1117	9393 1442 11264 13713 13459 17408	229 261 1091 450 528 174 108 276 47 180	111 153 1045 378 399 26 48 119 42 146	931 14555 12564 13308 1474 10174	923 14726 125226 12526 1250 13296 1430 1430 1744	4 4 4 7 4 4 1 1 5 6 8 8 4 5 5 8 8 6 5 9 5 1	751 6 27 120 41	755 1195 2332 984 1180 12367 1160 842 1464	2817 2551 2551 2530 2530 4501 3700 2691 4035	763616255399 61225399	6.077 5.561 4.394 5.159 3.775 4.704 3.606 4.842 6.833 8.672
ST 3 3 4 4 8 A B T 5 5 B T 5 5 B T 5 5 B T 5 5 B T 5 5 B T 5 5 B T 5 5 B T 5 5 B T 5 5 B T 5 5 B T 5 5 B T 5 5 B T 5 5 B T 5 5 B T 5 5 B T 5 5 B T 5 B T 5 B T	12502 11507 115316 115316 11555 11555 11641	23895 3895 6024 3396 3386 34457 267	952 1147 1183 821 1084 901 737 1037 991 1343	1041107253327	5532 178 111114	11533 117640 115129 11229 11449 115129	262 137 34 95 62 10 70 55 141	1 4 8 1 4 3 8 1 7 1 6 3 1 1 8 3 6 1 2 4	1188 1538 1788 1142 1207 1118 14836 1610	1106 1526 1760 11100 11200 1140 1428 1587	3 4 4 5 5 1 5 9 2 5 5 1 9	1 1 3 4	906 1142 1172 819 1071 891 7010 957 1316	29122 30261 379193 314713 354713 35973 35973	638 1145 669 661 7566 156	6.665 8.2119 8.3119 9.073 7.426 8.745 8.882 7.843
T-78 T-88 T-88 T-9 T-10 U-1 U-3 U-4	908 22219 1191 1845 1117 1733 1480 1641	137 4669 362 633 519 349 302 259 342	761 1746 1711 119 1588 1352 1228 1183 1271	87 110 108 4 16 12 17 9	2 4 8 6 16 16 21 19	899 22199 1177 1834 1090 17032 1450 1621	26 1427 22 577 263 2634 367 318		898 2212 2200 1181 1107 1701 1530 1442 1613	1156 1817 1079 1661 1512 1413	7 1 6 9 8 1 9 5 5 7 5	10 9 6 2 1 263 559	1176 560 1277 1189 1167	4 5.8 3 4 3.3 9 4 8.0 28 3 6.3 5 3 7.8 6 3 4 3.5 2 3 4 2.2 4 3 0.3 6 8 2 9.6 8	27 74 98 146 231 89 112	8.571 10.077 8.275 9.681 9.200 10.3585 4.735 5.960
U - 5 A B U - 6 B V - 1 V - 2 V - 3 V - 4 B V - 5 V - 6	2332 2405 2405 1401 1394 1073 6085 2417 1985	344 335 206 1780 212 143 342 738 469	1204 1081 844 503 731	13 6 22 17 5 8 5 4 24 18	13 4 8 10 28 9 6 8 10	2251 2951 2058 2058 2058 2058 2058 2058 2058 2058		181158 1158 1189 1138 64	2309 1462 2075 1374 13666 1073 2383 1948	2037 1351 1341 1053 641 1056 2314	2 3 4 1 5 2 3 6 4 2 4 2 4 2 4 2 4 2 4 2 4 2 4 2 4 2 4	275 36 51 29 1	1109 1826 1192 1063 837 492 709 1602	33.6.5 34.5.8 34.3.1 28.9.3 42.7.6.2 42.3.3 42.3.3	75 18 46 108 27 23 58 259	9,051 7,861 11,527 6,014 6,014 13,326 8,464 8,950 7,786
112334B WWWWWWWWWWWWWWWWWWWWWWWWWWWWWWWWWWW	1829 25481 1704 425 664 20880 2580 1568	291 578 205 369	916 999 1182 1108 2188 964 1140 483 455	18 20 3 12 6 2 9 9 23 14	555562583711	1818 181518 1472 1672 4156 20664 15568 1558	5	68413693 1369345	1806 252 1473 1686 657 2053 1550 1543	2511 1472 1652 417 653 2041 2548 1531	1136	1 2 1 1 1 1 1 1 1 1 1 1 1 1 1 1 1 1 1 1	956 1176 1076 209 279 943 1118 467	4 4.8 9 3 4 3 5 .0 7 3 5 .9 4 3 3 5 .8 8 3 3 4 4 3 2 5 4 9 .4 9 .4 9	952 64 148 97 213 588 747 900	1620 1820 617 1067 927 925 976 1088 1198
W-60 X-12 X-23A X-38A	2543 2546 1557 1716 2219	716 990 829 877 695	716 817 1505	16 13 8 19 1 13	9	1503 1587 2485 2512 2536 1700 2193	4 0 2 0 3 9 8 8	60 110 9 3 6 35		1568 2468 2463 1519	9 4 5 6 1 1	1 5 5 5 1 3	476 1745 1495 687 800	4 9.0 8 4 1.7 4 3 4.6 5 3 5.2 8 4 0.2 5 4 1.4 1 3 8.8 6	801 254 311 388 402	12.84 6.96 8.94 8.93 9.633 10.43 9.37

For renter - occupied dwelling units and vacant nonseasonal not dilapidated units, for rent.
For owner - occupied dwelling units and vacant nonseasonal not dilapidated units, for sale only.

BOSTON, MASS.

Table 2.—CHARACTERISTICS OF HOUSING BY CENSUS TRACTS: 1950—Con.

-	1	All dwelling	units by o	occupancy		by co	velling unit ndition and oing faciliti	1 1	Occ	upied dwe	lling uni	its		et monthly rent ¹	Value ² of c unit s	ne—dwelling – tructures
Census tract	Total	Owner occupied	Renter occupied	Vacant non- seasonal not dilap., for rent or sale	Other vacant and non- resident	Number reporting	No private bath or dilap.	No run- ning water or dilap.	Total	Persons roon Number reporting		Occu- pied by non- white	Number reporting	Average monthly rent (dollars)	Number reporting	Average value (dollars)
8 A B C A B	77355954558 971831586 88185684449 4707827912 5113780514149 4707827912 1211122111124 12212411685	70672 746601028000 746601028000 990554933 50074429 77633 17772179533	608533480 169453413139 1913139 1446673080 1913135280 114136573044 114207380 11443673074	9 12 3 7 6 12 7 9 163 4 196 144 9 144 9	665549667122 380550706 1122 11550706	5684602948 708154198 73083578248 7081541938014422 0781541998 113380114124 2244512790	3598887467 7554437635 207 8512443635 32 1119	1845853096 042909158 1111 521 3 0538	85774471983 7347471983 11286 14480817707	12123244 121232241 121232241 12123221 12123221 12123221 1212321 121232 12123 121232 12123 121232 121	17861991 13501 745877378	125 51 20 500 15 266622 252666225	843648 16368 18926 1152921 1537 141190 37527 18980	409193942333444733341466 44733341466 447331166 447331166 33531166	264383256774323 26673832567743723 2667725772647723 2767725772772772772772772772772772777277	112220 71223 113165 117286 117

¹For renter - occupied dwelling units and vacant nonseasonal not dilapidated units, for rent.

⁴For owner - occupied dwelling units and vacant nonseasonal not dilapidated units, for sale only.

Table 3.—CHARACTERISTICS OF HOUSING FOR CENSUS TRACTS, BY BLOCKS: 1950

[Detailed statistics not shown for blocks containing fewer than 3 dwelling units, nor for dwelling units not allocated by blocks (designated by NR)]

		Al	ll dwelling an	units by oc d tenure	cupancy		by co	welling un ndition a ing facili	nd	Occ	cupied dwel	ling uni	ts		et monthly ent ¹	Value ² of or unit st	ne-dwelling- ructures
Census tract	Block		Owner	Renter	Vacant non- seasonal	Other vacant	Number	No private	No running	m-1-1	Persons	a .	Occupied	TAUTITION	Average monthly	Number	Average value
		Total	occupied	occupied	not dilap., for rent or sale	and non- resident	reporting	bath or dilap.	water or dilap.	Total	Number reporting	0r more	by non- white	reporting	rent (dollars)	reporting	(dollars)
A - 1	3 6 7 8	7 66 11 10	7 42 11 10	24			7 65 11 10			7 66 11 10	7 64 11 10			23	40.43	24 9 9	11571 14458 13222 11566
	9 10 11 12 14 15	2 3 4 6 5 5 9	18 21 30 11	16 25 35 3 18		2	34 46 65 29	1		3 4 4 6 6 5 3 2 9	3 2 4 4 6 3 3 2 9	1		16 24 34 3 18	4212 3787 3805 49.66 37.77	6 11 11 1	13.666 9.218 9.363
	0123456789 22222222222	9 4 3 3 3 9 2 8 6 6 7 3 5 5 5 5 5 5 5 5 5 5 5 5 5 5 5 5 5 5	4730251225 1233 2235	5 45 30 42 47 46 44 55 38	1 1	1	93333792686673	23 11 12 4	-3	9,23,29 657716673	91229 657716673	1 1 1 1 3		5502775338 4775338	35.00 35.00 35.00 35.00 35.00 35.00 44.00 30.00 40.00 30 30.00 30 30.00 30 30 30 30 30 30 30 30 30 30 30 30	1 1 6 8 5 4 0 4 5 2	6.666 7.750 11.800 9.500 9.000 8.750 7.400
	0123456789 333333333333333	54752010612 54010612	1 9 2 4 2 5 9 1 9 2 2 2	35738760329 11129	1 2	1 1 1	54 545252525	1 4 5		54 53513411 54 5351325	54 53519411 5452819411	2 1 1 1 1 1 1		3628751429	32.9.3 34.6.5 35.5.7 26.8.8.2 37.4.5 43.5.0 48.5.0 38.5.0	1 2 5035	12800 12700 15333 10800
	40 413 445 45 47	5 2 4 3 5 3 3 3 6 6 7	185 185 187 276	24 34 17 19 418 1	1	1	4 3 5 9 3 2 7 6 6 5 7	2 1	2	42 59 32 65 7	42 59 30 27 68 65 7	2		24 34 17 19 41 37	3812 36.82 45.70 53.94 40.41 41.75	5 53 1251127	13.600
	48 49 50	21 21 13	7 11 10	14 10 3			21 21 13			21 21 13	21 21 13			13	45.38 46.88 43.33	1 2 7	15.000
A - 2	6 7 8 9 10 11	85 137 85 11 3	40 49 34 3 2 5	45 87 50 8	1	1	84 136 85 11 3	8 8 9 1	1 1	85 136 84 11 3	85 136 84 11 3	3	1 1	49	27.73 30.31 25.93 31.25	1 4 1 1	5,653 6,000 6,678
	12 13 14 15	8 3 5 5 2 4 4 8	29 18 11 14	5 4 3 7 1 3 3 4			83 55 24 48	3		83 55 24 48	83 55 24 48	1		1937 537 133	30.71 31.75 41.53 30.93	6 2	5.50
	167 189 201 2234 2346	27622333203	9028047952 11221111	12133765541		1 2 1 8 1	257611320 6514520 403	3 165 102 136	37 56	25 36 26 60 41 57 4 31 3	60 50 41 53 74 39	2 1 1 2		18332086123 33383421	30.7.58 30.6.8.8.70 20.7.3.9 20.7.9 20.7.3.9 20.	1 5 3 7 8	6.62 \$ 8.900 7.000 5.85
	78013345 33335 3333333333333333333333333333	5568798214113	3075 468 573	28 37 3 3 10 7 8 9		2	575677918 181211113	3 4 1 3 1		55 48 798 124113	5 4 7 7 9 8 1 1 4 1 1 1 1 1 1 1 1 1 1 1 1 1 1 1 1		ł.	27333396689	27.0.56 29.4.5.0 22.5.0.66 3.5.7.5 22.7.7.2.1.7.5 22.7.7.2.1.7.5	10 3 2 2 5 3 3 3 3	5,85 6,33 7,40 8,33 5,16 6,33
A 3	3457901231 11234	21 101 996 132 133 1133 1179	35 21 27 39 35 37 33	78	3	1 1	99 65 130 81 138 133	1 2 1 2 9 2 3	3 1 2 10	2986996287327 13377	97 98 65 128 80 137 137		3 5 1 2 1 2 1 2 3 3 3	11 60 74 37 90 45 100 98 77	25.96 27.40 26.04	3 5 4 2 2 1 2 6 8 8 4 1 0	4.1.6.60 5.9.5 5.1.65 5.7.65
· · · · · · · · · · · · · · · · · · ·	15 16 17 18	57 127 80 49	14 34 18	43 92 61		1 1	57	12	3	57	579	5	2	42 89 61 35	25.25 25.69 25.00	5 5 2	4.83

¹For renter - occupied dwelling units and vacant nonseasonal not dilapidated units for rent.

²For owner - occupied dwelling units and vacant nonseasonal not dilapidated units for sale only.

Table 3.—CHARACTERISTICS OF HOUSING FOR CENSUS TRACTS, BY BLOCKS: 1950—Con.

		Aì	l dwelling an	units by oo d tenure	cupancy		by co	velling u ndition a ing facili	nd	Occ	upied dwel	lling un	its		ct monthly rent ¹		ne-dwelling- tructures
Census tract	Block	Total	Owner occupied	Renter occupied	Vacant non- seasonal not dilap., for rent or sale	Other vacant and non- resident	Number reporting	No private bath or dilap.	No running water or dilap.	Total	Persons room Number reporting		Occupied by non- white	Number reporting	Average monthly rent (dollars)	Number reporting	Average value (dollars)
A - 3	10178923 2278923 33333 3333	23344 1660 115625 555	5 952 42 1148	172 3413 1139 16377	1	1 1 1 1 1 1	23336605625 4136605555	3 2 2 2 1 6 3 2	9	2 2365995515 17555	2236595415 2413 1755	1 1 3 3		172 3463 11176	2 9.0 5 2 2.5 8 2 6.3 3 3 5.0 0 3 0.7 2 2 8.0 1 2 8.3 0	2 1 1	5.1 2 5
	3689941446748	1 436 3 153 6 3 6	13 7 1 3 1 2	2992 112435 5	1	1	42 86 3 15 63 63	3	3	42 26 3 14 3 6 3 6	4 0 6 3 1 4 3 6 3 6 6	2		27 19 2 12 2 4 3	29.33 31.10 42.16 23.75 21.66 19.60		
A — 4	1235 5678 9112	888 113 456 12664 1268 1271	23671885 313867	63 823 164 477 1053	1 1 1	1 1 3 1	888 1134 2264 12648 1270	19723 223 4132 25	22 17 3 1 20	86 118 30 4 122 138 138 70	86 117 30 44 1262 138 70	1 2 1 2 5 1 5		62 81 3 163 163 47 915 50	2516 2702 2733 3025 3038 2710 2986 2686	4 9 3 2 3 1 3	3,450 4,333 6,500 5,500 7,833
	13 14 15 16 17 18	61 80 83 117 48 142 145	11 22 26 43 14 37 42	50 58 57 74 34 102 100	1 3	2	61 79 83 117 48 141	9 13 16 18 17 14 18	2 3 13 2 6 1	61 80 83 117 48 139 142	61 78 83 116 48 139 142	1 3 1 1 3 3	1	50 57 57 71 32 103	27.00 29.89 28.40 26.88 22.93 24.76 24.22	1 10 9 14 2 8 3	4.590 4.566 5.035 5.312 5.833
A - 5	123455678910	101 109 48 53 82 1094 51 91 102	3154145921 1332 23	651 433 494 1641 6671	2 7 1 3 1	1 1 2 2	101 109 48 53 82 1091 500 100	135 158 158 209 277 8	1 1 14 3 26 2	98 108 508 1089 1890 881 808	98 102 48 52 808 1086 588 99	2 3 1 1 1 1 8	1	6453389991592669	2 5.67 2 4.8 2 5.63 2 3.63 2 8.08 2 9.9 2 7.9 2 4.5 2 8.1 2 8.9 2 4.9 2 4.9	5 9 12 3	4.500 3.600 6.1.66 6.350 8.833 6.900 4.833
	11 12 13 14 15	125 152 153 120 66 134	35 31 28 33 18 25	88 119 121 86 48 107	2	1 2	122 151 153 119 66 134	23 32 32 19 30 59	3 1 1 7 9	123 150 149 119 66 132	123 150 149 118 66 132	2 2 2 2 2 2 2 2 2 2 2 2 2 2 2 2 2 2 2 2	8 8 8 8 8 8 8 8 8 8 8 8 8 8 8 8 8 8 8 8	86 117 124 82 47 109	26.93 23.85 27.09 27.91 22.80 22.47	1 3 5 4	5.0 0 0 5.1 6 6 3.2 4 0 5.1 2 5
A 6	13456789011	20 41 93 127 49 81 132 64 111	7 141 20 7 16 38 23 23	137 693 1032 644 948 888	1 1 2 2 2	2 3	20 412 1269 1361 1611 185	1 37 524 26 40 30	4 15 3 28 1	20 411 903 490 1324 1093	20 41 89 122 48 79 132 648 1088	1	3	38	2 0.7 4 2 0.6 5 2 3.4 4 1 9.8 6 2 4.2 0	1 1 11 14 5	
	12 13	86 115 112	13 24 26	7 0 8 7 8 6	1	3	115	20	3 2	111 112	111	1 2	ì	888	23.25	1	: .
B - 1	12345	174 145 186 171 82	3995 285 316	131 109 150 119 65	1 2 8 2	9 5 3 11 1	173 140 175 171 81	48 28 82 90 34	3 2 1 16 1	164 138 175 158	163 137 174 158 81	,	2 4 7 9	131 93 132 120 65	21.83	3 8	6.000 3.625
B - 2	12345678	32 168 195 116 71 39 133	35 38 27 18 5 1 7	30 130 1566 48 34 126	1 2 1 1	4	31 168 1195 1157 39 133	23 85 128 77 29 4 9 21	2 7 60 17 1 2 8 15	30 165 194 113 66 39 133	113 66 39 13		4 5 0 3 1 3 2 1	2 8 8 1 3 5 5 6 8 8 4 8 5 2 5 6 6 8 8 4 2 5 6 6 8 8 6 8 8 8 8 8 8 8 8 8 8 8 8 8 8	20.53 19.20 22.82 25.54 27.14	1 2 4 2 5 1	

¹For renter - occupied dwelling units and vacant nonseasonal not dilapidated units, for rent.
²For owner - occupied dwelling units and vacant nonseasonal not dilapidated units, for sale only.

Table 3.-CHARACTERISTICS OF HOUSING FOR CENSUS TRACTS, BY BLOCKS: 1950-Con.

		A	ll dwelling ar	units by o	cupancy		by co	welling u ndition a ing facil	and	Oc	cupied dwe	lling un	its		ct monthly	Value ² of or unit st	ne-dwelling-
Census tract	Block				Vacant non-	Other		No	No		Persons				Average		
		Total	Owner occupied	Renter occupied	seasonal not dilap., for rent or sale	vacant and non- resident	Number reporting	private bath or dilap.	running water or dilap.	Total	Number reporting	1.51 or more	Occupied by non- white	Number reporting	monthly rent (dollars)	Number reporting	Average value (dollars)
B - 2	9 10 12 13	38 33 15 114	1 4 3 2 2 4	24 30 13 85	2	3	35 33 13 114	29 18 7 62	2 2 1 8 7 5	38 33 15 109	37 32 14 108	2 1 3		249 116	22.70 25.65 22.27 20.51	6	3166
B - 3	1 2 3	23 62	9	2 2 5 1	1 2		23 62	11 13		2 2 6 0	2 2 6 0	1 2		23 52	23.65 28.40		
	4 5 6 7 8 9	.1 63 105 72 415	9 23 15 1	51 75 55 412 2	2 2	1 6 2 2	63 105 72 412 4	32 62 51	10 14 12	60 98 70 413 2	60 98 70 413 2	2 4 1 18	1	53 72 52 414 2	20.24 20.95 21.01 42.68	1	
B - 4	1 2 3 4 5 6 8 9 10	129 109 28 75 16 103 19 217	21 36 13 4 26 28	1061 714 260 127 175	2 2 1 5	1 1	129 106 28 75 16 103 19	7081295984	7 11 2	127 107 28 73 16 97	126 106 283 716 197	5 3 1 1		1 0 8 7 3 2 4 6 0 1 7 5 1 7	20.0.8.5.0.4.2 22.2.2.2.2.2.2.2.2.2.2.2.2.2.2.2.2.	8 1 4	3.625 3.750
	11	149	41 42 15	174 106 38		1	216 147 51	112 69 35	44	215 148 53	214	9 7 5		174 104 32	20.94 19.54 16.34	5	4.750 9.666 2.900
B - 5 A	123456789	8 108 246 435 747 147 104	25 25 26 17 26 15 15	933 22369 627 449 12	11 2	1	8 106 245 43 75 1457 107	537 1934 1937 11367	12 2 1 1 8	8 108 245 42 75 1457 104 17	8 107 2452 75 144 57 1047	11 23 68 4		621787672 92362481 1481	29.5.6.9.0.4.0 29.5.6.9.0.4.0 29.6.9.0.4.0 21.9.9.0.4.0 21.9.0.4.0		
B≈ • 5 B	2344 567890 111	27 171 25551 553769 1761	65 31 200 10 28 15 41	11 16 118 34 20 43 122 116	1 2 3	1 1 3 1	17 21 155 31 759 179	39148510 63148510	4 1 3 24 11	17 21 149 54 30 718 176 157	17 21 149 54 30 718 176	292 4558	1	1169309327	204651367 5219916502 222010919 2119119119119	2 5 10 11 11 13	5.600 4.050 2.472 4.192
	123 135 117 118 119 2	522 1593 1593 203 203 76	11 39 29 36 17 3	40 109 63 111 13 10 58	2 1	1 2 5	512 1522 1555 20376	250 250 255 255 255 26	7 18 30 5 7 5	51 148 92 147 20 13 75	518 1482 1475 20375	3916 235		40133 11624 1168 1108	233 25917 2015 2018 2018 2018 2018 2018 2018 2018 2018	4 9 2 2 1 3	3.250 2.611 6.500
B - 6	1 5 12	10 1 3		10 3			9			10	10			4	12.00		
C – 1	3 4 5	461 75 20		457 73 20	4 2		461 75 18	1	1	457 73 20	457 73 17	107	í	459 75 14	39.64 41.54 112.00		
c – s	1 2 3 4 5 6 7	33 41 14 30 82	8 13 2 12 7	25 18 19 13 43	8 2 1	2 1	3 2 4 1 1 2 3 0 8	17 29 6 25 4	1 2 1 2 3	331 111 50 8	32 31 11 30 50	1 4 4 3	1	25 19 19 19 43 8	05 01 44 88 83 83 83 83 83 83 83 83	3 10 1 6	3,833 4,500 5,416
	8 9 10	27 11 151	10 43	16 7 105	1	4 3	27 11 147	6 11 28	1 10 5	26 7 148	26 7 148	1 8	1	16 7 102	23 <i>9</i> 3 18.71 32.75	7 14	5,000 5,642
	11 12 13 14	47 51 23 12	7 9 4	38 41 17 12	2	1 2	47 51 22 11	24 34 17 11	16 26 13 4	45 50 21 12	45 50 21 12	3 4 1	1	39 40 17 12	2271 2235 1752 3125	3	2,600

For renter - occupied dwelling units and vacant nonseasonal not dilapidated units, for rent.
For owner - occupied dwelling units and vacant nonseasonal not dilapidated units, for sale only.

Table 3.—CHARACTERISTICS OF HOUSING FOR CENSUS TRACTS, BY BLOCKS: 1950—Con.

		A	ll dwelling ar	units by o	ccupancy		by co	welling u indition a ing facil	and	Oc	cupied dwe	lling un	its		ct monthly rent ¹		ne-dwelling tructures
Census tract	Block				Vacant non-	Other		No	No		Persons				Average		
		Total	Owner occupied	Renter occupied	seasonal not dilap., for rent or sale	vacant and non- resident	Number reporting	private bath or dilap.	running water or dilap.	Total	Number reporting	1.51 or more	Occupied by non- white	Number reporting	monthly rent (dollars)	Number reporting	Average value (dollars)
C - S	16 21	13 322		4 13 318	4		4 13 319	8	2	4 13 318	13 317	23		13 319	2025 25.46 4215		
C - 3	1 2 4 5 6 7 8 9 10	98386988700 2883988700	32 16 1 7 9 12 31 16 9	6427 19057 3511 41	2 2	3	97 628 26 38 598 47 308	37 22 12 11 11 15 15 11	107	6886978709 9522359435	958868787 2633787 357	6 5 1 2 3 3 2 1	1	643799447018 212447018	2621 2309 2566 29417 2095 2196 2446 2597	12 8 1 6 22 15 11 5	4.458 3.875 5.916 3.866 4.772 2.240
	1115679012	871255084134 4 134322	27 115 210 100 195 15	51 59 27 41 26 8 14 38	1 1 1 1 2	2 3	76 71 52 65 40 18 33 43	24 15 9 18 15 2 12	3 14 3 3 1 9	780 702 5636 1333 49	780752563683249	1 1 2		558 558 558 558 558 56	23.86 31.23 29.65 25.05 23.48 31.73 31.73	15 16 10 35 12 3	6.033 8.738 5.518 3.300 3.566 7.760 4.608 7.000
	23 24 25 26	17 35 28 291	5 4 8	9 24 20 290	1 7 1	8	16 34 28 290	6 12 9 1	4 1 3 1	1 4 2 8 2 8 2 9 0	13 27 28 28	4		9 30 20 288	3 4.4 4 4 0.8 0 3 1.0 0 4 1.4 3	3 1 1	5.000
D - 1	7 8	12	4 2	6 5	1	2	12 8	9 7	8	1 0 7	10	,		6 6	17.33 12.66	3	2.166
	1.45602345	27 13 49 41 59	1 5 10 29 36	17 12 3 44 22 20	1 2	1	17 13 4 49 41 50 68	13 1 4 24 12 16 25	13 4 3 2 3	17 12 49 39 51 66	17 12 4 49 39 49 66	5 1 2	.1	17 12 3 41 33 29	23.11 21.58 18.33 18.51 22.91 23.62	468 885	3.875 2.150 2.886 4.608
	2 6 2 7	102	25 4	74 16	1	s	101	64	22	8 0 8 6	99	5		74 16	18.01 14.31	12	3.025
D - S	12345679011	11958021843	4 12 1 1 2 3 2 5 2 5	5827827 127 127 127 126	1 1 22 1	2 1 1	11958928833 158928833	63 13 13 13 14 2	2 11	9948920712 13 160712	9948928702 1348928702	2 2 2 2 3		582792568 127925681	17.00 15.77 32.18 20.85 51.33 20.75 27.48 26.18 18.00	4 6 8 1 6 1	2.075 6.416 4.687 4.500
	13 14 15	5 6 1 6 3	18 5	37 11 2		1 1	5 6 1 6 3	12	2	5 5 1 6 2	5 5 1 6 2	1		37 10 2	21.29 24.80	12	3,483
	16	42	9	27	1	5	42	11	3	36	36		1	27	2096	7	2.971
0-3	12456789011 12	5434 16641 5500 28077 137 51	11131605 21605 11738 25	41780203322 332033228 253223328 2532233228	23 1 1 1 1 1 1	2 2 1	53 1664 519 377 1377 1377	5 31 17 9 22 5 7 4 24	1327	588118080556 556543880556 0	558117080556 547380556 547380556	2 5 1 3 7	1	41 108 330 192 113 216 24	23.7.7 26.7.5 25.4.6.3 22.5.2.1.6 27.3.8 20.1.3.1.1 24.7.7 25.2 25.2 20.2 20.2 20.2 20.2 20.2 20.2	20 8 11 57 10 2 5 18	3.25 0 4.27 5 4.46 2 3.86 3 4.28 0 3.81 4 2.28 0 3.33 3 3.06 2
D - 4	123467	44 21 18 18 30 18	21 12 13 4 5	2 9 5 4 5 3 1 2 5 3	1	1	44 21 18 18 30 18	6 3 15 3	1 '3	43 21 18 18 30	43 21 18 18 30	6 2 1		2 1 9 5 1 2 2 1 2	29.95 25.77 22.80 29.53 15.68 31.58	11 9 11 1 2	2.818 2.655 2.800
							* · · · · · · · · · · · · · · · · · · ·										

¹For renter - occupied dwelling units and vacant nonseasonal not dilapidated units, for rent.
²For owner - occupied dwelling units and vacant nonseasonal not dilapidated units, for sale only.

Table 3.—CHARACTERISTICS OF HOUSING FOR CENSUS TRACTS, BY BLOCKS: 1950—Con.

		ADIC 3	ll dwelling an	units by o	cupancy	. 01	All do	velling un ndition s ing facili	nits ind ities	Occ	cupied dwe	lling un	its		et monthly rent ¹	Value ² of o unit s	ne-dwelling- tructures
Census tract	Block				Vacant non-	Other		No	No running		Persons roor		Occupied		Average		Average
		Total	Owner occupied	Renter occupied	seasonal not dilap., for rent or sale	and non-	Number reporting	private bath or dilap.	water or dilap.	Total	Number reporting	1.51 or more	by non- white	Number reporting	monthly rent (dollars)	Number reporting	value (dollars)
D - 4	8 9 10 11 12 13	5 5 7 7 5 8 1 4	22 10 23 30 43 3	31 40 43 44 24 10	1 1	1	5 3 4 7 6 6 7 4 2 8 1 4	16 10 28 17	1 1 3	53 56 74 28 13	53054835 728145	2 6 1 4 2	1	3 1 4 0 4 3 4 3 2 4 1 0	26.45 30.20 19.02 21.62 23.54 15.80	17 15 26 3	3.058 4.300 3.800 3.530 3.666
	14 15 16 17	45 44 37 85	16 17 36	42 26 19 45	1 1 1	1	45 43 37 85	2 3 16 11 38	4	45 42 36 81	45 42 36 81	4 1 1 5	1	427 27 19 45	21.66 19.62 24.68 24.22	1 13 15 18	3,323 3,280 2,877
	18 19 20	39 71 93	10 27 39	26 44 49	3	3	39 71 93	20 9 4	3	36 71 88	36 71 87	1 2 1		2 9 4 2 5 0	26.93 20.04 24.20	3 123 23	2,666 3,500 3,217
E - 1	12345678	4876949595 15195	1208 14429 29	357788 7788 5430	1 1 1	1	4875949488 15188	17321310121	1 2	775928599 428 15181	4771928588 15188	10317	2 1 2	377891391 5159	13.5586 9.22.57.886 22.25.4046 22.25.4046	7 5 3 1 15	2.814 2.880 4.666
	11 12	17 2 9	6	11			17	10	9	17	17	1	a	11	19.36	5	2,480
	13 14 15 16 17 18 19 20	25 76 18 13 34 44	7 9 3 5 4 3	16 60 2 13 13 28 6	1 3	1 1 1 1	23 75 6 18 13 34 42	5 36 6 3 8 25	10	239583263 113263	22 65 18 13 36 43	1 10 1 1 1 2	2	17 62 12 13 29 6	22.41 34.95 23.75 20.76 21.10 24.33 19.67	4 1 1 2	2150
	23	14 20 13	13	7 9	-	1	20	5 1 8		20 13	13 20 13	1		9 7 9	18.66 28.57 19.88	5 1	3,980
	2888889018 2888889018	3093322888 51341 28	26 80512 1 2 1 2	25 85 25 7 7 23	2	25 5	309332278 134278	5 4 6	5	125 342 125 342 25	187 83 2 2 7 5 3 4 1 2 5	1 1 1 2	1 2	24 23 23 23	26.0.0.4 26.0.0.4 26.0.0.4 26.0.0.4 26.0.0.0 26.0.0.0 26.0.0.0 26	2 4 5 4	7.000 5.500 5.750
	3 3 3 4 3 5	69 57 42	10 10 7	5 7 4 3 3 3	2	3 2	6 9 5 7 4 1	15 7 19	2	67 53 40	6 7 5 3 4 0	4 2		5 8 4 4 3 3	21.37 25.63 24.48	3 3 1	4.333 3.500
E - 2	2 3 4 5	106 72 19	36 29 1	66 42 18	1	3 1	104 71 19	2 2 1 2 4	144	102 71 19	100 71 19	6 2		6 4 4 0 1 8	26.76 40.22 20.77	17 16	5.088 5.687
	6 7 8 9 13 14	25895556 1158	3 6 11 2 2 11	22 12 58 13 15			25 18 67 15 15	15 29 9 11	3	25 18 69 15 15 26	25 18 67 15 15	2		2 2 1 2 5 6 1 3 1 5	31.77 29.83 33.62 18.69 17.53 30.20	2 5 4	3.120 3.575 5.600
	156780123345	1272544866	1 2 2 3 5 3 3 2 1 1 1 1 0 7 1	1152513892 2 2 2	7 1	2 1 6 1	12772544866 73974312	1 3 9 4 1 2 9 14	2 2 1	10066882 728871313	1066882 728871313 2312	1 2 2 5 1	1	11521823897 11521823897	19.56 20.16 33.44 28.09 34.13 377.56 26.26 29.44 24.58	163 113 655 4	7.416 5.666 6.818 7.166 6.666 4.000 3.625
	2 6 2 7 2 9	3 2 4 2	1 4	. 20		1	3 2 4	3 5		2 2 4	2 4 2 4	2		1 1 9	23.68	2	
	30 31 32 33	27 12 2	3	24	3		2 6 1 2	22	2	27	2 5 9	2		24	13.29 15.30	8	
	3 3 3 4 3 5 3 6	9 11 10 7	1 1	1 1 9		6	9 11 10 7	6	6	8 11 10 1	8 11 9 1	2	1	8 11 9	24.00 19.81 26.33		
F - 1	2 4 5 6 7	3 308 196 49 82	12 8 2 9	278 186 47 71	3 2 1	15	3 30 2 195 49 73	255 170 48 64	3 9 4 5 1 5	3 290 194 49 80	3 290 193 47 80	17 16 6	; }	278 185 43 71	18.82 21.35 18.69 19.50		

For renter - occupied dwelling units and vacant nonseasonal not dilapidated units for rent.

For owner - occupied dwelling units and vacant nonseasonal not dilapidated units for sale only.

Table 3.—CHARACTERISTICS OF HOUSING FOR CENSUS TRACTS, BY BLOCKS: 1950—Con.

		A	ll dwelling ar	units by o	ccupancy		by ec	welling u ndition s ing facil	and	Oc	cupied dwe	lling un	its		ct monthly rent ¹		ne-dwelling tructures
Census tract	Block				Vacant non-	Other		No	No		Persons				Average		A
		Total	Owner occupied	Renter occupied	seasonal not dilap., for rent or sale	vacant and non- resident	Number reporting	private bath or dilap.	running water or dilap.	Total	Number reporting	1.51 or more	Occupied by non- white	Number reporting	monthly rent (dollars)	Number reporting	Average value (dollars)
F-1	8 9 10 11	81 42 128	17 2 13	62 40 111	2 2	2	8 0 4 2 12 7	75 42 122	9 25 71	79 42 124	78 42 122	3 3 9		61 40 110	1832 1847 2268		
	12 13 15	24 8 27	. 3	24 8 24			24 8 27	18 8 25		24 8 27	2 4 8 2 7	2 5		24 8 24	1854 1912 1750		
F-2	1 2 3 4 5 6 7 8 9	29 44 1282 1221 1208 1208	6571713123 1123	220 440 347 1111 339 1024 129	1 1 2 1	1 1	27 407 127 122 411 1338	286518 2018 1018 1021 1021 1021	1 16 1	285 441 12241 123065	2844 4087 222 419 1303	6 2 7 2 4 6 8	1 1	241285079975 102395	20917 20977 21145 21145 2213143 2213143 2119	2	
	11 12 14 15	274 92 122 112	25 11 12 4	246 79 109 105	3 1 1 3	1	272 89 120 107	137 72 107 104	1 2	271 90 121 109	267 90 121 109	12 2 10 11		243 79 108 108	21.60 22.81 19.61 18.71	1	
F ~ 3	1 336 337 556 556	2 6 6 3 21	2	2 3 3 10	3 1	1 4	6 5 2 11	1 10	4	2 5 3 17	2 4 2 7	1		5425	106.40 107.50 21.80		
	55 56 57 80	76 4 37	12	63 4 37	-	1	75 4 37	59 4	1	75 4 37	75 4 36	13	-	6 2 3 5	22.64 19.75 49.54	1	
F 4	1234567898	195 1285 13564 116079	22 1 4 3 3 1 4 1 4 8 3 2 4	170 112 132 101 115 141 144	2 1 6 2 1	1 1 1 5 3	19265551226678 1135514 1155148	185 3865 1655 1554	25 36 11 11 22	265550344448 1111111448	1165559344447 1131544447	13 12 17 70 10 6		10131114 11144 11144 144	29.7577 29.75777 29.7577 21.11.11 21.11.19 21.19 21.19 21.19	1	
	190 201 201 203 204 205	102 54 116 26 24 78 32	7 6 13 4 2 2 2	9 4 4 7 1 0 1 2 2 2 2 7 6 2 8	1	1 1 1	102 54 116 25 24 78 31	73 41 87 20 16 74 27	30	101 114 24 77 3	101 514 25 24 78 31	4 6 9 8 3 9 8	1	9 4 4 7 1 0 0 2 1 2 1 6 8 2 6	23.08 22.08 22.08 20.33 23.71 20.94 23.07		
F - 5	1 2 3 4	118 11 1 71	21 3 12	9 6 8 5 7		. 2	118 11 69	88	16	117 11 69	117	. 4		9 4 8 5 6	21.23 23.12 20.91		
	6 7 8 9 10 11	2 1 43 5 37 39	3 1 1 5	4 0 4 3 6 3 3	1		4 3 5 3 7 3 8	36 27 33	3 6 2 6 7	43 5 37 38	4 3 5 3 7 3 7	2	s	4 0 4 3 4 3 3	20.20 38.75 23.14 22.96		
	12 13 14 15 16 17	60 39 30 23 175 220	7 4 5 4 12 25	52 33 24 19 160 195	1	1 1 2	6 0 3 9 2 9 2 3 1 7 4 2 2 0	58 35 25 10 156 160	5 5 6 1 6 0 7 7	59 379 233 172 220	59 37 29 23 171 219	2 2 1 5 6 8		51 34 24 159 159	22,94 19,67 18,66 22,11 22,2	1 1	
F - 6	23 44 56 78 10	269486412	211231	4 8 8 6 3 4 2 3 3	6	1 2	6 9 3 7 2 4 4 2 3 2	11	1	6 9 7 8 3 5 5 4	698455 4825 2	3 1	1	4 7 5 3 2 2 1	58.50 48.42 72.11 47.69 54.09		
G - 1	1 4 32	10 2 2	5	5						10				•			

¹For renter - occupied dwelling units and vacant nonseasonal not dilapidated units, for rent.
⁴For owner - occupied dwelling units and vacant nonseasonal not dilapidated units, for sale only.

Table 3.—CHARACTERISTICS OF HOUSING FOR CENSUS TRACTS, BY BLOCKS: 1950—Con.

	T	able 3	-CHAP	CACTE	KISTIC	S OF				CENSU	S IKA	C15,	מז או	JUCKS:	1950 — Co		
		A	ll dwelling ar	units by o	ccupancy		by co	velling us ndition a ing facili	nd	Occ	cupied dwel	lling un	its	Contrac r	et monthly rent ¹	Value ² of o unit s	ne-dwelling- tructures
Census tract	Block	Total	Owner occupied	Renter occupied	Vacant non- seasonal not dilap., for rent or sale	and non-	Number reporting	No private bath or dilap.	No running water or dilap.	Total	Persons room Number reporting		Occupied by non- white	Number reporting	Average monthly rent (dollars)	Number reporting	Average value (dollars)
G - 1	33 34 35 36	34 55 9 61 13	2 1 3	32 53 9 3 11 48 41	1		31 55 7	30 52 6	1.	35 9625 15	31 54 7	1 5 1	31 55 9	29 54 7	19.68 15.57 19.71		
	49 50 51 52	61 54 39	1 7 11 6	48 41 31	3 1 1	1 1 1	1 2 6 1 5 4 3 8	33 34 28	3 5 1 1	55 52 37	12 55 53 6	1 6 3 2	12 41 31 13	1 0 5 0 4 2 3 0	24.60 27.68 25.57 21.86	2	
G - S	1567899023114	1 316 424 19 33 630 41	25 11 44 33 12	3136387048 2187048	3	1 2 1	315 424 219 317 204	2 5 4 4 5 2 6 2 5 2 5	12 34 13 13 5 14	3151 424 21337 40	3131429 3131429 3135140	1 2 2 1 5	1 1 1 21 3 10	3145 3145 32185 3444 127	3,645 3,645 3,214,63 2,73 2,73 2,73 2,144 4,44	1 1	
	1118679013 2223333	23 19 7 8 7 8 39 5 4 43	2 1 4 7 13	17 18 64 7 8 39 41 27	2 3	2	239 687 890 43	8 1 2 6 2 6 2 4 2 9 2 2 2 2	5 10 1 4 5 4 2	19 19 7 8 7 8 39 48 2	19 18 7 8 7 8 39 48 2	1 1 1 3	6 8	17 18 4 7 87 41 30	50651265 30127126 3879088067 22252 2257 2257	1 1	
	3 4 3 5 3 6	68 15 18	12 3 . 3	54 12 15	1	1	67 13 16	4 7 7 7	13	66 15 18	65 13 16	4 1	38 14 14	54 11 14	23.88 40.09 26.07	3 2	5.000
G - 3	1 3 4 6	5 44 22 12	3 1	5 36 21 12	1	4	5 38 19 12	9 17 11		5 39 22 12	5 38 20 12	2 1		5 4 9 Q 1 1	53.40 41.32 22.52 20.66	2	
G - 4	1 2 3 4 5 6	28 6 32 72 37	1 5 9 3	27 6 27 57 33	1 1	5	2 8 2 8 2 8 5 3 5	18 6 8 32 12	11 6 6 24 10	28 6 32 66 36	28 68 61 34	5 1 3 4	3	25698 198 31	27.04 20.16 24.00 22.66 28.41	1 2 3 1	6,333
H - 1	1 2 3 4 5 6 7 8 9	517 54 75 49 100 197 54	3 1 2 4 9 6 7 1 5	48 16 50 69 49 80 2 196 49	1 1	1 1 2	51735988807 488807 1552	12 18 7 30 43 13	1 7 3 1 41 5	172339987748899774 1554	0723986574 899574 155	2 2 4 3 5 4 2 2 1	5 4 4 2 1	47 169 699 77 883 1856 49	20.87 21.75 19.36 22.43 20.68 19.94 23.767 24.10	1	
	11 12 13 14 15 16 17 18 19 20	224 1055 1555 43 110 201 170 368 101	22 18 14 25 5 13 7 24	199 840 144 109 179 162 332 89	2 1 1 5 1 5	1 1 2 1 4 7 9	209 1000 1539 400 1198 1665 101	36 7 19 1 12 3 39 65 36	3 6 1 4 6 2 8 3 3	22053463929662 10534939662	21026 1036092 1092 1092 1092 1092 1092 1092 1092 1	8 3 6 1 4 4 3 1 4 5	2 1 2	1 1 1 113 8	38 39 39 39 39 39 39 39 39 39 39 39 39 39	1 3 2	7.333
	21	73	7	61	1	4	7 3	3	1	68	68	5		62	20.53		
H-2	145678 1011123	107 1439 6439 645 887 798	743893883	9 60 129 554 83 78 70 59	1 1 1 4	6 2 3 1	16624 15645 15693 1670	1052942372227	34 21 28 39 16 15 25	9773 6433 6937 688 768	96603 6403 6403 6937 8761	117257	2 2	1523912 1523912 15339776	14489 313594 313594 2313607 2007 20087 2067		
	1.4	96	6	76	5	9	9 5	4 5	15	82	82	4		80	18.40		
H-3	4	20	s s	17	1	1	20	4		19	19	:		16	43.18		

For renter - occupied dwelling units and vacant nonseasonal not dilapidated units, for rent.

For owner - occupied dwelling units and vacant nonseasonal not dilapidated units, for sale only.

Table 3.—CHARACTERISTICS OF HOUSING FOR CENSUS TRACTS, BY BLOCKS: 1950—Con.

		A	ll dwelling ar	units by o	cupancy		by co	velling un ndition a ing facil	and	Oc	cupied dwe	lling un	its		et monthly rent ¹		ne-dwelling- tructures
Census tract	Block				Vacant non-	Other	Pagnic	No	No		Persons				Average		
		Total	Owner occupied	Renter occupied	seasonal not dilap., for rent or sale	vacant and non- resident	Number reporting	private bath or dilap.	running water or dilap.	Total	Number	1.51 or more	Occupied by non- white	Number reporting	monthly rent (dollars)	Number reporting	Average value (dollars)
H = 3	5 9 10 11 12	44 214 59 70 67	7 3 3 1 5	31 203 53 62 62	5 3	1 5 3 3	35 211 59 67 66	29 8 25 15	29 8 20 11	38 2066 564 67	35 204 56 64 63	5 5 4 2	1 8 2	3 4 2 0 1 5 3 6 5 6 1	27.85 30.46 36.24 24.26 21.72		
H - 4	1234567892 12	15279120376423465 15265	10 49 67 4 4 2 2 5	140 199 30 654 32 117 49 24	1 2 2 3 3	2 2	145499902252	33 15 18 82 313	2 2 1 1 1 1	15299 76321 1525 1525	1 4 8 2 2 4 4 7 0 9 5 3 2 1 4 9 6 2 5 5 2	261 1122 4222	3 1 2	13081438837 1443443434344343443434434434434434434434	28.7.1.4.9 28.7.1.4.0.2.8.5.1 41.2.7.2.8.2.2 2.1.9.0 2.1.9.0	3 2 1 3 2	8,333 9,000
	134 157 1189 1201 223	456917165568 1356568	2312391914	413099353184 115745	1 4 1	1 8 3 1 5 7 10	456807704558 1358558	3 7 16 13 57 37 47	7 5 1 2 1 6	36111644098 1 5 1 2 5 8 4 5	41211644098 125125845	1 4 10 3 6 26		4120949 41157483 1157483	2753502428 90.15.817.21.9 8389922099 11223099		
I - 1	123456789 10	6798904886 6962886	5 4 7 3 2 6	6 9 8 4 4 5 2 8 8 5 5 5 5 5 5 5 5 5 5 5 5 5 5 5 5	2 1	62 47 42 41	6796303865 6896275	64 24 53 32 14 44 53	6 14 47 318 13 13 40 53	6 8952845 755	6 5 9 0 0 6 2 8 9 5 2 8 1 4	112231112	1 14 1 3 10 20 3	5 9 9 7 7 8 4 9 0 8 3 0 6 5 0	29.7456 29.7456 23.3.3.0 23.3.3.0 1162.3.9.2 1172.3.9.2	2	
	1123 114 115 117 118 1190	7 2 9 6 7 8 9 9 5 4 3 0 0 5 3 3	1 2 1 2 5 5 3	5 8 4 3 5 6 2 9 4 4 9 2 9	2	3 1 1212	7 958920753 7 3 3 3 3 3 3 3 3 3 3 3 3 3 3 3 3 3 3	135 351 201 185 20	9336209858 1209858	6 9 9 6 8 9 2 9 8 4 1 3 7 3 1	6 9 6 6 7 7 9 4 2 9 6 4 4 3 1	112 2322 1	418 53471	5 8 3 3 6 1 9 3 4 9 2 2 9	373449 0.89.21119 234511147.3756 2611112077.378	3 1 1	3.333
	21	8 5 4	2	8 4 9	1	2	8 5 0	8 4 9	1 39	8 51	8 4 9	3	б	8 49	14.00 18.06		
1-2	12345678910	87 133 419 107 405 109	3 2 2 9 4 6 3	7123882486518	55 115œ	1 81 121	5631970419 8124404761	2 7 3 8 4 8 3 8 4 8 9 7 5 1 9	3 2 2 11 2 4 8 9 1 1 2 7 5 1	8133 400 401 3749 18	80 133 400 103 379 18	Q 57156	1912 129 61	3329754868 8123393651	1986679 180641293 20465591 20070 20070 20070	1	
	11234 11567 1167 1190	5837 77985 7021 1118	4 2 3 5 1 3 1 4 1	578117735669189	10 8 2823	23 133 1 10 2	5957367990 5957367908	8035131230 25	5 1 12 241 141	500468665599 107	58565524799 17	1345252488	4938860 1233659	2315459416 5856366817	244115624 248005624 2890770 2480029793		
1-3	123456789	3560 409 32361 2332	1 3 3 2 4 7 15	38 35 37 19 32 22 81		1 1 6	850999618 354138890 1	2 1 6 1 8 2 0 2 0 5 7	21 5 1895 180	3541322396	3541993506 2596	2 1 5 1 2 7	2435136 6	835363110 352132228	1910.5086 1222886 222886 110.50861 112861 2261 2261	1 1 2 2	
	10	38 40	11	3 2		1	38 39	19 27	14	37 40	3 7 4 0	5	1	32	29.24 41.68	6	4,266

¹For renter - occupied dwelling units and vacant nonseasonal not dilapidated units for rent.

²For owner - occupied dwelling units and vacant nonseasonal not dilapidated units for sale only.

Table 3.—CHARACTERISTICS OF HOUSING FOR CENSUS TRACTS, BY BLOCKS: 1950—Con.

		A	ll dwelling an	units by oo d tenure	cupancy		by co	velling un ndition a ing facili	ınd	Oc	cupied dwel	ling uni	its		ct monthly rent ¹		ne-dwelling- tructures
Census tract	Block	Total	Owner occupied	Renter occupied	Vacant non- seasonal not dilap., for rent or sale	Other vacant and non- resident	Number reporting	No private bath or dilap.	No running water or dilap.	Total	Persons room Number reporting		Occupied by non- white	Number reporting	Average monthly rent (dollars)	Number reporting	Average value (dollars)
1-3	1346789012 112222	55552999686 125065513	15 16 30 4 11 20 2	2685675284 4584945513	6 7 2 2 1 4 2	2 3 1 1	3502879685 1 1 6558 1 3	8990561 5062 451 890561	17 34 1 8 9	572897775485 1 10655485	5249555485 1149555485	9 9 7 1 3 6 7 3	5 11 1 10 1 1	5677659483 584945513	4 4.40 4 1.53 4 1.06 3 1.21 2 7.64 4 6.20 3 7.91 3 2.70 1 8.27 3 2.06	5 2 16 1 5	4.860 9.656 5.300
	23 24 25 26 27	8 0 1 8 4 3 1 7 8 6	7 4 3 2	69 11 37 9 72	1 3 1 1 1	3 2 5	74 16 40 12 79	52 21 6 56	10 8 4	76 15 40 11 76	76 15 40 11 73	11 1 1 15	1 4 2 6 2 4	69 13 37 8 79	2 4.37 3 5.15 2 4.05 1 7.75 3 4.3 4	2	
1 - 4	3 4 6 7 8 9 3 1 1 8 1 1 8	5 0 5 5 3 4 9 1 4 4 4 1 0 6 3 1	3 7 1 6 1	47 26 3 48 41 48 103 23	2		48539 491 544 1023	19 17 7 1 1	6	50 333 49 41 54 104 23	50 33 47 41 53 104 23	8 1 2 3 2	13 2	47 28 3 47 35 48 104 19	23.78 19.64 28.00 17.95 14.31 23.14 21.58	1	
	20 21 22 32	5 1 7 3 3 9 7 1	1 1 6	5 0 7 0 3 7 6 3		2 1 2	4 9 7 0 3 8 6 8	4 9 6 8 3 2 4 2	31 30 40	50 71 38 69	7 0 3 7 6 8	5 6 4	4	68 36 62	17.47 1616 1627 27.87	5	3.500
J-1	1234567890	10782 92133 1064 1054 1015 108	7 1 9 12 18 31 11 16	84780 12082 181 1999	7 1 2 3 3	9 2 4 3	1068 92 1301 536 1107	5 6 7 8 4 9 8 3 8 1 2 8 1 8 1 8 1	56 7 84	91 89 132 100 492 115 107	90 8 89 132 99 49 96 111 106	4 3 16 4 32 35 18	1 4 4 2 4 2	91 80 120 82 170 105 90	3 4.3 2 4 9.4 2 2 3.9 7 3 4.0 4 3 2.8 0 3 4.1 7 3 6.7 4 3 4.5 9 2 8.0 5	3 1 8 5 6 5 3 1 3	9,333 6,875 6,560 6,333 5,588 7,166
	1167801 11022 112345	68001 164164 1888 10	10 13 62 22 64 44 22	5 609954004305 1333140305	1 1 2	2 4 1 2 3	640 150 1541 162 281 287 10	191394222	1 5	660 1521 162 207 307 3747	61 30 132 41 16 32 19 27 34	6 11 1	1 1	549643 13643 1294 1235	4 6.5 5 4 0.2 2 3 5 4 1.3 0 2 7 7 5 7 5 4 3 8 3 8 6 6 0	4 1 4 3 2 1 2	5.000 5.975 10.000
	30 35 36 37 38 39 40 41	3 1 16 5 5 6 6 5 1 1	2 1 8 7 5 2	3 14 44 58 20 9	3	1 1	2 6 15 5 66 2 1	2 3 4 1 3	2 1 1	3 5 5 5 5 6 5 2 1	2 5 151 555 24 11	1	1	2 14 46 58 18 9	5 2.0 0 3 4.4 2 4 4.4 5 5 2.0 6 4 3.3 3 4 0.8 8	2 2	
J-2	1234567890	9035 955 754 7091 1112	8 3 7 8 12 5 21 5	79 46 76 67 42 70 86		3 4 12 2 3	87 53 95 74 54 70 101	69 53 95 53 43 13 21	6955	87 49 83 75 54 75 106	85 49 78 75 54 75 106 11	14 2 13 8 4 5	617831 8312 831 834	69 465 757 410 85	52.89 39.97 30.37 40.28 41.48 32.04 32.04 32.20	1 2 5 2 3 4 5 4	6.900 5.666 3.650 4.500 4500
	11 12 13	1 1 4 2 0		114 20			.111 20	10		114 20	112 19	7	3	111 19	2 6.5 0 5 4.0 5 3 4.4 2		
J - 3	1 2 3 4 5 6 7 8	21 106 181 92 517 12 280 50	1 1 8 3 7	21 104 176 83 513 15 269 43	3 1 1 4 7	111	21 104 150 177 497 572 264 49	249439369	2 11122	21 105 177 91 55 16 2763	21 103 167 75 50 56 164 43	2 1 5 1 32	15	21 1070 677 499 122 48	4 4.0 4 4 1.5 9 5 1.4 8 5 6 2.3 4 5 4.8 3 6 3 9.9 1 4 9.8 2 3 6 6.8		

¹For renter - occupied dwelling units and vacant nonseasonal not dilapidated units for rent.
²For owner - occupied dwelling units and vacant nonseasonal not dilapidated units for sale only.

Table 3.—CHARACTERISTICS OF HOUSING FOR CENSUS TRACTS, BY BLOCKS: 1950—Con.

	T	able 3	-CHAR	LACTE	RISTIC	S OF		Velling u		CENSU	STRA	C18, .	BY BI		1950 – Co		
		A	ll dwelling an	units by od d tenure	cupancy		by co	vening u ndition a ing facili	nd	Occ	supied dwel	ling uni	ts		et monthly ent ¹	Value ² of or unit st	ne-dwelling- cructures
Census tract	Block	Total	Owner occupied	Renter occupied	Vacant non- seasonal not dilap., for rent or sale	and non-	Number reporting	No private bath or dilap.	No running water or dilap.	Total	Persons roon Number reporting	per 1.51 or more	Occupied by non- white	Number reporting	Average monthly rent (dollars)	Number reporting	Average value (dollars)
J = 3	11 14	9 3 1	1	92			88			9 3	87	3	2	83	4915		
J – 4	1 2 3 4 5 6 7 10 12 13	77 3711 94 1009 109 224 140	5 6 4 1 1 3 8 9 18	213 3033 937 998 555 2159	2 3	1	4 37 202 807 95 105 220 139	83 1 9 33	1	77 207 207 948 1006 1066 224 137	77 2002 968 968 1056 2131	1 10 2 4 15	6 7 6 3 5 4 3 6 20	21 193 193 966 94 97 557 207	39.16 51.41 42.28 45.25 35.72 58.63 52.25 45.52	3 6 1 1 2 1 6	7.433 8.466 9.000
	14 15 16 17	35 1 12 187	1	35 7 185	2	3 1	35 9 186	· 1	1	35 7 186	35 7 185	1		3 5 9 5 5	41.57 4011 44.41		
J - 5	123450 11123 11134	2576703258 13 212658	517974552 12	5606 1537 1933 1943 1449 6540	6 2 5 1 1 6	2 2 1 2	2556 154127 1997 115182 6356	151 571 21	1 5 7	5657 15743 2077 214194 2653	56574888 154881141601 26651	21 11 3 5 2 7 1 3 6 4 7	852 16	628 1530 3303 1897 26119 341	49.03 38.83 39.24 59.55 34.48 59.88 43.07	4 1 6	16.750 9.250
	1 5 5 6 1 2 2 2 2 2 2 2 2 2 2 2 2 2 2 2 2 2 2	3 5 2 3 5 2 4 6 7 7 0 3 8 8 3 7 4	22 4 4 3 7 1 4	3379 4574 161 381 81 69	11	3 1 1	3 4 8 4 4 7 7 1 6 5 3 7 9 8 3 7 2	33	1	3 3 9 4 7 4 1 6 5 3 8 4 8 8 7 3	338 461 74 160 381 82 71	1 7 7 5 7 3 7 8	1 1 2	347 448 73 1570 80 68	52.01 6426 50.68 47.66 41.03 34.61 36.00	1 6	1 2 3 3 3
K - 1	2345678901	40 176 257 488 1310 2279 499 226	2523677559	1557 227448 1200 2172 444 214	7 2 2 1 4 3 3 3 2 3	4 6	7628880599 1112799 243112299	5 9 14 13 1 1 37	8 1 1 32	330 1709 249 1307 1007 2277 2247 223	32 170 244 47 134 107 1970 48 221	1 3 3 3 1 5	6 1 1	9550 2205 455 1323 1032 1967 438	150.77 49.58 49.32 68.60 35.69 34.71 48.84 46.95 39.12	3 9 1 3 2 2	24,352 15,666 12,666 8,500
	12 13 14 15 16 17	68 98 105 39 130 225	4 8 5 13 13	64 90 100 39 109 204	4 2	4 6	68 91 105 39 127 222	2 7 6 6 35	2 6 5 1 17	68 98 105 39 122 217	67 92 105 38 119 214	2 2 2 1 1 7	2	63 85 100 38 107 200	4 0.1 9 3 3.1 6 3 8.1 4 3 5.6 8 4 4.1 2 4 0.7 3	4	9.125
K - 2	23 4 5 6 7 8 9 0 1 1 1	268 465 437 1159 53493	108 15 7 2 2 6 7 5 15	4759659 33659618	5 1 1 2 7	7 2 1 4	1468 3363 2313 448	1 8 2 1	1	145 443 443 27 1138 333	143 435 357 231 238 45	2 1 2 2 2 2 3	1	4559717465 27465	1 6 8.7 5 1 0 4.0 4 9 4.0 0 1 6 1.8 3 8 9.0 3 9 4.6 1 7 6.8 5 1 8 8 1.2 9 0.3 8 9 6 5.6 0	17 1 4 1 3 3	25.000 29.470 27.500 30.666 12.3333 17.222
	1 2 3 4 4 5 5 6 7 1 1 8 9 0 2 1	190 23 666 162 30 510 21	13 123 55 39 69 199	1579933221824182	1 1 1 3 3	1 5 1 2	162555199 4361	16 1	1	199 284 163 287 37 27	18 65 21 63 15 31 22 43 43 43 20	10		5 9498 51983247 10 23 10	1 2 9 .0 0 7 1 .0 9 1 0 5 .4 8 7 8 1 .5 3 5 2 .0 4 2 2 4 .1 6 1 0 0 5 .7 6 8 3 .3 0	7 5 2 2 1 2 3	14142 13600 35000 24000 26111
	23345789901	44 14 39 45 107 63 177 177	17 7 6 22 14 28 28 24 32	2 6 7 3 2 2 2 2 2 8 5 5 4 6 3 1 1 1 9	4 1 2	1 1 1 1 2	444 144 39 459 993 172 152	1 1 17 2 1	1 2	43 14 38 44 102 174 177 151	41 14 37 44 950 167 174	1 3	5	24 7 30 18 84 54	89.54 811.4 931.0 127.38 57.80 66.20 70.7 93.27	16 5 4 12 7 5 12 10	24.843 26.000 17.250 21.916 15.357 14.000 20.666 16.300 24.000

¹For renter - occupied dwelling units and vacant nonseasonal not dilapidated units, for rent.

²For owner - occupied dwelling units and vacant nonseasonal not dilapidated units, for sale only.

Table 3.-CHARACTERISTICS OF HOUSING FOR CENSUS TRACTS, BY BLOCKS: 1950-Con.

		Al	l dwelling an	units by od d tenure	cupancy		by co	velling un ndition a ing facili	nd	Occ	cupied dwel	lling uni	ts	Contrac	et monthly		ne-dwelling- ructures
Census tract	Block	Total	Owner occupied	Renter occupied	Vacant non- seasonal not dilap., for rent or sale	and non-	Number reporting	No private bath or dilap.	No running water or dilap.	Total	Persons room Number reporting		Occupied by non- white	Number reporting	Average monthly rent (dollars)	Number reporting	Average value (dollars)
K-2	3 2 3 3 3 4	95 85 118	24 21 6	68 64 96	2	1	93 81 117	3	2	92 85 102	91 81 101	312	· ·	62 51 108	9537 8515 12002	14 13 4	30.714 33.307 30.000
K - 3	23 4 5 6 7 8 9 0 11	82 211 150 1460 180 985 112	9 17 17 12 2 10 11 23	733 1833 11169 165 759 88	11	18	0878652896 1136652896	256 210 1173 3372	6 1 4	8200 1508 1289 1559 155982 111	61 193 137 121 66 187 879 95	1147 1693 4823	1	5189 17099 1094 1198 778 569	7129 7266 11247 11450 12690 6600 6600 6900	35627 6708	21.666 17.700 20.050 21.000 34.166 20.000 21.150 31.250
	123 145 116 117 118 119	137 74 376 181 80 119 115 63	39 27 123 123 21 1	1153 3211 1644 884 59	7 2 8 8 1 1	12 3 9 10 1	135 70 347 172 75 117 111 56	16 3 53 27 4 3	2	118 72 348 173 76 109 105	117 69 345 170 71 104 99 53	5 61 14 7 22 2	2 2	1 35 4 5 8 8 8 5 5 5 5 5 5 5 5 5 5 5 5 5 5	151.03 108.73 83.16 86.36 110.16 80.41 113.05 134.07	1 13 5 2 4 18 9	26.153 48.000 27.125 20.277 21.111 31.666
K = 4 A	24567891125 1125	76 37 422 11 47 87 195 72	19 21 10 9 10 10 5 7 3	7 1 8 8 2 2 7 2 1 5 6 6 6 6 6 6 6 6 6 6 6 6 6 6 6 6 6 6	4 2 2	1 1 1	7777 7772 1160 190 72	20	2	2792172629 7342172629	777 482 117 776 87	1 1 4 5 14 19	2	74771208776	60.39 657.55 104.45 91.93 69.60 84.28 76.11	1103755833	26.181 20.200 30.000 26.428 30.020 17.600 41.666
	111123559	94329736448 1392188	1 4 5 2 5 8 1 6 1 4	72 362 826 253 128 411 182	4 1 8 1	5 1 3 1	91 40 48 69 33 33 132 40 184	122173	1 1 5 1	86 41 841 733 344 134 186	83 35 40 68 30 33 128 40 181	6 2 1 2 1	1 2	7237 860 208 228 128 18	77.49 72.21 169.88 561.60 81.658 42.80	7 2 1 1 6	19.714
K - 4B	12367890112 1112	37 17 190 261 777 1656 284 13	3 2 4 6 3 7 3 2	30 17 1838 703 1636 1498 13	2	1 7 9 1 1 1	32 17 1875 2457 1655 1597 813	2 1 15 11 4 43 2 12	1 4 2	37732 1852663 15063 15033 15033	28 17 1800 2506 1644 1573 1782 13	2 8 21 4 5 39 12	1 1	29 187 1839 1607 160 160 158 160	7227 69106 4574 62457 4678 4676 4839 4596	1	11.000
	145 115 117 119 233 336	501 665 147 16 78 422 258 233	4 4 4 11 9 1 5	467 610 1406 76415 258 230	1	4 12 2	45 57 65 147 16 77 407 255 219	1 23 15	1 2	50 61 65 1447 16 77 420 258 231	46 572 62 140 16 77 411 256 227	4 7 6 1 3 1 3 5	1 1	444 553 1346 7955 224	5 6.15 4 8.09 6 8.45 5 7.06 6 5.75 10 3.66 5 0.37 4 3.71 4 7.76	4 3 7	9,250 16,566 26,714
	38 39 40 41 42 43 44	241 208 482 69 399 494 244	5 4 4 7 3	235 203 479 389 487 241	1	115 5	224 198 482 698 3980 239	1 1 3 8 3	1 3 7 2	240 207 477 69 393 494 244	223 197 476 69 391 481 240	3 6 7 5 7 2 6 2 1 4	2	224 193 459 69 383 470 237	4 9.1 5 3 6.9 5 4 7.6 8 5 5.3 0 4 5.8 7 4 6.3 3		
K = 5	1 2 3 4 5 6	93 4 22 78 206 99	12 7 11 13 13	81 4 15 67 178 86	9	6	78 3 18 66 184 86	5 3 6	3.	93 4 22 78 191 99	87 39 71 183 86	1 1 5	1	15 60 169	8 4.5 8 8 6.6 6 7 1.2 6 9 3.4 5 6 8.4 4 8 4.2 0	2 2 3	33.333
	TW TW			-													

For renter - occupied dwelling units and vacant nonseasonal not dilapidated units, for rent.

For owner - occupied dwelling units and vacant nonseasonal not dilapidated units, for sale only.

Table 3.—CHARACTERISTICS OF HOUSING FOR CENSUS TRACTS, BY BLOCKS: 1950—Con.

		Al	l dwelling an	units by od d tenure	ccupancy		by co	velling ur ndition a ing facili	nd	Occ	upied dwel	ling uni	ts		et monthly ent ¹		ne-dwelling- ructures
Census tract	Block	Total	Owner occupied	Renter occupied	Vacant non- seasonal not dilap., for rent or sale	Other vacant and non- resident	Number reporting	No private bath or dilap.	No running water or dilap.	Total	Persons roon Number reporting	1	Occupied by non- white	Number reporting	Average monthly rent (dollars)	Number reporting	Average value (dollars)
K - 5	78901123 11237119	990 1108 1131 1135 1165 1165 1166	63 10 20 12 10 4	844 1950 2009 1480 1292 105	4 8 5 4 1 2	1 2 1 1 1	8103006391135953	3 227 3 743 123 257	1 4 2 2	9195 102011 2211552965 1155265	859 8198 81050 8105294 1155264 112	6 31592330 111 10	1 1 2	813910027 809447108 143698	227 79.0403 79.0403 79.59.64457 120.58467 10.6826 10.8826 10.8826	11 7 4	30.863 29.857 21.250
	20 21 23 24 67 8	69 144 172 17 17 89 56	15 9 2 6 12	51 134 169 16 15 75	1 1 2 3 1	3 1 5 2	663 168 166 167 54	97 6 2 1	1 4	66 143 171 16 15 81 53	68895 1611483 5	237 242		41 117 163 15 15 71 37	165.68 130.96 52.86 801.6 100.48	10 1 3 11	21150 16666 25409
L-1	1234567890	1 63 13 166 74 101 1639 69	17 14 14 18 25 30 21	46 122 122 136 130 130 148	6 4		4 9 9 1 1 5 8 8 8 5 9 1 4 7 6 6 9	3 68 1 053 2 1173 1 733 2	31 101 7 16 1	633 1664 1055 1055 869	5 9 2 9 1 4 6 9 1 4 2 6 5 9 6 6 9 4 6 1 2 6 6 9 6 9 6 6 9 6 9 6 6 9 6 9 6 6 9	915 352 333 604	2 4 6 1 9 8 6 40	3 2 1 0 4 7 6 1 2 9 2 0 4 1 4 8	415370 415370 40985 346015 34601 4001	7 11 2 5 1 15	6.928 6.272 9.000 7.066 6.593
L-2	123455678910	1537 1555 11130 488 1369 17188	17 6 18 14 15 12 12 10 6	139 137 137 947 1077 159	1 3 1	3 2	1476 1554 1059 481 1863 168	1 3 5 7 9 5 5 4 6 5 7 2 9 5 2 5	96665 623 152	150 1555 1513 109 1368 1685	1454 1511 1005 1380 1380 166	41 8 33 10 12 20 3 11 4	95520 15117 349 138355	1 4 9 5 2 2 8 4 5 5 2 8 4 5 5 2 5 8 1 7 5 5 8	364134 55488958 36417366 3641966 379675 40	4 8 5 6 8 3	5.25 4.81 5.50 5.91 6.05
-	11 12 14 15 16	38 162 87 93 46	7 3 3 9 10	31 157 84 84 36		8	36 158 87 93 43	1252	13	38 160 87 93 46	34 156 87 93 37	2 5 4 1	84	24 153 84 84 32	42.66 31.58 37.08 34.40 39.87		
L-3	2345679 10112	175 56673540 23340	5912 23754 22	1484 224 346 430 129 129	1 2 1	4	152556447903 12231447903 12351447903	108 201 4 15 15 8	67 1 1 7 5	175 566534 22344 2344 20	155 565333449 23 23 2449	434 74 2 3 1 1 3	69 53 2 11 2 13 31	13214 335448 1179	5 6 2 8 8 5 3 2 0 8 4 8 7 5 8 8 9 5 7 6 8 8 9 5 7 6 8 8 9 5 7 6 9 5 7 6 9 5	5 1 1 3 3	7,20 4,23 5,26 7,35
	13 14 16 17 189 20 21 22	743 843 103 230 231 1776	593 210 202 141	68 207 74 92 204 27 158 5	632	11578625	61 230 81 1039 229 271 6	17 190 71 103 229 229 171 6	3 123 39 100 29 229 171 6	73 226 77 94 21 224 29 172	699 794 793 2213 228 1676	3 3 3 1 7 1 7 2 4 2 9	126 50 40 16 140 29 171	67 2074 930 1965 155	36.53 37.5.4.3 33.5.4.3 23.4.7.9 20.7 20.7	1 1 1 1 1 1 1 1 1 1 1 1 1 1 1 1 1 1 1 1	
L 4	1223455679111	5368 549 211057 1057 224	5	49 19 57 42 20 100 63 133	1	3 2 1	24 57 49 21 98 7 15	750 359 360 100 404 164	1257 60 58 142	504 588 49 21 104 158 216	4938 493 549 201 1017 653	1	3 2 1 4 3 3	57 420 9 63 15	40.1	1 4 5 1 3 1 5 7 1 1 1 1 1 1 1 1 1 1 1 1 1 1 1 1 1	2.42
	123 134 115 117	35 36 95 51	53 3 3 5	'27 30	3 2 1	1 7	3 4 3 5 9 1	28 17 29 10 7	1	3 2 3 3 9 4 4 4 1 9 7	3 3 9 3 4 4 1 9	1 9	L 14	86 40 14	23.7 33.4 29.7 27.7	3 2 3 1 2 4	4.37

¹For renter -occupied dwelling units and vacant nonseasonal not dilapidated units, for rent.

²For owner - occupied dwelling units and vacant nonseasonal not dilapidated units, for sale only.

Table 3.—CHARACTERISTICS OF HOUSING FOR CENSUS TRACTS, BY BLOCKS: 1950—Con.

		A	ll dwelling ar	units by o	ccupancy		All de	velling u ndition a ing facil	nits and ities	Oc	cupied dwe	ling un	its		ct monthly rent ¹	Value ² of o	ne-dwelling- cructures
Census tract	Block				Vacant non-	Other vacant		No	No running		Persons		000		Average		
		Total	Owner occupied	Renter occupied	seasonal not dilap., for rent or sale	and non-	Number reporting	private bath or dilap.	water or dilap.	Total	Number reporting	1.51 or more	Occupied by non- white	Number reporting	monthly rent (dollars)	Number reporting	Average value (dollars)
L = 5	3 6 8 9	172 70 40	3 3 8 1 7	135		4 3	170 66 37	47 56 19	54 19 45	168 67 40	166 65 37	9 5 5	6 1	127 54 35	2331 2157 3745	2 1	
	10 12 13	68 1 18 8	7	61 18 8			67 17 8	4 5 5	5	68 18 8	17 8	9 1.	1	59 17 8	35.03 26.00 23.00		
L - 6	24567891	57 143 253 166 531 166	11 9 27 2 5 2 19	463 4334 1324 546 267 146		1 2	5623 1423 1423 499 129	21 94 36 19 60	2 0 1 2 2 1	57 1451 2516 531 165	56 140 231 499 298 142	5 22 7 3	9 11 1 2 2 2 11	46 130 212 10 45 25 127	43.8.4 43.8.2.0 33.1.0.9.5 2.9.5.0 2.9.4.2 2.0.4.2	5 5 3	10,700 7,200 5,600
M - 1	3 17 32	1 1 1							-								
	3 6 3 8 3 9	17 1 24	2 9	13		2 9	16 15	14	4 2	15 15	15 15	2		13	17.07 19.40	3	1,966
	4 0 4 1 4 2 4 3	105 24 65 9	15 4 15 2	8 3 1 7 4 9 7	1	6 3 1	96 20 63 9	86 17 55 9	15 7 39 8	98 21 64 9	9 4 2 0 6 2 9	8 1 1		8 1 1 6 4 7 7	15.97 14.87 16.04 17.57	8	2.625
	4 4 4 5 4 6 4 7 4 8	81 85 61 80 30	11 20 18 12	69 60 39 66 22	1 3 1 1	2 3 1 3	81 82 61 78 27	75 51 38 46 9	65 16 16 12	80 80 57 78 26	80 79 57 78 26	6 5 1 5 1		69 56 40 66 23	1713 1614 1907 1809 1973	3 7 8 2 3	1.666 3,314 2.687
	4 9 5 0	42 57	4 7 11	3 4 4 5		1	41 57	23 42	4 5 9	4 1 5 6	41 56	1 2		. 45	20.60	5	4.666 3.040
M - S	1 2 3 4 6 7	90 63 75 42 9	17 12 10 11	69 51 61 28 60	2	4 2 3 10	87 61 71 39 9	65 38 50 32 3	51 12 3 3	86 63 71 39	83 62 70 39 63	536524	1	6 6 4 9 6 3 2 8	21.51 19.89 19.38 17.10 1611	5 6 4 6	2,460 2,900 5,000 3,583
	8 9 10 11	113 67 55 48	22 21 17 8	75 36 22 38	3	16 10 13	112 67 50 41	85 48 34 32	27 20 10 31	63 97 57 39 46	97 57 37 38	8 2 1 1		60 73 33 24 36	1725 1632 1548 1700 1747	6 7 7 4	3.416 3.471 3.071 2.625
	12 113 115 116 117 118 120 21	41 78 45 22 24 37 15 49 5	11 10 16 11 10 21 5 4 11	2948 2648 7359 1084		1 4 1 1 1	41 785 224 324 111 85	257733111973	1533367 171542	40 744 183 36 14 195	4448353395 1195	2 8 1 1 2 1	1	2938622 1128774	199.892 190.13.65 200.13.65 120.23 200.23 200.23 200.23 200.23 200.23	7 4 8 5 4 19 4 3 1	3428 27387 23300 24885 2887 2887 2887 2887 3887 3887 3887
м - 3	1234567890	36 36 143 72 33 40 71 107 146 142	1	3562 142 333 370 1076 142	1 1		34 343 142 33 38 707 146 141	1	1	35 36 142 72 33 40 107 146 142	5561233897 1733897 1141	1 1		3561238 147338 700569	4876014337383 988750149683583 55075507 5507550		
	11	71 71	3	7 1 6 8	,		71 71			7 1 7 1	71 70			7 0 6 7	3814 38.79	•	
M 4	11 12 15	63 76 2	11 17	4 5 5 3	5 2	2 4	58 71	57 68	5 9	5 6 7 0	41 58	6 1		4 2 5 2	15.30 15.51	3 6	1166 1833
	1156901254	1 6 2 61 31 33	1 17 8 1	4 41 21 29	1	3 2 3	6 61 31 32	39 18 28	13 7 27	5 5 8 2 9 3 0	5 5 8 2 8 3 0	1 4 5 2		5 40 20 29	19.40 18.35 19.85 20.13	1 5 3	2.000 4.066
	3 0 3 1 3 2	53 9 7 17	1 4	43 7 7 13		1	5 2 9 7 1 7	39 9 7 17	38 9 7 17	46 8 7 17	8 7 17	1 1 1		40 7 7 13	2497 1771 15.00 2123	3	1,933

For renter - occupied dwelling units and vacant nonseasonal not dilapidated units for rent.
For owner - occupied dwelling units and vacant nonseasonal not dilapidated units for sale only.

Table 3.—CHARACTERISTICS OF HOUSING FOR CENSUS TRACTS, BY BLOCKS: 1950—Con.

		Al	ll dwelling an	units by oo	cupancy	, ,	by co	velling u ndition a ing facili	nd	Occ	upied dwel	ling uni	ts		ct monthly cent ¹		ne-dwelling- ructures
Census tract	Block	Total	Owner occupied	Renter occupied	Vacant non- seasonal not dilap., for rent or sale	and non-	Number reporting	No private bath or dilap.	No running water or dilap.	Total	Persons room Number reporting		Occupied by non- white	Number reporting	Average monthly rent (dollars)	Number reporting	Average value (dollars)
M - 4	34 35 36 37 38	34 14 4 10 13	3 5 1 1	29 8 3 5 13		2 1 4	3 4 1 4 4 9 1 3	34 14 4 9	34 14 4 9 13	32 13 4 6 13	32 13 4 6 13	2 1		29 8 3 5 13	1772 1856 1886 1180 2076	3	2,500
N - 1	890 1123 1134 1157	470 129 129 82 91 6	8 2 3 7 1 9 6 5	39890593 26593 2	1 2	1	400293557 42882	8 2 3 4 5 5 8 2 6	3 4 1	47 20 127 845 8	46 20 127 84 25 7	2 8 2 1	٠	3790182 26182	22.30 21.88 21.66 20.40 18.71	25 4 2	2500 1625
	18	104 93 108	13 19 26	83 67 78	1 3 1	7 4 3	98 93 99	6 76 82 51	31 10	96 86 104	96 84 101	10		80 66 72	1737 1595 1968	1 8	2.800
	201234567	73 . 14 . 9 . 22 . 109 . 13	20 5 1 6 48 3	5 3 8 1 6 6 0 1 0		1	65 14 9 22 109	113 65 43 43 43	10 3 1	73 14 9 22 108	101 149 22 108 137	11 3 2 3 6	1	5 9 8 6 9 0 1 7 1	26.30 20.33 24.25 42.87 30.01 22.20	4 1 2 2 2 5	5,875 4,175 4,944
	28	101 76 90	16 12 11	8 3 5 8 7 7	2 2	1 4	8 9 7 4 8 9	68	10	99 70 88	7 0 8 8	5 5	1	78	19.71 19.66 20.39	. 1	3,000
	30 31 32 33 34 35 36	29 114 76 91 82 59 108	8 28 22 25 16 36 19	19 86 52 66 40 69 56	1 1	231221	28 109 75 89 76 58 107	9 260 558 331 13	1 6 1 4 4	27 114 74 88 85 105 175	27 1114 88 765 1032	1 3 7	1	2051528 5553618	30.00 22.50 17.72 17.00 21.00 19.14 26.29	4 4 5 4 5 3 7	9,850 3,625 3,500 3,200 4,500 2,500 6,971
	39	70	20	78	1	î	100	2	1	98 70	97	1		78	26.61 34.70	1	5.600
N - 2	46789011234 111234	81 30 499 109 77 87 104 86	230 880 3268 2211 211	52473557634 56666	1 2	1.	88787552343 105752343 10578343	3 50 2 2 2 0 2 8 2 4	1 50 32 1	810 489 1058 765 10745	8198667550 4867750 10782 10782	3 3 1 1 2 3		7980618721 5137355666	29 4 4 5 2 2 2 2 2 2 2 2 2 2 2 2 2 2 2 2 2	16 8 7 11 8 5	1.589 5.066 19.756 11.088 4.681 6.188 6.200 7.000
	156789001345	101 95 39 111 524 44 64 18	14233229411194	87167306873044234514	2 3		10148 380 11023 11055 4448	5 794 334 28	1 11 3	101 939 1093 554 43 648	10029 3082 1054 4264 648	2 3 2 1 0 7 1		87256292352 434 41	56.97 29.09 25.52 22.67 21.92 25.76 42.00 30.42 41.41	1	7.600 4.833
	26	6		6			6	5		6	6		-	5	8.00		
N - 3	1 2 3 4 5	31 73 81 134 46	3 23 25 31 13	28 49 55 99 33	1 1 3	. 1	2 2 7 0 7 1 1 3 3 4 6	1 6 24	1	31 72 80 130 46	22 69 79 130 46	1 8	3 5 5	2 0 4 4 5 4 9 8 3 3	28.25 30.81 26.59 27.41 29.48	8 10 15	6.125 6.350 5.800
•	4 5 6 7 8 9 10	81 123 132 137	25 34 31 38	56 89 101 95	-	4	8 0 12 0 12 2 13 6	20 19 31	1 5 1	81 123 132 133	8.0 12.3 12.4 13.1	2	i	5 5 8 3 9 6 9 4	29.1 2 28.2 6 29.0 6 27.3	10	
	11 12 13 14	27 12 23 46	10 3 10 20	17 9 13 26			25 12 23 46			27 12 23 46	2 3 8 2 2 4 6			1 6 5 1 1 2 6	40.66 53.0 49.8 52.7	1 1	1
N - 4	123456	61 38 51 33 71 30	2 6 1 2 2 1 2 2 4	3 4 2 6 4 9 2 0 4 8 2 6	ĺ	1 1	30	27	4 s for ren	60 38 51 32 70 30	3 8 5 1 3 2 6 8		2 2 1 1 1 2 2	33 26 49 19 45	26.0 26.7 23.0 36.8	7 1 5 10 4 7	7.1 6 5.1 5 6.8 7

¹For renter - occupied dwelling units and vacant nonseasonal not dilapidated units, for rent. ²For owner - occupied dwelling units and vacant nonseasonal not dilapidated units, for sale only.

Table 3.—CHARACTERISTICS OF HOUSING FOR CENSUS TRACTS, BY BLOCKS: 1950—Con.

		A	ll dwelling an	units by o	ccupancy		by co	welling u ndition a ing facili	nd	Oc	cupied dwe	lling un	its		ct monthly rent ¹	Value of c	one-dwelling structures
Census tract	Block	Total	Owner occupied	Renter occupied	Vacant non- seasonal not dilap., for rent or sale	and non-	Number	No private bath or dilap.	No running water or dilap.	Total	Persons roor Number reporting		Occupied by non- white	Number reporting	Average monthly rent (dollars)	Number reporting	Average value (dollars)
N ~ 4	7890234567 11111111	558 1719 76930 18067 149	16 17 20 158 28 437 35	99311447 205 162635	1 1 1	1 1	518 1719 687 1057 1057 88	25452 1 2 0 5 6 5 8 1 1 8	88 1 17322	5667 771929 11075 11077 11077	5567 719886479 11489	61 4227227		7931421202 15562635	156259730 97790214705 98773657 98773657 987878651	7 3 1 7 7 9 7 16 8	4.928 5.333 3.428 10.765 4.888 5.914 5.875 4.375
	18 19 20 21 22 23	115 101 45 50 58 79	,31 21 21 16 6 17	81 80 24 34 52 61	1	3	115 100 45 49 57	26	6	1101 450 58 78	111 101 45 48 57 78	2 5 2 1		81 79 23 34 50 61	27.87 439.39 34.64 364.26	8 3	5,250 5,833
0-1	1234567890	35 96 17 35 50 35 45 115 74	3355 1351 2172 22790	329 251134 11864	2	2	59617378355433 1133	1600169642 1122	1 4 5 10 4 10 5 1	654770655 391353455 117	60 844 358 486 443 344 114	1 2 1 1 3 1 1	<i>f</i>	3615615842 151131185	0610286480 00446656975 831136822363 2352222363	36 20 1 8 1 12 18 13 7	3.1 6 6 11.916 4.820 5.3 7 5 6.0 4 1 5.8 22 5.8 21
	1123 1145 1156 1178 1190	119 655 357 117 160 114 35 40	41 205 228 19 22 46 45 17	78 45 30 32 93 106 69 17 24	1 4	2 4 1	114 675 537 115 115 114 340	5 434312140 2632 2	2 13 2	165335115134	16557 115122 115134 100	3 1 1 3 4 2 3		64599376667 106672	505544 50574449 63778405779 2057945 2057945	37 11 25 11 29 23 4	4.666 9.7890 5.8554 5.7554 5.755 5.8025 3.920
	1234567890 2222222222	555565552661 2055552661	144 110 110 117 115 112 4	44 445 739 158 30 216	4 2 1	1 1 3	57655 1054 1544 221	28 17 20 18 15 8	3	855551231130 555705533422	55555982130 1 4 2 3 4 2 2	1 1 3 1 2		44141019105 44111321	128941761 92875943596 2253475 227533476 2273	5 4 2 11 9 1 2	3.600 4.625 3.763 2.955
	31 333 334 356	17 13 87 108 34 15	6 4 24 24 16 2	1197 812 12	1	5 2 1	16 13 79 106 34 14	27 4	6 1	17 13 81 106 34 14	16 13 80 105 34 14	5 1		10 8 57 81 18 11	3 2 1 0 2 4 5 2 2 3 3 4 0 3 6 4 4 4 0 0 9	3 1 6 3 5	3,500 8,666 7,333 6,500
0-2	1234567890 1	67 660 681 1220 1157 66	28 23 26 7 19 29 39	3522 422 6423 6423 1157 64	1	2 2	65597 6198 1114 1117 65	95284 1384 24 514	1	35881295 66566211196	646681871195 61117575	1112281333	1.	36 411 59 38 89 715 197 64	25588400 255711155709 4660 4444	8 5 12 2 9 5 4	5 & 0 0 6 & 4 0 0 7 & 0 1 6 4 & 0 4 4 5 & 0 0 0 4 & 8 7 5
	11 12 13 14 15 16	186 41 93 50 63 97 52	1	186 40 93 49 63 97 51		1	185 413 501 95 5		± .	1841303555 6971	181 413 50 61 95 51	8 2 2 6 2 1		184 40 93 49 615 51	4 4 4 8 4 4 0 7 4 4 4 6 4 2 9 0 4 6 0 0 4 4 8 8		•
0-3	1234567890 10	141564401937 152566463 1	2284477925 12211	134726334711		4 3 1	14106070 25070 4436 3	2324287747	1 7 5 3	1415600 145600 1636	2156081336 1452556463	321 2122	1	13425522501 13425332501	07765543880 0993680259 78801154515 883215	1 1 1 3 1 4 1 4 4	6,000 5,721 3,614 6,658 3,500 2,750

For renter - occupied dwelling units and vacant nonseasonal not dilapidated units for rent.

For owner - occupied dwelling units and vacant nonseasonal not dilapidated units, for sale only.

Table 3.—CHARACTERISTICS OF HOUSING FOR CENSUS TRACTS, BY BLOCKS: 1950—Con.

		Al	l dwelling	units by oc	cupancy		All dy	velling un ndition a ing facili	nits		cupied dwe				ct monthly		ne-dwelling- ructures
Census	Block				Vacant non-	Other	piumo		No		Persons				Average		
tract		Total	Owner occupied	Renter occupied	seasonal not dilap., for rent or sale	vacant and non- resident	Number reporting	No private bath or dilap.	running water or dilap.	Total	Number reporting	1.51 or more	Occupied by non- white	Number reporting	monthly rent (dollars)	Number reporting	Average value (dollars)
0 – 3	2345679 11111111	77 57 74 51 25 42	209 228 280 89 12	55 237 54 34 29	2 2 1	225 311	77 57 73 73 51 240	50 11 18 45 6 7	9 2 12 4	757 557 657 466 2341	7565 67463 41	6 3 3 5 1		585555 585555	1117118379 12728473 12728473 1273123	68 12 11 2 17	2.833 3.727 4.141 3.409
	20 21 22	48 20 37	18 6 12	28 13 23	1 1	2	4 8 2 0 3 5	13 4 5	3	46 19 35	4 6 1 9 3 4	. 2		29 14 20	21.24 23.64 26.95	7 2 2	2.357
	23 24 25 26	21 44 46 56	23 19 14	17 21 27 41		1	21 44 46 55	10 16 15 32		21 44 46 55	2 1 4 4 4 6 5 4	1 2	2	16 21 27 39	2431 1876 2122 18.64	3 6	4.633 4.216
0 – 4	25678901 11	18 52 25 86 103 27 39	8 110 118 21 4 15	10 38 15 64 80 23 43	1 4	2 2	1525 895 45 35	1 31 6 42 69 21 3	1 16 5 11 36 12 3	189 25 82 1017 274 38	149 259 279 2547 37	1 1 2 7 1		131667140 2	26.10 21.74 25.20 21.37 18.15 17.75 21.70	2 2 2 7 1 4	4.242 3,500
P-1A	12345567890	1528 1328 13337 43964	1 12 20 31 12 4 10 4	1408 2003 10539 339 337	1		1347 1347 136 4396 4436 4314	193332 252 2157 1177	2	1528 48327 4367 496 496	152 47 132 136 73 496 496 14	2 5 5 1		120790388817	22.55 21.55 21.55 29.7.0 27.7.1 27.1.13 21.4.2	6 2 1 1	5.000 4.000 7.277 4.000
	11 12 13 14	6 25 12	2 3 7 3	4 3 14 9	2	s	6 6 25 12	5 4 15 6	4 1	6 21 12	6 6 21 12			4 3 14 9	18.00 16.00 16.85 21.00	1 5	4,000
P-18	14567891223	1124872915 6514872915 1455012 19	1 3 4	1 5 4 9 0 1 4 4 7 2 9 0 0 5 1 1 2 2 9 4 1 9 4	1		155 50 148 1487 456 1105 194	1 1	1 1 1	157 52 148 157 509 1105 20105	207 108 25	105	3 3 3 3 3 3 3 3 3 3 3 3 3 3 3 3 3 3 3 3	1 5 4 8 10 0 1 4 8 7 7 7 2 0 8 1 1 0 5 5 1 9 2	335702 335702 3357019 4359059 441023 441023 441043 441043		
P = 1 C	1	30	5	23	1	1	29	11	6	28				227			3,060
	2 3 4 5 6 9 10 11	9 8 2 3 0 2 0 2 3 3 8 1 4 1 4 8	2 21 9 6 3 11 3 40	7 61 21 14 18 27 11			8 2 8 2 0 2 1 3 7 1 3 7 1 4 7	15 10 13 1		8 2 3 0 2 0 2 1 3 8 1 4 8	8 2 2 8 2 0 2 1 3 7 1 2	=	1	61 19 14	26.95 26.42 26.14 33.45 30.08	1 0 3 4 5 1 1 3 1 1 1 1 1 1 1 1 1 1 1 1 1 1 1 1	
	13	104	3 2	69	2	1		11 17	10 17	101			6 3				
P = 2	1 2 3 4 5 6 7 8 9	58 107 110 99 112	15 26 26 33 32 32	13 24 42 81 84 64 79	2		56 107 108 99 111	10 16 5		1000	1	5 5 7 9 7 L	122 13122	53299244 23778648 785	28.2 28.3 24.3 24.3 24.3 29.7 29.7 30.3 30.3 31.3 30.3 30.3 30.3	38 83 97 60 29	9.500
	11 12 13 14 15 16	33 98 15 66 49	10 29 26 15	2 2 6 8 1 3 4 0 3 2	1	1 2	97 15 65 49 56	9 2 2 2 2 2 2 2 2 2 2 2 2 2 2 2 2 2 2 2	1 1	9 1 6	5 1 6 6 7 4 7 5	4 5 6 7		2 1 1 3 3 3 3 3 3 3 3 3 3 3 3 3 3 3 3 3	30.8 29.5 38.7 29.1	4 8 7 7	6,500 7,625 4 5,750 4 6,000

¹For renter - occupied dwelling units and vacant nonseasonal not dilapidated units, for rent.
²For owner - occupied dwelling units and vacant nonseasonal not dilapidated units, for sale only.

Table 3.—CHARACTERISTICS OF HOUSING FOR CENSUS TRACTS, BY BLOCKS: 1950—Con.

	_	ADIC 5	ll dwelling	units by or			All dy	welling undition a	ind		cupied dwel				et monthly	Value of o	ne-dwelling-
Census tract	Block	Total	Owner occupied	Renter	Vacant non- seasonal not dilap., for rent or sale	and non-	Number	No private bath or dilap.	No running water or dilap.	Total	Persons roon Number reporting		Occupied by non- white	Number reporting	Average monthly rent (dollars)	Number reporting	Average value (dollars)
P – 2	199 201 224	47 37 111 24 33 87	8 9 22 6 1 19	39768 281366	2	1 1 2	47 37 109 21 33 87	10	10	47 36 108 24 33 85	47 36 107 22 35 8	1		39 27 87 17 32 64	433.84 331.87 355.17 31.78 28	2 3	7.566
P = 3	1234567890 10	100 53 33 90 30 54 56 87 24 122	2532028 12028 11311 1150	73 40 21 58 18 36 37 16 92	1	1 3	1 5 3 3 0 0 4 6 6 6 4 2 2 1 2 2	1 1 0 1 5 2 1 6 5 1 9	1 10 10 5 5	9538046661 9538355822 12	953804661. 2011	1 2 2 1 6 7	1 1 3	7425133719	6513204 92457769769 335556647763 247763	7269 15212	9,285 4,750 8,055 3,400
	11 12 13 14 15 16 17	121 54 33 23 68 119 25 17	12 8 9 8 9 40 6	1075 2075 2159 2159 2177	1	1	120 533 233 67 118 25 17	35 9 35 10 2	1 4 6 1 5 8	119 5323 68 118 1257	1 5 3 2 3 8 5 5 7 1 2 3 7	1 4 3 2	1	105 433 148 577 187	4 2 6 6 8 2 4 3 9 9 8 6 9 7 5 2 2 2 0 6 8 8 3 4 3 4 3 4 6 8 8 3 5 3 5 5 5 6 8 8 5 6 8 6 8 6 6 8 6 6 6 6 6 6	1 2 3 14 1	5,333 4,857
P = 4	1234567890	119 814 5333 1058689 43	16 20 17 12 17 10 49 3	1 0 3 1 1 8 4 8 1 9 5 1 2 9	3	1	108 81 54 33 103 56 66 61 943	2 6 1 4 1 3 2 1 4 4 5	35 21 44	1853385893 1052614	1 0 9 0 5 1 3 3 2 2 4 6 6 9 4 3	1 2 4 7 4 1 2 1 2	7 2 1 4	9,6328415128	204976296 301499762963177326517	3 1 2 1 1 5	6.000
	11 12 14 15 16	75 106 73 85 116 45	18 24 21 7 24 20	581705 5792	1 2	1	75 99 73 84 115 43	29	7 11 2	73 106 72 84 114 45	73 99 70 84 113 45	5 3 3	1	54 74 51 78 91 25	27.09 26.54 35.08 37.38 34.08	27 2 13 11	4.857 9.461 6.581
P = 5	1234667890111	75 746 697 557 263 1213	40 18 5 15 7 5 1 11 32	35254286 3525452685	1 1 1 1		754 7745 7745 7725 7727 1203	6 4	4	77268675303 126	772686633993 16	1 2 1 4 4 3 7 4		5 4 1 3 0 2 4 1 8 5 5 2 6 8 5 5	4 2 3 4 4 4 3 7 0 7 7 4 4 4 3 8 9 6 3 8 2 8 8 2 8 8 2 8 8 2 8 8 2 8 8 8 8 8	19 3	8.657 9.666 6.000
	12 13 14 15 16 17 18	74 132 29 342 41 97	13 26 4 6 18 14 26	61 104 23 28 637 71		2 2 1	74 126 25 33 82 40 96	2 49 19 2 3	2 40 10 5	74 130 27 34 81 41 97	7 4 1 2 6 2 5 3 3 8 1 4 1 9 7	5 3 3 1	5 5 4	5022 1227 271 277	28.76 25.93 19.31 22.06 29.96 28.67	4 2 3 2	3.625 11.666
P-6	1 2 3 4 5 6 7 8 9	1355 1355 1721 1121 184 12	288861 2614 3121 2119	1066 5345 1397 633	2 2	1 1	13541137063 1770632 121632	18 50 15 9	1 3	1344259914 1209142	1344 1344 1288 1288 1063 12	133491		1066552353 1995 3	31.00 42.07 41.50 35.89 34.24 44.74 39.41 50.00	4 3 9 2 8 7 1 7	9.750 10.333 10.600 6.400 7.312 7,357
	112 123 114 115 116 117 118 119 120	5507 107 124 611 519 17	21 41 18 11 11 11 17 69 6	398639 86394501	1		57936441 112684797	1 & 1 5 7 1 7 3 3	1 1	5806 1066 1261 231 2917	530 103 164 244 681 477 29	6 3 2 3 2	1	3966293190 146411	446.67 446.67 456.67 454.11 454.66 454.66 454.66 356	62 13 66 64 9 11 2	10.833 8416 4.866 6.500 10.500 9.750 10.333
	21 22	48	3 13	35			3 4 8	1	1	3 48	3 4 8			3 4	30.82	3	6.666

¹For renter - occupied dwelling units and vacant nonseasonal not dilapidated units for rent. ²For owner - occupied dwelling units and vacant nonseasonal not dilapidated units for sale only.

Table 3.-CHARACTERISTICS OF HOUSING FOR CENSUS TRACTS, BY BLOCKS: 1950-Con.

		A	ll dwelling ar	units.by o	ccupancy		by co	welling u indition a ping facil	and	Oc	cupied dwe	lling un	its		ct monthly rent ¹	Value ² of o unit se	ne-dwellin tructures
Census tract	Block	Total	Owner occupied	Renter occupied	Vacant non- seasonal not dilap., for rent or sale	Other vacant and non- resident	Number reporting	No private bath or dilap.	No running water or dilap.	Total	Persons roor Number reporting	n 1.51	Occupied by non- white	Number reporting	Average monthly rent (dollars)	Number reporting	Average value (dollars)
9-1	1 6	1										į					
	0701123 1123 1157	1 1 29 16 37 21 37 7	4 5 2 2 1 2	21148275 175	1	1	29 16 31 23 17	1 6 2 4 3 6	1	29 16 20 17 7	29 16 35 20 3 17	4 1	3	25 1339 165	21.84 20.00 27.03 20.57 20.43 22.20	1	2.37
	20 21 22	66 24 1	8	5 8 2 4			6 6 2 4			6 6 2 4	6 6 2 4	5	1	5 8 2 4	2 0.8 7 2 4.9 5		
	24 25 27 31 33 34	13 27 15 12 93 36 37	2 7 5 11 9 7	11 29 122 85 28	1 2	1	13 27 15 11 90 35 37	5 4 2 5 2 1	3	13714293435	13 27 14 12 93 34 35	1 2 6 3 2		10 19 10 12 81 24 30	27.00 20.68 20.60 19.00 18.30 18.70 19.40	1 7 3 3	3.64 2.50 2.00
1-2	1 2 3 4 5 6 7 9 10	55688508522 51822	7 3 2 2 8 3 3 7 4	54730348 730348 718	1 22 1	10 2 2 2	55 3 5 3 9 8 5 9 8 5 9 2 2 2 2 2 2 2 2 2 2 2 2 2 2 2 2 2 2	37 433 72 71 14 14 44	13 29 55 13 129	7052178522 5558827182	5032178502	7 1 2 8 3 3 6 5	13 16 33 68 18	445104282718	17.73 24.86 19.70 17.46 19.02 20.90 23.16 18.00 17.94	1 3 1	2.06
	123 145 1167 1190 1190 21	3531968447324	3 5 11 15 3	323 113 5 6 8 0 2 6 1 1	1	3	359 115 68 437 234	68 12658 2516	6 9 2 5 23 14	3531868 11868 42724	5214689724 3415 323	1 1 3 1 3 1	1 1 3 9 3 3 7	34111687671	1934 1350 2318 1931 1650 1770 2023 1882	5 a	3.20
	2356789012 26789012	99145394577	6 3 1 2 1	9383239445 34239445	1		991 314 3443 1 8 4 5 7	9 2 2 1 8 1 1 8	9 24 1 1 8 1	99 31 24 34 43 139 45 77	9991333 34339 4571	1 2 1 19	1 0 2 1 1 1 5	93732284444 644	41.77 20.69 22.96 25.47 42.86 23.487 26.25 23.75 32.09	2	5 .7 5
1-3	1234567890	16 142 249 50 98 106 32 101 78 211	1 1 18 16 7 21 21	11 141 247 49 80 87 22 77 56 189	1 1 1 3 2 1 3	3 2 1	16 140 245 49 96 104 32 100 77 208	8 1 28 5 4 11 18	7 1 20 48 1	12 141 248 50 98 103 29 98 77 208	12 141 244 50 96 102 98 70 20	315254 1310	1 85 6 2 10 16 2	2299055975 1434882758 12	1 8.41 4 2.42 4 0.88 4 2.97 3 3.95 2 3.54 3 6.04 3 4.43 3 5.73 4 1.32	57 22. 44 9	4.70 4.77 4.87 9.12 6.38
!	112 114 115 117	918 350 82 5	17 5 3 17 10 9	73 132 330 1842	1 1 1	2	83 17 30 49 27 51	1.7 1 6 3 8 3	7 1 1	90 135 47 28 51	8 8 1 8 3 0 4 7 2 8 5 0	1	4 3 22 5 10	6125979 133	3539 3158 4036 3782 4052 3625	8 3 1 8 1 2	7,25 4,50 7,43
- 4	1 2 3	4 5 8	5 4	3 1 4	4	5	4 5 8	25	13	3 6 8	3 6 8	6		3 1 4	1 8.9 0 2 3.0 0	2 1	
	3 4 5 6 7	1 17 64 77	3 10 12	1 3 5 3 6 3	1	1 1 1	17 63 76	6 4 4 2 0	4 33 15	16 63 75	16 62 75	2 6 1	1	13 52 63	15.53 17.94 22.93	5 9	6.20
	8 9 10	1 45 96 104	19 15 16	26 81 86		2 ,	41 96 100	8 31 47	2 23 12	45 96 102	41 96 102	1 9 4		26 79 86	23.53 29.16 22.72	8 4 9	7,56 5,37 5,68
	11 12 13 14	75 122 91 134	12 17 21 22	63 101 68 110	3	1 2	75 122 87 132	9 16 15	5 2 1	75 118 89 132	75 116 88 132	6 1 4 3	1 4 5	63 104 69 108	25.52 35.77 34.60 31.25	3 8 1 1	6.0 (6.8 (4.8 (6.1 (

¹For renter - occupied dwelling units and vacant nonseasonal not dilapidated units for rent.

²For owner - occupied dwelling units and vacant nonseasonal not dilapidated units for sale only.

Table 3.—CHARACTERISTICS OF HOUSING FOR CENSUS TRACTS, BY BLOCKS: 1950—Con.

		A	ll dwelling an	units by o	ccupancy		by co	welling undition a	and	Oce	cupied dwel	lling uni	ts		ct monthly	Value of o	ne-dwelling- cructures
Census tract	Block	Total	Owner occupied	Renter occupied	Vacant non- seasonal not dilap., for rent or sale	and non-	Number reporting	No private bath or dilap.	No running water or dilap.	Total	Persons room Number reporting		Occupied by non- white	Number reporting	Average monthly rent (dollars)	Number reporting	Average value (dollars)
Q - 4	15	7 4	17	57	or sale		74	8	1	74	7 4	1	4	55	35.96	3	4,000
Q ~ 5 .	1234567	493 483 488 493	8 8 5 8 9 12 13	40 74 334 51 78	1 3 1	1 1 5	493817 4938467 491	37 53 10 16	35 45 10 13	48 82 38 42 60 49	482710 48346479	7 5 2 3 3 2 4		40 74 32 35 53 77	21.70 23.67 25.78 25.78 20.62 25.15	1	
	8 9 10	10 11 60	1 .3	7 50		1	1 0 1 1 6 0	3 8	6	10 10 60	10 10 58	1 2	10	7 50	20.33 14.85 19.68	5	4.200
	11234567890	21 59 79 37 59 60 65 30 116	5551687246	14263288119 1166	1 1	2	21 59 76 36 57 58 62 30 115 77	20 6 4 4 15 12	1 2	21 577 359 665 3155	25776995775 2573556217	141223241	1 1 1 1	1414307899 64107 107	0 2399567294 0 287245212 222255555 22222222222222222222222	1 4 1 5 10 5	6.1.2.5 5.000 6.200 5.200 3.933
	223456 22222	66 43 91 *63 74 75	3 8 3 4 9 1 4 2 3	63 34 57 53 54 51	1 1 4	2 1	6 6 4 3 8 7 6 3 7 3 7 4	2 1 6 4 9 2 1 6	21	66 42 91 68 74	66 41 87 62 68 74	4 2 3 4 6	2 4 4	9 2 4 2 5 1 5 3 5 5 5 5	25.50 21.43 28.86 27.07 33.72	1 13 1 1 10	6207 5890
R-1	1234567890	1491 4491 4698885 112	5 7 6	382459651 122 122 122 123 123 123 123 123 123 12	1 1 1	4 13 8 4 2	4474 4474 2269 1115	21 147 81 11 925	2171 1461 1175 25	445 445 2265 1279 11021	43 1446 252644 127 108 128 128 128	26 14 12 10 12 12 2	3456459692 1452688692 1552	1118459651 22682031 11	27778684 27778684 3767738 37677323 222	1	•
	10 112 113 114 115 116 117 119 20	65 3440711 1775 646	11 8 6 19 29 10 7 8 6	5 1 3 4 4 3 4 4 8 2 7 8 2 5 5 5 4 9 5 5 5 4 9	1	2 4 3 1	6 5 9 3 4 4 0 8 5 0 1 1 7 1 7 5 7 3 4 6	42 111 26 21 14 135 463	39 111 26 2 1 1 130 42 42	6 5 1 4 4 0 7 1 1 6 5 7 2 5 4 5	6 5 3 4 4 0 6 0 0 7 7 6 4 5 6 4 5	1 2 4 116 2 4 5	57 242 34 40 907 107 547 21	51 240 314 34 666 80 157 47 543	21 32264929381558 2226432110	6 3 4599 112245	2.783 5.333 3.500 3.686 3.915 5.375 3.580
	2234567890	149 164 71 486 869 150	16 2 4 4 2	1334 655444 8690 1053	1	2	147 644 70 486 8060 151	141 15 63 8 2 34 69	141 15 63 4 2 34 69	144 649 48669 1054	1444 644 648 1562 1562	5 1 1 1 5 1 1	149 143 59 126 86	1420446982 1455446982	24.4.8 24.4.0 24.4.0 27.7.7 21.5.7.6 25.7.6 25.7.6 26.7.7.9	3 2 2 1	10.500 4300
	31	63	8	54		1	5 7	16	15	62	5 9	3	56	5 2	24.42	3	8.833
R - 2	1 2 3 4 6 7 8 9 10 11	70 70 30 189 61 198 103 14	1 3 2 3 8 29 12	69 67 28 18 86 53 169 89		2	70 69 30 17 89 197 963	1 1 3 6 51 85 13	1 1 3 4 22 84 13	70 70 30 18 89 691 1901 14	68 66 30 17 891 197 98 14	5 1 3 1	67 30 18 55 69 13	664 217 651 1855 1537 14	27.45 28.42 35.435 35.534 23.54 24.054 20.07	12 155 26	4,400 5,960 2,300
	2345689123	200 110 80 443 306 420 80 4	11 11 4 4 8 15 7	966692 66332 31536		3332	102 79 41 383 36 17 77 45	20 75 40 11 23 23 73 43	14 75 40 2 1 2 73 41	107 77 40 43 30 45 22 78 46	106 777 400 403 36 18 76 46	34 77 23 11 22		9633123126 914573126	21232 22324 225274 227279 20007 20007	9	2.300 5.625 7.388
	25	23		83			8 0	20		23	8 2	3		22	34.63		

¹For renter - occupied dwelling units and vacant nonseasonal not dilapidated units for rent. ¹For owner - occupied dwelling units and vacant nonseasonal not dilapidated units, for sale only.

Table 3.—CHARACTERISTICS OF HOUSING FOR CENSUS TRACTS, BY BLOCKS: 1950—Con.

•	7	A	ll dwelling ar	units.by o	ccupancy		by co	welling u ndition s ing facil	and ·	Oc	cupied dwe	lling un	its		ct monthly rent ¹	Value ² of one-dwelling- unit structures		
Census tract	Block				Vacant non-	Other vacant		No	No running		Persons		Occupied		Average		Average	
		Total	Owner occupied	Renter occupied	seasonal not dilap., for rent or sale	and non- resident	Number reporting	private bath or dilap.	water or dilap.	Total	Number reporting	1.51 or more	by non- white	Number reporting	monthly rent (dollars)	Number reporting	value (dollars)	
R = 3	1234	65 54 10	8	65 52 10			65 53 10	59 44	5 9 4 4	65 54 10	65 52 10	1 2	6 5 5 3 9	6 5 4 9 9	28.43 24.02 3011			
	5 6 7 8 9	2 41 79 55 41 176 22	14	37 76 55 41 162 22			40 79 55 41 175 22	5 27 106 14	27 104 13	41 79 55 41 176 22	41 79 55 41 174 18	1 4 1 3 6	41 77 55 41 174 20	37 75 54 40 160 28	28.67 26.77 27.98 23.32 22.44 20.90	3	3,400	
	11 12 13 14 16 17	16 59 38 14 27 22	2 3 1	121 535 105 16	1	25 4 1 4 1 4	14 53 34 10 25 18	7 16 12 1 1 2 6	3 1 1 1 1 2 6	14445058 1258	143 453 105 18	3 4 1 2	10 40 32 5 10 10	10625050 1250 126	20.8590 22.5900 117.48 21.68	1		
	19 20 21	87 75 36	1 6	8 6 6 8 3 0	1	1 5	83 66 36	3 3 1 7 1 5	13	8 6 6 9 3 6	8 6 6 7 3 6	3 1	1 8 2 0	85 67 30	16.94 24.41 16.53	1 3	6.000	
	2356780	1 8 31 16 27 12	4 1 1	8 23 16 25 11	3	1	8 31 16 27 12	25 9 7	6	8 27 16 26 12	8766 2166 2120	41212113	10	84661 2161	24.50 14.41 16.18 19.03 28.09	3	2.733	
	29 30 31 34	31 40 46 23	5 1 3	3 0 3 3 4 4 1 8	1	2 1 2	31 40 46 23	19 11 17	19 1 12	30 38 45 21	3 8 4 5 2 1	1 1 3	1 7 19 1	31 32 44 18	34.09 20.46 22.47 17.33	3	2.666	
	35 36 37	33 22 91	3 5	33 19 84		2	33 22 90	11 59	4 1 51	33 22 89	3 3 2 2 8 8	1 2 8	4 18	33 18 82	23.00 1516 2026	2		
S-1	23 45 68 1170 224	1177 1074 1175 2275 1558	1 21 18 5 4 21	908122590455 1162590455 1558	141125 21	1 1 4	1 4 7 7 4 1 1 7 7 1 5 5 8 8	37 8 8 1 2	2	51662991 1420625548 1558	59 04662 106760 125546	1 16 8 3 4 2 14	2 1 2	5382488045 922050558 1121	25.7.4 25.7.5 25.7.5 25.4.8.79 425.5.0.6 45.5.5.0.6 48.5 7.5.5 37.8	553	3.700 4.500 8.000	
	25 27 29	56 67 83	s	5 6 6 4 8 2	1	1	5 6 6 6 8 3	24	1	5 6 6 6 8 2	5 6 6 6 8 2	13		55 64 81	38.00 42.87 40.81			
	30 31 333 35 36 37	1 64 19 11 35	3 17 6 4 5	6 44 13 7 27	1 3	2	9 64 19 11 35 6	35 25 80 20 3	20	9 61 19 11 32 6	9 60 19 11 32 6	1		6 43 12 7 29	28.00 18.81 24.25 20.85 17.82 20.80		5,25(
	3 8 3 9	24	2 4	125	10		24	17 6		1 4 9	14	. 3		22	16.54 23.60	1		
S = 2	1 2 3 4 5 6	25 84 11 60 28 9	5 8 11	20 76 45 27	3 1	5 1	25 84 11 60 28	27 9 14 6	5 10	25 84 56 27 9	25 8 4 5 6 2 9	1 2 5 1	21	20 75 5 47 27	23.50 19.29 14.80 29.46 29.92 30.00	2 3 6	4,833 2.166	
	10 11	11 43 126 327	1 5 1 2	10 38 125 325			11 43 126 327	8 5 29 3	25	11 43 126 327	11 43 125 326	2 2 2 1 3	1	10 38 124 325	18.40 29.21 36.79 40.53		2.866	
	12	315 285	3 1	308 282	2 2	2	305 284	1	1	311 283	304 281	10		305	39.31 40.45			
8-3	123456	76 38 98 50 3	8 19 12 12 22	66 369 38 22	2 1 6 2	4	75 38 97 49 3	3 3 1 3 1 9 2 0	1 3 20	74 37 88 50 3	74 37 87 49 143	6 1 5 2	1 5 1 26	67 36 73 38 21	19.73 23.94 35.32 27.78	9 4	3.500 5.820 3.375 5.660	
	7 8 9 10	116 10 37	10 18 1	39 97 9 37	1		116 10 36	11 20 5 27	10 5 2 9	49 115 10 37	49 114 10 34	3 1 6	14	38 97 9 37	24.42 26.16 21.33 19.72	5 2 1	3.300	
	11 12 13	2 2 5 6 6 5	5 5 7	10 51 57	1	7	2 0 5 6 6 4	7 4 22	7 3 21	15 56 64	1 5 5 6 6 3	1 5 7	1 1	1 0 5 1 5 5	1920 2217 2220	11		

¹For renter - occupied dwelling units and vacant nonseasonal not dilapidated units for rent. ²For owner - occupied dwelling units and vacant nonseasonal not dilapidated units for sale only.

Table 3.-CHARACTERISTICS OF HOUSING FOR CENSUS TRACTS, BY BLOCKS: 1950-Con.

		A	ll dwelling ar	units by o	ccupancy		by co	welling u ondition : oing facil	and	Oc	cupied dwe	lling un	its		et monthly rent ¹	Value ² of e	one-dwelling structures
Census tract	Block	Total	Owner occupied	Renter occupied	Vacant non- seasonal not dilap., for rent or sale	Other vacant and non-resident	Number reporting	No private bath or dilap.	No running water or dilap.	Total	Persons roos Number reporting		Occupied by non- white	Number reporting	Average monthly rent (dollars)	Number reporting	Average value (dollars)
\$ ~ 3	11567890 111222 11222	9227 9237 8152 1522 167	1 48 9 5 2 7 2 5 4 4 4 8 9 5 2 1 2 2 4 4	716855 13948 11	1	1 2 2 3	9217 5655 1406 1661	1 24 6 8 8 2 8 3 2 7	2 2 1 4 10 12 2	9114 9256 81510 93 1 1 1 1	911 547 7755 1412 1661	33 2325 3	65 89 7 13	716679387188718	3891270826 4612295205 2865799966 2212222	1 2 2 11 5 5 9 8	4.818 4.400 4.700 6.233 5.750
S = 4	1234567890 1	26 11 28 957 30 75 28 37	1 2 2 6 10 1 1 6 5 7 1 7 7 7	1424 1248 1722 1752 1709	1 1 1 1	1	2411 2877 0587 237	1 18 16	18 16	2440 2887 2877 277 23	2644 1085 8560 7476	3 2 1 4 2 5 3	1 1 1 1	11 175 25 2 2	25022268951 9227869951 8257869155 22859850864	1 2 1	
	11 12 13 16 18	244 69 160 43 120	33	208 66 144 39 99	3	7 1 1	237 69 150 43 117	8	8	241 69 153 42 119	234 67 148 42 117	7 2	2 15 20	206 66 139 38 94	3028 3575 4728 5444 5961	1	6125
S - 5	1 2	28	2	2,6			25	8	8	28	26	2	5	24	4 5.0 4		
	4 5 7 8 9 10 11 12	1 33 151 5 78 38	13 5 1	20 146 5 76 35		1	32 151 5 78 36	3	3	33 151 9 5 77 37	33 151 9 5 76 37	1	3	17 144 9 5 74 31	41.64 46.48 43.11 35.60 51.51 64.90	9	9.277
	7901234567	1137733664 873733664 1154465	357 4 91929	5532974444 131264	1	1 2	87363 11473 134465	1 126 1 16	1	873736531473	79 773 33 1166 1343 72	1 2 1 2 5 2	3 4	557 557 209 1028 1321 62	9993639996 8139994954 438584954 5584654	1	
	28 29 31 32 33	30 100 8 72	13 17 1 19	17 82 7 53	1		30 99 8 72	8	4	3 0 9 9 8 7 2	29 99 8 71	7	2	16 82 6 53	39.93 30.57 34.66 27.98	2	
	3 4 3 5 3 6 3 7	11 30 32 41 12	4 6 7 9 3	7 2 2 2 5 3 2 9		2	11 27 31 39 7	1	1	11 28 32 41 12	11 27 31 41 7	1 1 1	1	7 20 24 29 6	29.57 28.90 31.83 32.03 47.66	5 1	9100
	38 39 40	13 40 125	16 36	10 24 89			12 39 123	1		13 40 125	13 40 124	1 1 10		10 24 88	32.20 37.00 33.59	1 3 4	8.566 8.000
S = 6	1 27	74 89	11 10	6 2 7 8	1		6 9 8 0	17	1 1	73 88	6 9 4 8	5		6 0 6 6	25.26 32.71	2	
	3 4 5 6 7 8 9 0	16963269 5582881	13 23 15 17 7	40 35 71 22 75 77 16	1	2	5 4 5 8 7 6 1 7 7 8 8 5 1 9	6 4 2 8 4 3 9 2 3	1 1 2 6	5 5 8 6 3 2 4 8 8 1 8	50 56 15 77 83	1 5 2 4 2	1	404 361 166 166	41.77 36.41 319.42 20.88 37.87	6 13 10	7.500 6.7.69 5.260
	112 112 115 117 119 119 20	98 770 666 869 863	15 27 20 22 15 17 16	8 1 7 0 0 4 1 1 5 6 2 8 8	2	1 1	978 778 593 661 636	10 66 54	10 66 54	9687 776669 66763	9775915939 763	21 11 151	1	85499111147 6427	29.97 23.0,9 23.9,8 31.0,0 33.0,0 30.5,2 30.1,1	1 14 8 3 3	5.035 8.812 6.666 8.833
T-1	2 8	24 189	8	24 176	4	1	24 184			24 184	24 179	1 2		24 179	25.66 25.46		

For renter - occupied dwelling units and vacant nonseasonal not dilapidated units, for rent.

For owner - occupied dwelling units and vacant nonseasonal not dilapidated units, for sale only.

Table 3.—CHARACTERISTICS OF HOUSING FOR CENSUS TRACTS, BY BLOCKS: 1950—Con.

		A	ll dwelling. ar	units by o d tenure	ccupancy		by co	welling u ndition a ing facil	and	Oc	cupied dwe	lling un	its		et monthly	Value of one-dwelling unit structures	
Census tract	Block	Total	Owner occupied	Renter occupied	Vacant non- seasonal not dilap.,	Other vacant and non-	Number reporting	No private bath or	No running water or	Total	Persons roor Number		Occupied by non- white	Number reporting	Average monthly rent	Number reporting	Average value
					for rent or sale	resident		dilap.	dilap.		reporting	or more	Willie		(dollars)		(dollars)
T ~ 1	9912345678	61 97 93 92 39 51 95 13 16 14 24	1 40 40 22 28 8 11 42 10	59 562 17 24 10 21 117 13	1 11 1	1	6728295136144	12 2 3	2	0689884943 6993513518 1	0518284945 115543	1 1 1 3	1	60 550 13 11 24 1186 13	25.65 27.63 42.64 42.67 43.63 47.50 41.23	180 115 135 154	6.33 8.15 8.42 9.88 9.00 11.10
	290 331 333 34 356 37 38	399 26 315 46 107 41 28 15	17 15 11 13 1°3 29 3	224 15 18 37 76 37 20 11	2 1		397 2631 5467 4124 15	1 1 1 1 3 2	1	39961556508 31540508 14814	3985 315 405 405 27	112131		2135 155 376 376 370 11	35.66 39.00 348.63 30.81 30.81 31.55 31.55	231732512	10.50 7.38 7.16 9.00
ē i	39 40 41 42 43 44 45 46 47	21 50 41 67 23 5 10 48 56	45511132 232	21 456 60 24 95 45	1	1	21 49 40 65 24 10 48 56	15 19 32 4 14 8		21 49 41 653 25 10 48 5	21 49 41 54 23 4 10 48 5	511311121		21 36 60 21 49 45 3	2.90 2.30.2 2.7.75 2.1.9.0 2.8.0.1 2.3.3.1 2.6.7	1	6.33
· r - 2	1234567890	57 81 154 26 47 898 71 128 51	25 25 45 18 19 23 18 16	31 599 1097 2964 720 400 34	2	1	591365889981 1526588981	4 4 7 5 1	4 3 1	56 81 154 267 83 971 128 50	551466734980 1526734980	4 1 1 2		1999 1099 1099 1099 1099 1099 1099 1099	29.8.5.9.9.4 29.7.4.2.0.8.3.2.7 33.4.6.3.3.2.7 33.3.7.7	11 10 3 2 5 6	3.58 4.29 5.50 10.00 10.33
	112 113 115 115 1189 120	39 31 68 57 54 51 30 75	9 10 20 20 23 20 20 20 20 20 20 20 20 20 20 20 20 20	291 417 301 420 420 420 430	1 1	1	336177649383 657649383	1 1 1 1 1	1	3177631304 55431304	337 367 553 553 573	1 1 1 1 1		281 416339 4050 407	333840 424641992 33388140667 33358333333333333333333333333333333333	3 5 6 3 4 1 5 1 4	8.00 8.40 11.75 10.00 9.37
	23456789 22222	25 23 27 22 102 127 40 126	8 9 4 6 8 6 8 4 9 4	16 14 23 16 73 79 10	1 2 1	1	25 225 225 221 1118 40 126	1 2 2	2	2 4 2 3 2 7 2 2 1 0 1 1 2 5 1 2 5	241 252 203 1023 1235	3	1	16 14 22 15 77 80 10 81	3 2.0 0 3 0.2 8 3 4.3 6 3 5.0 6 2 9.4 8 3 1.7 8 3 7.0 0 3 0.8 0	2 1 1 9 10 20 12	7.83 8.05 8.40 8.16
~ 3 A	1234567890	318335529711 44337529711	10 17 18 25 17 12 16 12	1058447191 2338322114	1 8 1		31 473 533 1135 452 37 439 231	5 28	1 28	317 533 1137 419 227 30	31 46 53 113 37 41 39 27 31 60	1	\$	210 335 4136 1191 41	37.09 36.76 34.23 37.31 64.04 40.13 37.65 443.73 36.78	1 46113953	7.50 6.00 9.00 9.50 10.90 9.33
	112 134 167 190 201	1 22 7 30 1 27 4 5 27 4 1 1 3 8 4 8	3942499343	8435082841 3 22	1 3	1	122 63 108 166 45 27 41 10 38 48	166214539	1 6 1	1 2 1 7 3 1 1 7 1 7 4 4 2 7 4 1 1 1 3 8 4 4	121 72 117 144 27 41 111 38 44	13331	1	9215982835 1313 22	3.47 36.441 56.46 37.11 43.81 41.56 37.04	2 2 6 3 1 1 4 11	6.25 6.33 9,37 7,49
	23	32 103	12 23	2 0 7 8	1	1	32 101	1 4		32 101	32 100	1		20 76	3 4.8 5 3 5.8 6	3	7.16
-38	1 2	119	3 4 2 8	8 4 4 1	1 4		118	7. / 5	2	118	117 69	2		8 4 4 5	36.90 45.22	5 8	8.76 10.37

For renter - occupied dwelling units and vacant nonseasonal not dilapidated units for rent.
For owner - occupied dwelling units and vacant nonseasonal not dilapidated units, for sale only.

Table 3.-CHARACTERISTICS OF HOUSING FOR CENSUS TRACTS, BY BLOCKS: 1950-Con.

		A	ll dwelling ar	units by o	ccupancy		by co	velling u ndition a ing facil	ınd	Oce	cupied dwe	lling uni	its		et monthly	Value ² of one-dwellin unit structures	
Census tract	Block	Total	Owner occupied	Renter occupied	Vacant non- seasonal not dilap., for rent or sale	Other vacant and non- resident	Number reporting	No private bath or dilap.	No running water or dilap.	Total	Persons roor Number reporting		Occupied by non- white	Number reporting	Average monthly rent (dollars)	Number reporting	Average value (dollars)
T - 3 B	34567899 10112	73569 13569 1544 464 686	16188609213	6936 245733	•	1.	76569 13569 1344 5493 686	1 4 61842	1	785 13569 1581 1544 464 686	73569544936 1358135468	3 1 2 1	2	03899945633 6935 224245	38847446 5473621779 547732217773 57773	4 1 1 4 3 1 9 6	5,20 8,37 9,66 8,05 5,75
	11456789012 1122	1551 1551 287 1622 337 24	27 107 159 46 49 65	128 416 188 115 120 119	1 1		1481 151 12661 1561 2307 24	7 6 5 3 2	7 4 2	15513887 1257 1257 122964	1 481 1 51 1 257 1 612 2 236 2 364	3 1 6 2 1	-	1230 1445 1977 1180 319	4536035 4113544 4113544 4113544 3103	3 3 2 16 2	10.00 11.66 10.96
T — 4 A	1234567890	34 88 22 40 108 1495 778	11088 1859 14810	228 144 225 3067 507 508	1	. 1	34 88 22 400 15 54 1435 778	3 4 3	1	3882 400 158 147 778	33 88 22 40 10 58 147 37 77	1 1 2 3 1		22742 6142 596707 10257	27.900 31.201.40 31.205.7.57 31.205.31 43.7.59	3 3 1 7 2 5 1 1	6.33 7.60 9.64 12.00
-	1123 115 115 115 1190	98531 41622 5553344	26 14 7 9 18 6 9 11 21	670623733220	1	1 3 3	985315123333 475523333	1 1 1 1 1 1 1 1 3 2	2 4 1 3 2	98347592334 5542	91431147 477 55333443	3 1 1 4 1 4 6 6 8 8		6504235423 44128	23.6.6.13 29.25.53.7.0.6.4.1 29.25.53.5.6.4.1 20.4.4.1 20.4.4.1	4 35 4 15 7 8	10.35 7.33 3.52 8.85 3.86 2.86
	21	80	10	70			79	2	2	8 0	78	4		69	31.42	4	10.50
T - 4B	1234567890 10	100 546 320 320 300 600 716 54	31 7 1132 1125 1231 127	63891 12170 154935	2	3 2	100 54 26 31 30 62 60 71 96 54	3 1 1 1	1	100 54 26 32 30 60 71 52	100 54 26 32 302 60 719 52	1 1 1		17917959 1214453 1453	0588835980 03635644568 6855444568 33533333333333	5 1 2 2 1 7	8.40 8.21
	11 12 13 14 15 16 18	90 356 1355 1555 42 18	41 17 26 43 45 13	49 18 40 89 107 32	3	3	90 35 65 135 155 45	2	1	90 35 66 132 152 45	90 35 66 132 146 45	1 5		49 18 39 88 108 32	35.51.57 35.51.57 33.4.6.0.58 33.4.1	20 6 7 4 3	9,3 7 8,3 3 7,5 0 8,6 8 8,6 6
T-5A	1	68	13	53	2		68	4		66	66	2				1	
	2 3 4 5 6 7 9 10 11	153 1139 194 1091 12168	3288886385 224 15	1 2 0 4 8 1 2 1 6 8 3 2 2 2 3 3 4 8 1 2 1 6 8 3 2 2 3 4 8 1 2 1 6 8 3 2 2 3 4 1 6 8 3	3 2 1	1 2 4 1	147 1129 199 104 89 1143 32	35 1 3 2 10 4	1 6 4 2	152 112 96 19 100 87 119 36	14199065556 1 133	1 4 1		51737 1776 17667 20661	36744447 36745535463 36745635406437 4464334	2313336	9.66 1233 1033 7.16
	1234 11567 1189 1190 221	1 8 3 4 2 6 9 5 5 5 8 8 1 2 1 2 1 2 1 2 1 2 1 2 1 2 1 2 1 2	31132 132 21 21	8 6 2 4 2 1 2 1 5 6 6 0 6	1	1 1	1220 344 855 193 888 12	1 1 1 1 1 1	1 1	11804169 85193588	1 8 0 4 1 5 5 9 7 8 4 8 2 1	2 2	1	124112949 862431461	7.487105 23.44.405 23.44.07.265 33.544.07.265 33.67.265 33.67.265	7 1 1 1 5 3 4 1	5.6 9.7 9.3 14.4 9.1
	22	38	16	22	-		1 2 3 8 1 6			12 38 16	12 38 16	2		22 13	35.50 32.90 30.30	5 2	9.0 8.5

For renter - occupied dwelling units and vacant nonseasonal not dilapidated units, for rent.
For owner - occupied dwelling units and vacant nonseasonal not dilapidated units, for sale only.

Table 3.—CHARACTERISTICS OF HOUSING FOR CENSUS TRACTS, BY BLOCKS: 1950—Con.

		A	ll dwelling ar	units by o	ccupancy		by co	welling undition a	and	Occ	cupied dwel	lling un	its		ct monthly rent ⁱ	Value ² of one-dwelling- unit structures		
Census tract	Block				Vacant non- seasonal	Other vacant		No	No running		Persons roon		Occupied		Average		Average	
		Total	Owner occupied	Renter occupied	not dilap., for rent or sale	and non- resident	Number reporting	private bath or dilap.	water or dilap.	Total	Number reporting	1.51 or more	by non- white	Number reporting	monthly rent (dollars)	Number reporting	value (dollars)	
T - 5 A	24	18	6	12			18	3	3	18	1.8	1		1.1	29.09	4	7.750	
T = 5 B	1 2 3 4 5 6 8 9	10 27 82 73 60 71 71 149	2 113 221 220 12 26 8	869207511 121	1	1 2 1	10 27 80 73 60 69 148 30	5 1 4 5 5	5 1 4 1	10723 8330977697779	97 87 871 66 87 1469	1 1 1	1	8 18 5 5 5 5 5 5 5 5 5 5 5 5 5 5 5 5 5 5	285688038 6477.09.853 43648553 43648544 4484484	1 3 6 7 1 7 1 1 5	7,93; 9,75; 9,14; 9,92; 8,57; 9,20;	
	11 1234567 11567 118901	50 777 1215 88 760037	13 7548468903	37 4523 4523 4120 403 4134	3 3	1 1	50 737 120 155 766 670 237	5 1 8 1 15	1 8	50 707 1148 7766937	29 70 77 11 14 77 66 23 7	2 5 1	1	3 462164122134 69 634114	8 27005555357 1 5815756615 5487367356 4323323453	14253 55777 16	9,42 5,20 9,36 4,40 8,90 7,78 9,00 8,05	
-	234 256 267 267 267	64 57 557 135 837	25 17 13 16 16 18	3911587 691	2 1	1 1 1 1	67 55 57 52 13 83 6	3 1 1	1	164473445 2183	60 554 27 13 83 35	1 1 1	1	3750365 1365	39444 39444 39425 485 485 5815 4	8239782	7,08 10,33 10,44 10,07 11,31 10,66	
T - 6	1234567890	24 65 46 45 76 67 151 45	6 19 5 10 11 11 13 13	18 47 41 34 59 654 114 28	7	2 1 2 1 4	2 4 3 3 3 6 5 5 6 6 5 1 4 5 5 1 4 5 5 1	5 1 7 1 38 3	2 1 6 1 37 3	2 4 3 6 6 6 4 4 7 6 6 5 8 1 4 4 1	2 4 3 5 6 6 4 4 5 5 6 6 4 4 7 1 4 1	2 1 3	1 6 19 2 4 2	1 20 1459 3 2 7 1 2 7 1 2 7	3 1 1 2 9 5 5 4 4 4 4 9 9 5 8 4 4 4 4 9 9 5 8 8 4 4 4 1 3 8 5 8 8 5 8 8 6 8 6 8 6 8 6 8 6 8 6 8 6	1 4 1 3 1	8.0 O	
	1234567890	72590 116073 1182222 11052	38 10 30 18 17 16 147	6279 5799 65666 2018	1 1	11	725 11689 11151 11191 11330	11 6 3 11 37 17	11 11 36 16	55599622129 111822129	5496300009 11601820009 111820129	1 1 4 2 3 1	283 98	1059 7335 609 79335 1084 2019	37 147 1147 3417 3417 3849 3929 332 332 333 333 333 333 333 333 3	2 1 2 1		
T - 7 A	234 5689 1112	422 728 927 645 1233 4	7 13 18 21 11 17 12 9	348 800 644 1122 346	1 2 1 1	1	410 963 8764 1234 41	1 3 2 10 7	2	4118825522530 1233340	39 71 97 22 84 1 33 40	1 1 1 2	1	347 7983 11863 112314	4898270 898270 41793 479332 43343 43343	1 1 1 1 1		
	13 14 15 16 17	27 26 113 53 78	12 10 1 5 5	15 16 112 47 73	1		27 26 113 52 77	. 3	3	27 26 113 52 78	27 26 113 51 76	2	2	15 16 110 43 70	4526 5018 5322 5144 4717	1. 1.		
T - 7B	1234567890	355 453 1437 87 87 89 53	24 14 86 11 91 14 14	331 314 137 96 738 684 45	1	1	3553 443 1436 778 53	2		35523 44372 14372 89893 533	35522689893 149689893	3	2	331033388459 1366 459	324,00 324,00 326,937 549,447,08 556,24,5 569,55	1		
	11 12 13 14 15	4 4 8 3 6 3 6 0 6 2	18 14 18 15	2 6 6 9 4 5 4 4 4 7	1	1	4 4 8 2 6 3 5 9 6 2	1	1	44 83 63 59 61	44 82 63 58 61	3		23 65 43 42 47	46.04 32.90 41.72 47.11 57.68	1 1		

¹For renter - occupied dwelling units and vacant nonseasonal not dilapidated units for rent.
²For owner - occupied dwelling units and vacant nonseasonal not dilapidated units, for sale only.

Table 3.—CHARACTERISTICS OF HOUSING FOR CENSUS TRACTS, BY BLOCKS: 1950—Con.

		ADIC 5	ll dwelling			·	All dy	welling un ndition a ing facili	nits and		cupied dwe				ct monthly rent ¹	Value ² of c	ne-dwelling- tructures
Census tract	Block	Total	Owner occupied	Renter occupied	Vacant non- seasonal not dilap., for rent or sale	Other vacant and non- resident	Number reporting	No private bath or dilap.	No running water or dilap.	Total	Persons roor Number reporting		Occupied by non- white	Number reporting	Average monthly rent (dollars)	Number reporting	Average value (dollars)
T - 78	68901237456 11122222222	986775 145589 2439	1219 1213 113 111	771894 12677 13220	1 1	1	985 77 545589	7 2 5 5 51	1 2 51	9657 9877 1491 1234 349	98877545 19124489	4	1 2	78674477320 186 1323	8 28 3 6 4 8 9 3 6 3 2 6 9 7 1 5 0 6 8 5 4 6 6 0 5 4 4 6 0 5 4 5 6 5 4 5 6 5 4 5 6 6 8	11 22 11 22 6	10516
	27 289 3333 3334	82 170 967 851 54	28 31 13 110 19 20	53856023 5733	s	1	879760 1968514	2 2 5 3 1 0 7	2 2 5 3 1 0 7	888870 196013 55	86760 1960 8555 5	1 1 1	2	5333 1333 5702 333	4005 3215 34.43 45.37 45.80 39.50	1 1 2 2	·
T - 8 A	1234567890 10	60 85 58 110 785 164 118 71	285 1866649 22437	3590 400 7531 11394844	3 1		60 85 50 107 1861 1117 81	1		6044 585 1059 1861 1118 1118 71	604 858 1057 1856 1116 181	1 2	11111	32 58 36 76 160 194 67 42	153751444 27150051449 4557558868 45555655844	23528321 5	10.666 10.800 10.312 13.000
	1145 11789 119012	116 111 40 50 48 109 91 29 31	13 17 17 12 8 26 31 4	1 0 3 1 9 4 4 3 3 7 4 0 3 6 0 0 2 5 3	1		115 111 140 49 47 109 25 31	2 2	2	116 731 111 40 48 109 91 29 31	1153 11140 499 488 1091 291 293	1	1	1 0 0 0 8 1 5 0 3 0 5 5 5 8 6 8 8 8	507,261,70162 39464,9161,70162 39461,70162 3361,60	1 4 4 1 2	11250 9000
	23 24 25 26 28 29 33 33	34 529 119 1322 19 54 18	3 115 201 2165 299	31 44 95 155 1533 9	4		3298 1137292 1518	1		3429 1132 1331 1321 152 18	35 152 1371828 11371828	2	1	3449983359 1512	3 4 .8 .2 5 3 4 7 .5 4 3 4 1 5 5 4 5 4 5 6 4 5 6 4 5 6 7 .7 .3 3 4 5 7 .7 .3 3 3 3 5 7 .7 .3 3	3 3 2 16 5	4,833 10,666 4,581 4,320
T - 8B	2345678911	42496006 23275 1290	7 11 11 8 21 17 7 14 28	3113 200 543 97 66	1 1	t .	49496961250	2 32	3 2	4424850616 232751290	4948595150	1 1 1		7 9 3 1 4 2 9 7 8 6 · · · · · · · · · · · · · · · · · ·	37.33 37.43 36.95 32.87 34.11 37.14 37.36	134	9.666 9.625 8.333 9.700 10.555
	12 134 15 16 17 18 19 20	42737727858 4537727858	1555 209 2011 114 166	23134615492 133134515492	2 1 2 1		4 2 4 3 5 4 3 7 6 7 6 6 8 3 4 8	7 1 1	1 1	45536516 256516 256516 348	404355254838 5662838	1 1 1		23176705382 1345133	41.4.58 41.7.0.3.8 29.2.4.0 25.5.0.0 31.4.6 31.4.6	5939614394	12700 11833 10466 84111 7700 7750 8333 6611 8750
	23456789	695865034 1821	13 23 11 16 108 2	57179 2490 240 119	1		655850481 2011	1 22 2	1 1	66 94 38 65 20 34 12 1	664 948 659 348 120	1	1	51 726 48 20 23 10	33.03 40.18 45.76 48.93 41.20 39.26	5	12.625 13.100 11.000
T - 9	12345678	21 36 53 681 792 18	87 281 327 22 8	138435 55164 10	8		21 35 57 71 92 18	3 7 6	7 6	235261398 235261398	21 33 55 64 79 29 17	2 1 2		13723550644210	3700 3584 384.620 373.7 4752 388	1 13	7.871 9.307 9.038

¹For renter - occupied dwelling units and vacant nonseasonal not dilapidated units for rent.
²For owner - occupied dwelling units and vacant nonseasonal not dilapidated units, for sale only.

Table 3.—CHARACTERISTICS OF HOUSING FOR CENSUS TRACTS, BY BLOCKS: 1950—Con.

			l dwelling	units by o			All dv	relling un	nits nd			ed dwelli				act mont	hly	Value ² of unit	one-dwe structure	elling -
Census tract	Block	Total	Owner	Renter	Vacant non- seasonal not dilap.,	and	Number reporting	No private bath or	No running water	Total	-	Persons proom	1.51	Occupied by non- white	Number reporting	rei	thly nt	Number reporting	va	rage lue lars)
					Cricola.	non- resident	1	dilap.	or dilap.	-		-outing	or more	William		(doll	lars)		<u> </u>	
T ~ 9	9 11 12 13 14 15	62 69 46 37 99 61	18 165 155 237	4521 33665 443	2 1	1 1	62 69 46 37 99 60	2 1 1 11 17	2 1 10 17	6 0 6 8 4 6 3 7 9 8 6 0	3	59 68 46 37 91 68	1 2 1		43 51 31 32 66 45 43	3 3 4 3 4 3 5 2 6	0.0 4 3.4 5 4.8 3 4.5 3 1.0 1 0.1 3 8.6 5	1 3 1 3 6 1	10	500 750
	16 17 18	3 6 7 4 7	16 32 2	4 3 2 0 4 2 5			3 6 7 3 7	1		7 4	7	36 74 7	2		19 39 5	3 4	1.78 2.74 4.80	5		400
	19 20 21 23 23 24 25	97 77 123 120 49 23	24 20 49 51 17 6	73 57 74 67 32 17	2		96 77 123 120 49 23	2		97 12 11 4 2	3 8 9 3	96 77 123 117 48 23 30	2 2		72 55 73 67 32 15	4 4 4 4	0.68 1.07 0.50 8.04 1.40 1.06 1.61 2.52	7 1 18 9	9	.642 .277 .000
	26 27 28	82	11 43 35	1 8 3 9 3 3			2 9 8 1 6 8	1		8 6	2	29 81 68			17 37 30	4	6.51 6.53	13	10	1.423 1,541
	29 30 31 32	7 9 4 9 5 3 2 3	3 0 1 2 5 7	4 8 3 6 4 8 1 6		1 1	7 8 4 8 5 3 2 3	2 3	2 3	7 4 5 2	8	78 46 53 23	1 1		4 8 3 6 4 8 1 5	3	1.54 3.58 8.27 3.13	11 9	9	1.045 9.722 4.900
T-10	123456789	344 500 403 788 786 21	5 2 1 1 1 4 1 8 2 0 3 1	1 2 3 8 2 6 1 4 5 7 2 2	1	1	344 490 402 75860 20	1 23 4 1 1 2 1	1 3 4 1 1 2	1 4 3 7 2 7	449027851	34 49 40 32 75 28 75	1	1	2 1 5 2 4	3 3 3 3 3 4 3 3 4 4 5 5 4 7 4 7 4 7 4 7 7 8 4 7 7 8 4 7 7 8 4 7 7 8 7 8 7 8 7 7 8 7 7 8 7 7 8 7 7 8 7 7 8 7 7 8 7 7 8 7 7 8 7 7 8 7 7 8 7 8 7 7 8 7 7 8 7 7 8 7 7 8 7 7 8 7 7 8 7 7 8 7 7 8 7 7 8 7 7 8 7 8 7 7 8 7 7 8 7 7 8 7 7 8 7 7 8 7 7 8 7 7 8 7 7 8 7 7 8 7 7 8 7 8 7 7 8 7 7 8 7 7 8 7 7 8 7 7 8 7 7 8 7 7 8 7 7 8 7 7 8 7 7 8 7 8 7 7 8 7 7 8 7 7 8 7 7 8 7 7 8 7 7 8 7 7 8 7 7 8 7 7 8 7 7 8 7 8 7 7 8 7 7 8 7 7 8 7 7 8 7 7 8 7 7 8 7 7 8 7 7 8 7 7 8 7 7 8 7 8 7 7 8 7 7 8 7 7 8 7 7 8 7 7 8 7 7 8 7 7 8 7 7 8 7 7 8 7 7 8 7 8 7 7 8 7 7 8 7 7 8 7 7 8 7 7 8 7 7 8 7 7 8 7 7 8 7 7 8 7 7 8 7 8 7 7 8 7 7 8 7 7 8 7 7 8 7 7 8 7 7 8 7 7 8 7 7 8 7 7 8 7 7 8 7 8 7 7 7 8	8.89 3.4.83 3.1.97 3.9.50 3.8.57 3.7.2.4 5.8.61 5.1.77 4.6.7.1	1 1 2 1 2 1 2 1 2 1 2 1 2 1 2 1 2 1 2 1		8.250 8.541 8.666 0.650 0.833 3.321
	1 0 1 1 2 3 1 4 4 1 5 5 1 6 7 1 7 8 9	37 6109991016 60000000000000000000000000000	2 C 18 25 11 19 11 11 11 11 11 11 11 11 11 11 11	1 1 8 9 9 9 9 9 9 9 9 9 9 9 9 9 9 9 9 9	7		26 349 199 291 291 160 6	1		n na an a	7 61099101651	26 329989109 210960	1		1 2 1	8 5 5 5 5 6 0 0 0 3 9 6 3	4 6.7 2 5 5.0 0 9 1.6 6 3 6.6 0 4 9.2 0 4 7.6 6 4 5.4 4 3 9.2 7 5 6.3 8	2	9 1 1 1 3 1 1 1 1 1 1 1	1.72 2 0.00 0 6.62 5 1.38 4 4.11 1 0.86 2
	20 21 22 23 24 25 26 27 89	6 3 5 1 5 6 2 7 2 7 2 3 3 3 4 1	1 1 1 2	22 1 1 8 8 5 5 1 1 1 1 1 1 1 1 1 1 1 1 1 1	1 1 5 0 8 4 8 5 9 2	1 1	47 53 26	1		-	49 567 8612 331 441 7	4615252222331157		1	1 1 1	1 9 7 3 6 5 9 2	5 9 9 4 4 5 8 0 5 7 4 4 4 4 7 3 3 3 5 8 1 4 4 2 6 3 8 6 3 4 5 1 5	1	3 1 3 1	1.776 1.247 1.500 9.785 1.625 7.916 4.988 4.200
	31	. 49	, 1	9 3	0		4 9 2 8	, 3			4 9 2 8	4 9 2 4				9	4 3.1 0 4 1.8 1		2 4 1	0.375
U - 1	1 2 2 2 2 2 2 2 2 2 2 2 2 2 2 2 2 2 2 2	2 2 2 3 1 7 8 4 7 3 1 5 1 0 0 1 7 1 1 0 1 1 1 1 1 1 1 1 1 1 1 1	3 5 1 5 1 5 1 5 2 1 1 1	4 5 6 1 9 4 1 3 7 8	0 0 9 4 1 9	1	1 10 6 16 1 10	5 5 5 5 5 5 5 5 5 5 5 5 5 5 5 5 5 5 5 5	5 2 2 0 6	2 1 1 1 3 1 4 1	49 77 73 05 09 2	1 4 9 2 5 1 7 7 7 1 3 0 1 0 1 1 5 9 8 9		7 2 3 2 2 1 4 2 7 4	3 1: 7 8 2 2 1 2 2 2	67 67 65 65 65 65 65 65 65 65 65 65 65 65 65	38.60 33.99 36.23 43.7 36.6 47.6 36.2 34.0	4 9 9 8 8 4 2 4 7		8.2 2 2 6.5 4 2 5.5 8 3 6.6 8 7 1 0.1 4 2 1 0.5 5 7 6.0 6 2
	1 1 1	1 8	0 1	0 9 .5 6	5	1	2 13	B 4	_	2	80 66	136 80 66)	4 1	8 8	64 49 80	27.8 29.7 27.3	1 3	5	6.600
	1 1 1 1 1 1 1	3 11 4 3 5 20 6 3	1 8 1 8	2 8 1 3 25 16	8	1 5	1 11 3 19 3 12	0 5 7 6 1	3 1 2	5 1	09 35 93 38 26	107 35 177 36 124	7	7 5	1 1	3 4 4 2 2 3 9 8	275 281 353 30.7	5 1 9	1 2 6	5.750
U - 2		1 19		37 1 1 1 1 1	51		3 19	0 3 2 1	0 1 1		L88	18		7 4		50	39.5 30.2	3	14	4.428 3.475
		5 2 6 3 7 19	9 0	17 3 10 34 1	59 57 20 53	2	1 7 2 3 4 18	8 2	0 3 5	1	76 20 30 187 31	7 1 3 18 3	9 0 5	1	2 4 1 2 4 7 1 3 1	58 17 20 51 26	3 6.3 3 7.5 2 8.7 2 7.1 2 5.5	58 75 12	9 1 5 2	6.388 3.133 6.553

Table 3.—CHARACTERISTICS OF HOUSING FOR CENSUS TRACTS, BY BLOCKS: 1950—Con.

		A	ll dwelling an	units by o	ccupancy		by co	welling u ndition a ing facili	nd	Oc	cupied dwe	lling uni	its		ct monthly rent ¹	Value ² of o unit st	ne-dwelling- ructures
Census tract	Block	Total	Owner occupied	Renter occupied	Vacant non- seasonal not dilap., for rent or sale	Other vacant and non- resident	Number reporting	No private bath or dilap.	No running water or dilap.	Total	Persons roor Number reporting		Occupied by non- white	Number reporting	Average monthly rent (dollars)	Number reporting	Average value (dollars)
U ~ 2	90123 1145 11567 119	150 150 157 157 157 158 121 121	18 24 15 17 15 12 23	150 40 371 20 26 472 20 98	1122	1	1.5 4.0 9.4 3.7 4.5 8.5 4.6 1.20	422 155 152 11	11 7 3 1 1	150055537631 25055537631	150025365539 3365539	12213345	10 23 38 28 18 16 27 2	13606150 25047237	37.93 31.16 32.73 36.96 34.57 33.48 40.15 34.02 37.22 25.86	7 9 9 6 4 10	6.857 7.166 5.244 4.843 6.236 6.080 4.550
	20 21 23 24 25	5 4 1 9 6 0 1 3 0 3 4	8 4 9 14 3	46 14 51 116 31	1		53 19 60 129 34	9 1 68	59	5 4 1 8 6 0 1 3 0 3 4	5 4 1 8 5 9 1 3 0 3 4	1 2 8	28 11 56 87 16	42 14 50 111 30	3811 3450 2890 2648 30.73	3 1	6.666 5.666
U - 3	1 2 3 4 6 7 8 9 10	1 3 9 8 2 8 9 3 2 2 6 4 8 6 4	12 17 31 8 16 10 10	115 812 155 184 777 364 47	1 1 1 1	2 1 7 22 2 1	126 98 42 181 237 951 74	8 2 4 2 8 7 1 5 5 2 8 3 8	54 24 67 31 88	1 9 4 8 6 4 4 2 3 9 4 4 8 9 4 7 4 8	1 2 9 4 2 3 2 3 2 4 9 4 4 2 4 2 4 2 4 2 4 2 4 2 4 2 4 2	1 1 7 4 3 1	25 24 24 57 26	114 812 154 157 68 740 63 48	39.72 39.72 35.42 39.43 35.53 37.64 33.75 29.62	7 9 17 2 4 1	7.571 5.666 2.652 4.750
	1345678902 111222	1929 1730 244 289 329	70 14 3 3 9 9 16 11 5	120 551 1417 1427 150 121	1 3	3 1	1907550486619 1007550486319	2 5 3 8 5 3 1 0 9 7	9 3 10 7 7	19051 867338606 17328636	196499 76690386632 6328632	22231	3 8 7 1 4 3	1332 1377 127 129 159 124	25,11 28,51 28,88 20,50 35,158 31,58 35,54	22 124 7 13 15 1	5,291 5,800 2,928 4,333 5,160
	24 25 26	4 3 2 4 5	6 4	33 19 5	1		4 3 2 4 5	3	1	39 23 5	39 23 5	3	7	37 19 3	29.00 20.94 30.00	1	L
U - 4	1234567899 10	31 71 41 53 40 854 101 96 72	8 9 13 8 12 13 23 14	228 628 458 757 751	1	1 5 2	29993044969 354869969	1 4 4 3 28 19 38	15 12 38	31113 413 405 4000 197	29093 5504 8629 6969	1233283431	313424 11969	231 2616 444 287 551 766 49	2 6.0 8 2 8.9 0 3 0.3 0 3 4.7 5 2 6.3 3 2 5.8 5 2 4 3.2 2	35431	5.500 7.200 3.975 6.533 3.925
	112 123 14 15 167 118	47 830 800 8542 137 62	10 14 13 12 18 20 20	36 68 66 65 34 32 113	1 1 2	1 1 2 3	46 83 80 79 54 53 134	5 27 1 30 12 4 16	27 1 15 5	46 82 79 77 52 52 133	45 81 79 76 52 52 133	1 4 5 7 2 5 3	16 16 13 9 2 26	3 4 68 67 66 36 31 113	36.35 31.19 25.34 27.52 28.03 33.58 26.94	6 10 9 3	9.500 4.583 4.100 5.777 7.833
	20 21 22 23 24 25	131 105 50 14 20 71	3 4 18 15 4 8 16	90 87 35 10 12 55	3	4	128 105 50 14 20 71	21 3 4 11	4 0 2 1 3 4 1 1	124 105 50 14 20 71	120 105 49 14 20 71	10 2 1 1 1	18 19 23 8 12	8 9 8 4 3 5 1 0 1 2 5 4	2519 3221 4437 3530 32.75 32.64	4 3 2 3 2 6	4.375 9.000 6.166 7.250
u 5	1234567890 10	254 78 138 128 107 62 83 69 136	7 14 14 28 2 15 3 9	2 4 3 4 4 2 9 8 5 4 7 5 9 7 1 2 7	2	1 1 1	2:51 70 133 126 102 81 68 135	31 2 9 20 37 23	31 2 37 21	250 78 136 127 107 62 82 68 136	248 70 130 123 102 61 79 8 67 134	192 73 51 12	1 9 8 20 1 28 9 5 7 4 7 1 7 3 2 5	236 566 115 98 803 64 59 126	31.38 34.73 34.50 40.66 35.47 35.06 35.03 32.64	1 4 1 4 2	6.500 9.37 S
	11 12 13 14 15 16 17	104 65 101 91 113 38 15	13 14 15 11 15 29 4	8 9 5 1 8 4 7 8 9 8 3 4 4 8	1 2 2 2 1	3	103 62 98 90 113 38 58	2 73 1 1 2	2 73 1	102 65 99 89 113 36 57	102 62 94 88 113 34 56	2 2 7	41 59 1 9	8 9 4 7 8 4 7 5 9 8 4 5 8	35.89 36.80 38.29 38.75 42.35 55.95 35.00	5 2	8.700

Table 3.—CHARACTERISTICS OF HOUSING FOR CENSUS TRACTS, BY BLOCKS: 1950—Con.

		A	ll dwelling ar	units.by o	cupancy		by co	welling u ndition a ing facil	and	Oc	cupied dwe	lling un	its		et monthly rent ¹		ne-dwelling- tructures
Census tract	Block	Total	Owner occupied	Renter occupied	Vacant non- seasonal not dilap., for rent	Other vacant and non- resident	Number reporting	No private bath or dilap.	No running water or dilap.	Total	Persons roor Number reporting		Occupied by non- white	Number reporting	Average monthly rent (dollars)	Number reporting	Average value (dollars)
U - 5	190223 232223 24522223 27290	665 776888 12199355	16 14 195 132 122 130 9	50 40 58 21 70 55 108 77 24 46	or sale	1 1 1	66 54 77 36 83 120 90 345	1 4 9 2 2 2	9 1 2	64476377386700355	66 537 32 807 1188 334	1 1 1 1	3 0 2 3 1 4 6 9 3	499 588 694 1077 246	38.38 34.32 53.06 51.44 45.79 45.79 51.65 51.65	12255 2121	8.400 7.333
U - 6 A	1234567890	1 2 6 5 7 1 4 3 7 4 8 9 1 7 4 9 1 7 2	21 13 29 10 27 28 23	103 147 411 1288 658 71 46	2 1 1	1	125 155 143 1357 489 893 71	1 2 21 51	1 2 5 1	1245 703 137 437 4906 942	1245 70437 4378 8864 71	3 2 4 1 1 1	18 8 11 17 31 34 25	102 14 54 41 128 38 57 68 46	28.44 33.42 32.87 350.26 42.50 44.70 48.46 38.08	9 1 1 7 13 3	4.8 4 4 8.0 7 1 9.4 6 1 7.3 3 3 4.3 0 0
	1123 1134 1156 1178 1190	15 1366 1066 550 857 89	62 42 49 110 345 210	922 1026 410 499 427 20	1	2	15 136 106 36 52 44 81 66 88	3 1 1 3 4	1	13055203780 103558780	153 1336 351 550 82 657 30	3 1 6 2	2 3 1 3 8 3 9 2 2 9	99 1006 400 399 415 650	3 4 5 5 4 3 9 3 4 3 9 1 4 4 1 9 4 9 4 0 4 7 4 8 4 7 4 8 5 8 0 7 5 0 0 4 4 6 3 0	23 1 5 6 7 3 3	9.800 10.333 8.857 1.1.000 11.333
, U−6 B	21 1234567890	2 1969151355 11 2 4 3 9 6 9 1 5 1 3 5 5 5	3 10395360639	2 0 0464881726 111764881726	1 1 1	1	2 43882150352 1186266352	3 3	1	2 0759141355 111 2 43756266435	23 9572140354	1 1 4 2 1	1 7 16 2 1	19 127 109 558 158 557 233	4 6 2 6 5 1 8 8 5 5 5 9 1 5 6 8 1 7 7 7 6 2 2 8 1 4 3 3 7 4 7 2 3 5 0 7 7 2	152	12900
	1123 1123 11567 1178 1190	64 88 202 78 106 81 100 215 378	36829 151 14 10	60 79 181 55 97 70 77 209 364	2 3 1 7 2 3	1 1 2 2	64 86 200 78 108 75 93 208 376	8 2 4	8 2 4	635976661 19776881 2174	63 83 198 77 106 81 84 206 373	11311214	1 2 1 1 1 1 3	59 78 179 56 70 679 200 361	49.94 58.64 70.57 63.920 64.21 64.49 59.51	3 3 3	9.166 12333
V-1	123456789	42 75 23 104 39 10 12 18	1 17 3 2 1	42 72 21 815 812 12	2 1 1	1 1 4	42 74 23 103 39 10 3 12	20 40 4 2 1	2 3 7	4722880228 10228 118	42 52 93 10 18	25241	1 1	422 721 834 822 18	26.04 26.71 25.730 21.55 33.25 20.55	4	4.1 2 5
	1 1 1 2 3 4 5 6 7 8 9 0 1 2 0	3 81895516040 1336040	11 7 4 1 3 4 4 5 7 42 4	26 3872161316 813161316	1 5 1	1	37 832 8129 1351 3169 1030	6 12 3 19 4 12 1 13 3	2 1 19 4 12	3 7 0 2 8 1 8 5 5 0 6 0 3 0 1 3 0 1 3 0	36 802 875 1350 3593 1030	3 8 2 2 1121	2 2 7 1	26 78622151075 813151075	3115 1916 1837 3412 27586 4392 3122 31006 3542 2756	3 2 3 1 1 1 1 1 1 1 1 1 1 1 1 1 1 1 1 1	4.833 3.333 7.164
	2234568901	36 1267 350 130 334 534 47	7 1 7 14 5 9 3 8	26 119682294418 1294418	3	1	35 1247 35 127 34 564 46	1 1 2	3	3 126 47 35 126 334 534 46	3 3 4 4 7 3 5 3 4 5 3 6 4 5	3	2 4 1 2	116 46 28 111 28 44 59	30.66 46.81 47.63 44.07 52.34 44.32 38.70 38.54 36.97	1 7 1 2 1 5	9,285 4,900

Table 3.—CHARACTERISTICS OF HOUSING FOR CENSUS TRACTS, BY BLOCKS: 1950—Con.

		A	ll dwelling an	units by o	cupancy		All do by co plumb	welling u ndition a ing facili	nits and ties	Oc	cupied dwe	lling un	its		et monthly	Value ² of o	ne-dwelling- ructures
Census tract	Block	Total	Owner occupied	Renter occupied	Vacant non- seasonal not dilap., for rent or sale	Other vacant and non- resident	Number reporting	No private bath or dilap.	No running water or dilap.	Total	Persons roor Number reporting		Occupied by non- white	Number reporting	Average monthly rent (dollars)	Number reporting	Average value (dollars)
V - 2	1 2 3 4 6 7 8 9 10	26 78 41 64 70 72 62 52	122711623114	0 9 8 3 6 0 5 6 6 1 2 5 3 4 3 5 2 4 5 1	1112	27 3 2 322	24204470 44707222 582	24 655 124 10	23 60 3	2746467907 25555	27738667900 267900	5383161	1 9 6 12	20882495544 24544	17.557 23.277 20.1.78 18.4.77 29.5.28 25.28 24.49	133	4.000 5.000 8.333
	11 123 115 116 117 1189 21	8 5 167 7 3 2 2 3 2 3 4 4 1 9 7	27 230 19 41 108 18 9	56 114 3339 87339 170338		3	127323208 127323208 14136	2 8 7	12	8 12732327857 61224137	82 67323278886 127623278886	1 1 1 1	1	56 11 433 433 7 16 30 411 27	2 5.5.6.6 2 5.5.6.6 3 0 4.9.4 3 1.6.8 3 1.6.6.6 3 1.6.6 4 1.6.2	17 20 33 66 8	7.529 7.475 7.984 10.000 10.666 7.000 6.062
	2 2 2 3	3 2 6 2	18	3 2 4 4			8 8 8	1		3 2 6 2	28 61	3 2		28 43	37.00 22.04	4	4.250
V - 3	1 2 3 4 6 7 8 9 0 1 1	1 72 71 68 37 106 97 74	483059665 1159665	6434727065 5547277555	1	4	71 69 667 106 97 74	21 26 14 14 12 12 35	2211439942	68 71 67 37 106 96 72 40	68 71 67 37 106 106 72	52141261	1	314616965 655277652	264453 26445 26445 265 265 265 265 265 265 265 265 265 26	3 1 3 6 2	1,966 7,333 7,333
	12 13 14 15 17 18 19	60 76 28 54 61 35 24 61	4 5 9 10 2 1 4 11	56 69 19 438 33 20 47	1 1 1 3	1	5 7 5 8 5 5 5 6 5 5 3 6 6	17 14 3 1	1 8	6 0 4 8 8 5 5 6 0 3 4 4 5 5	5 9 7 4 2 8 5 5 0 3 4 2 8	1 1 2 1 1		56 70 18 417 534 20 50	21.55 21.53 26.72 26.72 26.73 26.73 27.73	1 1 1 2	
V – 4 A	1 2 3 4 6 7 8 9	129 68 32 107 31 123 136	36 7 13 13 13 17 38	91 559 193 133 133 13	1 1 2	15	128 62 31 107 31 123 133	10	9	127 633 32 106 31 30 121 136	127 229 106 31 30 121 135	3	1	893 133 98 183 183 128	31.77 47.60 3615 2922 5211 5338 41.63 57.91	4 1 3 6 4 2 3	5.625 7.333 13.666 13.250 32.000
V - 4B	1 2 3 4 5 6 7 8 9	159 27 49 184 47 71 1735 1553	46 10 20 49 7 60 14 60 25	112 17 26 131 38 64 112 213 38	1 1 1	1 2 4	156 27 49 182 46 71 1735 1540	13114	6 1 3 1	158 27 46 180 47 172 172 153 63	1557 460 477 1654 1534 152	4 2 1 3 1 1		106 165 25 131 37 64 106 29 136	3365 32616 326216 326216 326216 46202 46891	12 66 66 1 8	5.550 5.583 7.500 6.000 13.312 11.625 8,400
	1 1 1 2 1 3	3 3 4 5 4 4	15 17 10	18 28 33	1		33 45 41	4 5	1	3 3 4 5 4 3	3 3 4 5 4 0	1		17 27 33	4 0.8 8 3 3.1 8 3 3.6 3	3	13,166
V - 5	1234567890	124 325 225 44 324 416 115	6117821146263133	63 13 13 13 23 18 18 18 88	4		112 32 19 43 34 43 41 414	1	1	124550 2350 444 344 111	11 22 32 19 43 32 41 41 110	1	1	5242326728 1142326728	87.00 692.5 49.85 44.00 607.72 65.64 57.15	324 1338 10	23.333 15.125 13.333 20.0125 13.100
	11 12 13 14 15 16 17	73 41 49 111 19 101 40 18	2 17 10 6 32 15	70 39 39 99 137 20 9	1122 25		72 41 49 108 190 40 18	1 8 1 7 7 2	,1	7 2 4 7 1 0 9 1 9 9 3 5 1 8	70 40 47 107 19 99 35 18	1	1	6399885559 168	7113 5215 44581 5533 4426 4156 58.7	2 6 3 14	8,250 12,333 8,021 11,071

Table 3.—CHARACTERISTICS OF HOUSING FOR CENSUS TRACTS, BY BLOCKS: 1950—Con.

	T		-							CENSU	15 1 KA	C15, .	BX BI	TOCK2:	1950 – Co	n.	
		Al	l dwelling an	units by od d tenure	cupancy		by co	velling un ndition a ing facili	nd	Oce	cupied dwel	ling uni	ts	Contra 1	et monthly ent ¹		ne-dwelling- ructures
Census tract	Block	Total	Owner occupied	Renter occupied	Vacant non- seasonal not dilap., for rent or sale	Other vacant and non- resident	i	No private bath or dilap.	No running water or dilap.	Total	Persons room Number reporting		Occupied by non- white	Number reporting	Average monthly rent (dollars)	Number reporting	Average value (dollars)
V = 5	9012345	2356469 551196	22 2 2 2 2 2 2 2 2 2 2 2 2 2 2 2 2 2 2 2	299 291 121 14	2	1	51 54 11 11 72	7 4 2 3	2 2	53 55 4 167	48 55 4 16 17 6	1		27 28 1 11	4737 4696 31.63 33.72 49.00	10 13 3 1 4	11.550 7.653 9.666 6.500
	2 6 2 7 2 8	73 48 37	12 18 12	61 28 25		8	7 2 4 8 3 6	2 3 1 9		73 46 37	72 46 36	2	1	59 28 22	41.89 50.96 48.09	6 9 5	7,916 9,377 14,600
	29012345678 3333333333333	29 135 25 57 20 67 18	1 2 7 3 8 5 1 5 8 5 7 6 8	16 20 17 40 45 153 48 110	1	1	28 10 31 24 56 69 204 63 17 15	1 3 6 18 1	5	28 1335 5537 2065 18	280 131555255560557 16	1 312213		16397 170 401 1547 19	68.00 70.00 48.70 28.75 35.74 35.74 37.76 37.76	4 2 10 4 3 11 17 3	1 0.25 0 1 0.50 0 4.90 0 6.66 6 5.80 9 9.26 4 8.66 6
	390 412 443 445 447	3524916512 11212	138 346555 15	234981967 1967	-	1	3424916512 2112	4 3 2 2	3 2	344915512 2112	3149 429 1155 112	3 4 1 3	3 1 1	2024981967	3556 3557 35537 35537 2957 2967 3867	33 12143	7.500 7.333 5.625 6.500
	4 8 4 9 5 0 5 1	29 16 35 20	8 15 16	8 20 4			24 16 32 19	1 5 1	5	16 35 20	12 29 11 30 19	2		14 8 17 2 5	32.57 35.75 31.82	9 3 7 15	5.133 5.471 3.453
	55555555555555555555555555555555555555	6 25 34 25 16 8 12	1 7 3 5 2	5 1300 202 188	1	1	6 214 25 182 182	20 14 1	20 14 1	25 25 25 25 14 12	25 20 33 25 14 12	2 1 1		17 30 20 12 8	32.60 2817 33.46 42.70 24.75 24.87 31.50	3 1 1 2	3.600
	901234567 5666666666	7 1 1 5 6 6 8 8 2 3 5 5 5 5 5 6 6 8 8 2 3 5 5 6 6 8 8 2 3 5 5 6 6 8 8 2 5 5 6 6 6 8 6 6 6 6 6 6 6 6 6 6 6 6 6 6	2255832810711	48 10 62 23 143	1	1	71116288333	5	2 2 3	70355 1156482 24334	935608232 61119224232	1 2 1 1		4889899 5903363	27 93 36.44 38.45 371.25 314.25 344.69	1 1 4 4	6.422 9.125 7.750 4.000
V ~ 6	12345678	58380394 5343	2528541 111	30904983 235222	2 2	1 1	58380393 45343	5 17 5	5 22	55 418 93 43 3	55189 24189 452433	1 1		21 21 419 22 22 22 22 22	2799 2619 2729 2729 2755 247	2 1 2 4	6.250
	10	52 103	14 21	3 8 7 4	3	5	103	3 4	31	5 2 9 5	5 2 9 5	17		37 75	30.70 25.77 23.08	6	4,833
	112345 11567 1111 1100	9795031673 138334 55	8 49 33 18 15 69	95565431 6912 443	2 2	2	513850316663 1 55	914214	1 1 4	5759583 13583 137672 552	57595831662 1334555	1 1	1	41355542 044	228.8.5.2 28.8.5.2 33.1.5.2 45.5.2 3.7.4	1 1 1 8 1 2 1 4 3 8 8 8	8,375 10,166 6,357 6,166 7,675
	21 22 23 24 25 26 27	3424904 2555555555555555555555555555555555555	6 17 6 15 9 6 5	28 25 18 44 41 48		1	3 4 4 2 2 4 5 8 5 5 4 0	12	12	3424904 2555555555555555555555555555555555555	5 9 5 0 5 4 5 2	1	-	285 184 40 467	31.75 31.45 27.0 28.20 30.73 26.76 27.70	1 5 3 3 1 5 5 5 5 5 5 5 5 5 5 5 5 5 5 5	2,200 5,300 3,266
	28 29 30	272 77	5 5 7 10	47 33 211 67	2	2	271 77	10	1	268 77	39		3	33 208 66	27.3 (35.3 (42.2)	11	5,590
	31 32 33 34 35 36	69 27 21 52 96	2 4 1 5 1 1 2 3 2 6 3	43 11 9 29 68 3	1	1 1 1 1	27 21 52 96	1 2 2 1		67 26 20 52 94	2 0 5 2 9 4		1 1 1 1 1 1 1 1 1 1 1 1 1 1 1 1 1 1 1 1	4 4 1 1 9 2 5 6 6 3	36.8 44.4 46.2	3 14 8 2 8 12 4 5	11,458

HOUSING-BLOCK STATISTICS

Table 3.—CHARACTERISTICS OF HOUSING FOR CENSUS TRACTS, BY BLOCKS: 1950—Con.

		A	ll dwelling ar	units by o	cupancy		by co	velling un ndition a ing facili	ind	Oce	cupied dwel	lling un	its	Contrac	et monthly	Value ² of o unit s	ne-dwelling tructures
Census tract	Block	Total	Owner occupied	Renter occupied	Vacant non- seasonal not dilap., for rent or sale	and non-	Number reporting	No private bath or dilap.	No running water or dilap.	Total	Persons room Number reporting	1.51 for more	Occupied by non- white	Number reporting	Average monthly rent (dollars)	Number reporting	Average value (dollars)
V – 6	37	8 3	17	64	2		83	1	1	81	80	1		61	38.59	4	1025
W - 1 A	123456789	4 27 150 136 28	3 21 15 10 30	1 5 . 1		1	4 26 15 10 32 6			4 26 15 10 31	4 25 15 10 31			1 2		19 15 10 27 6	3233 1810 1760 1640 1455 1541
	10 11 12 13 14 15 16	30 13 3 8 7 15 60 4	14 30 13 8 7 14 56	1 4 4	3	1	18 3 13 87 15 9 4	1	1	14 30 13 8 7 15 60 4	149 13387 1594			4 2	62.50	14 30 12 3 8 14 47	2250 1393 20.62 15.66 17.37 16.00 15.46 15.66
	18 19 20	16 33 52	13 28 50	5	5	; }	1 6 3 3 5 2			15 28 52	15 28 51			1		13 29 49	25,30 19,65 19,26
	2289012345 2333333333	24 34 55 65 460 61 72 48	217134286 2312486 2486 35	371514 351445513 41513	1		234295600 2356248674	3 2	1	244285625691788	23427569028 2356247674			3 6 1 3 1 2 3 5 1 2 3 5 3 5 3 5 5 5 5 5 5 5 5 5 5 5 5 5 5	80666666666666666666666666666666666666	17 19 115 9 44 13 5	18.50 18.44 12.50 15.18 15.00 16.25 12.07 14.66 9.60
	3678914234454546	2240 2309 2432 4325 6612	116498311162	1176122 1122112444 4810	2	1	240306553	1 2 1 4 2	1	2301093542 2122432661	2122452661	1 3		17641624470	5074 3973 4173 4073 4083 4183 4183 4487 4487	5414 8225	1220 1087 825 1037
	78912334567 444555555555	546235315319644 110544	12376335 2150328	42 21 24 20 30 71 70 36	2 1 2	1.	5 4 6 3 2 2 1 5 3 4 4 5 3 1 1 0 8 6 4 4	1 3 4 1	1 1 1	5441531435441186644	5 2 4 4 1 1 1 5 4 4 1 1 1 5 4 4	1 1 3 1 1		23490999945 422 226655	319996 265.444 2909.559.70 359.579 379.579	2 1 17 7 8 14 4	5,29 7,92 8,02 1,210 3,5,50
	59 60 61	100	14	86			99			100	99			8 4	50.50		
₩-18	12456890112	44155438983 2213	3 55337982 213	1 1 1		1	44 55 4 3 89 11 31	5		4 5 5 5 4 3 8 9 8 3 8 3 8 3 8 3 8 3 8 3 8 3 8 3 8	43 55 43 897 31	1		1 1	71-25	3 55337959 2129	16.058 12.800 16.320 20.000 9.33 13.642 12.053 111.89
	3456890123 111112222	149 1775 179 18	149 176 156 185 18	1 1 14 2			1497 177 157 1179 18			3449 177 157 195 18	3497755795 1918	The state of the s		1 1 14 2	45.21	3 3184465483 118465483 11846118	18.666 12.500 12.935 14.426 12.506 17.570 13.460
	456789083 888883333	29282388496 12822	29 107 127 12 40 86	2	4 4	1	2118238496			292 128 113 40 86	291713340 2086		1	1		29071334086	13,034 14,300 11,944 11,271 12,71 13,750 18,400 17,523 14,750

Table 3.-CHARACTERISTICS OF HOUSING FOR CENSUS TRACTS, BY BLOCKS: 1950-Con.

		A	ll dwelling ar	units by o	ccupancy		by co	welling us ndition s ing facili	ınd	Oc	cupied dwe	lling un	its		et monthly rent ¹		ne-dwelling tructures
Census	Block				Vacant non-	Other	promit		No		Persons				A		
tract		Total	Owner occupied	Renter occupied	seasonal not dilap.,	vacant and non-	Number reporting	No private bath or dilap.	running water or dilap.	Total	Number reporting	1.51 or more	Occupied by non- white	Number reporting	Average monthly rent (dollars)	Number reporting	Average value (dollars)
W - 1 B	34 35 36 37 38 39	68 14 23 34 43	6 7 12 13 21 23	1 2 10 13 19		1	584 134 343 43	1		6845488 12541	58 14 22 34 40			1 28 13 19	44.50 41.76 48.78	57 11 5 12 8	1180 1257 1286 1400 1039
	4 0 4 1 4 2 4 3	18 23 40 8	10 12 28 5	11 12 3			18 22 40 8	2		18 23 40 8	18 23 39 8			11 12 2	4837 3881 4491	3 2 2 2 4	1250 1231 1057
	[©] 4 4 4 6 4 7	8 2 1	6	2			8.			8	7			2		5	5,78
	48 49 50 51 52 53 54	98 48 33 58 34 33 79	27 37 24 31 21 18 38	68 11 9 27 13 15 40	1	3	95 46 33 54 34 37 8	3		95 48 33 58 34 33 78	9 4 4 6 3 3 5 4 3 2 7 5	1		68 11 9 22 12 14 36	41.00 47.90 57.11 45.09 51.00 45.85 48.86	7 25 18 17 9 10	8,92 916 10,69 10,70 9,72 10,40 11,00
	5678901234	8 1 5 1 6 8 7 6 6 1 2 8 4 8	4498693518 25222	3357262600 44312	3 2 1	1	1082575128 106634		-	814 1055 4055 10651 48	8774377 10547551117	1 1		3709 5362 4535 120	483358 43358 41223 4579.49 45749 455.4	18843464191 281111111111111111111111111111111111	10,97 110,26 110,26 111,33 10,03 11,13 8,03 11,216 9,81
	65 667 689 74 75	6 21 34 48 5 46 22 37	6 14 15 27 31 16 31	7 17 20 2 15 6		2 1	61 336 45 423 37	1	3	61237 475 48237	6123 455 4617			6 17 19 2 14 5	46.83 40.47 52.57 43.64 44.50 41.50	67521025 1 212	1408 1204 1040 1079 957 941 943
	77 78	39 44	19 27	20 16	1		3 9 4 4	1		3 9 4 3	3 9 4 3			19 16	44.73 40.31	10	8.50 9.80
	79 80 81 83 84 85 86	46 110 36 11 48 16	29 59 15 3 14 11	16 49 21 8 32 5	1 1	1	46 110 35 11 48 16	11	æ	45 108 36 11 46 16	108 35 11 46 16	2		15 46 21 6 32 5	35.80 43.84 38.90 41.66 35.46 37.40	17 28 5 1 9	9,85 7,94 8,70 7,88 9,06
	87 90 91	16 31 40	15 22	11 16 18			16 31 40			16 31 40	16 30 40			11 15 18	45.00 44.26 42.83	7 13	12.14
	9 2 9 3	63 46	21 15	41 31		1	6 2 4 6	2 2	2	6 2 4 6	6 2 4 6	1		39 30	51 <i>3</i> 8 29 <i>3</i> 3	11 6	13,22 10,00
W 2	1 2 3 4 5 6 7	89 23 86 91 159 79	2 9 2 5 1 1 3 9 6	60 14 61 78 126 70	1	1	836099 8971 1771	1 6 6	6	89 23 889 159 12	9369999 288571 1712	3 2 4 2 6		60 14 61 77 126 70 5	325.40	11 15 15 2	5.25 4.40 6.03
	8 11 12	45 75 73	7 11 19	37 64 52	1	2	45 75 73	1 15 16	5 7	4 4 7 5 7 1	44 75 71	2 4 6		3 8 6 4 4 9	2710 1995 2146	1 4 11	5,3 °
*.	13 14 15 16 17	19 19 51 19 37	7 9 13 4 8 7	10 18 15 24 46	at the second	1	19 18 19 19 19 13 13 13 13	1 260	1	199 191 197 353	199 199 5197 536	3 7	1	1 2 9 8 5 8 6 6 6 6 6 6 6 6 6 6 6 6 6 6 6 6 6	31.66 36.55 34.73 36.13 27.35 22.73	1 2	
-	19 20 21 22	36 24 33 142	7 6 8 30	29 18 25 111		1	36 24 33 142	4	2	36 24 33 141	36 24 33 141	3	1	29 18 25 110	2824 30.61 37.92 37.92	8	8,4
	23 24 25 26 27	67 78 21 49 100	12 10 3 7	5 5 6 8 1 8 4 2 9 8	1		67 78 21 49 100	19 6 8	18 6 8	67 78 21 49 99	67 78 21 49 99	1		55 68 18 42 99	36.83 34.67 36.88 46.61 65.33		
₩-3A	1 4 5 6 7	14 22 12 26 38	4 5 3 3 14	10 17 9 23 24			14 22 12 28 38	3		142 122 126 38	14 20 12 26 38	1		10 17 9 23 24	26.50 3717 35.22 31.65 34.91		

Table 3.—CHARACTERISTICS OF HOUSING FOR CENSUS TRACTS, BY BLOCKS: 1950—Con.

		A	ll dwelling	units by o	cupancy		by co	welling u ndition a ing facil	ınd	Oc	cupied dwe	lling un	its		et monthly ent ¹	Value ² of o	ne-dwelling. tructures
Census tract	Block	Total	Owner occupied	Renter occupied	Vacant non- seasonal not dilap., for rent or sale	Other vacant and non- resident	Number	No private bath or dilap.	No running water or dilap.	Total	Persons roor Number reporting		Occupied by non- white	Number reporting	Average monthly rent (dollars)	Number reporting	Average value (dollars)
W-3A	9012345678	296891 88121 1321	9237 4237 4433 11	147 572 600 114 117 27 109	1 1 1	1	298089114939 21229	2 2 6	1	29881213030 29881213030	2978113939	1		3798470600 1555111810	9907 9407 94576 979462 97329190 97329190 97329190	2 11 6 3	9.727 9.250 6.666
	1222245678	145 1380 400 386 344 111 39	34 48 9 6 33 9 8 8 34 17	109914355634 2524431	2 1	1	144 137 400 305 305 511 386	1 5 1	5	1437 400 306 308 441 138	111 113 113 117 117 16	2311121		1 0 5 5 5 0 0 4 2 2 4 5 3 2 4 4 5 3 4 1	7 7 3 4 4 4 4 5 8 4 9 5 5 8 5 5	\$ 2 10 1 6 8 13 14	8.350 10.166 11.000 11.076 11.428
	90123345678 333333333333333333333333333333333333	121 368 588 110 137 139	687 1785 123 356	639 190 328 100 100	1 2	1	110688311049 12339	2 4 13	2 13	11158731066 1233	19558711055 1235	2 2		63692 821000	50.6.6.1 46.6.8.1 42.7.7.1 75.2.5.4 35.5.1.2.5 3.5.1.2.5	3 5 8 10 5 1	12000 11800 9875 10200 11000
	39 40 44 45 52	51 27 10 2	22 16 4	28 8 6	1	3	5 1 2 7 1 0 8	2 2		50 24 10	50 24 10	2	1	28 8 6	39.60 54.25 40.00 42.44	9 13	13277 15076
₩ - 3 B	1234567890 10	66 41 81 42 24 24 24 24 14	292 1 1 9 0 3 8 15 8 7	379 711166 11667	1		641 811 811 849 8384 14	7 7 2 4 2	4 1 2 4	6180194949 22221	6180194949 64 24 2221	1 1 1	1	7970856457 1157	9964 9964 4117 4335 36684 36684 36684	13 1 6 8 1 3 12 1	8.615 9.083 6.775 8.000 7.916 10.016
	1125678901 11221	27955 2512 1122 122	32 23 167 178 49	17 2 8 4 7 11	2 1	1	795 251 221 111 2	1	1	79 35 24 21 12 110	795 354 2212 110	1	•	17 28 8 4 9 12	4125 3317 3675 38875 35210 2525	1 10 10 14 4	10,200 6,390 7,892 7,250 7,416
W 4 A	1234567890	20 49 13 10 17 6 34 15	1949 119635 149	16 30 7 12 19 19		1	190 299 120 177 34	3		200 49 130 177 63 15	190 492 110 1177 635	1		60 70 12 19 19	38.50 42.45 342.57 31.66 32.33 31.66	19 13 6 2 1 2 2 1	11.184 10.346 10.416
	1234567890	2987804 57804 47511	12 31 28 30 10 47 19	177 179 5 10 16			29 47 57 28 10 47 35	1 2 2	1	29 48 57 28 10 47 35	297 577 21 475 475	1 1		17 16 28 5 8	32.05 30.43 36.940 50.40	7 19 15 10 4 34 13	8,928 6,700 10,855 10,233 10,237 10,375 10,836 8,369
	2 22456789 2 22222222	338 189 189 128 6	17 37 11 5 8	1598543 4	1	2 1	21 3355 11 11 6	12	1 3,	21 32655 1169 1169	21 3955691 11 16	1		2 1688523 3	36.56 31.31 24.75 28.40 26.33 36.66	17 13 5 7 4 5	8,323 6,807 1,000 6,857 5,700 6,600

Table 3.—CHARACTERISTICS OF HOUSING FOR CENSUS TRACTS, BY BLOCKS: 1950—Con.

		A	ll dwelling ar	units.by o	ccupancy	-	by co	welling un ndition a ing facili	ind	Oct	cupied dwe	lling un	its		et monthly		ne-dwelling- ructures
Census tract	Block				Vacant non-	Other	prunic	No No	No		Persons				Average		A
		Total	Owner occupied	Renter occupied	seasonal not dilap., for rent or sale	and non-	Number reporting	private bath or dilap.	running water or dilap.	Total	Number reporting	1.51 or more	Occupied by non- white	Number reporting	monthly rent (dollars)	Number reporting	Average value (dollars)
₩~48	1 2 4 5 6 7	128 160 63 42 17	40 48 27 26 10	861 1136 172 7	2	1.	126022 16622 178			125932 15632 1781	12562278 1 1 0 1 0 1 0 1 0 1 0 1 0 1 0 1 0 1 0 1	1		87 108 36 16 7	35.83 35.58 38.36 49.75 44.71	11 7 18 52	8.772 7.857 8.750 11.900
	10 11	21 92 13 23	14 40 8 10	5 2 5 1 3			21 92 12 23	1		21 92 13 23	21 92 12 23	1		52 53 13	34.83 44.38 33.20 32.07	11 22 3 7	10.090 8,250 8,500 8,142
	12345 145678901	22317863910 23123	11197069485 115	14 116 110 10 10 10 15 114		1	257168639110 2310	1	1	25717863919 223122	2270686391922	1		14618804513 1 113	368137000 368137000 4399280007 439755 429753	1250066865	8.0 7 3 7.95 0 8.8 4 0 8.3 1 2 8.162 5 8.9 16 9.3 0 0
	2345 2222 2222 2233 333	334909992012 112012	22 12 13 11 11 12 12 12	9514 12454 2479	1 1	1 1	33499992012	1012221	10 1 2 2 1	1389982002 1112123	31379982002 11122123	2 1		11112458	42.50 357.260 377.600 387.50 497.3 497.3 403.7	110111327488 11111111111111111111111111111111111	11.375 8,900 9,676 10,0307 10,458 10,970 9,7125 8,888
	33345678901 33333333344	4740 110 1154 222 222 24	22 7 9 2 5 5 4 6 6 6 6 1 1 1 1 1 1 1 1 1 1 1 1 1 1 1	22 13 3 9 3 9 10 7	1	1	4540854362 111222224	2	2	4408543632 43111222222	45408543538 451122222	1 1		21 3338399072	4086676660 36676660 456994 45716	113477 18193	8.6525 9.5525 8.55442 9.70681 9.6686 9.6686 9.6686 9.6686
	44467 44467 4455555555555555555555555555	18592272 1269914	3 3 2 6 9 10 8 3 5 15 6	1 5 2 2 2 3 7 4 3 4 4 8 8		1	1 5 8 8 2 6 2 6 2 1 1 2 6 9 9 4 4 1 3 1 4	2 3	2	15827269994	1 5727269993	1	1	14223743448	33.4 38.530 42.5.60 330.82 330.82 338.530	1175565835	7,285 8,600 8,333 9,333 10,000 9,000 9,666
	4567890123 5555556666	811559 12559 1572 1021 15	31 113 141 33 48 21	5 8 1 1 1 1 8 4 2 3 5 4 4	1 1	1	890459 255147 10215	4 5 2 4	2 4 5	91445936215	9135833013	1 1 1 1		5 8 1 0 1 1 1 1 1 1 1 1 1 1 1 1 1 1 1 1 1	3593 4470 4081 3961 4325 3334 3519 38.00	51773369118 1228	1 0.2 0 0 9.0 4 5 12.8 5 7 11.5 5 0 0 9.8 3 3 9.0 7 1 4 11.0 4 7 9.5 6 2
	6456789 6566	17 23 10 20 28 37	13 19 6 12 15 18	4 4 8 13 19			173 100 207 37	1 2 2	1 2 2	17 23 10 20 28 37	16 23 10 20 27 37	3		4 4 7 13 17	35.75 37.75 44.08 39.28 36.92 30.94	4 5 6	8,750 8,923 8,750 10,900 7,833 9,400
W – S	1234567890 10	6 30 8 12 36 5 6 6 6 7 33 4	327230065 221230065 17	381 134021 117			6072640732 13640732	2		6082640734 321356432	5072630732 321356432	1		38 340018 1232186	4 4 .5 3 4 2 .8 7 4 4 .5 3 4 3 .5 4 4 0 .8 6 3 7 1 .6 6 3 4 .6 8	14 24 12 15 17 11 11 5	11285 13000 12958 10934 10627 9863 10200
	11234567890	63312254262 11123	2177 1177 1155 1101 218	351514 2514 2514	1	2	6331211123	2		18282542 12542 11283	12			322 1 4 1 4 1 5 4	3 8 .4 2 3 6 .8 1 4 4 .2 8 4 6 .0 0	7 7 11 15 12 13 8	98528 10.4284 10.714 100.905 11.5925 11.287 8,7

Table 3.—CHARACTERISTICS OF HOUSING FOR CENSUS TRACTS, BY BLOCKS: 1950—Con.

		A	ll dwelling ar	units by o	ccupancy		by co	welling u ondition o oing facil	and	Oc	cupied dwe	lling un	its		et monthly rent ¹	Value ² of o	one-dwelling- structures
Census tract	Block	Total	Owner occupied	Renter occupied	Vacant non- seasonal not dilap., for rent or sale	Other vacant and non- resident	Number reporting	No private bath or dilap.	No running water or dilap.	Total	Persons roor Number reporting		Occupied by non- white	Number reporting	Average monthly rent (dollars)	Number reporting	Average value (dollars)
₩ = 5	1234567890	17140 1103 12369 237	15130777169 2211	2 4 4 1 6 9 2 2 1 0 4 4 7	1	1	1714 1103 1236 1491 237	2 1	11	160 140 1216 149 106	160 1103 1103 1199 1206	1		541 69194 2 17	42391 42391 38.4144 400.645 41170	46997111237 11117	69.1888 113.611 123.611 123.611 105.0545 60.142
•	12345567890 3333333334	3385388847556	146 142 148 148 1120	11201945626 111111	1	1 1 1	3833871746 222221	1 1 1	1	3332883746 2822221	33843 3388 2288 22746	1		8201.344625 1121111111	280040 2005040 41889760 4188998 3399	56118822667	8.200 8.000 8.454 8.187 8.000 8.000 9.857
	4345678901 44555	5 40 10 27 24 37 415	33335645015 22 112215	2 1166 1397 200	1 1		5400 3400 2774 223425	1	,	54997744715 22342	54997723705 223705	-		2156138790 111111	41.530 41.550 8.755 40.9.94 436.60	26814111 111122 12111122	9.406 10.587 9.950 10.409 9.909 10.136 8.541
	2345678901 5555555566	147 30 40 317 411 558	5474442972 1132112	9336719086 12131231	2	2	1470 3499 4415 538	1	1	147001551958 4364353	147 300 4315 417 558	1 1 1		93367999073 122122313	3620304072 3698219092 87428809992 448889953 455	3774521112 111112	72657 8657 92655 92666 94681 10541
	6666677777 7777	37 566 463 37 627 188	127960077222 122122	12321131 221131 2	1	2 1	37366637162188	1	1	7155371788 3564336213	3155537 64337 62138	1 2		1232172066 11312	1150688035 6981488037 83350037881 449935 43544	5556631972 1111	8.900 9.046 9.9066 8.000 8.269 7.727 1.2055 8.428
	7567 7789 7788 882	57 359 442 57 76	3 24 25 31 27 34 30 38	23 10 11 15 24 3	-	1	57 359 492 572 76	1 5 2	1 2 2	57 3359 44 57 76	5759 3399 454 776			2 1 9 1 1 5 2 2 3 8	37,322 37,222 35,52 34,40 43,78 41,76	24862117	9.571 10.722 8.406 9.204 9.380 9.642
₩-6A	13567813345 11345	159511212221	13 5	139	7		159 5	2	2	152	151	2		141	10294	16 5	13.937 10.200
	1111222222	277 1729 1035 1055 26	6653322 21	9 1 7 6 3 1 0 1 1 5			1771285995 26	1	1	157 129 153 1015 26	157 129 1359 1591 26	2		9175294 91	13611 12328 5020 10654 10514	2 5 1 28 9	11.600 11.089 13.333
IFon	312345 33333333333333333333333333333333333	10 12 16 27 51 49 77 38	111309 12309 1509 1509	1 37 12 13 29		1	10 12 16 27 54 77 38			102 116 27 519 768	102 1166 1166 119 758	1		362359 112	48.33 50.16 55.83 56.00 46.92 57.11	1002377749	27.833 13.403 14.8337 14.762 113.762 110.64 10.64

Table 3.—CHARACTERISTICS OF HOUSING FOR CENSUS TRACTS, BY BLOCKS: 1950—Con.

	12	-	-CHAR			JOF		velling u	====				D 1 D 2		t monthle	Valua2 of or	e-dwelling-
		Al	l dwelling t an	mits by oc d tenure	cupancy		by co	ndition a ing facili	nd	Occ	upied dwel	ling un	its		t monthly ent ¹	unit st	ructures
Census tract	Block	Total	Owner occupied	Renter occupied	Vacant non- seasonal not dilap., for rent or sale	Other vacant and non- resident	Number reporting	No private bath or dilap.	No running water or dilap.	Total	Persons room Number reporting		Occupied by non- white	Number reporting	Average monthly rent (dollars)	Number reporting	Average value (dollars)
W - 6 A	8901234567 44444444444444444444444444444444444	2544499311221 11221	215777990299 11119	3 8 6 1 3 2	4 1	1 1 1	2444 348 189 11122 11221			2233899 11221	2231 990221 1121	9		3 7 6 1	39.00 47.14 53.00	2143 1699 1027 1179	10.809 10.899 11.221 12.222 12.222 12.221 10.166 10.655
4.	48 49 50 51	2 6 7 8	6 7 8				6 7 8			6 7 8	6 7 8					6 7 8	12,916 10,428 10,187
	52 55 56 57 58	2 2 11 10 9 5	9 10 9 5	1	1		11 10 9 5			10 10 9 5	10 10 9 5			1		9 10 9 5	7,944 10,800 8,611 9,200
	9012345678	57 4 110 125 1117	3639983107	2111133	2		57410125 110125 1117			5749015107 1221107	57 49 0 1 2 5 1 1 0 7			1 1 3 1	5633	1579962107	7.800 9.000 8.855 10.055 10.200 11.181 10.300 11.142
	70 712 723 745 776 778 778	6 119 279 160 28 13	1112596065 1115596065 111550	1 1 4 3 3		1	119 269 160 177 83			6 119 26 9 16 100 83	6118596007 11077 110782			1 333	4 0 .3 3 4 6 .3 3 3 7 .6 6	8	12.000 9.900 10.368 11.041 10.277 10.180 10.318
	8012334588888888888888888888888888888888888	6127834338316	5 5 5 3 2 8 6 3 1 6	2 2 1 3 1	1 1 1 1	1.	7 8 34 33 8 3	1		7 7 7 33 31 7 3 16	777333077216			12131	42.00	6 45 315 35 53 15	9.750 8.100 9.338 9.700 11.700 10.000 9.213
	902345678990 9100	1 8 81 425 633 46 1 4	15 31 16 44 25 38 11	5 6 8 9 1 7 7 7 3 3		1	18 81 40 24 63 32 46 14			188 219 253 263 418	21 39 24 62 32 45		1	5 68897623	48.60 37.50 31.8 50.50 50.4 47.1 46.3	8 10 26 10 27 10 27 4 16 3	10,500 10,959 9,250 8,588 9,900
₩ 68	1 2 3 4 5 6 7	53 19 34	15 17 29 13 20		1	2	2 1 2 1 5 3			12112251841061125	17 21 21 52 17	7	1	3 6 4 2 4 5 1 3 2 1	532 473 550 480	6 11 5 13 0 10 0 2	10.863 11.961 11.863 10.200
	7 8 9 10	10	10				10	?		10	10 10 10 10 10 10 10 10 10 10 10 10 10 1	5	1	1		1 C 1 S	13,000 15,695
	11 12 13 14 15 16 17 19 20	17 21 21 30 17 31	126 165 15 15 28 14 13 16 16 17 17 18 18 18 18 18 18 18 18 18 18 18 18 18	4 1 6 4 2 2 2 2 2 2 2 2 2 2 2 2 2 2 2 2 2 2	1		1772122131213131313131313131313131313131	3		16 17 28 21 21 21 21 21 21 21 21 21 21 21 21 21	1 2 1 1 2 1 1 2 1 1 1 1 1 1 1 1 1 1 1 1	7 L 9 9 7 7 3 2 9		1 4156	42.6 51.2 56.6	1 3 5 5 5 5 5 6 5 5 5 5 5 5 5 5 5 5 5 5 5	9,961 10,133 9,727 10,511 10,271 10,272 20,272 13,187
	21 22 22 22 22 22 22 22 22 22 22 22 22 2	3 2 3 7 2	4 26 3 21 5 28 7 56	2 2 3	3 3	5	1 2 2	4 2 5 7 2		2 2 3 7 2 2	3 2 6 3 6 7 2 2	8 6 6 8		1 1	2 7 48.0 9 48.0 3 50.1	2 4	9 11.631

Table 3.—CHARACTERISTICS OF HOUSING FOR CENSUS TRACTS, BY BLOCKS: 1950—Con.

		Al	l dwelling an	units by oc d tenure	cupancy	-	by co	welling u ndition a ing facili	ind	Occ	cupied dwe	ling un	its		et monthly	Value ² of o unit st	ne-dwelling- tructures
Census tract	Block	Total	Owner occupied	Renter occupied	Vacant non- seasonal not dilap., for rent or sale	Other vacant and non- resident	Number	No private bath or dilap.	No running water or dilap.	Total	Persons roor Number reporting		Occupied by non- white	Number reporting	Average monthly rent (dollars)	Number reporting	Average value (dollars)
₩-6B	7890124567 22233333333	11978287625 1 1 2 2 2 4 5	83 106 107 260 234 40	6672211684 2	1	1	11978287625 1287625			119 178 1887 6224 64	1978276244	1		0661211684 2	48.38.36 61.66 591.254 5512.54	57 4 58 53 6 6 8 1 2 1 2 1 8	14.200 13.357 12.000 14.500 14.500 14.586 12.384 9.92
	3344434567 44444444444444444444444444444444444	600273911668116	26 237 233 26 11 41 13	3 8 4 3 7 4 1 3 5 3 1 5 3	1 2	1	6 9 9 2 7 3 3 9 1 2 5 1 8 1 6	6 2 2	1	50163392486 115392486	5990633923 11515 15	1		3 8 4 8 7 4 5 5 5 5 5 5 5 5 5 5 5 5 5 5 5 5 5 5	49.06 49.00 531.08 51.08 609.75 48.33 48.36	14 141 15 231 111 29	10.950 10.714 12.333 11.409 12.130 14.363 12.709 10.291
	44555555555555555555555555555555555555	78 417 223 230 517 1734	530313542 4 2 42	2 6 7 5 9 8 6 8 7 3 2 1 3 2	1	1 1 1 1	7841 17222 229 517 174	1 1		70523000 12220077 134	740523000 122300774	1		25769869711 2311	5171065 424065 42477590 444778007 4448045	29 26 55 8 7 3	9,948 9,483 1 0,166 8,600 7,437 8,071 1 5,242
	60 61	3 5	4	3			3 5	2	2	3 5	3 5			3 1	30.00	3	9.83
W - 6 C	1234567890	11 409 1637 47 116	6 22 17 14 6 43 78	5 16 10 17 43 17 8	2 2	1	1 1 409 1127 1127 1156	1 3		11 387 537 1137 444 146	11 387 153 474 146	2	1 1	5 172 4 4 180	40.60 45.17 51.41 41.50 57.07 40.37	6 13 11 14 2	8.556 1 0.256 1 1.727 1 3.714 8.556 9.006
	11234 11567 1190	15623909314	4478589317 289317	1255728	1	2	150500014	3	2	1 5623807314	1 13807314	1		8 1245 1542 1227 6	48.75 52.50 46.13 45.13 43.76 53.00	3 2	1 0 0 0 9 0 0 0 8 8 5 7 1 1 4 7 5 1 1 4 7 7 0 1 2 7 0 1 2 7
-	2122324	29 35 19 14	27 29 16 11	2 6 2 3		1	29 35 19 14			29 35 18 14	28 35 18 14			1 5 3	5 0.8 0 5 6.6 6	27 25 15	1425 1388 1293 1116
	2567890 2890	1 15 16 21 70 16	14 15 19 41 16	1 1 2 2 8	1		15 16 21 69 16	2 1		15 16 21 69 16	15 16 21 69 16	a	2.	1 2 2 6	4919	14 14 18 27 16	1485 1253 1144 1124 1353
	31 333 345 336 337 339 40	2 8 6 1 2 1 1 4 5 0 2 4 4 3 4	2 8 8 0 0 1 1 0 3 1 2 7 7 4	1 15 1 13 3 5	1		2 8 6 6 2 1 1 4 5 0 2 4 3 4	1	1	2 3 8 5 5 2 1 1 4 5 0 2 4 3 4	23 8 74 12 10 13 24 33 34	1		1 14 1 13 3 5	49.07 54.15 60.00 45.00	2 2 3 2 3 2 3 2 4 4 4 4	13353 115595283 11632 11632 11612 11612 1152
	4123 4456 4467 4490	4104839130 213211111	480453813 2130	3 1			4 210 34 83 191 13 10			41 210 348 283 1191 113 10	4 21 10 34 28 13 19 113 10	1		3 1	49.00 51.33	450413813 1130 1130	12220 12220 12241 12241 1323 1323 1553 1553 1553
	51 52 53	9 19 11	9 18 11	1			9 19 11			9 19 11	9 19 11			1		9 18 11	1311 1150 1568

Table 3.—CHARACTERISTICS OF HOUSING FOR CENSUS TRACTS, BY BLOCKS: 1950—Con.

		A	ll dwelling ar	units by o	ceupancy		All do	welling u indition s ing facil	nits ind ities	Oc	cupied dwe	lling un	its	Contra	ct monthly rent ¹		one-dwelling- structures
Census tract	Block	Total	Owner occupied	Renter occupied	Vacant non- seasonal not	Other vacant and	Number	No private bath or	No running water	Total	Persons	per 0	Occupied by non-	Number reporting	Average monthly rent	Number	Average value
-			occupied		dilap., for rent or sale	non-	reporting	dilap.	or dilap.		Number	or more	white	reporting	(dollars)	reporting	(dollars)
₩ - 6 C	4567890 1 23	261332613261201	61222 1122 1120 1120	1 2 1		1	6 21 13 22 16 15 20			61322670	60322650 21122650			1		61222122214419	12166 13285 13333 16472 12714 11700 12436
	64 65 66 67 68	18 6 19 33	18 4 16 32	2 3		1	18 6 19 33			18 6 19 32	18 5 19 32	1		2 2	·	17 4 13 31	11.105 10.500 11.692 13.516
	69 70 71 73	1.7 5 8 3 7	13 1 4 3 7	4 2	4 2		1 7 5 8 3 7			17 1 6 3 7	17 1 6 3 7			4 1 2	49.75	9 1 2 3 7	11.511 8.833 8.714
	76 77 78 79 80 81	23 42 16 53 10 9	20 3 1 9 9 5 5 4	3 11 7 22 5	2		23 42 16 52 10	jo		23 42 16 51 19	23 41 16 51 10			3 11 7 22 5 5	4 0.66 37.81 4 4.28 4 4.40 4 0.80 4 2.80	15 13 4 19	8,866 7,730 6,625 9,431
₩-6D	123478911	182562290	5 8 2 3 3 1 2 3 2 3 2 3	6 8 2 2 3 3 1	2	1	18256229	2 2	2	18054219 53	1 1 8 0 5 4 2 2 5 3 9	1		6 9 2 1 3 3 7	37.00 43.00 39.53 36.00 35.85	289 332 3316	9,937 8,744 7,500 9,651 11,031
	1213	17 44	10 18	6 26	1		16 43			16 44	16	2		6	38.83 37.00	10	8,000
	15 16 18 18 18 18 18 18 18 18 18 18 18 18 18	19 36 10 15 18 16 7	14 24 10 10 14 6	15 15 10 2 1		1	18 36 10 15 18 16	1	1	19 36 10 14 18 17	19 36 4 10 14 18 15	1		5. 15 10 2 1	4 3.0 0 4 5.0 6 4 2.2 5 4 2.5 0	12 13 96 5 146	9.583 10.136 9.833 8.722 8.833 9.643 8.833
	4567890	5 2 2 7 17 14 1 2	5 18 5 15 14	4 2 2			5 21 7 17 14			5 22 7 17 14	5 22 7 17 14	1		4 2 2	36.50	5 1 4 3 1 4 1 4	8,300 8,428 8,200 9,307 10,642
	31 32 33	7 8 9	6 7 8	1 1		1	7 8 9			7 8. 8	7 8 8			1 1		5 6 8	11400 9250 10750
	34 35 36 38 39	26 17 177 3	20 10 114 1 2	.5 7 62 2 8	1	1	26 17 176 3	2	2	25 17 176 3	25 16 174 3	1		5 7 55 2 8	4 5.6 0 4 9.7 1 3 8.4 5 4 3.1 2	15 7 77 1	10,433 10,071 10,824
	4 0 4 2 4 4 4 5	5 3 2 3	2 4 3	29			5 3 3			5 3 3	53	1		29	38.48	10	9.100
	4 6	1 6 5	14	2		1	16 4	1		16	16			2 4	44.50	12	7.166
	4 4 5 5 5 5 5 5 5 5 5 5 5 5 5 5 5 5 5 5	11 25 24 43 27 46 2	8 18 10 27 16 2	3 7 14 16 11 2 4			11 25 23 43 24 7 45	1 2	1	11 25 24 43 27 46	11 25 23 44 27 46	1	-	3 7 13 15 11 2 4	50.66 32.57 47.00 50.60 50.18	13 9 21 8 4 2	8.500 6.346 8.555 9.190 9.812 6.000
	59 61 62 63 64 67	3 4 2 9 3 8 1 0 1 1 4	13 9 15 9 4 8	2 1 1 8 2 3 1	2		34 29 38 10 11 49	1	1	3 4 2 7 3 8 1 0 9 4	34 27 38 10 9	1		21 20 23 1 2	5 4.9 0 5 4.0 5 5 2.3 4	1394 1489 48	10.192 9.211 8.307 8.875 8.444 10.000 10.062
	68	1 1 4	11	- 3			14			14	14			3	38.66	9	9.722

HOUSING-BLOCK STATISTICS

Table 3.—CHARACTERISTICS OF HOUSING FOR CENSUS TRACTS, BY BLOCKS: 1950—Con.

		Al	l dwelling an	units by oc	cupancy		by co	welling un ndition a ing facili	.nd :	Occ	cupied dwel	ling un	its		ct monthly rent ¹	Value ² of or unit st	ne-dwelling- ructures
Census tract	Block	Total	Owner occupied	Renter occupied	Vacant non- seasonal not dilap., for rent or sale	Other vacant and non- resident	Number reporting	No private	No running water or dilap.	Total	Persons roon Number reporting		Occupied by non- white	Number reporting	Average monthly rent (dollars)	Number reporting	Average value (dollars)
₩ - 6 D	6 9 7 0 7 1 7 2	7 19 6 1	7 16 5	. 1	s	1	7 18 6			7 16 6	1 5 6			1		7 15 4	9,500 9,826 10,625
	73 74 76 77 78 79	15 11 93 14	13 7 90 14 9	2 4		1	15 11 90 14 8	88	41	15 11 92 14 9	15 11 91 14 8	81		1	33.75	11 5 12 8	8.000 5.860 9.458 8.375
	88888888888888888888888888888888888888	11 22 3	6 5 7 7 12 10	3 2 4 2 1			6 8 9 11 14 11	1	1	6 8 9 11 14 11	6 8 9 11 14 11			3 2 4 2 1	35.00 49.00	6 3 5 7 11	7.500 8.500 9.600 9.285 6.363
	8 9 0 2 3 4 5 6 7 8 9 9 9 9 9 9 9 9 9 9 9 9 9 9 9 9 9 9	6822513416	3 5 12 4 2 3	1 1 1 2		,	3 6 8 12 5 3 4	1	1	3 6 8 12 5 3 4 6	5 12 5 3 4	1		1 1 2		3 4 8 10 4 2 2	5.833 5.125 5.687 5.600 5.625
	100334100567890	2 2 6 1 1 1 4 7 9 5 1	5 43 30 4	1 1 17 1	2		6 4 6 4 8 5	3		6 47 47 5	4 6 4 7 5	2		1 1 1 7 1	28.33 43.70	5 &53 4 & 2	5.000 9.733 10140 9.233
	1113 1114 1115 1116 1117 11189 1120 1121	23646888 126888 138	2 6 2 11 4 10 2 6	1 2 5 7 2 8 1 7		1 1	3644 161 26888 1388	1 3	1 1 5	364616878 126878	364606778 126778	1		1 2 5 7 2 7 1 7	40.80 34.28 28.28 30.05	1 6 7 13 4 7 11	11.500 7.000 7.125 8.750 7.500 7.000
	122 123 124	11 17 8	8 11 4	3 6 4			1 1 1 7 8	2	1	11 17 8	11 17 8			3 6 4	36.00 40.50 25.25	5 9 3	6.500 7.555 8.000
X - 1	134567890111	1644171885548571	2871158296	4644660 14660 44659	1 1		6441 321 5517 484 746	17 14 15 12 19	17 14 9 12	6 34 221 551 4 8 74 15	64417 3217 554 83 715	22 44 33 11	1	35443696440	25.3 3 20.5 3 26.5 3.7 25.3 2.4 3.1 6 27.2 29 29.2 20	3258119 1192	6.500 6.700 3.916 4.605
	1111111222	97045 11538999 1322	2 15 2 17 10 11 16 4	6083736728		1 1 1	96921726982 31982	28 121 555 333	2 3 1 1	85 10 114 743 37 19 32 2	43 36 18	1 5 4 4 4 1		5 7 3 6 3 5 7 2 8 5 1 5 3 2 1 2 1	874 8770 8770 88770 888 888 899 899 899 899 899 899 899 89	14 1522 71	7.125 8,700 7.357
	2678901233 288333333	2475267639 1121215	87 11 5 10 11 5 3	694 177 147	1	1	14 17 15 6 17 26 13 147	2		14 16 15 67 25 129	1 4 1 6 1 5		1	100 4 173 137 145	41.50 50.70 31.25 46.42 31.61 28.28	5 2 10 2	6.800 7.250 9.462 7.250
	36	40 37	8 3	156 32 34		-	147 33 37		3 0 1 1	159 40 37	33		2	145 26 34			3,800

Table 3.—CHARACTERISTICS OF HOUSING FOR CENSUS TRACTS, BY BLOCKS: 1950—Con.

		Al	l dwelling				All dw	velling un ndition a ing facili	its nd		upied dwe				et monthly		ne-dwelling- ructures
Census tract	Block	Total	Owner occupied	Renter occupied	Vacant non- seasonal not dilap., for rent or sale	Other vacant and non- resident	Number	No private bath or dilap.	No running water or dilap.	Total	Persons room Number reporting		Occupied by non- white	Number reporting	Average monthly rent (dollars)	Number reporting	Average value (dollars)
												-					
X - 1	390 491 423 445 445 47	25997 4100 4488 740	78633271337 1237	24534478887559	2	2	25996305 916305 2145 4473 13	10 3	1	2599 170 145 488 136	2837 971630 2105 4877 136	1 1 1 1		24612187720 3359	51351278 1302669148 3360685498 23533333333333333333333333333333333333	3 10 22 2 1 6 17 20	8.833 8.200 13.833 9.664 8.600
	8901234567 44555555555555	58 120 134 23 24 141 89 46	13145282470 200	4490 1091 11693 885		1.	58 1234 2334 223 141 87 45	1 1 2	1	58044 13334 1417 945	580445 12358785 1 85	3		4789069215 4891118 82	34.43 35.01 38.50 37.50 37.50 41.50 57.48	5 5 8 2 5 4 4 1 1	8,700 9,800 10,000 10,400 8,750 11,125 9,363
	55665666666666666666666666666666666666	41 45 75 435 25 12 40 11	1152024 122024 14714	270112122597	1 1	1 1 1	41553562 7743562 1400			415 7314 26 120 1401	405 731 424 120 100	1		260 120 120 17	37.38 38.60 36.50 41.77 33.90 25.20 37.00 26.28	34185239	9,000 10,500 7,250 10,000 8,000 8,666
X - 2	123456789 10	9200037203	105764450 114502181	19433677 13131313461	1 1 1	3 1	9209027283 2824363559	1 1	1	2990 2990 4902 302 502 502	2990 2790 4878 557 5690	1 1	- 1	932444661118	3 4 9 9 4 9 9 4 9 9 9 9 9 9 9 9 9 9 9 9	4 3 1 8 6 5	11375 11500 10125 10833 9400
	111111111111111111111111111111111111111	7 6615886227 1 5 4 8 8 6 2 2 7 2 7 6 7 7 8 7 8 7 8 7 8 7 8 7 8 7 8 7 8 7	3150 407 1212 4379 21	451 451 607 895 123317 27	1111	1	76611 57547512 4751422 27			766 1000 544 477 1372 1622 27	161	:	1	440187392 2923306	33.3	7 10 1 1 1 1 1 1 1 1 1 9 6 9	13.000 7.757 7120 7.500 8181 10.000 6.500 9.055
	2222222222333	71 30 76 88 56 38 94 40	11 41 31 29 20 3 14 21	5 0 1 9 3 4 5 7 2 7 1 8	1	1	88 56 38 9	9 7	4 1	693788639 78539 3536	3 0 7 4 8 5 3 5 3 5 5 8		1111	5 0 9 3 3 3 5 7 2 4 6 6 6 1 4 3 5 1 6	431.9 433.0 446.8 350.5 350.5 237.2 88.6	5 2 5 3 6 3 6 9 2 8 1 2 8 1 1 0	11.333 11.083 81.66 3,900 5.850
	35 36 37 38 39	1 6 1 2	1 8 3	8 9	1		6 4 15 12 7			16	1 1 2	5		1 2 7 9 4	27.2	8 1	7.250
	4 3 4 4 4 5 4 6 4 7	1 10 65 45	5 22 21	5 4 3 2 4			1 0 6 5 4 5 2 5			1 (6 5 4 5 2 6 6 5 6 6 6 6 6 6 6 6 6 6 6 6 6 6 6	6 6 6 6	3	4 1 2	4 3 2 4 1 3	32.2 31.1 32.7	6	10.857
	445555555555	6933088888888888888888888888888888888888	4 3 1 9 1 1 5 1 7 1 9 1 1 7 1 7 1	2111 1122	1	. 2	2 8 3 2 3 0 1 8 3 8		:	5	2 3 3 3 3 3 3 3 4 5 5	8 20 8 8 8 27	1	2115	46.2 51.0 41.0 43.0 35.0 9 32.1	0 5 7 0 0 5	1 2,416 1 1 2,20 1 1 1,915 1 1 0,556 1 1 0,562 1 1 0,562 1 1 0,563 9,9
	5 5 6 6 6 6 6 6 6 6	5 5 8 9 9 9 9 9 9 9 9 9 9 9 9 9 9 9 9 9	1 4 5 5 1 1 5 7 7 8 5 7	1 1 5 1 6 1 6 1 6 1 6 1 6 1 6 1 6 1 6 1	5 5 5		5 6 2 6 1 9	5 2 5 5 7		2	6 2 9 1 7	6 5 8 7	2	1	6 25.5 5 26.8	0 0 0 5	5 8.300 7 7.142 1 3 6.166

Table 3.—CHARACTERISTICS OF HOUSING FOR CENSUS TRACTS, BY BLOCKS: 1950—Con.

		A	ll dwelling ar	units by o	cupancy		by co	welling u ndition a ing facil	ınd	Oce	cupied dwel	ling un	its		ct monthly rent ¹	Value ² of or unit st	ne-dwelling- ructures
Census tract	Block	Total	Owner occupied	Renter occupied	Vacant non- seasonal not dilap.,	Other vacant and non- resident	Number reporting	No private bath or dilap.	No running water or dilap.	Total	Persons room Number reporting	1.51 or	Occupied by non- white	Number reporting	Average monthly rent (dollars)	Number reporting	Average value (dollars)
x - s	6 4 6 5	48 16	10	38	or sale	resident	43	2 2	diap.	48 16	41 16	more		35 12	26.54 27.25	3	8.833
X - 3 A	1234567890	36181729 37393324533	17 347 143 161 220 223 13	1423455152490		1 1	3741817193719 37193719 371937	1		36071729 3739332453	3748 2929 3714 4503	1 1 1 1 1		14151452460 222	28.1.5.5 37.1.8.5 37.7.7.7 37.7.7 40.8.5 40.3 40.3	4 9 10 9 4 5 18 15	7,750 9,111 9,155 9,005 11,000 10,944 9,625 9,000
	1234567890	8 0 4 8 7 5 3 1 1 9 2 2 7 9 2 5	31 26 31 4 1 3 7 4 8 46 12	47 210 409 27 125 133 131	1	111111111111111111111111111111111111111	798533099085	812 52	2	78 47 733 30 19 27 27 25	76 47 74 32 30 19 21 77 25	1 1 2	1	40999725005 131	41.00 47.047 35.44.09 30.9.20 334.560 349.5	5 18 13 5 3 1 4 20	11.400 11.861 6.923 7.300 9.333 10.500 7.925
	1245678901	6165 4630 49465 1	22 217 44 14 318 42 12	3964 1199 1167 11763 4			1656309486 6154634251	1		61556309 46309 4261	616566309 46309 48516			31339857694 11111	393.594 449.160 449.160 433.194 449.160 433.195 475	1 8 14 26 10 114 24 8	13312 10821 10480 96092 10092 9.507 8.295 6.912
	3 2 3 3 4 3 5 3 7	166 261 19	6 13 19 16	3 7 6			16 26 16			6 16 26 16	6 16 25 16 18	1		3 7 6	41.66 50.28 35.66	6 12 10 16	11166 9.816 10.600 9.481 8.375
	42 43 44 45	1 2 1 4 5 4 1 4	10 8 38 13	16			1 1 1 4 5 4 1 4			1 2 1 4 5 4 1 4	12 14 54 14			2 6 16	43.56 4712	2 4 1 2	8328 10700 8508
	4 7 8 9 0 4 5 5	17 29 6 15	14 17 5 8	1 2 1 7			17 29 6 15	1	1	17 29 6 15	17 29 6 15			1 1 1 7	65.33 52.72 42.85	12 8 5 2	9,208 8,825 8,580
X-38	1234567	100 51 68 96 10 28	32 14 31 42 7 8 20	676423 55318	88	1 1 1	100 51 68 96 10 27	2 1 2 13	2 1	9 9 5 0 6 5 9 4 1 0	99 50 65 94 10	1 2 4	1	6735 335 21	37.61 32.96 35.00 40.21	11 32 25 1	8.709 6.766 6.931 9.120
	8 9 10	33 42 44	\$ 6 \$ 0 \$ 0	13 22 18			3 3 4 2 4 4			28 33 42 44	27 33 42 44			13 22 17	57.50 46.38 42.90 58.35	11 10 13	11500 10050 10038
	11 12 13 14 15	27 10 17 12 9	17 9 14 8 6	1 0 1 3 4 3			27 10 17 12 9	1		27 10 17 12 9	27 10 17 12 9			10	47.30 43.33 55.00 51.66	9 8	9.488 12.437
	16 17 18 19 20	25 21 67 60	17 14 13 23	7 7 5 4 3 7		1	25 21 62 57	11		24 21 67 60	24 21 62 56	5		6 7 49 37	45.00 53.28 47.71 34.64	б 8	13.566 10.000 9,200
	123456780 2222222222	1 4 7 8 3 8 1 5 7 8 2 4	1456621355	22137595	1		1 4 7 8 3 8 1 5 7 7 8 4 4			1 4 7 8 37 15 78 8	1 4 7 8 3 7 1 5 7 7 8	1 1	i	2 2 2 3 7 5 9	47.18 50.00 36.35 45.20 44.55	21	10,714 12,625 13,000 11,666 10,520 11,095
	290 3123345 333333	35 41 27 23 17 10	15 22 11 12 8	179 155 2	1	1	35 41 27 23 17 10	1	1	32 41 26 23 17 10	31 40 26 23 17 8			19 18 16 15 1	50.68 40.66 43.00 40.73 57.60	1 2 1 5 1 5 5 5 5 5 5 5 5 5 5 5 5 5 5 5	9,500 10,291 11,200 11,542 12,500

Table 3.—CHARACTERISTICS OF HOUSING FOR CENSUS TRACTS, BY BLOCKS: 1950—Con.

		Al		units by oo	cupancy		by co	velling wandition a	ind	Occ	upied dwel	ling uni	ts		et monthly ent ¹	Value ² of o unit s	ne-dwellin g- tructures
Census	Block				Vacant non-	Other	piumo		No		Persons				Average		Average
tract	Dioca	Total	Owner occupied	Renter occupied	seasonal not dilap.,	vacant and non- resident	Number reporting	No private bath or dilap.	running water or dilap.	Total	Number reporting	1.51 or more	Occupied by non- white	Number reporting	monthly rent (dollars)	Number reporting	value (dollars)
X - 3B	36 37 38 39 40 41 43	7 429 401 6133	7 2435 15 27	1863 2363 15	8		7 42 46 39 61 32	1	1	7 4 9 4 9 3 6 3 8	6 42 48 37 61 32	1 2		16 26 23 35 14	38.37 37.88 37.65 41.65 31.07	7 17 5 3 10	11.000 10.647 9.100 9.333 9.150 8.600
	4 4 4 5 4 7	1 44 16 9	27 10 4	17 6 5			4 4 1 6 9	1.	1	4 4 1 6 9	4 4 1 6 9			17 6 5	47.94 40.83 28.40	1 4 3 1	13.607
	023456789 55555555555	7 0 12 24 33 42 32 24 26	533 1737 237 179 10	1787124 14152	1 1 1	1 1	702 243 430 324 267	1 2 1		701 243 413 314 25 16	7014293333356	2		17 77 10 22 14 15 16	4 5.3 5 6 9.8 8 5 4.1 4 4 0.5 0 4 1.2 7 3 6.0 0 3 3 2.6 4 6.7 5 3 0.5 0	3 3 1 0 1 6 3 0 1 5 5	11545 10800 13375 8283 6666 8450 8000 12400
	60 61 62	17 18 31	7 16	1 0 1 4		1 1	18	1		1 7 3 0	17 29	1		10 13	31.60 32.53	1 6	9.833
X — 4 A	1346789 10112	2641 8387 7281	5065039574	15133357817 15133332528	1 1 1	1	2641838738 26245337281	1 3		3218286381 2624533723	21117 21127 2863 3723 7231	1 1 1 1 1 1 1 1	2	15133566 15133356617	3 6 5 5 3 8 9 6 5 3 5 5 6 9 6 4 5 5 8 4 4 1 8 0 0 4 1 5 6 1 4 1 6 6 1 4 1 6 6 1 6 1 6 1 6 1 6 1	4 1 3 1	5.500 7.500
	14567111901123	45324668724 5355539224	2696397621 13631197621	41 363 27 43 17 6210 3	1		3124668723 5535539223	1		4535557724	431 533 556 3977 223	1 1 1		415388370103	41.78 40.77 33.95 41.60 36.55 34.00 35.03 34.23 41.70 53.66	4 8 9 14	8.000 7,312 9,444 8,428
	2 2 2 2 2 2 2 2 3 3 3 3 3 3 3 3 3 3 3 3	5 5 7 4 6 1 4 0 5 7 2 6 5 9 0 3 1 7	18 17 10 10 10 20 21 11	3 5 6 9 0 4 1 5 4 5 8 9 7	1 1 1	2	54 740 400 252 7658 916	15 9 15 1 6	11 3 15 1	55 73 60 40 24 72 65 59 311	72 65 59	1 1 1	-	3589 222 113 37 211	39.775 35.524 37.59 33.53.53 33.53.13 38.14	11 6 5 3 4 6	5.333
	3 4 3 5 3 6 3 7 3 8 3 9 4 0 4 1	49 16 33 20 16 18 151 45	15 6 4 14 12 25 25	3 4 9 2 8 6 4 1 3 1 2 5		1	4 9 1 5 3 3 2 0 1 6 1 4 3 5 4	6		49 15 32 20 16 180 45 61	15 32 20 16 18 144 42		1 3 1	19 27	4 3.8 8 5 6.2 5 6 2.5 0 4 1.3 0 3 6.7 0 6 0.0 0 5 2.6 2	3 3 3 3 3 3 3 3 3 3 3 3 3 3 3 3 3 3 3	10.500 10.333 9.708 13.562 6.857 9.291 11.300
	4243	6 1 3 7 1 6	21	16			3 7 1 6	2		37 16 16	37		1	15 6 3	5 8.6 3 8.3	5 4	9.875
	4 5 4 6		12	2 0		1	15		,	3 2	3 2		-	19			7 10.571
X - 4 B	12 34 5 6 7 8 10	125 66 28 89 112	4 7 4 7 4 7 5 6 6 6 6 6 6 6 6 6 6 6 6 6 6 6 6 6 6	7	7 13 11 15 15 15 15 15 15 15 15 15 15 15 15	-	765 1282 1688 1778 1778		. 1	76 123 82 125 66 81 117 10	1 2 4 8 1 1 2 3 6 6 6 8 8 6 8 6 8 6 8 6 8 6 8 6 8 6 8	5 7 3 3 5 7 3 3 3	1	4 3 7 8 4 7 7 6 4 4 9 6 5 6 5 6 5 6 5 6 5 6 5 6 5 6 6 5 6	3 4.0 4 2.9 3 4.7 3 3.4 4 1.5 3 3 7.6 3 4 1.8 3 8.9	3 1 1 1 2 2 3 1 5 1 0 3 6	8.571 10.800 1 9.904 7.269
	1 1 1 1 2 1 3 1 4 1 1 5 1 1 6 1 7 1 6	4 (3 (3 (5 (1 3 (4 (1)	0 1 2 2 1 1 2 5 5 1 1 5 5 1 1	9 2 1 1 2 5 5 2 8 1 9 2 4 4	1 3 3 5 1 7		4 (3 5 1 3 4 1 1 1 1 1 1 1 1 1 1 1 1 1 1 1 1 1		2	3 3 5 1 3 4 1 1	0 4 6 9 3 3 1 3 1 3 4 2 1 1	9 1 3 5		2012	7 51.0 3 39.6 6 44.0 9 37.1	5 0 0 5 2	0 13,400

HOUSING-BLOCK STATISTICS

Table 3.-CHARACTERISTICS OF HOUSING FOR CENSUS TRACTS, BY BLOCKS: 1950-Con.

		A	ll dwelling ar	units by o	ccupancy		by co	welling undition a	nd	Oc	cupied dwel	lling un	its		et monthly	Value ² of or unit st	ne-dwelling ructures
Census tract	Block	Total	Owner occupied	Renter occupied	Vacant non- seasonal not dilap., for rent or sale	Other vacant and non- resident	Number reporting	No private bath or dilap.	No running water or dilap.	Total	Persons room Number reporting		Occupied by non- white	Number reporting	Average monthly rent (dollars)	Number reporting	Average value (dollars)
X ÷ 48	1901223	43 53 35 29 22	29 234 218 115	14 30 110 7		1	93598 35388		,	45558255	4553882 22	-		12 30 11 10	49.33 51.72 51.72 52.20 48.00	14 14 10	12,964 12,642 13,650 14,428
	24 25 26 27	7 3 47 83	15 3 22 50	25 32	1	4	29 22 73 48 3			3 47 82	2 2 3 4 7 8 2			24 31	51.08 49.22	3 3 5 2 2	14.83 16.66 13.40 13.68
X ~ 5 A	12346789	2 41 47 3 321 60	5 5 3 1 11	36 42 317 49 53	3		41 47 3 297 60	1	1	41 47 318 60	41 47 311 60	9	12	36 42 304 47	32.30 37.69 26.89 51.17	2	
	8 9 10 12	69 99 3 100	16 37 29	53 62 1 71		2	6 9 9 9 2 9 9			69 99 1 100	69 99 1 99	1		52 62 1 69	48.09 50.98 43.92	1	
	34556789012 11111222	3819 497 222 281 2561 24	20 25 11 11 13 18 10 18 20	157 157 151 151 151 131 141	1 1	1 1	38197 4899 4899 5614	2 1 1 2 1	1	3808468 2487217714	3086720713	1	1	18 517 45 15 15 15 17 04 4	1316 641773 5433 533 533 537 55 55 55 55 55 55 55 55 55 55 55 55 55	83248463	5.506 5.506 6.81: 7.000 7.166 7.000
	3456789012 2222223333	48829 665534 552998 48	16 17 18 22 10 7 6 8 4 2	3547486154 242324	1 2	1	488280551898 4898	1 1 1	1 1	47729452996 45353324	477665305519996	1	1	3 4 4 4 7 1 8 6 9 9 5 4	39.7.8.1.5.0.8.5.6 449.7.1.5.0.8.5.6 445.5.5.5.5.5.5.5.5.5.5.5.5.5.5.5.5.5.5	1 4 8 6	7.00 8.31 7.91
	3345678901 44	37 37 37 103 18 18 98 35	5150 150 1222 224	31613 68217801 6631	1 1		367 3762 1022 18 91 80 35	12	12	377632 1022 1902 835	3773128 9219 983	1 1 1 1		318 348 700 1660 3	7.7.19 71.8.9.25 41.25.26 40.4.35 400.4 506	1	
X - 5 B	1234567890	29 61 764 531 1300 330	89905 2205 2131 161	3317468968 33343193388	1 1 1		39 61 76 54 127 530 30	122131	1 1 3 1	367541 3675330029	39964975229 14329	1 1 1		975545769 224519522	309.7.4 309.5.0.7 4379.5.0.7 460.9.9 403.3 45.3	2 11 11 8 7 3	7.68 6.63 6.43 6.71 4.10
	123 144 155 167 189 221	6 52 55 77 94 48 23 77 73 61	15 44 14 29 18 12 160 20	57835011931 15635011931		3	6 51 205 77 94 48 23 77 73 60	8	7	6227 5027 9483 7753 61	61 199 77 94 483 775 721	1 1 1	1	5662381830 156621554	00059209885 0213409120 449300435 449330435	13 547 23 33	6,83 7,20 6,12 7,42 7,83 7,90
	22 23 24	33 35 25	13 12 6	20 23 19			33 35 25		-	33 35 25	3 3 3 5 2 5	1		19 23 18	37.05 39.34 32.44	1 2	
X - 5 C	1234567890 10	2197 1798 1746 146	53 33 22 110 8 185	1 6 6 4 6 5 1 6 6 6 5 3 1 4 1	1 1 1	2	2 97 98365516 1972146	1 1 9 3	1 1 8	2 1 9 7 9 7 1 1 4 1 6 6 6 6 6 6 6 6 6 6 6 6 6 6 6 6	2 1 9 7 9 7 0 6 4 4 1 6 6 4 4 1 6 6 6 6 6 6 6 6 6 6 6	111111111111111111111111111111111111111		1 6 6 4 6 5 0 6 6 6 3 1 2 4 1	331636769 9.8.8.6.7.1.3.3.6.0 8519758977583.6.0 43397588.7	1 128657	9,1 8 7,0 8,1 0 9,5 7

Table 3.—CHARACTERISTICS OF HOUSING FOR CENSUS TRACTS, BY BLOCKS: 1950—Con.

	1:		l dwelling				All dv	velling un	its nd		upied dwel	ling uni	ts		et monthly		e-dwelling- uctures
Census tract	Block	Total	Owner occupied	Renter occupied	Vacant non- seasonal not dilap., for rent or sale	and non-	Number reporting	No private bath or dilap.	No running water or dilap.	Total	Persons room Number reporting		Occupied by non- white		Average monthly rent (dollars)	Number reporting	Average value (dollars)
X – 5 C	1234567890	10033589 415895580 1176885	21588 326281 110	743562754420	1 1 1	1	00335895580 1641517625	33334	1	1053348935570 11517625	1 0 3 3 3 4 4 8 9 1 5 5 6 0 0 2 5 5	3 2 1 1 1	1	77557 7357 735444 3140	7 8 2 3 3 6 5 3 5 7 4 5 3 5 3 5 3 5 3 5 3 5 3 5 3 5 3 5 3 5	5318856291 21191	6.000 7.333 7.000 7.375 7.440 9.031 9.208 8.755
-	22345678	3 5 7 4 3 9 5 5 5 2 4 4	1772718829 15528	28065966	1	1	3157439 5559244			39 15 87 54 53 58 21 44	3556333814 55524	1	1	2 8 8 8 6 5 5 2 5 3 6 6 1	38.72 44.75 35.41 38.25 50.32 44.71 47.00 61.50	4 6 7 8 0 8 1 8 1 2	7.375 7.583 4.728 6.687 8.760 5.487 4.080 11.416
X 6 A	234556789 1011	463 818 818 488 11862 33	8517 227 31689	345940160 446044 87544	3		41 78 818 48 48 118 523	1122	1 12 2	46 70 80 81 48 48 1186 72 33	46 69 78 80 48 48 1186 70			3458915804 345804	4 5 2 6 6 8 8 2 9 4 4 5 2 9 4 4 4 5 5 4 4 5 5 4 4 5 5 5 6 6 6 6 6 6	1 1	
	1234156 1156 117890 1201	75 80 54 41 63 19 108 434 166	1282487029 1429	59 59 59 17 20 15 67 15		2	4 1 6 3 1 9	1	1	7 4 8 0 5 2 4 1 6 3 9 1 0 7 4 3 3 4 1 6 6	52 41 63 19 107 43		1.	552975 2075 2075 2141 137	45.1 6 61.6:	1 3 2 1 4 1 5 3 4 1 1 7	8.666 10.535 12.933 10.666 22.750 14.428
	22 23 24 25 26	106 92 64 28	28 31 16 10 8	7 8 6 1 4 8 1 8			101 89 63 28 18	1	3	106 98 64 28 13	92 63 28		1	7 6 5 9 4 7 1 8 1 1	43.4 41.8 43.5 40.4 44.6	5 4 5 2 5 2 4	11.625
	28 31 32 33	9 1	24	. 69)	1	73 91 98	.	1	7 3 9 0 9 8) 90)	1 2	1 68 1 83	3 43.4 50.0	4 3 9 1	8166
	3 5 6 7 8 9 0 1 1 8 9 0 1	4 3 2 6 3 4 3	1 1 6 2 2 3 1 4 3 1 7 1 7 1 7 1 7 1 7 1 7 1 7 1 7 1 7 1	3 1 1 3 1 3 1 3 1 3 1 3 1 3 1 3 1 3 1 3	1 7 9 1 1 3 3 3 3 3 3 3 3	2	9 1 4 1 3 8 6 1 3 6 4 8 5 6	7 3 1		4 6 3 8 6 3 4 3	1 40 1 31 2 61 3 61 5 41 8 3	0 3 2 1 0 5 8 5	1	1 59	52.5.8 56.8 54.0 51.9 57.3.4 44.7 25.4	5 8 0 3 8 2 8 3	13.500
	4 4 5	3 3	4 1: 7 1:	2 2	3		1 3	4 2			6 3	4 6 3	2	2 2	4 36.6	2 2	9,944
	4 4 4 5 5 5 5 5 5	7 3 3 7 7 7 L 11	5 6 9 1 3 9 3 3	4 3 3 6 0 4 5 8	1 3 4	-		5 5 2 9	7	3 7 7 11 6	5 6 3 9 7 3 7 9 11	5 6 9 2 8	2 1	3 6 4 8 4	1 39.8 1 52.6 3 57.4	6 1	7125
X - 6		6 13 7 8 1 9 1	9 1 4 1 5 1 4 3 3 5	9 1 2 2 5 3 4 7 4 0 0	0 2 3 8		1 77 13 112	9 4 5 3 1 7 8 7		1 7 1 3 1 1 1 1 1 1	9 2 4 1 5 1 7 3 1 3 7 8 1	3945317852	æ	3 7	60 54:3 48:3 47:3 8 47:3 8 48:3 39:3 87:3 34:3 34:3 34:3	331 1600 377 7181	13.916 13.187 13.2000 12.000 7 13.000 7 13.000 12.000 11.000 10.000
	111111111111111111111111111111111111111	2 4 3 5 7		7 2 4 1 5 2 3 1	6 2 2 7 3			3 4 2 2 2 3 4		3	6 3	3 4 2 2 3 4			37. 20 43. 49. 3 28.	3004 2	1 8 8.81 2 0 1 0.35 0 3 1 0.00 0

HOUSING-BLOCK STATISTICS

Table 3.—CHARACTERISTICS OF HOUSING FOR CENSUS TRACTS, BY BLOCKS: 1950—Con.

		A	ll dwelling ar	units by o	cupancy		by co	welling undition a	.nd	Oce	cupied dwe	lling un	its		et monthly ent ^t	Value ² of o	ne-dwelling- tructures
Census tract	Block	Total	Owner occupied	Renter occupied	Vacant non- seasonal not dilap., for rent or sale	Other vacant and non- resident	Number reporting	No private bath or dilap.	No running water or dilap.	Total	Persons roor Number reporting		Occupied by non- white	Number reporting	Average monthly rent (dollars)	Number reporting	Average value (dollars)
X - 68	8901234567 1122222222	141294042 163133212		163132212	1	1.	163133818			4129493249 165132212	4129498249	1		1631333212 1631333212	4869506585 4854344355 48710344355 5585 491184 491444		
	89901234567 22355555555	21423 423 1213	1 12643 136907	21332848224	1 1	1 22 21	21448385333 1213	1 4 2	4 2	25658227 44121 12131	2465 4465 2327 14121 31			24652949224 1512 1 2	51.00 50.06 40.42 351.6 33.47 40.66 40.63 44.16	6 6 8 1 3 8	8.500 8.333 9.500 7.666 17.125
	3434567890	4125712236	1 5 5	2	3 2		5 7 3 15			5 7	5 7			3 2 3	44.66 53.66	10	8.500 9.200 9.590
	5555555556666	20 27 11 83 14 32	17 4 9 7 2	3 2 1 1 2 1			20 7 11 8 3			20 7 11 8 3 4 3	20 7 11 8 3	1 1		3 3 1 1 1 2 1	31.66 30.33	15 28 4 1	10.566 8.775 8.000
	6657 6657 7777 775	10 11 14 7 46 24	3 4 3 6 2	7 13 1			1 0 4 7 4 6	1 4	1	10 4 7 4 6	10 3 7 4 6			7 1 2 1	39.42	2 1 1 3	3.160
	767789018234888886	60 19 28 27 469 334	331 11 157 1252 14	368 18 5184 2130	1	11	60 18 87 469 354	2 2 1 2	1.2	69 19 86 45 49 35	698 218659 24495			1 27 8 5 1 8 3 2 0 1 2 0	42.41 50.75 48.45 44.75 44.95 591	65 29654 ₅	7,333 7,300 11,880 10,560 15,140 8,800
	87899913 89913999999999999	7 4 2 8 6 2 3 9 1 7 5 2 1 7	11 53 17 25 6	62 13 3 1 30 16 11	1	1 2	7 4 1 8 6 3 5 9 2 1 1 7	1 1 1 3 2 6 8 6	1 113 2686	34 73 186 27 21 17	34 73 18 6 2 57 21 17	2	1	61 13 3 27 16 11	41.40 47.62 34.00 36.66 37.44 35.87 34.72	5 4 5 1 8	9.500 6.400 9.18
	9 0 0 1 1 1 0 0 0 7 1 1 0 0 0 7 1 1 0 0 9 1 1 0 0 9	2 65566210271	10 3578 458 15 12 12 12	1 4 3 1 8 8 8 6 7 6 9 5 9 5 9	1	2	24 6756668982 923713	2222	1	2 4 655642 66892 23131	2 665642 9261 13131			14 16867 6959	37.35 40.70 43.63 441.91 39.88.66 46.66 40.22	4	7.75 10.53 8.92 9.16 10.50 8.60 6.90 9.64 8.65
X - 6 C	1 2 3 4 5	5 4 4 1 4 1 2 6 6	23 1 13 4 28	31 3 1 8 38		1	5 4 1 4 1 2 6 6		4 .	5 4 1 4 1 2 6 6	5 3 4 1 4 1 0 6 5			3 1 3 1 8 3 7	38.32 40.33 32.37 34.05	10 1 13	8.54 11.23 8.50 8.37

Table 3.—CHARACTERISTICS OF HOUSING FOR CENSUS TRACTS, BY BLOCKS: 1950—Con.

		A	ll dwelling an	units by o	ccupancy		by co	welling undition a	ind	Oce	upied dwe	lling uni	ts		et monthly		ne-dwelling- tructures
Census	Block				Vacant non-	Other	pium	No No	No		Persons				Average		
tract		Total	Owner occupied	Renter occupied	seasonal not dilap., for rent or sale	vacant and non- resident	Number reporting	private bath or dilap.	running water or dilap.	Total	Number reporting	1.51 or more	Occupied by non- white	Number reporting	monthly rent (dollars)	Number reporting	Average value (dollars)
X - 6 C	6789012345 111111	11711166715 5154322415	7164246696 31332214 3	13 21 69 20 10 28	1	1	11150166715 5154322415	3 1	3	51570166714 522415	01781561112 5143322415	1		12 20 82 10 11 28	46.33 49.50 49.16 39.25 50.60	26113689 112689 1198382	14.1830 14.1830 12.3606 14.968 15.9508 15.750
	16 17 189 201 223 245	87117859276	5 24 10 22 162 114 9	3 147 176 2342 193 14	1 1	1 2	8714 8714 855 85377 26	3 2113	1 3 1	8717858173 25332	8715858173 25332	1		3 177 175 2389 1214	36.3.5.60 40.5.7.80 40.5.7.80 40.5.7.80 52.4.7.80 20.5.7.80	3 17. 7 4 1 1 6 4 9 5	6.000 11.588 11.000 10.375 6.833 8.600 7.444 6.100
	2.67 2.89 2.90 3.31 3.33	483 486 4863 1863	21 28 20 51 53 8	255355834	4		4 8 7 2 4 8 6 3 1 3 1 2	1 4		44 73 43 6 13 12	44 72 48 63 13 12	3 2		65235714	27.42 25.86 33.266 37.4 37.4 49.50	18 13 13 4 1	4.416 6.730 14.846 11.550
	34	24		24			24			24	24	1		2 4 4 3	49.58 50.41		9,130
	36 37 38 39	17 58 18 19	6 5 9	17 52 13 9		1	17 58 18 19	5 1	5	17 58 18 18	17 58 17 18	1		17 52 13 8	5276 5057 2576 2850	2 2 7	6,285
Y-1	4567901241 11241	9 18 3 21 24 14 86 46 7	27 872604 222	7 133 136 100 623	1 2		9 18 3 20 24 14 85 46 7	55 842612 112	82 81 388	9831326667	9830323335 1845	1 1 4		713361033	26.47 27.37 27.59.3 27.59.3 28.89.3 28.89.46 29.46	4 31 933	5.1.2.5 4.6.6.6 5.8.3.3 6.1.6.6 10.3.3.3
	15 16 17 18 19 20	26 8800 301 22	32 14 18	15 4 56 16 12			26 4 88 30 30	3 19 13 11	1 16 13 11	26 88 30 30	26 88 30 30	3		13 56 16 11	30.23 26.66 33.78 29.37 34.18	7 4 10	4,785 6,375 7,500
	21 23 24 25 26	22 15 40 61 64	11 8 13 14 11	11 26 47 50	1 1	3	19 15 40 61 61	6 3 1 26 36	3 1 3	22 15 39 61 61	21 159 60	1 3 2		1 0 7 27 47 48	34.50 39.71 38.44 24.57 23.58	2	9,333 7,125
	28901234	2164691331 541533	64 192 26 111 15	14 23 23 23 23 23 23 26	1 1 1		235469121	3 13 2 1 7 4	7 1	20 35 54 45 50 33	20 35 45 45 50 33 31	1 1 1	1	15 21 34 23 13 40 22 16	41.06 31.90 34.64 37.69 33.46 35.46 34.68	2 1 3 1 2 9	9.666
	35 36 37 38 39 40	32 16 32 16 32 29	117 128 9	9 9 20 8 22 18		1	20 16 31 16 32 29	1 1 1	1,	30 16 31 31 29	20 16 29 16 29	1		9 9 20 7 21 18	45.55 35.66 33.65 29.14 26.80 29.00	5 1	6.700
	41 42 43 44 45 46	7 69 3 19 31 10	25 1 11 10 3	43 2 8 21 7		1	7 69 3 19 31 10	5 2 3	1	7 68 .3 19 31	7 68 3 19 31 10	1		42 2 7 21 7	3616 3026 26.57 34.09 25.42	3 2	6.666
* .	4 4 8 2 3 4 4 5 5 5 5 5 5 5 5 5 5 5 5 5 5 5 5 5	13 109 15 34 41 32 7	67 17 13 14 11 12	9 9 17 16 8 8		1 1 1	13 106 15 33 40 32 7	12 59 12 14 14 13 3	27 9 10 13 14 3	12 108 14 34 41 32 10	12 107 14 33 402 7	1 1 1 4		8 9 9 0 5 1 6 7 2 2 2 7	27232150 22128035 22128035 2325 2335 255	2 1 1 4 0 8	8.250
Y-2	2	8 4	1	8 0	1	s	8 4			81	81	1	. 1	8 1	36.27	7	

Table 3.—CHARACTERISTICS OF HOUSING FOR CENSUS TRACTS, BY BLOCKS: 1950—Con.

		A.	ll dwelling ar	units by o	cupancy		by co	welling u ndition a ing facil	ınd	Oce	cupied dwe	lling un	its		ct monthly rent ¹	Value of o	one-dwelling structures
Census tract	Block	Total	Owner occupied	Renter occupied	Vacant non- seasonal not dilap., for rent or sale	Other vacant and non- resident	Number reporting	No private bath or dilap.	No running water or dilap.	Total	Persons room Number reporting		Occupied by non- white	Number reporting	Average monthly rent (dollars)	Number reporting	Average value (dollars)
S-Y	34567890 10	16 13 24 23 17 99 2	6735256	10 6 20 18 14 4	1	1	16343799 19	21127	1	163333699 19	11333699 19	1 2		10 20 18 14 12	23.40 28.66 25.00 25.00 21.14 40.00 33.00	5615 1	5,70 4,33 4,40
	11 11112222	60 20 96 21 33 33 33 33	307 544 114 114 115 113	2 4 2 7 9 4 4 1 5 0 2 2 2 2 2 2 2 2 2 2 2 2 2 2 2 2 2 2	1		79 961138693 2233333	5	-	90 96138693 2233333	50 96138593 223333333333333333333333333333333333	1 1	7 6 3 2 1	83 30794130 8288	25.66 46.00 55.025 46.550 55.025	235 5 9 10 13 2	7.05 5.68 5.90 7.22 8.19
	45 6789012545 22 2223555555	49 42372809 42372675	23 402742966 11112 1	15 371870943 5643	1 2		49 774512899 42372665	36 &88881 96	1 2 2 4 1 9 4	398 7735 4235 7286 75	38 7735128990 42372666	2 1 1 1	4 1 1	15 37286094 14256	417 683,46,588,3 4077,7 437 683,46,58,8 438,677,7	17 312541	6.5.4 7.7.5 6.8.3 6.4.0 8.0.0
	3 6701236789 444444444444444444444444444444444444	1 88758442728 132728	1 97296325	5 9 1 3 5 2 2 1 0 2 2 7 2 3 7	1	1	5 1 633142718 3 1 2 3	3 6 4 7 1 3 2 1	3 6 7 13 21	5 1 8854842728 63313123	5 1 6354842728	1 34 2 1 21	11 6	4 91116210216 52313123	28 3 4 4 3 4 3 4 5 2 4 5 2 6 6 4 4 8 8 2 5 3 2 6 6 6 4 4 8 5 5 6 6 6 4 8 5 4 6 6 6 4 8 5 6 6 6 6 6 6 6 6 6 6 6 6 6 6 6 6 6 6	6 7 6 7 1	7.66 7.08 6.42 6.78 4.42
	0103456789 555555555555	8 4 1 1 1 3 3 7 9 5 5 5 5 5 5 5 6 5 6 6 7 9 9 5 6 5 6 6 7 9 9 5 6 5 6 6 7 9 9 5 6 7 6 7 6 7 6 7 6 7 6 7 6 7 6 7 6 7 6	3159334851 122 111	67 18 5 7 23 126 77 44 4	1 1 5	1	8 4 1 1 6 6 1 9 3 0 5 1 7 8 5 5	13 11 9 5 1 4	9 10 5 1	8 9 9 1 1 6 6 9 9 1 1 3 3 3 4 4 5 9 5	8 3 9 0 6 6 5 1 3 3 4 4 5 4 5 5	4 1 6 1	1 1	65 185 730 1202 676 404	25597 3.0597 4.0250 5.500 4.500 4.500 4.500 4.500 4.500 4.500 4.500 4.700 7.200 7.200	1454116623	8.50 7,92 7,70 912 818 10,91 9.80
7. 10 day	60 61	106 110	6 12	99 94		1 4	106 107	13 8	1 2	105 106	103	7 5	1	98 87	5210 59.59	1 2	
Y - 3 A	1234567890	452961147 • 641115716	11 3422921	41 44 60 141 1107 141 48 85	2 121		4442 1445 11157 1157 186			425 450 1415 1105 1105 1105 1105 1105	34499 4499 111057 115 115	124	1 1 1	40 432 422 1119 1388 84	2088203222 6448.003.52227 5514.44	7 6 1	9,428
the second control of	1234567890	19542941996 21 14252 14132	22 26 13 7 7 5 1 4 1	19646991224 178237848554	11	2 151 1	22442919046	16 42	1 1 3	2190 428 178 178 138 135 25 25	21 54378255 131325 21 3133	1 14 4 6 2 20	2 1	9368084602 8632369152 1313	5 4 5 9 6 6 5 9 9 6 6 7 8 6 5 9 9 6 6 7 8 6 8 8 7 8 6 8 1 1 0 0 6 1 1 0 0 6 1 1 0 0 0 0 0 0 0 0	1371	8.66
	1234567890 2222222222	858 1408 1029 1029 1393 1393 31	51 511 3 2	32 145 201 1017 90 129 30	1 1 1 4 1 2	1 2 1 3	8 1440 108 1028 1357 31	1 3 1 3	3 3	83557 1028 1029 1390 1390 1390	82 197 107 107 8395 1396	2 31 7 3 12 15		39 194 194 1046 8115 310	630498272 656998272 55468930139 450339 4482 4483	3	1400
	3 1 3 2	123 94	4	117 87	3	ន	107 92	1	1	121	105 88			99	61.56 56.37	2	

Table 3.—CHARACTERISTICS OF HOUSING FOR CENSUS TRACTS, BY BLOCKS: 1950—Con.

**********		ADIC 5	ll dwelling				All dy	welling undition a	nits ind		cupied dwel				ct monthly		ne-dwelling -
Census	Block				Vacant non-	Other	piumo		No		Persons				Average		
tract		Total	Owner occupied	Renter occupied	seasonal not dilap., for rent or sale	vacant and non-	Number reporting	No private bath or dilap.	running water or dilap.	Total	Number reporting	1.51 or more	Occupied by non- white	Number reporting	monthly rent (dollars)	Number reporting	Average value (dollars)
Y-3A	334 355 367 380	199 47 248 61 38	8 127 11 116	188 339 608 260	2 2	1	1997 247 247 398	3	2	196 47 246 61 39	575197222 944632154	1		1 855 8 5 5 9 6 6 6	44931 44931 57933 4953 655	4	12125
	4 0 4 1 4 2 4 3	12 52 42 8	2232	30 39 6			12 52 42 8			27 12 52 42 8	12 52 42 8		ı	28 37 6	51.60 62.35 58.83 62.50 58.47	2 3 1 4	10.666 9.500
	-	119	5	114	ļ		119		·	119	119			111	56.47	4	9,500
Y-38	1234567890	3161414987 2413112 33	3 9 7 12 11 7 2 5 4 17	20 3 9 1 9 2 4 1 2 3 4 3 4 2 0	1	1	3961414981 112981	13 23 37 27 27 2	7 27 2	2406131149887 33	2376133144985	1 1 4		20 29 19 10 40 433	33.45 42.48 37.62 38.42 36.25 36.22 27.22 27.21	1 5 2 7 8 4 6 4 2 1 2	5.460 10.714 8.125 10.125 9.666 8.875 6.833
	11 12 13 14 15 16 11 19 20	72237938761 11	2212752126	7 6 9 2 1 1 5 1 2 8 6 6 4 5	1		7913 227918 761	3 1 2	1 1 2	78137938761	78137938761 1118761	2	1	7 111 111 7 111	34.4.4.6 374.4.1.6 374.3.8.6.0 375.8.6.0 42.6.0	82354	9.500 6.000 6.166 10.500
	1234567890 222222222	22155149 2249083	3166117666 11112 21	84 19 19 10 13 21 12 7	1 1		22665149083	2 1		15555148083	2213224132	1	1	8509050497	41831450 4131460 4131460 4887 478385 478385 558	5 125308 1 28	9,400 11,500 9,000 8,720 8,000
	3234567890	7199190731883	22 10 17 17 12 17 17 16	46 179 879 436 339 775 16	1 4 1		71 29 18 867 357 207 98 21	3 2	1	8990651488 62196539 2 32	69876007480 30902	1 1 15 10 1	1 1	49 148 848 3201 2755 16	50.0.2 50.0.2	353 19 3	9,333 7,400 9,666 10,500 6,666 15,000
	41 42 43 44 45	47 20 21 45	13 10 10	33 10 11 40	1	2	47 20 21 44	18	7	4 6 2 0 2 1 4 2	4 6 2 0 2 1 4 2	1 1		3 3 9 1 1 4 0	48.60 48.66 45.45 30.12	1 1 5 4	13272 14200 9625
	47 48 49 50 51	18 32 36 9	10 14 2 27	18 22 22 7 54			18 32 36 9			18 32 36 9	18 32 36 9	2 2 1 4		18 21 21 7 54	36.55 35.90 38.80 35.28 29.14	8 6 1 13	6,937 7,916 5,661
	5 2 5 3	121	8	110	3		120			118	116	5		109	70.09	5	9.560
Y - 4	123456678910	929221690 412221690 445	69873041158 113128	33112 112 1127 157	3 1	1	929221690 412221690 445	2 2		9299116805	9299116895	1	1 1 2	32129111746	38391 335,91 336,83 36,83 434,00 392,464,4 464,4 41.62	17 2 2 2 1 23 9	10250 6617 7695 9888 11388 10307
	11234 1145 117 1190	4916104 3104 51533	24999843798 2222	24722 8742 2321	1 2	1	49146104 3104 51523	10		491610 4941434 5654	49400411420 5654	3	. 1	2507 1722 28733 233	45.56 38.105 42.05 40.08 41.45 42.50 41.67 44.34 43.92	26 14 2 4 4 4 4	9222 10307 12500 10750 112505 11000 8954

Table 3.—CHARACTERISTICS OF HOUSING FOR CENSUS TRACTS, BY BLOCKS: 1950—Con.

			-CAAF				All d	welling u	nits					<u> </u>	1950 — Co		one-dwelling-
				d tenure		Γ		ngition a ing facil		Ue	Persons		102		rent ¹	units	tructures
Census tract	Block	Total	Owner occupied	Renter occupied	Vacant non- seasonal not dilap., for rent or sale	Other vacant and non- resident	Number reporting	No private bath or dilap.	No running water or dilap.	Total	roor Number reporting	1.51 or more	Occupied by non- white	Number reporting	Average monthly rent (dollars)	Number reporting	Average value (doliars)
Y-4	1234567890 222222222	5126928091 1075	280442865545 411235421	0312742553 441 32553	1 22		51116918081 6582165075	2 1 1 6 9	1	51116928079 105079	511169 651821659 659769	4 2		0588748448 4441 38553	5072650245502455024465024483	615471110 1210 3	9.166 10.800 10.250 12.285 9.727 10.595 11,200
	33334567899 333333333333334	9320 4320 1237 231334	7305361321 1111	11015766913 1015766913	1 1	1 1	1340137234 1213132	1 1 6 1	1 1 6 1	134100227 1227 1334	13450927234 1123132	2		9014256913 16 2 21	8008 415129 463129 463250 4950 4965 4965 4965 4965 4965 4965 4965	525252145 1	7.566 10.066 13.333 9.842 12.000
	1254567890 444444445	1739 149 787 397 843 7493	44311220137 11240137	113755533256 1626254573	2 4 9 2 2 1	1 1	17398 1478 3774 878 844 842	2 1 4 2	1	157 140 766 375 878 878 43	157066753382 1473987884	2 1 7 9 1		16362533255 1 4573	689934 699734 6117092 6117092 6117092 6117094	25 257 11704	9.000 9.823 9.500 6.500
Y - 5 A	23	3 <u>1</u> 5	1 7 5	14			3 1 5	1	1	3 <u>1</u>	2 5 5	2		14	48.57	3 5	8,000 11,100
	45678901 11	100 100 37 84 20 20	487 25 401 20 10	53120 1420 110	1	1	102 29 37 80 41 20 20	9	8	101 30 36 82 41 20	9 4 2 9 3 6 8 0 2 0 2 0	3	1	5 141999	35.00 46.33 49.78 44.51 45.15 452.50	2533036 233036	5.012 7.434 7.000 103.666 9.833
	2345678012 11111111222	9241672146 32254614	44339377772	5817744464 2	1	1	91496611136 3215461136	1	1	92406711136 32254614	9240671126 325461146	1		5818645 1334 2444	0725748035 45977748035 4577332 55325 5532	15 9. 23 48	11.800 13.277 15.000 14.000
	3456789012 2222222355	7962 10562 7553319 45	352307 1148 1131 33	434189 24189 117 11	1	1 1111	78616419 1575334	1	1	7 108 56 71 55 33 30 48	77 105 715 553 330 48	3 1 1	,	4 6 2 3 3 3 5 1 9 1 7	42.50 32.53 41.50 42.00 34.72 41.31 47.83 40.82	12 63 1 18 14	9.250 7.516 10.000 9.875 9.071
	33 34 35 36	196 134 26 2	97 85 18	9 5 4 9 8	2	2	45 195 134 26	2	1	192 134 26	192 134 26	2	1	12 94 46 8	40.75 44.84 51.50 106.62	21 26 45 13	9,333 8,857 14,044 17,130
Y - 5 B	1234567890	2 0 7 4 5 5 6 7 8 5 9 1 6 1 1 2 3 2	72575 1506405 25575	1972 390 355 31207	2	23	2456359612 0851483143	2		4456567602 0851485143	934655760a 9851483143	46 5 RHH		1963 30421117 109042117	76663610 352330981 3527780980 40952 35233	7 2 3 6 1 1 1 3	5.814 9.000 5.500 4.727 5.700
	1234 1156 1160 1180	67 15 16 30 43 16 51 106	1 5 8 8 5 1 4 2 3 8 1 0 4 8	5 7 8 4 6 1 8 4 1 7 7 5 7	2	1	755902695 611 34149 10	1 3 1	1 1	7556901615 611 34150 1	67 146 169 290 1505	1		5 278469807 119807	555500765 5345735765 45735769 444	1 3 1 4 1 5 8	10.666 11.500 10.000 6.650

Table 3.—CHARACTERISTICS OF HOUSING FOR CENSUS TRACTS, BY BLOCKS: 1950—Con.

			ll dwelling				by co	velling ur ndition a ing facili	nd		upied dwell	ling uni	ts		et monthly		ne-dwelling- ructures
Census	Block				Vacant non-	Other	piumo		No		Persons room				Average		Average
tract	Block	Total	Owner occupied	Renter occupied	seasonal not dilap.,	vacant and non- resident	Number reporting	No private bath or dilap.	running water or dilap.	Total	Number reporting	1.51 or more	Occupied by non- white	Number reporting	monthly rent (dollars)	Number reporting	value (dollars)
Y = 5 B	1235678901	223369090544 336676388	1100333218510	1347 1477 4653 1653 177	1	1 2 3	22336665448 311382	4	4	22336665382 31666382	2447 3366633 3666338 27	1 3 1	1	124 117 117 4593 1693 177	5538949 55389381155 543862110 5508	123	9,500
	33456789	49 48 93 45 28 17 512	2551377383 11383	2 4 1 7 2 2 1 1 3 6 1 2 6	2 2	1	497158762 2151	1	1	49 48 93 45 28 17 209	498 482 4587 207 207	1 1	2	217214659	605003 55230004 50349 7003444 79286	8 29 7 16 26 2	9.687 9.793 9.571 13.500 12.893 13.403
	40 41 42 43 44 45	40 190 68 70 18 57	19 22 10 13 9 31	21 166 57 57 9 25	1	1	4 0 188 68 7 0 18 5 7			40 188 67 70 18 56	40 188 67 70 18 56		2		59.66 67.17 67.55 56.43	2 2 1	16.642
Y - 5 C	1234567 80 11	137 401 1101 10157 1637 8	61261 1261 1255	7683 20065 10015 10163 1003 1003 1003 1003 1003 1003 100		2 1	1 3 7 0 0 1 1 0 8 2 1 6 3 2 7 7	1	1	13709757 100752163 16378	1 7 0 9 6 5 6 2 7 7 7	1	1	7 65 2 5 2 4 3 1 6 0 3 3 3 3	6 0 2 0 2 8 0 2 7 0 0 4 4 8 4 8 4 9 5 5 4 8 8 9 1 3 5 6 3 5 5 6 3 5 5 6 6 3 5 5 6 6 3 5 6 6 6 7 5 6 6 6 7 6 6 7 6 6 7 6 6 7 6 7	1 2 3	12,266
	12345 1145 1167 1190 1190 21	19 75 11 14 1163 145 1467	17 4 4 9	98 38 141 7	1	1 1 1	127 75 11 145 1153 143 143 71	3 1 1 1 1	1 1	1 2 9 7 5 5 1 1 3 5 1 1 4 2 1 4 4 5 7 0	11 13 114 42 142 13		1	118 711 976 140 66	6684.45 588.45 6410.39 6558.75 558.07	5 5 6 8 8 4 2 5 5 5	20.625
	2345679012	183 80 17 165 134 274 163	8 9 13 1 7 3 6	1750 8 8 1493 12746 13746 132	1	2		3 1 1	3	163 67 138	17 158 134 239 159 66 138	1 1	5 7 6	1 74 8 8 148 132 225 1 53 1 125 1 45	55.8 53.3 50.6 55.8 53.4	1 0 9 4 7 1 8 4 5 0 0	10.700
	3 3 4 3 3 4 3 5 5 3 6 3 7 3 8 4 2 4 4 4	216 46 45 76 155 148 77 152	3 2 5 1 1 4 3 6 1 5	4 6 4 1 7 1 1 5 4 1 3 2 7 4 1 4 1 1 6 1	2 2	5 2	45 45 75 147 145 77 146	2 2 5 2	2 1 1	4 6 4 2 7 6 1 5 5 1 4 6 7 7 1 4 7 1 7 6	4 5 4 3 7 5 1 4 7 7 7 1 4 1 5 1 6 1		3	1 2 0 0 5 4 2 9 1 4 2 9 1 2 7 2 3 5 5 8 1 2 6 6 9 1 2	74599 78599 43129 55217 5607	1 0 4 4 1 1 8 7 5	17.312
	4 9 5 0 5 1	1 2	_														
Z — 1 A	12745	10 10 10 10 10 10 10 10 10 10 10 10 10 1	0	1 4 1 4 5 5 5 5 5 5 5 5 5 5 5 5 5 5 5 5	5 5 5 7 7	1	5 36 37 37 37 37 37 37 37 37 37 37 37 37 37	9 9 9 7 8 8 8 8		1 3 1	10 10 10 10 10 10 10 10 10 10 10 10 10 1	0 8 6 2 7 8 1	1		4 28.0	0 2 1 0 3 5 1	2 7 9.558 9.375 9.283
	111111111111111111111111111111111111111	1 1 3 3 4 2	6 12 7 2 6 1	2 4 1 1 5 5 1 1 1 1 1 1 1 1 1 1 1 1 1 1 1	4 4 1 1		1 2 2	2	2	1 1 3 2 2	3 1 5 3 6 2	5 6 2	2	1	1	25 9 1 70	4 10,500

HOUSING-BLOCK STATISTICS

Table 3.—CHARACTERISTICS OF HOUSING FOR CENSUS TRACTS, BY BLOCKS: 1950—Con.

		Al		units by o	cupancy	-	by co	velling un ndition a ing facili	nd	Occ	cupied dwel	ling uni	ts		et monthly	Value ² of or unit st	ne-dwelling- ructures
Census tract	Block	Total	Owner occupied	Renter occupied	Vacant non- seasonal not dilap., for rent or sale	Other vacant and non- resident	Number	No private bath or dilap.	No running water or dilap.	Total	Persons room Number reporting		Occupied by non- white	Number reporting	Average monthly rent (dollars)	unit at to the state of the sta	Average value (dollars)
Z — 1 A	789012345	6572200 25920044	4422588035 2328135	215732 16 118	1	1	6572200044 2591221	112 2	2	657210043 25912243	557 2100 431 25912 11	1		215732019 1019	28.40 38.17 33.25 28.50	18 21 11 2 2	8.250 9.000 81.27 9.400 8.500 11.125
	2 2225353534	2 9 1 5 6 6 4 1 1 2 1 5 8 3 3 3 3 3 3 3 3 3 3 3 3 3 3 3 3 3 3	11 62864111481221	1 2 3 4 8 2 10 1 2			2 96666411683 131 12133	5	2	2 96664111683 12133	2 96666411683 131 12133	1		12 3 4 7	35.50 36.66 36.75 43.28	362641112 211123	6.8 3 3 3 8 8 5 8 6 5 8 6 5 8 6 5 8 6 5 8 6 5 8 6 5 8 6 6 6 6
	123456890 44444455	50 42 19 17 8 34 35	28 4 9 1 16 3 16 25	21 94 25 18		1 1 1	4 4 97 8 8 4 4 5 1 3 3 3 5 1	2 2		4 9 4 1 8 1 6 8 8 3 4 5 3 5 6	4 9 4 1 8 1 1 8 8 3 5 5 5 5 5 5 6 6 6 6 6 6 6 6 6 6 6 6 6	2		2 9425807	39.66 34.00 34.50 40.20 41.55 39.00	4 2 9 4 3 20	8.50 9.00 8.66 7.50 9.00 9.40
	5 55555555566	28 15582268668 21168	15 1941 192 153 1066	13 12190 1056 1	1	1	2 31582 67668 2 3231 211	5	1	28 315 328 125 166 7	8 05582 586667 2 1167	2		1 2 1 8 0 0 5 5 1	52.69 33.33 33.72 37.77 38.30 47.30 31.00	10 7 10 12 9 8	7.88 9.35 7.64 8.60 10.00 9.30 7.62 8.33 7.16
	6666690 66667777777777777777777777777777	11601188 1215188 1815247	129 129 1466 127 118 31	5 4 4 6 5 5 2 6 4 7 6 1 1 6 1 7 6 1 1 1 1 1 1 1 1 1 1 1 1	2	1	17601 17601 1881 225 47	1 1		111 1730 111 8 181 225 47	1730188125 1225	1 3	3 2	5 4 4 6 5 2 6 4 7 1 6	27.60 30.27 331.00 48.33 39.25 52.25 44.56	105 8 159 12	8.00 9.68 6.58 10.30 10.00 9.19
	75	15	11	4			15			15				4	30.00	1	10.56
Z = 1 B	1234567890	3186227 227 11507 8	107 133 129 143 107 8	2 0 4 0 1 2 1 0 85 2		1 1				30 57 25 22 17 19 10 78	57 25 22 17 19 15 10	1		20 40 12 10 8 5	31.45 34.63 40.33 438.75 38.8	1 4 3 9 11 10 7	6.56 10.16 12.25 6.33 9.90 13.16 9.05 8.26 9.05
	11346789012	1 4 3 4 5 1 4 1 1 1 1 5 1 3 3 3 4 1 1 3 1 3 1 3 1 3 1 3 1 3 3 3 3	20 29 8 6 17		1		4330 230 411 2513 3513			2511213	3 2 4 5 0 1 4 1 1 2 4 1 5	:	1	1 2165783	50.00 377.00 35.60 38.37.28 32.87 42.70	17 12 5 4 0 1 13 11 7	1 3.56 8.23 1 0.56 6.3' 8.68
	2345 225 227 227 239 351 353	62 103 28 74 47 8 19	37 9 3 1 4 7 12	6 6 1 9 4 3 3 2 2 1 3 3 3 1 3 3 3 1 3 3 3 1 3 3 3 1 3 3 3 1 3 3 3 1 3	1		61 102 28 77 47 79 33 45	2		2 8 8 8 8 8 8 8 8 8 8 8 8 8 8 8 8 8 8 8	1 0 2 8 2 8 7 7 7 4 4 6 6 6 6 7 7 9 1 9 2 3 0 3 0 3 0 3 0 3 0 3 0 3 0 3 0 3 0 3			28 65 19 4 33 17 12 24	25.3 31.3 30.5 44.5	5 7 5 2 7 3 3 1 6 6 7 6	7.5 9.4 9.3
	3 3 3 4 3 5 3 6	26 25 36 21	16	1.9	1	<i>i</i>	2 2 6 2 4 3 4 1 9		L	2232	5 25	i	1	8 9 1 9	36.4	4 10	8.3 7.0

Table 3.—CHARACTERISTICS OF HOUSING FOR CENSUS TRACTS, BY BLOCKS: 1950—Con.

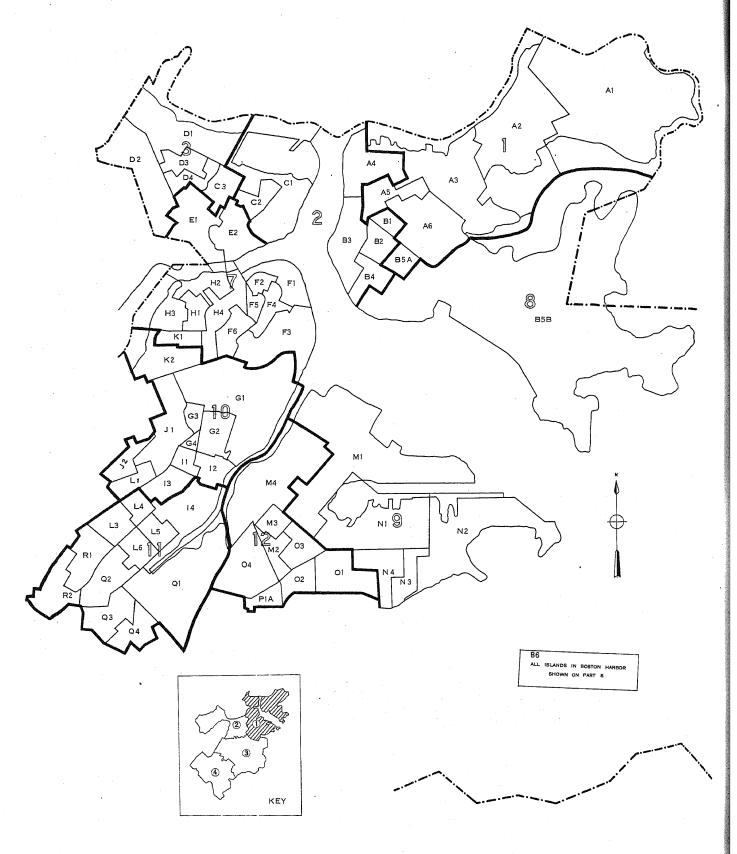
		AI AI	l dwelling				All dv	velling u	nits	CENSU	O IKA	C13,	ומ זמ	Г	1950 – Co	T	
			an	d tenure		·	by co	ndition a ing facili	nd	Occ	cupied dwel		its		ct monthly rent ¹		ne-dwelling- tructures
Census tract	Block	Total	Owner occupied	Renter occupied	Vacant non- seasonal not dilap., for rent or sale	and non-	Number reporting	No private bath or dilap.	No running water or dilap.	Total	Persons roon Number reporting		Occupied by non- white	Number reporting	Average monthly rent (dollars)	Number reporting	Average value (dollars)
Z - 1 B	3789901234458	38 37 19 317 317 317 341 422	18 20 14 16 20 12 12 8	2 0 7 5 8 5 3 1 1 8 2 8 4 1 4	1 1		38 36 18 30 37 38 41 22	1 1 2 1 16 8	1 8 5	387 1931 373 373 402	37 36 39 34 30 37 38 40 22	1		9658538394 11112221	3 5.4 2 3 3.5 0 3 4.8 0 3 9.8 6 4 0.8 6 3 6.6 9 3 7.0 0 3 3.5 2 2 7.7 2 3 3 3 3 5	9 13 9 6 4 14 7 9 1	10166 9346 9722 10333 11508 8071 8555
	9024567890 555555556	51 26 16 6 19 4 10	15 13 8 2 6 4 53	36 20 3 8 4 6 13		1	49 22 6 16 6 19 10 18	6 18 1 2	5 10	51 21 16 16 19 10 19	51 21 66 166 19 4 10	1		34 20 28 46 3 55	39,97 27,95 33,75 34,00 22,16 26,84 31,40 39,50	21131 5427	9.566 9.200 7.000
	61 64 65 667 68 70 71	5 12 7 24 38 16 16 7 1 11 25	1 2 11 17 9 5 31	4 11 5 13 20 7 11 40 11	1		4274766815 23166815	1 4 1 11 12	8 11	527 23766 115 7115	427 237 1169 125	1 1 1	1	4153171916 1271916	25.75 41.27 26.89 32.91 37.14 32.81 27.74 29.99 23.25	5 10 4 2 14	12.800 10.700 13.000 9.142
	7778901234 8834	2391222 2229455	525 0 2312	18 17 6 12 7 21			23 19 11 22 9 23 5 5	2 3 2 19 9 19 13	9 8 15	2391 22 9455	23 19 11 22 9 24 5	1 1 2		18 16 6 12 7 21	32.05 25.37 25.16 16.66 18.00 17.28 28.00 19.33	2122	
	85 87 88	9 20 5	3 3 3	6 16 2		1	9 1 8 5	8 6 2	2	9 19 5	9 19 4	1		6 16 2	20.83	1	
z - 1 c	1267912345	7 93 133 133 85 156 37	7 6 6 2 9 3 5 1 4 6 2 4	3 7 1 2 2 1	2	1	7 8 1 3 3 3 8 5 6 3 6	1		7933137567	79133113715637	1		3 7 1 2 2	30.00 32.71 51.61	75427331469	10,357 10,200 9,925 15,285 14,333 13,000 10,464 11,666 11,784
	1 6 1 7	20	17	2 4	1	1	20			1 9 1 2	19		1	2 4	33.00	157	9.866 9.285
	18 20 22 23 24 25 26	2 2 9 4 5 2 1 3 1	6 22 11 4 21	3 23 10 3 10			9 45 21 7 31 11			9 45 21 7 31 11	9 45 21 7 31	1	1	3 22 10 1	3 2.0 0 3 7.4 5 4 2.8 0 3 8.5 0	13 6 2 18 11	8.125 9.230 10.083 9.944 11.318
	278990124567 333333333333333333333333333333333333	1 4 4 1 9 3 4 7 7 4 4 6 5 5 1 8	123598 1598 10655 12655	2152962906	2 1		1 4 1 9 1 3 4 6 7 4 4 3 6 3 5 1 8	4 3 1 5 1	2	1 4 4 8 11 7 7 22 5 5 5 8 1 8	1 4 1 8 1 1 1 4 7 4 2 3 5 3 5 1 8	1 1 1 1	1.	2 13 2 2 2 6 3 1 1 6	69.66 41.24 49.33 37.95 33.44 45.94 38.66	11 2 14 8 5 8 6 6	10.863 11.357 9.812 9.300 7.562 7.583 11.166 8.125
	3 8 3 9	3 3	23	6	2	2	3 3			29	29			6	47.50	18	11216
	4 0 4 1 4 2 4 3 4 4	3 60 27 72 3.1	3 39 15 38 14	21 12 34 17			3 60 27 72 30	1 4 20 6	12	3 60 27 72 31	59 27 72 31	1 2 4		19 12 33 17	3 4.00 2 8.3 3 2 6.4 5 3 2.4 1	30 7 21 3	11260 6428 6476 8166
	4 5 4 6 4 7	7 6 2 3	37 12	39 11			7 6 2 3	8	5	76 23	76 23	2	1	39 10	27.87 31.70	15	6.566 8.250
	4 8 4 9	27 57	16 26	1 1 3 0	1		2 7 5 6	6	2	27 56	27 56	1		30	31.81 32.06	8	5,987 6,333

Table 3.—CHARACTERISTICS OF HOUSING FOR CENSUS TRACTS, BY BLOCKS: 1950—Con.

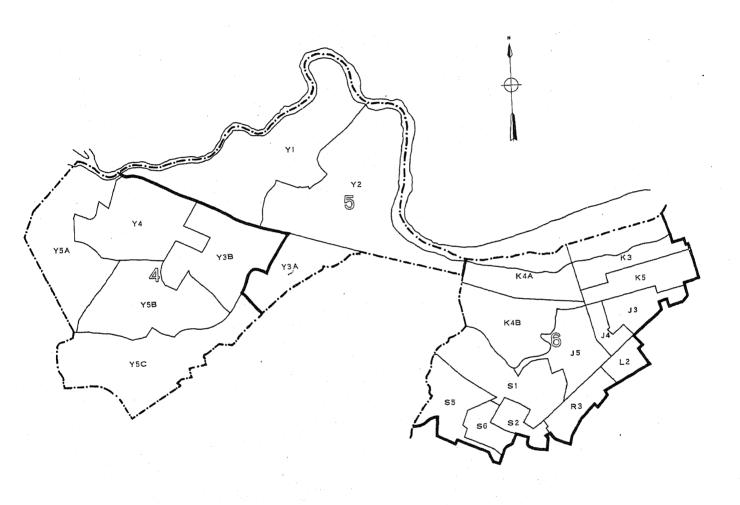
		A	ll dwelling ar	units by o	ccupancy		by co	welling u ndition a ing facili	ind	Oc	cupied dwe	ling un	its		et monthly rent ¹	Value ² of o	ne-dwellii tructures
Census tract	Block	Total	Owner occupied	Renter occupied	Vacant non- seasonal not dilap., for rent or sale	Other vacant and non- resident	Number reporting	No private bath or dilap.	No running water or dilap.	Total	Persons roor Number reporting		Occupied by non- white	Number reporting	Average monthly rent (dollars)	Unit s Number reporting 1 1 1 1 1 8 1 8 4 2 6 6 1 2 5 4 1 1 1 1 1 1 8 1 8 4 4 3 9 7 7 3 3 3 1 7 7 1 1 1 3 1 3 4 2 9 1 9 1 9 1 8 1 4 7 7 1 1 1 3 6 3 5 9 1 8 1 4 7 7 1 1 2 9 1 9 1 9 1 9 1 8 1 4 7 7 1 1 2 9 1 9 1 9 1 9 1 8 1 4 7 7 1 1 2 9 1 9 1 9 1 9 1 8 1 4 7 7 1 1 2 9 1 9 1 9 1 9 1 9 1 8 1 4 7 7 1 1 2 9 1 9 1 9 1 9 1 9 1 9 1 9 1 9 1 9	Averag value (dollars
Z-1C	0123 5555 5555555555555555555555555555555	40 28 16 30 7	1552668	23 13 14 24	1	1	40 28 16 30 7	14 1	6	38 28 16 30 6	38 28 16 30 6			23 13 14 24	21.86 27.23 45.57 48.54	6	4,58 6,00 5,80 6,56
	5 6 5 7 5 8 5 9	28 107 20 24	3 33 3 13	25 72 17 11		2	28 106 20 24	3		28 105 20 24	28 103 20 24	.1		25 70 17 11	3 2.3 3 4 7.7 6 4 3.6 2 4 9.4 1 4 7.7 2	18	9.20 6.66 9.41 7.63
	60 623 667 667	24 10 34 13 20 11 52	10 4 6 4 7 9 1	1 2 2 7 9 3 2 1 2 5 1 2 1 2	1		2 4 9 3 3 1 1 9 1 1 1 5 2 1 2	1 4 2 4	1 4 4	20 33 30 120 152	20 13 13 13 13 13 15 12	1 4 1		12 28 12 12 50	22.41 22.66 22.28 23.75 23.75 49.34 48.16	1 1 1	8.17
	69 70	45 21	18	13	21		45 21	6	5	21	24	1		7 13	7 2.0 0 2 0.5 3	4	8 •7 4 4 •6 2
	71 74 75 76 77 78 79 80	63 110 165 373	38 7 3 5 10 18 2	23 27 11 15 19	1	1	62 11 30 16 23 6 33	11	11	61 130 155 672 32	60 11 30 16 25 6 37 2	1	1	22 4 27 11 15 19	3 4.5 0 2 4.2 5 2 7.5 9 2 6.3 6 3 8.4 6 4 2.2 1	6 1 2 5 4 10	9.1 9 6.0 0 9.4 0 7.8 0 8.1 0
	8 1 8 6	1 4	7	10		-	10 14	1	1	10 14	10			3 10	51.00 49.20	6 4	8.25 6.75
	87 89 91 923 94 95 96	24 13 27 9 15 10 13	11 7 3 16 8 3	13 6 11 12 7 13			24 13 27 9 15 10	1		2 4 1 3 2 7 9 1 5 1 0 1 3	24 13 27 9 15 10	1		13 6 10 12 7 12	49.23 49.00 34.90 52.25 51.85 54.08	4 3 9 7 3	9 6 6 7 5 0 9 5 0 8 1 1 6 5 0 8 6 6
	98	7	. 7	8			7	1		4 7	7			1		1 1	5.78
Z - 2	1 2 3	67 16	2 5 2	4 1 1 4	1		66 16	1	1	6 6 1 6	65 16	1.		41 14	3 8.5 3 3 2.5 7	11	8 .7 2
	67 89 10 112	20 14 23 62 37 53	2 4 2 3 5 3 0 4 4	2 16 12 20 57 8		1	4 20 14 23 62 37 53	1	1	4 2 0 1 4 2 3 6 3 7 5 2	40 143 62 37 51	1		2 16 12 20 57 6	4 9.5 6 4 7.3 3 4 8.5 0 4 8.0 0 4 1.0 0 4 7.0 0	3 1 3 4 29	9.1 6 9.7 6 9.2 5 8.2 1 8.5 6
	13457 1157 2213 224 226	20 12 11 12 30 40 40 52 46	20 114 1*9 12 16 26 26	1 9 3 117 226 19	1	1	20 183 112 20 40 35 40 55 46	1 6 5	1 3 5	2073112098 113098 35545	2073112998 11299825 45	1		1 9 3 10 28 28 26 19	4 0.1 1 4 7.3 3 3 7.7 0 3 4.9 6 3 2.7 2 3 9.7 3 4 1.8 4	16 9 6 10 3 10	8.0 7 8.5 6 8.3 3 11.0 0 8.9 5 7.9 0 8.4 0 8.9 1 16.2 8
	278901233456 333333333	2003339220785	12 26 17 14 9 20 18 7 27	8 24 15 9 1 2	1 1 1 1		200333920775 20775	10	23	200 532 239 2077 4	20 50 30 23 21 20 77 4	1		8 24 16 9 1 2	37.87 36.79 38.50 30.22	13 6 5 9 18 14 7 27	1 2 2 5 7 9 8 6 6 9 0 0 1 0 0 0 9 7 5 9 9 8
	37 38 39 40 41 42 43 44 45 46	36 170 29 23 17 21 61 13 39	36 114 24 18 10 24 8 22 8	525 59 11 34 156	4 3 2	1	3669 237 211 613 139 14	365		366 1669 237 218 217 218 237 4	365937 2937 218 218 237 14	1 1 1 1		5 4 5 5 9 1 1 3 5 1 7 6	36.48 45.00 34.00 36.77 40.00 33.85 37.00 39.23 35.83	90 19 13 6 3 5 4	11.5 10.4 9.4 10.0 8.5 8.0 7.8 7.7
	4 7 4 8	12	6 5	. 6 5			12 10	2		1 2 1 0	12			6 5	3116 3120	1	

BOSTON, MASS.

							BO	STO	N, M	IASS.					1080	Number reporting 1	
	T	able 3	-CHAR	RACTE	RISTIC	S OF	HOUS	ING	FOR	CENSU	S TRA	CTS,	BY BI	Contra	rt monthly	Value [†] of or	r-dwrlling-
,		Al	l dwelling ar	units by od d tenure	ecupancy		by co	velling u ndition a ing facil	and	Occ	cupied dwel	ling uni	its		rentat ^e 	noit et	THE THE STATE OF T
Census tract	Block				Vacant non-	Other		No	No		Persons room		Occupied	Mussilas	Average monthly rent		Average value
tract		Total	Owner occupied	Renter occupied	seasonal not dilap., for rent or sale	and non-	Number reporting	private bath or dilap.	running water or dilap.	Total	Number reporting	1.51 or more	by non- white	researcing	ge leilise set	A STATE OF THE STA	(dellara)
Z - 2	4 9 5 1 5 2	7 3 11	3 2 6	4 1 5			7 3 11	2		7 3 11 3	7 3 11 3			3. 1.	29.13 47.60	1 1	9333
	557890 555556	1 11 28 36 26	18 17 15 8	1 7 10 18 11	1		11 27 36 26 12	1 6		11 28 35 26	11 28 34 26 11	1	. 1	7 1 0 1 8 1 0	28.00 34.90 42.44 42.30 30.25	1 0 1 1 9	$10.900 \\ 8.636 \\ 9.777 \\ 10.700$
	61 62 63 64 65	12 37 99 82	25 20 35 43	11 77 46 30	1 2 1	1	37 98 81 72	9 10 6	2 3 3	36 97 81 73	36 97 80 73	2 2		1 2 7 8 4 3 3 0	49.66 42.10 32.48 31.03	11	1 0.2 7 7 6.0 0 0 8.0 0 0 8.9 3 7
	6 6 6 7 6 8 6 9 7 0	7 4 2 5 3 4 5 1 3 1 1	28 27 10 8	2 4 1 8 3	1		5 1 4 5 1 3 1 1	7 1 2 1	1 1	52 45 13 11 42	5 2 4 5 1 3 1 1 4 2	2 1 1		25 18 2 3	27.32 36.94 36.86 35.72	1 3	7.0 4 5 7.2 6 9 7.4 2 8 6.5 6 6
,	71 77345 776 777 789	42 38 30 30 34 72 73	9 13 19 18 5 41 33	33 153116 1164 314			4 2 3 8 8 3 0 0 3 4 9 7 7 7 3	1 1 2	1 2	380 380 330 349 727 3	2 3800 3303 391 773	1 1 2 2		34 223 325 22,54 29,4	29,33 27,21 27,65 36,18 36,46 39,75 36,24 34,00	2 7 4 2 7 1 3	8.730 8.730 8.250 8.648 5.833
	81 83 85 87	3 2 4 1	2 2 3	4 1	6		3 2 4	4.5		26 4 18	26 4 18	3		17	35.50	20	9.070 10.333
	8 9 9 2 9 3 9 4 9 5 9 6	18 2 24 14 10 14	1 10 5 7 5	17 14 9 3			24 14 10 14	12 2 2	1	2 4 1 4 1 0 1 4	24 14 10	1		1.4 9 3 9	21.57 27.55 26.00 28.33	1	9,000
	97 98 99	28 9	263339310			1	28 9 3	2 4	1	2 8 9 3 2 3	28 9 3	1	-	2 2 1 6	23.30 22.16 26.14	2 4	H.375
	102 103 105 106 107 108	24 23 27 11 34	13 10 8 13 5	14 10 16 3 21			23 6 1 1 3 4 1 2	4 1 1 6 3		23 26 11 34 12	23 26 11 34	2	31.	1073397	27.90 25.52 27.66 24.00 20.20	5 5	6.500 4.600 7.000
	111135 11115 11119 1112 1112	2 1 2 2 4 3 1 9 1 7 2	4 5 8	6		1	4 23 10 9	3 1 2 3	1	4 2 2 1 0 9 1 7	10	=	1. 1. 1. 1. 1. 1. 1. 1. 1. 1. 1. 1. 1. 1	25 5 6 4 9	26.8	8 8	6.250 6.333
	121 122 123	11	5	6			11			1 1				6			9.625
	124 125 126 127	15 22 1 42	. 14	8			15 22 41		4	14	22		1	5 8 1.4	35.2	5 6	9,500

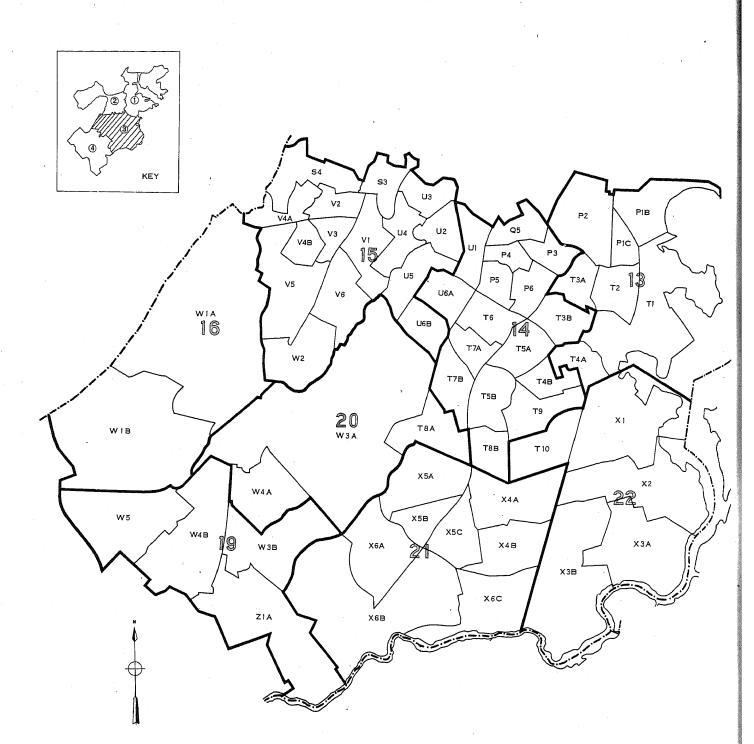


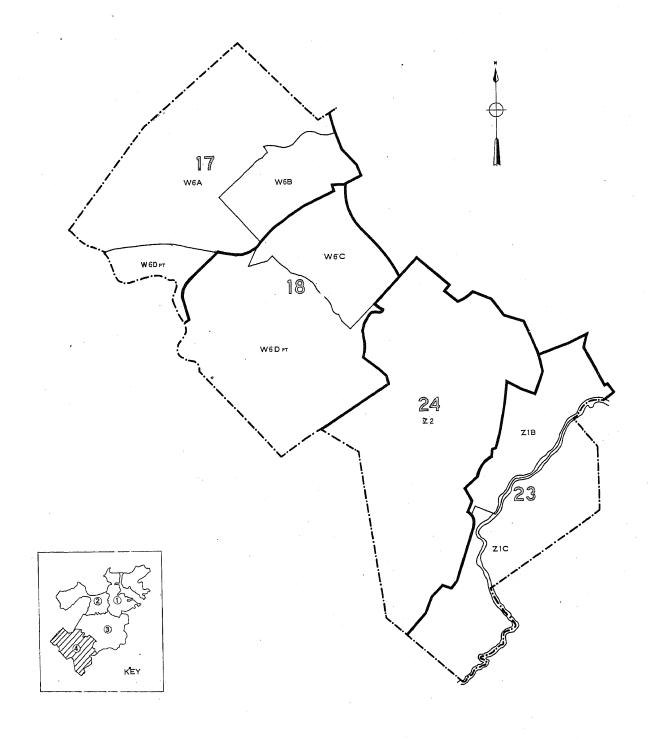
LEGEND TRACT NUMBER PART NUMBER



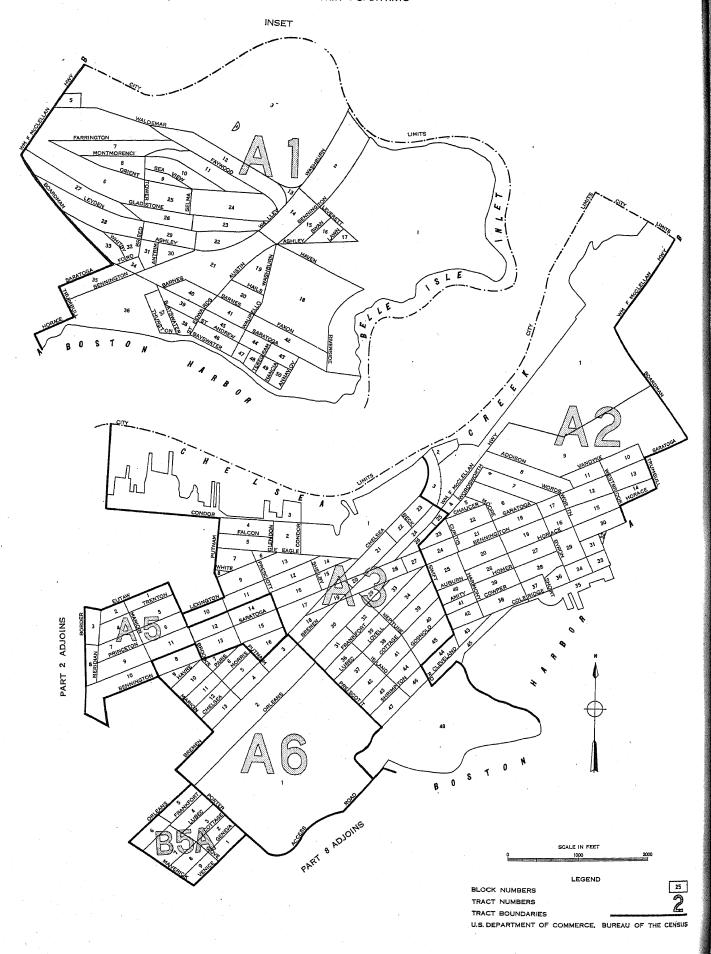


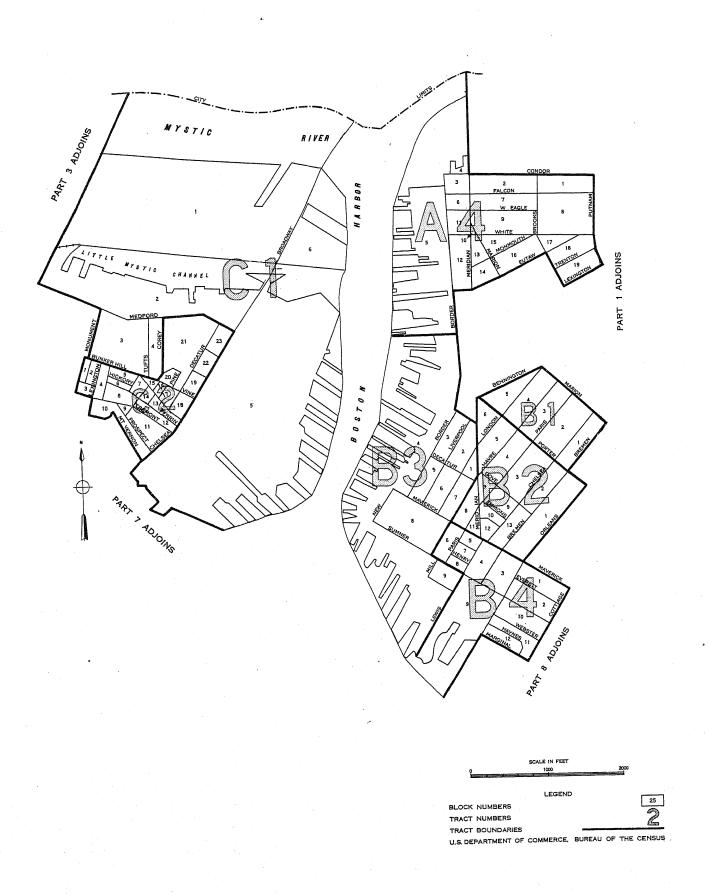
LEGEND TRACT NUMBER PART NUMBER

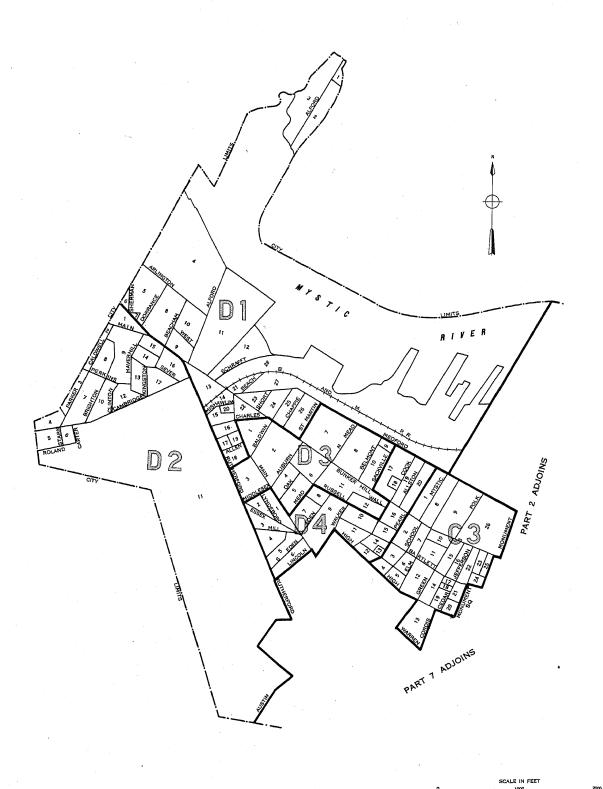




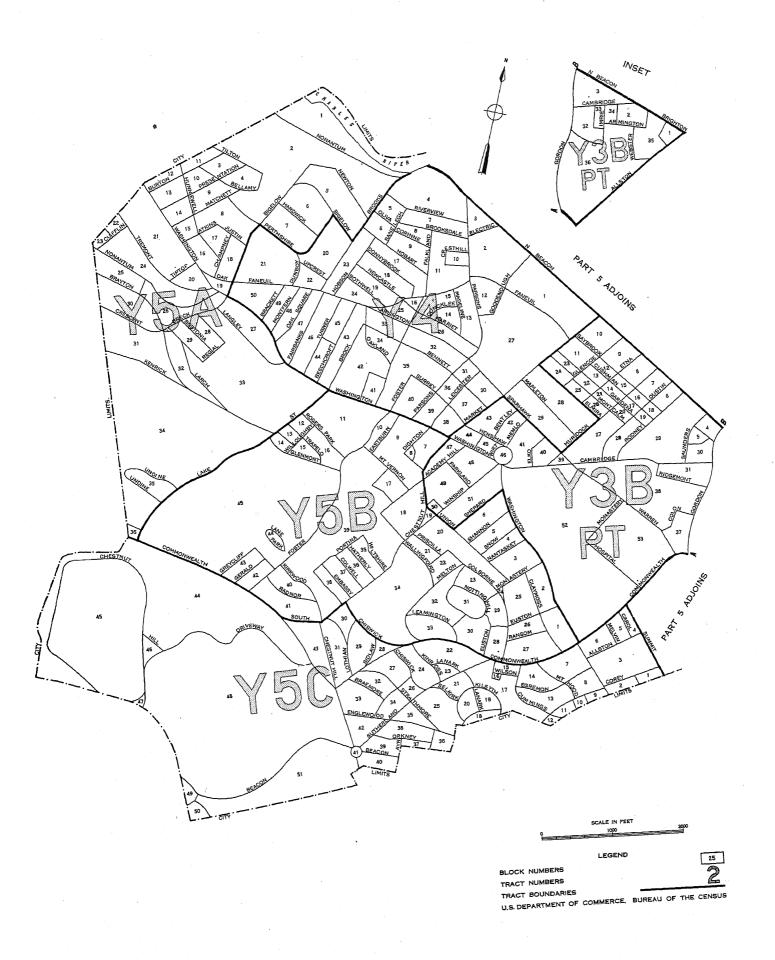
BOSTON, MASSACHUSETTS, BY CENSUS TRACTS AND BLOCKS: 1950 PART 1 OF 24 PARTS



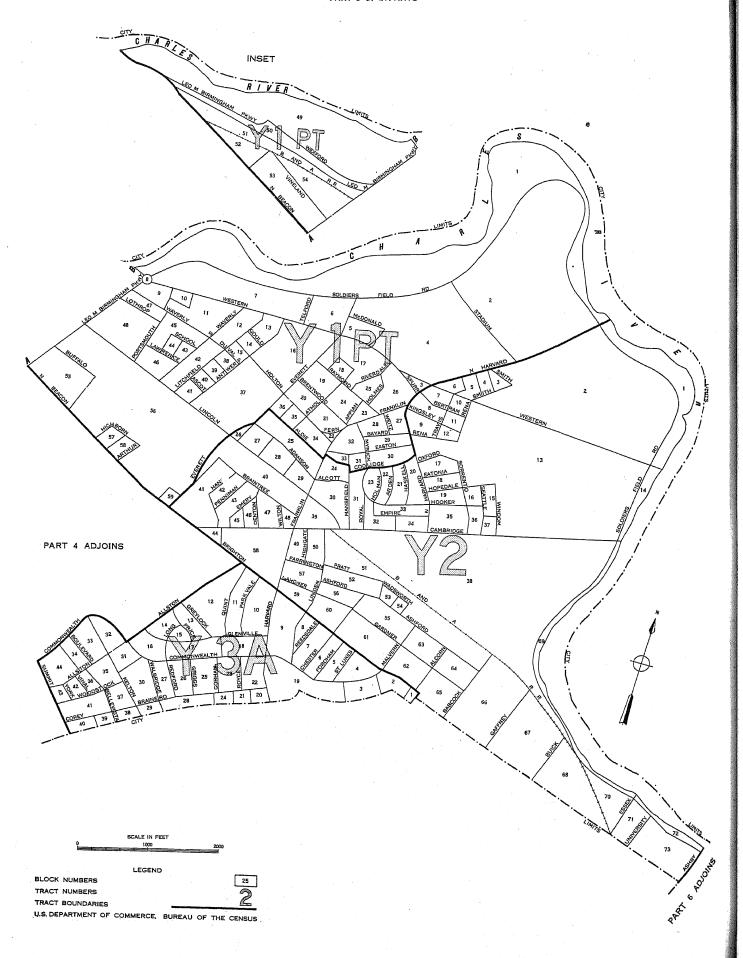


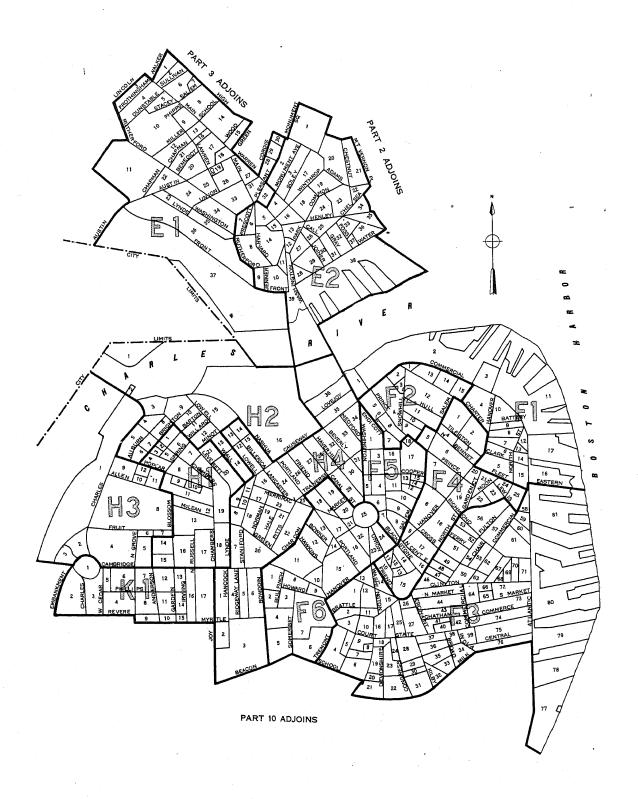


BLOCK NUMBERS
TRACT NUMBERS
TRACT BOUNDARIES
U.S. DEPARTMENT OF COMMERCE, BUREAU OF THE CENSUS



BOSTON, MASSACHUSETTS, BY CENSUS TRACTS AND BLOCKS: 1950 PART 5 OF 24 PARTS

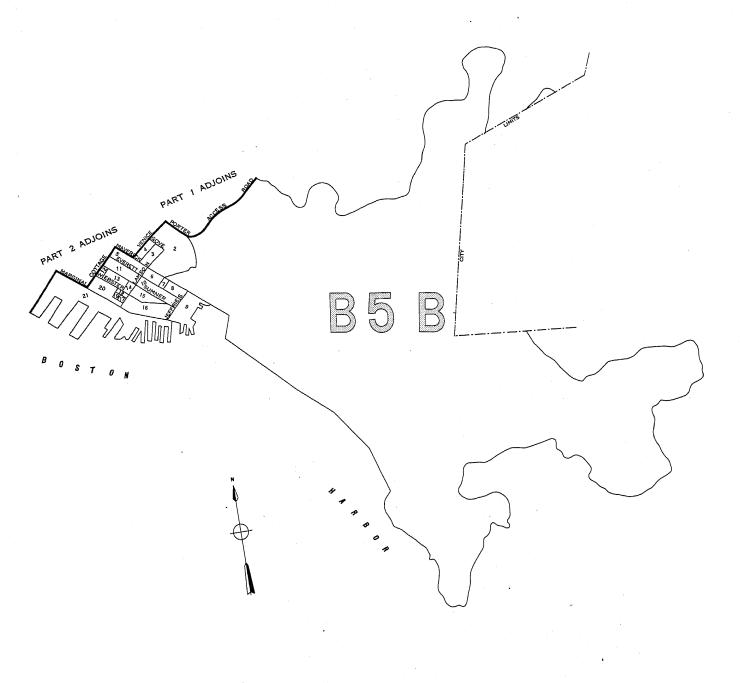





BLOCK NUMBERS
TRACT NUMBERS
TRACT BOUNDARIES
U.S. DEPARTMENT OF COMMERCE, BUREAU OF THE CENSUS

SCALE IN FEET

BOSTON, MASSACHUSETTS, BY CENSUS TRACTS AND BLOCKS: 1950 PART 8 OF 24 PARTS





LEGEND

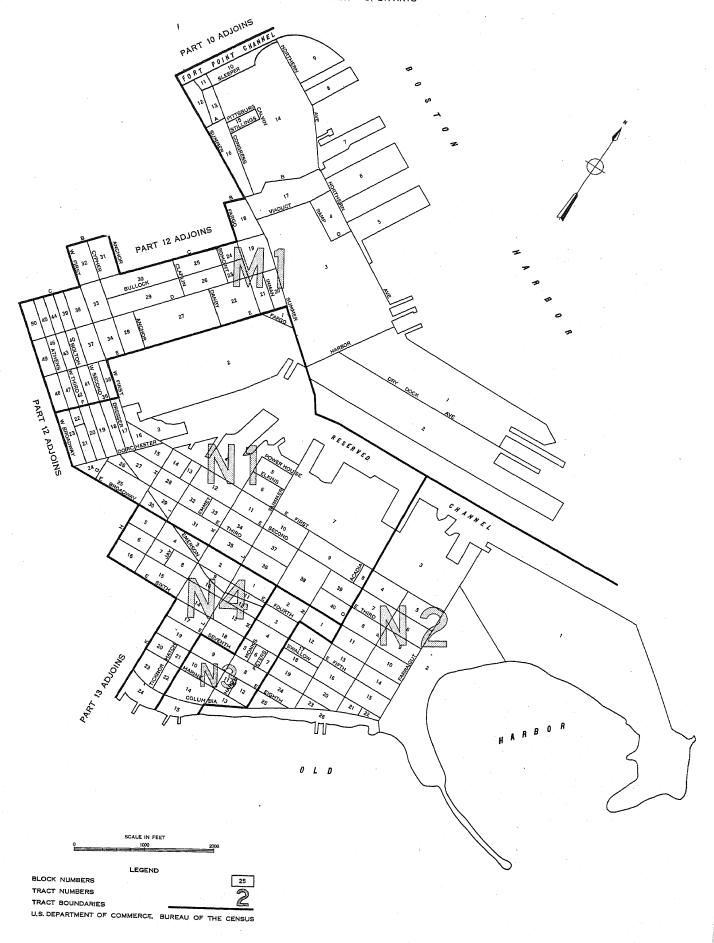
25

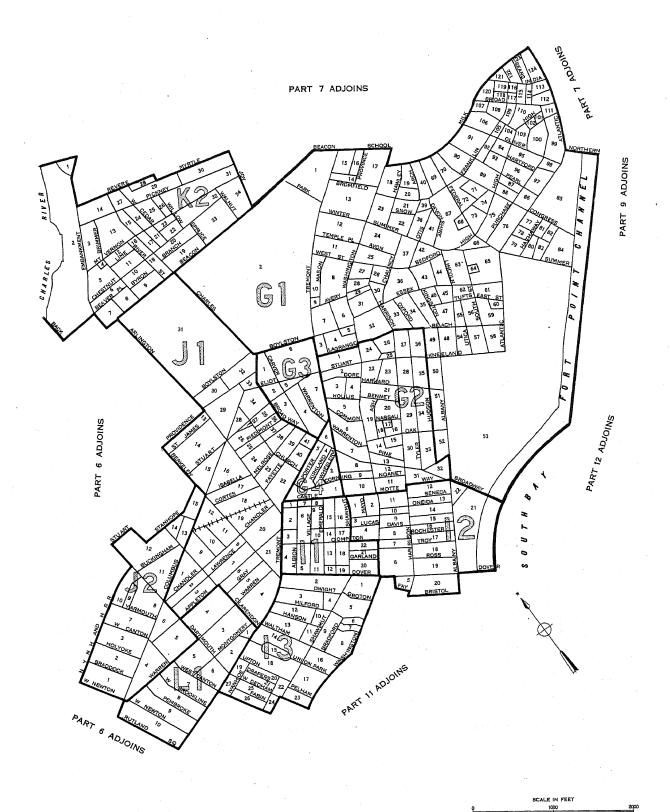
BLOCK NUMBERS TRACT NUMBERS

TRACT BOUNDARIES

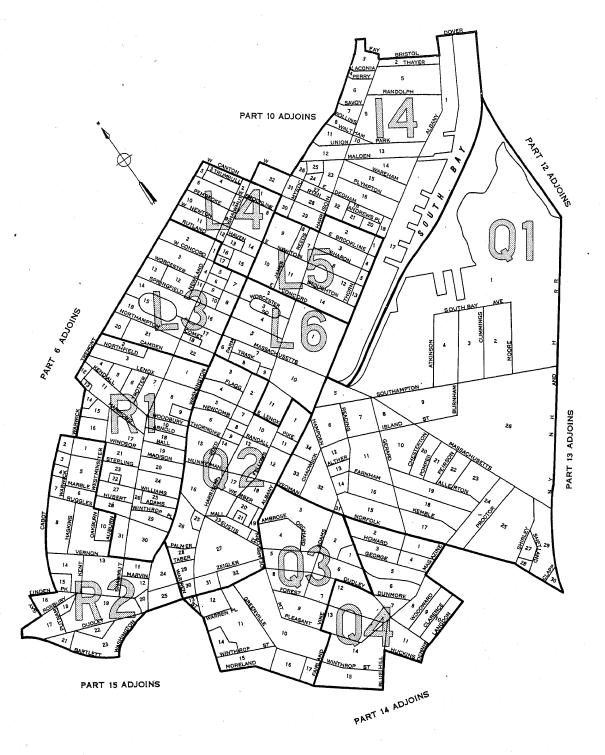
U.S. DEPARTMENT OF COMMERCE, BUREAU OF THE CENSUS


BOSTON, MASSACHUSETTS, BY CENSUS TRACTS AND BLOCKS: 1950 PART 9 OF 24 PARTS

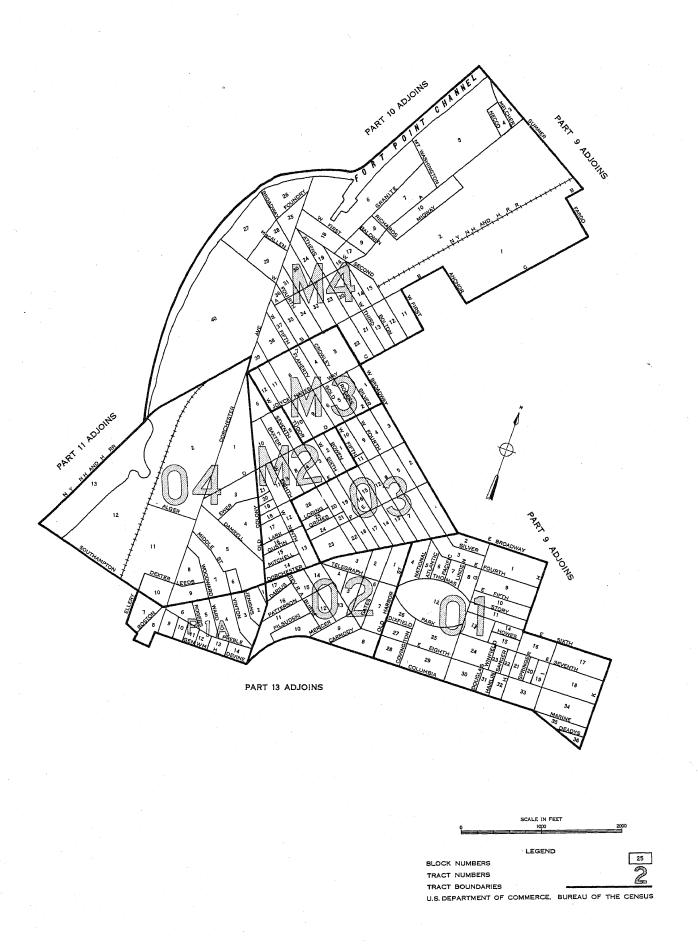


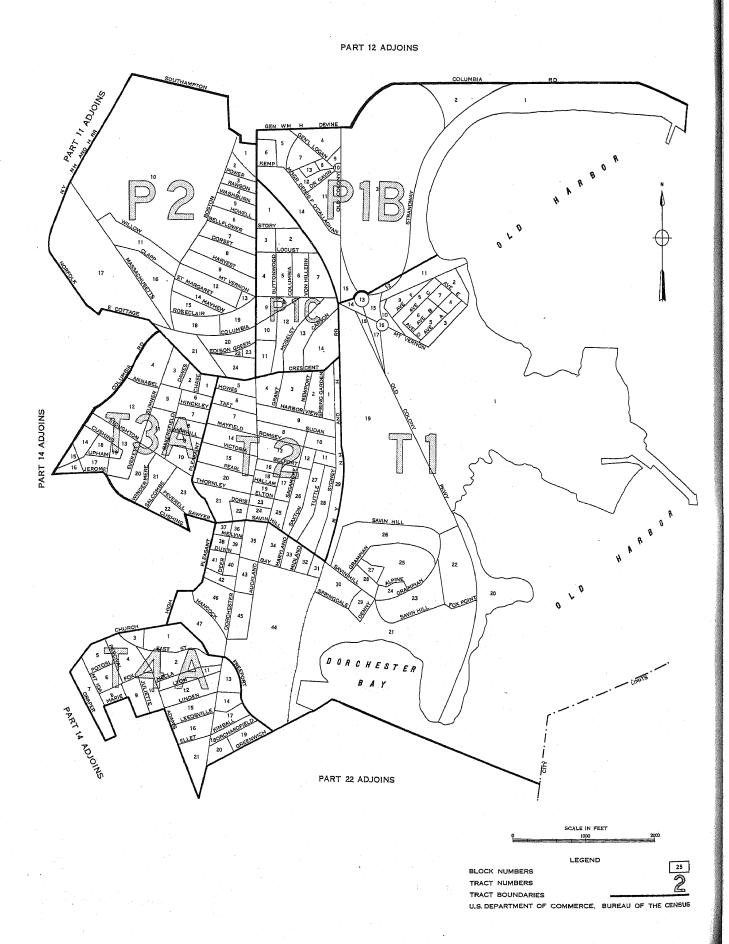


BLOCK NUMBERS
TRACT NUMBERS
TRACT BOUNDARIES
U.S. DEPARTMENT OF COMMERCE, BUREAU OF THE CENSUS

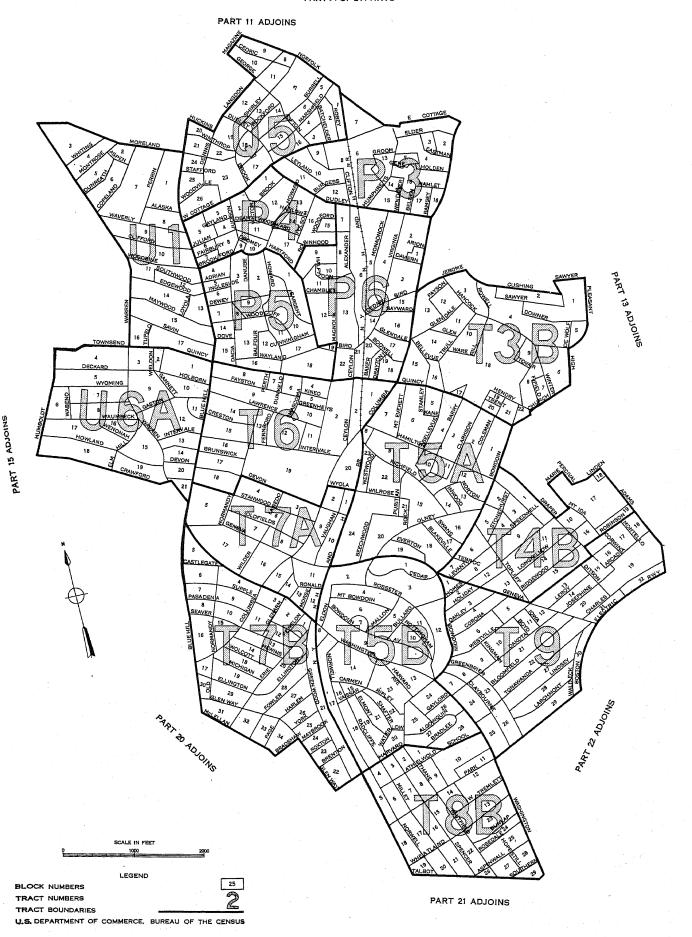




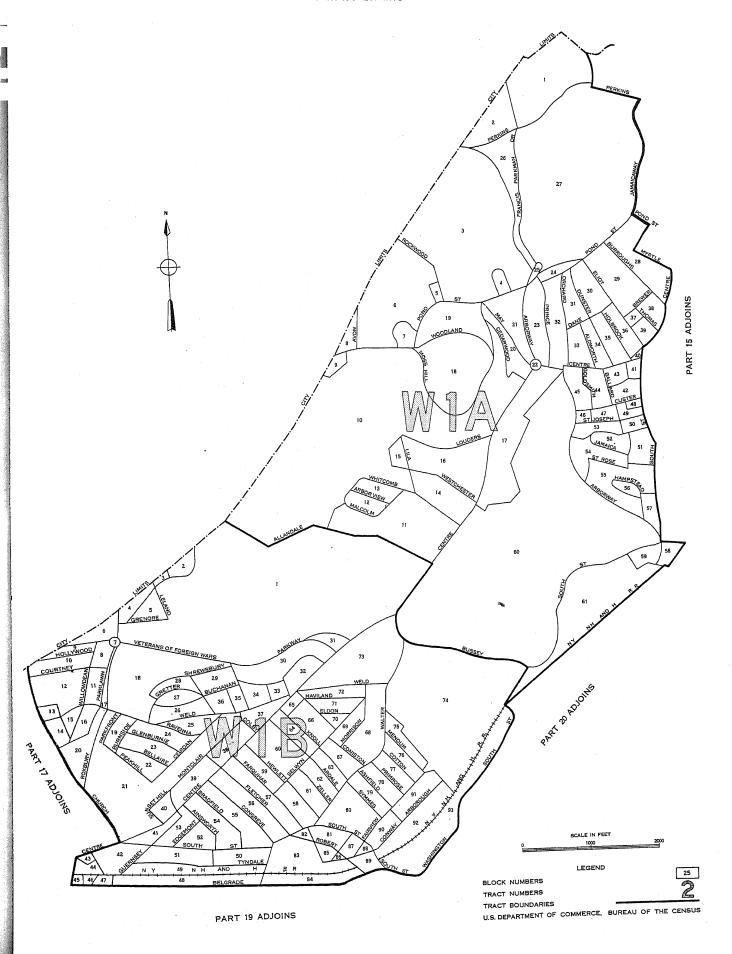


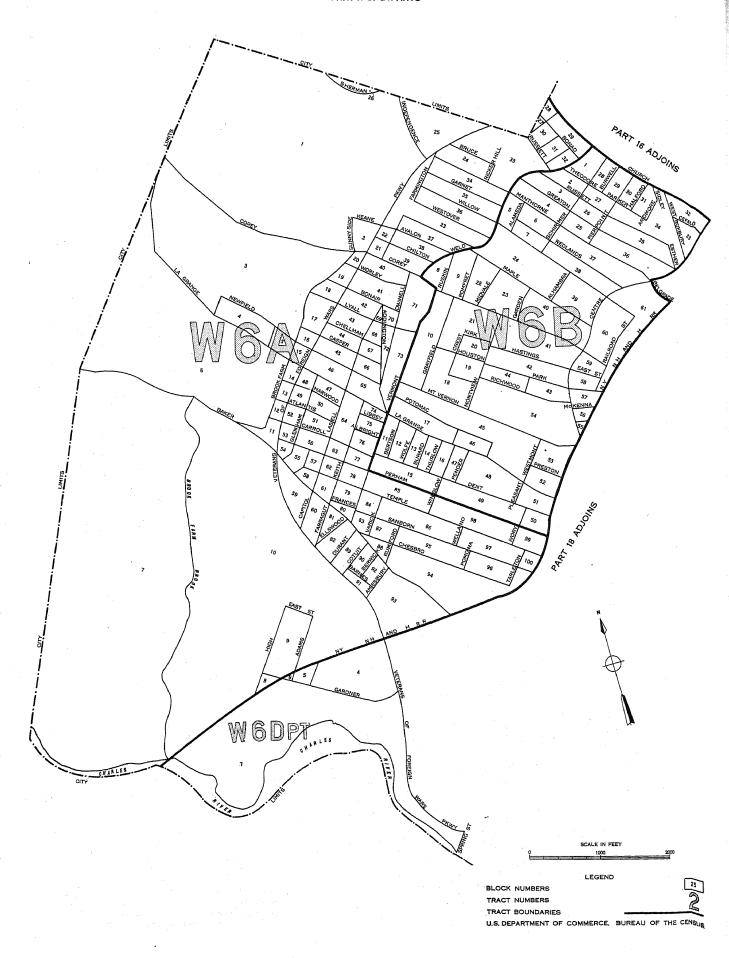


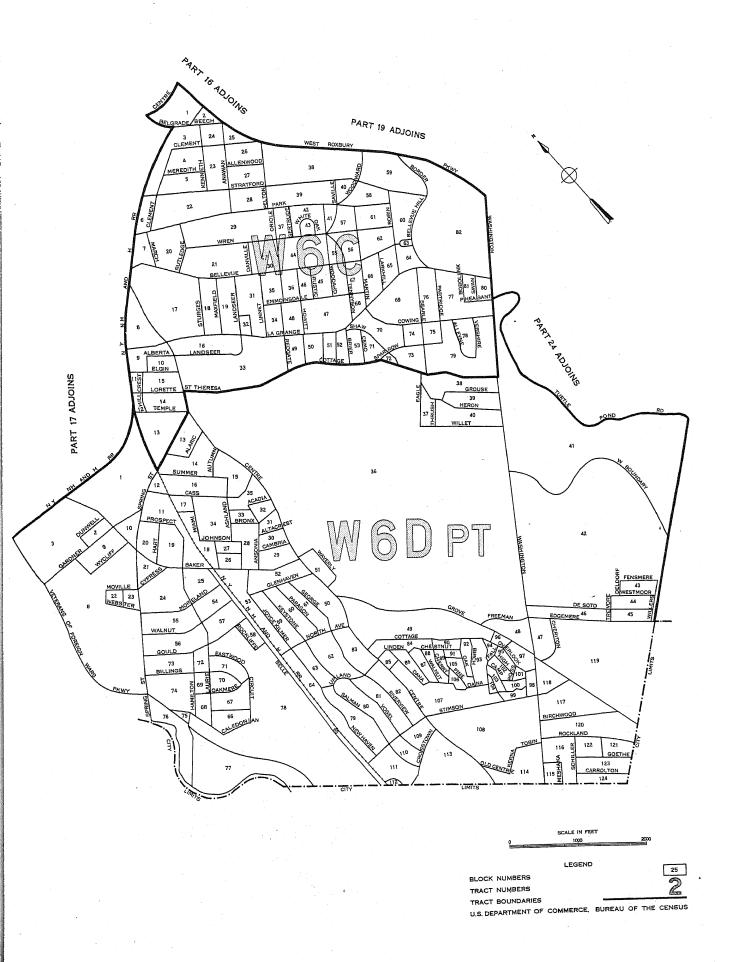
BOSTON, MASSACHUSETTS, BY CENSUS TRACTS AND BLOCKS: 1950 PART 14 OF 24 PARTS

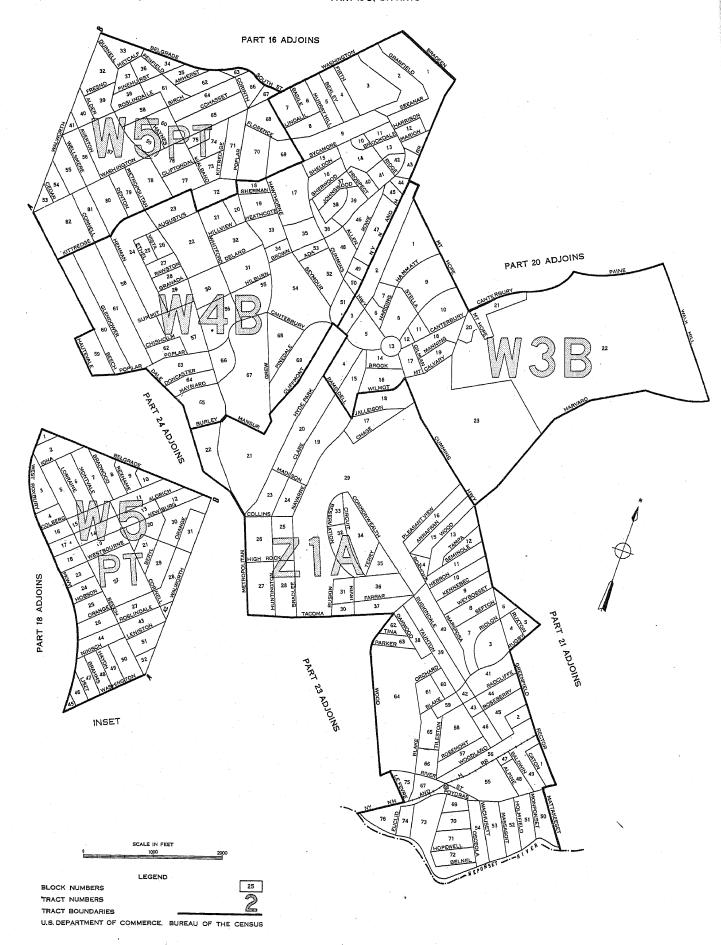


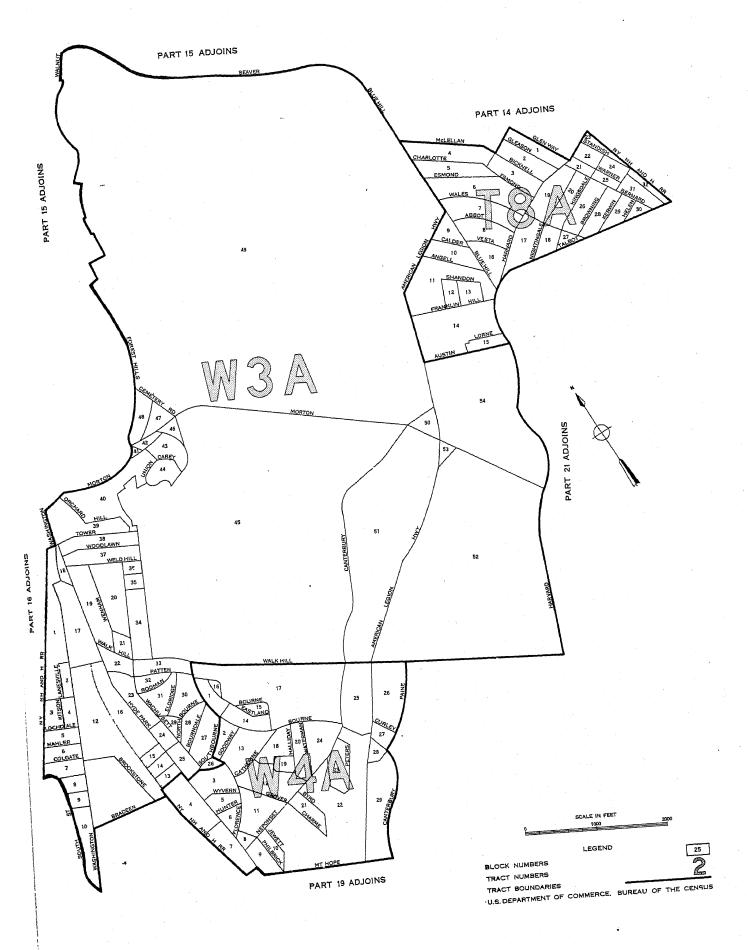


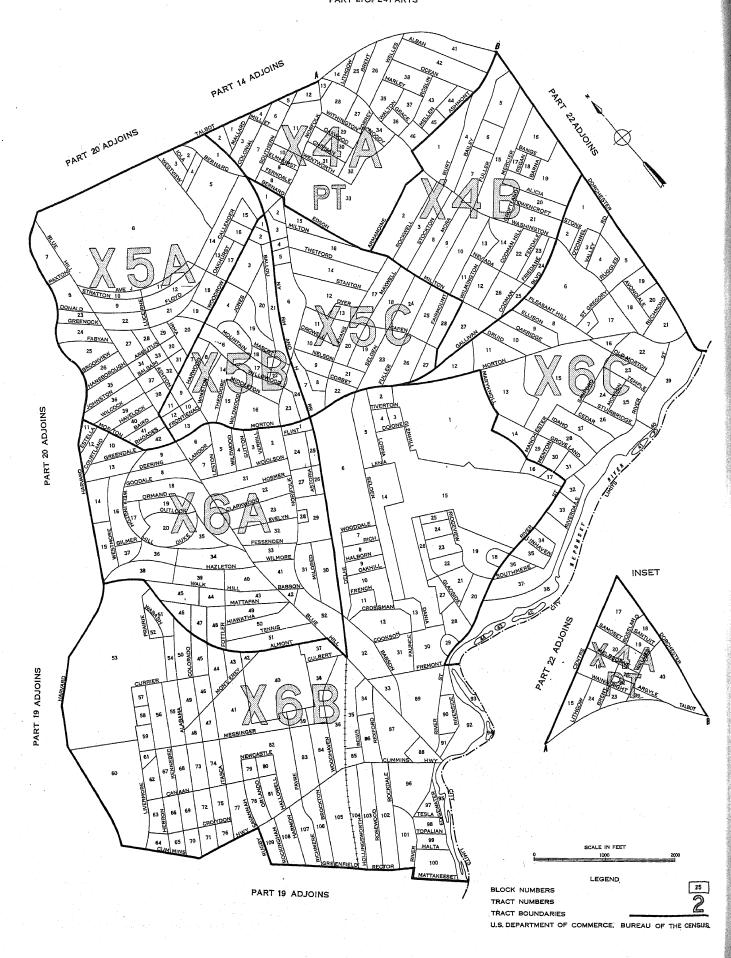




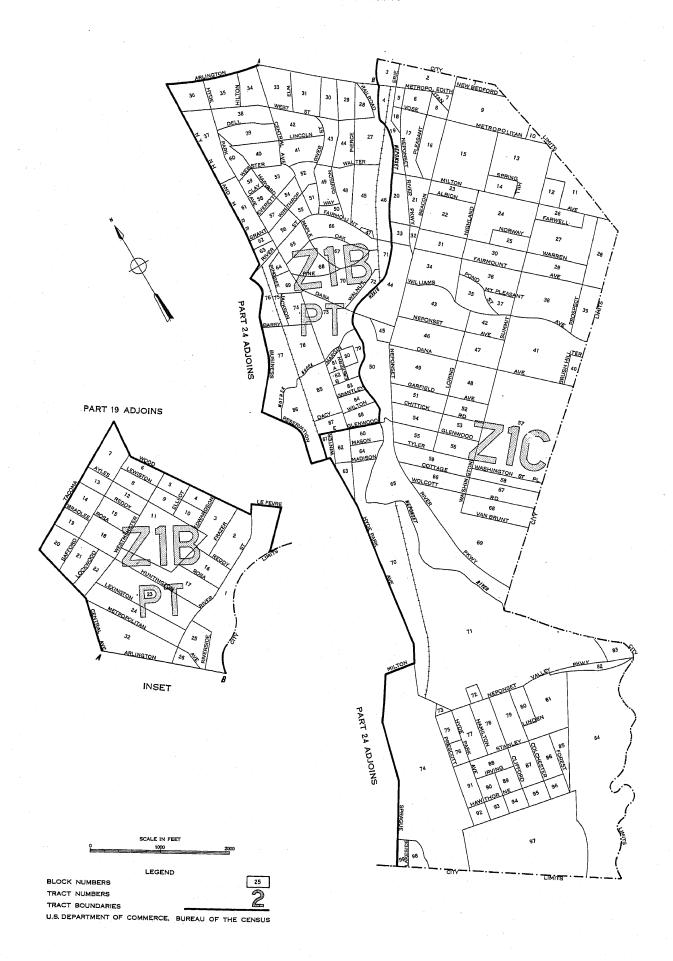




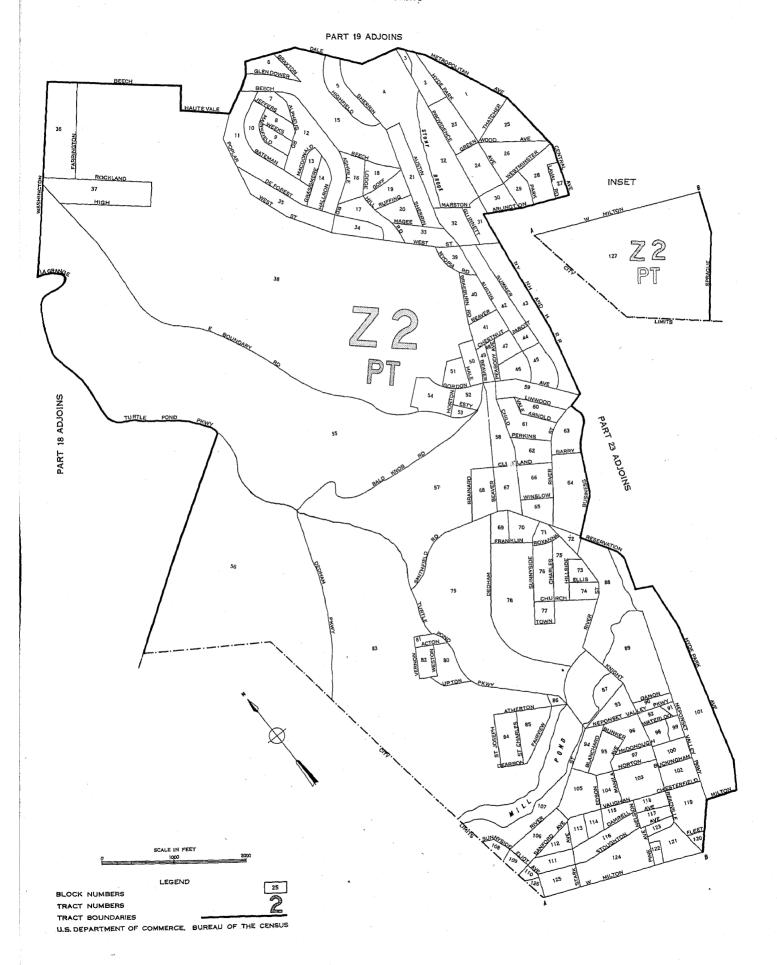









BOSTON, MASSACHUSETTS, BY CENSUS TRACTS AND BLOCKS: 1950 PART 24 OF 24 PARTS



1950 UNITED STATES CENSUS OF HOUSING

U. S. DEPARTMENT OF COMMERCE · BUREAU OF THE CENSUS



BRIDGEPORT, CONN. STATISTICS

U. S. CENSUS OF HOUSING: 1950

Volume

- I General Characteristics
- II Nonfarm Housing Characteristics
- III Farm Housing Characteristics
- IV Residential Financing
- V Block Statistics

Housing statistics for census tracts are to be included in the Population reports on census tracts.

U. S. CENSUS OF POPULATION: 1950

Volume

- I Number of Inhabitants
- II Characteristics of the Population

Succeeding volumes will cover the following subjects:

Census Tracts, Nativity and Parentage, Nonwhite Population by Race, Persons of Spanish Surname, Institutional Population, Differential Fertility, Labor Force Characteristics, Occupation, Industry, Income, Internal Migration, Education, Characteristics of Families and Households.

UNITED STATES CENSUS of HOUSING : 1950
U.S. DEPARTMENT OF COMMERCE
CHARLES SAWYER, Secretary

BUREAU OF THE CENSUS
ROY V. PEEL, Director



BLOCK STATISTICS

BRIDGEPORT CONNECTICUT

Prepared under the supervision of
Howard G. Brunsman, Chief
Population and Housing Division

1950 HOUSING CENSUS REPORT VOLUME V, PART 22.

UNITED STATES GOVERNMENT PRINTING OFFICE 1951

BLOCKS · CENSUS TRACTS



BUREAU OF THE CENSUS

ROY V. PEEL, Director

A. Ross Eckler, Deputy Director
Howard C. Grieves, Assistant Director
Conrad Taeuber, Assistant Director
Morris H. Hansen, Assistant Director for Statistical Standards
Robert Y. Phillips, Assistant Director for Operations
Calvert L. Dedrick, Coordinator, International Statistics
Frank R. Wilson, Information Assistant to the Director

Population and Housing Division-

HOWARD G. BRUNSMAN, Chief WAYNE F. DAUGHERTY, Assistant Chief for Housing ROBERT B. VOIGHT, Assistant Chief for Operations HENRY S. SHRYOCK, Jr., Assistant Chief for Population EDWIN D. GOLDFIELD, Program Coordinator

Quality and Equipment Statistics—Robert C. Hamer, Chief Inventory Statistics—Carl A. S. Coan, Chief Developmental Programs—J. Hugh Rose, Chief Residential Financing—Junia H. Honnold, Chief Territories and Possessions—Joel Williams, Chief Statistical Sampling—Joseph Steinberg, Chief Statistical Procedure—Morton A. Meyer, Chief Processing Operations—Milton D. Lieberman, Chief

Administrative Service Division—Walter L. Kehres, Chief Agriculture Division—Ray Hurley, Chief Budget Officer—Charles H. Alexander Business Division—Harvey Kailin, Acting Chief Field Division—Lowell T. Galt, Chief Foreign Trade Division—J. Edward Ely, Chief Geography Division—Clarence E. Batschellet, Chief Governments Division—Allen D. Manvel, Chief Industry Division—Maxwell R. Conklin, Chief Machine Tabulation Division—C. F. Van Aken, Chief Personnel Division—Helen D. Almon, Chief

SUGGESTED IDENTIFICATION

U. S. Bureau of the Census. U. S. Census of Housing: 1950. Vol. V, Block Statistics, Part 22.
 U. S. Government Printing Office, Washington, D. C., 1951.

For sale by the Superintendent of Documents, U. S. Government Printing Office, Washington 25, D. C., or any of the Field Offices of the Department of Commerce Price 20 cents

PREFACE

This report presents statistics on characteristics of dwelling units by blocks for the city. The tabulations are based on data from the 1950 Census of Housing, taken as of April 1, 1950. Authorization for the 1950 Census of Housing as part of the Seventeenth Decennial Census was provided by the Housing Act of 1949, approved July 15, 1949.

The major portion of the information compiled from the 1950 Census of Housing appears in Volume I, General Characteristics; Volume II, Nonfarm Housing Characteristics; Volume IV, Residential Financing; and Volume V, Block Statistics. Volume V consists of separate reports, issued as bulletins for each of the 209 cities which in 1940 or in a subsequent census had a population of 50,000 or more. These reports will not be bound into a single publication.

The subjects covered in both the 1950 and 1940 reports on characteristics of dwelling units by blocks are substantially similar.

This report was prepared under the direction of Howard G. Brunsman, Chief, Population and Housing Division, and Wayne F. Daugherty, Assistant Chief for Housing. Robert C. Hamer, Chief, Quality and Equipment Statistics Section, was in charge of coordinating the content and the format of the report with assistance from Carl A. S. Coan, Chief, Inventory Statistics Section; Floyd D. McNaughton, Chief, Equipment and Facilities Unit; Beulah Washabaugh, Chief, Tenure and Vacancy Unit; and Walter A. Hines. The compilation of the statistics was under the supervision of Robert B. Voight, Assistant Chief for Operations.

The collection of the information on which these statistics are based was under the supervision of Lowell T. Galt, Chief, Field Division. The geographic work, including the assignment of all block numbers and the preparation of maps, was under the supervision of Clarence E. Batschelet, Chief, Geography Division. The data were tabulated under the supervision of C. F. Van Aken, Chief, Machine Tabulation Division.

September 1951.

BRIDGEPORT, CONN.

CONTENTS

INTRODUCTION

	Pa	ıge		Page
General			efinitions and explanations—Continued	
Related reports		1	Condition and plumbing facilities	2
Census tracts		1	Persons per room	2
Use of data		1	Color of occupants	2
Comparability with 1940 Housing Census dat	a	1	Contract monthly rent	2
Definitions and explanations.		1	Value of one-dwelling-unit structures	2
Dwelling unit			Number reporting	
Occupancy and tenure		2	Block identification	2
		TABLES		Page
Table 1.—Characteristics of housing for the city:	1950			3
Table 2.—Characteristics of housing by census tra	ets: 1950			3

Map of city, by blocks, appears following last page of tables.

VI

BLOCK STATISTICS

INTRODUCTION

GENERAL

Volume V of the Reports on Housing consists of a separate report for each of the 209 cities which in 1940, or in a subsequent census prior to 1950, had a population of 50,000 or more. Each report presents for the city, by blocks, tabulations for a limited number of subjects obtained in the Census of Housing. The subjects in these reports are similar to those in the block statistics supplements to Volume I of the reports of the 1940 Census of Housing. The subjects in this report present the number of dwelling units classified by occupancy and tenure, condition and plumbing facilities, persons per room, color of occupants, average contract monthly rent of renter-occupied and selected vacant units, and the average value of one-dwelling-unit owner-occupied and selected vacant structures. In table 1, the statistics for these subjects are summarized for the city. Table 2 contains the statistics for census tracts. In table 3, the data are presented by blocks within census tracts. Maps identifying the location of each block and the census tract boundaries are a part of this report.

Related reports.—Related statistics for this city are contained in the Reports on Housing, Volume I, General Characteristics; and in the Reports on Population, Volume I, Number of Inhabitants, and Volume II, Characteristics of the Population.

The Reports on Housing for each State in Volume I present data on the characteristics of dwelling units for the State by residence (urban, rural nonfarm, and rural farm), for standard metropolitan areas, urbanized areas, counties, for urban places, places of 1,000 to 2,500 inhabitants, and rural-nonfarm and rural-farm dwelling units for each county. Each report includes the following subjects: occupancy, tenure, race of occupants, type of structure, year built, condition and plumbing facilities, water supply, toilet and bathing facilities, number of rooms, number of persons, persons per room, electric lighting, heating equipment, heating and cooking fuels, refrigeration equipment, kitchen sink, radio, television, and, for nonfarm units, the contract monthly rent, gross monthly rent, and value of one-dwelling-unit structures.

Volume I of the Reports on Population shows the 1950 population of each county and of each minor civil division within the county. It also contains figures for each incorporated place, for each unincorporated place with 1,000 or more inhabitants, and for incorporated places of 5,000 or more by wards. A special series of tables presents data for each urbanized area giving the incorporated places and portions of minor civil divisions within it.

Volume II of the 1950 Population Reports contains statistics on the general characteristics of the population. Chapter A of this volume repeats the figures on number of inhabitants as shown in Volume I; Chapter B presents demographic, economic, and social characteristics of the population; and Chapter C gives more detailed cross-classifications for States and large cities and standard metropolitan areas.

Census tracts.—Census tracts are small areas into which certain large cities have been subdivided for statistical and local administrative purposes. In most cases the tracts are permanently established, so that comparison may be made from census to census. The boundaries of tracts are established so as to include approximately equal numbers of inhabitants or equal areas; and each tract is designed to represent an area that is fairly

homogeneous in population characteristics. Although the tracted areas of some cities extend into the suburbs, the data shown in this report are restricted to the tracts within the corporate limits of the city.

Use of data.—The tabulation of housing characteristics for areas as small as city blocks provides descriptive material of considerable value for technical studies of housing in the city. The statistics will be useful in compiling totals for special types of areas that may be defined to meet the requirements of individual investigators. Users of the data should bear in mind that in practically all cases the data for a given block represent the work of only one enumerator. Consequently, housing characteristics for blocks are subject to a wider margin of error than is to be expected in the figures for tracts or wards which represent returns made by a number of enumerators. Misinterpretation of instructions by one enumerator may cause a significant bias in the statistics for a block even though it may have a negligible effect upon the figures for larger areas. For example, the enumeration of "condition" depended to a considerable extent upon the judgment of the individual enumerator. Also, failure to indicate the correct block number for a significant number of dwelling units may introduce errors into the block data.

Comparability with 1940 Housing Census data.—In the 1940 Census of Housing, reports entitled "Block Statistics" were issued as supplements to the first series of Housing bulletins. These supplements consisted of separate reports for each of the 191 cities which had 50,000 inhabitants or more in 1930.

In the 1950 reports, the block numbers used are different, in most cases, from those used in the 1940 reports. Therefore, to compare 1940 and 1950 data for a given block, it is necessary to locate the block on the maps to obtain the corresponding 1940 and 1950 block numbers.

The subjects in both the 1940 and 1950 reports are substantially similar. However, data on number of structures, year built, and mortgage status have been omitted from the 1950 report. Furthermore, in the 1940 reports average contract or estimated monthly rent was reported for all dwelling units while in 1950 average contract monthly rent is reported for some, and average value for other, dwelling units.

DEFINITIONS AND EXPLANATIONS

More detailed and complete definitions are presented in Volume I of the Housing Reports.

Dwelling unit.—In general, a dwelling unit is a group of rooms or a single room, occupied or intended for occupancy as separate living quarters, by a family or other group of persons living together or by a person living alone.

A group of rooms, occupied or intended for occupancy as separate living quarters, is a dwelling unit if it has separate cooking equipment or a separate entrance. A single room, occupied or intended for occupancy as separate living quarters, is a dwelling unit if it has separate cooking equipment or if it constitutes the only living quarters in the structure. Also, each apartment in a regular apartment house is a dwelling unit even though it may not have separate cooking equipment. Excluded from the dwelling unit count are large rooming houses, institutions, domitories, and transient hotels and tourists courts.

In the 1940 Census, a dwelling unit was defined as the living quarters occupied or intended for occupancy by one household.

A household consisted of a family or other group of persons living together with common housekeeping arrangements, or a person living entirely alone. However, the enumerator was not explicitly instructed to define rooms as dwelling units on the basis of cooking equipment or separate entrance.

The number of dwelling units in the 1950 Census may be regarded as comparable with the number of dwelling units in the 1940 Census. Some living quarters may have been classified as separate dwelling units in the one census and not in the other. Further, in the 1950 Census, living quarters with five or more lodgers were not tabulated as dwelling units; generally, such quarters were included in the 1940 dwelling unit ccunt. However, the net effect of these changes is probably small.

Occupancy and tenure.—Dwelling units are classified by occupancy and tenure into four groups: owner-occupied; renter-occupied; vacant nonseasonal not dilapidated, for rent or sale; and other vacant and nonresident. A dwelling unit is classified as owner-occupied if it was owned wholly or in part by the head of the household or by some related member of his family living in the dwelling unit. All other occupied units are classified as renter-occupied whether or not cash rent was actually paid for living quarters. Rent-free units and living accommodations received in payment for services performed are thus included with the renter-occupied units.

A dwelling unit is considered vacant if no persons are living in it at the time of enumeration. New units not yet occupied were enumerated as vacant dwelling units if construction had proceeded to the extent that all the exterior windows and doors were installed and final usable floors were in place. The classification "Vacant nonseasonal not dilapidated, for rent or sale" is descriptive of the vacant dwelling units reported in this classification. "Other vacant and nonresident" units include all dilapidated and seasonal vacant units as well as the not dilapidated units which were not for rent or sale.

Because of changes in enumeration procedures, the counts of total vacant units in 1940 and 1950 are not strictly comparable. In 1940, vacant units were enumerated if they were habitable; units uninhabitable and beyond repair were excluded from the enumeration. In 1950, units were included regardless of condition if they were intended for occupancy as living quarters. Therefore, no comparison should be made between the data on "vacant nonseasonal not dilapidated, for rent or sale" units from the 1950 Census and data in the 1940 Census reports.

In both censuses, dwelling units occupied entirely by nonresidents were included with vacant units not for rent or sale. Trailers, tents, houseboats, and railroad cars which were vacant were excluded from the dwelling unit inventory in both 1950 and 1940.

Condition and plumbing facilities.—Data on condition of a dwelling unit are shown in combination with data for selected plumbing facilities and are, therefore, limited to units for which both condition and plumbing facilities are reported. Plumbing facilities include water supply, toilet facilities, and bathing facilities.

The category "with private bath" includes those dwelling units reported with both a flush toilet and a bathtub or shower inside the structure for the exclusive use of the occupants of the unit. The category "no private bath" includes those dwelling units not having private flush toilet or not having private bathing facilities. The "no running water" category includes units with only piped running water outside the structure or with only other sources such as a hand pump.

A dwelling unit is "dilapidated" when it is run-down or neglected, or is of inadequate original construction, so that it does not provide adequate shelter or protection against the elements or it endangers the safety of the occupants.

Person's per room.—The number of persons per room has been computed for each occupied dwelling unit by dividing the number

of persons in the dwelling unit by the number of rooms in the dwelling unit. All persons enumerated in the Population Census as members of the household (including lodgers, servants, and other nonrelated persons) are counted in determining the number of persons that occupy the dwelling unit. The number of rooms in the dwelling unit includes all rooms available for living quarters throughout the year. Not counted as rooms are bathrooms, closets, pantries, halls, screened porches, and unfinished rooms in the basement and attic.

Color of occupants.—Occupied dwelling units are classified by color of head of household according to the definition used in the 1950 Census of Population. The group designated as "non-white" consists of Negroes, Indians, Japanese, Chinese, and other nonwhite races. Persons who are not definitely Indian or of other nonwhite race are classified as white.

Contract monthly rent.—Contract monthly rent is the rent, at the time of enumeration, contracted for by the renter regardless of whether it includes furniture, heating fuel, electricity, cooking fuel, water, or personal services.

Monthly rent for vacant dwelling units is the amount asked for the dwelling unit at the time of enumeration. The average monthly rent relates to renter-occupied dwelling units and vacant nonseasonal not dilapidated units for rent. Dwelling units which are occupied "rent-free" are not included with the units reporting rent.

Value of one-dwelling-unit structures.—Average value is shown for owner-occupied dwelling units and vacant nonseasonal not dilapidated units which are for sale only. Value is shown only if the unit is in a one-dwelling-unit structure without business and if it is the only dwelling unit included in the property. The value represents the amount for which the owner estimates that the property, including such land as belongs with it, would sell under ordinary conditions and not at a forced sale. For vacant units, value is the sale price asked by the owner.

Number reporting.—Occupancy and tenure are reported for all dwelling units, and color of occupants is reported for all occupied units. The corresponding distributions for these subjects in table 1 are based on all dwelling units and on occupied units, respectively. For all other subjects, the distributions are based on the units for which the specific characteristics are reported, that is, the "Number reporting."

The number of dwelling units for which the enumerator obtained no report on a particular item is shown for the city totals only; however, the number "not reported" can easily be derived for each area in tables 2 and 3 by subtracting the number reporting from the total number of dwelling units (or total occupied).

Block identification.—A map or series of maps is included in this report showing block numbers for each block, number and letter designations for tracts, and the names of principal streets.

Blocks are identified by serial numbers, a separate series of numbers being used for each tract. Thus, the location of each block for which data are presented in table 3 may be determined by referring to the tract and block number shown on the map. Similarly, data for a specific block may be located in the table by reference to the map for identification numbers of the tract and block.

If no dwelling units are reported for a block, the block number is not listed in table 3, although it is shown on the map. Dwelling units for which the block number was not reported are indicated in the table by the symbol "NR." Detailed data are not shown for such dwelling units, nor for blocks containing fewer than three dwelling units. Average monthly rent is not shown when the monthly rent was reported for fewer than three dwelling units. Average value is not shown when the value of one-dwelling-unit properties was reported for fewer than three dwelling units. All dwelling units are included, however, in the statistics for the city and for each tract.

Table 1.—CHARACTERISTICS OF HOUSING FOR THE CITY: 1950

Subject	Number	Percent	Subject	Number	Percent
OCCUPANCY AND TENURE			PERSONS PER ROOM		
All dwelling units	46,588	100.0	Occupied dwelling units		•••
Owner occupied Renter occupied Vacant nonseasonal not dilapidated, for rent or sale Other vacant and nonresident	15,640 30,360 278 310	33.6 65.2 0.6 0.7	Number reporting	43,592 1,553	100.0 96.6 3.4
CONDITION AND PLUMBING FACILITIES			CONTRACT MONTHLY RENT		
All dwelling units Number reporting With private bath, not dilapidated No private bath, with running water, not dilapidated. No running water or dilapidated Condition or plumbing facilities not reported	2.402	100.0 84.7 10.1 5.3	Renter-occupied, and vacant nonseasonal not dilapidated units, for rent—Number reporting		•••
No private bath or dilapidated	6,975	•••	VALUE OF ONE-DWELLING-UNIT STRUCTURES		
COLOR OF OCCUPANTS Occupied dwelling units		100.0	Owner-occupied, and vacant nonseasonal not dilapidated units, for sale only—Number reporting	1	•••
White Nonwhite	44,404 1,596	96.5 3.5	Total value or sale pricedollarsdollarsdollarsdollars	11,836	•••

¹Restricted to 1-dwelling-unit properties.

Table 2.-CHARACTERISTICS OF HOUSING BY CENSUS TRACTS: 1950

	. ,	All dwelling	units by o	ecupancy	,	by con	velling unit adition and ing facilitie		Occ	supied dwel	ling uni	ts		t monthly ent ¹	Value* of o unit s	ne-dwelling- tructures
Census				Vacant non-	Other		No	No run-		Persons room		Occu-		Average		Average
tract	Total	Owner occupied	Renter occupied	season al not dilap., for rent or sale	vacant and non- resident	Number reporting	private bath or dilap.	ning water or dilap.	Total	Number reporting	1.51 or more	pied by non- white	Number reporting	monthly rent (dollars)	Number reporting	value (dollars)
TOTAL	46588	15640	30360	278	310	45464	6975	2402	46000	4 5 145	15 53	15 96	2 92 94	33 .62	6973	11,836
1 2 3 4 5 6 7	1810 1181 1530 484 1133 955	811 412 189 76 165 160 213	973 755 1315 408 968 794 91 1392	5 5 14 2 44	21 9 12 1	1782 11655 1485 476 1105 904 89 1541	37 59 809 117 314 695	15532432 2432 2492 55	1784 1167 1504 484 1133 954 957 1605	1759 1162 1479 479 1108 903 89 1507	14 91 35 50 7219	19 33 1 29 160 41 28	941 748 1304 397 934 759 79	4034 3412 1919 3632 30840 3831 3831	468 138 20 36 11 43 47 88	15.494 10.584 8425 19.102 11.500 7409 14.074 8372
8 9 10 11	1661 1273 1276	357 473 564 885	907 796 783 426	3 5 6 4	7	1243 1249 1318 1302	251 91 75 46	37 5 31 22	1264 1269 1347 1311	1233 1246 1318 1281	62 13 17 7	25 16 8 6	870 775 736 386	32.71 41.43 47.10 39.79	207 589 111	8.596 13.844 16123 10.729
12 13 14 15 16 17	1325 1234 10778 10775 1279 1308	427 254 189 365 776 373 752	787 800 871 1400 580 893 544 761	1 1 7 4 4 2 5 2	12216217	1189 1046 1056 1739 1324 1287 1171	167 116 397 317 68 40 11	29 350 450 10 42	1214 1054 1060 1765 1356 1266 1296	1177 1017 1050 1739 1326 1254 1282 1179	20 57 78 64 12 86 4	165 113 11 19	753 7774 8550 13551 873 533 731	40.60 29.42 33.70 40.09 36.75 43.66 3938	452554638 46428	13.724 8155 8500 13.476 10.169 13.959 12.671
2 22245670	1194 95858 170907 182640	430 222 717 651 953 877 677	677 218 139 608 1189 11605	2 4 3 17 4 9 12 5	11 18 13 19 9 15	8 9 2 0 8 4 1 1 6 9 1 8 1 1 6 9 1 8 1 1 2 2 2 6 1 2 2 2 6	303 128 31 33 402 298 302	201 54 21 10 236 210 190	89369 98692 168652 12253	690 1809 2204 1228	3 9 4 2 1 4 4 5 4 7 4 4 5 5	31 34 83 312 92	1548	26.04 34.74 40.97 43.82 25.43 31.57 30.55 36.98 23.39	35 620 499 848 18 251 124	6.794 8.509 12.021 11.319 7.577 7.813 8.117
28 29 30	1337 1239 1107	221 349 236	1099 860 859 905	10 20 6 5	7 10 6 11	1313 1224 1089 1513	543 223 423 117	151 42 47	1320 1209 1095 1519	1184 1084 1502	4 9 5 0 4 1	19	837 839 885	32.87 22.46 31.91 25.12	33 169	9.937 7.030 11.363 9.071
32 33 34 35 36 37 38	1535 1394 1137 919 1273 1052 1201	249 368 437 758 531	905 1129 749 475 489 5128	8 7 4 20 5	13 3 6 4	1370 1084 906 1247 1037 1187	441 8 20 9 8	15 2 5 3 4	912 1247 1043	1109 893 1223 1022	1	5 4 3 2 3 1	732 454 483 500	4 0.0 9 3 4.7 9 4 6 3 0 3 9 .8 8 3 4 .7 4	94 222 636 193	9,258 9,286 11,596 13,747 7,817

For renter - occupied dwelling units and vacant nonseasonal not dilapidated units, for rent.
For owner - occupied dwelling units and vacant nonseasonal not dilapidated units, for sale only.

HOUSING-BLOCK STATISTICS

Table 3.—CHARACTERISTICS OF HOUSING FOR CENSUS TRACTS, BY BLOCKS: 1950

[Detailed statistics not shown for blocks containing fewer than 3 dwelling units, nor for dwelling units not allocated by blocks (designated by NR)]

		A	ll dwelling a	units by o	ccupancy		by ec	welling u indition a ing facil	and	Oc	cupied dwe	lling un	its	Contra	act monthly rent ¹	Value ² of unit	one-dwellin structures
Census tract	Block	Total	Owner occupied	Renter occupied	Vacant non- seasonal not dilap., for rent or sale	Other vacant and non- resident	Number reporting	No private bath or dilap.	No running water or dilap.	Total	Persons roor Number reporting		Occupied by non- white	Number reporting	Average monthly rent (dollars)	Number reporting	Average value (dollars)
1	12345678112	244 1627 4807 570 700 124	1679227 227 2359	11275279875 1224579875	1	1 1 2	2411 2617 480 5761834 124	4	4	242 1636 479 570 869 1224	24 162 367 469 554 768 124	11 211		7376178835 1224574835	5 1 1 4 5 1 1 3 9 5 5 7 2 4 8 9 5 7 2 8 8 3 3 8 3 8 9 8 9 8 9 8 9 8 9 8 9 8 9	11 31 10 9	13.18 11.55 8.13 9.02 10.50 12.85 18.66
	11678901234	6623467 23467 2385 5	13667 1300013 112112	531573723162 1132211	1	5	6623437 4472385 2385	7 1 2 3 1 1	6	65714 657234 672375	65714361275 444323	1		9956070158 421132211	33.67 38.93 26.62 31.56 458.65 47.40	3 16 2 5 4 6 3 11	11,00 10,62 7,60 6,37 11,00 15,00 11,81
	25678901 28901 3334	21 62 62 40 12 34 14 6	9617818023 22118023	11 31 11 11 9 14 23		1 1 1	21 62 83 12 27 34 14 6	1 4	3	2 9 2 8 9 9 2 7 4 4 6 2 9 2 1 2 3 1 4 6	2 9 1 6 9 2 7 4 4 6 6 1 6 1 6 1 6 1 6 1 6 1 6 1 6 1 6	1		9 2 31 11 19 132 2	30.22 35.61 38.63 42.66 37.76	14839111822	1322 1422 2639 1259 1086 1138
	35678123444444444444444444444444444444444444	836510851581	34 21 10 5 7 29 18 15	48 25 15 5 11 3		1	83 46 24 10 18 5	1 1 1		8265 108 185 18	8 4 6 5 1 0 8 5 7 1 5 7	1		48 24 15 5 11	3318 4354 4000 2740 4027 3733	10 5 3 4 5 2	9,900 14,900 11,000 10,000 18,400
	456 7890125456 444 44455555555	25 20085 4308 162673	18 15 12 34 98 11 66 67 73	8 10 11 6 1		1 2	255 2908562673 122 23311 4	2	2	265 2008 4008 14606 73	122 23311 4 73	1		97 10 10 6 1	50.00 58.28 38.20 41.60 44.66	408 3888 1465 365	1320 142 1350 144 1350 144 117770 10
	5 7 58 59 60	8 6 9 17	7 6 9 11	2	1	4	8 6 8 16			7 6 9 13	7 6 7 12			1		6 3 8 6 7 11	21.500 33.333 22.500 35.833 30.428 36.363
3	23456789011	2 42 32 25 20 7 19 13 143	115962286 1286	28 17 16 14 57 524 143		1	42 311 25 20 7 19 79 30 140	5 2 6 7 1 4 4 12	1	4325 207900 1900 143	42 32 20 7 179 30 142	1 1 1 1 4	1 7	27 116 14 57 524 143	23.62 29.33 30.331 22.44.0 24.42 27.70 21.9.0	6 3 3 4 10 4	8.416 8.000 7.000 9.000 7.900 9.125
	134 156 178 191 223 4	3147899433303 L	951698111233333	22611811314 11314 33460	1 2	1 1	29 1147 30 60 60 60 60 60 60 60 60 60 60 60 60 60	2 4 1 1 1 1	1	31 1127 379 653 83	31 111 27 37 29 62 52 63 88 22	1		2081181122489 11422489	35.8.6 35.3.5 35.3.45 35.3.45 35.3.6 36.3.6 36.3 36.3 36.3 36.3 36.3 36.3 36.3 36.3 36.3 36.3 36.3 3	1 16 10 5 2 3 8 3	9.916 6.850 9.400 9.666 12.750 10.000
	4501234567 8	1682 12007 12007 11551 27	2 177 90 115 111 117 14	14 05 55 10 56 76 67		1 2 1	15824007851 12221132	1	1	167 124 200 118 30	167 147 1240 207 1330	4	1	14855055666 166	3.7 8 5.7 8 5.8 5.8 6.6 0 3.7 2.8 5.5 3 3.7 2.8 5.5 3 3.7 2.8 5.5 3 3.7 2.8 5.5 3 4.6 3	1627505537	11.166 11.357 13,100 114.00 114.00 12.846 10.285

¹For renter - occupied dwelling units and vacant nonseasonal not dilapidated units for rent.

²For owner - occupied dwelling units and vacant nonseasonal not dilapidated units for sale only.

Table 3.—CHARACTERISTICS OF HOUSING FOR CENSUS TRACTS, BY BLOCKS: 1950-Con.

		Al	l dwelling an	units by oo d tenure	cupancy		by co	velling u ndition a ing facili	nd	Occ	cupied dwel	lling uni	ts		et monthly		ne-dwelling- tructures
Census tract	Block	Total	Owner occupied	Renter occupied	Vacant non- seasonal not dilap., for rent or sale	Other vacant and non- resident	Number reporting	No private bath or dilap.	No running water or dilap.	Total	Persons room Number reporting		Occupied by non- white	Number reporting	Average monthly rent (dollars)	Number reporting	Average value (dollars)
_ 3	7901234567	329 089 4437 997 830	1445 27098	33555416702 873 38882	5		303 1083 394 295 780	3672 2372 177549	183 4 176	379844433379830	3749 98394 332997 30	1 67 1 3 11	2	3634418 873 388872	18341 18741 18750 1650 16017 25041 1600 2000	1	
	1225567901	1131308533 11111111111111111111111111111111111	49 30 19 11 30 86 3	121 107 931 931 147 433 34	1 1 2	2 1 2 1 4 1	111313057688 111313057688	99563643561 1	92370129 143222	11170167697 1111307533	1284 11305 1155 1755 1755 1755 1755 1755 1755 17	9 14 5 4 1 6 10 5 4 2		11055905556 144534	18336 17936 19936 27746 27015 2015 2015 2016 2016 2016 2016 2016 2016 2016 2016	1 6 5 1 3	7750 6000 9666
4	1245678912	28 14 4 17 16 32	5 4 2 3 5 8 3	23 2 128	W		27 4 4 4 16 16 3	6	2	28 4 4 7 16 3	28 4 4 4 16 16 3		1	23	31.04	1 21 2513	18700
	1111112222	137922867348	26 56 12 911 1	1 31 33 30 19 157 47			37 37 37 42 27 8 16 34 47			379 379 428 157 48	377237342786778	1	İ	11198713476 13476	70.00 41.16 28.96 34.00 33.71 34.85 33.51 32.21	1	7300 17500
	2 4 5 6 8 9 9 2 3 3 R	198 444 125 21	12	19 48 24 13 10 35			19 48 24 14 12 35			19 48 24 14 12 35	1984442135	1		19 47 24 13 10 35	30.47 30.19 31.84 35.60 29.45	1 1	
5	12456780112	644 556 601 4097 553	13 21 22 15 16	577 313 359 409 409 839 35			63 47 34 64 69 4 4 9 5 5 5 5	9 10 5 1 29 466 3	15 37 1	64 54 55 66 791 497 553	47 35 66 70 86 408 97 55	1	4 L	44 30 52 46 64	22.0.60 22.0.92 27.2.92 27.2.91 217.3.54 260 260 250	1 1	
	13 14 16 17	5 3 7 6 0 1 9	21	4 3 7 3 9 8			5 1 7 5 5 1 9	}	4	5 3 7 6 0 1 9	55		1	41 7 33 8	23.48 31.42 30.66 36.50] 5 1	
6	1 3 4 5 7 8 9 1 1 1 1 2	20 28 11 67 101 84 100	3 6 2 13 8 11 16	17 22 9 54 92 73 84 75		1	82	7 50 85 13 30	4 49 83 6 14 27	20 28 11 10 10 8 10 8	1	1	7 1	17 22 7 5 5 8 4 72	20.86 28.7 29.75 25.35 28.8 25.4 24.9	2 3 1 5 5 5 5 1 1 1 1 1	
	1 2 3 3 4 4 1 5 5 1 6 6 1 1 8 9 2 0 2 1	28 31 105 18 49 17 28	1 9 1 1 8	27 22 105 17 31 11 22			2575 1005 1005 1005 1005 1005 1005 1005 1	15 10 11 5	10 10 3 3	28 33 103 44 44 12	2 2 2 2 2 2 2 2 2 2 2 2 2 2 2 2 2 2 2	3 7 4 1 3 9 7 8 8 2	1 2 1 2 1 2	2 4 10 5 10 5 11 2 6 1 4	25.3 35.5 29.6 27.9 20.6 25.1 38.8	8 1 3 4 6 1 3 2 3 3	7.714

For renter - occupied dwelling units and vacant nonseasonal not dilapidated units, for rent. For owner - occupied dwelling units and vacant nonseasonal not dilapidated units, for sale only.

HOUSING-BLOCK STATISTICS

Table 3.—CHARACTERISTICS OF HOUSING FOR CENSUS TRACTS, BY BLOCKS: 1950—Con.

		A	ll dwelling	units by o	ccupancy		by co	welling u ndition a ing facil	ınd	Oc	cupied dwe	lling uni	its		ct monthly rent ¹	Value of o	ne-dwelling- ructures
Census tract	Block	Total	Owner occupied	Renter occupied	Vacant non- seasonal not dilap., for rent or sale	and non-	Number reporting	No private bath or dilap.	No running water or dilap.	Total	Persons room Number reporting		Occupied by non- white	Number reporting	Average monthly rent (dollars)	Number reporting	Average value (dollars)
- 6	22	41 29	15	3 6 2 2			33.5 28.8	*4	1 2	41 29	3.5 2.9	2	6	20	3290 3672	9	6,0 5.5
7	3 11 17 19	8 3 9 8 1 57	1	~7 3 9 7	1		7 3 9 8	1 1 7 2	2	18 3 9 7	7 3 9 7	1	1 3 1 7	7 3 9 8	3628 4133 5077 3412		
	3.6 3.3	1.3	.2	10	1		13	15		13	13	2	17	10	35.68 4150		
8	1 2 3 5 6 7 9 11 11 13	7 13 55 85 7 53 15 4 11 97	1 4 4 2 1	6 9 1 8 7 5 1 10 7 3	1 18	5	7 11 80 50 12 4 11 97	1 30 2 2 11 89	2 1	7 13 55 857 535 14 10 74	7 13 50 7 50 12 10 74	8 1 2 20		5 7 79 7 47 11 3 11 77	34.00 61.71 57.44 64.00 6817 36.81 39.00 20.90 31.87	1070 1 1	
	1467 118 190 201 223 24	176 102 103 123 125 24 31 30 86	2 13 3 7 8 2 1 9 20 15	35 158 87 43 115 53 21 22 10 71	569	3	42 176 90 48 103 51 24 23 21 73	319980888739598	154	37 170 90 50 123 55 22 31 30 86	37 170 85 50 120 51 22 23 21 66	9 28 16 7 38 8 13	1 1 7	40 161 84 41 115 46 21	4330 4373 3900 5553 4413 3284 4309	3	45333
	22223555555555555555555555555555555555	14 47 91 30 33 33 15 81 9	1 6 8 8 4 9 5 8 1 4 9 5 8	10 41 81 83 22 30 25 70	2	2 1	10 47 91 987 337 15 84	7 326 255 15 17 474	1 13 11 1 9 3	14 43 90 338 339 15 85	1030877992331838	3 15 12 7 2 6 17 2	7 5	8160085680 2226680	5475 4653 4622 4251 5425 4732 4344 3833 3722	1 32229524	9.000 8.777 8.600 9.250
	35 36 37	11 75 81	12 14	9 63 67			11 63 66	10	1	11 75 81	11 63 66	25	1	8 53 55	29.50 38.58 32.45	4	6.375
9	123456789	422555 2555 1112 1124 121	8 10 13 34 35 12	34 27 15 50 81 73 89	3	2 1	42 30 25 63 108 112 99 123	18 18 16 23 32 30	2 19 12	42 32 25 63 115 108 101 124	42 31 25 63 107 108 100	4 4 4 7 124	5 4	347 215 77 73 857	4132 4907 3250 2896 2627 2763 2645 27.48	2 5 1 7 1 2	8180 9785 7166
	10	22 52 57	16 10	6 42			22	117		2 2 5 2 5 7	22	6		6 38	25.00 38.68 37.15	1 9	8.333
	12 13 14 15 16 17 18 19 20	57 42 71 107 172 37 49 12 36	24 10 27 46 54 12 14 59	33 30 44 60 117 25 35 7 27	1	1	55 41 69 104 169 36 48 12 36	17 25 22 7 30 27 1	1 1 1 1	57 40 71 106 171 37 49 12 36	52 40 68 104 168 36 48 12 36	1 3 3 8 2	5 2 7	33 8 35 5 10 25 3 7 27	3715 48.85 40.63 33.88 35.08 2616 28.70 30.85 22.62	11 5 15 4 3	9.666 6400 7.800 7.806 8.346 8.125 7.666
10	1 2 3 4 5 6 7 8 9	77 455 65 23 99 154 1403 1544	31259 1259 1390 1390 463	41 310 46 111 604 951 39	112	2	73 43 54 65 22 97 153 140 145	1 1 13 14 14 2 6	1 1 2	77 455 653 99 1547 1542	7435 653 218 153 157 142	1 1 1 3 1	1	310 310 310 310 310 310 310 310 310 310	35.34 31.87 30.56 28.30 37.60 39.57 32.01 31.60 34.07	5	10500 9788 13111
	11 12 13 14 15	39 66 40 64 4	12 22 26 16	27 44 14 48 4	1		39 64 40 61 4 28	12 6 14		39 66 40 64 4 28	39 66 40 64 4	1 1	·	26 43 13 48 4	40.88 39.74 33.23 25.31 25.40	12 20 5	8.41 8.57 6.80 7.12

¹For renter - occupied dwelling units and vacant nonseasonal not dilapidated units for rent.

⁸For owner - occupied dwelling units and vacant nonseasonal not dilapidated units, for sale only.

Table 3.—CHARACTERISTICS OF HOUSING FOR CENSUS TRACTS BY BLOCKS: 1950—Con-

	1.2							ING .		CENSU	S TRA	CTS,	BY BI	OCKS:	1950 – Co	n.	
		A1	l dwelling an	units by oc d tenure	cupancy		by co	velling ur ndition a ing facili	nď	Occ	upied dwel	ling uni	ts		ct monthly rent ¹		ne-dwelling- ructures
Census tract	Block	Total	Owner occupied	Renter occupied	Vacant non- seasonal not dilap., for rent or sale	and non-	Number reporting	No private bath or dilap.	No running water or dilap.	Total	Persons room Number reporting		Occupied by non- white	Number reporting	Average monthly rent (dollars)	Number reporting	Average value (dollars)
10	0115456789 2222222	1 55 3 2 3 0 4 5 4	42 1299 129 135 2	1133 233 142 1			14537730354	1		1553 7733 10454	1 5 3 0 3 0 3 5 4	1	2	10 23 39 14 21 2	3590 22.50 27.56 30.71	2 9 4 6 2 4 1	8.000 6.250 4.083 7.375
11	1 2 3 4 5 6 7 8 9	223352266347 22127	144594226045	159 84 147 550 40 13	2 1		9335106247 6212	1 2 2 1 1	1	9333 576 212 76212	22323 3311 62246	1 1 1 1	1	15 9 8 137 48 40 12	53525 51215 51215 539.045 335.58 5725 5725	5792 192826 237	13.000 12.285 14.389 21.416 11.312 9.583 17.461 14.571
	11 12 13 14 15 11 11 11 11 12 12 13 14 15 16 17 18 19 19 19 19 19 19 19 19 19 19 19 19 19	32306 2306 2217 58822 4622	18 104 16 133 217 259	14 13 26 10 8 23 36 30 37 62	1	1 1 1	32 346 260 466 566 461 84	1 1 2 1 2	2	32 32 30 50 21 46 57 47 62 91	322660557 4224557 466	1 1 1	}	133296339551 2332551	42.00 3415 36.77 55.88 6413 4236 51227 3441 4921	9162794222	10.555 10.833 13.666 13.428 11.666 11.000
	123456789	811341 1044 1054 9167	6664831935 1315	157312016 31263755	1 1	1 1 1 1 1	8 419 39 1033 47 88 84 69	1 29 4 157 23	1 263825	7 41 31 41 104 53 89 84 71	7 41 31 41 104 48 88 83 68	11 13 14	6	2162180 2262 6262 745	50.47 36.00 37.77 36.26 38.14 36.80 40.02 42.02	4 6 3 4 11 2 5 8 9	16253 172560 14257 14257 116025 12722
12	123456890111	222 18008 1008 427 13	1 8 6 9 5 3 B 0 8 1 8 1 8	8 4 8 2 5 1 4 7 5		2 3 1	118100 40882 173	16 3 2 1	13	12 16 10 37 8 42 17 13	11 16 10 3 7 8 42 17 13		1	6 3 14 2 5 14 6 4	4716 3533 3992 5020 3578 2700 6875	17 4 2 18 7	20.833 15.666 8.060 7.205 8.375 10.444 12.357
	11145678901 1211221	114 215 229 233 84	8 4 12 19 14	3 9 6 7 1		1	1141252290384			114 215 2219 2338 4	11 19 25 21 20 37 2		1	6		4 8 1 4 7 9 9 9 3 8 4	10.916 15.000 10.475 14.75 121.33 18.33 18.33 17.2
	22345678901	4 2 5 2 8 1 2 2 2 3 1 2 6 9 3 1 2 6	17 20 16 9 11	7 22 11 11 10 25 5			41 24 12 22 23 26 93 26			425 228 218 226 231 226 231 231 236	41 21 22 25 21 26 7 11 21			1 8 1 1 0 2 5	5512 541	21 10 11 19 9 8	17.018 17.357 22.600 28.000 19.555 23.187 16.228 18.2018 18.2018
	3334567890	3 1 7 1 0 1 1 2 6 3 4 1 7 1 9	2 2 7 8 4 1 8 9 1 1 6 1 5 1 5	1 1		1	3 1 7 10 11 26 3 4 7 1 9	3 1		3 0 7 1 0 1 1 2 6 3 4 1 7 1 9	7 11 26 34 17		1	13	45.1 51.3 36.4 41.8 61.7	7 8 4 4 7 6 13 10 6 11 3 5 11 3	1235 1700 2200 1500
	41 42 43 44 45 46	23 28 29 33	14 11 19	9 16 10 14		1	23 27 29 32 37	1		23 27 29 33 37	2 3	7 9 5 7		15	45.6	6 12 7 6	1500

For renter - occupied dwelling units and vacant nonseasonal not dilapidated units, for rent. For owner - occupied dwelling units and vacant nonseasonal not dilapidated units, for sale only.

HOUSING-BLOCK STATISTICS

Table 3.—CHARACTERISTICS OF HOUSING FOR CENSUS TRACTS, BY BLOCKS: 1950—Con.

		T	ll dwelling				All d	welling undition a	nits and		cupied dwel			Contra	ot monthly	Value ² of o	ne-dwelling- tructures
Census tract	Block	Total	Owner occupied	Renter occupied	Vacant non- seasonal not dilap., for rent or sale	Other vacant and non- resident	Number	No private bath or dilap.	No running water or dilap.	Total	Persons room Number reporting		Occupied by non- white	Number reporting	Average monthly rent (dollars)	Number reporting	Average value (dollars)
12	7890123456 44455555555555	532256111418 535435611	312891 3191225 22521 1107	1046496211	1 1	1	530245516 5455164 118	2 1 1 10 1	1 1	5122555 45591 4118	1224597 53544597 118	1 1	1 1 1	19565841 2112121	42.00 48.7.6.19 43.19.03 44.1.6 41.6	11133579885	12.29 0 14.552 13.300 14.857 15.158 176.50 27.650
	57 58 59 60 61	3 3 5 5 5 6 2 5	30 5 40 5 8	15 1 17		77	32 55 56 25	4	4	33 5 5 5 6 25	32 5 55 6 24	1		3 9 1 15	35.33 49.22 42.06	255653	18.700 16.000 13.707 8.860 6.200
13	1 2 3 4 5 6 7 8 9 10	8237668891 355	8 16 29 19 2 17 11 20 28	206447 447397 4481	2	1	22376238891 551	1 4 3 2 10 2	1 2 2	23364658888 7665331349	2324837889 23765331349	1 1 1 3		9655486491	063661457 1572323849 5201898795 43545	2392534 91	15.833 10.500 11.800 10.166 9.500 9.388 8.272
	1456790123 1222	93251997 63627 167	253283918 113212 12212 2	71 2011 47 18 40 18 49 141		1 1	913550995551 6151	92 75 14 12 16	2 6 1 11	97 333 65 31 69 77 167	93135509997655	2 1 2 1 2	7 2 9	8915874217 6114131413	3196360634 3302350162 3624403602162 3624440362462	5421434 1434413	1 0 0 0 0 8 2 5 0 8 7 5 0 9 2 5 0 7 7 5 0 2 3 6 6 6
	2 4 2 5 2 6 2 7 2 8 2 9 3 0	3 0 4 5 2 1 7 1 3 5 7 2 3	15 14 7 26 8 9	15 310 444 215 16	2 2	4 1 1 1	26 45 21 70 29 57 23	6 10 1 5 1 37 10	1	30 45 17 70 29 54 20	29 457 67 29 54 20	1 1 3		13 28 44 26 16	44.00 45.88 47.75 37.61 42.63 47.23	1 8 2 5 4 2	12,937 15,400 12,375
14	1 2 3 4 5 6 7 8 9 10	27 45 745 49 35 55 55 54	7 112 8 8 18 127 17	5261186556 4233333	2 1 1	5 1 2	6 4 4 8 9 9 5 5 5 5 5 5 5 5 5 5 5 5 5 5 5 5 5	6 27 17 11 3 19 6	2 1 2 1 1	703 4889 6499 55363	937884183 546425545	4 6 4 2	21 7 10	814117665 535423333	44.55183094355.597	ភេទ។ ឧ ភភ	16.000 16.600 10.333 8.200
	11 12 13 14 15	53 49 94 132 176 80	15 20 22 12 31 34	38 28 72 119 141 43	4 3	1	53 48 91 130 169 76	28 3 1	1 3 1	53 48 94 131 172 77	53 48 90 129 168 76	2 8 1 26 4	2	36 27 67 114 141 39	29.16 32.55 47.00 55.74 44.28	556787	10500 10900 12833 15285 13750 22571
15	235678901112	499 719 1251 1251 74 512	1 7 15 14 18 18 4	3227 857 1036 465 75	2	3 4 1	19 98 70 127 157 47 91	6 8 1 71 95 13	1 50 85 2 5	197 971 126 151 70 45 92	39 99 70 126 157 459	3 2 14 15 8	15 13 85 20 14	2214854255 185036 37	49.25 27.74 31.093 201.32 201.32 34.71 35.56	4 1131	8.625 6.000 5.900
	13 14 15 16 17	63 131 20 91 79	22 19 21 21	41 112 18 70 54		3	62 127 20 91 76	77 2 52 50	3 12 1 49 42	63 131 20 91 76	62 128 20 91 76	1 4 5 7	1 4	40 109 17 68 54	3535 2970 4452 2973 3244	1 2 4 7	5.625 10.357
16	1 2 3 4 5	46 18 73 38 60	8 12 4 13	38 18 61 34 47			44 16 35 5	2 7 28 14	2 10 3	46 18 73 38 60	46 16 69 36 57	2 4 5 2		38 17 57 34 45	25.57 31.11 26.96 21.91 26.13	2 1 2	

For renter - occupied dwelling units and vacant nonseasonal not dilapidated units, for rent.

For owner - occupied dwelling units and vacant nonseasonal not dilapidated units, for sale only.

Table 3.—CHARACTERISTICS OF HOUSING FOR CENSUS TRACTS, BY BLOCKS: 1950—Con.

		·Al	l dwelling an	units by o	cupancy		by co	welling u ndition a ing facil	ınd	Oc	cupied dwe	lling un	its	Contra	ct monthly rent ¹		ne-dwelling- tructures
Census tract	Block	Total	Owner occupied	Renter occupied	Vacant non- seasonal not dilap., for rent or sale	Other vacant and non- resident	Number reporting	No private bath or dilap.	No running water or dilap.	Total	Persons roor Number reporting		Occupied by non- white	Number reporting	Average monthly rent (dollars)	Number reporting	Average value (dollars)
16	6789011231123115	8161280886 5633354533	1 9 4 6 1 8 6 2 0 0 1 1 1 1 1 1 1 1 1 1 1 1 1 1 1 1 1	8224004675 11534675	1	. 1	4861280686 5533354533	329 3801177 1751	2 1 10 1 1	561600 154087 576	5658689876 1 1	2 922	11 31 7 2 5	7025399585 4522043422	10284771152 33286552759 33866552759 23866552252 225759	1 3 1 5	5.666 9.400
	167890223456	30 44 3 19 66 47 50 68 68	7 10 63 10 19 29 17	2243333738 15333155 155	2	1	282384 164749 11668	2 3 4 35 2	4	29 443 1667 52028 1668	29 43 19 647 528 1166 68	3 15 11 12	7	22131655780 15331450	27.425 27.25 24.25 24.25 24.50 29.89 27.347 27.84	1 3 2 2 2 1	9166
	27 28 29 30 31 33 33 35 35	47 759 761 553 47 3	1827753385	25555555555555555555555555555555555555		1 1 1	47 70 68 76 41 49 42 47 32	12 9 7 38 17 17 8	5 3 3 9 5 9	47 72 69 76 40 43 47 32	47 72 68 76 40 48 42 47 32	3545 112	335 5937	8009441886 854523232	2 4.42 2 5.9 7 3 2 7 9.2 0 2 4 2.2 2 2 7 7 9 4 5 7 5 5 5 5	7 5 3 1 4 2 2 1	6.885 8.100 6.666 5.375
17	1 2 3 4 5 6 7 8 9	7962151659	7 9 3 1 1 6 5 8 5 4 7	213 3112	1 2		7962951659	1 2	1 1	7 9 5 2 2 1 5 1 6 5 9	7 9 5 2 9 9 1 1 6 5 9	1		1111 3112	5833	6990757425	11.500 11.793 11.925 15.752 11.42 11.00 12.300
	1234567890	27 66 192 10 17 47	4 4 4 5 6 6 7 3 8 21	321362 96 26		1	7 6 6 17 12 10 17 47	1 3 1	1 1 1	7 66 192 129 3 17 47	7 6 6 18 12 9 3 17 47	1	1	311262 95	65.00 39.66 37.88 37.84	3455453	10166 12200 67700 11266 10500 9266
	1234567890	217 71646 1146 12359	7 9 3 3 2 8 1 0 8 1 5 1 9 2 1	14 88 38 46 66 8 15 38		1	21 17 70 16 14 16 14 23 34	2 1 2 1 1 8	1 7	21 17 716 114 114 23 59	2171646 11146 11235 5	1 2 1 1		14 37 4 6 6 6 8 15 36	4328 43751 3751 2675 30.85 357.53 257.53 477.80 477.2	885850 118	9,000 7,562 9,002 8,400 11,000 10,90
	31 32 33 34 35 36 37 39 40	1565254699 157322	23 128 319 235 128 317 235 25	28 47 33 38 11 2	1	1 2	315578 1557181 273499 29	104	104	2565253597 1582273297	215558133496 21571273226	1 1 1	5	26 42 11 36 19 12	43.80 46.45 36.88 34.89	29 7 11316 1154 21	18,777 10,8509 17,0762 15,4163 11,456 11,458 11,458
	41234 4467 4467 4890 551	14468832633 3312633	72863636255120030	112725771333		1	1944588332633242	1 1	3	18 44 35 8 33 33 16 33 43	1844588332633 3326332			11 31 27 22 57 7 12 12	43.00 29.38 31.37 29.45 28.00 38.00 52.57	1 341 180 1152 1152	14333 11500 18277 19850 16642 17033 12654
	52 53 54 55 56 57	42 27 20 9 48 34	23 14 8 20 7	17 12 11 17 28 27		2 1 1	38 25 20 8 45 32	108	7 6	40 26 19 9 48 34	40 25 18 9 48 34	1		16 11 11 7 28 26	4418 50.09 45.00 42.28 44.78 25.07	1 6	14192 16000 11000

For renter - occupied dwelling units and vacant nonseasonal not dilapidated units for rent.
For owner - occupied dwelling units and vacant nonseasonal not dilapidated units for sale only.

Table 3.—CHARACTERISTICS OF HOUSING FOR CENSUS TRACTS, BY BLOCKS: 1950—Con.

		A	ll dwelling	units by oc	cupancy		by co	relling u ndition a ing facili	and	Oex	upied dwel	ling un	its		ct monthly rent	Value of o	ne-dwelling tructures
Census	Block				Vacant	Other	prumo		No		Persons						
tract	Diock	Total	Owner occupied	Renter occupied	non- seasonal not dilap., for rent or sale	vacant and non-	Number reporting	No private bath or dilap.	running water or dilap:	Total	Number reporting	1.51 or more	Occupied by non- white	Number reporting	Average monthly rent (dellars)	Number reporting	Average value (dollars
18	12745678	6227 2 2 3 8 1 1 7 1 4 1 2 2	23 1 8 2 1 5 4 9 3 8	428 191 96 1145 1454	1	1	652 2263 1569 194 121	2	1	6227 237 1568 1194 122	652 253 1567 1693 1119	2 2 2	2 1	48 17 147 1075 183	54.04 34.50 43.11 40.52 35.79 38.15	873 9634	11.75 110.0 10.66 13.2 9.33 12.66
	9 10 11 12 13 15 16	75 4 54 243 67 31 42	3 2 1 8 2 9 2 5 1 8	36 208 42 20 32	1	6	74 3 54 238 67 31 42	6 1 5 2 11 2	2	75 4 54 237 67 31 40	75 3 54 235 67 30 40	1 74 1 3	5 1 2 6	42 3 36 202 41 20 32	31.28 29.00 41.55 34.98 29.04 27.85 31.90	11 2 6 7 2	9.00 7.42
19	1 2 3 4 5 6 7 8 9 10	3286315570332 15312	28 24 416 31 32 8 33 11	64 157 20 5	1	1	347 553 437 133 12	1 1 1	1	34 28 56 13 51 37 93 31	348 285 1507 933 11			543 1370 251	46.00 45.00 43.76 51.42 41.90 49.40	25541879351 1279351	1428 151 1452 1227 1503 1606 1608
	11 12 13 14 15 16 17 18 19 20	38 10365 1365 186 1035	38024117495 25	2 4 46 33 1 8	1	1 1 1	3 8 10 13 5 15 8 6 6 10 3 4			38 102 126 135 183 67 103	38 102 335 183 65 103			1 4 44 30 1 9	43.00 49.56 46.70 43.11	370 123 8115 82	15.0 16.4 16.6 16.0 14.7 14.3 12.4 13.3 14.3
	21 23 24 56 26 27 28 29 20 20 20 20 20 20 20 20 20 20 20 20 20	1323 1030 1564 2160 2100 47	11445 163192 1971	3 11 38 15 6 14 8 7 13 26	1 1	1	13 22 1009 163 21 120 47	1		132 1022 1556 1530 120 120 47	132 1019 163 206 206 46	1 1 1		3 13165 158736 126	35.00 36.27 47.91 46.00 36.16 43.80 57.50 24.42 31.92 35.76	7 2 5 2 5 5 5 7 7 5 9	11.7 14.9 15.2 11.0 11.2 9.5 8.0 10.5
	3123 3334 335 335 356	70 100 41 108 99 29	40 45 15 45 38 11	30 55 26 63 59 18		2	70 100 41 102 96 29	1 1 1	1	70 100 41 108 97 29	70 100 41 106 94 28			355088 651	5010 3996 4224 4277 4618 3633	17 12 3 10 11	143 116 110 96 110 130
20	12334 5679 1011	234 2014 2033 2033 2334 3034 3035 3035	5554197617 11217 11217	689639292 1 811223 1 123	1	1	233374 23374 13399 2354 30	1 12	1.	21 334 200 34 38 29 35 43 30	23374889 29338233430	40		187 182 127 108 120 13	4333 4488 5237 4358 4505 4455 4455 3679 3992	10 7 9 8 14 10 9 3 8	12451122211221122112
	123 145 1167 117 1190 21	7 28 29 27 16 57 120 70	3 6 25 53 17	1791102 211026535			7 28 28 24 16 56 117 63	66	1	7 28 29 27 4 16 57 120 63	120 70	2 1	1	168 168 201 305 5535	4018 33.44 42.60 40.77 33.53 32.43 34.28 35.62	3413158612	143 102 100 120 115 128
	22 23 24 25 26 27	49 49 29 33 99 25	25 19 11 6 27	24 29 18	1		48 48 29 33 97 20	1 1		49 48 29 33 99 25	48 29 33 97	1		24 28 18 25 71 14	3 4.9 5 4 0.5 3 3 3 2.9 2 3 9 9 8 6 2.0 7	4 2 1 4 1	144
21	1 3 4	32 1 22	.	1 .		3			24	29	i .	- 1	L 1		29.06		4.

Table 3.—CHARACTERISTICS OF HOUSING FOR CENSUS TRACTS, BY BLOCKS: 1950—Con.

		A	ll dwelling ar	units by o	ccupancy		by co	welling u indition a ing facil	and	Qcc	cupied dwel	lling un	its		ct monthly cent ¹		ne-dwelling- tructures
Census tract	Block				Vacant non- seasonal	Other		No	No running		Persons roon		Occupied		Average monthly		Average
		Total	Owner occupied	Renter occupied	not dilap., for rent or sale	and non- resident	Number reporting	private bath or dilap.	water or dilap.	Total	Number reporting	1.51 or more	by non- white	Number reporting	monthly rent (dollars)	Number reporting	value (dollars)
21	5 6 7 8	10 23 12 5	3 10 4 2	7 13 8 3 15 17			10 23 12 5	9 12 13	9225 125 17	10 23 12	10 23 15 21 24 80	4 1 1	6 6	7 13 8	31.57 3638 3425	2 2	
	5 6 7 8 9 11 12 13	125 224 80 126 16	2 6 7 25 4 2	15 17 55 8 14 15		1	21 24 79 12 16 16	12 125 17 48 1	9 17 44 1	25 21 24 80 12 16	21 24 81 16 16	1 4	1	157 157 15 15 15	2520 2520 2615 2428 2476 2566	2 1 4 1	5.750
	15 16 17	88	3.3 1.5	5 4 3 3		1	87 47	4	4	87 48	83 45	5	3	49 31	2710 2793	9	7.588
	18 21 22 23 24 25 26	1 7 58 336 96 38 13	2 18 13 5 19 11	5 39 19 11 77 26	1	1	7 57 31 15 96 37	1 1 5 17 10	1 1 3 5	7 57 32 16 96 37 13	7 56 31 15 97 13	1 1 1	2	5 40 16 10 77 27	33.00 31.70 28.56 31.70 26.00 23.92 16.66	121122	
	29 30 31 32 33	27 49 92 43 28	1 4 8 9	26 45 81 34 27		3 1	25 49 90 42 28	17 11 55 10 14	11 5 16	27 49 89 43 27	27 49 88 43 27	4 3 9 1 1	21 6 14 8	26 44 77 33 27	1953 2397 2597 2681 2022		
33	1 2 3 4 5 6 7	8 10 15 12 5 1	7 6 14 12 4	1 36 11		1	6 9 13 10 5	1		8 9 15 12 5	7 9 15 11 5	1.		3 1 1	21.56	6 6 12 10 4	7333 8416 9833 9320 6950
	11 12	1 7 7	1.3 5	3 2		1.	17 5	6 2	2	16	1.6: 7	1		1 1		1,3 5	9.330 9.300
	1345 156 1169 1169 232	1663706615 16637	6 4 3 3 3 9 5 14 4	2 5 1 2	1		6637965	1	1	6637 105 165	6637 105 16	1 1		2 5 1 2	53.00	6431954 143	10.666 10.250 12.333 81.66 11.700 9.035
	2467820154 2273354	10825176644	93 13 1 65 4 30 4	15 2 1 1	8		9 18 3 7 65 32 4	9 1 2	8 1. 2	10 18 3 7 6 4 34	10 17 3 7 64 34	2 1 3	7 3 2	15 2 1 22	23.60	83 13 1 55 48 24	8.437 8.830 7.600 9.800 8.000 9.196 9.750
	35 36 37 38 39 40 41 42 43 44	9 13 16 37 17 179	836 163 275 27	1 4 2 2 1		1	9 12 16 3 5 8 14 9 3 7	1		9 13 16 3 36 9 17 93	9 12 16 3 3 8 16 9 27	3 2 1		3 2 1	30.33	8 16 16 27 10 19 27	8.875 9.883 10.437 10.240 6.200 9.600 6.777
	456789912355555555555555555555555555555555555	25 8 10 10 7 7 6 7 18 2	18 7 10 10 6 7 6 3 9	1 1 9			24 7 100 7 7 6 7	1 1 4		25 8 10 10 7 7 6 7	24 7 10 10 7 7 6 7	3	1	3 1 1 4 7	41.66 40.75 35.00	1650957626	8,000 8,100 9,058 8,560 8,142 7,666 7,750
	5 5 5 7 8 9 5 5 5 5 5 5 5 5 5 5 5 5 5 5 5 5 5 5	2 4 5 2 4	2 5 2	2		1	4 5 3	1 3 1	1 3 1	4 5 3	4 5 3	1 2	3	2		25 2	4.400
	60 61 62 63 64	1 3 4 8 8	2 4 5 6	1 3		2	3 4 7 8	3 3 1 1	1 3	3 4 8 6	3 4 8 6	1 3		1 2		2 4 4 6	4.750 6.875 7.250

Table 3.—CHARACTERISTICS OF HOUSING FOR CENSUS TRACTS, BY BLOCKS: 1950—Con.

		Al	l dwelling ar	units by oc	cupancy		by co	velling un ndition a ing facili	nd	Occ	upied dwel	ling uni	ts		et'monthly ent ^t	Value ² of or unit st	e-dwelling- ructures
Census tract	Block				Vacant non-	Other	7	No	No		Persons roon		0		Average		Average
uaci		Total	Owner occupied	Renter occupied	seasonal not dilap., for rent or sale	vacant and non- resident	Number reporting	private bath or dilap.	running water or dilap.	Total	Number reporting	1.51 or more	Occupied by non- white	Number reporting	monthly rent (dollars)	Number reporting	value (dollars)
22	65 66 67 68	2 2 7 5	4 3	3 2			7 5	3	3	7 5 8	7 5		1	3 2	30.66	4 3	4.875 4.500
	70 71 72 73 74 75	8 7 9 10 19 37	3 7 7 9 8 15 35	2 3 2	1		8 7 9 10 19 36	1 3 2	1	8 7 9 10 18 37	5 8 7 9 10 18 37		2	1 1 1		7 7 9 8 13 32	8.500 8.428 8.722 7.725 8.292 8.131
	77789012345	667 868 54 111	6 16 6 5 8 5 3 8	4 1 2 1 1 4 1		6	6 2 4 5 8 6 8 5 4 12 10	4 3 3 3	1 1 1	60786855412	69786854210	1 1	1 2	4 1 2 1 4 1	31.50 37.50	6 1 5 6 5 7 5 8 9	9,166 7,916 7,386 7,500 6,250 7,500 5,666 9,287
	8 6 8 7	9	9 5	8		1	9	5 2		9 7	9	1		2		9 5	5.92 6.02
	89 90 91 92 93 94 95	2 4 7 11 11 10 4	25 55 47 64	225743		1	4 7 11 11 11 10 4	1 4 6	2 4	4 7 10 11 11 9 4	4 7 10 11 10 9	1		2 1 5 6 3 3	43.00 28.33 39.00 58.66	4 3 3 4 3 4	7.37 510 716 10.72 9.00 8.50
	97 98 99 100 101 102 103 104 105 108	6 4 7 6 4 7 1 3 7 1 3 7 1 2	62 65 4.7 9 22 7	1 1 1 10 4 15		1	6 4 7 6 4 17 13 37	2 2 1 1 1 2	2 1 1	6 3 7 6 4 17 13 37	6 37 6 4 17 12 37 15	1	2	1 1 1 9 4 157	46.66 38.00 39.00 30.14	5 16 5 3 4 8 7 2	7,06 9,33 11,20 11,66 10,87 13,12 7,45
	109 110 111	20 28 29	6 10 11	14 17 18		1	20 27 29	10 10 7	1 4 2	20 27 29	20 27 29	1 2	4	12 17 15	2425 2952 26.66	3 5 8	8.3.3 9.8.0 6.6.8
23	2 3	4 5	4 2			3	4 5			4 2	4 2		-	-		4 2	13.87
• .	4 5 6 7	5 1 2 6 1 6	6				6			6	6					6	1208
	8 9 10 12	6 8 11 4	8	1			6 8 10 4	1		6 8 11 4	6 8 11 4			1 1		4 7 8 3	2112 1614 1281 118
	13 14 15	2 6 2	4	2			6			6	5			2		. 3	9.0.0
	15 17 18 19 20 21 22 23	13 12 13 13 17	12 11 8 3	1 1 5		2	13 12 12 3 9			9 13 12 13 3 7 17	13 12 11 3		1	1 1 5	3720 48.00	6	115 113 121 128 236 180
	24 256 227 228 230 312 333	2 3 2 1 0 1 5 6 1 8 5 9 1 0 1 6	17 10 15 12 46	1 5 13		1	32 10 15 17 59 10	67	6	32 10 15 17 59 10	10 15 6 17 57 10		1 5 4 9	15 1 3 10 1	3533 2133 3900	12 5 12	125 136 140 198 117 126 121
	34 35 36 37 38 39 401 42 43	19	16	3		11	19	1 2 2 1 5	115	18 12 14 45 31	1 8 1 2 1 4 5 3 1 5 1 0		1 5	1 4	3625	7 31 22 5	111 121 119 122 147 54 55
	42	1	'∥ '	10			15	, 1	1	19	19	7	ī í	10	40.5	3	143

Table 3.—CHARACTERISTICS OF HOUSING FOR CENSUS TRACTS, BY BLOCKS: 1950—Con.

-				l dwelling		<u> </u>	-	All d	welling u indition a	nits ind			ed dwelli			Contra	1950 — C	Valu	ie ^s of one- unit stru	-dwelling-
C t	ensus tract	Block	Total	Owner occupied	Renter	Vacant non- seasona not dilap., for ren or sale	and non-	Number reporting	No private bath or dilap.	No runnin water or dilap.	Tot	al N	Persons room umber porting		Occupied by non- white		Average monthly rent (dollars)		mber	Average value (dollars)
	23	45 46 47 48	24 25 4	14 11 3	9 14 1	1		24 25 3	1		2	2 3 2 5 4	23 25 4	1		10 13 1	4 6.50 3 6.7	5	7 7 2	9642 13071
		49 52 53 54 55 56	20 20 35 55 38	20 3 4 5 30	1 8			20 3 5 5 38	1	1		2 0 3 5 5 3 8	20 5 5 38	1		6	341	6	20 3 3 5 21	8250 8666 9666 7120 9404
		57 58 59 60 61 62	29 15 17 31 19	17 10 12 22 14	12 5 5 9 5			29 15 17 31 19	1 1			29 15 17 31 19 4	29 15 17 31 19 4	1		10 5 5 9 5 1	43.8 42.0 50.8 44.7 37.2	0 7	10 5 8 18 11 5 3	12300 9600 8062 15472 8272
		63 64 65 66	6 4 6 4	5 5 6 4	1			64			L	6	4 6 4			ī			3 6 4 9	9,000 10,000 11,500 9,355
		67 68 69 70 71	10 56 27 17 12	1 3 4 1 2 1 0	1	1	1 1 2	27	1	- 1		10 54 26 17 10	10 54 26 17 10			21 13 7 2	48.4	6	24 6 4 5	11895 14000 15000 17000
	24	1 2 3	7 3 2	3:		L		32				7 32	7 3 2			1	1		7 24	11071 10229 11781
		4	2 2	2 📗) :	3		2:	- 1			22	22			1			16 30	12.786
		4 5 6 7 9	46	4 (5 4 3	1 1	5		5 1		1	41 5 5 4 7	39 5 5 4 6			1			1 4 3 7	21000 11833 12000
		11			7 5.			1	5			5	5						5	11300
		135 16 19 20 21 22	1	2 7 5 5 1	4	7		1 1	4 6 2 8	1		6 15 7 12 8 3	6 15 3 18				7 34	.8 5	23835353	7300 12625 10000 8200 13000 10800 10666
		25	3	-	6 3 6	5	1		2 3 7	2 3 1	2	31 37 8	31	-	1 2	1	4 45	00	25 3 5 7	13840 12333 10800 11500
		27 28 30 31 31	1 1 5	8 3 5 1	8 3 7	4 1 1 2	1	1 1 1 5	8 3 5 1 4 5 0	3 1 3	1 1	13 11 53 4 9	1 1 5	3 4 9	1	1	1 4 0 3 1 2	20	10 4 34 3 6	14333 10700 13750 13476 9666 10333
		3 3 3 4	6 7 9	9 1 1 4 4 5	2 4 4	2		1	9 4 4 5 5 5	2 2 1	1	8 4 4 5 5		4 4 5 5			2 1 1 2		1 4 4 4 13	9500
		4 4	4 4	5	4 L 4	3	5		32	2		17 71	1 6	9			1	7.73	28	
		4 4 4 4	6 7 7 1 8 1	4	8 1.5 5	6			71 14 15 5	2		14 15 5	1	2 3 5 5 5			5 4	8.40	15 4 2 8	10.546 8.750
		5 5 5 5	0	6 8 1 5	3 8 4	1 1		1	5 5 17	1 1	1	5 5 13	1	5 5 3 8			1 1 1		16	9500 15968 11505
		5 5 6	7 0 1 3 4	12	128 117184698111	1 125 232	1		1 8 1 2 9 6 8 4 4 5 2 2 0 4 3 3 3 3 3 3 1 3	1	1	1 8 1 2 1 6 1 6 2 5 3 7 1 7	1 1 1 1 1 1 1 1 1 1 1 1 1 1 1 1 1 1 1 1	8 129 168 145 125 334 12	1		1 2 3	6.80	1 4	11.833 14.833 10.403 8.888 9.055 9.055 9.055 9.055 9.055

Table 3.—CHARACTERISTICS OF HOUSING FOR CENSUS TRACTS, BY BLOCKS: 1950—Con.

		A	ll dwelling	units by oo d tenure	ccupancy		by co	velling undition soing facili	ind .	Oc	cupied dwe	lling un	its		et monthly rent ¹	Value* of o	ne-dwelling tructures
Census tract	Block	Total	Owner occupied	Renter occupied	Vacant non- seasonal not dilap, for rent	and non-	Number reporting	No private bath or dilap.	No running water or dilap.	Total	Persons roor Number reporting	1.51 or	Occupied by non- white	Number: reporting:	Average monthly rent: (dollars)	Number reporting	Average value (dollars)
				<u> </u>	or sale				unap.			more					
2 4	70	14	10	1			10	1.	-	11	11			1		9	1055
	71 72 73	107	10				9 6 7			10	9 7					8 7	9.62 10.92
	75 76 77 78	28 14 27	25 14 24	3			27 14 27			28 14	28 14 27			3	47.00	2 4 1 4	950 917 886
	7 9 8 0	19	6	12		1	19			27 18	18	1		12	42.83	24	9.02
	81 82 83	12 3 13	9 2 10	3 1	1	1	12 3 13			12 3 11	12 3 11			2		6 2	1300
	84 85 86 87 88 89	11 16 25 24 18 7	10 13 23 24 17 6 16	1 1 3 2 1	1	1	11 16 25 24 18 7			116 116 224 116 116 116	11 15 25 23 18 16	1	1	1 3 2	26.66	11 10 13 23 24 17 6	9.7 0 8.9 7 9.5 6 9.9 8 14.8 0 13.4 1 11.1 6 12.6 7
	91 92	10	10				10	.2		10	10			,		10	7.64
	94 95 96 97 98 99 100	11 13 8 16 4 18 8	10 12 8 11 3 17 8 25	1 1 3 1 1	2	1	10 13 8 16 4 18 8 26			11 13 8 14 18 8 85	10 13 8 14 18 8 25			1 3 1 1	32.66	10 11 8 11 16 85	1440 1286 1192 1227 966 1243 1237
25	1. 2.	13 48	1 8	12		1	13	3 3 0	4	13 47	13	3	1	12 38	19.50 20.68	1	
	27456	89	1 1 5 8	19 6 81	2	1 1	2 0 7 8 8	19 6 48	5 11	20 7 86	19 7 84 77	3 1 7	14 29	19 5 83	15.78 17.00 22.87		
	10 11 12	79 22 52 39 31	8 8 6	70 19 44 39 25	1	1	76 21 52 37 31	35 16 16	11 2 1 3 2 1	78 21 52 39 31	77 21 52 39 31	9 1 3 4	2 5 2	69 19 42 34 22	27.50 21.26 24.35 22.47 24.53	2 2	
	14 15 16	84 38 7	2 3	79 35 7		3	82 38 7	40 8 7	33 2 7	81 38 7	81 37	6 2	27	78 34	28.73 2917	1	
	16 17 18 19 20 21	63 44 27 35 8	12 11 10 6 3	50 33 17 28 5		1	61 43 27 33 8	60 42 23 33 7	60 42 23 33 7	62 44 27 34 8	7 62 44 27 34 8	2 1 1	1	50 30 15 28	28.66 32.94 27.70 35.00 19.50 19.00	4 2 2 2	5.65
26	1 2	1 32	12	20			17	2	1	32	18	1		11	90.08		
	3 4 5 6 7 8 9	52 23 41 41 28 14 3	11 9 21 16 8 6 2 2	40 14 20 25 20 8 2		1	49 23 38 41 28 14 3	1 2 5 4 4	3 2 4	51 23 41 41 28 14 3	513 418 418 143	1 2 1	2 8 6	40 14 20 25 20 7 21	33,90 28,28 29,80 32,44 35,95 30,71	4 5 9 2 3 3 3 1	5,87 9,10 10,61 8,00 6,00
	11 12	28 17	12	16		1	28 17	7	5	28 16	28 16		4 2	16	32.93 27.25		
	13 15 16 17 18 19 20	17 25 17 11 13 49 23	4 7 8 4 4 18	13 18 9 7 9 31 17	1		17 25 17 11 13 49 23	1 6 1 7	6 1 6 8	17 25 17 11 13 49 22	17 25 17 11 13 49 22	1	1 1	11 17 8 7 9 30	3527 2658 3625 2557 2688 3103 2976	1 3 1 2 3	5.66 10.83
	23	26 119	7 41	19 75	1	2	26 117	9	6	26 116	26	1	5	19 73	3126	1 17	7,28
	2 4 2 5 2 6 2 7 2 8 2 9	91 36 98 6 31	55 20 36 2	36 13 61 4 20	2	1 1	89 34 97 6 31	15 2 8 3 1	15 2 7 3	91 33 97 6 31	86 32 97 6	4	1	36 14 61 4 17	33.00 30.64 29.80 25.00 33.52	29 10 15	8.08 7.5 10.25
	3 4 3 5 3 6	47 70 37	23 23 4	23 46 33		1	47 68 36	15 16 16	15 14 14	46 69 37	4 6 6 8 3 7	1 2	8	2 2 4 5 3 2	2636 3057 3493	4 9 2	7.5 8.0
	37 38 39 40 41	22 113 46 113	6 15 11 24	16 96 35 86	1	5	22 103 46 112 5	7 3 18 34 1	7 15 32 1	22 111 46 110	21 104 46 108	1 1 3 3	9 40 28 3	16 89 33 85	41.06 31.41 26.24 34.60 31.25	7 2 8	8.7

For renter - occupied dwelling units and vacant nonseasonal not dilapidated units for rent.

BRIDGEPORT, CONN.

Table 3.—CHARACTERISTICS OF HOUSING FOR CENSUS TRACTS, BY BLOCKS: 1950—Con.

		A	ll dwelling	units by o	ccupancy		by co	welling u endition a oing facil	and	Oc	cupied dwe	lling un	its		ct monthly rent ¹		ne-dwelling tructures
Gensus tract	Block	Total	Owner occupied	Renter	Vacant non- seasonal not dilap., for rent or sale	Other vacant and non-resident	Number reporting	No private bath or dilap.	No running water or dilap.	Total	Person Tool Number reporting		Occupied by non- white	Number reporting	Average monthly rent (dollars)	Number reporting	Average value (dollars)
.2 6	4334457 44457 44555555555555555555555555	516 8511237 337040 2512	157 257 28 1107 87 16	53 9473535 1223535	1 1		369127 6491337 2240 2512	9 4 8 6 3 2 9 1 2 2	13862513 13	516 85127 33332511	30111237 31337 3301	2 3 2 3 6	1088844 16614	3669471536 43 12213	3128537 32783537 3562713997 2533713997 22327122	11 2 10 6 10 2	8 6 0 9 6 9 0 0 5 2 5 0 4 6 3 3 5 2 0 0
	53 54 55 56 57 58 62	35 75 71 34 26 8	14 43 46 17 10	20 32 24 17 16	1 1	3	35 74 69 34 26 8	26 1 5	1	34 75 70 34 26 8	34 74 67 33 26	1	1 6 3 3	19 32 18 14 16 8	30.42 30.93 36.55 29.21 32.37 43.75	25 21 7 5	6060 8000 7500 13400
27	1 2	:5 7	17	4.0			57	1		57	57	}	7	37	27.83	3	5.333
	34 56 7 8 9	64 37 37 63 21 14 25	28 14 12 13 5 5	36 23 25 49 16 9	11	1	64 35 37 59 21 11 25 27	15 8 4 1 2 2 11 14	1 11 3	64 37 37 62 21 14 24	64 37 56 21 12 24 26	12 222	9 5	36 23 24 41 13 9 14 23	30.61 30.21 27.29 26.63 26.84 32.77 40.07 20.65	8 3 1 2 1	7.250 9.666
	11 13 15 16 17 18 19 21	35 43 14 58 20 33 76 45	13 13 17 16	25 36 14 43 116 760 25	2	-	34 43 132 158 132 734 42	7 5 3 2 1 1 3 2	65 11 22	342 428 1450 37665 45	34 42 8 14 52 18 33 74 95	1 4 1	1 3 10 6 2	23 64 4 3 9 6 4 7 7 3 3	26.25 31.00 34.85 40.28 41.56 53.56 37.04	851 818 55	8.833 9.000 8.800
	23 23 24 26 26 27 28 29 31	59 655 59 70 39 87 100	24 16 16 15 16 12 17 19 28 36	35 47 139 44 54 23 74 68 77 64	1	1	58 655 558 636 987 100 94	8 5 4 6 3 16 25 49 8	1 157 177 177	59 63 155 70 75 987 100	56 60 155 59 69 34 90 87 100 91	1 2 1 2 3 6 2	1 4 11 5	343625217661 143276761	33.637 33.637 33.637 33.637 33.43 33.43.6 23.6 23.6 23.6	3 1 1 3 5 6 2 4 12	9.000 6.600 5.250 10.000 6.750
	32 334 35 36 37 38 340 41	28 26 81 755 49 47 28 99	10 136 221 20 23 17 17 13	18 154 49 35 26 44 30 15 58	1		27 26 81 75 49 46 46 88	14 34 3 10 9 3	7 32 10 32	2860 705 476 478 98	28 26 79 70 54 41 45 28 96	2 4 2	5 7	1248 1548 1548 1549 158 158	26975 26970 26970 26979 26979 2906 2906 2906 2906 2906	2526375265	8.60 (9.33 3 10.14 2 9.60 (9.75 (6.40 (
	42 43 44 45 46 47	7 4 18 37 52 2	4 23 6 17 15	3 2 12 20 35	.2		7 48 36 51	1 3 2 2	3 2 1	7 4 18 37 50	7 4 18 36 50	1 1	5 7	3 1 10 20 37	25.66 28.80 32.95 30.75	2 1 1 2	
28	3 5	745 495	3	738 488	3 22	8	740 486	5 1	5 1	742 491	739 489	33	63 28	735 476	37.02 3692		
29	3456780112	100 131 94 28 106 57 12	16717825	92 123 86 97 40 14	1	3 2 2	99 130 98 26 106 53 118	56 87 61 14 69 30 10	29 44 14 16 16	93 129 94 27 104 55 129	918 1293 272 1055 18	11 8 4 5 6	9 12 1 1 6	932 1855 295 460 13	2213 1981 2242 1947 2054 1810 2184		
	12 13 14 15 16 17 18	31 7 89 71 80	12 8 5 9 12 8	15 23 2 80 58 72	1		27 31 5 89 70 77	6 3 62 19 37	11 15	27 31 7 89 70 80	31 5 88 70 79	1 6 3	1 1 3 2 3	15 23 78 56 69	28.86 25.65 18.50 22.35 22.65		

For renter - occupied dwelling units and vacant nonseasonal not dilapidated units for rent.

Table 3.—CHARACTERISTICS OF HOUSING FOR CENSUS TRACTS, BY BLOCKS: 1950—Con.

		Aì	l dwelling an	units by oo	cupancy		by co	velling w ndition a ing facili	nd	Occ	cupied dwel	ling uni	ts		ct monthly rent ¹		e-dwelling- ructures
Census tract	Block		0	Dont	Vacant non- seasonal	Other vacant	Number	No private	No running		Persons		Occupied	Number	Average monthly	Number	Average value
		Total	Owner occupied	Renter	dilap., for rent or sale	and non-	reporting	bath or dilap.	water or dilap.	Total	Number reporting	1.51 or more	by non- white	reporting	rent (dollars)	reporting	(dollars)
89	19 20 21	75 62 2	14 18	61 44			73 60	27	14	75 62	75 60	2		6 0 4 2	26.88 25.71	2 1	
	23 24 25 26 27 28 29	1 46 59 67 38 51 40	12 15 16 12 4	34 43 51 26 47 23	1		46 59 66 38 51 39	16 18 4 5		46 58 67 38 51 39	46 58 67 35 53 53	1 3 2		3 4 4 2 5 1 2 6 4 6 2 4	30.05 30.50 23.72 28.76 28.69 37.66	3 2 1 1	9.833
	30	43	20	23			43	1		43	4 3		2	23	35.00	1	
30	12345689	30 123 340 440	9 7 11 14 12 6 12	90278488 28	1	1	28 17 23 40 4 14 38	10 5 4 1 2	8	28 17 23 31 40 4 14	28 17 23 31 40 4 14	1 2 2 1	1	20 10 12 17 27 4 8	2490 48.60 3191 3035 30.35 35.87 25.07	1 3 1 7 4 2	10166 10357 8125
	10	20	16	17			33 19	2 4	1 4	3 3 2 0	33 19			17	29.64 28.85	2 2 5 1	11.000
e Light Market	12 13 14 15 16 17 18	17 28 28 35 28 52 52 52	9 16 7 9 8 11 25	8 18 20 19 25 11 33		1	17 34 28 28 34 22 58 21	1 4 6 9 6 5 7	3 1	17 34 27 28 32 55 21	17 33 26 32 28 58	2 4 2		8 17 20 18 24 11 31	30.87 30.05 24.95 23.50 23.12 37.81 34.83	1 3 1 14 4	9.666 8.785 9.000
	21	18	9 6 8	12			22	1		18 22	,22			11	25.90 34.85	2 2	
	2345678900	24 32 14 65 52 43	5731 2119938	19390584453443	2 5 3	2	24 31 14 66 52 24 43	2 4 6 17 5 14 5 7 2	6	24 30 12 61 49 23 43	24 30 12 61 59 42 42 42	2 3 13	1 3	19 229 415 41 123 6	33.5.89 28.89 35.5.63 35.5.34 43.6.3 43.6.3 38.83	4 2 1 4 2 5 2 1 3	7.500 10.000 9.500
	31 32 33 37 38 39 41	10 47 35 57 37 36 66	8 7 13 11 5 5	79 28 44 25 31 52	8	1 1	35 56 37 36	11 10 6 1 7 28		35 57 36 36 57	10 43 35 57 36 36 56 30	2 4 1 1 7 2	2	38 28 44 23 30 48	36.84 30.60 3211 35.47 56.43 37.50	3 2 2	10.666 9.333
	42 43 44 45	3 3 2 1 5 1 9	6 1 7	52 25 14 12	1	1	32 15 18	18	16	31 15 19	15 18	3		25 12 11	31.68 43.33 39.00	1	
	46 48 49	65 19	13	52 16			65 18	2	2	6 5 1 9	6 4 1 8	a	1 1	50 16	1 4.66 28.58 37.31	1	
31	23 44 55 66 78 9	423 536 339 326 969 997	100 117 65 137 2127	312220324032409172	1 1	1	42 31 536 29 51 99 79	20 18 22 10 11 29 57	1 1 2 6 1 8	41 329 368 368 55 96 29	35325 599 77	2 6	1	303 410 24 429 147	1986 1999 2290 2204 2445 2244 2300 1774	1 1 3 3	8.250 6.000 8.500
	11	99	12	87			99	60		99 60	60	11		8 6 4 1 3 5	1834		
	134 156 118 122 222	441 7612 7612 1758	87 178 125 153 12	3528004 55004 1163	1	1 1 1 1 1 1 1	44 28 76 61 42 59 17 647	13 7 16 33 8 25 5 38 21	- 1	439 75 58 42 59 17 747	436 758 422 59 179 46	1 1 2 2		25500 41495 3			5.625
	24	36	4	32			3 6	13	9	36	36	4	3	31	24.77		
32	23 4 5 6	13 61 49 29 12	14 18 15	45 31 11		3	49	S		13 59 49 26 12	58 49 5 25	. ;	L	6 44 30 10 3	31.47 35.43 40.00	1 7 1 7 7 1	10.428

Table 3.—CHARACTERISTICS OF HOUSING FOR CENSUS TRACTS, BY BLOCKS: 1950—Con.

		Α.	l dwelling u	inits by oc d tenure	cupancy		by cor	elling un dition a ng facili	nd	Occ	upied dwel	ling uni	ts	Contrac	et monthly ent ¹		ne-dwelling- ructures
Census tract	Block	Total	Owner occupied	Renter occupied	Vacant non- seasonal not dilap., for rent or sale	Other vacant and non- resident	Number reporting	No private bath or dilap.	No running water or dilap.	Total	Persons room Number reporting	per 1.51 or more	Occupied by non- white	Number reporting	Average monthly rent (dollars)	Number reporting	Average value (dollars)
32	7 8 9 0 1 1 2 1 3 4 1 5 1 6	307 71 429 174 648 17	178 331 275 349 111	12901209964	1	2	367129 7429 1647 175	2 2 2 1		2671295388715	2671 7429 1528 175	2 1	1	12900200964 13264	419,557 328 100 3345,56 473,56 44.00	4156315169	8.250 5.400 8.500 12.000 12.233 14.833 22.000
	11122223567	237 144 586 866 1273 326	1632 130 4022 1429	7 14 28 46 17 12 21 17		1 1	23 37 14 56 8 6 19 27 33 26	1 1 3	1 3	23748 58659 1236	237485559 12536	1 3	3	731863721315	44.00 47.23 30.85 31.34 26.66 24.82 37.66 42.04 37.80	135 100 4 17	16846 12933 11700 7250 7294
	2 890 3 3 3 3 3 3 3 3 5 5 6	78 107 27 132 53 122 35 89	18 22 17 23 25 58 12	60 85 107 263 23 695 15	2 1	2	78 107 255 1266 47 122 34 89	7 37 6 28 4 22 13	1 1 1	78 107 27 130 51 121 35 89	78 107 255 125 466 121 359 19	15	1	60 849 104 22 62 269 15	29.73 232.0 28.33 35.97 29.63 29.19 24.59 24.40	4 7 9 2 1 10	9.75 6.42 10.66 7.50
3 3	1 2 3 4 5 6 7 8 9	6903 5997 5386	12 12 4 8 12 12	58411656214169 214169	1 1	2 1	7039965255 6352 32555	17 12 10 31 28	1	6035894436589 32589	60358 528944 536894		5	544 238 16 47 120 473 86	32.91 31.928 31.928 41.680 370.93 344.855 244.855 23.52	1 1	
	10 11 123 134 156 17 189 21	35 44 55 55 8	6 11 15 10 10 15 13 14	113 60 31 375 411 796	1 2 1	1	119 73 35 42 479 54 87 102	5 4 3 1 7 6 7 9 7 6 7 8 7 8 7 8 8 8 8 8 8 8 8 8 8 8 8 8	2 1 6 1	119 73 35 41 47 50	41 47 49 54 85		222443	111 59 20 30 37 34 42 73 96 55	3350 2997 2911 3004 2009 1947	3 2 1	733
	2 2 2 3 2 4 2 5	11:	13	99 27 36		1	4 6 3 0	5 7 2 7 5	1	3 9	39		7 2	97 27 36 17	25.96 30.47	5 4	5.7: 6.1 1 0 3
3.4	1 2 3 4 5 6 7 6 5	2 2 3 4 7 1 1 2 2 2 2 2 2 2 2 2 2 2 2 2 2 2 2 2	4 3 1 3 3 1 5 6 6 2 3 9 7 8 1 1 1	2 2 2 2 3 1 2 3 3 1 6 7 1 1 1 7 1 7 1 7 1 7 1 7 1 7 1 7 1			8 0 4 2 2 2 3 0 4 5 1 9 1 2 6		:	8 5 4 6 1 1 1 1 1 1 1 1 1 1 1 1 1 1 1 1 1 1	3 2 3 5 4 1 1 7 B 2 2	4 3 3 5 5 6 7 8	1	5 3 2 2 2 2 2 2 2 2 2 2 2 2 2 2 2 2 2 2	272: 364: 364: 389: 472: 526: 7373:	1 5 2 1 1 5 5 5 5 6 5	102
	111111111111111111111111111111111111111	11 4 4 4 3 1 1 5 5 5 5 7 7 8 7 9 2	9 8 4 9 9 7 1 5 0 5	3 1 2 1 5 5 5 5 5 5 5 5 5 5 5 5 5 5 5 5 5	1		4842		B	1	7 4 4 4 9 1 1 9 7 1 4 4 0 7 3 2 2	7 4 9 9 7 1 4			4 38.8 2 35.5 4 28.2 4 61.2 9 28.0 3 33.0	7 B S S S S S S S S S S S S S S S S S S	11.0
	2222222255	0 2 2 3 1 2 3 1 4 5 6 7 8 0 3 8 3	3 1 6 1 7 1 2 8 1 8 1	6 20 8 2 9 1 7 3	0 5 4 8 1 0 4 4	1	1 2 3 1 2 3 3 4 3 2 2 3 3 3 3 3 3 3 3 3 3 3 3 3	7 2 3 6 6 6 0 8 3 2	1	231 233 333 83	6 2 3 1 2 3 3 6 6 3 3 6 6 3	6236776520	1	1 1 3 1 7	9 363 5 360 3 300	1000	10.6 5 9.3 6 6.6 7 6.5 9 5.8 9 9.2

Table 3.—CHARACTERISTICS OF HOUSING FOR CENSUS TRACTS, BY BLOCKS: 1950—Con.

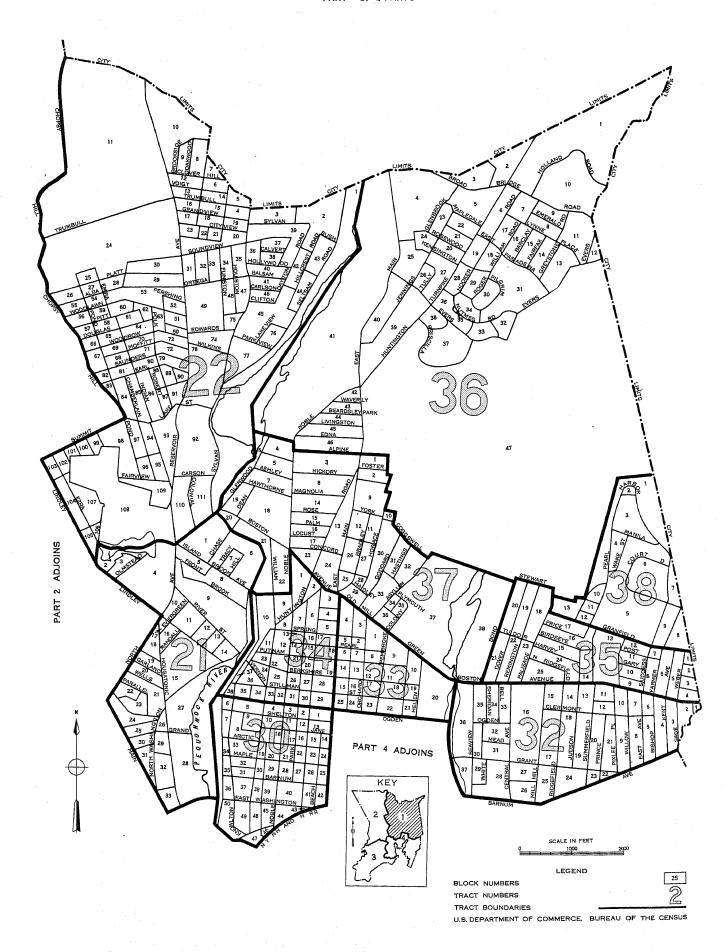
		A	ll dwelling	units by o	cupancy		by co	welling u indition a bing facil	and	Oc	cupied dwe	ling un	ite		et monthly rent ²	Value' of a	me-dwelling tructures
Census tract	Block	Total	Owner occupied	Renter occupied	Vacant non- seasonal not dilap., for rent or sale	Other vacant and non- resident	Number reporting	No private bath or dilap.	No running water or dilap.	Total	Persons roor Number reporting		Occupied by non- white	Number reporting	Average monthly rest (dollars)	Number reporting	Average value (dellars)
34	334 334 336 338	24 24 42 27 2	11 14 13 10	13 9 28 17	1	1	24 23 40 27	1	1	24 23 41 27	24 23 40 27			12 8 28 17	35.75 36.37 36.53 24.94	3 6 2 1	8 6 6 8 8 0 8
35	1 23 4 5 6 7 8 9	2094623112 3523112	4 4 3 18 3 4 12	65 17 26 19	1	:2	10 9 4 36 52 3	2		10 9 45 50 50 21	10 9 4 35 50 3	2		6517619 122	23.83 23.00 39.88 27.19 33.88	1129716	12888 13142 9.666
	134 145 116 117 118 120 222	5840 3133 1285 1455 1455 5	48 25 18 24 40 65 28 21 22	10 9 21 7 6 88 30 114 34	1 1	1	57 340 402 125 125 141 141 53	2 2		58 34 39 31 128 128 142 55	57 316 311 133 123 94 141 53	1 2 1	1	10 22 7 61 27 106 31	47.50 41.55 49.77 44.85 40.00 38.95 38.25 39.12 34.16	414 142 123 176 5	11.67(8.92) 8.66(7.09) 5.33: 7.911 7.222
	23 24 25	47 53 27	13 41 14	34 12 13			47 53 27	10		47 53 27	4 6 5 3 2 7	1		33 11 13	3336 3772 3115	34 7	7,92 8,71
36	1 2 3 4 5 6 7 8 9	20 58 42 18 23 18 16 13	19 57 40 17 22 18 16 12	1 2 1 1			20 58 42 18 19 18 16 13	1	1	20 58 428 183 186 110	20 38 42 18 20 18 163 10			1 1 2 1		1 9 5 6 9 5 0 8 5 2 9 1 1 1 2 9	1647 15483 1024 1420 1085 951 1461
	11 13 14 15 16 17 18 19 20	12 21 14 18 17 13 11 12	12 20 13 14 17 16 13 12 11	1 1 1 1		1	12 21 14 14 18 17 13 13 11	1	1	12 21 14 14 16 17 13 11 11	12 21 13 14 18 17 13 11 11			1 1 1		2834663101	916 898 982 965 926 921 1016 1422
	22 234 225 226 227 228 230 331	17 10 120 11 25 10 15 145	16 9 11 20 10 23 10 14 17 41	1 1 1 1 4		1	17 10 12 20 11 25 10 15 17 45	1	1	16 10 12 20 11 24 10 15 17 45	15 10 12 20 11 24 10 15 17 45	1 1 2		1 1 1 1	42.75	13 9 10 17 80 9 14 17	1469 883 750 894 731 1088 1088 1086 1082
	334 335 336 338 338 402	10 14 14 6 17 116 15 12 5	9 133 136 17 3 115 8	1 1 1 113 15 1 2			10 14 14 6 17 109 15 12 5			10 14 14 6 17 116 15 12 5	10 14 13 6 17 116 15 12 5 9	3		1 111 14 1	29.45 29.50	9 13 126 17 1 7 25	9,05 14,99 12,00 13,91 12,22 15,57
	43 44 45 46 47	32 53 72 54 343	23 27 31 29 87	8 25 41 24 236	1 1 1 17	3	31 53 69 50 336	1 3	1	31 52 72 53 323	31 49 69 48 319	9	1	9 23 40 23 241	63.55 42.52 48.07 55.69 53.01	16 12 7 17 63	1653 1541 1464 1629 1248
37	1 2 3 4 5 7	18 18 48 29 45 28	5 5 34 19 21 22	122 139 226	1 1	1	18 17 48 29 43 28			17 17 47 28 43 28	17 17 45 28 43 28			11 12 14 9 22 6	3390 4000 5121 5066 5227 4566	4 20 9 8 12	1525 1962 1800 1450 1500

BRIDGEPORT, CONN.

Table 3.—CHARACTERISTICS OF HOUSING FOR CENSUS TRACTS, BY BLOCKS: 1950—Con.

~~~~		A	ll dwelling an	units by o	cupancy	<del></del>	by co	velling u ndition a ing facil	and .	Occ	cupied dwel	ling uni	ts		ct monthly rent ¹		ne-dwelling- tructures
Census tract	Block				Vacant non-	Other		No	No running		Persons room	per \	Occupied		Average		Average
		Total	Owner occupied	Renter occupied	seasonal not dilap., for rent or sale	and non-	Number reporting	private bath or dilap.	water or dilap.	Total	Number reporting	1.51 or more	by non- white	Number reporting	monthly rent (dollars)	Number reporting	value (dollars)
37	890123 1123 1145 117	76624439605 4363632	11228699778	1540670335 2131311		1	166 42 44 63 85 30 4	1		1766244359604	126624 43628 43628 532	1 2		15396690316 39116	544238 344233 344423 444433 553	125 3988341	20541 12400 11005 13812 18812 14005 1275
	8123456789	2291 1174 2344 1323 118	18 119 129 120 111 198 14	48262223503 103	2	1	229 416 322 334 318 28	1		2291542 4154233187	229 410 223 334 187	1		37 21 21 21 21 25 93	5200 5200 54400 5395 5399 2533 3477 4061	17153114916	13.688 23.100 13.500 10.750 10.277 7.750
	30 312 333 34 35 37	53 25 61 19 19 38	35 134 190 111 137	182 122 129 181	1		53 25 41 61 119 318	1 1	2 1	535 619 118 338	524 6188 611333	1	1	18 12 429 88 180	3233 4050 3150 3411 3825 3866 33.75	108483222	13.700 6.750 7.000 7.500 8.166
38	1 2 3 4 5 6 7 8 9 10	130 9 100 49 494 219 16 37 104 21	4 1 7 1 5 6 3	126 98 497 218 16 316 316 18	1 2		130 9 100 484 216 37 103 21	1 1 2 2	1 1 2	130999494916 136 1021	12999949694819631021	5 4 2 3 8 1 1 2 1	19	125999994794662888	27.53 28.75 26.95 27.02 35.85 38.46 37.68 37.69 48.00	3 2	6.833
	1.3	22	12	10			2 2	5		22	2.2	2		1.0	4 4.50	10	7,940


¹For renter - occupied dwelling units and vacant nonseasonal not dilapidated units, for rent.
²For owner - occupied dwelling units and vacant nonseasonal not dilapidated units, for sale only.





# 1950 UNITED STATES CENSUS OF HOUSING

U. S. DEPARTMENT OF COMMERCE · BUREAU OF THE CENSUS



BROCKTON, MASS. STATISTICS

# U. S. CENSUS OF HOUSING: 1950

### Volume

- I General Characteristics
- II Nonfarm Housing Characteristics
- III Farm Housing Characteristics
- IV Residential Financing
- V Block Statistics

Housing statistics for census tracts are to be included in the Population reports on census tracts.

# U. S. CENSUS OF POPULATION: 1950

## Volume

- I Number of Inhabitants
- II Characteristics of the Population

Succeeding volumes will cover the following subjects:

Census Tracts, Nativity and Parentage, Nonwhite Population by Race, Persons of Spanish Surname, Institutional Population, Differential Fertility, Labor Force Characteristics, Occupation, Industry, Income, Internal Migration, Education, Characteristics of Families and Households.

UNITED STATES CENSUS of HOUSING: 1950
U. S. DEPARTMENT OF COMMERCE
CHARLES SAWYER, Secretary

BUREAU OF THE CENSUS
ROY V. PEEL, Director



# **BLOCK STATISTICS**

# **BROCKTON**MASSACHUSETTS

Prepared under the supervision of
Howard G. Brunsman, Chief
Population and Housing Division

1950 HOUSING CENSUS REPORT VOLUME V, PART 23

UNITED STATES GOVERNMENT PRINTING OFFICE 1951

**BLOCKS · CENSUS TRACTS** 



# BUREAU OF THE CENSUS

ROY V. PEEL, Director

A. Ross Eckler, Deputy Director

Howard C. Grieves, Assistant Director

Conrad Taeuber, Assistant Director

Morris H. Hansen, Assistant Director for Statistical Standards

Robert Y. Phillips, Assistant Director for Operations

Calvert L. Dedrick, Coordinator, International Statistics

Frank R. Wilson, Information Assistant to the Director

# Population and Housing Division-

HOWARD G. BRUNSMAN, Chief
WAYNE F. DAUGHERTY, Assistant Chief for Housing
ROBERT B. VOIGHT, Assistant Chief for Operations
HENRY S. SHRYOCK, Jr., Assistant Chief for Population
EDWIN D. GOLDFIELD, Program Coordinator

Quality and Equipment Statistics—Robert C. Hamer, Chief Inventory Statistics—Carl A. S. Coan, Chief
Developmental Programs—J. Hugh Rose, Chief
Residential Financing—Junia H. Honnold, Chief
Territories and Possessions—Joel Williams, Chief
Statistical Sampling—Joseph Steinberg, Chief
Statistical Procedure—Morton A. Meyer, Chief
Processing Operations—Milton D. Lieberman, Chief

Administrative Service Division—Walter L. Kehres, Chief Agriculture Division—Ray Hurley, Chief Budget Officer—Charles H. Alexander Business Division—Harvey Kailin, Acting Chief Field Division—Lowell T. Galt, Chief Foreign Trade Division—J. Edward Ely, Chief Geography Division—Clarence E. Batschelet, Chief Governments Division—Allen D. Manvel, Chief Industry Division—Maxwell R. Conklin, Chief Machine Tabulation Division—C. F. Van Aken, Chief Personnel Division—Helen D. Almon, Chief

# SUGGESTED IDENTIFICATION

U. S. Bureau of the Census. U. S. Census of Housing: 1950. Vol. V, Block Statistics, Part 23. U. S. Government Printing Office, Washington, D. C., 1952.

For sale by the Superintendent of Documents, U. S. Government Printing Office, Washington 25, D. C., or any of the Field Offices of the Department of Commerce - Price 15 cents

# **PREFACE**

This report presents statistics on characteristics of dwelling units by blocks for the city. The tabulations are based on data from the 1950 Census of Housing, taken as of April 1, 1950. Authorization for the 1950 Census of Housing as part of the Seventeenth Decennial Census was provided by the Housing Act of 1949, approved July 15, 1949.

The major portion of the information compiled from the 1950 Census of Housing appears in Volume I, General Characteristics; Volume II, Nonfarm Housing Characteristics; Volume IV, Residential Financing; and Volume V, Block Statistics. Volume V consists of separate reports, issued as bulletins for each of the 209 cities which in 1940 or in a subsequent census had a population of 50,000 or more. These reports will not be bound into a single publication.

The subjects covered in both the 1950 and 1940 reports on characteristics of dwelling units by blocks are substantially similar.

This report was prepared under the direction of Howard G. Brunsman, Chief, Population and Housing Division, and Wayne F. Daugherty, Assistant Chief for Housing. Robert C. Hamer, Chief, Quality and Equipment Statistics Section, was in charge of coordinating the content and the format of the report with assistance from Carl A. S. Coan, Chief, Inventory Statistics Section; Floyd D. McNaughton, Chief, Equipment and Facilities Unit; Beulah Washabaugh, Chief, Tenure and Vacancy Unit; and Walter A. Hines. The compilation of the statistics was under the supervision of Robert B. Voight, Assistant Chief for Operations.

The collection of the information on which these statistics are based was under the supervision of Lowell T. Galt, Chief, Field Division. The geographic work, including the assignment of all block numbers and the preparation of maps, was under the supervision of Clarence E. Batschelet, Chief, Geography Division. The data were tabulated under the supervision of C. F. Van Aken, Chief, Machine Tabulation Division.

January 1952.

# BROCKTON, MASS.

### CONTENTS

# INTRODUCTION

	Page	Ī	Page
General Related reports Census tracts Use of data Comparability with 1940 Housing Census data	- 1 - 1 - 1 - 1 - 1	Definitions and explanations—Continued Condition and plumbing facilities Persons per room Color of occupants Contract monthly rent	. ## 
Definitions and explanations  Dwelling unit  Occupancy and tenure	_ 1	Value of one-dwelling-unit structures	4
		BLES	Page
Table 1.—Characteristics of housing for the city: 1950			я "
Table 2,—Characteristics of housing by census tracts: 1950	<b>-</b> -		ď
Table 3.—Characteristics of housing for census tracts, by blocks	: 1950	)	, 1

Map of city, by blocks, appears following last page of tables.

VI

# **BLOCK STATISTICS**

# INTRODUCTION

### GENERAL

Volume V of the Reports on Housing consists of a separate report for each of the 209 cities which in 1940, or in a subsequent census prior to 1950, had a population of 50,000 or more. Each report presents for the city, by blocks, tabulations for a limited number of subjects obtained in the Census of Housing. The subjects in these reports are similar to those in the block statistics supplements to Volume I of the reports of the 1940 Census of Housing. The subjects in this report present the number of dwelling units classified by occupancy and tenure, condition and plumbing facilities, persons per room, color of occupants, average contract monthly rent of renter-occupied and selected vacant units, and the average value of one-dwelling-unit owner-occupied and selected vacant structures. In table 1, the statistics for these subjects are summarized for the city. Table 2 contains the statistics for census tracts. In table 3, the data are presented by blocks within census tracts. Maps identifying the location of each block and the census tract boundaries are a part of this

Related reports.—Related statistics for this city are contained in the Reports on Housing, Volume I, General Characteristics; and in the Reports on Population, Volume I, Number of Inhabitants, and Volume II, Characteristics of the Population.

The Reports on Housing for each State in Volume I present data on the characteristics of dwelling units for the State by residence (urban, rural nonfarm, and rural farm), for standard metropolitan areas, urbanized areas, counties, for urban places, places of 1,000 to 2,500 inhabitants, and rural-nonfarm and rural-farm dwelling units for each county. Each report includes the following subjects: occupancy, tenure, race of occupants, type of structure, year built, condition and plumbing facilities, water supply, toilet and bathing facilities, number of rooms, number of persons, persons per room, electric lighting, heating equipment, heating and cooking fuels, refrigeration equipment, kitchen sink, radio, television, and, for nonfarm units, the contract monthly rent, gross monthly rent, and value of one-dwelling-unit structures.

Volume I of the Reports on Population shows the 1950 population of each county and of each minor civil division within the county. It also contains figures for each incorporated place, for each unincorporated place with 1,000 or more inhabitants, and for incorporated places of 5,000 or more by wards. A special series of tables presents data for each urbanized area giving the incorporated places and portions of minor civil divisions within it.

Volume II of the 1950 Population Reports contains statistics on the general characteristics of the population. Chapter A of this volume repeats the figures on number of inhabitants as shown in Volume I; Chapter B presents demographic, economic, and social characteristics of the population; and Chapter C gives more detailed cross-classifications for States and large cities and standard metropolitan areas.

Census tracts.—Census tracts are small areas into which certain large cities have been subdivided for statistical and local administrative purposes. In most cases the tracts are permanently established, so that comparison may be made from census to census. The boundaries of tracts are established so as to include aproximately equal numbers of inhabitants or equal areas; and each tract is designed to represent an area that is fairly

homogeneous in population characteristics. Although the tracted areas of some cities extend into the suburbs, the data shown in this report are restricted to the tracts within the corporate limits of the city.

Use of data.-The tabulation of housing characteristics for areas as small as city blocks provides descriptive material of considerable value for technical studies of housing in the city. The statistics will be useful in compiling totals for special types of areas that may be defined to meet the requirements of individual investigators. Users of the data should bear in mind that in practically all cases the data for a given block represent the work of only one enumerator. Consequently, housing characteristics for blocks are subject to a wider margin of error than is to be expected in the figures for tracts or wards which represent returns made by a number of enumerators. Misinterpretation of instructions by one enumerator may cause a significant bias in the statistics for a block even though it may have a negligible effect upon the figures for larger areas. In particular, the enumeration of "condition" depended to a considerable extent upon the judgment of the individual enumerator. Also, failure to indicate the correct block number for a significant number of dwelling units may introduce errors into the block data.

Comparability with 1940 Housing Census data.—In the 1940 Census of Housing, reports entitled "Block Statistics" were issued as supplements to the first series of Housing bulletins. These supplements consisted of separate reports for each of the 191 cities which had 50,000 inhabitants or more in 1930.

In the 1950 reports, the block numbers used are different, in most cases, from those used in the 1940 reports. Therefore, to compare 1940 and 1950 data for a given block, it is necessary to locate the block on the maps to obtain the corresponding 1940 and 1950 block numbers.

The subjects in both the 1940 and 1950 reports are substantially similar. However, data on number of structures, year built, and mortgage status have been omitted from the 1950 report. Furthermore, in the 1940 reports average contract or estimated monthly rent was reported for all dwelling units while in 1950 average contract monthly rent is reported for some, and average value for other, dwelling units.

# DEFINITIONS AND EXPLANATIONS

More detailed and complete definitions are presented in Volume I of the Housing Reports.

Dwelling unit.—In general, a dwelling unit is a group of rooms or a single room, occupied or intended for occupancy as separate living quarters, by a family or other group of persons living together or by a person living alone.

A group of rooms, occupied or intended for occupancy as separate living quarters, is a dwelling unit if it has separate cooking equipment or a separate entrance. A single room, occupied or intended for occupancy as separate living quarters, is a dwelling unit if it has separate cooking equipment or if it constitutes the only living quarters in the structure. Also, each apartment in a regular apartment house is a dwelling unit even though it may not have separate cooking equipment. Excluded from the dwelling unit count are large rooming houses, institutions, domitories, and transient hotels and tourists courts.

In the 1940 Census, a dwelling unit was defined as the living quarters occupied or intended for occupancy by one household.

A household consisted of a family or other group of persons living together with common housekeeping arrangements, or a person living entirely alone. However, the enumerator was not explicitly instructed to define rooms as dwelling units on the basis of cooking equipment or separate entrance.

The number of dwelling units in the 1950 Census may be regarded as comparable with the number of dwelling units in the 1940 Census. Some living quarters may have been classified as separate dwelling units in the one census and not in the other. Further, in the 1950 Census, living quarters with five or more lodgers were not tabulated as dwelling units; generally, such quarters were included in the 1940 dwelling unit count. However, the net effect of these changes is probably small.

Occupancy and tenure.—Dwelling units are classified by occupancy and tenure into four groups: owner-occupied; renter-occupied; vacant nonseasonal not dilapidated, for rent or sale; and other vacant and nonresident. A dwelling unit is classified as owner-occupied if it was owned wholly or in part by the head of the household or by some related member of his family living in the dwelling unit. All other occupied units are classified as renter-occupied whether or not cash rent was actually paid for living quarters. Rent-free units and living accommodations received in payment for services performed are thus included with the renter-occupied units.

A dwelling unit is considered vacant if no persons are living in it at the time of enumeration. New units not yet occupied were enumerated as vacant dwelling units if construction had proceeded to the extent that all the exterior windows and doors were installed and final usable floors were in place. The classification "Vacant nonseasonal not dilapidated, for rent or sale" is descriptive of the vacant dwelling units reported in this classification. "Other vacant and nonresident" units include all dilapidated and seasonal vacant units as well as the not dilapidated units which were not for rent or sale.

Because of changes in enumeration procedures, the counts of total vacant units in 1940 and 1950 are not strictly comparable. In 1940, vacant units were enumerated if they were habitable; units uninhabitable and beyond repair were excluded from the enumeration. In 1950, units were included regardless of condition if they were intended for occupancy as living quarters. Therefore, no comparison should be made between the data on "vacant nonseasonal not dilapidated, for rent or sale" units from the 1950 Census and data in the 1940 Census reports.

In both censuses, dwelling units occupied entirely by nonresidents were included with vacant units not for rent or sale. Trailers, tents, houseboats, and railroad cars which were vacant were excluded from the dwelling unit inventory in both 1950 and 1940.

Condition and plumbing facilities.—I)ata on condition of a dwelling unit are shown in combination with data for selected plumbing facilities and are, therefore, limited to units for which both condition and plumbing facilities are reported. Plumbing facilities include water supply, toilet facilities, and bathing facilities.

The category "with private bath" includes those dwelling units reported with both a flush toilet and a bathtub or shower inside the structure for the exclusive use of the occupants of the unit. The category "no private bath" includes those dwelling units not having private flush toilet or not having private bathing facilities. The "no running water" category includes units with only piped running water outside the structure or with only other sources such as a hand pump.

A dwelling unit is "dilapidated" when it is run-down or neglected, or is of inadequate original construction, so that it does not provide adequate shelter or protection against the elements or it endangers the safety of the occupants.

Persons per room.—The number of persons per room has been computed for each occupied dwelling unit by dividing the number

of persons in the dwelling unit by the number of rooms in the dwelling unit. All persons enumerated in the Population Census as members of the household (including lodgers, servants, and other nonrelated persons) are counted in determining the number of persons that occupy the dwelling unit. The number of rooms in the dwelling unit includes all rooms available for living quarters throughout the year. Not counted as rooms are bathrooms, closets, pantries, halls, screened porches, and unfinished rooms in the basement and attic.

Color of occupants.—Occupied dwelling units are classified by color of head of household according to the definition used in the 1050 Census of Population. The group designated as "non-white" consists of Negroes, Indians, Japanese, Chinese, and other nonwhite races. Persons who are not definitely Indian or of other nonwhite race are classified as white.

Contract monthly rent.—Contract monthly rent is the rent, at the time of enumeration, contracted for by the renter regardless of whether it includes furniture, heating fuel, electricity, cooking fuel, water, or personal services.

Monthly rent for vacant dwelling units is the amount asked for the dwelling unit at the time of enumeration. The average monthly rent relates to renter-occupied dwelling units and vacant nonseasonal not dilapidated units for rent. Dwelling units which are occupied "rent-free" are not included with the units reporting rent.

Value of one-dwelling-unit structures.—Average value is shown for owner-occupied dwelling units and vacant nonseasonal not dilapidated units which are for sale only. Value is shown only if the unit is in a one-dwelling-unit structure without business and if it is the only dwelling unit included in the property. The value represents the amount for which the owner estimates that the property, including such land as belongs with it, would sell under ordinary conditions and not at a forced sale. For vacant units, value is the sale price asked by the owner.

Number reporting.—Occupancy and tenure are reported for all dwelling units, and color of occupants is reported for all occupied units. The corresponding distributions for these subjects in table 1 are based on all dwelling units and on occupied units, respectively. For all other subjects, the distributions are based on the units for which the specific characteristics are reported, that is, the "Number reporting."

The number of dwelling units for which the enumerator obtained no report on a particular item is shown for the city totals only; however, the number "not reported" can easily be derived for each area in tables 2 and 3 by subtracting the number reporting from the total number of dwelling units (or total occupied).

Block identification.—A map or series of maps is included in this report showing block numbers for each block, number and letter designations for tracts, and the names of principal streets.

Blocks are identified by serial numbers, a separate series of numbers being used for each tract. Thus, the location of each block for which data are presented in table 3 may be determined by referring to the tract and block number shown on the map. Similarly, data for a specific block may be located in the table by reference to the map for identification numbers of the tract and block.

If no dwelling units are reported for a block, the block number is not listed in table 3, although it is shown on the map. Dwelling units for which the block number was not reported are indicated in the table by the symbol "NR." Detailed data are not shown for such dwelling units, nor for blocks containing fewer than three dwelling units. Average monthly rent is not shown when the monthly rent was reported for fewer than three dwelling units. Average value is not shown when the value of one-dwelling-unit properties was reported for fewer than three dwelling units. All dwelling units are included, however, in the statistics for the city and for each tract.

Table 1.—CHARACTERISTICS OF HOUSING FOR THE CITY: 1950

Subject	Number	Percent	Subject	Number	Percent
OCCUPANCY AND TENURE			PERSONS PER ROOM		**************************************
All dwelling units	19,604	100.0	Occupied dwelling units	19,124	
Owner occupied Renter occupied Vacant nonseasonal not dilapidated, for rent or sale. Other vacant and nonresident.	9,067 10,057 255	46.3 51.3 1.3 1.1	Number reporting 1.50 or less 1.51 or more Not reported	18,785 18,500	100.0 98.5 1.5
CONDITION AND PLUMBING FACILITIES  All dwelling units	19,604		CONTRACT MONTHLY RENT		
Number reporting. With private bath, not dilapidated No private bath, with running water, not dilapidated.		100.0	Renter-occupied, and vacant nonseasonal not dilap- idated units, for rent—Number reporting	9,713	•••
No running water or dilapidated. Condition or plumbing facilities not reported.	860 627 512	4.5 3.3	Total contract monthly rentdollars Average monthly rentdollars	284,357 29.28	
No private bath or dilapidated	1,487	7.8	VALUE OF ONE-DWELLING-UNIT STRUCTURES		
COLOR OF OCCUPANTS			Owner-occupied, and vacant nonseasonal not dilap-		
Occupied dwelling units	19,124	100.0	idated units, for sale only—Number reporting	5,119	•••
WhiteNonwhite	18,975 149	99.2 0.8	Total value or sale pricedollars_ Average valuedollars_	42,612,900 8,324	•••

¹Restricted to 1-dwelling-unit properties.

Table 2.- CHARACTERISTICS OF HOUSING BY CENSUS TRACTS: 1950

	, A	All dwelling	g units by o	occupancy		by co	welling uni indition an oing faciliti	d	Oc	cupied dwe	lling un	its		et monthly rent ¹	Value ² of c	one—dwelling- structures
Census tract				Vacant non- season al	Other vacant		No	No run-		Persons roon		Occu-		Average		Average
	Total	Owner occupied	Renter occupied	not dilap., for rent or sale	and non- resident	Number reporting	private bath or dilap.	ning water or dilap.	Total	Number reporting	1.51 or more	pied by non- white	Number reporting	monthly rent (dollars)	Number reporting	value (dollars)
TOTAL	19604	9067	10057	255	225	19092	1487.	627	19124	18785	285	149	9713	29.28	5119	8,3 2 4
45678911111 1111111111111111111111111111111	1282541 128251725901 12825112580	619 8966 17309 4991 8214 10953	607 18779 4351 121403 451 7062 1029	89441982 1442211222	15555055658 18821858	1220 1617 1617 1272 1898 1898 1115 1279 1279	11147272782111	39946 23724 3744326	270553229 2705207168 272889925168 111111779	126820 1188376 1188468 12602 1188468 12746	276 5 8 114 5 4 3 4 3 9 1 4	16 523 918 111	577 1834 4237 4137 400 1647 197	98 528 97 97 37 42 58 56 60 40 20 20 20 20 20 20 20 20 20 20 20 20 20	3884661334930 2577930 377990	51198335 9,40,2568899 110,944,40,9 64,4,40,9 67,4,40,9 67,4,40,9 67,4,40,9
PC-14	.731	590	119	, 9	. 13	712	88	11	709	697	4	1	106	28.59	510	8,490

For renter - occupied dwelling units and vacant nonseasonal not dilapidated units, for rent.

For owner - occupied dwelling units and vacant nonseasonal not dilapidated units, for sale only.

Table 3.—CHARACTERISTICS OF HOUSING FOR CENSUS TRACTS, BY BLOCKS: 1950

[Detailed statistics not shown for blocks containing fewer than 3 dwelling units, nor for dwelling units not allocated by blocks (designated by NR_J]

		A		units by o	ccupancy		by co	welling undition a	ind	Occ	supied dwel	lling uni	ts		ct monthly		ne-dwelling- ructures
Census tract	Block				Vacant non-	Other	1	No	No		Persons		000		Average		Average
Grace		Total	Owner occupied	Renter occupied	seasonal not dilap., for rent or sale	vacant and non- resident	Number reporting	private bath or dilap.	running water or dilap.	Total	Number reporting	1.51 or more	Occupied by non- white	Number reporting	monthly rent (dollars)	Number reporting	value (dollars)
P C - 4	2 4 5 13	2 10 66	9 40	26	•	1	7 61	1		9 66	9 61			21	29.00	9 33	6.333 7.106
	14 15 16 17 18	2 3 7 2 5 1 2	2 0 7 5	3			2 3 7 5			23 7 5	23 7 5			3	2 4.0 0	20 7 5	6.225 6.542 6.500
	224567899012 235333	22 22 12 43 62 12 9	10 4 2 4 11 11 6	2 1 2 1 1 3			11 4 3 6 12 12 9	2	2	1 2 4 3 6 1 2 1 2 9	11 4 3 6 12 12 9	1		1 1 2 1 1 3	24.66	10 2 1 3 11 8 5	6.050 5.766 4.845 4.687 4.560
	3 3 3 4 3 5	6 10 11	5 7 8	1 3 3			6 7 10	1	1	6 10 11	6 8 11			1 3 3	3 0.6 6 2 6.0 0	3 3 6	4,966 4,066 6,150
	36 37 38 39 40 41 43	27 8 6 14 14	5 3 3 4 6	19 5 3 10 8	1	2	27 8 6 14 14	1		2 4 8 6 1 4 1 4	2 4 8 6 1 4 1 4	2		20 5 3 10 7	2 3.1 0 3 1.0 0 6 5.0 0 2 0.7 0 2 7.7 1	1 2 3 1	6,000
	4456478901223	11 10 13 25 6 13 6 8 6 5	1699 1947 5755	9 4 4 5 2 6 1 1 1	1	1	11035 11035 11035 11035 11035 11035 11035 11035 11035 11035 11035 11035 11035 11035 11035 11035 11035 11035 11035 11035 11035 11035 11035 11035 11035 11035 11035 11035 11035 11035 11035 11035 11035 11035 11035 11035 11035 11035 11035 11035 11035 11035 11035 11035 11035 11035 11035 11035 11035 11035 11035 11035 11035 11035 11035 11035 11035 11035 11035 11035 11035 11035 11035 11035 11035 11035 11035 11035 11035 11035 11035 11035 11035 11035 11035 11035 11035 11035 11035 11035 11035 11035 11035 11035 11035 11035 11035 11035 11035 11035 11035 11035 11035 11035 11035 11035 11035 11035 11035 11035 11035 11035 11035 11035 11035 11035 11035 11035 11035 11035 11035 11035 11035 11035 11035 11035 11035 11035 11035 11035 11035 11035 11035 11035 11035 11035 11035 11035 11035 11035 11035 11035 11035 11035 11035 11035 11035 11035 11035 11035 11035 11035 11035 11035 11035 11035 11035 11035 11035 11035 11035 11035 11035 11035 11035 11035 11035 11035 11035 11035 11035 11035 11035 11035 11035 11035 11035 11035 11035 11035 11035 11035 11035 11035 11035 11035 11035 11035 11035 11035 11035 11035 11035 11035 11035 11035 11035 11035 11035 11035 11035 11035 11035 11035 11035 11035 11035 11035 11035 11035 11035 11035 11035 11035 11035 11035 11035 11035 11035 11035 11035 11035 11035 11035 11035 11035 11035 11035 11035 11035 11035 11035 11035 11035 11035 11035 11035 11035 11035 11035 11035 11035 11035 11035 11035 11035 11035 11035 11035 11035 11035 11035 11035 11035 11035 11035 11035 11035 11035 11035 11035 11035 11035 11035 11035 11035 11035 11035 11035 11035 11035 11035 11035 11035 11035 11035 11035 11035 11035 11035 11035 11035 11035 11035 11035 11035 11035 11035 11035 11035 11035 11035 11035 11035 11035 11035 11035 11035 11035 11035 11035 11035 11035 11035 11035 11035 11035 11035 11035 11035 11035 11035 11035 11035 11035 11035 11035 11035 11035 11035 11035 11035 11035 11035 11035 11035 11035 11035 11035 11035 11035 11035 11035 11035 11035 11035 11035 11035 11035 11035 11035 11035 11035 11035 11035 11035 11035 11035 11035 11035 11035			100 1103 2463 16865 5	10 10 12 24 63 57 64			1044551611111	37.50 19.25 23.00 22.40 18.33	376323543	5.500 6.1.85 5.1.81 4.2.66 4.9.33 5.4.25 4.7.66
	54556789 5555556663664	26 49 14 22 17 15	6 2 8 4 14 8	2 3 6	1	1	6 4 9 4 16 15	2	1	6 4 8 4 17 14	6 4 8 4 16 13	1		3 6	21.66 23.16	5 1 8 4 12 3	5.420 5.037 6.500 5.741 5.266
	656 667 669 7723 774	19 25 87 33 131 24 35	5355320 10 18	14 3 20 3 4 1 3		1	1965 8733 134434	7 2 6 2	1 4	19 6 25 8 7 3 13	1965 873 1234	2		13 20 3 4 13 10	17.46 12.00 17.05 23.33 24.75 20.00	2112218 88	5.375 5.750 6.250
	76 77 78 79 80 81 83	57 87 21 24 9 3	10 16 12 14 8 2	4770 910 11	1		57 87 21 24 9	2 15 2 3 1	1 3	57 86 21 24 9	576 814 29 3	1 3 1 1		44 68 7 9	1 6.2 7 1 6.2 8 2 0.4 2 1 8.4 4	3 6 4 10 7	5.1 6 6 5.91 6 6.50 0 6.3 0 0 8.7 8 5
	86	3	3				3			3	3					3	5,000
	889 911 994 997 999 100	15 13 4 14 9 24 8 9	14 93 97 13 5	1 4 1 5 2 1 1 6 4			15 13 4 129 23 8	2 2	1	1 5 1 3 4 1 4 9 2 4 8	15 13 4 11 9 23 8	1		1 4 1 2 11 4 4	1 5.0 0 1 9.2 5 1 6.4 5 1 9.0 0 1 8.7 5	5 5	6.730 6.857 12.333 5.600 5.400 5.600
	101 102 103 104 106 107 108	4 0 3 6 5 5 6 6 3 9 8	11	28 22 39	1		405 554 550 88	2 3 8 1 3	1 5	3 9 3 6 5 4 6 6 3 0 2 9 8	3 9	1 1		26 21 39 44 24 15 5	2 2.1 9 1 7.1 4 1 9.6 1 1 6.5 6 1 5.8 6 1 8.0 0	6 1 5 4 1 2	5,416 4,800 5,000

Table 3.-CHARACTERISTICS OF HOUSING FOR CENSUS TRACTS, BY BLOCKS: 1950-Con.

		A	ll dwelling	units by o	ccupancy		by ec	welling u ndition a ing facil	and	Occ	cupied dwe	lling uni	its		et monthly rent ¹		ne-dwelling tructures
Census tract	Block	Total	Owner occupied	Renter occupied	Vacant non- seasonal not dilap., for rent or sale	Other vacant and non- resident	Number reporting	No private bath or dilap.	No running water or dilap.	Total	Persons roor Number reporting		Occupied by non- white	Number reporting	Average monthly rent (dollars)	Number reporting	Average value (dollars)
P C - 4	109 115 116 117 1120 1221 123	15 10 129 111 28	268466393	4 4 5 5 8 0 5 5	1	3	3 10 12 8 11 11 19 7	1223	2 12 4	20 12 11 11 19 8	2 10 12 8 11 11 18 8	1 1 2 1	1	4 4 4 4 8 10 5	21.25 23.25 20.75 16.75 15.37 15.60	3 46 2 1 1 2 1	8,50 5,25 6,00
P C - 5	1 2 3 4 5 6 7 8 9	17759 3133642 43212	2 18 17 8 9 20 18	158222244390212	1 1 1	1 2 1 2	17758 3331 331 331 21	6 4 4 4 3	1	176993399430 22	17 558 27 25 440 29	1 1 2 1	1	15722230 2230 40 112 13	26340 26340 24547 1927 2397 2808 2069	1 3 4 3 8 12	10.26 11.00 5.66 8.18 6.95 4.66
	112 123 14 15 16 17 18 19 20	30 33 25 17 533 72 16 53 21	11 18 10 11 8 8 18 28	. 1955 1553 4154 752 12	1	1 2	23479 27162 1518	2 91 52 1	20	33561332531 52271531	232347221510 271510	1		195 155 43 145 64 11	16.533 14.393 14.9.79 23.47.16 22.47.16 22.51.36	11 4 3 2 1 5 4 10	6.45 8.00 12.66 7.70 8.87 9.21
	21 22 23 24 25 26 27 29	360 262 3162 3162 355	13 11 15 3 4 15 15	23 9 27 30 11 30 20	1	•	34 20 42 32 16 44 325	1 4 1 1	4	360 233 15 455 255	50225 4225 435 4354	1 2 1		219728 27812 3183	29.551 29.551 29.551 20.55 20.55 20.55 20.55 20.55 20.55 20.55 20.55 20.55 20.55 20.55 20.55 20.55 20.55 20.55 20.55 20.55 20.55 20.55 20.55 20.55 20.55 20.55 20.55 20.55 20.55 20.55 20.55 20.55 20.55 20.55 20.55 20.55 20.55 20.55 20.55 20.55 20.55 20.55 20.55 20.55 20.55 20.55 20.55 20.55 20.55 20.55 20.55 20.55 20.55 20.55 20.55 20.55 20.55 20.55 20.55 20.55 20.55 20.55 20.55 20.55 20.55 20.55 20.55 20.55 20.55 20.55 20.55 20.55 20.55 20.55 20.55 20.55 20.55 20.55 20.55 20.55 20.55 20.55 20.55 20.55 20.55 20.55 20.55 20.55 20.55 20.55 20.55 20.55 20.55 20.55 20.55 20.55 20.55 20.55 20.55 20.55 20.55 20.55 20.55 20.55 20.55 20.55 20.55 20.55 20.55 20.55 20.55 20.55 20.55 20.55 20.55 20.55 20.55 20.55 20.55 20.55 20.55 20.55 20.55 20.55 20.55 20.55 20.55 20.55 20.55 20.55 20.55 20.55 20.55 20.55 20.55 20.55 20.55 20.55 20.55 20.55 20.55 20.55 20.55 20.55 20.55 20.55 20.55 20.55 20.55 20.55 20.55 20.55 20.55 20.55 20.55 20.55 20.55 20.55 20.55 20.55 20.55 20.55 20.55 20.55 20.55 20.55 20.55 20.55 20.55 20.55 20.55 20.55 20.55 20.55 20.55 20.55 20.55 20.55 20.55 20.55 20.55 20.55 20.55 20.55 20.55 20.55 20.55 20.55 20.55 20.55 20.55 20.55 20.55 20.55 20.55 20.55 20.55 20.55 20.55 20.55 20.55 20.55 20.55 20.55 20.55 20.55 20.55 20.55 20.55 20.55 20.55 20.55 20.55 20.55 20.55 20.55 20.55 20.55 20.55 20.55 20.55 20.55 20.55 20.55 20.55 20.55 20.55 20.55 20.55 20.55 20.55 20.55 20.55 20.55 20.55 20.55 20.55 20.55 20.55 20.55 20.55 20.55 20.55 20.55 20.55 20.55 20.55 20.55 20.55 20.55 20.55 20.55 20.55 20.55 20.55 20.55 20.55 20.55 20.55 20.55 20.55 20.55 20.55 20.55 20.55 20.55 20.55 20.55 20.55 20.55 20.55 20.55 20.55 20.55 20.55 20.55 20.55 20.55 20.55 20.55 20.55 20.55 20.55 20.55 20.55 20.55 20.55 20.55 20.55 20.55 20.55 20.55 20.55 20.55 20.55 20.55 20.55 20.55 20.55 20.55 20.55 20.55 20.55 20.55 20.55 20.55 20.55 20.55 20.55 20.55 20.55 20.55 20.55 20.55 20.55 20.55 20.55 20.55 20.55 20.55 20.55 20.55 20.55 20.55 20.55 20.55 20.55 20.55 20.55 20.55 20.55 20.55 20.55 20.55 20.55 20.55 20.55 20.55 20.55 20.55 20.	565 4435	7.40 9.25 5.50 10.75 6.12 7.50
	31 3334567 33353333441	24 443 122 122 158 158 158	8 135 122 136 110 263 110 155	16 30 8 10 33 12 18 7 163	1 2	1	2 421262215 2 421262215	2 1111234	1 1 1 2 4	2 4 33 4 2 9 5 8 6 2 8 1 3 8 1 2 5 2 2 1 3 8	23 122 422 95 5 8 6 6 22 8 1 3 8	æ		15 87 40 35 117 663	24 6 27.4400 27.4400 27.4500 27.4500 27.4500 27.4500 27.4500 27.4500 27.4500 27.4500 27.4500 27.4500	5 29 87 8 4 4 5 0 2	7,9 7,94 7,94 7,14 7,68 7,25 10,40 7,7
	423445 445447 4490551	238 1509 316 45 16039	137 102 166 1134 23	1010 1407 1102 1102 1103 155 16		1 1 1	2808664899 21523144899	2 1 4 2 2 3 1	2 1	2152356 4153 1153	2797563889 2142314153	2 3 1 1 1	•	109 408 110 315 345	2 0.9 4 2 3.4 15 2 2.1 15 2 2.1 10 2 1.2 1 2 1.2 1 3 1.2 1 3 1.4 10 2 2.4 4 0	7 31 13 22 8 7 11	6,9 8 7,0 0 6,0 0 5,1 6 6,4 2 5,9 6
	55555555566	27 22 18 48 72 11 48 25	15 18 20 17 64 12 9	111057047527452744	8	313 22	228 1465 730 1185	6 6 7 1	5 2 1	27 22 18 45 67 30 11 463	27 22 17 41 66 53 11 45 22	1		120 108 23 47 463 723 13	27592 27592 27595 277685 277685 27717 27777 27777 27777 27777	6526431223	7.06 7.44 8.91 5.87 8.50
	8345678901 666666677	160061038821 133475	762 132 106 177 142	14323106086 12302455	2	2 1 3	1750 7341 1233 4820 50	2 47 1 9 4 12	1 13 1 2 2	175 736 416 1163 47 728	1739 632 4153 4153 477 47	2131132		10 49 38 20 31 102 40 57 34	26.50 28.48 28.821 28.835 25.71 24.310 24.49 34.14	3 7 4 2 2 2 1 2 4	8.33 7.14 8.00
	723 74 76 77 78	20 27 3 31 76 39	1 6 15 6	913 999 853	1 1	1	19 27 3 29 76 35	10 1 25 7 3	ROM	2273048 3748	2073 28 273 273 38	1	1	913702 263	3 0.2 1 3 4.7 3 3 3.2 5 3 3.2 5 3 8.7 0 2 6 2 8	3 6 3	4.1 6 7.6 6 4.7 3

Table 3.-CHARACTERISTICS OF HOUSING FOR CENSUS TRACTS, BY BLOCKS: 1950-Con.

		A	ll dwelling an	units by od d tenure	cupancy		by co	velling u ndition a ing facili	nd	Occ	eupied dwel	ling uni	ts		ct monthly rent ¹	Value ² of or unit st	ne-dwelling- ructures
Census tract	Block	Total	Owner occupied	Renter occupied	Vacant non- seasonal not dilap., for rent or sale	and non-	Number reporting	No private bath or dilap.	No running water or dilap.	Total	Persons room Number reporting	1.51 or more	Occupied by non- white	Number reporting	Average monthly rent (dollars)	Number reporting	Average value (doliars)
P C - 5	79 80	5 8 8 3	4 2	5 2 7 6	1 3	1 2	5 7 7 4	22 35	10 17	5 6 7 8	5 5 7 7	5 9	3	52 74	31.82 39.12	1	
PC-6	2345678315516	4 4 4 16 15 28 17 14 11	33 13 15 26 15 4 9	1 2 2 2 2 2 5 4	1 1		4 4 15 15 28 17 14 10			155 158 176 14 11	4 3 15 15 28 17 16 14			1 2 2 2 2 5 4	2 6.4 0 2 2.7 5	1 3 11 126 7 26 3	9.000 9.954 11.750 9.403 8.285 6.500
	89012456 1122222	5 20 9 14 8 14	17 7 13 7 12	132112			20 9 14 8 14	3 1	3 1	5 20 9 14 8 14	20 9 14 8 14	-		1 3 2 1 1 1	37.66	3 14 6 13 12	9,000 7,678 8,083 7,923 7,100 6,666
	27 28 29 3.0 31 32 33	19 45 11 5 5	11 40 7 5 5	6 7 5 4	1		19 41 19 41 15 5			14 185155396	1 4 1 8 4 3 1 1 5 5 3 8			6 5 4 4 1 2	31.83 32.60 31.75 29.25	35 6755526	7.000 8.400 9.833 7.689 9.600 8.100
	35 35 37 38 39 41 44 46 47	9 6 1 3 8 3 7 1 6 2 2 4 3 7 8	7 6 21 35 14 14 18 17	17 2 1 7 24 58	121	1 1 1	37 34 14 20 42 78	12	10	38 37 15 21	37 35 14 20 41 75	2		15 1 1 6 24 60	28.00 39.33 31.91 27.11	8 27 11 5 1	8.416 7.466 7.187 7.537 7.400 9.500
	47 48 49 50 51	49 16 79 47 1	16 8 40 32	32 7 39 12	1 1	2	4 9 1 6 7 4 4 7	1 2	2	42 75 48 15 79 44	48 15 76 44	1		33 8 35 11	3 0.8 4 3 9.7 5 3 3.4 5 3 1.1 8	4 6 16 25	8.875 8.083 10.250 10.140
	53 54 55 56 57 58	15 169 130 30	12 34 9 14 3	103 4 15	32		15 161 13 27 3	4 1	2	15 137 13 29 3	14 136 13 29 3	2		106 4 13	3 3.0 0 3 1.8 2 2 6.2 5 3 4.4 6	12 17 5 9	7.541 7.058 7.500 7.888 5.666
	601 62774 774 778 778 81	14 25 13 17 17 34 9 25 32 1	7 23 12 6 15 16 16 19 24	7 2 1 1 1 2 1 8 1 7 8	1		13 25 12 7 17 28 9 26 31	1	1	14 25 13 7 16 34 9 26 32	2 9 2 9	1		7 2 1 1 1 2 2 1 5 1 7 7	8 3.4 0 2 6.4 2 2 5.7 1	22 9 6 13 12 12 8 15	6.0 0 0 0 5.7 9 5 5.4 1 5 3 5 5 1 5 3 5 5 5 8 6 6.2 7 3
	83 84 87 88 89 90 91	3 2 3 1 4 6 10	3 3 4 6 10		i e e e e e e e e e e e e e e e e e e e		3 3 4 5 0		1	3 3 4 6 10	3 4 6	1	5			3 3 3 4 10	8.1.6.6 4.8.3.7 6.000 5.1.2.9 5.4.00
	101 102 104 107	22 3 8 20 7	19 3 7 14 5	1 5 2	1		2 2 3 6 2 0 7	1		22 3 8 19 7	3 6 19			5 2	3 5.4 0	3 6	13.73 11.000 12.25 6.909 7.17
P Ç - 7	1 2 3 4 5 6	130 10 30 16 25 3	1 12	1 18 10 14 1	!	1	12 10 29 16 25 3	4	4	1 2 1 0 3 0 1 6 2 5	11 10 29 16 25			1 17 10 14	4 31 1 3 8.0 0 3 0.7 8	)   3	12.55 12.60 11.66 9.16 7.30

# BROCKTON, MASS.

Table 3.—CHARACTERISTICS OF HOUSING FOR CENSUS TRACTS, BY BLOCKS: 1950—Con.

			1 dwellin		y occup			All dv by co	velling ui ndition a ing facili	nits and	T		ied dwelli			Τ	Contract	950 — Co monthly	Value ² o	f one-d	welling -
Census	Block			Ť	Va	acant	Other	piumo		No	<u> </u>		Persons room					Average	·	Δ,	verage
tract	Dioda	Total	Owner occupie	Reni occup	er sea	asonal not lilap	vacant and non- resident	Number reporting	No private bath or dilap.	running water or dilap.	Tota	N	Tumber eporting	1.51 or more	Occupie by non white	- ren	imber orting	monthly rent (dollars)	Number reportin	r v	value (ollars)
° C <b>-</b> 7	7890112 1123 1145 1156	8 4 7 117 117 26 114 21	11 6 18 20		34 32572	1	1	8 47 147 111 24 114 21	1 23	2 1	1 1 2	8 4 7 1 4 1 6 1 1 3 5 1 4 2 0	8 47 14611 212 120	1			24 22562	31.00 33.00 35.33	1 1 1 1 1 1 1 1 1 1 1 1 1 1 1 1 1 1 1 1	7 9 1 3 5 1 1	7.625 8.714 0.500 9.730 9.730 1.227 9.863 0.231
	7890123456 222222222222222222222222222222222222	1 13 24 7 6 22 28 8 11	1 2	L	2 2 7 7 3 4	3		134 76 22 28 11 35		2		13 21 7 62 28 13 13	13 21 7 .62 28 10 35	1			1 1 2 2 7 7 3 4 11	2 9 2 8 3 0 .5 7 3 3 .6 6 4 2 .0 0 2 6 .5 4	1	9 1 3 2 0 1 3 4 5	9,909 1,684 8,666 7,920 6,963 9,833 6,500 7,886
	27899 2890 3312 33345	232222222222222222222222222222222222222	1 1 1 1 1 1 1 1 1 1	2 8 6 7 5	11 14 12 15 9 4 5 11 13	2	1 2	231 231 232 241 152 255	1			23 23 23 23 24 16 12 27	23 31 28 32 24 18 15 23 7			-	10 14 12 14 8 4 5 11 13	4 4.3 0 3 8.4 2 4 1.3 3 3 5.8 3 3 7.4 0 3 9.8 1 9.6	1 1 1 1 1 1 1 1 1 1 1 1 1 1 1 1 1 1 1 1	6 8 2 4	9375 88373 7750 6777 12280 11125 775
	3 6 3 8 3 9 4 0 4 1 4 2 4 4 4 5 4 6	1 6 1 9 3 2	5 2 5 5 5 5 6 6 6 6 6 6 6 6 6 6 6 6 6 6	359982526	2 4 1 7 4 6 5	1 16 2 1		6 1 9 3 2	5 3 3 3 3	1	1	351999 1999 18325	3 5 11 9 47 19 87 38 21			1	2 1 5 4 5 4 3	8 8.8 6 6.0 3 7.4	0	7 5 9 80 27 12 4	6.10 10.50 10.42 22.93 12.93 17.90 12.00 15.75
	4 8		7	4	3 4				7 4			7	2				1 4	7 4.5	0	3	20.33
	5 3 5 4 5 6	; ;	1 1 9 4	8 3	1	1			9	2		9 3	9	3			1	-		25	7.78 12.00 8.24
	5 6 6 1 6 1	2 2	1 8 5	2 8 1 3	12			2 2 1	5	2	1	28 25 17	2 2 1	5	3		8	5 24.8	33	8	10.55
	61	9 1	.	11 13 13 4	6 2			1 1	9 5 4 1			19 15 4 10	1	5 4 0			1	2 2 3.4		10 10 4 7 5	13.45 15.50 31.42 8.50
	7 7 7 7	2 13	1 9 2 8 7	8 5 15 7	3		1		9 8 7 8	1	1	9 1 8 7 8	1	7 8				3 24. 5 55.		13 7 8 10	15.76 16.57 14.91 8.38
	7 7 8 8 8 8 8 8 8 8 8	7 8 123 4 5 6 7 8	8 8 1 24 24 26 15 19	8 10 18 24 20 9 23 19	7 3 5 6 3		1	1	7 0 4 3 5 5 5 6 9 1 8 2	1		17 21 22 25 25 25 25 25 25 25 25 25 25 25 25	2 2 2 2 2 2 2 2 2 2 2 2 2 2 2 2 2 2 2 2	144555698827				3 25 4 56 6 49 3 49 7 32		15 24 24 17 20 17 17	9.80 121.80 111.77 11.55 113.00 10.00
	999999999999999999999999999999999999999	9 0 1 2	22 7 2447 4447 4314 3535 555	19 5 31 30 17 24 16 24 20 27	11 13 20 14 26 14	13 0 5 4 6 0 6	1 1 1	1 1 3	7 4446 4341 4341 4343 4314 4343 4314 4343 4343 4343 4343 4343 4343 4343 4343 4343 4343 4343 4343 4343 4343 4343 4343 4343 4343 4343 4343 4343 4343 4343 4343 4343 4343 4343 4343 4343 4343 4343 4343 4343 4343 4343 4343 4343 4343 4343 4343 4343 4343 4343 4343 4343 4343 4343 4343 4343 4343 4343 4343 4343 4343 4343 4343 4343 4343 4343 4343 4343 4343 4343 4343 4343 4343 4343 4343 4343 4343 4343 4343 4343 4343 4343 4343 4343 4343 4343 4343 4343 4343 4343 4343 4343 4343 4343 4343 4343 4343 4343 4343 4343 4343 4343 4343 4343 4343 4343 4343 4343 4343 4343 4343 4343 4343 4343 4343 4343 4343 4343 4343 4343 4343 4343 4343 4343 4343 4343 4343 4343 4343 4343 4343 4343 4343 4343 4343 4343 4343 4343 4343 4343 4343 4343 4343 4343 4343 4343 4343 4343 4343 4343 4343 4343 4343 4343 4343 4343 4343 4343 4343 4343 4343 4343 4343 4343 4343 4343 4343 4343 4343 4343 4343 4343 4343 4343 4343 4343 4343 4343 4343 4343 4343 4343 4343 4343 4343 4343 4343 4343 4343 4343 4343 4343 4343 4343 4343 4343 4343 4343 4343 4343 4343 4343 4343 4343 4343 4343 4343 4343 4343 4343 4343 4343 4343 4343 4343 4343 4343 4343 4343 4343 4343 4343 4343 4343 4343 4343 4343 4343 4343 4343 4343 4343 4343 4343 4343 4343 4343 4343 4343 4343 4343 4343 4343 4343 4343 4343 4343 4343 4343 4343 4343 4343 4343 4343 4343 4343 4343 4343 4343 4343 4343 4343 4343 4343 4343 4343 4343 4343 4343 4343 4343 4343 4343 4343 4343 4343 4343 4343 4343 4343 4344 4343 4343 4343 4343 4343 4343 4343 4343 4343 4343 4343 4343 4344 4343 4343 4343 4343 4343 4343 4343 4343 4343 4343 4343 4343 4344 4344 4344 4344 4344 4344 4344 4344 4344 4344 4344 4344 4344 4344 4344 4344 4344 4344 4344 4344 4344 4344 4344 4344 4344 4344 4344 4344 4344 4344 4344 4344 4344 4344 4344 4344 4344 4344 4344 4344 4344 4344 4344 4344 4344 4344 4344 4344 4344 4344 4344 4344 4344 4344 4344 4344 4344 4344 4344 4344 4344 4344 4344 4344 4346 4346 4346 4346 4346 4346 4346 4346 4346 4346 4346 4346 4346 4346 4346 4346 4346 4346 4346 4346 4346 4346 4346 4346 4346 4346 4346 4346 4346 4346 4346 4346 4346 4346 4346 4346 4346 4346 4346	9	9	4 3 4 3 5 3 5 2	2 4 7 0 0 0 0 0 0 0 0 0 0 0 0 0 0 0 0 0 0	42 43 37 40 30 50 50 51 27	2	3	3 3	42 43 43 44 45 45 45 45 45 45 45 45 45 45 45 45	10 69 47 50 28 80 560 576	2732 174 112 113 113 113	9,8 10.1 12.2 8.8 11.0 9.1 8.5 9.7,8
	10	00	27 18 22 25 23	18 16 13 20	9	9 2 9 5 6			22 25 23 12	1	1	2	2 5 3 9	22 25 23 9				8 3	2.7 5 7.8 0 1.3 3	16 16 7 2	
	1	030405	12 10 21	8 3 10 17	:	1 3	3		10 21					10 19	-			3 3	0.33	10 15	

Table 3.—CHARACTERISTICS OF HOUSING FOR CENSUS TRACTS, BY BLOCKS: 1950—Con.

		A	ll dwelling an	units by o	ccupancy		by co	velling un ndition a ing facili	ınd	Осо	upied dwel	ling un	its		et monthly	Value ² of o	ne-dwelling- ructures
Census tract	Block	Total	Owner occupied	Renter occupied	Vacant non- seasonal not dilap., for rent or sale	Other vacant and non- resident	Number reporting	No private bath or dilap.	No running water or dilap.	Total	Persons room Number reporting		Occupied by non- white	Number reporting	Average monthly rent (dollars)	Number reporting	Average value (dollars)
PC-7	108 109 110 111 112 113 114 115	11 12 6 17 44 3 5 3	99 63 132 192 1	2 3 3 11 10 3 2	1 1	1	98 66 163 30 42			112 166 143 253	112 166 163 853	1 1		2 2 2 11 8 3	3 5.8 1 3 5.7 5 2 5.3 3	7 8 6 9 23 15	8.857 8.375 10.916 10.833 9.200 10.540
P C - 8	1 2 3 4 5 6 7 8 9 10	20 46 26 31 316 118 20 14 42	14 18 19 17 15 10 12 7 5	285 143 663 137 27	2	1	186617 2617 1180 142	1 2 5		20 46 24 318 118 122 41	19 46 23 30 37 16 18 20 12	1		65641663776	3 2.0 0 3 0.5 2 3 9.3 2 3 9.3 8 3 9.1 6 4 4.2 3 3 2.0 0 3 1.8 8	8 13 3 7 9 1 2 3	7.37 7.20 9.15 14.33 9.56 14.57 12.55
	11 12 14 15 16 17 18 19 20	24 15 24 19 65 10 24 68	11 12 2 5 20 2 13 45	13 15 6 14 45 11 20	3	3	24 15 24 8 19 64 10 24 3	1 1 6	1	24 15 24 19 65 7 24 65	23 124 186 67 23 64	1		13 15 15 13 44 10	33.00 61.66 21.20 21.60 28.23 28.13 28.75 24.60	69 4 22 3 20 30 30	12.56 12.11 6.52 8.56 11.10 14.00 13.74
	22 23 24 25 26 27 31 32 33	60 16 22 33 10 71 21 47	4 8 7 11 11 2 9 7 19	2 129 111 231 62 14 27 6	1		30 15 22 33 66 21 46 16	1 3 0	1 1	20 16 22 32 10 71 21 46 16	20 16 22 32 10 67 21 44 16	5		128 1118 1218 51485	33.75 2812 31.90 32.47 45.03 24.64 35.00	3 4 5 2 3 2 1 7 2	14.83 14.12 11.50 11.66
	345 356 378 390 441 423	46 415 298 155 14 121 42	130 300 115 49 265	309 81 15 42 10 41 12 94 34	2 3 1 1	1 1 1	44 40 115 29 57 14 50 12 121 42	5 1 3 1 7 4 7	3	439 1119 577 150 1209	43 38 110 29 56 13 49 14 120 38	3 1 3	1	328 1775 420 402 402 35	34535 34505 30027 379460 37594 460 37695 46759 47537	10 19 10 3 1	12.65 10.92 11.40 7.66
	44567890123 444455555	20 13 46 75 95 75 19	9 12 17 24 18 34 16 11	11 11 18 28 46 30 59 38 38 8	1 1 3 1 1	1 3 1 1 3	197 304 404 402 504 19	1 4 1 8 10 2	1 2 10 2	20 17 30 45 70 48 93 54 19	20 17 30 45 46 43 95 55 55 19	2	1	11886555657 3	4 3.0 0 3 0.6 6 3 8.6 5 2 5.8 4 3 4.1 6 3 25.0 8 3 4.2 8	4375746335	13.75 21.0.85 15.7.0 8.25 6.0.6 6.5.0 11.1.6
	54 55 56 57 58 59 88	14 27 42 32 24 40	11 9 13 10 10	3 17 29 21 14 25	1	1	1 4 2 7 4 2 3 2 2 4 4 0	1 6	1 6	14 26 42 31 24 3	14 26 42 31 24 38	5		37 28 20 14 24	41.66 50.58 38.57 31.45 42.85 33.16	1062159	1 2 .5 0 1 2 .4 1 9 .6 0 8 .4 4
P C - 9	3 5	11	8	2	1		11			10	10			2		5	6,40
	6 9 10 11	102	5 47 30 1	5 2 3 1 2	3 1		100	4 5	2	6 99 61 3	9 9 5 7	5 5		4 3 3 0 1 3	1 9.6 2 2 2.4 0	23	6,0 5 4,5 6 5,4
	13 15 16 17	152 19 12	49 13 10	9 9 6 2		4	149 19 10	37	3 6 1 3	148 19 12	147 19 12	1		9 5 6 2	3 6.0 0 2 5.5 0 2 2.0 0	10 6 7	5.7 4.6 4.8
	19123456	27 84 44 8 18 26 41 50	15 23 6 7 4 14	1 2 6 9 2 1 1 2 2 7 4 2	1	1	2 6 3 4 3 8 1 8 2 6 4 1 4 9	8 15 1 2 1 1	7 1	27 8 42 8 18 26 41 49	27 41 8 17 26 41 49	1 1		11 19 11 20 27 42	2 4 1 8 2 1 5 2 2 5 7 2 2 4 2 5 2 6 4 0 2 3 9 5	7 2 12 4 4 3 4	6.5 6.3 7.7 6.3 5.6 5.7

Table 3.—CHARACTERISTICS OF HOUSING FOR CENSUS TRACTS, BY BLOCKS: 1950—Con.

		A	ll dwelling ar	units.by o	ccupancy		by co	welling us ondition a oing facil	ınd i	Oc	cupied dwe	lling un	its		ct monthly rent ¹	Value ² of o	ne-dwelling- tructures
Census tract	Block	Total	Owner occupied	Renter occupied	Vacant non- seasonal not dilap., for rent or sale	and non-	Number reporting	No private bath or dilap.	No running water or dilap.	Total	Persons roor Number reporting	1.51 or more	Occupied by non- white	Number reporting	Average monthly rent (dollars)	Number reporting	Average value (dollars)
PC-9	278 281 334 335 336 339	24 10 90 27	12 6	20 20 71 20	6	1 1	6 2 4 1 0 8 1 2 5	5 1 6 3 8	6	6 2 4 9 8 3 8 6	6 24 9 74 23	22	3 1.	6 20 9 69 18	42.66 22.25 26.00 31.42 38.33	2	8.500
	38 39 40 41 42	21 9 2	2	19			20 5	4 1		2 1 9 5	199		1	18 18 9	3350 4694 3833 2560		
	44 523 555 557 61	123485656113	3 3 10 10 4 3 11	1 2 3 9 1 5 4 5 1 1 3 0	1	2	1 51651150	2 13 14 23 3	1 10 14 23 3	1 2328455561 5165113	11327 51760 1161	3 1 4	19 7 18 4 1	1 3 9 3 4 3 0 1 1 9 1 1 9 1 1 9 1 1 9 1 1 9 1 1 9 1 1 9 1 1 9 1 1 9 1 1 9 1 1 9 1 1 9 1 1 9 1 1 9 1 1 9 1 1 9 1 1 9 1 1 9 1 1 9 1 1 9 1 1 9 1 1 9 1 1 9 1 1 9 1 1 9 1 1 9 1 1 9 1 1 9 1 1 9 1 1 9 1 1 9 1 1 9 1 1 9 1 1 9 1 1 9 1 1 9 1 1 9 1 1 9 1 1 9 1 1 9 1 1 9 1 1 9 1 1 9 1 1 9 1 1 9 1 1 9 1 1 9 1 1 9 1 1 9 1 1 9 1 1 9 1 1 9 1 1 9 1 1 9 1 1 9 1 1 9 1 1 9 1 1 9 1 1 9 1 1 9 1 1 9 1 1 9 1 1 9 1 1 9 1 1 9 1 1 9 1 1 9 1 1 9 1 1 9 1 1 9 1 1 9 1 1 9 1 1 9 1 1 9 1 1 9 1 1 9 1 1 9 1 1 9 1 1 9 1 1 9 1 1 9 1 1 9 1 1 9 1 1 9 1 1 9 1 1 9 1 1 9 1 1 9 1 1 9 1 1 9 1 1 9 1 1 9 1 1 9 1 1 9 1 1 9 1 1 9 1 1 9 1 1 9 1 1 9 1 1 9 1 1 9 1 1 9 1 1 9 1 1 9 1 1 9 1 1 9 1 1 9 1 1 9 1 1 9 1 1 9 1 1 9 1 1 9 1 1 9 1 1 9 1 1 9 1 1 9 1 1 9 1 1 9 1 1 9 1 1 9 1 1 9 1 1 9 1 1 9 1 1 9 1 1 9 1 1 9 1 1 9 1 1 9 1 1 9 1 1 9 1 1 9 1 1 9 1 1 9 1 1 9 1 1 9 1 1 9 1 1 9 1 1 9 1 1 9 1 1 9 1 1 9 1 1 9 1 1 9 1 1 9 1 1 9 1 1 9 1 1 9 1 1 9 1 1 9 1 1 9 1 1 9 1 1 9 1 1 9 1 1 9 1 1 9 1 1 9 1 1 9 1 1 9 1 1 9 1 1 9 1 1 9 1 1 9 1 1 9 1 1 9 1 1 9 1 1 9 1 1 9 1 1 9 1 1 9 1 1 9 1 1 9 1 1 9 1 1 9 1 1 9 1 1 9 1 1 9 1 1 9 1 1 9 1 1 9 1 1 9 1 1 9 1 1 9 1 1 9 1 1 9 1 1 9 1 1 9 1 1 9 1 1 9 1 1 9 1 9 1 1 9 1 1 9 1 1 9 1 1 9 1 1 9 1 1 9 1 1 9 1 1 9 1 1 9 1 1 9 1 1 9 1 1 9 1 1 9 1 1 9 1 1 9 1 1 9 1 1 9 1 1 9 1 1 9 1 1 9 1 1 9 1 1 9 1 1 9 1 1 9 1 1 9 1 1 9 1 1 9 1 1 9 1 1 9 1 1 9 1 1 9 1 1 9 1 1 9 1 1 9 1 1 9 1 1 9 1 1 9 1 1 9 1 1 9 1 1 9 1 1 9 1 1 9 1 1 9 1 1 9 1 1 9 1 1 9 1 1 9 1 1 9 1 1 9 1 1 9 1 1 9 1 1 9 1 1 9 1 1 9 1 1 9 1 1 9 1 1 9 1 1 9 1 1 9 1 1 9 1 1 9 1 1 9 1 1 9 1 1 9 1 1 9 1 1 9 1 1 9 1 1 9 1 1 9 1 1 9 1 1 9 1 1 9 1 1 9 1 1 9 1 1 9 1 1 9 1 1 9 1 1 9 1 1 9 1 1 9 1 1 9 1 1 9 1 1 9 1 1 9 1 1 9 1 1 9 1 1 9 1 1 9 1 1 9 1 1 9 1 1 9 1 1 9 1 1 9 1 1 9 1 1 9 1 1 9 1 1 9 1 1 9 1 1 9 1 1 9 1 1 9 1 1 9 1 1 9 1 1 9 1 1 9 1 1 9 1 1 9 1 1 9 1 1 9 1 1 9 1 1 9 1 1 9 1 1 9 1 1 9 1 1 9 1 1 9 1 1 9 1 1 9 1 1 9 1 1 9 1 1 9 1 1 9 1 1 9 1 1 9 1 1 9 1 1 9 1 1 9 1 1 9 1 1 9 1 1 9 1 1 9 1 1 9 1 1 9 1 1 9 1 1 9 1 1 9 1 1 9 1 1 9 1 1 9 1 1 9 1 1 9 1 1 9 1 1 9 1 1 9 1 1 9 1 1 9 1 1 9 1 1 9 1 1 9	3 5.5 4 1 8.6 6 1 6.4 8 1 9.3 0 2 1 0.9 5 2 7 0 0 0 2 5 5 2	1 2 3	6.833
	62 663 665 667 69 71	8555694389 69	62 1.14 1.14 9.3 1.2 2.1	2311101268 1121 48		1	8555674387 67	2 3 2 1 1 4	2	855594389 8231 69	8555464258 68	1 1 2		2319712255 1111 445	2 6.0 0 2 2.4 5 2 9.8 9 2 9.1 4	37745 232	5.666 6.214 6.714 6.475 6.000
	72	50 58	14 8	46	1		5 6 5 8	24	24	60 57	5 8 5 7	4	)	45	21.26	2	
	76 78 79 80 81 82 83 84 85	2 11 45 57 14 60 13 24	3 4 4 3 1 2	7 33 51 11 57 10	162	2 2 1	11 45 54 156 13 18	6 9 1 8	1 1 2	1075 148 151 24	10 37 53 14 57 12	1		8 3 8 4 7 1 1 5 8 1 4	4625 47.02 37.42 39.90 44.71 38.75 26.64	1 2	
	867 888 89 901 912 93	49159162255 1 552	1 7 3 8 20 14	383518 1551893 9438	1 3	7	451688108 252254 154	2367355 2355	2 2 2 1 2 1	49 208 258 21150 552	4 70 20 56 28 116 50 50	1013	2	2643 15207 15297 137	23.75 22.75 32.75 32.50 30.55 29.55 30.55 30.55 30.55 30.55 30.55 30.55 30.55 30.55 30.55 30.55 30.55 30.55 30.55 30.55 30.55 30.55 30.55 30.55 30.55 30.55 30.55 30.55 30.55 30.55 30.55 30.55 30.55 30.55 30.55 30.55 30.55 30.55 30.55 30.55 30.55 30.55 30.55 30.55 30.55 30.55 30.55 30.55 30.55 30.55 30.55 30.55 30.55 30.55 30.55 30.55 30.55 30.55 30.55 30.55 30.55 30.55 30.55 30.55 30.55 30.55 30.55 30.55 30.55 30.55 30.55 30.55 30.55 30.55 30.55 30.55 30.55 30.55 30.55 30.55 30.55 30.55 30.55 30.55 30.55 30.55 30.55 30.55 30.55 30.55 30.55 30.55 30.55 30.55 30.55 30.55 30.55 30.55 30.55 30.55 30.55 30.55 30.55 30.55 30.55 30.55 30.55 30.55 30.55 30.55 30.55 30.55 30.55 30.55 30.55 30.55 30.55 30.55 30.55 30.55 30.55 30.55 30.55 30.55 30.55 30.55 30.55 30.55 30.55 30.55 30.55 30.55 30.55 30.55 30.55 30.55 30.55 30.55 30.55 30.55 30.55 30.55 30.55 30.55 30.55 30.55 30.55 30.55 30.55 30.55 30.55 30.55 30.55 30.55 30.55 30.55 30.55 30.55 30.55 30.55 30.55 30.55 30.55 30.55 30.55 30.55 30.55 30.55 30.55 30.55 30.55 30.55 30.55 30.55 30.55 30.55 30.55 30.55 30.55 30.55 30.55 30.55 30.55 30.55 30.55 30.55 30.55 30.55 30.55 30.55 30.55 30.55 30.55 30.55 30.55 30.55 30.55 30.55 30.55 30.55 30.55 30.55 30.55 30.55 30.55 30.55 30.55 30.55 30.55 30.55 30.55 30.55 30.55 30.55 30.55 30.55 30.55 30.55 30.55 30.55 30.55 30.55 30.55 30.55 30.55 30.55 30.55 30.55 30.55 30.55 30.55 30.55 30.55 30.55 30.55 30.55 30.55 30.55 30.55 30.55 30.55 30.55 30.55 30.55 30.55 30.55 30.55 30.55 30.55 30.55 30.55 30.55 30.55 30.55 30.55 30.55 30.55 30.55 30.55 30.55 30.55 30.55 30.55 30.55 30.55 30.55 30.55 30.55 30.55 30.55 30.55 30.55 30.55 30.55 30.55 30.55 30.55 30.55 30.55 30.55 30.55 30.55 30.55 30.55 30.55 30.55 30.55 30.55 30.55 30.55 30.55 30.55 30.55 30.55 30.55 30.55 30.55 30.55 30.55 30.55 30.55 30.55 30.55 30.55 30.55 30.55 30.55 30.55 30.55 30.55 30.55 30.55 30.55 30.55 30.55 30.55 30.55 30.55 30.55 30.55 30.55 30.55 30.55 30.55 30.55 30.55 30.55 30.55 30.55 30.55 30.55 30.55 30.55 30.55 30.55 30.55 30.55 30.55 30.55 30.55 30.55	5 1	
PC-10	22 4 5 9 10 13 14 15 16	33 13 8 31 76 16 17 16 1	3857 1700 1065	4 3 1 12 1 1 5 1 1	1	1 1 4 1	3 12 8 8 31 71 16 17 6	6 7 1 4 8 1 4	5 5 1.4	32889157 1176	3188971576	1 2	1	1 12 10 5 1	25.50 26.80 20.60	385432763 5763	1 0 0 0 0 0 0 0 0 0 0 0 0 0 0 0 0 0 0 0
	21 25 26	1 3 1	s	1		٠.	3			3	3.			1		1	
	28 29 30	6 7 1	7	2			6 7			6 7	6 7	1		2		7	5,000 7,07
	32 36 37 38	2 9 6 3	8 6 2	1		1	9 6 3			9 6 3	9 6 3	1		1 1		7 5 2	8,000 6,800
	39 40 41 43 44 45	11 6 15 5 4	9 5 13 4 2	2 1 2 2 3	1		11 6 15 4 6	2	1	11 6 15 4 4	11 6 15 4 4	1	8	212122		6 5 12 3 2	9,500 7,100 5,92 7,160
	4 6 4 8 4 9 5 0	13 31 5	3 7 12 2 13	19			13 31 5 16	3 1 3		13 31 5 16	1 3 3 1 5 1 6	i		1932	22.00 21.84 31.66	6 3 1 9	5,250 6,500 5,55
	512 553 554 556	34 77 30 28 26 16	15 41 15 14 15 14 95	19 36 15 13 17	1		34 77 30 28 26 15	9 8 1	1	34 77 30 27 26 16	34 777 30 27 26 15	1 1	1	17 33 15 13 17	1 6.7 0 2 6.3 0 2 2.8 0 2 2.9 2 2 7.4 1 2 2.4 0	17 17 11 7	7,57; 5,84; 6,76; 5,21; 6,66;

Table 3.—CHARACTERISTICS OF HOUSING FOR CENSUS TRACTS, BY BLOCKS: 1950—Con.

		A	ll dwelling an	units by o	ccupancy		by co	velling un ndition a ing facili	nd	Oce	cupied dwel	lling un	its		et monthly rent ¹	Value ² of o	ne-dwelling- tructures
Census tract	Block	Total	Owner occupied	Renter occupied	Vacant non- seasonal not dilap., for rent or sale	Other vacant and non- resident	Number	No private bath or dilap.	No running water or dilap.	Total	Persons room Number reporting		Occupied by non- white	Number reporting	Average monthly rent (dollars)	Number reporting	Average value (dollars)
P C - 1 O	7890123456 5556666666	42 35 12 12 31 11 11 16 2	21 86 21 112 14	14 5 5 10 4	2	1	4 3531231231276	5 2 1 5	5	3 5 3 1 3 1 2 1 1 6 3 6 3	4 35 111 312 116 62	2		125 53 11 57	21.58 26.60 31.00 25.81 32.40 28.00	2 12 6 3 18 11 8	6.625 5333 5166 6.506 6.45 6195
	67 669 71 72 73 74 75 79	10 18 6 44 35 12 12 6	10 13 13 4 38 28 8 8 5 11	32574413		2	103 186 444 35 111 126 14	2 3 4 5	2 3	10 16 43 35 12 12 14	10 3 16 43 35 11 12 6	2 2	1 1	32574313	2 2.0 0 2 3.4 0 2 6.0 0 2 4.2 5 3 3.6 6 2 6.0 0	10 13 35 24 6 40	7.566.23 6.23 7.81 7.81 7.81 7.81 7.11 7.11
	80 81 83	10 14 7	10 6	4 4 1			10 13 7	1		10 14 7	10 14 7			4 4 1	2825 2950	3 8 5	6,000 6,875 7,000
. •	8 4 8 5 8 6 8 8 9 0 9 1	3 8 3 9 2 3 1	21 3 5 18	1 3 4 5 1	2	2	37 3 9 23	9 2 1	8	3 4 3 9 2 3	3 4 3 9 23	2	1	12 4 3	2225 23.00 41.00	15 3 11	5.566 4.166 5.954
	93 93 94 996 997 999	3 247 477 48 417 25 24	320552 12552 125017	1 27 213 213 22 123 153	1	1	347 448 417 417 224	5 1 3 4 2	2	3 4 4 1 7 4 6 8 4 0 1 7 2 5 4	3 24 17 46 18 40 17 25 24	2	3	1.2 7 1.9 1.2 2.7 1.1 1.1	32.41 2114 2421 30.08 31.25 30.54 19.45	366132245	6.666 7.006 6.166 5.506 6.33
	101 102 103 105 106 107 108 109	18 4 3 8 17 1 10 7	7 32 5 17 10 9	10 1 1 2 2 1	1		18 4 3 8 17 10 7	1 3 1 2	2 1	17 4 3 7 17 10 7	17 4 3 7 17 10 7	. 2		9 1 1 2 2	26.00	3 1 5 17 9 4 8	6.500 6.000 5.94 5.47 5.37 5.31
PC-11	1 2 3 4 5 6 7 8 9 10	29699571631 34531	4 35 11 9 10 12 13 1	16855 5594 272932	3	3 1 1	20 96 66 19 32 40 56 3	4 6 11 11 1	2 3 11 8 1	2968 157 4163	0355856163 34163	1 1 1	2	155494 258242	23.00 20.92 22.46 25.33 20.25 19.80 18.85 21.52	1 11 5 3 3 2 2	5,500 3,200 7,660 4,1,60
	11 12 13 14 15 16 17 18 19 20	543544 1095 164	21 18 4 12 5 4 36 15	34 24 20 12 4 5 25 4	1 1 1	1	5444499 6164	5 1 1 4 1 3	3	55 42 24 24 29 61 196 4	5522 23499 609 61964	2 1 1 1 1 3		353 21 12 5 4 20	21.60 1934 21.95 24.75 27.20 23.00 25.65 30.50	15 10 5 2 4 24 12 4	3.96 4.33 5.28 6.67 7.27 5.75
	2345678901	714 1183 1170 1203 128	311 109 28 139 614	20 3 8 1 23 4 10 6	1 1 1	1 1	7138317028 517028	8 4 4	1 2	3 7 1 3 1 7 3 1 7 3 1 1 7 1 1 2 1 2 1 2 1 2 1 2 1 2 2 2 2 2	31. 133. 173. 507. 119. 28	3 1 1		19 39 1 21 4 11 14	2 2 3 6 1 7 3 3 2 5 1 1 2 1 1 9 2 2 7 5 2 1 7 2 2 0 2 0 2 1 2 1	30 95 16 95 15	5.41 5.41 4.70 4.40 5.07 4.28 5.50
	32 33 34 35 36 37 38	22 32 2 8 8 2 7	9 18 6 8	11 14 1	1	2	22 32 8 8	2 4	1	20 32 7 8	19 32 7 8	2		10 14	16.80	6 8 6 8	4.83 9.06 7.33 8.56 7.16

Table 3.—CHARACTERISTICS OF HOUSING FOR CENSUS TRACTS, BY BLOCKS: 1950—Con.

		A	ll dwelling ar	units by o	cupancy		by co	welling u indition a ing facil	and	Oc	cupied dwe	lling un	its		ct monthly rent ¹		ne-dwelling tructures
Census tract	Block	Total	Owner occupied	Renter occupied	Vacant non- seasonal not dilap., for rent or sale	Other vacant and non- resident	Number reporting	No private bath or dilap.	No running water or dilap.	Total	Persons room Number reporting		Occupied by non- white	Number reporting	Average monthly rent (dollars)	Number reporting	Average value (dollars)
PC-11	39 40 41	12 11 1	8 6	4 3		2	129			1 2 9	128			4 3	4 0.0 0 3 3.0 0	6 5	5.36 4.10
	42 43 44 45 48 49 50	63 55 25 86 24	4 25 20 5 8	1 5 2 1 16		2	6 3 5 2 8 6 24	1 3	2	4355 55864	4 3 5 25 8 6 24	1		1 5 2 1	27.20 25.56	2 1 3 17 5 4 5	6,50 13,29 5,60 7,37 8,30
	523 554 556 557 559 61	85 15 13 15 12 13 18 16	5 6 8 14 20 7 12 11	9 10 20 9 9 4 11 6 2	2	1	85845913886 121386	1 2		558449 13142 1276	55 184 314 221 237 6	2		9 10 17 7 9 4 11 2	31.55 25.40 24.05 211.55 23.53 26.71	5 1 4 2 10 37 8 3	7.18 4.25 6.00 7.40 7.33 7.24 8.31 5.86
	62 63 65	14	7 4	7 2			14			1 4 6	14	}		7 2	28.71	2 4	9.75
	66 67 68 70 71	1 24 4 5 4 23 30	23 3 5 3 18 24	1 1 5 4		æ	2 4 4 5 4 2 3 2 4	1 1 1	1	2 4 4 5 4 2 3 2 8	2 4 5 4 2 3 2 7	1		1 1 5 4	3 3.4 0 1 7.5 0	21 2 5 2 13 20	7.80 8.10 8.00 7.37
	72 73 74	31	12	9 15	1	1	19			21 30	21	1		9	2 2.4 4	2	6.35
· .	7790123459888888888888888888888888888888888888	23 13 15 26 36 10	14 10 10 14 25 8 2	9 3528222	1	2	22 12 11 23 34 4 1	1	1	23 15 26 33 10 49	23 13 14 25 33 10 4	1		9 3 5 11 9 2 2	2 2.0 0 2 3.3 3 2 3.2 0 2 1.6 3 2 5.4 4	1 4 5 1 5 5	5.7 5 5.3 5 5.3 3 5.9 2 5.9 2 5.7 6
	89	3	1	. 3			3			3	3			2			
	92	29 19	22 15	7			29 19	5 4	2 4	29 19	19	3		6 4	2 8.8 3 1 5.0 0	19 15	5.41 7.86
C-12	1234567890	1421862261 538735541	1355 280 182 182 182 185	3154962976 2422	1	3 1 2 1	5287 77562 55161 11	4 1 4 1 3 7 2	7 1	512 317 350 551 511	51 32 80 766 350 550 411	1		315441976	30.006 30.006 30.006 30.006 30.006 30.006 30.006 30.006 30.006 30.006 30.006 30.006 30.006 30.006 30.006 30.006 30.006 30.006 30.006 30.006 30.006 30.006 30.006 30.006 30.006 30.006 30.006 30.006 30.006 30.006 30.006 30.006 30.006 30.006 30.006 30.006 30.006 30.006 30.006 30.006 30.006 30.006 30.006 30.006 30.006 30.006 30.006 30.006 30.006 30.006 30.006 30.006 30.006 30.006 30.006 30.006 30.006 30.006 30.006 30.006 30.006 30.006 30.006 30.006 30.006 30.006 30.006 30.006 30.006 30.006 30.006 30.006 30.006 30.006 30.006 30.006 30.006 30.006 30.006 30.006 30.006 30.006 30.006 30.006 30.006 30.006 30.006 30.006 30.006 30.006 30.006 30.006 30.006 30.006 30.006 30.006 30.006 30.006 30.006 30.006 30.006 30.006 30.006 30.006 30.006 30.006 30.006 30.006 30.006 30.006 30.006 30.006 30.006 30.006 30.006 30.006 30.006 30.006 30.006 30.006 30.006 30.006 30.006 30.006 30.006 30.006 30.006 30.006 30.006 30.006 30.006 30.006 30.006 30.006 30.006 30.006 30.006 30.006 30.006 30.006 30.006 30.006 30.006 30.006 30.006 30.006 30.006 30.006 30.006 30.006 30.006 30.006 30.006 30.006 30.006 30.006 30.006 30.006 30.006 30.006 30.006 30.006 30.006 30.006 30.006 30.006 30.006 30.006 30.006 30.006 30.006 30.006 30.006 30.006 30.006 30.006 30.006 30.006 30.006 30.006 30.006 30.006 30.006 30.006 30.006 30.006 30.006 30.006 30.006 30.006 30.006 30.006 30.006 30.006 30.006 30.006 30.006 30.006 30.006 30.006 30.006 30.006 30.006 30.006 30.006 30.006 30.006 30.006 30.006 30.006 30.006 30.006 30.006 30.006 30.006 30.006 30.006 30.006 30.006 30.006 30.006 30.006 30.006 30.006 30.006 30.006 30.006 30.006 30.006 30.006 30.006 30.006 30.006 30.006 30.006 30.006 30.006 30.006 30.006 30.006 30.006 30.006 30.006 30.006 30.006 30.006 30.006 30.006 30.006 30.006 30.006 30.006 30.006 30.006 30.006 30.006 30.006 30.006 30.006 30.006 30.006 30.006 30.006 30.006 30.006 30.006 30.006 30.006 30.006 30.006 30.006 30.006 30.006 30.006 30.006 30.006 30.006 30.006 30.006 30.006 30.006 30.006 30.006 30.006 30.006 30.006 30.006 30.006 30.006 30.006 30.006 30.006 30	1 4 4 2 2 8 8 2	1 0 .6 2 9 .3 5 6 .4 3
	112 113 114 115 117 120	531 535 475 475 837 42	20 12 27 12 24 19 15	32 17 27 20 23 9 21 27	1 1	2 1	52 31 53 30 47 28 37 42	7 3 4	6 2 2	529 547 534 47 286 41	529117 525117 4 5860	1	1 4	317 27 27 23 29 27	128859 288199 28645 29165 3165 3165 3165	7 12 6 15 12 5 2	6.1 4 6.2 8 5.2 5 7.1 3 8.3 7 1 0 0 0 7 2 0
	21 2234567 22567 227 237 237 237	48 852 647 6217 623162	13 5 10 8 13 7 4 7 13 6	3 4 33 4 4 0 0 0 2 2 3 0 1 2 2 1 0 1 2 2 1 0 1 2 1 0 1 0 1 0 1	1 2 1	1 1	47 48524664662133515	10 7 10 8 5 5	9 7 3 4	47 483 6237 16 19 16	46 4832637 1693 15	2 5 1		3 4 3 5 1 0 0 2 2 2 3 9 1 1 2 2 2 1 1 2 2 2 1 1 2 2 2 1 1 2 2 2 2 2 2 2 2 2 2 2 2 2 2 2 2 2 2 2 2	29.09 43.76 284.65 31.55 31.55 31.55 31.55 31.55 31.55	1 1 3 1 1 1 2	6.00
	32	30 79	20 40	8 36	2	2	30 79	3	1	28 76	28 76	1	2 3	9 37	2 2.0 0 2 5.4 5	12	5.47 5.95
	333333333441	1224412 1224412	9 17 20 21 31 10	6 3 6 3 5 5 5 1 2 2 1 2 2 1 2 2 1 2 2 1 2 2 1 2 2 1 2 2 1 2 2 1 2 2 1 2 2 1 2 2 1 2 2 1 2 2 1 2 2 1 2 2 1 2 2 1 2 2 1 2 2 1 2 2 1 2 2 1 2 2 1 2 2 1 2 2 1 2 2 1 2 2 1 2 2 1 2 2 1 2 2 1 2 2 1 2 2 1 2 2 1 2 2 1 2 2 1 2 2 1 2 2 1 2 2 1 2 2 1 2 2 1 2 2 1 2 2 1 2 2 1 2 2 1 2 2 1 2 2 1 2 2 1 2 2 1 2 2 1 2 2 1 2 2 1 2 2 1 2 2 1 2 2 1 2 2 1 2 2 1 2 2 1 2 2 1 2 2 1 2 2 1 2 2 1 2 2 1 2 2 1 2 2 1 2 2 1 2 2 1 2 2 1 2 2 1 2 2 1 2 2 1 2 2 1 2 2 1 2 2 1 2 2 1 2 2 1 2 2 1 2 2 1 2 2 1 2 2 1 2 2 1 2 2 1 2 2 1 2 2 1 2 2 1 2 2 1 2 2 1 2 2 1 2 2 1 2 2 1 2 2 1 2 2 1 2 2 1 2 2 1 2 2 1 2 2 1 2 2 1 2 2 1 2 2 1 2 2 1 2 2 1 2 2 1 2 2 1 2 2 1 2 2 1 2 2 1 2 2 1 2 2 1 2 2 1 2 2 1 2 2 1 2 2 1 2 2 1 2 2 1 2 2 1 2 2 1 2 2 1 2 2 1 2 2 1 2 2 1 2 2 1 2 2 1 2 2 1 2 2 1 2 2 1 2 2 1 2 2 1 2 2 1 2 2 1 2 2 1 2 2 1 2 2 1 2 2 1 2 2 1 2 2 1 2 2 1 2 2 1 2 2 1 2 2 1 2 2 1 2 2 1 2 2 1 2 2 1 2 2 1 2 2 1 2 2 1 2 2 1 2 2 1 2 2 1 2 2 1 2 2 1 2 2 1 2 2 1 2 2 1 2 2 1 2 2 1 2 2 1 2 2 1 2 2 1 2 2 1 2 2 1 2 2 1 2 2 1 2 2 1 2 2 1 2 2 1 2 2 1 2 2 1 2 2 1 2 2 1 2 2 1 2 2 1 2 2 1 2 2 1 2 2 1 2 2 1 2 2 1 2 2 1 2 2 1 2 2 1 2 2 1 2 2 1 2 2 1 2 2 1 2 2 1 2 2 1 2 2 1 2 2 1 2 2 1 2 2 1 2 2 1 2 2 1 2 2 1 2 2 1 2 2 1 2 2 1 2 2 1 2 2 1 2 2 1 2 2 1 2 2 1 2 2 1 2 2 1 2 2 1 2 2 1 2 2 1 2 2 1 2 2 1 2 2 1 2 2 1 2 2 1 2 2 1 2 2 1 2 2 1 2 2 1 2 2 1 2 2 1 2 2 1 2 2 1 2 2 1 2 2 1 2 2 1 2 2 1 2 2 1 2 2 1 2 2 1 2 2 1 2 2 1 2 2 1 2 2 1 2 2 1 2 2 1 2 2 1 2 2 1 2 2 1 2 2 1 2 2 1 2 2 1 2 2 1 2 2 1 2 2 1 2 2 1 2 2 1 2 2 1 2 2 1 2 2 1 2 2 1 2 2 1 2 2 1 2 2 1 2 2 1 2 2 1 2 2 1 2 2 1 2 2 1 2 2 1 2 2 1 2 2 1 2 2 1 2 2 1 2 2 1 2 2 1 2 2 1 2 2 1 2 2 1 2 2 1 2 2 1 2 2 1 2 2 1 2 2 1 2 2 1 2 2 1 2 2 1 2 2 1 2 2 1 2 2 1 2 2 1 2 2 1 2 2 1 2 2 1 2 2 1 2 2 1 2 2 1 2 2 1 2 2 1 2 2 1 2 2 1 2 2 1 2 2 1 2 2 1 2 2 1 2 2 1 2 2 1 2 2 1 2 2 1 2 2 1 2 2 1 2 2 1 2 2 1 2 2 1 2 2 1 2 2 1 2 2 1 2 2 1 2 2 1 2 2 1 2 2 1 2 2 1 2 2 1 2 2 1 2 2 1 2 2 1 2 2 1 2 2 1 2 2 1 2 2 1 2 2 1 2 2 1 2 2 1 2 2 1 2 2 1 2 2 1 2 2 1 2 2 1 2 2 1 2 2 1 2 2 1 2 2 1 2 2 1 2 2 1 2 2 1 2 2 1 2 2 1 2 2 1 2 2 1 2 2 1 2 2 1 2 2 1 2 2 1 2 2 1 2 2 1 2	2 1	2 2	150 266 49 122	2 1	1	150 2644 46 122	150 206 446 122	1 1		6 3 6 25 16 3	30.66 20.00 30.50 27.75 21.33 29.75	15 16 7 22 7	7.87 8.70 9.81 8.64 6.30 8.00 7.00
	41	101	42	12 59			101	-		101	100	1		56	25.92	6	6.58

Table 3.—CHARACTERISTICS OF HOUSING FOR CENSUS TRACTS, BY BLOCKS: 1950—Con.

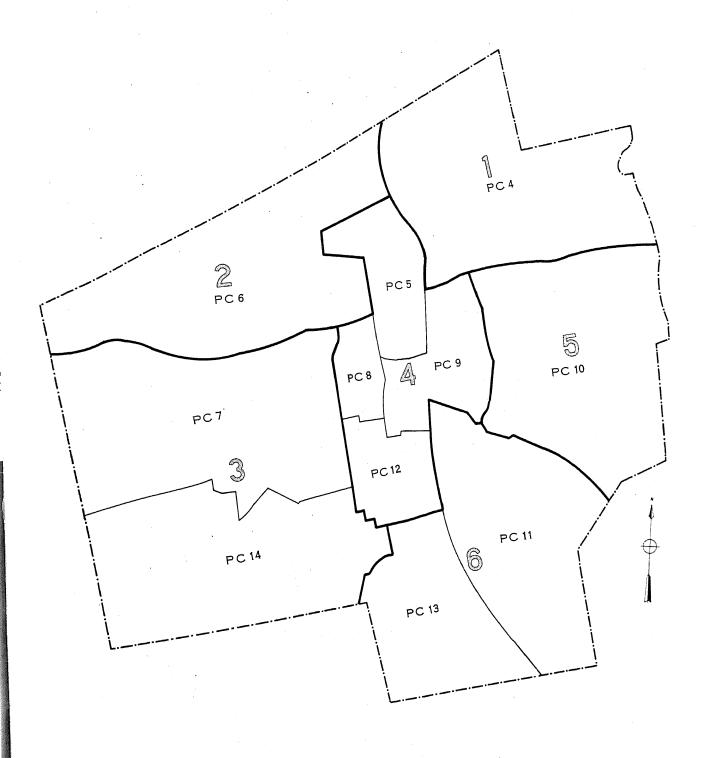
		A	ll dwelling an	units by o	cupancy		by co	velling ur ndition a ing facili	nd	Occ	upied dwel	ling un	its		et monthly ent ¹		ne-dwelling- ructures
Census tract	Block	Total	Owner occupied	Renter occupied	Vacant non- seasonal not dilap,, for rent or sale	Other vacant and non- resident	Number reporting	No private bath or dilap.	No running water or dilap.	Total	Persons room Number reporting		Occupied by non- white	Number reporting	Average monthly rent (dollars)	Number reporting	Average value (dollars)
PC-12	43 445 45 47 489 551	1436592692 1435463331	2237507 111	19 12 37 33 41 28	1 1	1 1	1425297692 153331	2 2	1 2	145548 15548 1592	1455488592 1435488592	1 1 1	1	192749 1333997 3022	3 4 4 1 7 5 9 5 8 8 8 8 8 8 8 8 8 8 8 8 8 8 8 8 8	2 8 1 5 2 1 5	5.562 5.980 5.360
	5 3 4 5 5 5 5 5 5 5 5 5 6 6 6 6 6 6 6 6 6 6	6 133908235557 6 1435557	10 41 114 205 116 119 128 33	51 99592 255773	1 1 1	1 1 1	6 1239908235557	17 2 1	2	6 1309997122556	61 1309997 142555 465	2 1 1		51 9059363773 12773	3 2.0 1 2.0 1 2.0 3.2 5 2.0 3.2 5 2.0 5.3 5 2.7 7.1 7 2.7 2.7 4.0 3 2.4 6 2.7	3 3 8 4 4 8 1 1 1 1 2	9.00 7.662 6.62 6.75 7.93 7.61 1141 8.80
	63 64 65 667 669 771 72	23712143726427	12 14 7 5 1 12 10 18 11	13 18 10 16 13 40 17 405 18	3	1 1 4	262 17 21 152 27 540 27	1 3 5 2 5 17	1 3 4 1 3 15	2371 2121 2525 367	252 17 21 14 527 536 27	1 1		170639724247	28 0 1 1 2 7 4 9 1 2 5 0 2 3 5 5 5 5 5 5 5 5 5 5 6 5 1 2 6 5 1 2 6 5 1 2 6 5 1 2 6 5 1 2 6 5 1 2 6 5 1 2 6 5 1 2 6 5 1 2 6 5 1 2 6 5 1 2 6 5 1 2 6 5 1 2 6 5 1 2 6 5 1 2 6 5 1 2 6 5 1 2 6 5 1 2 6 5 1 2 6 5 1 2 6 5 1 2 6 5 1 2 6 5 1 2 6 5 1 2 6 5 1 2 6 5 1 2 6 5 1 2 6 5 1 2 6 5 1 2 6 5 1 2 6 5 1 2 6 5 1 2 6 5 1 2 6 5 1 2 6 5 1 2 6 5 1 2 6 5 1 2 6 5 1 2 6 5 1 2 6 5 1 2 6 5 1 2 6 5 1 2 6 5 1 2 6 5 1 2 6 5 1 2 6 5 1 2 6 5 1 2 6 5 1 2 6 5 1 2 6 5 1 2 6 5 1 2 6 5 1 2 6 5 1 2 6 5 1 2 6 5 1 2 6 5 1 2 6 5 1 2 6 5 1 2 6 5 1 2 6 5 1 2 6 5 1 2 6 5 1 2 6 5 1 2 6 5 1 2 6 5 1 2 6 5 1 2 6 5 1 2 6 5 1 2 6 5 1 2 6 5 1 2 6 5 1 2 6 5 1 2 6 5 1 2 6 5 1 2 6 5 1 2 6 5 1 2 6 5 1 2 6 5 1 2 6 5 1 2 6 5 1 2 6 5 1 2 6 5 1 2 6 5 1 2 6 5 1 2 6 5 1 2 6 5 1 2 6 5 1 2 6 5 1 2 6 5 1 2 6 5 1 2 6 5 1 2 6 5 1 2 6 5 1 2 6 5 1 2 6 5 1 2 6 5 1 2 6 5 1 2 6 5 1 2 6 5 1 2 6 5 1 2 6 5 1 2 6 5 1 2 6 5 1 2 6 5 1 2 6 5 1 2 6 5 1 2 6 5 1 2 6 5 1 2 6 5 1 2 6 5 1 2 6 5 1 2 6 5 1 2 6 5 1 2 6 5 1 2 6 5 1 2 6 5 1 2 6 5 1 2 6 5 1 2 6 5 1 2 6 5 1 2 6 5 1 2 6 5 1 2 6 5 1 2 6 5 1 2 6 5 1 2 6 5 1 2 6 5 1 2 6 5 1 2 6 5 1 2 6 5 1 2 6 5 1 2 6 5 1 2 6 5 1 2 6 5 1 2 6 5 1 2 6 5 1 2 6 5 1 2 6 5 1 2 6 5 1 2 6 5 1 2 6 5 1 2 6 5 1 2 6 5 1 2 6 5 1 2 6 5 1 2 6 5 1 2 6 5 1 2 6 5 1 2 6 5 1 2 6 5 1 2 6 5 1 2 6 5 1 2 6 5 1 2 6 5 1 2 6 5 1 2 6 5 1 2 6 5 1 2 6 5 1 2 6 5 1 2 6 5 1 2 6 5 1 2 6 5 1 2 6 5 1 2 6 5 1 2 6 5 1 2 6 5 1 2 6 5 1 2 6 5 1 2 6 5 1 2 6 5 1 2 6 5 1 2 6 5 1 2 6 5 1 2 6 5 1 2 6 5 1 2 6 5 1 2 6 5 1 2 6 5 1 2 6 5 1 2 6 5 1 2 6 5 1 2 6 5 1 2 6 5 1 2 6 5 1 2 6 5 1 2 6 5 1 2 6 5 1 2 6 5 1 2 6 5 1 2 6 5 1 2 6 5 1 2 6 5 1 2 6 5 1 2 6 5 1 2 6 5 1 2 6 5 1 2 6 5 1 2 6 5 1 2 6 5 1 2 6 5 1 2 6 5 1 2 6 5 1 2 6 5 1 2 6 5 1 2 6 5 1 2 6 5 1 2 6 5 1 2 6 5 1 2 6 5 1 2 6 5 1 2 6 5 1 2 6 5 1 2 6 5 1 2 6 5 1 2 6 5 1 2 6 5 1 2 6 5 1 2 6 5 1 2 6 5 1 2 6 5 1 2 6 5 1 2 6 5 1 2 6 5 1 2 6 5 1 2 6 5 1 2 6 5 1 2 6 5 1 2 6 5 1 2 6 5 1 2 6 5 1 2 6 5 1 2 6 5 1 2 6 5 1 2 6 5 1 2 6 5 1 2 6 5 1 2 6 5 1 2 6 5 1 2 6 5 1 2 6 5 1 2 6 5 1 2 6 5 1 2 6 5 1 2 6 5 1 2 6 5 1 2 6 5 1 2 6 5 1 2 6 5 1 2 6 5 1 2 6 5 1	543 3215	11.30 7.25 7.60 7.50
	73 74 75 76 77 78	47 41 18 14 30 24	18 17 6 5 15	2 8 2 2 1 0 8 1 5 7	1 2	2	47 40 18 14 30 22	1	3 1	469 1363 1304	46 39 16 13 30 24			25 23 10 8 15	2 6.6 8 3 4 2 6 2 5 1 0 2 9 0 0 2 6.6 0 2 4.5 0	9 4 2 2 3 11	5.88 7.62 5.33 6.72
P C - 1 3	1 2 3 4 5 6 7 8 9	2533074 25330734 2527	749863 1263 1201 1201	144023552 3352 3332	2	1 2 1	218330742 53577342 113485	1112355	1	1890642526 25257314526	2589064 55731188 44	1 1 1 1		139 21 320 50 21 47 21 11	2268230 2268230 2268230 23730 23730 23730 23730 23730	4331432275	6.50 6.33 6.16 8.37 1.400
	1123 1145 1156 1178 1190	277 411 347 347 371 351	11 6 9 15 11 17 16 16 1	1 320141547	1 2 1	2112 12	2 564 317 317 37 351	104		2 77 419 65 8 10 8 5 18	2 7 1 2 9 6 4 4 3 6 6 6 3 9 9 1 8	1 1		1 127 1377 1327 1328 135 1318	26.69 301.5 26.58 28.19 260.46 30.46 25.05 29.83	45 36 13 35 1	7.62 8.40 8.83 7.00 7.83 8.16 3.40
	21 22 23 25 26 27 28 29 30	7 14 10 48 43 34 11 42 23	353991051122 12218	49664229075 1175	2	1 1	7406213050	10		7 4 9 4 5 4 3 2 4 1 2 3 3 2 3	7 14 9 44 43 32 14 20 38 22	1 1		49 67 27 25 2 10 17 5	4 425 2 553 2 733 4 140 2 836 4 154 3 860 2 9.88 3 860	8 13 5 2 4 11	14.75 15.92 10.60 6.25 7.27 6.13
	32 334 355 36 37 38 39 40	406 367 261 2216 495 456 445 164	22959943395 10	1 8 7 2 6 1 2 2 3 5 3 2 1 1 4	1	1 4	9565169154 22 4412	5 2 8 10	1 2 8 10	40 367 25 21 648 411 1624	40 36 24 21 48 37 15 24	1 1	-	18 62 14 7 25 35 32 11	2 6.8 8 3 0.0 0 3 4.4 2 3 1.4 2 2 8.6 8 3 8.1 5 2 2.1 8 2 3.0 7	25 4 3 3 4 3	8.45 7.12 7.66 10.83 8.13 7.33
	4 3 4 4 5 4 6 4 7 4 8 4 5 0 5 1	13 41 23 21 106 231 261	1802177 2122 222	15 21 10 4 25 9	1		33 41 23 21 26 31 26	2 1	1 1 1	3 3 4 1 2 2 2 1 2 6 3 1 2 6	22 21 9 25 31	-		15 20 10 4 2 5 8 4	3 2.9 3 3 7.1 3 0 3 1.3 0 2 1.7 5 2 8.4 0 2 7.2 5 4 4.5 0	6 5 14 6 15	12.93 9.08 7.30 6.28 7.83 6.34 8.1

Table 3.—CHARACTERISTICS OF HOUSING FOR CENSUS TRACTS, BY BLOCKS: 1950—Con.

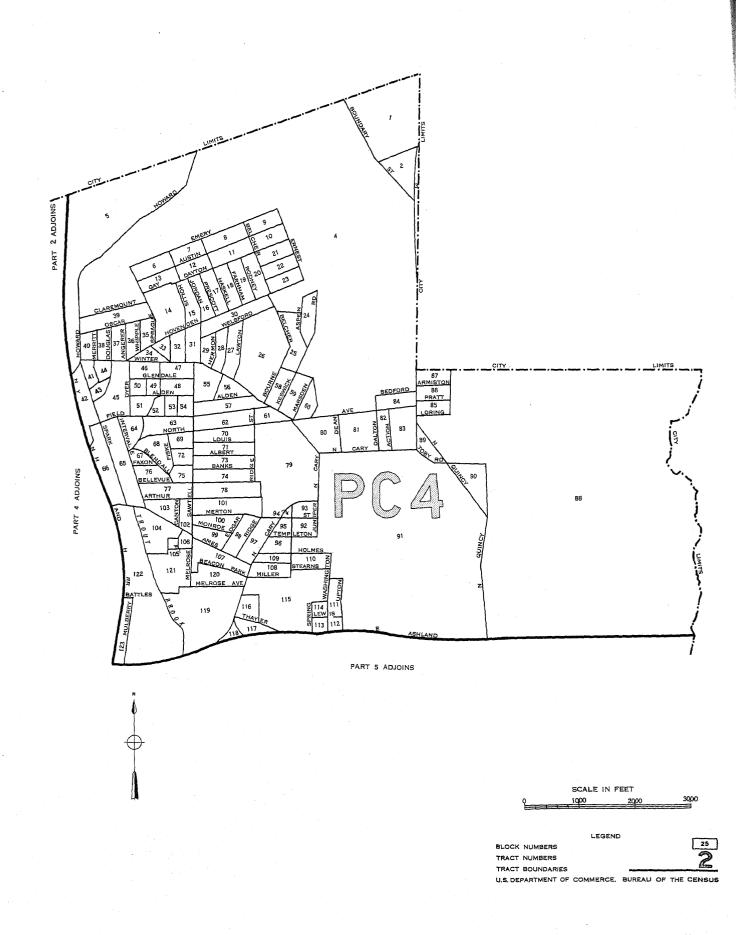
		A	ll dwelling	units by o	ccupancy		by co	welling u ondition : oing facil	and	Ос	cupied dwe	lling un	its		et monthly rent ¹	Value ² of o	ne-dwelling- tructures
Census tract	Block	Total	Owner occupied	Renter occupied	Vacant non- seasonal not dilap., for rent or sale	Other vacant and non- resident	Number reporting	No private bath or dilap.	No running water or dilap.	Total	Persons room Number reporting		Occupied by non- white	Number reporting	Average monthly rent (dollars)	Number reporting	Average value (dollars)
PC-13	2345678901	5987503580 2817503580	591 2128 1181 114 256	6579942214	1	1	59871103570 211122 43	1. 1. 3	1	5977503570 21222 43	5976503570 212503570 430	1 1 1		5 7 8 9 3 21 10	2 0.4 0 2 4.8 0 3 4.8 2 2 7.3 3 2 7.3 3 3 0.6 3 3 3 3	5960365158	10.500 10.088 7.437 7.450 8.423 5.966 6.300 8.373 8.625
	62678 6678 711 77777	490 244 366 424 13 1898	20 4 13 16 26 10 11 15 9 4	27 69 20 15 4	1 1	1 1 2	40 124 35 41 13 17 98	3 6 1 6 5 1	3 4 1 6 3 1	470236 41111 1897	46 10 22 35 41 14 11 18 97	1		28690 2014 224	29.92 23.00 28.11 26.20 22.21	7 2 4 9 21 8 11 11 9 3	4.857 7.875 7.722 7.500 8.251 11.409 6.666 10.666
	76 77 78 79 80 81 82	2 1 1 12 13 4 8 9	8 11 38 9	4 1 8	1 2		123 149	2	1	1 2 1 2 4 6 9	12 12 46 9			4 2 8	29.75 29.62	7 7 31 8	7.857 12:142 11:745 17:500
PC-14	1234567890	18 10 11 27 5 14 21 13	134 77 103 123 123 123	52213 234	1		18 169 117 275 141 2163	1	1	18691655 12654163	1868 11665 1265 141 2163			52213 234	3 3.0 0 3 2.0 0 3 3.3 3 2 1.7 5	9 115 102 5 113 139 2	10388 8,909 9300 8,700 8,804 8,000 10454 8,276 7,611
	1234579013	5652181569	5 6 13 7 11 4 8	1 4 2	1	1	5 6 15 8 15 9	1		563 13 8 1568	5 6 13 8 15 8		1	1 4 2	3 5.5 0	5 5 1 4 7 7 2 7	8.200 8.500 8.892 6.542 9.357 8.500
	2278923893	11688877557	2168882551 168882551	2 2 4	1	2	1168887757	1 2	1 2	3 1 6 8 8 8 4 7 5 5 5 5 5	168884755		•	2 2 3	21.66	1068882457	8.750 8.883 10.1255 8.000 8.625 7.966
	44578901234	133211817714	10 2 5	3 8	1	-	1333	1	1	12 3 8	12 3 8 7	1		2 2	21.50	8 1 4 5	7.250 8.700 5.500
	5555666666667	995 1036 112	9 8 11 10 3 6	1 4			9 9 14 10 3 6	1 2 4	2 1	9 9 15 10 3 6	8 9 14 10 3 6	1		1 3	1 8.6 6	8 6 10 9 2 4	5.500 6.033 5.300 5.722 9.125
	73 74 75 76 77 78 79	8 5 1 3 7 1 2 1 6	6 5 2 9 8 1 0 6	2 5 1 2	2	1	8 5 31 9 12 6			8 5 3 4 9 1 2 6	85 9926 2 1			2 2 1 1		6 5 24 8 10 6	9,916 8,680 10,020 7,200 7,050 6,750

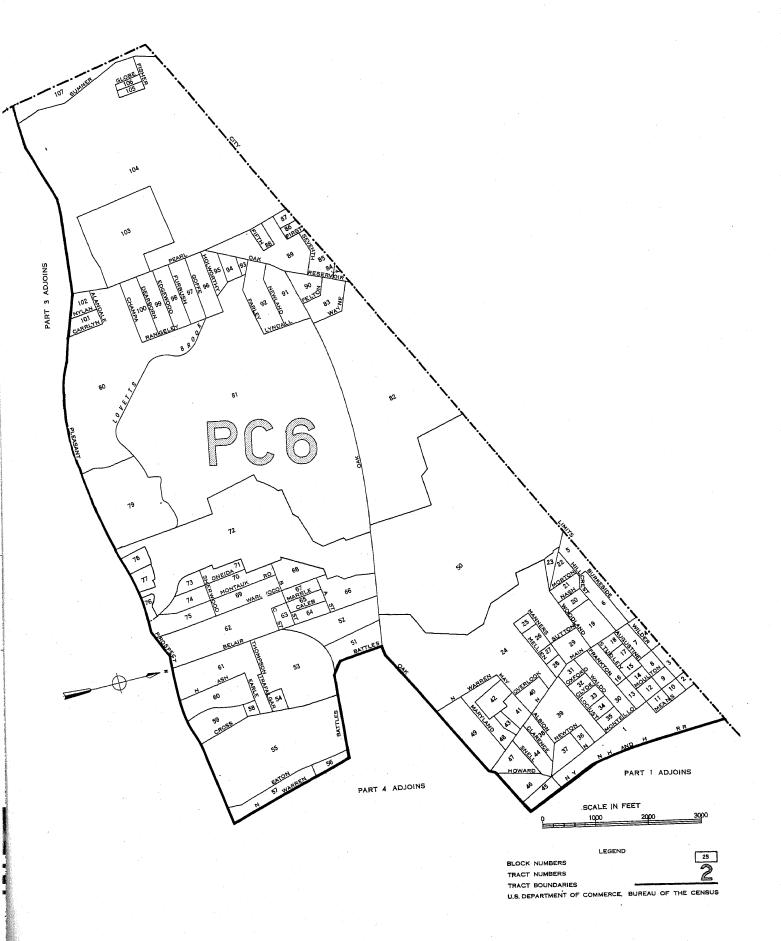
# Table 3.—CHARACTERISTICS OF HOUSING FOR CENSUS TRACTS, BY BLOCKS: 1950—Con.

		Al	l dwelling an	units by o	cupancy		by co	velling u ndition a ing facili	ınd	Occ	cupied dwel	lling un	its		et monthly rent ¹	Value ² of o unit s	ne-dwelling- tructures
Census tract	Block				Vacant non-	Other vacant		No	No running		Persons roon		Occupied		Average		Average
		Total	Owner occupied	Renter occupied	seasonal not dilap., for rent or sale	and non-		private bath or dilap.	water	Total	Number reporting	1.51 or more	by non- white	Number reporting	monthly rent (dollars)	Number reporting	Average value (dollars)
PC-14	0123457892 628 88888889 900	18846556744 12124744 111	327895 117895 1157634 16	6 15 7 8 8 1	1	1 1 3	1883636 126444 16	1	1	388365 148365 128444 18	3782555444 1142555444 18	1		156 881	32.83 2826 27.83 33.37 30.00	307965340 11113 113 16	7.1.66 5.7.00 6.5.5.8 8.2.3.6 11.281 1.4.1.5.3 1.0.281 1.0.3.3.3 1.0.3.3.3 8.4.6.8
	119 120 121 122 128 129 130	2445212	3 2 3	1 1 2		1	4 3 4	1		4 3 5	4 3 4	1		1		3 2 3	7,500 4,666



LEGEND TRACT NUMBER PART NUMBER

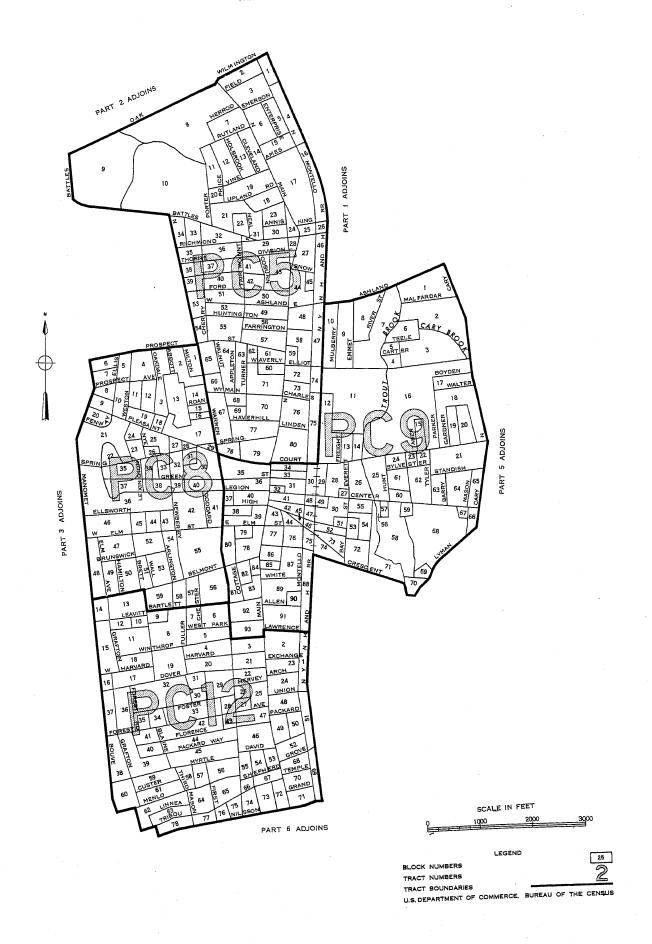




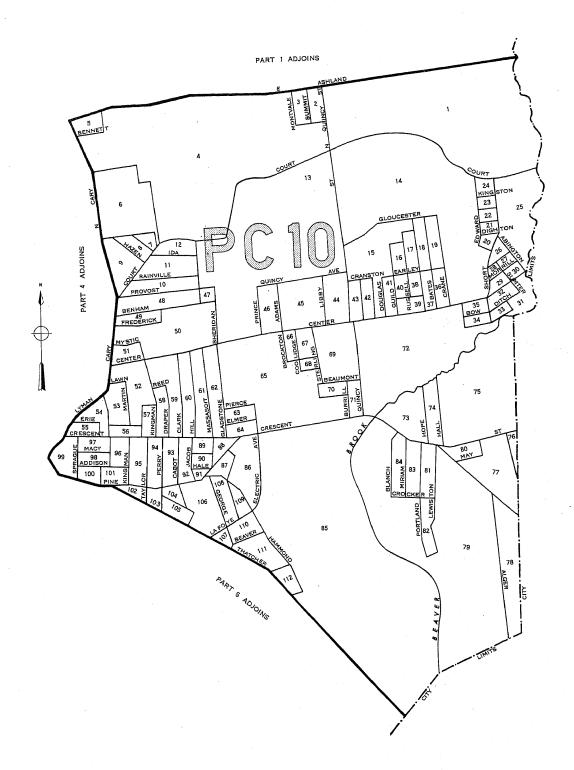
BROCKTON, MASSACHUSETTS, BY CENSUS TRACTS AND BLOCKS: 1950 PART 3 OF 6 PARTS PART 2 ADJOINS SEAVEF 27 PARK 32 AMORE 68 FAIRVIEW 114 64 120 122 131 123 119

	LEGENE	)			
BLOCK NUMBERS					25
TRACT NUMBERS					2
TRACT BOUNDARIES					
U.S. DEPARTMENT OF	COMMERCE,	BUREAU	OF	THE	CENSUS

SCALE IN FEET 1000 2000



# BROCKTON, MASSACHUSETTS, BY CENSUS TRACTS AND BLOCKS: 1950 PART 5 OF 6 PARTS





LEGEND

BLOCK NUMBERS TRACT NUMBERS

TRACT NUMBERS
TRACT BOUNDARIES

U.S. DEPARTMENT OF COMMERCE, BUREAU OF THE CENSUS



