
1950 UNITED STATES CENSUS OF HOUSING

U. S. DEPARTMENT OF COMMERCE • BUREAU OF THE CENSUS



DETROIT, MICH. BLOCK STATISTICS

U. S. CENSUS OF HOUSING: 1950

Volume

- I General Characteristics
- II Nonfarm Housing Characteristics
- III Farm Housing Characteristics
- IV Residential Financing
 - V Block Statistics

Housing statistics for census tracts are to be included in the Population reports on census tracts.

U. S. CENSUS OF POPULATION: 1950

Volume

- I Number of Inhabitants
- II Characteristics of the Population

Succeeding volumes will cover the following subjects:

Census Tracts, Nativity and Parentage, Nonwhite Population by Race, Persons of Spanish Surname, Institutional Population, Differential Fertility, Labor Force Characteristics, Occupation, Industry, Income, Internal Migration, Education, Characteristics of Families and Households.

UNITED STATES CENSUS of HOUSING: 1950
U.S. DEPARTMENT OF COMMERCE
CHARLES SAWYER, Secretary

BUREAU OF THE CENSUS
ROY V. PEEL, Director



BLOCK STATISTICS

DETROITMICHIGAN

Prepared under the supervision of Howard G. Brunsman, Chief Population and Housing Division

> 1950 HOUSING CENSUS REPORT VOLUME V, PART 52

UNITED STATES GOVERNMENT PRINTING OFFICE 1952

BLOCKS · CENSUS TRACTS



BUREAU OF THE CENSUS

ROY V. PEEL, Director

A. Ross Eckler, Deputy Director
Howard C. Grieves, Assistant Director
Conrad Taeuber, Assistant Director
Morris H. Hansen, Assistant Director for Statistical Standards
Robert Y. Phillips, Assistant Director for Operations
Calvert L. Dedrick, Coordinator, International Statistics
Frank R. Wilson, Information Assistant to the Director

Population and Housing Division-

HOWARD G. BRUNSMAN, Chief WAYNE F. DAUGHERTY, Assistant Chief for Housing ROBERT B. VOIGHT, Assistant Chief for Operations HENRY S. SHRYOCK, Jr., Assistant Chief for Population EDWIN D. GOLDFIELD, Program Coordinator

Quality and Equipment Statistics—Robert C. Hamer, Chief Inventory Statistics—Carl A. S. Coan, Chief Developmental Programs—J. Hugh Rose, Chief Residential Financing—Junia H. Honnold, Chief Territories and Possessions—Joel Williams, Chief Statistical Sampling—Joseph Steinberg, Chief Statistical Procedure—Morton A. Meyer, Chief Processing Operations—Milton D. Lieberman, Chief

Administrative Service Division—Walter L. Kehres, Chief Agriculture Division—Ray Hurley, Chief Budget Officer—Charles H. Alexander Business Division—Harvey Kailin, Acting Chief Field Division—Lowell T. Galt, Chief Foreign Trade Division—J. Edward Ely, Chief Geography Division—Clarence E. Batschelet, Chief Governments Division—Allen D. Manvel, Chief Industry Division—Maxwell R. Conklin, Chief Machine Tabulation Division—C. F. Van Aken, Chief Personnel Division—Helen D. Almon, Chief

SUGGESTED IDENTIFICATION

U. S. Bureau of the Census. U. S. Census of Housing: 1950. Vol. V, Block Statistics, Part 52. U. S. Government Printing Office, Washington, D. C., 1952.

For sale by the Superintendent of Documents, U. S. Government Printing Office, Washington 25, D. C., or any of the Field Offices of the Department of Commerce - Price 75 cents

PREFACE

This report presents statistics on characteristics of dwelling units by blocks for the city. The tabulations are based on data from the 1950 Census of Housing, taken as of April 1, 1950. Authorization for the 1950 Census of Housing as part of the Seventeenth Decennial Census was provided by the Housing Act of 1949, approved July 15, 1940.

The major portion of the information compiled from the 1950 Census of Housing appears in Volume I, General Characteristics; Volume II, Nonfarm Housing Characteristics; Volume III, Farm Housing Characteristics; Volume IV, Residential Financing; and Volume V, Block Statistics. Volume V consists of separate reports, issued as bulletins for each of the 209 cities which in 1940 or in a subsequent census had a population of 50,000 or more. These reports will not be bound into a single publication.

The subjects covered in both the 1950 and 1940 reports on characteristics of dwelling units by blocks are substantially similar.

This report was prepared under the direction of Howard G. Brunsman, Chief, Population and Housing Division, and Wayne F. Daugherty, Assistant Chief for Housing. Robert C. Hamer, Chief, Quality and Equipment Statistics Section, was in charge of coordinating the content and the format of the report with assistance from Carl A. S. Coan, Chief, Inventory Statistics Section; Floyd D. McNaughton, Chief, Equipment and Facilities Unit; Beulah Washabaugh, Chief, Tenure and Vacancy Unit; and Walter A. Hines. The compilation of the statistics was under the supervision of Robert B. Voight, Assistant Chief for Operations.

The collection of the information on which these statistics are based was under the supervision of Lowell T. Galt, Chief, Field Division. The geographic work, including the assignment of all block numbers and the preparation of maps, was under the supervision of Clarence E. Batschelet, Chief, Geography Division. The data were tabulated under the supervision of C. F. Van Aken, Chief, Machine Tabulation Division.

April 1952.

DETROIT, MICH.

CONTENTS

INTRODUCTION

	Page		Page
General	. 1 De	efinitions and explanations—Continued	
Related reports	. 1	Condition and plumbing facilities	
Census tracts	_ 1	Persons per room	2
Use of data		Color of occupants	
Comparability with 1940 Housing Census data		Contract monthly rent	
Definitions and explanations		Value of one-dwelling-unit structures	
Dwelling unit		Number reporting	2
Occupancy and tenure	_ 2	Block identification	
		and the second of the second o	
	TABLES		
		the contract of the contract of the contract of	Page
Table 1.—Characteristics of housing for the city: 1950			3
Table 2.—Characteristics of housing by census tracts: 1950	1 4	engagar di kabangan kalipa da ba	3
Table 3.—Characteristics of housing for census tracts, by blocks	s: 1890		Q

Map of city, by blocks, appears following last page of tables.

VI

BLOCK STATISTICS

INTRODUCTION

GENERAL

Volume V of the Reports on Housing consists of a separate report for each of the 209 cities which in 1940, or in a subsequent census prior to 1950, had a population of 50,000 or more. Each report presents for the city, by blocks, tabulations for a limited number of subjects obtained in the Census of Housing. The subjects in these reports are similar to those in the block statistics supplements to Volume I of the reports of the 1940 Census of Housing. The subjects in this report present the number of dwelling units classified by occupancy and tenure, condition and plumbing facilities, persons per room, color of occupants, average contract monthly rent of renter-occupied and selected vacant units, and the average value of one-dwelling-unit owner-occupied and selected vacant structures. In table 1, the statistics for these subjects are summarized for the city. Table 2 contains the statistics for census tracts. In table 3, the data are presented by blocks within census tracts. Maps identifying the location of each block and the census tract boundaries are a part of this

Related reports.—Related statistics for this city are contained in the Reports on Housing, Volume I, General Characteristics; and in the Reports on Population, Volume I, Number of Inhabitants, and Volume II, Characteristics of the Population.

The Reports on Housing for each State in Volume I present data on the characteristics of dwelling units for the State by residence (urban, rural nonfarm, and rural farm), for standard metropolitan areas, urbanized areas, countles, for urban places, places of 1,000 to 2,500 inhabitants, and rural-nonfarm and rural-farm dwelling units for each county. Each report includes the following subjects: occupancy, tenure, race of occupants, type of structure, year built, condition and plumbing facilities, water supply, tollet and bathing facilities, number of persons, persons per room, electric lighting, heating equipment, heating and cooking fuels, refrigeration equipment, kitchen sink, radio, television, and, for nonfarm units, the contract monthly rent, gross monthly rent, and value of one-dwelling-unit structures

Volume I of the Reports on Population shows the 1950 population of each county and of each minor civil division within the county. It also contains figures for each incorporated place, for each unincorporated place with 1,000 or more inhabitants, and for incorporated places of 5,000 or more by wards. A special series of tables presents data for each urbanized area giving the incorporated places and portions of minor civil divisions within it.

Volume II of the 1950 Population Reports contains statistics on the general characteristics of the population. Chapter A of this volume repeats the figures on number of inhabitants as shown in Volume I; Chapter B presents demographic, economic, and social characteristics of the population; and Chapter C gives more detailed cross-classifications for States and large cities and standard metropolitan areas.

Census tracts.—Census tracts are small areas into which certain large cities have been subdivided for statistical and local administrative purposes. In most cases the tracts are permanently established, so that comparison may be made from census to census. The boundaries of tracts are established so as to include approximately equal numbers of inhabitants or equal areas; and each tract is designed to represent an area that is fairly

homogeneous in population characteristics. Although the tracted areas of some cities extend into the suburbs, the data shown in this report are restricted to the tracts within the corporate limits of the city.

Use of data.—The tabulation of housing characteristics for areas as small as city blocks provides descriptive material of considerable value for technical studies of housing in the city. The statistics will be useful in compiling totals for special types of areas that may be defined to meet the requirements of individual investigators. Users of the data should bear in mind that in practically all cases the data for a given block represent the work of only one enumerator. Consequently, housing characteristics for blocks are subject to a wider margin of error than is to be expected in the figures for tracts or wards which represent returns made by a number of enumerators. Misinterpretation of instructions by one enumerator may cause a significant bias in the statistics for a block even though it may have a negligible effect upon the figures for larger areas. In particular, the enumeration of "condition" depended to a considerable extent upon the judgment of the individual enumerator. Also, failure to indicate the correct block number for a significant number of dwelling units may introduce errors into the block data.

Comparability with 1940 Housing Census data.—In the 1940 Census of Housing, reports entitled "Block Statistics" were issued as supplements to the first series of Housing bulletins. These supplements consisted of separate reports for each of the 191 cities which had 50,000 inhabitants or more in 1930.

In the 1950 reports, the block numbers used are different, in most cases, from those used in the 1940 reports. Therefore, to compare 1940 and 1950 data for a given block, it is necessary to locate the block on the maps to obtain the corresponding 1940 and 1950 block numbers.

The subjects in both the 1940 and 1950 reports are substantially similar. However, data on number of structures, year built, and mortgage status have been omitted from the 1950 report. Furthermore, in the 1940 reports average contract or estimated monthly rent was reported for all dwelling units while in 1950 average contract monthly rent is reported for some, and average value for other, dwelling units.

DEFINITIONS AND EXPLANATIONS

More detailed and complete definitions are presented in Volume I of the Housing Reports.

Dwelling unit.—In general, a dwelling unit is a group of rooms or a single room, occupied or intended for occupancy as separate living quarters, by a family or other group of persons living together or by a person living alone.

A group of rooms, occupied or intended for occupancy as separate living quarters, is a dwelling unit if it has separate cooking equipment or a separate entrance. A single room, occupied or intended for occupancy as separate living quarters, is a dwelling unit if it has separate cooking equipment or if it constitutes the only living quarters in the structure. Also, each apartment in a regular apartment house is a dwelling unit even though it may not have separate cooking equipment. Excluded from the dwelling unit count are large rooming houses, institutions, domitories, and transient hotels and tourists courts.

In the 1940 Census, a dwelling unit was defined as the living quarters occupied or intended for occupancy by one household. A household consisted of a family or other group of persons living together with common housekeeping arrangements, or a person living entirely alone. However, the enumerator was not explicitly instructed to define rooms as dwelling units on the basis of cooking equipment or separate entrance.

The number of dwelling units in the 1950 Census may be regarded as comparable with the number of dwelling units in the 1940 Census. Some living quarters may have been classified as separate dwelling units in the one census and not in the other. Further, in the 1950 Census, living quarters with five or more lodgers were not tabulated as dwelling units; generally, such quarters were included in the 1940 dwelling unit count. However, the net effect of these changes is probably small.

Occupancy and tenure.—Dwelling units are classified by occupancy and tenure into four groups: owner-occupied; renter-occupied; vacant nonseasonal not dilapidated, for rent or sale; and other vacant and nonresident. A dwelling unit is classified as owner-occupied if it was owned wholly or in part by the head of the household or by some related member of his family living in the dwelling unit. All other occupied units are classified as renter-occupied whether or not cash rent was actually paid for living quarters. Rent-free units and living accommodations received in payment for services performed are thus included with the renter-occupied units.

A dwelling unit is considered vacant if no persons are living in it at the time of enumeration. New units not yet occupied were enumerated as vacant dwelling units if construction had proceeded to the extent that all the exterior windows and doors were installed and final usable floors were in place. The classification "Vacant nonseasonal not dilapidated, for rent or sale" is descriptive of the vacant dwelling units reported in this classification. "Other vacant and nonresident" units include all dilapidated and seasonal vacant units as well as the not dilapidated units which were not for rent or sale.

Because of changes in enumeration procedures, the counts of total vacant units in 1940 and 1950 are not strictly comparable. In 1940, vacant units were enumerated if they were habitable; units uninhabitable and beyond repair were excluded from the enumeration. In 1950, units were included regardless of condition if they were intended for occupancy as living quarters. Therefore, no comparison should be made between the data on "vacant nonseasonal not dilapidated, for rent or sale" units from the 1950 Census and data in the 1940 Census reports.

In both censuses, dwelling units occupied entirely by nonresidents were included with vacant units not for rent or sale. Trailers, tents, houseboats, and railroad cars which were vacant were excluded from the dwelling unit inventory in both 1950 and 1940.

Condition and plumbing facilities.—Data on condition of a dwelling unit are shown in combination with data for selected plumbing facilities and are, therefore, limited to units for which both condition and plumbing facilities are reported. Plumbing facilities include water supply, toilet facilities, and bathing facilities.

The category "with private bath" includes those dwelling units reported with both a flush toilet and a bathtub or shower inside the structure for the exclusive use of the occupants of the unit. The category "no private bath" includes those dwelling units not having private flush toilet or not having private bathing facilities. The "no running water" category includes units with only piped running water outside the structure or with only other sources such as a hand pump.

A dwelling unit is "dilapidated" when it is run-down or neglected, or is of inadequate original construction, so that it does not provide adequate shelter or protection against the elements or it endangers the safety of the occupants.

Persons per room.—The number of persons per room has been computed for each occupied dwelling unit by dividing the number

of persons in the dwelling unit by the number of rooms in the dwelling unit. All persons enumerated in the Population Census as members of the household (including lodgers, servants, and other nonrelated persons) are counted in determining the number of persons that occupy the dwelling unit. The number of rooms in the dwelling unit includes all rooms available for living quarters throughout the year. Not counted as rooms are bathrooms, closets, pantries, halls, screened porches, and unfinished rooms in the basement and attic.

Color of occupants.—Occupied dwelling units are classified by color of head of household according to the definition used in the 1950 Census of Population. The group designated as "non-white" consists of Negroes, Indians, Japanese, Chinese, and other nonwhite races. Persons who are not definitely Indian or of other nonwhite race are classified as white.

Contract monthly rent.—Contract monthly rent is the rent, at the time of enumeration, contracted for by the renter regardless of whether it includes furniture, heating fuel, electricity, cooking fuel, water, or personal services.

Monthly rent for vacant dwelling units is the amount asked for the dwelling unit at the time of enumeration. The average monthly rent relates to renter-occupied dwelling units and vacant nonseasonal not dilapidated units for rent. Dwelling units which are occupied "rent-free" are not included with the units reporting rent.

Value of one-dwelling-unit structures.—Average value is shown for owner-occupied dwelling units and vacant nonseasonal not dilapidated units which are for sale only. Value is shown only if the unit is in a one-dwelling-unit structure without business and if it is the only dwelling unit included in the property. The value represents the amount for which the owner estimates that the property, including such land as belongs with it, would sell under ordinary conditions and not at a forced sale. For vacant units, value is the sale price asked by the owner.

Number reporting.—Occupancy and tenure are reported for all dwelling units, and color of occupants is reported for all occupied units. The corresponding distributions for these subjects in table 1 are based on all dwelling units and on occupied units, respectively. For all other subjects, the distributions are based on the units for which the specific characteristics are reported, that is, the "Number reporting."

The number of dwelling units for which the enumerator obtained no report on a particular item is shown for the city totals only; however, the number "not reported" can easily be derived for each area in tables 2 and 3 by subtracting the number reporting from the total number of dwelling units (or total occupied).

Block identification.—A map or series of maps is included in this report showing block numbers for each block, number and letter designations for tracts, and the names of principal streets.

Blocks are identified by serial numbers, a separate series of numbers being used for each tract. Thus, the location of each block for which data are presented in table 3 may be determined by referring to the tract and block number shown on the map. Similarly, data for a specific block may be located in the table by reference to the map for identification numbers of the tract and block.

If no dwelling units are reported for a block, the block number is not listed in table 3, although it is shown on the map. Dwelling units for which the block number was not reported are indicated in the table by the symbol "NR." Detailed data are not shown for such dwelling units, nor for blocks containing fewer than three dwelling units. Average monthly rent is not shown when the monthly rent was reported for fewer than three dwelling units. Average value is not shown when the value of one-dwelling-unit properties was reported for fewer than three dwelling units. All dwelling units are included, however, in the statistics for the city and for each tract.

Table 1.—CHARACTERISTICS OF HOUSING FOR THE CITY: 1950

Subject	Number	Percent	Subject	Number	Percent
OCCUPANCY AND TENURE	-	,	PERSONS PER ROOM		
All dwelling units	522,430	100.0	Occupied dwelling units		•••
Owner occupied. Renter occupied Vacant nonseasonal not dilapidated, for rent or sale Other vacant and nonresident	276,313 236,101 5,296 4,720	52.9 45.2 1.0 0.9	Number reporting	505,281 491,674 13,607 7,133	1.00.0 97.3 2.7
CONDITION AND PLUMBING FACILITIES All dwelling units	522,430		CONTRACT MONTHLY RENT		
		100.0	Renter-occupied, and vacant nonseasonal not dilap- idated units, for rent—Number reporting	225,931	•••
Number reporting With private bath, not dilapidated No private bath, with running water, not dilapidated No running water or dilapidated Condition or plumbing facilities not reported	464,361 24,268 21,314 12,487	4.8 4.2	Total contract monthly rentdollarsdollars	10,166,679 45.00	:::
No private bath or dilapidated		8.9	VALUE OF ONE-DWELLING-UNIT STRUCTURES		
COLOR OF OCCUPANTS Occupied dwelling units	512,414	100.0	Owner-occupied, and vacant nonseasonal not dilap- idated units, for sale only—Number reporting	207,887	
White	447,980	87.4 12.6	Total value or sale pricedollarsdollarsdollars	2,045,503,300 9,839	•••

¹ Restricted to 1-dwelling-unit properties.

Table 2.—CHARACTERISTICS OF HOUSING BY CENSUS TRACTS: 1950

	Λ		units by o	occupancy		by co	velling unit ndition and ing faciliti	l	Oc	oupled dwe	lling un	its		et monthly rent ¹	Value of c unit	one-dwelling- structures
Census tract	Total	Owner occupied	Renter occupied	Vacant non- seasonal not dilap., for rent	Other vacant and non- resident	Number reporting	No privato bath or dilap,	No run- ning water or	Total	Persons room Number reporting	1.51 or	Occu- pied by non- white	Number reporting	Average monthly rent (dollars)	Number reporting	Average value (dollars)
				or sale	rodidyns			dilap.			more					
TOTAL	522430	276313	236101	5296	4720	509943	45582	21314	512414	505281	13607	64434	225931	45,00	207887	9,839
1 2 3 4 5 6 7 8 9	198 931 1281 419 1054 354 1442 1048 1000	159 11169 3 9459 3 778 3 413 4524	167 7882 3193 3698 4997 469	26 26 37 33 22 13	140 272 98 183 133 7	188 840 1207 413 1028 340 1399 772 1024 972	152 399 377 287 73 397 121 146 217	120 200 141 44 78 36 67 48 110	182 9038 414 1038 339 1402 804 1023	172 1190 412 1029 338 1374 790 1017 971	43 131 99 115 83 337 57	107 70 159 22 54 131	149 7149 8810 6857 958 480 550 457	41.52 35.91 36.10 37.68 40.09 38.67 33.89 35.85	25 1714 808 8178 218 218 314	5,688 6,681 5,4836 6,486 6,1887 5,800 5,340
11 12 13 14 15 16 17 19 20	872 884 860 940 703 10362 817 2032 536	4167 4679 2477 1800 343 744 1937 124	446 418 4689 6891 199 6199 6399	5353 1096 509	5285433967	8 3 5 2 7 9 4 4 9 1 6 6 1 5 9 8 5 1 9 9 5 5 2 6	636 1141 266 89 55 409 120	29 667 182 27 42 34 40 101 19	869 8747 9389 10273 1996 520	8512 8347 6777 1006 2789 1977 519	526 469 477 388 29 111 611	614 745 723 543 688 38 20 405	439459 439459 4559 45595 158427 139	43.82 39.63 41.78 41.39 41.07 44.58 47.44 46.26 43.46 39.24	271 300 231 130 1025 423 1230 79	7.199 5.737 6.4653 6.956 8.321 7.204 7.304 7.330 7.153
21234567890	1148 6926 785 1793 1839 14533 1391 2869	414 116 534 14810 2106 91	700 553 6704 11497 11345 1266	1852 35237 28129 64	166 122 223 706 162	1134 6233 175125 14465 14494 281	101 1032 1439 7993 2802	23 42 5 35 206 74 324 406	1114 6693 7248 1748 1765 1407 1451 1366 273	1 0 9 9 7 6 3 7 8 9 9 1 7 3 8 5 1 4 2 7 1 3 1 0 4 2 6 9 4	20 18 139 100 135 150 100 278	4 2 16 18 29 71 36	687 5160 6833 15239 1477 11309 12190	41.81 58.95 71.332 43.61 38.61 38.61 46.11	211 63 22 37 98 51 48 33	7.259 8.371 17.477 9.783 7.014 7.827 9.169 7.423
31 33 33 35 35 37 39 40	2686 2606 749 948 1464 1010 7223 1952 1204	58 42 31 36 196 261 198 373 560 230	25426553 26855339928 3749328 493384	56 1000 26 42 16 11 18 31	23 37 159 147 127 123 11	2558 2513 706 868 1380 981 7080 11904 1119	6933 2320 6533 3555 221 221 646 314	155 68 79 103 466 90 113 160 332 73	2607 2468 716 891 1499 980 697 1205 1898 1184	2543 2401 6872 1375 966 1191 1861 1151	272 203 85 120 170 69 32 41 108	50 39 61 96 83 60 35	2 4 2 1 2 3 7 7 7 8 4 4 1 1 6 7 7 1 3 4 8 0 7 1 2 7 7 9 0 9	4 6 5 3 4 1 4 4 7 4 3 3 4 5 5 3 0 7 3 6 6 6 2 2 4 0 .3 3 4 4 6 5 3	54 111 181 158 1116 3010 90	9,400 8,590 6,790 6,213 5,367 6,060 5,397 8,514
1231234567	1 1 5 3 8 5 0 1 8 5 7 7 5 6 8 7 3 3 1 4 9 0 1 4 5 8 5 7 0	388 2356 279 366 472 612 564 3194	7528 1409 4654 4856 604 868 2393	6 4 18 8 10 8 18 15 11	7 13 14 5 12 9 18 11 12	1099 1774 740 8671 1455 1435 1583	3555 2308 2307 11462 21653 2653	221 127 485 205 62 167 17 13	1 1 4 0 3 1 8 2 5 7 4 3 8 5 1 1 0 7 6 6 1 4 5 5 8 7 1 5 5 8 7	554	5 2 3 3 5 3 5 5 5 5 5 5 5 5 5 5 5 5 5 5	364 328 104 19 213 172 149	809 832 223	37.46 42.74 431.5 39.28 35.59 36.99 28.59 28.59 31.20 32.77	217 1216 1215 2151 2257 2427 2427	5.866 5.366 7.8168 6.1766 6.205 5.9720 6.889 6.889 6.889

¹For renter - occupied dwelling units and vacant nonseasonal not dilapidated units, for rent.
⁸For owner - occupied dwelling units and vacant nonseasonal not dilapidated units, for sale only.

Table 2.—CHARACTERISTICS OF HOUSING BY CENSUS TRACTS: 1950—Con.

	I	All dwelling	units by o	ccupancy		by con	velling units ndition and ing facilitie		Occ	upied dwe	lling un	ts		et monthly	Value of o	ne-dwelling - tructures
Census tract	Total	Owner occupied	Renter occupied	Vacant non- seasonal not dilap., for rent or sale	Other vacant and non-resident	Number reporting	No private bath or dilap.	No run- ning water or dilap.	Total	Persons room Number reporting		Occu- pied by non- white	Number reporting	Average monthly rent (dollars)	Number reporting	Average value (dollars)
556666666 5666666666666666666666666666	15840 19130 19130 612 2723 15551	834 8343 9758 2664 13583 483	687 1076 929 313 336 1366 937 1534	845 145 448 28	106 18 13 32 102	154078 154078 17629 15999 25939 15003	974544 978544 1139868 239	36 21 6 11 127 444 100 73	1570 2410 1902 765 604 274 717 1519 2017	153887 153887 17598 52793 26910 1593	270 138 125 155 66	33 8 15 23 11	66391 603915 30273 135055 15053	3815 4099 4399 4299 4296 3093 455 3093 456	658 999 672 350 178 208 357 246	6.633 7.641 7.441 7.552 4.3215 5.836 9.147
58 70 712 772 775 775 101	114882 964882 14352645 84598 152131	74833 6598 86482 748 9440 450	932 6609 645 406 178 819 255 855	8 11 17 4 6 5 24 18	107952115781	1645 1130 1417 1232 519 857 1587 1204 1005	2022 2072 3073 426 3359	43 47 81 8 10 13 6 8 5 62	1673 11462 11462 1243 517 8430 1567 1208	1658 11435 12315 12315 13517 1559 1559 1199	38 26 19 56 13 80 46 24	2 3 1 50 492 4	90435 77886 77886 3963 1610 8441 541	39.83 40.94 42.20 40.22 37.93 38.94 32.56 43.48 26.47	4485 44169 31813 41770 41770	7.023 7.320 7.785 6.997 6.960 8.340 8.340
10034 10044 100678 110001 11111	283 1371 1026 1374 1068 1144 1174 1481 1096	141 7795 857 6773 512 7716 519	135 577 425 476 377 362 550 384 162 488	6 2 19 10 2 4 1 2 3	16 22 11 7 12 14 17	279 1349 1001 1341 1045 11152 1161 472 1081	41 118 110 116 33 134 60 26 42	123 413 143 146 157 22	276 1353 1023 1047 1135 1062 1159 478 1087	273 1342 13011 1323 1040 1125 1040 1148 476 1084	10 16 16 25 17 5 9 87	10 101 1 8 3 6 462	1331 5312 4443 355 326 517 3649 463	2 9.09 3 2 18 3 1.80 3 6.16 3 9.40 4 0 3.9 4 0 3.9 5 6.46 3 9.35	8096637 8092837 8092845 8092847 8092845	6.440 6.638 6.245 6.565 7.001 7.167 7.189 6.714 7.886
111115678901 11111111111111111111111111111111111	8 2 6 6 5 9 7 1 1 2 9 2 2 6 0 3 7 8 2 0 8 1 2 3 4 6 6	56337 6337 66614 634 644 644 644 644 644 644 644 644 64	254 3044 5331 5531 1775 654	3 6 1 0 5 2 9 2 1 3	6 9 16 16 61 28 4 9	817 656 1475 1171 1254 5788 408 1154	233 102 1183 6147 700	19 35 46 26 9 4 16 30 42	817 6441 11192 11793 467 8202 1237	813 6443 14760 1185 568 458 810 1196 128	12 17 27 20 13 20 25	1 1	237 29122 51228 54939 17502 13532 621	3 9.0 8 3 9.4 2 3 5.9 1 3 1.5 4 3 0.3 9 4 2.9 0 4 1.4 4 4 2.8 9 4 0.8 5	649 373 359 175 177 202 365	7.45 6 7.28 1 6.53 7 5.60 0 6.78 1 7.44 1 7.78 5 7.31 9
2712745678 2225555555555555555555555555555555555	1 1625 2518 2518 2516 29160 1783 21783 1790	570 4676 1492 6660 780 78180 440	5531 2155 2157 2177 1467 9718 694 331	9 8 8 8 9 2 1 1 6 1 1 0 1 1	30 9 61 8 36 10 10 2 16	1110 863 2349 1313 2829 2110 17524 1390 747	122 113 190 19 81 20 28 22 29	57 74 10 13 13 83 21 5	1123 878 2431 1319 2129 1760 528 1376 771	1 0 9 0 4 22 7 7 7 2 2 3 2 3 0 3 9 3 1 7 4 1 8 1 3 7 6 3 1 7 7 6 3 1 7 7 7 7 7 7 7 7 7 7 7 7 7 7 7 7 7 7	3 9 2 3 3 7 5 2 3 5 7 1 7 1 2 4 4 5 5 5 7	125 30 65 255 90 12 257	524 401 2053 1114 2280 1425 9200 676 317	3 8.9 5 3 4.8 6 6 6.4 7 4 8.3 3 4 7.7 3 4 9.1 9 4 6.4 8 4 6.6 8 4 6.6 8 4 3.4 8	310 145 52 179 377 505 206 425	6.703 5.821 13.979 9.278 9.629 11.885 8.627 10.972 10.633
9012345678 11116666678	1 2 4 5 7 1 8 1 7 9 0 1 1 1 1 2 9 0 1 1 1 1 1 1 1 1 1 1 1 1 1 1 1 1 1 1	4902 4025 488 4001 335 677 429	739 4057 6265 1157 6465 11667 829 750 679	12 51 11 20 12 12 4 3 8	15 15 19 12 66 15	1 2 2 2 7 9 5 1 7 9 7 1 0 9 7 1 8 3 4 1 8 6 2 1 1 3 2 5 1 1 4 8 1 6 6 4	16 83 9 15 29 24 16 27	8 4 10 4 7 19 5 2 8	1239 807 1798 11114 1864 11336 1179 1667	1213 7780 17809 11852 1147 1364 11651	1.3	4 6 1 7 6 3 2 9	1121 602 1424 1131 803 633 729	4 5.3 4 4 8.8 8 4 6.4 9 4 9.3 6 5 1.1 9 4 5.1 8 4 4.4 4 5 1.0 9	270 285 108 187 407 222 428 428 230	8,522 8,408 10,954 10,602 9,379 7,816 7,351 6,534 14,545
169 1771 1772 1773 1774 1776 1777	1693 1801 1713 1045 11460 77830 2315	962 665 473 381 3315 603	1041 750 562 7368 624 1051 4373 617 2004	6 13 10 6 4 16 40 2		1665 1893 1780 1683 1020 1091 1395 1198 2248	1 26 11 54 698 29 83 12	136 122 145 723 267 8	1678 1896 17692 1093 1097 1438 12292 2892	7607	1333334	3 3 3 0 3 3 3 0 3 3 5 9 4 9 5 1 1 8 7 7	715 538 688 355 612 967 4208 590	5 4 1 2 4 5 4 9 4 4 4 8 4 3 4 5 1 5 5 8 0 5	795 944 612 472 371 194 1447 242	12,500 7,857 10,357 9,204 7,706 7,21 9,627 11,457 10,428
1790 1882 1883 1884 1886 1887 1888	1348 2363 1043 1479 18219 1292 1241	650 402 369 426 272 561 395 282	641 558	10 6 3 4 9 10 7 3 5	10	1329 1339 1335 1444 1839 11946 1899 1211	20 23 36	20	1459 1880 1202 953 1917	1020 1429 1828 1191 941	1 1 1 1 1 3	149 3 20 15 149 333 125 4 369	1319 898 626 989 1534 528 1546	4 8.4 5 7.8 5 2.4 5 9.4 5 2.2 4 1.5 4 3.8	6 257 3 329 7 173 8 260 0 58 289 4 286 4 78	9,429 10,6219 10,6219 10,991 10,991 16,601 15,411 8,231
1990 1991 2002 2003	2700 588 991 1556 863 2732	308 431 912 639 2143	271 543 613 214 510	1	8 6 2 4 7 2 6	2621 570 938 1529 841 2707	17 36 18 22	25 25 13	974 1525 853 2653	919 1508 844	1	3 (5	3 2 4 9 0	5 5.5 7 4.4 4 0.7 4 2.3	5 263 3 372 2 666 6 563	10,655 14,686 11,634 7,04 7,14 11,345

DETROIT, MICH. *

Table 2.-CHARACTERISTICS OF HOUSING BY CENSUS TRACTS: 1950-Con.

, .		All dwelling	units by a	occupancy		by co	welling uni ondition an oing faciliti	d	Ос	cupied dwe	lling un	its		et monthly rent ¹		ne-dwelling- tructures
Census tract	Total	Owner occupied	Renter occupied	Vacant non- seasonal not dilap., for rent or sale	Other vacant and non-resident	Number reporting	No private bath or dilap,	No run- ning water or dilap,	Total	Persons room Number reporting		Occu- pied by non- white	Number reporting	Averagé monthly rent (dollars)	Number reporting	Average value (dollars)
204 205 206 207	1567 1422 1508 1907	1270 1273 1399 1443	238 128 87 433	16 13 12 22	43 8 10 9	1519 1407 1493 1877	15 22 6 38	11 4 23	1508 1401 1486 1876	1503 1398 1484 1863	9 13 4 12	2 1 1	824 110 83 413	60,58 53,48 70,85 48,11	1123 1201 1355 1202	12,198 10,417 11,497 9,271
8901231254 0001113125554	1229 16391 5661 9209 14016 1750	849 951 947 308 440 318 830 1502 1449 874	367 6834 4345 4112 564 500 288 578	35 55 43 33 8 10 10	10 6 5 4 7 14 7 4 9 8	1212 1681 1380 543 839 905 1373 2003 1725 1436	30 11 19 74 13 11 11 18 53	8682657530 120	1216 1633 1381 553 8510 13002 1731 1452	1208 1615 1372 545 8472 13791 1707 1418	8 3 4 8 3 7 4 7 3 1 9	1 1 2 2 3 1	1576042674 54139648674 36423554863	64872 809.8072 1551.6394 551.3748 551.280 551.280	677855546 775580461131647	9.65 2 9.3 0 3 9.3 0 3 7.9 3 3 11.66 8 9.45 1 10.5 1 3 8.1 1
55578901234 25555566656	337 1757 2494 2311 3057 12646 1750 2751 2019	201 1346 1852 20445 1031 2568 1425 1701 1473	127 3899 2582 211 950 321 1045	264522 24522 24522 1385	79 19 16 8 9 15 4 7	335 17473 22455 22555 13571 2718 1975	113 112 111 211 116 29 35	9 14 15 137 6 30 4 125	328 1732 2451 22707 1247 3518 1746 2746 2001	321 1722 2430 2245 30035 1235 12725 2710 1980	1 6 1 2 1 6 7 3 1 5 1 3 1 0	2 2 7 1 3	17678885509968 50509968 50509981	9217208534 7223388534 55555468454 45454545454545454545454545454545454	132 1121 1504 1890 1975 8993 1063 1061	8.419 10.0703 10.5063 11.492 9.657 8.257 12.457 10.791
30034 00034 00030 3006 3005 3005 3005 3005 3005 300	2996 53394 3498 2388 1736 1497 2916 2045	1211 4566 2994 21262 1550 1272 2069 2486 1858	1734 722 206 381 1033 147 165 253 273	236 522 136 50 223 176 136	28 21 38 47 23 17 44 59 21	2573 8273 8273 119 1148 1148 1148 1148 1188 1188 1188	8 15 9 7 196 38 50 12	8 9 7 5 1 1 3 9 6 2 4 3 0 5	2945 5288 3204 33315 23515 16937 12329 1927	2852 5185 3185 3388 1689 1431 1745 1920	3 11 9 5 3 3 3 3 3 3 3 6 26	4 2 1 4 4 4 3 8 6 2	1570 1899 4310 101331 101331 2007	80.42 80.37 90.52 80.14 95.44 46.17 46.71 60.37	107787 07787 27740 11495 119341 119341 1789	25.095.7 15.995.7 13.8784 14.57.9 14.57.9 9.423 89.211
355578912344444	2105 13453 2453 3199 2991 4632 12519 1087	1624 1215 2226 2684 2684 433 1763 1146 1138	187 47 70 2370 272 22 248 76 355 74	259 669 86 18 13 14 12 10 8	350897479 51479162	233089 234086 234086 245092 245092 151575	353 96444 6137236	3 3 6 4 5 5 2 7 1 7 1 7 1 7 1 7 1 7 1 7 1 7 1 7 1 7	186646551 18295555 2095551 209555 20295 20297	18479 12889 3022 293546 1217 1482 1051	8 9 7 8 9 3 7 5 4 3 7 8 3 7 8 3 7 8 3 7 8 3 7 8 3 7 8 3 7 8 3 7 8 3 8 3	1 1 5 2	17783 7783 7363 73184 73184 7549	8 5.6 8 7 4 4.0 7 3 4 8.3 4 4 5 0.0 6 5 5 1 1.8 8 7 4 7.0 7	15705599 7005998 11216851182 45511996 111196	101103 101603 109603 109600 11103 1103600 111031
405 406 407 408 411 412 413 414	1604 1611 893 853 2995 1425 1365 1378 747	1365 1506 608 2751 1335 477 1083 687	217 455 165 228 205 48 63 160 18	1 0 8 24 3 4 6 1 4 3 1	18 12 15 11 9 8 17	1578 1608 8847 8946 14033 1372 730	166 4 4 4 9 20 20	114 4 12 4 9 5	1582 1601 871 8956 1383 540 1243 739	1570 1581 864 826 29367 1325 371 691	41 29 11 7	31	1 450 1 450 1 450 1 450 1 101	43.199 71.199 66.3171 93.83 45.83 45.13	1286 1512 4287 4280 4253 4253 4253 4253 4253 4253 4253 4253	7,0 4 5 1 5,0 2 4 1 5,8 4 1 1 2,7 3 2 6 1 5,2 8 7 1 0,4 8 5 1 4,4 0 5
455234556789 4554556789	1662 2798 2413 2459 881 591 1173 1173	1412 2613 2265 2196 757 481 349 743 1272 1893	159 136 459 103 101 59 319 46 26	70 29 87 5 14 3 20 106 31 49	2069769508 133	1617 2768 2395 2405 8665 4061 1329 2181	1215 100 107 212 128 12	975 28 74 6 71	157490 57490 231260 24662 4062 4062 10319	1559 2731 2300 2401 8479 1043 1298 1912	3800366983 8	1 1 5 2 1	140 114 40 219 99 462 480 85	46.580 75.5.560 47.5.560 47.602 83.4.20 83.4.20	13547 22445 20445 20710 373365 1275	7,57289 10,7289 11,032643 10,02643 9,8409 10,23
501 5003 5003 5005 5007 5009 5009	7828 764 918 754 8 84 436 775 729	175 1034 1538 69 69 31 90 236	592 318 601 770 674 774 19 402 681 471	5 13 1 5	10 4 8 10 11 16 3 4 21	756 4318 870 692 8117 4885	2158 248 259 542 324 324 450 206	74733998 151998 1009 1009 1009 1009 1009 1009 1009	7425 7425 79743 79743 4371 707	757 418 728 728 850 730 817 426 736	548 1003 1003 1004 1004 1004 1004 1004	172629 12529	5372 5372 7285 7354 442 3338 444	2131244582 1342260089 4440596989	54624280 4422 1561	6.375 6.173 7.6142 12.625 9.245 5.047 5.335
12345 112345 1111167 1111110 111110 111110 111110 111110 111110	908 1152 5155 900 11066 905 8136 1097 1252	200 432 166 415 3332 314 477 436	698 707 339 462 462 568 481 594 800	21 125 155 151 19	82 105 258 657	869 1098 876 1079 874 7904 1071 11226	354 171 236 1736 11106 11069	224 1104 1559 1330	8999 8113053 8999 80999 87971 1236	8768 10983 8771 10765 7889 7889 10512	7534647564284	999748897480499	8750 8750 4486 55475 4766 5766	61134568814 377412258814 04558768354714	10773965722 215011112 215	6608067166533803086533883698
521	1519	526	961	17	15	1494	182	31	1487	1478	50	17.9	936	41.51	830	7,534

For renter - occupied dwelling units and vacant nonseasonal not dilapidated units, for rent.
For owner - occupied dwelling units and vacant nonseasonal not dilapidated units, for sale only.

Table 2.—CHARACTERISTICS OF HOUSING BY CENSUS TRACTS: 1950—Con.

	,		units by o	ccupancy	٠.	by co	velling unit ndition and ing Incilition		Occ	upled dwe	lling uni	its		et monthly	Value* of o	ne-dwelling- tructures
Census tract	Total	Owner occupied	Renter occupied	Vacant non- season al not dilap., for rent or sale	Other vacant and non- resident	Number reporting	No private bath or dilap.	No run- ning water or dilap.	Total	Persons room Number reporting		Occu- pied by non- white	Number reporting	Average monthly rent (dollars)	Number reporting	Average value (dollars)
234567890 22222222 555555555555	1 3 2 5 1 5 2 1 8 8 3 1 5 9 3 1 3 3 5 1 0 0 4 2 1 0 3	56526 6647 6647 5517	70549 00549 9174 9574 9574 998 991	15773331 3	14 11 7 8 47 17	1304 1502 1550 901 319 972 873 93	140958844596845538	43006743003 2888843 5343	1296 1575 1586 1586 9399 9998	1289125 89125 147725 185024 19674 9879	13275827687671071	249 533 802 278	369557528 82384557528 8488552948	33.08 32.28 38.88 34.007 30.00 29.32 34.63	25192 2592 2592 2553 2075	6,420 6,462 6,462 5,535 5,068 4,680 1,400
1234567890 55555555555555	2272 1427 1411 805 1109 858 1287 1285 740	5909 6498 123618 2608 2469 469	2184 1323 1334 1070 784 1067 918 808 426	1587 287 13 103 11	1461 2763 19695	2053 1386 1336 735 1056 809 12135 1261 719	1113 7281 501 298 120 4111 533 461 146	96899997668 11224672643 5232 3421	2243 1383 1383 1100 11045 1275 11613 724	2109 1348 1324 7774 10723 1234 11349 717	139 65 81 89	1093 824 1171 921 709	20511 205412 105555 10558 10558 8774	4 0.7 4 4 2.0 1 4 2 7.6 1 3 4 5.5 6 3 5 8 8 8 2 3 8 9 0 4 3 9 0 4 4	10 17 10 56 12 21 73 89 196	6.400 9.5400 13.500 1.6200 4.461 5.061 5.081 6.075
1234567890 555555555555555	986 671 1468 1558 2217 1156 2719 1512 1689	332 158 28457 992 444 314 634	6305 11730 2039 1052 218 1057 583 1029	6 67 5 1 29 9	18 4 11 11 14 7 3 6 6 17	9570 13667 1467 21115 12490 1674	430 332 469 315 4224 420 365 287	1413 345 345 11015 1485 1485	96677 14545 115449 116017 1661 1661	955 6357 1427 1495 2051 2111 2690 1642	105	400 1346 1516 1709 803 243 149 164	61987 4191187 1133358 101798 10598	25,59 25,69 25,69 25,59 25,59 25,59 27,73	1 0 3 4 7 9 4 3 7 2 1 3 6 1 0 9 4 1 9 2	4,92 9 51.8 3 8 68.67 3 12.66 6 6 8.87 7 5.91 1 0 4.35 9 6.1 3 6
1234567890 55555555555 55555555555	1 4 0 3 9 8 4 6 4 0 8 6 6 6 1 1 5 0 1 2 1 3 1 5 9 4 7 7 3 0	274 3278 9887 2330 4389 470 353	1103 626 1817 250 420 711 720 1024 581 327	1 2 3 1 7 1 4 3 7	14 54 14 8 4 4 10 3	139935 26985 26117167 1117167 714	5105464788 24983854 239054	826 510 709 109 1328 1485	1373 9555 28072 11499 114994 730	1341 910 2735 406 647 1104 1174 11760 920 718	2 5 5 8 8 7 6 2	638 2218 336 619 1099 1152 1437 544	107722 177245 17245 4066 677 9552	4 9.4 20 9.4 9.6 20 4 8 6.5 4 4 8 6.5 4 3 3 8 8 8 8 5 3 3 4 4 8 5 3 5 2 8	266 193	9,547 10,336 10,336 6,820 5,970 6,322 8,639 7,066 5,773
1234567890 5555555555555555	991 20146 1078 931 1215 882 786 1848	738 980 633 806 6712 9140 499 348 776	2488 10682 2552 2495 3166 2495 3126 1045	1 3 9 5 5 6 7 6 12	462 11637 5615	969 19898 1063 1029 1199 872 872 1817	95115423932 95113825612	14 43 8 12 13 17 10 103	986 2008 801 1058 9207 869 815 774 1821	977 1971 794 1050 9136 8405 757 1796	1 6 5 4 1 0 8 7 2 7 2 7 2 7 2 7 2 7	65 2 3 1	231 9942 227 238 313 3114 981	3 4.67 3 6.7.80 3 7 8.4.89 3 8 8.1.8 3 7 9.1.3 3 7 7.5.6	58451 853187 73443 187	5,791 6,675 7,045 8,455 5,449 7,934 7,638 6,515
577000345678	3031 2935 1839 1972 1084 1228 1464 1114	1995 1590 805 814 1460 821 873 1656 915 550	101366 9969 3098 4336 311 6037 551	3 8 1 3 4 3 4 3 9 15 11 5 7	207 177 1189 876	2952 28626 11150 19573 12067 12632 1097	3595 3995 295 385 186 123	252 2443 19 313 617 7	3008 2950 1803 1918 1058 4 2264 1452 1101	1894 1049 1177 2249	219 66 54 52 24 41	1580 856 647 497 314	985 287 428 224 297	37.38 35.31 33.76 40.45 41.64 38.60 37.57 49.44	1 0 41 6 42 6 68 1 3 3 1 6 5 4 7 4 0 1 4 2 7 6 9 9	6269 6072 6112 6195 8601 7150 7794 1160
9012345612 6611111155 666666666666666666666666	1134 12668 2668 2753 2553 15736 1476	2107	430 3676 552 614 189 116 184 141 382	1 23 3 24 4 24 6 24 1 47 1 5	56418661453	1125 12631 22711 25712 2572 16573 1454	36 463 231 524 321 24 5	14784534511 2511	1117 1257 662 2213 22483 1606 1568 1448	1233 661 2194 2691 2471 1600 1559	1 4 1 1 1 1 1 1 1 1 1 1 1 1 1 1 1 1 1 1	6	343 256 527 588 171	50.1.3 4 4 6.5 4 4 6.5 3 7 9.5 5 5 8.1 4 8 2.4 5 5 0.0	693 293 1233 1853 2182 1402 1211 686	9.8506 7.245 9.562 9.312 10.204 8.807 10.565 11.565
5555555666 666666666666666666666666666	1366 1679 12772 4584 100555 1813	993 993 5032 339 446 668 1393 718	334 606 469 287 112 232 387 511 443 408	11 18 15 25 33 10 6	22 11 8 6 1 11 13 6	1349 15726 18763 18683 10382 18425	3 17 313 14 39 14 17 28 58	28770249650 49650	1333 15978 1249 4578 1048 2191 1836 1126	1 2 2 7 4 4 8 6 7 3 1 0 4 3 2 1 5 7 1 8 2 5	25	1 1 1 1 1 1 1 1 1 1 1 1 1 1 1 1 1 1 1	464 272 103 222 344 481 409	4 9.7 8 4 5.7.6 3 4 9.7 9 4 7.9 9 4 4 4 4 4 4 4 4 4 4 4 4 4 4 4 4 4 4	677 156 790 260 330 475 1393	1 1031 1 0257 6199 1 1788 1 1855 7636 4 1 1115 7303 6457
545 565 565 565 565 665 665 665 665	1 4 5 7 5 5 5 3 8 0 7 1 4 4 4 1 0 8 7 3 0 0 9 1 5 3 1	970 2815 1323	596 110 214 206 70 128 162	10 3 3 26 27 35 26	15 3 5 24 20 31 20	1446 545 800 1431 1051 2967 1512	40 24 17 3 1 18 23	25 18 7	1485	542 797 1386 1029 2927	1 2	9 1 5 1 7	98 306 196 51 114	3 9.1 3 9.6 5 1.3 6 6.6 5 4.2	360 452 1025 922 7 2691	6730 6861 7659 10,909 10,610 10,438 10,698

For renter - occupied dwelling units and vacant nonseasonal not dilapidated units for rent.
For owner - occupied dwelling units and vacant nonseasonal not dilapidated units for sale only.

Table 2.—CHARACTERISTICS OF HOUSING BY CENSUS TRACTS: 1950—Con.

-	A		units by c	occupancy		by ca	welling unit ndition and ing faciliti	ì	Qe	cupied dwe	lling un	ita		ct monthly rent ¹		ne-dwelling- tructures
Census tract	Total	Owner occupied	Renter occupied	Vacant non- season al not	Other vacant and	Number reporting	No private bath or	No run- ning water	Total	Persons roon	per 1,51	Occu- pied by non-	Number reporting	Average monthly rent	Number reporting	Average value
		decupied	occupied	dilap., for rent or sale	non- resident	reporting	dilap.	or dilap.		Number reporting	or more	white	reporting	(dollars)	Tepor uning	(dollars)
670 671 701	2480 1168 1671	1353 857 1158	1100 294 496	18 10 6	9 7 11	2446 1150 1642	18 10 18	13 4 5	2453 1151 1654	2434 1136 1640	9 6 11 9	3	1077 275 477	37.77 46.35 47.25	1149 697 877	10887 9696 8537
702 703 704 705	2424 3763 1194 1983	1797 3412 999 1239	591 320 180 716	10 12 4 13	26 19 11 15	2381 3735 1184 1966	16 14 2 17	11 2 8	2388 3732 1179 1955	2368 3703 1171 1945	7 8 5 8	1 3	568 289 176 685	57.53 57.80 50.58 47.28	1330 3218 883 888	11,935 12,476 10,440 9,045
706 707 708 709 710 711	2263 3717 4060 1521 2103 949	1843 3399 3802 1254 1911 820	386 255 210 248 167 124	17 44 39 6 16	17 19 9 13 9	2254 3677 4000 1501 2075 947	12 37 15 24 16	5 18 9 3 19	2229 3654 4012 1502 2078 944	2219 3626 3994 1485 2064 923	13 42 29 23 13	1.	369 248 190 225 151 119	4 9.28 5 8.00 6 6.79 6 8.9 5 6 4.08 4 3.1 5	1684 3281 3702 1060 1873 698	9,959 10,445 11,186 14,913 10,658 8,067
712 713 751 752 753	1777 1296 1073 1158	1487 896 856 693	259 374 204 453	1 4 1 1 7 . 6 5	17 15 6	1758 1267 1029 1139	1 138 13	3 1 8 6	1746 1270 10,60 1146	1721 1248 1039 1132	1 13 13		240 345 188 437	72.60 65.08 53.90 50.16	1315 670 558 479	15163 13313 10024 11308
7534 755 755 757 758	1696 3328 1372 1758 2704 1548	818 1351 332 492 587 189	866 1943 1022 1242 2082 1311	19 15 15 19 34	15 10 9 16 14	1676 3169 1348 1726 2625 1489	64 189 210 92 161 48	13 70 69 42 61 6	1684 3294 1354 1734 2669 1500	1672 3240 1344 1707 2640 1429	5 5 5 6 2 8 4 8 1 7	243 4 15	840 1868 982 1304 2004 1339	47.79 43.21 36.44 47.17 51.88 121.30	525 595 195 198 304 120	10.365 7.878 6.112 7.532 8.048 17,935
759 760 761 762	2187 1211 865 1608	448 435 553 833	1711 760 303 740	16 7 5 18	1 2 9 4 17	2136 1195 819 1588	217 84 31 53	72 30 12 13	2159 1195 856 1573	2120 1180 830 1559	51 18 3	136	1653 734 268 720	5 4 4 6 4 3 5 0 4 4 0 7 4 1 0 8	206 194 420 508	8.240 7.737 12.596 8.184
763 764 765 766 767 768	2095 1443 1614 1284 914 1085	930 883 856 508 291 503	1127 543 730 759 615 565	2 4 6 19 3 3 10	14 11 9 14 5	2068 1419 1597 1260 900 1067	127 41 66 115 68 50	53 18 24 88 10	2057 1426 1586 1267 906 1068	2040 1414 1570 1252 890 1052	3 3 3 3 3 2 2 2 2 2 2 2 2 2 2 2 2 2 2 2	25 160 24 22	1099 512 702 725 591 547	4 3.01 4 4.73 3 8.96 3 9.22 4 1.58 4 2.61	5 2 3, 6 6 6 5 7 5 2 6 0 1 5 4 3 0 3	7,393 8,136 6,651 7,421 6,633 7,183
769 770 771 772	1285 1257 1420 1540	647 757 737 661	628 478 671 860	8 13 6 12	2 9 6 7	1273 1254 1410 1522	49 45 86 59	12 6 29 17	1275 1235 1408 1521	1241 1229 1399 1510	2 1 1 7 2 2 1 0	271	611 465 642 835	38.94 41.18 40.86 43.25	4 2 3 5 2 6 4 5 5 3 5 2	6,530 6,896 7,230 7,809
773 774 775 776 777 778	1268 1590 1207 936 548 202	452 427 461 311 268 81	804 1098 728 608 269 119	4 7 1 4 8 9 2	18 4 9 2	1259 1556 1178 927 541 199	70 227 155 76 43 22	17 52 67 40 8	1256 1525 1189 919 537 200	1241 1516 1186 906 530 198	47 29 16 15	18 15 14 18	768 1082 722 596 271 115	4 4.7 3 4 2.9 6 4 1.3 9 4 1.9 3 4 2.9 2 4 1.3 2	218 223 253 183 158	8,71,6 7,22,6 6,707 6,687 7,044 6,749
779 780 781 782	1256 1658 1678 1077	399 765 685 716	846 870 987 356	1.0 2	1 3 6 3	1226 1640 1646 1060	89 61 20 21	27 12 12 12	1245 1635 1672 1072	11064	2 6 1 0 1 8	1	826 833 949 336	4 3.3 9 4 1.6 7 4 2.3 4 4 4.3 2	183 380 442 518	8.675 8.393 7.521 7.593
783 784 785 786 787 788	2024 1143 1375 2203 2034 1483	7 2 0 5 4 8 7 4 3 1 3 5 8 1 2 1 7 2 6 9	1292 582 616 815 783 1207	4 5 7 6 15 3	8 8 9 24 19	1974 1128 1352 2139 2000 1394	56 19 30 45 14 17	9 24 17 5	2012 1130 1359 2173 2000 1476	1122	1 4 1 6 3 3	6 8	1201 563 589 775 753 1191	4 5.9 9 4 3.6 9 4 2.9 1 4 5.2 3 5 3.3 2 4 2.0 8	413 338 533 974 743 177	7.899 8.407 7.533 7.502 11.218 8.385
789 790 791 792 793	815 1934 1377 1280	408 1296 768 767	402 618 598 497	1 2 7 4	5 8 4 1 2	798 1916 1340 1259	238 73 45 31	236 27 33 19	810 1914 1366 1264	784 1905 1328 1244	111111111111111111111111111111111111111	7 1 1 1 8 3	395 599 568 478	3 2.6 7 4 0.8 2 3 9.4 8 4 0.4 6	512	7.419 6.820 7.029 7.040
793 794 795 796 797	1055 1028 1034 1528 687	604 376 481 891 439	442 640 538 615 240	8 5 1 2 9 4	1 7 3 13	1046 1011 1023 1515 679	27 46 55 104 18	4 26 19 26	1046 1016 1019 1506 679	1017	1 2 1 2 1 2 1 2 1 2 1 2 1 2 1 2 1 2 1 2	14	428 619 524 596 239	4 3.6 3 4 5.1 0 3 8.3 5 3 8.9 7 3 8.3 9	225 290 625	7.81.4 6.87.2 6.59.1 6.96.9 6.90.7

For renter - occupied dwelling units and vacant nonseasonal not dilapidated units, for rent, *For owner - occupied dwelling units and vacant nonseasonal not dilapidated units, for sale only.

Table 3.—CHARACTERISTICS OF HOUSING FOR CENSUS TRACTS, BY BLOCKS: 1950

[Detailed statistics not shown for blocks containing fewer than 3 dwelling units, nor for dwelling units not allocated by blocks (designated by NR)]

		A	ll dwelling	units by o	ccupancy	,	by co	welling u indition of ing facil	ind	Oc	cupied dwe	lling un	its	Contra	et monthly rent ¹	Value ² of c	ne-dwellin tructures
Census tract	Block	Total	Owner occupied	Renter occupied	Vacant non- seasonal not dilap., for rent or sale	Other vacant and non- resident	Number reporting	No private bath or dilap.	No running water or dilap,	Total	Persons room Number reporting		Occupied by non- white	Number reporting	Average monthly rent (dollars)	Number reporting	Average value (dollars)
1.	12345789011	622 12935 2891 131	1 2 1 1 2	5 0 6 1 5 5 5 9 9 8		3 m	6 129 157 291 131	6 128126589	6 13 11 24 4 6	6 2 6 1 1 5 6 6 9 7	6 1 2 6 9 3 6 7	31 21 7 2 3 3	1 1 4 4	5 9695149 8	5 9.0 0 3 4.1 1 3 1.5 0 4 6.0 0 8 6.0 0 3 5.9 0 2 1.0 0	1	
	234257858 111227858	3164411123	3	30 15 4 3	1	1.	3 3 3 1 6 2 4 4	3015	18 2 6 13 2	31 33 15 43	31 33 15 23 35 35 35 35 35 35 35 35 35 35 35 35 35	3 7 9 1 1	1.	26 3 29 15 1 2	4 6.0 0 2 9.3 3 4 1.1 3 4 4.8 6		
	59 68	3	3	3	·		3	3	3	3	3	1	. 1	3	4 4.0 0		
. 2	2456789012 112	6019409685 142521148	4463396 R4	2646113498 82211181	1	2 7 1	6098 4 99665	401625631 115631	1 1 2 3 5 2 5 2 5 6 3 1 1 1 1 4 2 1 1 4 2 1 4 1 4 1 4 1 1 1 4 4 1 4 1	6009409412 1423211412	60000400400 10000400400	7 2 2 1 2 3	1 2	2634009377 32209377	368.33 43.80 311.3.84 424.83 424.83 321	4212452	9.1 : 4.7 ! 4.8 :
	145 145 167 189 190 122 222	102 36 21 306 106 21 48 27	1095 452 1794	9065 12619 1016 1157	1.	2 2	914 834 861 1001 148 31	1 4 5 9 5 5 5 5 9 9 8 0	8 1 4 6 5 9 9 2	1005 200 300 1061 177 484 31	905 178 105 1782 1482 131	14000000751	5 5 8 4 6 3 2 7 5	1 4 565509950414047	3 8 8 5 2 0 0 1 3 3 7 7 6 7 6 7 6 7 6 7 6 7 6 7 6 7 6 7	1 883151	5.75 6.00 4.46
	2345567890 22222	76 47 36 13 24 39	2 2 1 1	7 0 4 1 3 4 8 1 2 2 2 3 8	4	1	72 26 35 2 6 19 37	59 18 18 18 12 31	1 4	7 2 4 6 3 6 1 3 3 2 3 9	67 25 36 8 13 19 38	26 10 8 1 3 8 13	5	5 5 4 5 8 8 8 8 8 8 8 8 8 8 8 8 8 8 8 8	3 0.4 4 4 2.0 7 3 4.4 1 3 5.4 3 3 1.1 2 3 6.3 3 4 6.7 2 4 3.7 2	1	
3	1 2 3 4 6	3 5 6 2 4 2 1 1	17 6 8	1 8 6 1 7 1 3		1	34 6 23 21	21 2	1 2 1 2	35 6 23 21	35 6 83 81		1	18 5 17 13	36.00 25.40 28.17 27.76	10	5.05 5.66 6.31
	7 8 9 10 11	24 51 34 46 35	8 15 14 10 12	16 36 19 36 22		1	24 51 33 43 35	9 3 1 4	6 3 1 3	24 51 33 46 34	24 51 32 44 33	2	1	16 35 19 34	40.75 36.88 30.05 36.17 31.94	4 9 9 6 5	9.00 9.23 4.61 4.50 5.70
	1345678901	14500006499 1450006499	119361110866212	343 11355 1235 1237	2	3 2 1 1	1432731178	1 4 7 5 27 1 1 1 0 1	5 4 21 8 1 4	1436246637 246637	14342443 2443 2560	2 3 2 3 7	1 2 7 2 1	222638250	4 2.00 4 7.66 5 2.93 3 6.00 5 3 .63 5 7.8 2 2 9.7 6	7 14 9 3 4 7 1 1 1 0	4.94 7.48 7.50 7.50 7.42 5.10 8.10
	22367 267 289 312	38 78 66 30 99 58	9 19 17 4 14 11	278843 58843 1035 578	21 122 214	1 2 11 2	377 647 399 591	1 18 22 5 6 9 4 3 3 5 5	22 16 12 28	39 3677 658 117 953 82	38 76 60 37 99 95 52 79	1 4 7 4 5 7 1 9 1 5	8 19 26 19 7	26 28 57 47 391 82 50 87	55.59 55.55 55.75 53.42 24.97 34.37 40.51 41.90 34.02	58 5511 22 26	6,37 4,80 6,63 7,68
4	1 2 3	1 0 3 4 9	2 11 6	2 3 3			7 3 3 9	2 5 2	2 2	10 34 9	8 3 4 9	1 4	2 5 2 1	7 2 2 3	25.28 37.22 32.66	1 6 5	4 .66 5.08

¹For renter - occupied dwelling units and vacant nonseasonal not dilapidated units, for rent.

²For owner - occupied dwelling units and vacant nonseasonal not dilapidated units, for sale only.

Table 3.—CHARACTERISTICS OF HOUSING FOR CENSUS TRACTS, BY BLOCKS: 1950—Con.

		Al	li dwelling an	units by oo d tenure	cupancy		by co	velling ur ndition a ing facili	nd :	Occ	cupied dwe	lling un	its		et monthly rent ⁱ		ne-dwelling- tructures
Census tract	Block	Total	Owner occupied	Renter occupied	Vacant non- seasonal not dilap., for rent or sale	and non-	Number reporting	No private bath or dilap,	No running water or dilap.	Total	Persons room Number reporting		Occupied by non- white	Number reporting	Average monthly rent (dollars)	Number reporting	Average value (dollars)
4	5 9 10 12	1.31 24 10 8	6 13 3 5	125 10 6		1 1	131 24 8	6 4 1 5 3	2 2 1	131 23 9 8	131 23 9 8	11	6552	1.25 9 6 2	41.85 30.22 36.50	2 9 2	4,555
	13 14 15 16	38 86 9	12 1	31 13 8	1.		3 B 2 6 9	13	2.	3 8 2 5 9	3 8 2 5 9	5 1	3 S	31 13 8	3 4.1 2 3 7.0 7 2 5.7 5	6 8	6.1 6 6 5.5 6 2
	17 19 20	21 57 41	20 7	13 37 34	2		21 57 41	10 14 9	6 13 2	19 57 41	19 57 41	1	.7 9 8	13 37 33	3 5.1 5 3 0.4 8 2 8.6 3	3 16 6	6.333 5.225 6.166
5	23.45 67.89 10.12	14 708 61 93 79 68 110 34	70488338359114	79432 49344 44323 19	2	1 1 1 1	120 705 611 91 763 1100 32	60721771156	27 13 1	14967060277811403	1366769177680110033	28 85 4 11 7 5 7 5	29 193 1037 983	774218534553239	14534884654 945,845,148,0654 3369,384,183,068,8 3384,183,068,8 3384,183,186,8	4 11 14 13 18 16 8 11 12	0 8 1 8 1 0 5 5 1 8 2 0 6 7 5 0 8 2 1 0 5 5 1 4 3 5 5 1 4 3 5 4 3 5 6 1 4 5 6 1
	13 14 15 16 17 19 20	50 819 115 128	22 15 4 6 1 4 9	28 64 14 12 21 9	1 1 1 .	3	50 78 19 11 25 18	6 47 7 1.5 3 6 4	2522	50 79 18 10 25 18	50 77 18 18 10 25 18	13 6 4 2	15 10 1	80 110 110 129	3 6.60 4 6.03 3 3.66 3 6.84 3 1.50 1 8.76 2 6.55	10 9 2 1 2	5.560 6.166
	22	1 6 36	13	2 2	1		6 3 6	7	1	6 3 5	3 5	4	4 8	23	5 2.3 3 3 8.3 6	3 6	8,000 5,61.6
	23 24 25 28 30 31	101 13 4 5	9 6 1 2	10072333	1	,1	2 3 9 1 2 3 5 3 5 3	5 6 2 2	3 4 2 2	100 13 3 5 3	23 98 12 3 5 3	21	1 3 5 5 2 1 2	197233	43.00 41.11 32.14 22.66 21.66	3 1	3.966 4.500
6	1 2 3 4 6 7 11	38 58 31 23 107 89	16 19 9 7 17 10	196 236 246 792	2	2 1 4 1	36 56 33 23 102 87	117 127 166 83	7 18 5 3	355 353 333 1093 83	35 551 23 102 89	2 4 6 2 1	1	20 38 21 16 84 78	40.65 34.98 32.48 35.85 45.03 41.96	12 9 4 6 10 5	4.25 5 5.63 5 4.62 5 9.1 5 0 9.2 0
7	123456789 10	14 28 28 59 41 36 43 10 28	5 7 15 16 16 20 21 45	7937474 1374319733617	3	1 1 1	14 25 23 55 40 35 45 45 100 130	294 2713 535 425	24 4 22 4 3 3 5	12689 2590 3533 45622 132	12688533 333 4008 130	1 2 2 3 5 2 2 2 7	2 1	7 9 1 3 4 4 3 2 6 3 7 7 7 8 1	31.57 34.26 24.69 42.59 46.50 36.72 51.37 50.34	3 4 8 9 3 8 3 1 8 1 9	3.83; 4.25; 7.38; 4.50; 5.93; 10.33; 6.79; 6.84;
	112 13 14 15 16 17 18 20	26282867 832867 551	123 41 8 16 13 22 20 22	149 384 110 44 534 46	2 3	1 1 3 1	28732655761 2873225761	2785 879 1963	1 4 7 6 3	262 829 7327 2236 684 58	2627727348 77273484 568	63333333	3 4 5 5 16 2	1455 355 240 1103 355 49	4 4 28 4 1 4 6 3 8 3 1 3 0 2 5 2 6 9 0 3 9 7 0 2 8 0 6 3 7 3 0	7 8 2 3 7 1 3 8 8 8 2 1 3	8.07 6.43 5.71 3.97 4.26 5.93 6.06 5.19 6.25
÷	2234 2245 2256 2289	83 713 574 354 27	20 8 7 9 10 15 2	60 57 45 60 28 38 19	131411	2 3 1	820 5734 7731 206	40 38 38 38 7 9 62	5 1 1	805 529 583 531 8316	7 6 4 2 9 8 2 5 5 2 5 2 5	9498381	6	58 55 44 61 28 37 18 12	4 2.8 1 4 6.4 9 4 8.3 8 4 2.7 5 4 1.2 5 3 9.1 6 4 1.5 0	8 3 4 3 6 8	6.062 8.166 13.125 8.006 8.285 6.256
. 8	2 3 4 5 6 7	12 73 55 61 33	5 26 26 36 36	4 7 4 4 2 8 2 5 2 2	2 1	1	4 11 71 53 52 23	1 4 1 4 3 1 6	1 1 12 3 1	12 70 54 61 32	4 12 69 53 61 27	3 4 2	1 1 1	4 7 42 27 24 21	2 7.50 2 8.4 2 3 3.3 5 3 4.5 9 2 8.2 5 4 6.7 1	18 16 15	5.583 6.806 5.900 10.166

¹For renter - occupied dwelling units and vacant nonseasonal not dilapidated units for rent.

⁴For owner - occupied dwelling units and vacant nonseasonal not dilapidated units for sale only.

Table 3.—CHARACTERISTICS OF HOUSING FOR CENSUS TRACTS, BY BLOCKS: 1950—Con.

		A	il dwelling an	units.by oc d tenure	cupancy	1	by co	velling un ndition a ing facili	nd	Occ	upied dwel	ling uni	ts		et monthly rent ¹	Value ¹ of o unit st	ne-dwelling- ructures
Census tract	Block	Total	Owner occupied	Renter occupied	Vacant non- seasonal not dilap., for rent or sale	Other vacant and non- resident	Number reporting	No private bath or dilap.	No running water or dilap.	Total	Persons room Number reporting		Occupied by non- white	Number reporting	Average monthly rent (dollars)	Number reporting	Average value (dollars)
8	890 1123 1134 1156 117	1839 1506 1508 1508 1108 1108	97 11 45 372 16 8	15 167 1064 16953	1	2 15 2	1836 26114 1498 5538 5538	95 45 73 * 4	5	182711018531 15018539	18 22 23 10 148 101 28 55 13 49	6 5 3 1	22 17 17 31 15	9 146 167 104 616 39 43	43.55 30.55 44.14 49.60 42.93 57.25 31.52	3 3 4 2 20 35 10 19	7.6666 6.666 4.500 7.070 5.900 5.1620 5.1620 5.1620
	18 19 20 21 22	37 15 5 42	10 7 1 16	26 8 4 24	2	1	36 15 5 42	12 8 1 23	12 6 21	36 15 5 40	36 15 5 40	1 1	28 6 1 26	25 7 4 26	3 4.4 4 2 9.4 2 2 7.2 5 3 2.5 7	4 4 1 12	3,925 5,450 4,625
9	1 2 3 4 5 6 7 8 9	7 5 5 2 4 4 7 5 5 0 4 4 6 5 3	25033 1695 11522 12522 18	4449 861 82160 221 12243	1 2	2 2	7551 3354 3560 34663	9514759678	5 115 51#1	9424568561 65424588561 542458	941 414 436 446 446 51	3 3 1 1 1 2 3	3 10 9 6 4 1	35976995034	30.97 34.38 34.10 33.71 27.76 30.81 38.53 30.83 37.39 36.00	13 16 17 12 17 8 18 18	7.1.76 6.351 5.5541 5.064 6.000 144.12 5.2888 6.100
	112 113 114 115 116 117 118 120	5667 5558 5551 112	15670495944	36076 4376 12869 668	1 1 1 1 3	1 1	527665 665348 5544 1102	10 12 22 22 16 5	1 5 5	5646 6355 55545 1122	5646 6355 552 1101	1 3 8 1 1 1 4	2 1 3 4 2 1	330 437 166 334 286 6616	32,51 38,92 35,40 31,86 35,58 35,17 38,00 30,50 31,43	6 14 15 15 18 15 4 23	6.1.66 4.600 5.0.46 5.1.20 4.503 5.937 5.613 7.375 4.666
	21 23 23 24	22 30 42 66	10 17 23 28	12 13 18 37	1	. 1	23 30 41 62	2 0 8 8 2	2 2 4 9	22 30 41 65	22 30 41 65	1	5 1 1 1	12 12 17 36	4 5.8 3 3 4.8 3 3 3.8 8 3 9.5 5	13	6.150 6.269 6.000 5,961
10	12 33 4 56 7 8 9	9195 295 4687 333 42	1 19 17 111 125 125	8 10 8 15 45 22 16 18		2	8 8 8 8 8 8 8 8 8 8 8 8 8 8 8 8 8 8 8	4 7 4 9 37 12 8 16	4 1 1 8 36 11 8	9 29 25 46 86 47 33 43	8 8 8 3 3 4 3 4 3 4 1	1 4 2 5 4	1 16 20 5	22	3 2.6 2 3 4.7 0 3 7.5 0 3 6.1 3 4 0.3 6 3 8.4 2 4 6.1 7	11 15 8 15 11 12	5.581 5.480 6.125 5.866 5.850 4.989
	112 113 114 115 116 118 119 20	3 0 2 2 6 1 1 2 4 4 3 4 5 9 5 0 3 9	1632 9999 2702 331	14 9 4 23 157 177 29 17		1	9 2 2 6 1 1 2 3 6 4 3 9 5 5 9 5 5 9	1 3 5 3 8 5 17 11 9	1 1 15 2 6	30 22 6 11 24 46 34 45 9	6 11 24 46 34 59	1 1 2 2 3 3	2 3	9 4 15 16 16 28 17	3 4.7 1	10 19 7 23 9 15 23	5.154 5.900 5.166 5.642 4.590 6.083 5.869 4.741
•	123456789 222222	48 686 551 40 397 27	025669225	27 34 125 224 17 21		1 2 1	48 686 51 40 40 37 27	7 7 5 17 13 6 5	21 16 2	47 666 36 51 40 39 7 26	65 36 51 40 40 39	-	.	20	3 8.5 8 2 5.5 4 3 0.7 6 3 2.8 9 3 2.4 9 4 1.5 6 3 9.2 6	22 16 18 7 8 13 14	4.875 5.405 5.906 4.944 4.500 5.165 4.385
11	1 2 3 4 5 6 7 8 9 10	643 91 37 386 291 1177 39	1 17	355 550 130 120 128 128 128	8	1	641 88 37 38 628 108 357	9 1 1 3 10 6 15 7	5 1 2 1 6 6 4 1	63 43 89 37 38 69 111 36 39	4 2 8 8 8 8 8 8 8 8 8 8 8 8 8 8 8 8 8 8		7 6 1 2 4 6 4 8 9 3 4 9 3 3 2 6 8 8 9	3 3 4 8 6 1 3 3 7 2 8 0 8 7 1 1 5 6 1 7 7 8 1 7 7 8 1 7 7 8 1 7 7 8 1 7 7 7 8 1 7 7 8 1 7 7 8 1 7 7 8 1 7 7 8 1 7 7 8 1 7 7 8 1 7 7 8 1 7 7 8 1 7 7 8 1 7 8	36.0 59.7 46.3 36.0 43.4 38.0 40.5	5 16 8 28 5 13 8 10 8 29 1 11	6.39 6.04
	11 12	3 7 4 8	18 31	1 6 1 4	8	1 3	3 2 4 8			3 4 4 5			6 3			8 15 0 21	

For renter - occupied dwelling units and vacant nonseasonal not dilapidated units for rent.

For owner - occupied dwelling units and vacant nonseasonal not dilapidated units for sale only.

Table 3.—CHARACTERISTICS OF HOUSING FOR CENSUS TRACTS, BY BLOCKS: 1950—Con.

		Λ	ll dwelling	units by o	ccupancy		by co	velling u	nđ	Occ	cupied dwe		its		et monthly		one-dwelling-
Census	Block	·			Vacant non-	Other	piumo	ing facil	No.		Persons						
tract	DIOCK	Total	Owner occupied	Renter occupied	seasonal not dilap., for rent or sale		Number reporting	No private bath or dilap.	running water or dilap.	Total	Number reporting	1.51 or more	Occupied by non- white	Number reporting	Average monthly rent (dollars)	Number reporting	Average value (dollars)
11	13 14 15 16 17	39 78 34 60 , 21	12 43 11 28 16	27 353 333 5			34 75 30 55 21	3 1 3 3	<u>1</u> 1	39 78 34 60 81	38 78 34 57 21	22 4	2 4 3 3 1 8 3 7 6	255115 2525	4 4.0 7 3 3.1 4 3 6.9 5 4 3.1 8 3 7.8 0	98 2101 114	7,77 7 5,892 8,500 8,636 6,035
12	1 2 3 4 5 6 7 8 9 10	384 387 587 587 899	16 17 81 23 17 18 54 60	16 10 26 31 19 20 14 30 32	1		296 334 551 551 899	2 7 19 6 7 3 19 20 9	1 19 1 2 11 13 3	3742272 54372 5433 599	2953 2353 4370 2992 2999	25 25 11 74 3	207 207 305 407 207 307 559	1060894800 11233	4 4.57 4 2.00 4 4.30 4 4.27 4 4.57 4 4.57 3 5.59 3 8.73	9120209800 11209800	5.8 8 8 5.6 1 8 7.3 5 0 4.4 2 3 0 6.8 8 8 6.4 3 7 0 4.6 8 8 8 6 4 5 8 8 6 6 4 5 8 6 6 6 6 6 6 6 6 6 6 6 6 6 6 6 6 6 6
	1123 1155 1167 1189 120	564 4569 8159 206	31 23 28 28 14 15 28	24 21 31 54 10 45 28	1	1	558 559 695 187 48	8 4 5 5 2	8 1 2 1	554449255 81126 55	553 51 59 79 14 18 19	54312213	41 41 45 55 64 8	241115 35104 514 24	47.09 37.22 374.00 36.96 25.25 36.80 38.12	1975 1622 112 112	7.068 6.088 5.000 5.750 5.625 5.678 5.291
13	1 2 3 4 5 6 7 8 9 0	361145 64145 5567995 55555	23 24 19 18 31 18 21 22 22	127 237 235 235 235 353	2	1 1 1	35431746912 55454554554	2 2 4 6 6 4 3 4 6 2 2	2 3 2 4 1 3 1	5103567965 55555855	59993547960 555555555555555555555555555555555555	1952115253	27273446 534461995	2704128768 1323213 32	3 8.0 8 4 1.35 4 4.23 4 7.0 4 3 4.16 4 0.24 3 76.41 3 76.41 3 76.41	1095972944 131111	67606 576603 7,8603 7,8141 5,2171 7,178
	1123 1134 1156 1178	69458 5350 5535 5535 5535	31 80 23 25 25 25 25 25 25	36 138 249 2024	1	1 1	6244 5309 5359 5353	1 2 2 9 2 1 2 1 5 4 9	4 1 2 4	67 84 531 451 535 535	64445519 5319559	1 0 1 2 2 7 3 4	67 253 273 452 233	541889998	4 2.4 5 4 2.3 5 4 5.1 9 4 3.3 7 3 7.5 9 5 0.0 5 4 9.7 7	72280285 1111	7.1 0 0 4,77 5 5.65 0 5.1 6 0 6.62 5 7.58 7 7.0 0 0
14	1 2 3 4 5 6 7 8 9 10	69 146 363 433 468 97	29 45 147 127 29 16	4 0 122 3 1 2 5 1 6 1 8 3 6 7 2 1	2	1	682 2433 433 433 468 37	23 16 17 19 10 16 73	2 16 19 6 11 73	6936 186 3633 433 4686 37	61255 1255 1255 1255 1255 1255 1255 1255	31131 2453	38 32 45 61 50	3120096738 113681	43.78 38.27 39.346 37.62 47.62 65.58 47.75 51.19	12 10 10 19 18 7	5,980 7,600 7,152 6,944 14,642 7,650
	1123 113 115 1167 1190 21	471513555590 36	193 125 8 8 10	2595 1198 4467 5540 8	1	1 2	4705 13033335 5355 638 35	8 8 8 4 16 13 11 1,0	527 74110 8	4725 13345 536 537 36 37	431 7150 2343 533 639 70 36	6 2 2 2 2 2 2 2 2 2 2 2 2 2 2 2 2 2 2 2	9 1 20 21 53 34 63 37 66	261178344419 26111425335 27	50,80 39,58 42,58 44,61 35,37 37,75 45,54 34,96	10 36 54 33 5	7.740 7.650 6.333 6.5333 6.5333 6.5333 4.000 6.080
15	23456789 111 123	83979143390 4433945 32545	16 373 13 14 111 122 111 84 8 16	796388388388444 22888388444 248	55	1 1	2319 2719 3368 4404 5507 448 326	25 9 5 5 1 22 6 1 1 9 1 1 0	5 11 3	3697904290 46 2 2 3 3 4 3 4 5 4 5 3 3	2396994088 2633333548 2	5 4 11 3 4 5 1 3 4 7 1	38 37 38 38 487 50 334	1222761762 25	4 7.54 4 5.0 4 4 0.0 8 3 2.96 5 4 0.66 3 8.06 3 3.85 4 4.75 3 1.95 3 6.26	10 18 9 3 7 9 11 7 11	12.550 9.016 7.2777 5.8333 7.3855 4.818 5.285 4.318 3.833
16	1	16	12	4			16			16	16		13	3	4 4.00	1.0	8.1.00

¹For renter - occupied dwelling units and vacant nonseasonal not dilapidated units for rent.

²For owner - occupied dwelling units and vacant nonseasonal not dilapidated units for sale only.

Table 3.—CHARACTERISTICS OF HOUSING FOR CENSUS TRACTS, BY BLOCKS: 1950—Con.

		Al	l dwelling an	units by oc d tenure	cupancy		by co	velling un ndition a ing facili	nd	Occ	upied dwel	ling uni	ts		et monthly		e-dwelling- ructures
Census tract	Block	Total	Owner occupied	Renter occupied	Vacant non- seasonal not dilap., for rent or sale	Other vacant and non- resident	Number reporting	No private bath or dilap.	No running water or dilap.	Total	Persons roon Number reporting	ı l	Occupied by non- white	Number reporting	Average monthly rent (dollars)	Number reporting	Average value (dollare)
16	234567890 111	432 755 765 849 423 49 40	14 36 221 33 39 114 110 20	855 424 547 1169 1139	1 1 2 2	1	43 70 62 77 44 12 49 40	10 14 .6 10 2 1	1094222161	411 7645 7794 4473 4834 349	488 664 7753 1234 1343 439	ଅନ୍ତମର ଓ ଅ	859244751248 4375488	294 3391 544 1129 11399	45.00 48.89 47.54 48.97 41.09 35.68 43.73	7 18 16 11 26 31 11 12	7.571 7.894 9.487 9.008 8.787 6.250 7.307
	12 13 14 15 16 17 18	55 162 64 20 17 14 58	24 27 19 10 18	30 138 37 14 40	2	1	54 158 64 20 15 14 57	1 2 4	3 3	5594 1564 207 118	54 1573 80 117 157	2 3 2 2 1 1	50 120 59 14 16 14 56	31 130 35 1 14 39	39.25 45.33 41.85 33.57 45.25 45.64	19 8 16 19 1 8 7	7,000 15,250 7,656 6,552 7,187 15,857
17	1 2 3	159 76 47	40 23 11	114 50 35	5 1	2 1	158 74 47	8 19 28	15 19	154 73 46	154 72 46	3 3 7	2 6 5 7	112 49 34	47.82 39.51 57.64	23 14 5	7.543 7.150 5.800
18	23 4 5 5 6 7 8 9 0 1 1 1	444 138 147 157 1164	7 8 1 6 8 2 1 3 3 5 3 3 5 3 5 3 5 6	37 126 126 137 137 431 851 837	1 2 2	1 14 1 1 1 1	444 132 1444 763 1153	13 2 7 12 18 32 8	1 30 8	4437 1373 1455 58743 1163	433 1313 1413 586 1143	3 1 1 2 2 3		311763349315 1 15349315 1 2 5 8 3	43.74 40.06 50.37 48.69 56.12 40.43 40.73 40.09 38.28 34.48	5 6 7 1 1 3 7 7 4 3 3 6 1 1 6	9.100 7.083 7.488 8.169 8.074 7.341 7.230 6.593
19	123 45 67 89 10	2723650 189992650 495	288 419 34 48 218 1125	4803212098 2945623374	1 1 2	1 3	26025567 1889925667 289925567 483	10 11 12 12 12 12 9	4	1 1 1 1 1 1 1 1 1 1 1 1 1 1 1 1 1 1 1	140 120 120 120 120 120 120 120 120 120 12	2 1 12 1 1	18 27 6	29455810876	3.3.5.24 4.6.24 4.6.2.34 4.6.7.4 3.5.5.7 3.1.8.0 4.1.4.2 4.6.9.4.1	22 1 23 11	7,000 7,573 6,873 6,928 7,000 6,978 6,654
	1123 1134 115 116 117 118 120	77 48 55 40 39 576 83 69 53	167 160 171 207 130 233 12	611 380 162 4613 40	1	3 3 1	748403355868 4397868	5 7 20 11 37 41 7 26 16	1 2 13 1 1 26 15	768 544 403 333 763 665 58	7474 544 544 33563 658	1 10 6 1 1	16 357 50 30	16 62 36 55	4 3.66 3 9.56 4 6.42 3 9.56 4 6.9.0 4 5.9.0 4 5.4.3 4 1.5	9 11 10 13 13 13 23 5	7,000 6,500 5,007 6,500 7,07 8,033 7,203 9,68 8,08
	21234 2234 2254 226 227 229 230	65449923627 647	21 16 11 17 13 14 18 10 14	39820553 734533 4668	3251	1 2 1 1 1	65536558 4558 659 4558 669 47	87721B9122123	10 12 6 1 1 1	60 74 83 47 58 49 61 78	48	1 1 4 5 1	9 2 9 8 1 4 7	57 67 29 45 36 43 64	4 5 5 5 4 4 1 5 1 5 4 1 5 1 5 4 1 5 1 5	6 5 11 7 13 13	6.375 7.75 7.000 7.77 7.142 7.036 9.066 7.000 8.65
	31	40	13	27			36			4.0	39		12		3 6.7 3		10,10
20	1 2 3 4 5 6 7 8	8 2 6 5 4 6 4 8 4 1 3 6 2	5 4 10 12 5 2 3	76 58 35 34 33 36	3 2	21 2	4 5	36 20 7 1 3	2 1 2	81 62 45 46 38 34	62 45 46 38 33	1 2		59 35 33 36	3648 3613 4494	1 6 1 0 5 8 2	5.58 8.58 8.50
	10 11 13	36 27 27 35	1 16 19	34 11 23	1	1	36 26 27 35	122		3 5 2 7 2 7 3 3	27 33		3 23 3 2	11 22	4 0.6 3 3 5.3 1 4 6.9 8	5 13 1 2 3 12	5.43 7.20
	14 15 18	37 40 5	20 21 2	17 18 3		1	37 39 5	9	8 2	3 7 3 9 5	37	'	1	17 18 3	33.52	3 13 5 10	7.40 5.10

¹For renter - occupied dwelling units and vacant nonseasonal not dilapidated units for rent.

²For owner - occupied dwelling units and vacant nonseasonal not dilapidated units for sale only.

Table 3.—CHARACTERISTICS OF HOUSING FOR CENSUS TRACTS, BY BLOCKS: 1950—Con.

		A	l dwelling an	units by or d tenure	cupancy		by co	velling us ndition a ing facili	nd	Ooc	upled dwe	lling un	its		et monthly rent ¹		ne-dwelling- tructures
Census tract	Block	Total	Owner occupied	Renter occupied	Vacant non- seasonal not dilap., for rent or sale	Other vacant and non- resident	Number reporting	No private bath or dilap.	No running water or dilap.	Total	Persons room Number reporting	1.51 or more	Occupied by non- white	Number reporting	Average monthly rent (dollare)	Number reporting	Average value (dollars)
21	1 2 3 4 5 6 7 8 9 10	886 410 295 1100 48	426 111 125 135 137 129 111	1971249857 21566257	3 1 1 2 3	3 1 3	86608635 2890522 19945	3 1 3 7 4	1 1 1	855894960 857828960 1148	855 8538 8538 876 876 10944 57	1 3 1	8 4	0059867537 4481156684	55775 55178 553785 33875 30875	17 6 47 77 107 111 15	8,750 6,325 6,325 7,425 7,429 7,429 4,333 5,91
	11 12 13 14 15 16 17	39 157 35 64 67 57 36 49	11 74 22 34 30 16 10	275087913365	3 2 2 2	1 5 1	3534355568 153665568	31 16 16 15 21	4 9 1 2	38 149 32 63 67 55 36 49	38 146 32 62 65 36 48	4 2 2 5 2 1	5	26 720 40 47 386 34	3 8 9 6 4 0 6 6 3 9 0 0 7 4 6 8 8 4 6 9 0 3 3 3 4 4	6 45 16 15 9 6 6	7.08 3 7.37 5 7.35 5 7.55 5 7.66 6 7.76 6
22	1 3 4 5 6 7 8 9 10 12	311 8316 8465 83157 2	13 11 38 86 9 42	3411069 3069190 3059190	5	4 1 2 2 3	3 41 677 330 830 830 157	29 10 14 22	18 1 2 4 6	37 831 844 85 315 315 3	258124932 62384932 258215	3 1 8 1 4	2	121012193 1952 1952 5	40.1 2 57.55 361,31 48.93 42,92 41.69	1 18 31 6 2	8 ,6 9 4 8 ,3 5 7 6 ,5 6 6
	15 18 19 21	2 45 37 21	7 8 6	35 29 14		3	41 36 20	17 2 3	7 2	4 2 3 7 2 0	4 2 3 6 2 0	2 2 1	1	33 27 13	3 5.9 0 4 0.7 7 3 7.8 3	4 4 5	5.25 (6.50 (5.30 (
23	13	83	1 3	1 8	a	1	2 21	8	ı	31	21	1		19	3 8.3 <i>6</i>		
24	12345679 133	3 84 51 40 150 160 11 100 22	2 3 16 10 2 2 8	72 35 30 140 123 3	2 31	9 6 4	2 71 47 32 144 153 11 922	32 12 7 16	1	7510 1425 1 1 0 0 2	69 45 35 142 124 11 992	1 3 4	1	54255 1354 1442 920	58.55 54.96 66.88 46.47 150.33	1 2 8 1 7	14.000
	15 16	145	6 3	137	а	3	139	52	2	143	140	6		134	47.61 50.87	3	1500
25	1 2 3 6 7 8 9 10 12 13	493 499 299 627 53113 6	115 763 137 1543 1	38 76 38 22 49 30 47 77 57	3	1 1 5	92994299 4899 6376 5375 5375	75 47 265 241 112 34	8 7 1	915 4815 4817 5310 85	49 76 45 28 60 37 55 31 78 55	2 2 2 2 2 2 2 2 2 2 2 2 2 2 2 2 2 2 2 2	1 1	347 318 440 477 5	4 6.5 0 4 8.8 2 3 9.5 9 4 0.7 7 3 3.0 0 5 0.7 0 5 1.7 4 4 6.7 2 4 7.9 6	2 3 2 3 2 3 1	7.83; 9.33; 9.16
	14 15 16 17 18 19	51 193 83 64 20	9 2 5 2 5 5 5 5 5	40 187 75 62 12	1 2 2	23 1	51 190 83 64 20	16 24 60 10	2 9	189 189 80 64 17	49 175 80 56 17	1.8	1 3 3 5	38 165 75 54 13	4 5.8 6 7 9.9 0 4 0.8 2 4 6.3 7 5 2.0 7	5 1 4 1	1340 587
	20 21 22 23	102 137 50 35	8 7 1 6	88 129 48 29	6 1	1	102 134 48 32	5 4 1 2 6		96 136 49 35	96 131 47 35	1	. 2	91 121 42 28	4 5.7 9 5 8.4 0 5 0.4 5 4 2.7 5	1	19.00
	24 25 26 27 28 29 30	71 11 21 159 181 54 18	7 4 5 4 3	63 7 21 153 175 45 15	2 3	1 2	62 11 20 156 174 54 18	3 2 1 2 2 4 1 6 7	1 2	70 11 21 157 180 49 18	69 10 19 153 176 48	1	L S	21 147	47.56 39.83 41.33 54.16 55.57 45.53 41.14	1 1 1	
26	1 2	238 49	70	162	4	a	234	87	6	232			5 1	158 40	4 1.1 7 3 5.6 0		6.0 0 4.7 5

¹For renter - occupied dwelling units and vacant nonseasonal not dilapidated units for rent.

¹For owner - occupied dwelling units and vacant nonseasonal not dilapidated units for sale only.

Table 3.-CHARACTERISTICS OF HOUSING FOR CENSUS TRACTS, BY BLOCKS: 1950-Con.

		All		units.by oc d tenure	eupancy		by co	velling ur ndition a ing facili	nd	· Occ	upied dwel	lling uni	its		ct monthly rent ¹		e – dwelling –
Census tract	Block				Vacent non- seasonal	Other vacant		No	No running		Persons		Occupied	Number	Average monthly	Number	Average
		Total	Owner occupied	Renter occupied	not dilap., for rent or sale	and non-	Number reporting	private bath or dilap.	water or dilap.	Total	Number reporting	1.51 or more	by non- white	reporting	rent (dollars)	reporting	value (dollars)
26	3	150 162	27 14	119	4		149	93	1.3 4.5	146	144	17	1	121 143 122	41.40 43.64 43.89	10 3 2	8.100 8.333
	3 4 5 6 7 8	134 128 127 253	10 12 28 37	122 105 94 201	2 5	5 5 10	133 116 123 253 123	28 58 87 153	9 28 61 31	132 117 122 238	131 115 119 228	11 14	2 10	101 90 200	39.75 42.27 48.68	11 15	8425 7863 7733
	9 10 11 12	125 81 60 90	17 18 14 11	107 58 45 73	5 1 3 1 6	2	123 80 60 90	75 36 39 70	7	124 76 59 84	124 75 58 84	1 4 3 7	2	107 61 43 78	4 2.88 4 6.68 4 3.23 4 0.80	1 1 4 1	7.250
	13	248	16	808	11	13	243	1 1 3	2	224	224	16	s	808	4 6.8 1	4	7.685
27	1 2 3 4	134 77 74 56	24 14 8 8	109 62 65 46	1 1	1 2	131 73 74 55	78 32 29 16	16	133 76 73 54	132 72 73 54	14 2	3	103 59 64 44	4 6.1.9 4 5.2.5 4 2.62 5 4.00	8 3 2	9.625 7.333
	4 5 6 7 8 9	110 188 167 101 103 75	12 23 23 14 8	94 157 189 85 94 60	2 10 2 1	12245	109 183 158 99 103	70 113 118 74 48 35	23 21 1	106 180 152 99 102 71	104 176 148 97 102 69	24 14 18 2 13	3	155 130 83 92 58	4 3.66 4 3.78 4 5.49 4 3.40 4 1.56 4 5.43	1 2	13.550
	11 12 13 14 16 17 18	8 4 6 4 4 0 4 6 2 8 4 0 7 0	11 18 9 10 35	70 44 31 34 17 35 65	3 2 2	1 1 3	84 59 39 46 28 40 68	47 20 15 22 13 36 33	1 1 5	81 62 40 43 27 38 70	81 40 43 26 38 69	8 9 2 7 1 2	13	39 34 17 35	4 2.9 8 4 5.5 6 4 2.3 1 3 7.9 7 4 2.3 5 4 4.8 2 4 4.4 9	7	6500 7587 6000 5500 5785
28	12 3 4 5 67 8 9	179385147353	23 8 1	12551053 49353 123	12	1.78 8 1.11 1.13	45 93 41 43 13	8	13 13 38 88 9	162 153 177 944 386 4132 13	16 21 15 44 94 38 46 22 23	1 2 3	5 1	88 32 42 13	2 4.5 6 2 1.7 20 2 8 2 4 3 3 4 4 5 4 3 3 7 7 5 9 2 2 1 9 3 1 8 3		
	1145 11567 1181 1182 1182 1182 1182 1182 1182 118	36995 1495 444 288	6 5 15 2 1	3 25	1 4	1 3 1 3	139 34 6 4 4 27	5 4 2 5 4 4 2 7	15 12 4 15 4 4 27 26	3 5 6 3 5 6 4 3 5 6 4 3 5 7 9	3 4 6 4 3 2 5		5 5 5 5 5 6 5 6 6 6 6 6 6 6 6 6 6 6 6 6	27 46 120 31 5 4 3 3 76	39.78 47.18 31.00 32.75 14.00 17.58	1 6 6	10.500
	26 27 28 29 331 332 355 36	36 125 727 21 40 111 161	4 5	7 18 6 33 10	1		3 17 3 17 3 3 3	7 8 3 2 7 1 7 9 5	7 17 9 1	3 3	150 70 18 32	7 3 5 5 5 5 5 5 5 5 5 5 5 5 5 5 5 5 5 5	1 1	5 35 143 3 62 1 186 3 3 1 1 5 4	52.73 4 8.00 1 9.00 2 1.8 3 2 8.6 4 1 9.3 1 1 8.4	2 2 4 2 4 3 5 6 6	8.625
	37 38 39	7 5 1 8 3 2	8 16	1.5		1 1	L 31	4		31	7 5 1 6 3 1	5 L	-	1 74 1 15	3 9.8	3 3	
	4 0 4 1 4 2 4 3 4 4 4 5 4 6	7 15 42 11 13 10	6 5	1.0 7 5 1.4		6	111111111111111111111111111111111111111	1 3 5 6 9 3	9	10	3 4 4 4 4 1 1 1 1 1 1 1 1 1 1 1 1 1 1 1	2 2 2 2 2 2 2 2 2 2 2 2 2 2 2 2 2 2 2 2	1 1	1 3 7 7 1 3 1 3 1 3 1 3 1 3 1 3 1 3 1 3	29.2 28.4 52.3 7 29.0 31.4 27.7	3 3 3 5 6 8 6	5.000
	47	17		12			5 17		9					1 11			
29	1 2 3 4 5	2 4 2 4 6 9	200	67	<u> </u>	1 .	1 239 1 239 1 24 1 64		3 3		7 6	7 2 3	9 3 2 5	2 21 6 2 5 2: 4 6:	5 53.7 0 44.8 1 43.5	2 3	L 3
	6 7 8 9 10	1 1 1 1	1	195		3	2419333	5 12	2 4		5 19 8 4 5 3	6 1 9 5	7 9 5 2 6	1 24 3 17 5 2	8 4 6.9 0 3 4.3 9 4 2.9	6	2

¹For renter - occupied dwelling units and vacant nonseasonal not dilapidated units for rent.
²For owner - occupied dwelling units and vacant nonseasonal not dilapidated units, for sale only.

 $Table \ 3.-CHARACTERISTICS \ OF \ HOUSING \ FOR \ CENSUS \ TRACTS, BY \ BLOCKS: \ 1950-Con.$

		Al	l dwelling an	units by oc d tenure	cupancy		by co	velling ur ndition a ing facili	nd	Occ	upled dwe	lling uni	ts		ct monthly rent ¹		no-dwelling- tructures
Census tract	Black	Total	Owner occupied	Renter occupied	Vacant non- seasonal not dilap., for rent or sale	Other vacant and non- resident	Number reporting	No private bath or dilap.	No running water or dilap.	Total	Persons room Number reporting		Occupied by non- white	Number reporting	Average monthly rent (dollars)	Number reporting	Average value (dollars)
29	12 13 14 15 16	44 44 69 40 175	13 14 9 4 9	30 29 60 36 164	1	1.	30 43 67 38 168	19 1 2 7 77	5 1 2	43 43 69 40 173	42 34 61 39 169	2 2 11 5 12	2 16 2	30 28 58 34 156	39.46 42.07 41.94 37.00 42.38	4 8 8 2	10,375 10,450 7,000
30	1 2 4 5 6 7 8 9 10	3 9 6 4 6 6 6 4 2 2 3 5 3 6 0 7 5 6	143283318	3 8 9 4 9 6 2 4 0 3 2 8 3 3 3 9 3 3	15 3236	1 1 1 1 1	3 9 1 6 6 6 2 4 4 4 5 9 6 4 5	20 30 30 188 117 36	52675190 1151901	3 9 0 3 5 6 5 8 3 3 6 6 4 1	3 66 1 66 1 64 1 3 3 5 5 64 1	20154431323112	233 2	3 4 6 5 9 5 2 2 2 4 5 5 2 5 6 5 5 6 5 5 6 5 6 5 6 5 6 5 6 5	517326 5477.0.0867 375.148.153 48.153	1213	7,250 9,333
	11 23 4 5 6 7 8 9 0 2 1	455 46158648334833288	8 4 5 1 8 1	376 4437 589 316 365 300 1978	105	15 297328 18324	385 4445 1637 334 473 4209 27	136 7885547 13847 13847 1384	5 1525473332 635473332 41422	3 4472991655089 197	37 6 4400 578155981 2986	33 44 14 10 1 4 9 45 17		3 4 95 8 3 3 8 8 7 1 8 1 8 1 8 1 8 1 8 1 8 1 8 1 8 1	3634 4851 4851 4060 3580 3187 3240 3728 458	1	
31	1234567890 10	2637 1117 1117 990 12512	37 43334143	236 1355 11053 657 190 120	1 1 7 16 13	1 1 1 2 5	1732 1732 11014 1689 1941	134 441 207 533 925 10	3 17 1 1 27	26358 1358 1069 17973 1943	27357 1357 1168 7930 1940 111	2 118 146 112 7 2	1 33 14	20 70 123 104 109 68 91 171 29	47.00 43.18 48.14 49.7.65 47.25 59.81 35.84 48.72	1 1 1	•
	11 12 13 14 15 16	352 199 327 316 353 233	7 5 8 4 3	337 188 317 312 336 224	2 6 2 1 3 3	6 3 1 3	346 183 311 308 351 224	7 8 6 5 5 4 6 5 4 6 8 4	19 1 14 26 42	344 193 322 314 340 227	342 189 309 307 338 223	30 21 26 21 44 17	1 6 47	321 176 297 286 331 214	43.79 40.78 4418 49.82 51.54 46.85	1	
3 3	123456789 11	1752 4463 1532 1430 11352 206	5562441212	1517 4070 2330 1435 1119 151	19 23 34 7 4 4	9 4 1 3 4 5	1700 4308 4308 1416 1129 1589	5 9 9 5 5 1 3 8 4 0 4 0 1 7 9 6	2 16 19 3 2 1	1560 4132 1477 139 1171 152 201	1 520 4111 228 145 133 1121 152 176	2 4 3 4 1 2 4 1 0 3 5 2 4 2 3 1	5 2 7 2 2 4 2	160 199 4153 1423 1270 1200 144 169	4 2 2 5 5 6 7 .4 1 4 4 2 4 5 4 6 4 2 7 4 9 2 4 4 9 2 2 4 9 9 9 7	1	
•	13 14 15 16 17 19 19 22 23	69 51 79 111 884 43 114 33	1 4 1 2	665 455 1106 2736 376 9138	5 5 2 2 1	1 2 2	67 39 72 110 6 278 40 114 31	45 13 38 1 50	5 2 1 3	675 459 1106 277 366 922 320	67 392 110 272 333 91 29	1 0 1 1 2 1 0	1 3 1 1 1 4	265	33.45 36.36 43.61 42.32 4.23.0 4.9.35 102.55 60.51 38.28	1	
	24	16		16			16			16	16			1.5	3 8.00		
33	1 2 3 4 6 7 8 9 10	879 233 121 160 120 571	1 4 3 5 1	86 29 28 120 16 24 9 47 10	1 1 5	1	857331 120112 12712 8	12 26 11 23 38	1 6 7 11 13 13	86 29 23 120 16 28 12 52	28 12 50	1.5	1 1 1 1 1 1 1	9 15 25 9 51	6 9.8 3 4 7.2 4 4 4.6 4 4 5.4 5 2 5 5.7 3 3 6 2.2 4 4 8.4 4 4 4.7 0 3 9.6 6	1 2 2	
	123 144 15 16	3 2 3 5 2 6 5 8	1	3 5 2 3	3	1	3 5 2 6	6 17	. 1	31 35 23 56	23			30 35 25 51	4 6.4 0 4 5.1 4 4 7.9 6 6 2.0 3	:	

¹For renter - occupied dwelling units and vacant nonseasonal not dilapidated units, for rent.
²For owner - occupied dwelling units and vacant nonseasonal not dilapidated units, for sale only.

Table 3.—CHARACTERISTICS OF HOUSING FOR CENSUS TRACTS, BY BLOCKS: 1950—Con.

		All		units by oc d tenuro	cupancy		by con	elling un dition a ing facili	nd	Occ	upied dwel	ling uni	ta		ent ¹		ne-dwelling- ructures
Census tract	Block	Total	Owner occupied	Renter occupied	Vacant non- seasonal not dilap., for rent	Other vacant and non- resident	Number reporting	No private bath or dilap.	No running water or dilap.	Total	Persons room Number reporting	per 1 1.51 or more	Occupied by non- white	Number reporting	Average monthly rent (dollars)	Number reporting	Average value (dollars)
33	1 9	2			or sale					+							· · · · · · · · · · · · · · · · · · ·
	19 20 20 20 20 20 20 20 20 20 20 20 20 20	2521221 24221	1 2 3 4	20 35 18	23	1	5 20 39 32	5 8 17 12	5 2 14 12	5 22 38 22	5 22 38 21	2 7 4	19	20 36 17	29.00 3315 3622 43.52	1 2 1 1	
	25 27 28 35	12		12			1.1.			12	11	. 4	1	11	3 9.0 0 5 5.0 0		
,	38 39 40 41 44	7 12 21 7 2	2 1 1	12 20 6			7 12 16 7	2 10 1	2	7 12 21 7	12 18 18	1 1 4 2	2	5 11 18 5	4 0.0 0 3 8.4 5 4 0.1 1 4 3.0 0	1	
	45 47 54 55 62	9 8 8		9 7 7	1	1	9 7 8	8 1 3		9 7 7	7	2 1	8 1	8 7 . 8	4 5.1 8 5 4.5 7 2 6.7 5		
3 4	1 2 3 4 5	390 106 18 10	1 9 1	288 89 11 9	1 5 5	3 6 1	264 105 18 10	53 53 17 9	39 26 16 9	289 98 12 9	281 98 12 9	33 26 1	2 5	378 88 11 9	4 9.6 2 4 0.5 4 4 1.7 2 4 4.5 5 2 7.0 0	3	8.433
	8 9 10 11	50 98 51	1 5 8 1	8 37 80 48	6 9 8	2 1	8 43 87 49	29 55 10	1 3 1	9 4 2 8 8 4 9	9 42 85 46	1 9 6 11	32	7 41 84 42	4 5.0 0 4 2.4 6 3 4.0 5 6 1.8 8	2 5	8,960
	123 115 116 117 118 119	76 24 5 9 118 14 50	1 2 2	72 18 5 8 111 10 46	22 1522	1	73 16 5 7 112 9 42	34 12 5 11 25	2 5	73 22 5 8 112 12 48	72 22 5 8 111 9 48	1 11 6 1 1 7	3	4 67 20 4 9 110 9 46	4 4.0 0 4 8.5 6 4 2.2 0 4 5.0 0 8 9 2.2 4 9 4 6 3 1 3 3 3 4 0 3 0		
35	234567890111	5613 8289 148612 348	1 17 15 21 17 1	54578707594 12594	****	1 1 1 1	48 55 81 28 86 145 26 30 41	3 4 7 1 2 2 5 1 3 3 1 2 0	20 16 20 16 22 15 17	51 60 82 28 98 147 28 30 42	30	2 4 2 5 3 1 7	1 4	64 25 71 125	4 2.3 2 3 0.7 4 3 7.6 8 3 0.4 4 3 8.4 4 4 7.0 0 2 5.0 8 3 4.8 4	12 5 5 9	5.1 6 6 4.2 0 0 4.1 6 0 4.4 5 5
	123 13 14 15 16	92 67 31 16 29	19 7 6 1	69 58 24 14 27 24	1	4 1 1 1 3	87 66 30 15	18 33 26 14 15 29	8 3 25 14 15 25	88 65 30 15 28	83 63 30 14 28	77 6	1	65 58 23	Į.	6 3 6	7.50 (4.50 (
	18 19 20 21	3 2 2 3 4 6	8 3 2	2 2 2 2 0 3 3		11	30 21	1 4 1 6 5	14 15 5	3 0 2 3 3 5	. 28	1	5	3 O 3 O 3 S	33.60 32.10 31.65	1 4	5,25
	23 23 24 25 26	14 24 56 30	2 2 9 7	9 18 47 23		1	52	14 17 11	7 5 15 9	11 20 56 30	20 53 28	8	1 1		31.66 37.50 39.26 30.72	: 2	15,87
	27 28 29 30 31	24 21 30 37 31	1 1	2 0 1 9 2 5		3 1 2 1	22 21 28 35	1 4 9 2 2 2 7 1 5	14 8 21 27 14	20 30 35 30	21 20 29 34		16	19 19 24 31	2 5.7 8	1 5 1 4	6,62 7,00
	33345 3345 3378	5 14 24 62 92 3	22 24 62	1 2 1 4 2 0 5 4 8 3	1 3	23	4 14 13 19 59 84 30	18 58 28	3 6 18 58 25 30	5 1 4 1 4 2 2 5 8 8 9	13 13 22 58 88	1	L 1	13	2 9.8 1 3 4.8 4 2 7.6 0 3 5.2 5 3 3.6	2 3 1	
36	1 2 3 4 5 6	4 4 27 4 4 8 1 4 9 3 1	1 15	1 2 2 7 6 4 3 3	1 3		. 26 41 81 49	16 11 24	3	4 3 8 6 4 3 7 8 4 8 3 0	4 3 2 6 4 1 3 7 8		1 :	2 2 0 1 1 1 3 2 5 1 6 4 3 2 0	3 3.0 (3 7.3 (3 6.5 (3 6.3 (6 7 6 6 7 9	3.72

For renter - occupied dwelling units and vacant nonseasonal not dilapidated units, for rent.
For owner - occupied dwelling units and vacant nonseasonal not dilapidated units, for sale only.

Table 3.—CHARACTERISTICS OF HOUSING FOR CENSUS TRACTS, BY BLOCKS: 1950—Con.

		Αl		units by od	cupancy		by co	velling ur ndition a ing facili	nd	Occ	upied dwel	lling uni	ts		et monthly ent ¹		ne-dwelling- tructures
Census tract	Block	Total	Owner occupied	Renter occupied	Vacant non- seasonal not dilap., for rent	Other vacant and non-resident	Number reporting	No private bath or dilap.	No running water or dilap.	Total	Persons room Number reporting		Occupied by non- white	Number reporting	Average monthly rent (dollars)	Number reporting	Average value (dollars)
36	7 8 9 10 11 12 13	3068 3568 3574 328	6 1 4 2 9 4 6 8	2 3 4 0 4 2 2 7 5 1 3 1 9	3 1 4 1	12 1 1 1	2 9 4 5 5 5 5 5 5 5 5 3 8	132 331 14 38	22 32 34 11 28	8944 5597 888	29106559 55927	16393321	4 4 1 8 1 2	29 447 25 27 19	2 9.1 8 3 7.2 8 3 8.7 7 3 9.7 0 4 2.4 9 4 8.2 1	5 6 12 4 4 4 5	5.660 5.750 5.752 5.660 5.752 5.627 5.827 3.827
	145 156 178 190 212 222	2011 2015 205649 1519	9 13 6 10 8 5 8	2017 1596155 1455	1 1	1 1 1 1	2011 231 2361519	1 13 10 8 24 1	3 4	20 23 23 46 15 15	200 200 2194 1509	2 2 3 7 1 3 2	11 7 5	028 495155 125141	27.20 37.94 48.14 36.10 42.60 33.57 40.66	6 11 3 6 4 2 4 1	4,083 5,681 4,500 6,000 5,375 4,625
	23456 236 27890 30	13 10 16 29 13 16 26	7 4 6 10 7	9 10 16 22 10 16 16	1		139 148 136 136 14	9 2 2 2 10 2	3	130 160 29 136 136 136 136	13 10 15 29 13 16 26	2 2	10	99 151 21 90 137	38.66 30.55 37.60 3 2.33 27.55 36.20 48.46 35.57	7 2 4 3 6	4.750 6.785 3.325 4.500 5.166
37	123345 7890 111	333418355248357	8 9 0 3 1 5 1 9 9 5 0 1 2	95377374880	2 1 1 1	1 3 1 5	71357 7357 7357 7358 137	124 123 77 210 107 119	3 2 5 8 8 5 4 3	7230863722 5338353722	7237763773521332	2131442212	2 1 3 8 5 3 6	9514374389	475.88 475.88 411.59 445.39 355.33 41.30 41.41	4 3 4 9 10 9 4 28 8	6.660 4.660 5.000 5.000 5.667 6.00 5.005
	11115789012 34	67344 214 141247 10 210 210	2262101 3274	42219345464 3219345464 36	3 3	122 3122 13	6521933117440 1247440 29	18 10 1 5 15 37 8 4 19	11 1 1 14 21 3 2	6483 148 14638 27	6485 193 147 4638 27	28 23 23 23 23 24 25 25 25 25 25 25 25 25 25 25 25 25 25	3	43008135164 114164 26	35.866 31.787 33.87 31.848 31.848 31.8660 36.660	9 14 12 6	8.500 4.964 5.350 5.687 4.100
38	1 3 4 5 5 7 8 9 10	1 0 6 4 1 9 4 9 7 4 4 2 2 3 2 B 5 2	12 13 16 18 26 19 12 28	98308835489573 4895368	1	1	1 0 3 6 6 9 7 1 2 0 2 2 7 4 2 0 7 5 4 1	3 12 13 3 6 11 14	1 10 12 2 5 9 8	105 41 49 48 74 41 317 55 82	1 0 5 9 4 8 4 8 7 3 9 3 0 7 5 5 8 2	1 2 2 2 3 3 3 3 3 3 3 3 3 3 3 3 3 3 3 3	2 2 2 3 4 4 3 4 4	26 31 30 48	39.24 45.80 34.77 39.06 31.78 27.90 27.94 36.73 29.24 32.13	10 18 10 7 24	6.000 6.708 5.166 4.800 5.065 6.150 5.357 4.258 3.781
	1123 1145 1157 1178 1190 21	65788889755211 65788889755211	2 9 9 4 4 3 B 1 1 2 1 2 1 2 9 9 4 4 3 B 1 6 9 9 1 4 3 B 1 6 9	497 379 775 306 625 41 531	1	3 2	630 5482 422 772 5691 47	22 20 17 13 19 29	12 15 15 15 15 27 14 16	63 578 484 444 753 699 50	47 83 44 74 52 62 69 50		11	3489 3692 634 40	39.4 8 37.9 4 40.3.15 410.00 410.00 412.8.7 87.2.3 30.09	16 3 4 4 7 13 17 28	5.25 0 5.84 3 5.86 7 8.75 5 6.71 4 6.00 0 5.95 4 5.64 7
3 9	1 2 3 3 4 5 6 7 8 9 10	47 077 4799 21656 216561	7 16 8 16 2 7 50 23	2 2 3 5 7 2 3 5 2 0 0 5 3 3	1 3 1	2	29 36 44 39	22 4 8 51 169	1 1 10 5	295 453 177 165 21	28439775260 23439775260 2552		1 2 1 1 1	211536693180	3 5 7 6 1 5 3 9 8 6 4 1 6 5 3 9 8 6 4 4 5 5 3 9 8 6 4 4 5 5 3 9 8 6 6 7 4 3 9 8 6 7 4 1 1 1 1 1 1 1 1 1 1 1 1 1 1 1 1 1 1	4 4 7 1 8 8 8 5 5 3 1 0 8 8	4.875 6.214 4.437 5.666 8.5166 4.940 3.225
		5 7 1	11	10	1		1 9 5 7	13	13	21 56	. 20	' '	4	10	2 2.8 0	1	1

¹For renter - occupied dwelling units and vacant nonseasonal not dilapidated units, for rent.

²For owner - occupied dwelling units and vacant nonseasonal not dilapidated units, for sale only.

Table 3.—CHARACTERISTICS OF HOUSING FOR CENSUS TRACTS, BY BLOCKS: 1950—Con.

			I dwelling	units by oc			All dy	velling ur ndition a ing facili	nits nd		upied dwel				et monthly		e-dwelling- ructures
Census tract	Block	Total	Owner occupied	Renter occupied	Vacant non- seasonal not dilap., for rent or sale	Other vacant and non- resident	Number reporting	No private bath or dilap.	No running water or dilap.	Total	Persons roon Number reporting		Occupied by non- white	Number reporting	Average monthly rent (dollars)	Number reporting	Average value (dollars)
39	11456789012 222	17899499597 2333333388	58 182 133 14 142 17	1772171543224	6	1	17598487593 252523	527 117 122 123 137 14	17 16 23 30 2	178999 17323 1732 1732	3699476598 173233321	&M&HMH5HM	1 1 2	11184032203 1112122221	49.53380 447.735.88 37.55.8860 344.776 44.776	1 11 9 12 11 6 8	5,963 4,500 5,941 5,940 4,135 5,550
	3456789018 33888889018	942 838 359 389 399 83	8 13 18 17 112 15 9	8117279208 11288	3 1	1 3	89 29 26 35 37 30 27 78	20046400279	25 10 20	949459817790 80	836359 3359 33797 33797	3312 21 19	1 1 2 1 2	8145 116209 1100 1100 1100	4112 4971 3793 4187 3130 4121 30250 4914	25 4 12 10 7 9 4 4	7.600 4.375 4.100 6.285 6.033 6.135 6.885
	345 335 335 335 335 3442	68 24 37 40 24 32 30 27 22 84	14 10 13 10 6 11 10 11 7	533 234 330 183 186 111 70	1 1 4	1 3 1	673 370 404 332 330 2722 84	25 27 27 17 65 38	5 2 2 7 1 2 4 3 3 1	6370499697 4499697	663 370 40 229 222 77	5122 2 2 2 1 8	2 2	50 12 23 10 12 17 115 116	39.60 51.50 34.08 35.80 35.57 40.35 42.80 34.58	8573458442	5.500 5.700 6.642 5.333 6.500 5.700 5.750 4.625
	43 445 45 46 47 48 49	63 51 55 55 53 35 4	16 129 15 24 17 19	46 189 39 67 15 3	2	1 1 1	63 31 554 90 33 53	24 22 22 58 10 19	1 3 8 19 46 6	62 29 58 51 91 35 4	628 588 554 933 4	1 1 3 4 8 2 1	1 4 3	45 197 37 614 35	4 0.62 3 3.31 4 5.77 3 9.87 3 9.66 4 7.64 4 8.5 1	7 5 19 9 15 9	4.885 5.540 5.542 4.177 4.893 5.500 5.863
40	123345 678 111	661 1083 238 289 289 243 74	583 228 189 539 13	64841574031 1123361	1	1 3	457 40733889 107328897333	19 52 11 7 2 3 18	10 130 11 7 2	651 1077 3336 193 26 193 48 74	099 1062 268 268 242 74	1.3	8 1.0 4 3	53801463029 112235	51.32 40.36 37.50 34.33 34.64 44.68 27.84 48.05 471.2	8 105 11 16 8	7.037 6.550 6.600 5.916 8.875
	12 13 14 15 16 17 18 20 21	450 450 554 556 430 438 438 438	7 4 8 11 15 13 11 6 7	364679 4479 1860336	1 1 1	4	40005530088 47005530088	14 29 22 13 12 13 13 9	2	445 544 584 199 418 83	63 19 9 40 38	1	8	42 45 47 18 7 29	4 3.0 7 4 6.7 2 4 3.9 5 4 2.8 6 4 3.7 8 4 6.6 6 4 3.0 0 4 3.8 6 4 9.6 3 4 0.4 0	4 1 2	8.375 7.400 9.566 17.333
	22 23 24 25 26 27 28	38 36 36 5 38 96 3	6 11 15 4 14 8 4	3 2 2 5 2 0 1 2 3 8 5 5 7		1 2	3 6 8 6	11 7 52 12	4 1	36 35 35 373 61	38 33 34 57 86 61	1 1		25 18 21 77	61.16 48.24 49.33 46.23 44.23 47.05	6 6 3	9.600 8.250 10.500 10.422
41	12345 679 111	8448967799	21 14 16 21 23 23 3 90 43	09854422795 133133	1 2 1	1 1 1 1 1	81 55 68 52 66	25 8 7 19 5	3311 37525	813 4 6 6 7 5 5 6 6 7 5 5 6 8 9 9 8 7 8	5 4 5 6 6 7 5 5 6 5	6 6 1	2 2 6 5 1 9 3 0 2 3 3 3 3 3 3 3 3 3 3 3 3 3 3 3 3 3	587 355 461 315 315 346	39.0.37 35.6.6 35.6.7 1 35.6.7 1 35.7.9 35.7.5 35.7.5 35.7.5	3 8 16 16 14 16	6.333 7.5.200 6.1235 6.093 6.531 5.531 5.893 4.981
	123 1156 1156 1190 221	8 4 4 4 7 5 5 3 8 2 4 3 9 3 9	36 15 5 18 16	47 69 41 47 22 33		1	73 80	26 16 8 29 11	14 5 1 14 9 14 10 8	8 3 8 4 4 6 6 5 3 8 5 2 3 9	7 9 8 1 4 5 6 4 3 8 5 8 3 9		3 4 2 3 1 1 1 1 1	4 4 6 4 3 9 4 4 2 1 3 3	4 0.1 5 4 0.7 6 4 4.4 1 4 5.5 9 3 6.0 9 3 4.6 4	20 4 3 4 8 15 12 6	4,905 4,750 4,833 5,625 7,533 5,791 6,833

For renter - occupied dwelling units and vacant nonseasonal not dilapidated units for rent.
For owner - occupied dwelling units and vacant nonseasonal not dilapidated units for sale only.

Table 3.—CHARACTERISTICS OF HOUSING FOR CENSUS TRACTS, BY BLOCKS: 1950—Con.

·		Al	ll dwelling ar	units by oc	cupancy		by co	velling ur ndition a ing facili	nd	Occ	upied dwe	lling uni	ts		et monthly rent ¹		ne-dwelling- ructures
Census tract	Block	Total	Owner occupied	Renter occupied	Vacant non- seasonal not dilap., for rent or sale	and non-	Number reporting	No private bath or dilap.	No running water or dilap.	Total	Persons roor Number reporting		Occupied by non- white	Number reporting	Average monthly rent (dollars)	Number reporting	Average value (dollars)
41	8 2	88	9	19			28	15	15	28	28	6	1	18	4111	8	5.375
4 2	2 3 4 5	36 34 29	8 9 5	28 25 24			33 32 28	12 9 6	12 9 6	36 34 89	36 33 89	9	21 24 15	27 24 24	40.85 60.37 3816	5 4 3	7.400 7.750 4.833
	5 8 11 12 13 14	34 19 25 37 8 112	11 5 1 5	23 14 24 31 8		1 2	33 19 23 35 8	17 4 15 12	17 4 15 12	34 19 25 36 8 110	34 19 24 36 8	2 7	26 35 4 28	23 134 30 85	31.86 42.30 42.66 46.20 36.83 40.23	9 5 2	5.63°3 6.200 7.250
	16 17 19 20 21 22	86 54 12 14 49 70	37 31 7 1 2 3 11	47 34 7 11 11 40 59	8	1 6	77 58 14 10 13 41 65 46	14 12 98 23 19 9	1 2 8 1 4 2 2	845 1423 1433 702	83 65 14 12 13 43 68	54 3 1 2 1 6 2		46 32 7 9 10 36 53 46	49.62 47.62 33.57 34.55 46.15 41.96 41.65	20 20 6	4.37 5 5.82 5 4.33 3
	2 4 2 5 2 6	4 3 5 3 5 7	21 30 22	119 22 34	8	1 1	4 2 4 2 5 6	6 6 18	17	40 52 56	40 52 56	1 4	23 26 34	17 22 34	4 9.4 7 4 0.5 4 3 5.7 6	17 19 8	4,941 4,315 6,125
43	1 2	9	1	8			9	8	æ	9	9	1		7	26.57		
	3 4 5 8 9	8 8 6 6 9 5 2 9 8	19 11 24 16	68 54 69 12 8	1 2 1	1	87 64 95 29	7 1 6 2	3 3 3	87 65 93 28	87 65 93 88	4 1 2 4 3 1 3	1 1 4	68 54 69 13	43.11 42.25 40.53 89.46 21.57	8 2 8 4	5.837 4.287 7.125
	10 11 12	27 5 4	14 14	1 1 3 3 9		1	2 7 5 4	1 16 8	1 7 5	27 53	.26 53	1 3 2	1 8	1 3 3 7	47.23 38.89	2 5 3	6.800 7.000
	134 115 116 118 1190 221 22	103 305 953 103 734 228 53 35 46	17 115 15 16 19 29 9 6	85903 85903 8550440 3094	1 4	1	1039 892 1022 183 335 335 339	25 27 27 81 18	1 8	103559423555555555555555555555555555555555	102 90 972 21 53 39 35 39	1 8 1 0 7 1 4 1 3	7 26 16 24	8997855 1855 186978	4 4.08 4 7.47 4 5.5 5 5 5.8 0 4 0.7 7 4 2.1 1 4 2.1 4 4 5.9 0	3234411343	7.833 5.033 7.125 8.666 9.250 6.666
	2345 22567 2267 2390 2390 132	44 653 337 87 58 106 40 57		28 50 178 271 281 394 343 27	4	3 , 1	40 649 351 47 102 400 31	2 11 6 26 62 5 5 3	9	44 633 337 84 51 102 40 54	43 62 327 845 98 40 53	1 2 3 5 1	1 3 7 7 6 20 24	24876589326 3637326	4 1.7 5 4 4.7 7 5 3.4 7 4 8.5 7 4 5.7 8 4 2.7 8 3 5.7 8 4 2.4 2 3 4.7 6	2 3	7.06 2 9.08 3 1.6.700 6.000 7.500 4.750
	33 34 35 36 37 38 39 40	21 29 27 69 64 93 8	69 89 15 123 3	14 19 194 49 85 7	2	1 1 4 1	186 266 676 846 9	37 15 24 1	6	20 28 27 63 64 92 8	20 28 27 59 59 91 8	1	17 8 6	13 17 19 42 44 77	3 9.61 4 2.76 3 7.52 4 2.9 7 4 4.4 0 3 6.8 1 2 8.2 5 3 9.3 3	1 65 56 3	6.666 7.100 8.300 10.000
51	1 4	65	li .	5 7			6 5	12	2	65	62		5	5 4	3 8.9 0		5,916
	5 7 8 9 10 11 13	199 477 72 57 65 5	10 14 22 14 26	33 47 41 36	23 11 1	1	19 39 47 68 54 62 5	11 8 13 24 41 29	116923931	4 19 39 47 69 55 62 5	39 47 67 55			1 3 2 9	47.50 56.23 38.24 42.09 41.10 43.26 39.80	1 6 5 10 9	6.550 5.460 5.050 5.166 4.750
	15 16 17 18 19 23	16 11 70 47	1 2 6 2 8 2 2 6	4 4 4 2 2 5 1 1 4	1		16 11 69 46 17	16	37 26 16	16 10 70 47 17	10 70 46 17		1 3 28 3 28 1 5 3 12	5 41 22 11	3 8.7 5 5 0.0 6 4 0.9 3 2 3 3 3 3 3 3 8 3 3 3 8	5 17 15	3,7777 3,200 5,747 5,533 3,466
	24 27 28 29	15 35 19 43	21 8 22	1 3 1 1 2 1	1		1 2 3 5 1 9 4 3	10	1	1 4 3 4 1 9 4 3	12 34 19	.]	1 1 2	8 14 11 20	3 3.8 7 3 6.1 4 3 4.5 4 4 2.2 5	21	4,40,4 3,83,2 3,92,6

¹For renter - occupied dwelling units and vacant nonseasonal not dilapidated units for rent.

²For owner - occupied dwelling units and vacant nonseasonal not dilapidated units for sale only.

Table 3.—CHARACTERISTICS OF HOUSING FOR CENSUS TRACTS, BY BLOCKS: 1950—Con.

		A	ll dwelling	units by oc	cupancy		by co	welling us indition s ing facili	nd	Oc	supied dwel	ling un	te	Contra	et monthly rent ¹		ne-dwelling- tructures
Census tract	Block	Total	Owner occupied	Renter occupied	Vacant non- seasonal not dilap., for rent or sale	Other vacant and non- resident	Number reporting	No private	No running water or dilap,	Total	Persons room Number reporting		Occupied by non- white	Number reporting	Average monthly rent (dollars)	Number reporting	Average value (dollam)
5.1	30 31 32	48 40 15	21 15 7	25 25 8	2		47 40 15	1	1	46 40 15	46 40 15	1 3	2	26 25 8	32.53 37.92 31.87	19 10 5	3.468 4.500 5.300
5 2	1 2 3 4 5	49 15 51 38 43	19 7 11 13 8	2 8 3 9 2 2 3 3	1	1 2 2	48 15 49 37 43	12 2 10 11 9	1	47 15 50 35 41 42	4 6 1 5 4 8 3 4 4 1	1 1 4	:	28 7 35 21 30	4 0.4 2 3 1.1 4 2 9.4 8 3 5.5 2 3 5.1 0	5 5 5 1	5,500 5,840 6,400
	8 9 10 11	42 22 63 12	2 4 1 0 3 2 7	18 12 29 5	1	1	42 22 63 12	8 8	1	42 22 61 12	4 2 2 3 6 1 1 3	1 2		1 6 1 2 3 0 5	4 0.3 1 5 4.3 3 4 5.5 3 4 3.8 0	20 8 23 6	7.250 5.750 6.413 5.416
	12 13 14 15	28 13 36 58	11 2 18 23	16 11 17 35		1	28 13 36 58	3 4 10 6	1 2 5 6	27 13 35 58	27 13 35 58	3		16 11 16 34	3 2 2 5 3 4 .6 3 3 7 .2 5 3 5 .6 4	7 15 12	6.285 7.100 5.333
	29 21 22 23	42 26 13 41 116	24 15 3 20 49	15 11 10 19 65	1 2	1	42 26 13 40 113	12 1 4 5	9 2 5	39 26 13 39 114	39 26 13 39 114	3	7 3	16 11 10 15 66	28.56 33.27 18.70 39.66 38.28	16 12 2 11 32	5,300 5,791 6,818 5,853
	24 25	93 68	43 26	49	2	1	91 65	9	5	92 66	9 2 6 5	3	8	4 7 3 9	2 6.7 4 3 4.7 9	23 12	6.013 6.733
53	1 2 3 4 5 6 7 8 9	27 91 104 90 78 97 59 76 27	15 39 57 46 38 38 36 33 34	129453 453 459 459 459 153 18	1 1	1 1 1	27 90 101 89 77 91 56 69 76	10 10 10 19 19 4 20 10 6	10 7 5 14 2 4 1	2782 8029 788 797 5687 27	2788 1011 89776 5672 27	172332 1144	36 179 125 100 12	19933860417	0444145867 244372433247 2913534233247 20135342333247	1133816785	6485 5485 6378 63787 6444 74568 7458
	112 113 115 115 117 1189	17 9 45 36 124 124 24	8 33 27 15 36 141	9658 181 390 120 130 130	1 1	4 1	179844355 7441234	4 3 5 5 8	4 3 2 2	1798 456 750 12324	17 98 45 36 74 120 32	1 2 43 1	993 8608	9648 1819093 12371	37.13.75 37.13.75 37.28.20 27.28.20 37.28.20 37.24.20 37.44.20	7 197 14 80	8.071 6,989 5,928 6,142 4,333 4,485
5 4	34 55 67 89 123 116	310 111 429 323 233 230	196647555202	12 14 5 25 12 18 17 18	1	1 1 2	331142 331142 339 319 329	2 1 6 5 7 5 11 3	1 657 283	35014 427317 427327 370	3014273170 4273270	1 3 1 1	3	10 13 4 25 11 18 17 18	25.0 25.0 25.0 25.0 25.0 25.0 25.0 25.0	132 14 9 10 7 8 5 2	6,708 6,708 6,875 4,874 5,400 5,475 4,91
	11231234567	240 47 188 45 45 45 64	1114121210 1010	11786892 7892 3313 43	1 1	1 3	1958535643 1444526	3 9 12 45 11 4 11 6 2 17	3 6 4 12 6 7.	29 425 425 443 435 435 435 435 435 435 435 435 43	239 45 124 443 455 523 6	2 1 1 5 1 1	8	1078088133610	453.60 53.890 83.4.85 83.7.6.87 53.98 83.7.6.87 53.98 83.7.6.87	7486325666	6.5018 6.375 6.376 6.366 5.500 6.55 6.566
	8890122433333333333333333333333333333333333	700 870 366 588 257 212	315692 127544	354 399 2230 2300 2172	1 2	1 1 2	630704355702 121	8 7 9 11 20 16 6 5 8 7	3 6 5 1 3 2 5 7	699 858 558 575 1212	62958445612 6285352121	1 2 5 4 2 3 4 2	1 2 40 19 7	344 3792 2280 116 11	31.93 32.04 32.00 26.22 34.46 36.75 29.63 30.63	165 2114 1913	5.006 7.500 7.501 7.21 5.22 6.03
	39 40 41 42 43 44	15 16 13 15 34 33	6 6 3 8 19 13	6 10 7 15 15	2 1 5	1	14 16 13 15 34 33	5 9 1 5	4 1 8	12 15 13 15 34 28	12 15 13 15 34 28	1 1		7 9 9 6 12 19	38.57 3611 34.22 34.83 3416 24.78	6 4 2 3 13 9	6.3333 5,500 6,000 7,384 5,611

¹For renter - occupied dwelling units and vacant nonseasonal not dilapidated units for rent.

*For owner - occupied dwelling units and vacant nonseasonal not dilapidated units for sale only.

Table 3.-CHARACTERISTICS OF HOUSING FOR CENSUS TRACTS, BY BLOCKS: 1950-Con.

			l dwelling			****	All dy by co	velling us ndition a ing facili	nits and		oupled dwe			Contra	et monthly	Value of o	ne-dwelling- tructures
Census tract	Block	Total	Owner occupied	Renter occupied	Vacant non- seasonal not dilap., for rent or sale	Other vacant and non- resident	Number	No private bath or dilap.	No running water or dilap.	Total	Persons room Number reporting		Occupied by non- white	Number reporting	Average monthly rent (dollars)	Number	Average value (dollars)
5 4	567890123 44445555	21 9922483 3322	5548 119611	1775 3102 1187 1	1	1	229922382	1 3 6 8 15 7	3 1 2 8 3 7	2299911482	22 9991 331482	3 3 1 1	13	1465012771	36.350 39.40 38.04 38.158 36.53 38.20 38.20	13234631	8.3 3 3 6.66 6 5.62 5 4.5 8 3 7.0 0 0
5 5	134 567 81 123	39 58 107 167 195 37 63 27	13 42 65 66 11 17 10	26 16 42 97 123 36 17 23	2 4 5	1 3	39 58 1067 195 37 257 2541	4 5458535 28535	2 1	39 58 1053 1689 34 637 41	3 9 8 10 5 3 9 4 1 1 8 3 6 5 4 1	2 3 5	1 2 17 3	2 160100 1222 1223 1235 123	3 7.4 4 3 0.9 3 3 7.6 1 2 7.9 8 2 7.8 6 3 7.8 6 3 7.8 6 3 8 3 8 3 8 3 8 3 8 3 8 3 8 3 8 3 8 3 8	8 34620 4622 14628	6.812 6.426 6.554 6.0275 6.0275 5.83 5.375
	14567 1167 1191 22234	3 3 7 3 6 2 3 5 5 6 7 4 8 8 4 0 2 2	12 29 14 166 33 14	2 17318 4218 407 477 266	1 1 2	1 1 2	3 8 8 8 7 3 5 3 3 4 7 9 8 3 8 8 3 8 8 8 9 8 9 8 9 8 9 8 9 8 9	2 14 17 11 80 31 14	1 4 1	3 8 2 2 5 2 5 5 7 8 8 8 0 2 0	3 5 8 8 7 5 8 8 6 7 8 8 6 9 8 8 8 8 9 8 9 8 9 8 9 8 9 8 9 8	1 1 6 4 4 1 1 3 3	1 6 3	1962 421 317 47 5166	24.23 24.90 24.90 22.88 26.39 26.39 26.37 29.37	2 17 10 27 18 23	5.500 5.050 6.000 5.571 5.361 6.100
	26 27 28 29 31	61 71 71 4 62	26 25 37 1 5	34 45 33 3 57		1 1 1	59 70 67 4 62	11 24 8	1 1 2	60 70 70 4 62	60 70 69 4 60	5 1 4	17 22 21 3	33 43 31 37	31.87 27.97 26.32 21.66 18.00	10 12 20	5.820 5.250 6.450
56	1 2 3 4 5 7 8 9 0 1 2	40564 5564 90 5186 1161	10 34 30 10 6 30 13 9 11	300 333 1330 2565	2	1 1 1	0913898 552 411661	4 1 8 2 1	2 1	40 643 533 50 18 15 16	4612390851560 11560	1 1 2 2		270122046551	31.55 38.86 36.85 36.85 36.35 30.16 39.00	2589 282699 100	3.875 7.700 8.277 7.922 5.613 4.641 5.000 4.555 4.430
	13 145 167 189 20	37 46 45 19 35 41 38	18 4 24 28 12 20 26 24	19 21 15 7 15 14	1 1	1 1 1	37 46 45 19 35 37 38	7 13 12 3 3 2 6	1 3	37 45 43 19 35 40 37	37 453 439 35 407	1 1 1 1 2 3	2 2	19 21 15 3 13 13	3 6,9 4 8 3,9 5 8 4,6 6 3 0,0 0 8 6,3 8 8 3,7 6 8 3,6 3	10 18 20 10 10 20 15	5,900 5,500 5,483 5,200 5,000 5,000 4,990 5,444
57	19123567812 227812	1 39 70 49 104 54 76 17 46	22	29 689 80 53 76 17 43	2 1	2	28 639 102 154 75 16 45	2 1	1.	29 649 1023 76 17 46	292 649 1003 755 174 45	1 5 7 6 6 1 1 1 1 1	3	28 647 813 75 173 21	2 5.00 2 4.92 2 5.00 2 6.76 2 6.40 2 5.00 3 3.80	12	7.025 7.855
	3455378 3378 441 4434	13 33 31 411 546 111 20 28	7 2 2 2 2 2 2 2 3 3 4 5 9 1 6	6 1 112 12 17 32 6 11	1	1 2 1	11 33 31 451 46 11 19 28	6 2 3	2 1 1	13 23 31 35 50 46 11 20 28	31 38 49 46 11		L	6 11 11 117 3 15 9	4 3.1 6 3 6.3 6 4 5.0 0 3 9.8 2 3 6.2 9 4 3.6 0 3 5.1 1 3 6.5 0	2 11 19 27 10 3	5.000 6.181 5.710 6.818 4.700 5.500 7.187
	467890123 4495555	23 12 34 407 27 13 26 88	29 10 8 5	6 7 1 3 1 1 1 6 5 4 1 3 2 3	1		23 12 34 400 26 13 26 87	5 3 1	2 1	23 12 34 40 26 13 9 26 85	3 4 3 3 2 6 1 3 9		l	667 121 116 4 3 123	5 0.0 0 3 6.5 7 3 4.7 5 4 3.5 4 3 0.9 0 3 5 3.5 0 4 0.0 8	20 20 6 4 5	7.3 6 6 5.31 8 6.08 5 5.7 5 0 5.60 0 6.5 7 6

For renter - occupied dwelling units and vacant nonseasonal not dilapidated units, for rent.
For owner - occupied dwelling units and vacant nonseasonal not dilapidated units, for sale only.

Table 3.—CHARACTERISTICS OF HOUSING FOR CENSUS TRACTS, BY BLOCKS: 1950—Con.

		Al	l dwelling	units by oc	cupancy		by co	relling ur ndition a ing facili	nd	Occ	upied dwel	ling uni	ts		t monthly		ne-dwelling- ructures
Census tract	Block	Total	Owner occupied	Renter occupied	Vacant non- seasonal not dilap., for rent or sale	Other vacant and non- resident	Number reporting	No private bath or dilap.	No running water or dilap.	Total	Persons roon Number reporting		Occupied by non- white	Number reporting	Average monthly rent (dollars)	Number reporting	Average value (dollars)
57	557 557 559 61	19 11 14 40 32 8	15 7 10 27 20 3	4 4 3 3 1 1 5 3	1	1	19 1140 140 183	2122		19 11 13 40 31 8	1903 1130 1401 183			3 4 4 1 1 1 1 5 3	41.75 28.05 376.27 43.00 24.00	12 5 7 21 11 2	5.625 5.500 6.357 6.500 8.000
	63 64 65	42 14 44	28 10 35	12 4 9		3	4 0 1 4 4 1	3	3	4 0 1 4 4 4	37 14 44			11 4 8	3 8.8 1 2 2.5 0 3 5.5 0	2 4 7 2 3	6.458 7.214 6.969
	667 70 71 72 73 74 75 76	93 1966 468 2338 47	7 30 36 36 190 23 33	2 9102914414	1	1	93965893887 489387	2 1 1		9 3 19 46 8 8 8 38 38 47	9 3 19 45 88 32 37 46	1		2 91 10 20 113 14	2 8.8 8 3 6.4 0 3 6.8 0 3 4.3 6 3 7.3 0 3 5.4 2	5584547585 5 11185	5.700 7.500 6.850 7.163 6.750 7.5883 6.555 6.360
	78 79 80 81 62 83	29 14 15 2 41 28	21 13 12 29 17	8 1 3 9 11	3		29 13 14 41 28	1 1	1	29 14 15 38 28	28 14 14 38 28			8 1 2 13	31.87 40.75 38.54	14 13 10 12	7,464 7,507 5,900 7,416 7,416
	85 86 87 88	6 5 4	3 4 2	1 2			6 5 4			5 4	6 5 4			11312	50.00	3 1	9,000
	89	31	24	7			31	1		31	31			4	3 2,50	17	6.988
58	1	1				,											
59	12345567890	429 575 651 725 1253 171	190 403 441 351 772 32	2840522 22122098	1 1 1 1 1	1 1	419 657 6651 731 1551	52 12 4 32 3 10 4	2 4 3 2 7 1	488 57 644 57251 1160	57 64 64 51 73 125	1 1 1 2 1 1 2 1	.]	21 23 23 23 12 46 83 7	3 6.7 6 4 6.0 5 4 6.0 5 4 0.1 3 4 8.3 6 4 0.0 6 3 6.7 4 3 6.4 8	34 39 32 34 41 58 57	5.423 6.907 6.976 6.875 7.1507 6.375 6.375 6.1194
	112 113 114 115 116 119 20	67 68 84 78 467 50 75 1036	34 50 411 533 337 22 17 485	32 18 41 27 130 27 55 310	1 2	1 1 2 1	64 68 84 78 49 650 71 1025	9 6 9 1 3 11 9	3 2 1 2 4 1	66 68 82 78 49 67 73 101	67 82 78 49 66 49 73	1 2 2 2 2 2 2 2 2 2 2 2 2 2 2 2 2 2 2 2	3 4 5	1893508630 2508630	3 6.7 7 4 1.5 0 4 1.6 1 3 5.8 2 3 4.0 6 3 2.9 0 4 1.1 4 4 4.1 6 3 4.8 6 3 4.6 0	36 28 41 27 26 9 11	8.9.9423 6.7.773 6.3.9.70 6.8.9.60 6.8.9.60 6.8.9.60 6.4.6
	21 23 24	22 78 29	7 46 16	14 31 13		1 1	2 2 7 7 2 8	4	4	21 77 29	77	(2		1 4 31 1 3	3 0.4 2 3 6.7 7 4 0.0 7	32	6.700 6.781 6.909
60	1 2 3 4 5 6 7 8 9	4537 56760 1260 15517 4558	17 27 27 38 38 43 382 384 382 344	233971935823 83397193514			9926550 356850 16854557 557	1933386	1 2 2		52 66 124 58 81 51 46	1 1 2		22 339 84 19 38 133 230 24	4 5.8 0	16 13 32 33 30 31 17 21	
	11 12 13 14 15 16 17 18 19 20	655 557 667 960 1 1 5 5	41 49 33 39	25		3 4	57 64 58 65 65	1 3 3	'	664 555 667 106	61 63 56 65 65 67 68 10 48		2	27 26 13 19	4 0.0 1 3 5.4 1 3 7.4 1 3 7.7 3 3 5.3 1 4 4.3 0 3 9.9 4 3 2.0 0	28 19 36 38 18 31 31 31 4 31	7,975 6,488 6,488 6,525 7,987 7,637 6,636
	21 22 23 24	101 17 62 71	10		1		101 17 60 70	- 1	4	9 9 1 7 6 1 7 0	7 17	<u>'</u>	1	4 7 8 5 1 4 8	3 8.5 0	5 6	13.333

For renter - occupied dwelling units and vacant nonseasonal not dilapidated units for rent.

For owner - occupied dwelling units and vacant nonseasonal not dilapidated units for sale only.

Table 3.—CHARACTERISTICS OF HOUSING FOR CENSUS TRACTS, BY BLOCKS: 1950-Con.

		A.	ll dwelling an	units by o	ccupancy		by co	velling un ndition s ing facili	nd	Occ	cupied dwe	lling un	ita	Contra	et monthly rent ¹	Value of o	ne-dwellin tructures
Census tract	Block	Total	Owner occupied	Renter occupied	Vacant non- seasonal not dilap., for rent or sale	and non-	Number reporting	No private bath or dilap,	No running water or dilap.	.Total	Persons room Number reporting		Occupied by non- white	Number reporting	Average monthly rent (dollars)	Number reporting	Average value (dollars)
60	2567 267 289 555 553 54	1442B962796	55583582853 33821453	3470500592 1123112	4 3 1	1 2	86639417966	3 1 2 4 1 6	.1	86634553345	8146088486513665	1 1 1		83550 2120 1130 1130 120 20 20 20 20 20 20 20 20 20 20 20 20 2	40171 396280 33321 43083 443083 41404	41 44 26 22 26 19 62 33 33	7.8.4 6.3.5 6.3.6 6.8.6 7.8.3 7.6.7
	35 36 37 38	79 73 70 46	5 0 3 8 5 0 3 3	28 35 20 13		1	79 72 69 46	12 6	3	78 73 70 46	77 71 69 46	1	1	28 33 17 13	39.82 43.60 40.64 37.00	39 29 43 27	7.48 5.86 7.66 6.38
61	1 2 3 6 7 8 9 10 11 12	195 228 128 448 57 330 190	5 16 44 24 24 23 34 31	14 44 84 20 33 10 149 20		3	1931 1244 6577 1891	5 13 7 3	1	195 228 128 448 557 33 187	185 228 128 448 557 187 61	1 2 2		1414 808910 231020 1420	41.71 38.75 43.77 49.83 41.48 40.93 39.24 38.10	21 16 22 14 10 10 10 10 10 10 10 10 10 10 10 10 10	8.3 4 7.9 5 6.9 5 6.9 5 6.9 5
	1455789012 212 222	961072 6607478 16641	42 41 46 57 47 30 18 11 37 41	500400 1305 1005 10570		1	95952748611 655	8 1 2 1	1	981 660 872 468 164 51	9810661687468601651	1 2	1	51122569540 2112221	4 21 5 4 23 8 4 100 4 3.8 2 3 7.3 6 4 4 18 4 0.3 0 4 11 2 4 19 0	800768816979	7,77 9,74 7,05 7,45 7,45 8,13 6,83
	234567899013	57857774518	307 376 338 332 336 337 337	2542551904 2542521552	1 1 1	1.	4731 855 7733 765	23 1 1 1 5 1 1 6 4	1	57857753765	51514 7814 575337 655	2 1		1650641815 2542521552	39.57 40.44 37.30 43.437 45.23 45.45 46.76	2137960385 2137960385	7.8° 6.0° 7.0° 7.1° 7.4° 7.4° 7.4° 7.6° 8.9° 7.1°
	33	77	18	56		3	76	3		74	74			54	50.40	1.3	7.4
62	1 2 3 4 5 6 7 8 9 10	8 9 4 4 7 7 5 9 5 7 8 1 9 2 2	19 38 45 44 31 36 48 44 34	69 129 135 14 29 15 18	2 1	1	88 54 74 74 48 48 78 81 49	1 3 2 1	3 1 2 1	884 775 40 771 849 22	884 775 48 77 849 21	2		61891529 31529 112317	4220 3937 3865 4138 4506 3975 3603 3777 3778 3228	14 29 32 33 27 28 37 26 12	8.0° 7.8° 8.2° 7.5° 7.1° 7.9° 6.1° 6.0°
	11 12 13	7 2 6 1 1 6	43 42 14	29 19 2			71 60 16	8	2 2	72 61 16	7.1 60 16	1		·27 19 2	3629 3405	37 31 14	7.2 7.4 6.0
63	1234567890 112	6798445920 100520 41	3 226 226 244 336 314 19	3 5 7 2 2 5 5 7 7 2 5 5 7 7 1 6 4	. 3	1 1 1	6 2 7 2 9 4 7 7 7 7 7 8 3 3 6 3 5 2 0 4 1	1 422	1	6 7 9 4 8 7 8 1 4 1 0 9 9 5 1 0 4 2	61 78 48 78 80 63 109 51 20	2 1 2 2 2 1	1	2 6 5 6 2 8 5 6 2 8 5 6 7 7 1 6 5 7 7 1 6 5 3 7 1 6 5 3 7 1 6 5 7 1 6	4 3.60 2 6.00 4 9.33 4 1.09 3 8.64 4 3.90 4 5.26 4 0.47 3 4.66 4 3.60	2 7 2 1 4 8 9 5 1 9 2 1 4 0 1 0	6.7 6.8 6.9 7.1 8.1 8.0 6.9
	13	7 2	6	1			7			7	7	,		1		6	5.3
64	1 2 3 4 5	29 15 21 61 51	12 3 10 29 29	17 12 9 32 21		2 1	27 15 16 53 40	15 12 35 32	2 15 11 32 30	29 15 19 61 50	29 14 19 61 49	1 2 3 5	2	13 5 9 31 20	2 3.4 6 2 6.2 0 2 7.2 2 3 3.5 8 2 7.5 0	5 2 8 9 17	4,0 4,3 5,0 3,6

For renter - occupied dwelling units and vacant nonseasonal not dilapidated units for rent.
For owner - occupied dwelling units and vacant nonseasonal not dilapidated units for sale only.

Table 3.—CHARACTERISTICS OF HOUSING FOR CENSUS TRACTS, BY BLOCKS: 1950—Con.

		Al		units.by oc d tenure	cupancy	-	by cor	elling ur dition a	nd	Occ	upied dwel	ling uni	ts		et monthly ent ¹		no-dwelling- ructures
Census tract	Block	Total	Owner occupied	Renter occupied	Vacant non- seasonal not dilap., for rent or sale	Other vacant and non- resident	Number	No private bath or dilap.	No running water or dilap.	Total	Persons room Number reporting		Occupied by non- white	Number reporting	Average monthly rent (dollars)	Number reporting	Averago value (dollars)
6.4	6 7 8 9	1 4 3 2 4 8 8	21 30 4	8 11 16 4	2		14 31 47 8	1 1 2 3 5 2	11 19 5 2	14 32 46 8	1326 4368	1		6 9 16 4	20.83 22.88 38.62 41.25	5 14 18 1	3.660 3.500 5.477
65	3 4 5 6 7 9 10 11	28 21 116 54 14 18 54	115407511 207511	16 50 34 13 33	1 1	1	270 205 1194 117 1543	6 1 3 4 8 8 1 1 2 1 2	116	280 154 154 154 154	25 20 113 514 17 53 63	1 1 1 2		1 4 3 60 3 3 1 3 3 2 3 3	23.78 31.60 26.30 20.00 30.00 30.00 30.00 30.00 30.00 30.00	53672106	8.600 6.000 4.980 6.857 5.250 5.531
	12 13 14 15	126 126 111 55	82 70 65 89	4 0 5 5 4 4 2 6	1	1.	109 45	2 25 11 1	21	125 109 55	55 125 109 48	1 1	8	38 52 43 83	30.57 31.98 33.11 34.08	48 47 15	6,075 5,645 5,763 8,066
66	1 2 4 9 1 1 1 1 2 1 3 1 1 4 1 1 1 1 1 1 1 1 1 1 1 1 1 1 1	27627700866111	58 18 564 331 451 4114	16833 2033 2333 2349	1113	1.	2376 26738 3780 4686 113	1363 263 2410 11333	1223 893	22 663 76 87 40 615 13	2653766085386085153	923	4	1575 10283 358348	41.86 39.88 25.88 25.26 41.26 36.39 36.39 44.00	54 4217303	5.600 6.375 3.375 7.842 4.522 4.523 3.950 5.833
	17 18 19 21 22 23 24 25 27	224314413254411073	70 172 292 200 406 46	2112274669	2 3 6	2 112	933 233 441 1109 123	7 5 2 15 8 14 16 16 31	33 131 31 361	28 23 23 51 44 57 608 200 141	883514778C00 28254456000 1821	1 1 2 2 3 3 3 3 3 3 3 3 3 3 3 3 3 3 3 3	1	24 35 42 67	37.4.26 73.5.5.29 73.68.8.9.2 73.6.2.9 73.1.11 47.5.2.9	9 6 13 14 12 14 12 24 13	5.000 4.166 5.576 6.875 5.285 4.708 9.470 5.907 6.246
	38 39 30 31 32 33	32 87 129 82 43 36	17 48 54 39 14 21	15 39 72 42 29 15	1.	2	32 87 127 81 43 36	6 9 36 17 5	15	32 87 126 81 43 36	32 87 124 79 43 36	2 1		15 38 72 41 27 14	3 6.0 0 4 3.2 3 4 2.3 8 3 7.5 6 4 0.5 9 4 1.3 5	29 28 22 7	5.1 4 8 6.58 9 6.1 8 9 5.9 3 1 6.8 5 7 6.2 6
67	12356789 111	944 2822 5822 2113 1137 96	106 206 206 559 377 1193 29	388 3455 2074 1063 1063 66	1 3 1 6 1	3 1 3	9446577611968 26111968 26111968	761774772442808130	1 3 18 4 5 4	5 5 8 1 2 6 6 1 1 1 1 1 9 1 2 5 7 6	81 264 110 119 122		1 2 2 2 2 2 2 2 2 2 2 2 2 2 2 2 2 2 2 2	388 183444 2071 10073 10735 562	51.44 37.94 34.56 43.35 43.35 50.36 44.70	2 8 2 1 2 9 2 0 6 6 6 6 1 1	6.468 8.198 8.985 10.583 13.45 13.45
	111567890 11100	68 187 201 619 182 144 68	123 433 623 226 100 94	56 143 137 367 166 111 48 52	1 2 2 3 2		66	2765 425 426	7 8 1 16	199 59 59 182 141	185 194 59 59 178 138	1	1 5 1 4 6 2 8 5	129	36.70 47.4 41.4 54.2 44.1 47.5 48.5 45.7	1 21 35 7 13 5 10 5 16 4 5	6.74 7.20 8.40 6.70 7.59 7.36
68	12345567890	66 169 120 124 111 681 8101 925	4 4	113 62 81 82 51 35 47	1		66 161 116 121 11 66 98	27 26 25 1 14 6	3 5 5	8·3 91	1 1 1 1 1 1 1 1 1 1 1 1 1 1 1 1 1 1 1	5	1521	24 1169 808 844 494 453	4 3.1 4 1.6 3 8.8 3 6.8 4 3 8.4 3 3.6 4 3 3.6	5 34 1 34 2 18 7 18 8 32 4 29 7 26	6.77 7.41 7.27 6.76 6.09 7.08 8.99
	112 123 144 15 16	79 603 114 98 74 92	2 4 4 2 5 0 3 4	3 2 3 7 7 2 4 7	1	1	58 60 114	1 C 1 C 1 S	5	50 51	59 60 1 11 7 9	9 1 7 2	2 2 2 3	1 36 326 36 71 45 38	3 6.5 3 9.6 3 6.9 3 8.9 4 8.0	0 16 1 17 8 21 1 35 0 25	5.57 6.38 6.32 7.78 7.71

¹For renter - occupied dwelling units and vacant nonseasonal not dilapidated units for rent.

*For owner - occupied dwelling units and vacant nonseasonal not dilapidated units for sale only.

DETROIT, MICH.

Table 3.—CHARACTERISTICS OF HOUSING FOR CENSUS TRACTS, BY BLOCKS: 1950—Con.

		A.	ll dwelling	units by or	cupancy		by co	velling u ndition a ing facili	nd .	Occ	upled dwe	lling un	its		et monthly rent ¹		ne-dwelling- tructures
Census tract	Block	Total	Owner occupied	Renter occupied	Vacant non- seasonal not dilap., for rent or sale	and non-	Number reporting	No private bath or dilap.	No running water or dilap.	Total	Persons roos Number reporting		Occupied by non- white	Number reporting	Average monthly rent (dollars)	Number reporting	Average value (dollara)
68	18 19 20 21	41 61 58 62	17 21 23 21	22 40 35 37	2	2	4 0 5 9 5 7 5 8	3 9 5 16	2 2 7	39 61 58 58	39 60 57 58	4 3	1	2 2 3 8 3 3 3 7	37.95 41.78 4230 38.91	8 13 16 8	7,250 7,500 6,906 7,437
.69	123456789910	58897 5597 558655 5542	221 317 236 326 240	366892355912 25592233	1 1 2 1 1		555564653332	1 26883134	5 7 1 4	8796717555 5555655544	5796604512 5553656544	1	1	56801478880 5588485815	37.446 37.4460 37.4460 43.554 43.51460 43.51460 444.5	112112111111111111111111111111111111111	57025 67225 69246 692466 6924663 66255 675 675
	11345678901	7 5 1 5 5 0 1 5 5 0 6 1 5 5 8 5 7 4 8 7	19 17 12 15 11 15 12 27 29	5446 446 446 421 220 28	1	3 1 1	71039 574 3347 347 56	9 12 19 7 9 4 12 7	9 5 1 5	761507557574757	76549 5557 3347 56	3 6 2 3 1 1	1	553 456 412 412 2110 826	36.85 36.30 51.75 43.12 36.88 342.96 44.76 39.95 43.23	8 10 27 26 11 16 20	7.625 6.100 8.142 7.916 6.481 6.250 7.612 6.815
	2 2 2 3 2 4	4 9 4 8 4 5	28 26 28	17 15 17	3	а	4 7 4 2 4 4	7 1 6	1 1 4	4 5 4 1 4 5	44 41 43	1		17 16 16	4 4.4 7 3 4.4 3 3 4.7 5	19 22 23	6,736 7,113 7,108
70	1234567890	664332278662 673478634	1640978379 223223379	3881 3883445 18592	2 2 1	1	686589176551 68656346534	2 2 1 2 6	1	684 681 661 7366 636 631	634 682 600 722 457 635	1 1 1		329 400 300 444 177 3 9	39.96 4428 4312 38336 5150 4229 38777 4470	0372022194	0922 82522 972825 977641084 7764481 7765
	112 113 115 115 117 119 20	3424138660 8654660 15	29 49 5 3 5 0 9 2 22 5 2 5 2 2 2 2 2 2 2 2 2 2 2 2 2 2	11252222477 1052222262	1 3 1	1 5 1	34459416620 55546620 155	4 8 7 14 9 9 4 60 13	1 1 3 56 2	3744629 76115484469	37 44 60 79 600 54 44 106	1 1 1 1 1		1124688655328 1123422223242	3240 5300 4076 4222 4282 41.96 3724 4800 4410	122556877774	7,436 7,0860 8,053 7,011 7,017 6,1,766 6,428
	21 22 23 24	41 123 60 97	20 14 29 32	18 107 31 63	3 2 1	1.	41 115 55 93	9 6 3 9	5 1	38 121 60 95	37 119 56 93	1		21 107 29 59	43.28 43.70 40.37 43.22	13 15	5.1 5 3 7.9 2 3 7.3 0 0 8.3 7 6
71	1 2 3 4 5 6 7 8 9	9530 9530 9721 118539 5590	439 234 234 779 2351 46	522553 5721 68774 444	1.	2 1	96795999880 10559	12 11 12 22 11 1	1 1 1 1 1	95 61 79 972 1189 638 90			1	5113 535 535 691 6274 6274	3 6.8 0 4 6.9 0 4 3.1 8 3 9.5 0 3 7.8 5 4 0.9 6 4 4.1 1 3 4.6 8	15 11 10 66 60 5	7.640 8.433 12.181 9.7387 7.608 13.830 7.3386 7,386
	11 12 13 14 15	8 2 6 4 5 5 6 4 8 2	51 35 31 27 29	3.5	3	1	8 0 2 5 5 5 6 8 8	4 4 3 3	1 2	8 2 6 3 6 3 5 6 6 4 8 2	63 61 56		1 1 1 1	31622 328 328 350	3 8,4 5 3 6,9 2 3 9,2 6 4 5.1 7 3 4.7 6 4 6.8 2	29 21 14 17	6,611 8,310 8,557 7,692 6,200 12,527
72	345690112 112134	28 59 46 39 30 743 64 77 62	18 22 30 29 32	18 8 47 14 31 46	2		25 66 35 07 42 46 47 76 0	3 2 5 3 1 3	1 5 2 1	77 43 63 77	5 9 4 6 6 3 6 3 0 7 7 4 3 6 1 7 7 7		1 2	11 26 22 17 45 14 46	3 8.0 3 3 7.4 5 4 2.4 1 5 1.3 7 3 3.4 6 3 8.9 2	25 14 14 13 15 22 19	6.318 6.586 5.964 7.115 7.400 6.613 6.447 7.277

For renter - occupied dwelling units and vacant nonseasonal not dilapidated units, for rent.
For owner - occupied dwelling units and vacant nonseasonal not dilapidated units, for sale only.

Table 3.—CHARACTERISTICS OF HOUSING FOR CENSUS TRACTS, BY BLOCKS: 1950—Con.

		All dwelling units by occupancy					_	welling u		CENSU	2 IKA	C12'	DI BI				
		A		units by o	cupancy	· .	by co	ndition a	ınd	Occ	cupied dwe	lling un	ts		et monthly rent ¹	Value of c unit s	ne-dwelling - tructures
Census tract	Block	Total	Owner occupied	Renter occupied	Vacant non- seasonal not dilap., for rent or sale	Other vacant and non- resident	Number reporting	No private bath or dilap.	No running water or dilap.	Total	Persons roor Number reporting		Occupied by non- white	Number reporting	Average monthly rent (dollars)	Number reporting	Average value (dollars)
73	234567890111	977735562555476556	46201 45344 4323 4323 4325 531	44032 21192 21233 3345	1 1 1	1	975535615356 476356 16	516	1	902 72 533 555 46 71 434 136	975555 55555 4764 1636	1 1 2 2		9900907507 4101107787	35.440 35.440 34.7.7445 449.686 340.075	34233687779 212121	72885 56885 570451 654662 74662 65465 8485 7485
	12 13	79 73	3 4 3 4	39 37	2	4 2	7 8 7 3	1.5 9	6 5	73 71	73 71	8		41 35	3 5.9 5 3 7.9 1	19 21	7.31 5 7.40 4
74	1 4 5 6 7 8 9 10 11 12	3925852 2149242622	12 11 36 39 173 155 40 18	11 8 5 54 11 10 21 14		1 1 1	3923834161 2149242622	883341 833	2 1 1	391438 4938435 4352 2652	3912835158 2149242622	1 3 1 1 1	1	115230901253	31.36 32.00 40.28 32.44 32.50 41.50 41.60 44.3	7 9 6 6 8 4 7 9 8 6 5 3	7.8566 6.450 6.450 5.629 6.877 5.836 6.836 6.836
	13	52	83	27		2	51	3	1	50	49	3		24	31.66	10	5,630
75	1234567891	13326 1326 1346 1348 13132	97370 2270 428 52515	44 88 11 16 35 26	2 1	1	133 131 451 461 930 12	1 3	1 1	13 111 13 45 14 19 10 11	131 111 351 451 491 31	12		3488163526	3 8 3 3 5 4 1 2 3 7 2 4 0 2 2 7 4 0 2 2 7 5 4 4 0 9 3 7 8 4 6 3 3	54527 1227 1471 471 5	7.1 0 0 8.25 0 8.61 3 8.51 3 7.70 5 6.19 5 7.01 7 6.91 4
	2345678901	288555514465 1333344628	303 223 232 239 4170	9 18 14 8 9 16 12 22 15	1	1 3	1388 1388 135 141 1665 25	5 3 2 3	3	1372351365 1373344622	2872341065 1333344622	1		9648952873 111111	4 0.812 4 12.92 4 12.95 4 4 4 3 4 6 5.94 4 12.95 4 11.30	3899720795	9.333 7.50638 6.7678 6.770 6.8530 6.8537 7.860
	@M45678901	32146515428 233322	157 1107 1172 222 226	193268972	1 1 1	1	34145515428	3 2 2		340 1465 1465 1334 1418	303 203 135 230 334 241 8	1		174268771	39.41 44.75 41.66 48.62 37.85 52.57	0429562115 111 11222	6.857 8.7578 7.8755 7.876 10.818 12.5445 11.5480
	55555555555555555555555555555555555555	1222520069 12455	12191525362 111111111111111111111111111111111111	3 1 14 37 29 40	1 1 7	•	10122529059 124559			1222 12452	101222529032 129032	1 2 1 5	7 10 12	3 1 14 37 29 42	5 0.0 0 2 8.2 1 2 7.1 5 2 8.2 4 2 7.0 2	100705883553 112353	8.10 0 108655 1087050 110400 9.2891 9.3300 7.700
	4456789012 4455555555555555555555555555555555555	5238560680 1	5 14	641 423 666 27 3 68 20	1 1 1 3		5228459580 123 2 1	B		64128 448 776 23 80 20	641284 4384 1676 20 20 20	120522221 12	7 14	68433160580 133 2 0	3083011355 3050311355 8988666689 88888888888888888888888888	4 14	8.000 8.242
76	12345	26986	5 17 18 24	1 2 2			6 19 28 26	2	2	6 19 28 26	21 6976	1		21 10 2	39.19 53.10	5 13 11 23	8.760 10.300 8.490 8.891

For renter - occupied dwelling units and vacant nonseasonal not dilapidated units for rent. For owner - occupied dwelling units and vacant nonseasonal not dilapidated units for sale only.

Table 3.—CHARACTERISTICS OF HOUSING FOR CENSUS TRACTS, BY BLOCKS: 1950—Con.

		ADIC 5	ll dwelling				All de	velling ui ndition a ing facili	nits nd		oupled dwe				et monthly rent ¹	Value of one-dwelling- unit structures	
Census tract	Block	Total	Owner occupied	Renter occupied	Vacant non- seasonal not dilap., for rent or sale	Other vacant and non- resident	Number reporting	No private bath or dilap.	No running water or dilap.	Total	Persons roon Number reporting	1.51 or more	Occupied by non- white	Number reporting	Average monthly rent (dollars)	Number reporting	Average value (dollars)
76	6 7 8 9	9 13 29 23	99 26 17 2	4 33 6 1			9 13 29 23	8		939335 23335	9 139 293 293 31			4336	3 5.7 5 5 0.0 0 4 8.0 0	9 6 24 12	12.777 12.833 8.916 7.583
	11 12 14 15 16	5 10 32 12 31	4 8 19 8 22	1 2 1 3 4 9			10 32 12 31	3		10 32 12 31	10 32 12 31			1 2 11 2 7	39.54 57.00	14 7 14 7 21	6.875 7.785 7.321 6.642 7.309
	17890123 201223 201223 201223	176 255 41 28 20 29 10 36	147 1188 223 1120 27	2972 1156919	1	1	1755 2755 410 180 180 190 190 190	1 2 1		12242112 3	16635 401 2179 299 36	1	1 1	296 1157 818	4 5.4 4 3 9.1 6 3 9.0 8 6 0.0 0 4 1.4 2 3 8.7 5 3 9.8 7	14 15 15 22 15 12 13 20	6.285 7.0466 6.8732 10.4416 11.2515 9.000 8.630
	228901233456 23333333333	306 227 325 135 18 113	2031 231 231 263 797	7369483125	1	1 2	30672 3155 135 131 113	1 3 1 2 2	1 1 1	22231316812 112	226614468131468113		3 3 6	7368473126	4 8.5 7 4 5.3 3 4 0.0 0 4 8.2 5 3 5.5 0 4 2.5 7 4 0.0 0	120 120 181 190 117 75	8.958 9.295 9.1727 8.1665 7.4542 7.057 5.34
	37890123 44124 4456	11633 1233 1240 3547	1152267 11701339	1 1 5 7 10 11 2 8	2		16837899047	10 16 9 33 10		165174024755	1531749047 2331733353	3 1 4 2 4 8	31	1 1 5 6 9 11 18 8	5 0.6 0 3 7.1 6 4 0.4 4 3 7.4 5 4 2.8 8 4 8.6 2	1426621474	7.145 8.408 9.0511 7.508 6.642 7.764 8.112
	47 48 49 50 51 53	46 33 39 23 20 32 21	33 32 37 23 20 24 16	1 3 1 2 7 5		1	452 339 220 230 200 200	16		46 339 230 231 21	46 32 39 20 20 31	51 12 2 63	19	1 2 1 8 7 4	4 3.0 8 3 7.0 0 4 8.2 5	24 31 36 22 20 17	8,000 8,587 8,588 8,340 8,625 8,382 8,345
101	23 45 67 9 111 12	59558537489 201251225555555555555555555555555555555	243 150 124 118 118 118 118 118	33 149 8 129 5 6 29 126	1 2	1 1 1	58177536289	1 2 1 3 2 1 7 1 3 6 3	1 1	57748 2123748 51228 5288	5746427388 12251228	1		312781195526 1295526	22.43 28.00 57.71 33.12 28.72 28.17 32.00 23.80 25.91 30.61	7 7 8 3 7 11 10 11 18	6.642 6.357 5.562 13.333 7.214 6.772 5.760 5.760 5.762 6.172
	1156789012 112222	3635370996 775370996	1235452633 21143	1969 3497 1539 451 1553	1 1 1 1	5 1 1	3875870996 77573895	30 25 19 24 15 7 25 17	7 5 14 12 1 2 1	38775732986 77573295	3867550986 7573895	3 3 3 3 3 3 3 3 3 3 3 3 3 3 3 3 3 3 3 3	5	15344518231 1531152	2 6.521 2 6.539 2 4.539 2 5.597 2 3.797 2 3.797 2 9.771	96331189865	6,177 4,083 5,338 5,500 5,750 5,007 6,937 4,646
	23 24 25	19 41 31	9° 22 10	1 0 1 5 1 1	4		19 41 21	1		19 37 21	19 37 21	1		10 18 11	25.70 30.72 27.36	9	5.1 6 6 4.6 4 2
102	1 2 3 4 5 6	60 86 30 47 33 27	25 51 19 18 17	34 34 11 26 15	1 3 1 1	1	58 86 30 47 31 27	10 10 20 8 7 4	8	550 850 4386	30		1	31 32 11 20 15 15	2 6.5 8 3 8.8 1 2 7.0 0 2 6.8 9 2 2.1 3 2 2.0 0	3 4 1 0 9 1 2	5,938 7,520 6,950 5,244 4,625 5,900
103	. 1 8 3 4	20 55 27 45	8 34 19 23	1 2 2 2 0 8 2 2		1	20 53 27 45	1 1 1 4	i	20 54 27 45	5 3 27		3	12 19 8 20	3 4.5 0 3 5.5 7 3 9.3 7 3 0.6 5	22	8.250 7.068 8.000 7.600

For renter - occupied dwelling units and vacant nonseasonal not dilapidated units, for rent.
For owner - occupied dwelling units and vacant nonseasonal not dilapidated units, for sale only.

Table 3.—CHARACTERISTICS OF HOUSIN€ FOR CENSUS TRACTS, BY BLOCKS: 1950—Con.

			l dwelling	units by oc			All dy	velling un ndition a ing facili	nits nd		upied dwel			Contra	ct monthly rent ¹		ne-dwelling- tructures
Census tract	Block	Total	Owner occupied	Renter occupied	Vacant non- seasonal not dilap., for rent or sale	Other vacant and non- resident	Number reporting	No private bath or dilap.	No running water or dilap.	Total	Persons roon Number reporting		Occupied by non- white	Number reporting	Average monthly rent (dollars)	Number reporting	Average value (dollars)
103	567890112311	899220151 10785154	1125354431	136 170 539 3360 309	1	1 12	8928983854 2149677662	3385817491	1 1 1	899 14089 1677 7764	289 418 967 775 775 24	1 2 1		1 143048809	94002 9.5.8.2.4 9.5.3.7.6.7.6.7.6.7.6.7.6.7.6.7.6.7.6.7.6.7	1 8 9 6 4 7 4 5 9 3 1 1 2 2 2 5 3	67888000 880006 878435 878435 578435 5786435 5786435 5786435
	156 178 199 201 223 234	4892 453655777 155777	8478549451 888886888	20 147 211 59 24 131 25		122 22 11	48 38 41 51 36 124 55 47	4116495426	1 1 2 1	488049633 449633 1553466	480 430 436 137 45 45 45	1 1 1 1 1		20 127 117 110 123 113 113	29.45 38.66 34.94 29.10 31.60 31.60 34.92 35.61	15112698599	5.837 7.818 6.393 6.093 6.090 4.7728 5.794
	25 26 27	5 2 3 6 3 2	32 15 18	19 21 14	1		5 8 3 5 3 8	1 4 1 5 3	6	51 3.6 3.8	51 36 31	1	1	17 20 14	26.29 24.05 31.50	19 6 13	4.531 4.166 4.500
104	123 45 67 89 10	8913 8913 8913 8913 8913 8983	5531722021 853182021 8548	3592978675 221		1	9139958860 8962332764	334252 1183	1 2 2 1 7	813 8913 8914 39 4139 8788 43	8139098783 439643987643	1 2 3		358 31197 1197 2856 14	27.77 40.51 35.71 35.89 3811 45.37 29.42 27.85	13 12 12 13 13 17	6.308 6.726 6.300 7.583 8.2649 6.929 5.500
	11 12 13 14 15 16 17	3676444596	22 46 38 25 28 54 2	14 138 189 189 4	8	2	35 75 66 44 49 92 82	1 2 2 2 9	10 16	36 77 66 44 54 91 84	365 755 44 50 8	3 3 3	3	14 29 28 19 21 41 41	31.21 34.63 23.57	20 21 11 17 20	6.1 0 8 5.2 0 0 5.3 2 3 6.5 7 2 5.7 6 4 5.9 2 5 5.6 4 3
105	12345678011	6822953591 2443446320 22	178 25 19 35 29 329 20 1742	9852044507 111113155	3	22142		2667 155 1530	3 7 1 24	26 46 40 31 45 43 63 35 284 199	283		1 1 6 2 1 8	97715 119 134 147	32.05 88.80 43.54 39.44 40.73 376.76 35.06	19 15 25 10 14 146	9,200 9,050 6,607 5,603 5,881
	12 14 15 16 17 18 120 21 22	2407 243 499 612 246 17	151 155 158 33 36 36 36	8 8 7 5 6 4 2 5 1 6 3 1	1.15	1222	13	9 3 8 9 3 6 1	3 5 8 2 6	2 3 9 5 2 2 3 4 9 7 8 6 1 4 5 2 2 3 5 2 3 5 2 5 2 5 2 5 2 5 2 5 2 5	5 22 13 49 77	ŀ	5 1 2 2 3 1 2 3	1 16 38 25 15	37.8 5 81.66 32.00 33.00 33.00 48.3	5 9 5 5 7 8 8 8 2 9 4 1 8	9,500 11,277 9,000 5,772
	83	8 4	4 4	39		1	8.8	10		8.3	83		2 13	5 33		.	
106	123455678910	5333460 440 811485 858	421640 2240 4240 4244 5350	21	2	31 22 22	43 43 38 79 91 79	3 4 2 1 2 1 2 2	2 2	30 37 43 38 81 90	29 37 43 38 79 89 83		1 2 2	1 197 322 213 1	7 41.9 7 33.8 7 47.0 8 43.8 3 39.4 3 37.4	8 26 1 35 7 56 2 41 0 21	
	112345567111222	78 94 14 21 24 24 44 5	· ((1 0 1 4		2	7 8 9 4 1 4 2 1 2 4 4 4 5	2	5	21 22	89 14 21 24		1	5	3 8.4 3 6.0 3 5 0.0 3 5.7 3 3.2 1 3 0.0 4 8.3	3 3 3 5 5 5 2 5 5 2 5 5 5 5 5 5 5 5 5 5	1

'For renter - occupied dwelling units and vacant nonseasonal not dilapidated units for rent.

*For owner - occupied dwelling units and vacant nonseasonal not dilapidated units for sale only.

Table 3.-CHARACTERISTICS OF HOUSING FOR CENSUS TRACTS, BY BLOCKS: 1950-Con.

		Al	All dwelling units by condition and plumbing facilities			Occ	upied dwel	lling uni	ts		et monthly	Value ³ of one-dwelling- unit structures					
Census	Block			·····	Vacant non-	Other	prunio	No.	No		Persons				Average		
tract		Total	Owner occupied	Renter occupied	seasonal not dilap., for rent or sale	vacant and non- resident	Number reporting	private bath or dilap.	running water or dilap.	Total	Number reporting	1.51 or more	Occupied by non- white	Number reporting	monthly rent (dollars)	Number reporting	Average value (dollars)
105	345678990 3333333	10 12 14 26 27 21 47 46	1 8 10 15 14 15 19 27	9 4 11 13 6 28 19		-	102 124 227 207 46	8 8		10 12 146 27 21 47 46	10 12 14 26 27 21 47 46	1 1 3	- 6	9 4 4 9 13 6 87 19	4 0.1 1 4 0.0 0 3 3.0 0 3 5.7 6 8 0.5 0 4 3.5 8	1 4 7 10 4 12 10 12	8.250 6.085 5.530 6.250 8.000 6.858 9.588
107	1 2 3 4 5 6 7 8 9	50 51 70 46 36 61 731 61	3756 453 443 442 442 41	13 14 24 3 15 3 23 23	1	1 1	5 9 9 6 6 6 5 6 6 7 3 6 4 6 6 6 6 6 6 6 6 6 6 6 6 6 6 6 6 6	6 3	2	599 7455 4351 7364	59 66 46 35 61 731 63	1		120 20 27 149 120 20 20 20 20 20 20 20 20 20 20 20 20 2	4 21 5 3 25 0 3 8 8 0 3 6 3 3 3 8 8 5 4 6 2 4 4 6 5 4	9809955365 8855888	6,950 6,991 6,991 6,943 6,443 6,442 8,55 6
	11 12 13 14 15 16 17 18 19 20	63 341 34 36 26 26 26 44 42 62	38 27 265 287 111 298 41	257 1599 511 1154 21		3	6349 3346 221 4401	1 1 1 1 2	1 1 1 1	6341 441 3363 2244 442 6	6341 4414 3363 8838 4481	а	1	2 4 2 9 9 5 1 1 1 1 1 1 1 1 1 1 1 1 1 1 1 1 1	3 6.3 8 4 9.5 6 3 6.3 3 3 8.3 8 4 8.0 8 4 7.0 6 3 7.1 6	22181377217	7.660 6.877 6.500 7.447 7.5923 12.425 6.877
	21 23 23 25	76 48 37 52 40	4 4 2 8 2 4 2 9 2 6	32 20 13 23 14			76 48 37 52 39	1 3 5 2 1	5 2	76 48 37 52 40	76 48 35 52 40	1	3 1 3	30 17 13 22 8	3620 4094 4146 3413 4437	28 19 17 19 15	6.760 6.552 6.735 7.868 7.533
108	23456789011	7 1 27 48 66 51 52 44 58 7	81166664909 231322339	455 3404 285 3741	2 2	1 1 1 1	7 6 8 4 4 7 3 9 3 4 7 7 0 7 7 0	19 84 55 21 43 17	1	71686604986552984570	667 667 667 667 6529 4667 70	1 2		8314475170 313522 124	7366010 155975582 23775582775 23775 23775 23775 23775	6226093035	6.0 8 3 6.5 8 3 6.5 25 5 5.9 9 2 5 7.3 6 9 7.1 6 0
	1116789012	56 89 8 41 38 94 78 50 26	26 37 11 21 27 28 23 17	28 4 27 19 0 57 0 3 8	,	1 1 1 4 1	5 4 8 9 8 4 0 8 9 4 7 8 7 8 7 8 7 8 7 8 7 8 7 8 7 8 7 8 7	1 2 14 13 4	1	56798407846785	5679840379078	1 1 1		24 427 19 19 54 49 28	30.04 30.50 35.71 41.10 37.86 34.46 36.08 36.81 59.37	12 13 5 27 4 6 11	6.708 9,333 7.400 7.000 7.750 6.116 7.454
	23 24 25 26 27	47 60 2 34 16	21 31 21 11	26 29 3 5			45 58 23 16	5 6 1	1.	47 60 24 16	46 59 23 15			25 26 3 5	38.52 39.03 26.66 31.00	14 18 6	7,933 9,607 6,777 7,750
109	1,23 4,56 7,8 9,10	134 233 177 241 763 514	1063 1396 1548 543839	38 10 8 10 20 11 11 18			134 237 1862 1862 1564	1 7 7 9 4	1 1 3 1	13 24 23 1.7 24 71 63 49 51	13 24 23 17 24 71 48 54	1 1	1	37 106 180 217 117 15	4 3,3 3 3 3,5 0 4 0,0 0 2 9,3 3 4 0,3 8 4 1,4 0 3 5,2 3 4 3,8 2 3 4,0 6	7175222434 3307	7,285 6,963 7,000 6,500 6,519 5,244 8,950 8,227
	11 12 13 14 15 16 17 18 19 20	38 45 36 174 744 63 714	334 3502 2502 444 441	8 12 9 22 21 15 18 25 13		332 11	3 8 4 5 3 3 1 4 2 4 7 4 4 6 5 3 1 5 4	2 3 3	1 1	3 8 4 5 3 3 1 4 4 4 7 3 6 1 6 2 7 5	33 14 42 73 61 62	1	1	1.4	3 4.7 54 3 8.5.7 12 3 8.9.8 4.9.5 3 8.9.5 7.1 3 8.5.5 7.1 3 5.0.7 5 3 3 3 3 3 3 3 3 3 3 3 3 3 3 3 3 3 3 3	11 3 7 45 36 35	8,000 7,468 6,954 10,028 7,188 7,198 9,3419 6,112
	21	46 45	28 30	1 8 1 5			4 5 4 5			4 6	4 6 4 5		L	17 15	3 0.8 B 3 6 1 3	13 19	7,653 6,394

¹For renter - occupied dwelling units and vacant nonseasonal not dilapidated units for rent.

²For owner - occupied dwelling units and vacant nonseasonal not dilapidated units for sale only.

Table 3.—CHARACTERISTICS OF HOUSING FOR CENSUS TRACTS, BY BLOCKS: 1950-Con.

		A	ll dwelling ar	units by o	ccupancy		All d by co plumb	welling un indition a bing facili	nits ind ities	Oc	cupied dwe	lling un	its	Contra	et monthly rent ¹	Value of one-dwelling- unit structures	
Census tract	Block	Total	Owner occupied	Renter occupied	Vacant non- seasonal not dilap., for rent or sale	Other vacant and non-resident	Number reporting	No private bath or dilap.	No running water or dilap.	Total	Persons roor Number reporting		Occupied by non- white	Number reporting	Average monthly rent (dollars)	Number reporting	Average value (dollars)
109	23 24 25 26	50 56 54	3 4 2 9 3 3	16 27 21	-		50 56 53	2 11	3	50 56 54	5 0 5 6 4 8			16 25 21	3 0.5 6 3 8.6 4 2 9.3 3	15 12 16	5,700 6,216 6,318
	27	12	7 3	4		4	127	1	3	8 7	8 7			1 4	3 8.0 0	5 1	9.160
110	1 2 3 4 6 7 8 9 10	8 1 1 5 2 2 4 4 4 5 5 5 7	3021 1147 1256 129	80 137 25 198 183 8	1	TO A COMPANY OF THE PARTY OF TH	8133662331557	821 22	1	80586844557 84513	80 70 186 23 43 43 156	1 1 1	5 1	78 126 25 176 26	4 4.2 8 3 9.0 7 3 4.5 0 3 3.1 6 2 5.6 0 3 3.1 7 3 6.9 3 4 7.1 6	18 6 9 15 16 28 24	7.1 2 2 5 4 6 6 3 3 3 5 4 6 6 6 .7 6 6 6 .0 9 6 6 .9 7 6 6 .4 5 0
	12 13 14	20 21	16 13	- 7	1		19 21	8	1	\$0 80	80	1		4 7	31.25 29.71	13	6.761 6.875
	15 16 17 18	5 2 4 1 2 6 3 0	41 36 20 14	1 0 5 6 6	1	1.	5 2 4 0 2 5 2 0	2	2	51 41 26 20	51 41 26 20	1		10 4 6 6	3 4.8 0 3 7.7 5 4 1.0 0 3 3.1 6	34 34 16 10	6.538 7.241 7.031 6.150
111	1 2 3 4 5 6 7 8 9	44 66 59 49 49 83 77 70	341 317 558 539 1538	103 866 160 444 244 32		2 2	4559345338777	1 3 10 8 1 1	1 3 10	444738335570	4 4 4 6 4 7 5 7 7 9 6 3 3 5 7 7 0	1 8 1 2 5 2	62	913594408 2213321 23333	3 5 . 8 . 8 . 2 . 3 5 . 8 . 8 . 2 . 3 5 . 9 . 9 0 0 2 . 3 6 . 4 0 . 2 6 . 2 7 7 6 . 4 2 . 7 7	27 23 19 34 29 34 29 11	1 1.833 7.504 7.244 5.744 5.500 5.562 5.188 8.310
	112 123 145 156 17 18	676 714 734 7346 148	388 3370 3333 299	29 28 38 36 33 23 19	1	8	676 713 734 734 46 156	1 12 23 53	1 3 2 1	676034 7754 7168 418	67 66 70 72 54 71 46 18 48	1	3 9 1 8	2877640288 2873223288	38.80 39.95 48.55 35.35 48.00 41.8	166 142 143 114 116 42	8.856 8.087 7.664 8.616 8.398 8.0750 9.750 1.378
112	23 45 7 8 9 10 11 12	120 267 236 335 451	1490116348880	50 65 25 10 11 15 13	1	1 1 1	12067296355 26135545	1 14	1 14	996613535 1122623535 451	99659353551	1	1	59553813390	4 5.0 0 4 0.4 4 3 9.0 0 3 7.6 0 3 8.0 0 4 2.0 9 4 0.5 3 4 1.6 1 3 8.5 0	145861119879	7.678 7.200 7.327 8.231 7.596 7.181 7.371 7.871 7.866
•	134 115 116 117 118 190 201	571056396662	3930 443 443 443 99	17 18 11 19 11 19 26 12	1	1 1	5510 5565 5639 668	2 2 2	1 1 1	510529051 5562662	510419051 560551	1		167 807 1109 1109 212	4 5.9 3 3 7.1 7 4 2.6 2 3 2.1 0 4 2.9 4 3 7.0 0 4 0.6 9 3 8.9 1	27996226314 2233333342	7,755 7,865 7,838 7,638 4,761 4,751 6,690 7,375
113	2 3 4 5 6 7 8 9 10	1265 7399 26445 753	51267 1367 1441 4415	8111 3421 2411 3127	1 1 2 1	7 1	1965099964557	1 6	*	1830995443 7342433	18273995432	2 1 1 1 1 2	1	69111212908 11121212908	33.83 51.41 54.63 43.03 340.75 37.24 46.25	3 6 4 3 8 1 5 7 3 3 2	8,594 10,875 8,133 7,930 6,300 7,510 6,98
	12 13 14 15	24 26 18 28	16 11 3 15	8 15 15 13			24 25 18 28	1 1 3 2		24 26 18 28	24 26 18 28	1.		8 15 14 13	39.75 41.86 27.21 33.84	1 4 9 3 11	7,335 5,186 6,000 5,86
	16 17 18	57 16	3 0 1 4	8 6		1	5 6 1 5	8	1	56 16	5 6 1 6	1		24	38.62	17 12	6.925 5.85

For renter - occupied dwelling units and vacant nonseasonal not dilapidated units for rent. For owner - occupied dwelling units and vacant nonseasonal not dilapidated units for sale only.

Table 3.—CHARACTERISTICS OF HOUSING FOR CENSUS TRACTS, BY BLOCKS: 1950—Con.

		A	lt dwelling	units by o	ccupancy	,	by co	welling u indition a ing facil	and	Oc	cupled dwe	lling un	its		et monthly rent ¹	Value ² of c	ne-dwelling- tructures
Census tract	Block	Total	Owner occupied	Renter occupied	Vacant non- seasonal not dilap., for rent or sale	and non-	Number reporting	No private bath or dilap.	No running water or dilap.	Total	Persons room Number reporting		Occupied by non- white	Number reporting	Average monthly rent (dollars)	Number reporting	Average value (dollars)
114	23 4 5 6 7 8 9 1 1	7744 2494 5572 3312 2322	541 1166 226 40 118 119	223 238 238 238 178 144 9	1	1	754 244 450 557 231 29	1 2 1 2 4 2	4	76449 2249 557 223 23 28	5438272218 5438272218	1 2	6	22 13 17 26 16 14 10	338642 38642 38647 39768 34647 39764 3744 3782 34450	39 12 18 18 26 8 72 12	55858 50851196 574991746 77996 7796
	12 13 14 16	8 3 3 7 2 2 1	62 20 16	20 17 6		. 1	8 3 3 7 2 2	2	2	8 2 3 7 2 2	82 37 22	1	1	20 16 6	3920 4062 3866	46 9 15	7,071 7,868 7,600
	17 18 30 31	14 19 4 87	12 14 51	3 3 0	1 2	23	14 19 2	3	1 3	1 4 1 7	1 4 1 7	1		23	3 5.00	8 12	4.937 6.41.6
	22	49 31	25 20	24		4	83 49 31	9 5 3	7 5	81 49 31	80 49 31	1		27 23 11	29.40 39.04 35.72	30 5 14	6,083 10,400 5,928
	4567890123 2222233333	8899885558 1	17937 6571423 4236 6	80871128031 11115	1	1	88993641914 889885351	1481912 7	1	23914741814 2399225552	2599477418 9925353 14	1 2 1		60 125 10 11 11 11 13 15	5.3.3 2.5.40 2.9.2.2 4.1.5.0 3.7.5.8 3.7.7.3 4.1.2.7	18 14 59 18 59 18 52 23 49	4.750 5.375 5.375 7.800 5.370 5.370 8.94 8.94 8
	3567890123 353334123	20 26 14 23 7 8 12 11 16	13 15 20 4 16 15 10 10 20	6 1 5 9 4 2 1 1 5 8 4	1 2	1 1 1	100100000000	4 2 1 9 1	6	18853067816 1881838116	12813057216	1 1 2 1	. 1	5 11 5 7 4 18 14 18 3	30,40 31,36 37,00 37,71 33,21 35,50 35,50 31,33	12 10 15 4 14 11 8 9	5.4.00 6.5.00 6.5.00 6.07 1 3 5.9.63 5 6.1.6
	44	11	7	4			11			11	11			а		5	6.000
115	1234567890 10	703 1037 716 871 983 999 1023	4548 548 548 553 77	2459 14757 4257 4535 157535	1 2	2 1 4 1 1 1 1	692 18485 9818 9913 103	29 29 20 55 40 10 15 1	15 12 1 1 1 5	699877159998022	69 98 87 66 93 78 97 98 100 22	51.22 23.33 6	2	2549 1474 1474 1515	48311336276 069763034 0892830359 322323333559	014000696 34000696 282	5326903419 5326903419 53269051
	112 13 14 15 16 17	22 45 75 75 75 1	10 25 33 34 35 27 17	11 17 20 43 38 30 14	1	3 20 20	21 42 52 77 78 51	1 1 3 9 6 1 4	1 3 4 3	21 42 53 77 73 57 3.1	21 42 53 77 72 57 30	1 1 1 1		10 17 18 41 33 30	39.00 38.23 87.38 37.39 31.39 89.63 3.63	7 121 165 14 10	7,214 5,925 5,119 6,360 5,750 6,360
116	1 2 3	4 4 6 8 7 2	25 35 31	16 30 38	3 2 1	1 2	4 4 6 8 7 2	5 4 4	2	41 65 69	40 65 67	1	1	16 30 34	36.81 31.96 29.20	15 20 8	5,813 6,200 6,000
	4 5 7 8 9 10 11	2 15 44 60 49 55	3 18 17 20 22 33	12 20 25 13 23	19	6 18 16 5 2	14 43 51 44 54 58	3 6 17 5 5	6	15 38 42 33 31 56	15 38 42 33 31 56	1 1 1		12 18 25 10 10	4 0.1 6 3 0.7 2 2 7.6 4 2 8.5 0 4 0.0 0 2 7.9 5	29 8 16 22 14	5,555 6,000 5,887 6,431 6,364
	12 14 15 16 17 18 19 21	64 53 48 61 72 62 55 55 65	3392 332 335 335 335 335 336 6	29 116 237 29 118 208 308	2	1 2 1 1 1 1	328182454 6665554	1 4 5 5 3 3 3 2 2 6 9 4 2	1 4 6	63818135564 6655564	628 4818135534 6655534	1 3 3 2		24314587777 21177	2 6 5 5 7 7 5 5 6 6 5 2 7 5 5 6 6 5 2 2 7 5 5 4 7 5 5 4 7 5 5 2 7 5 5 4 7 5 5 6 5 5 2 7 5 5 6 5 5 5 6 5 5 5 6 5 5 5 6 5 5 5 6 5 5 5 6 5 5 6 5 5 6 5 5 6 5	13217742218	6590 60037145 74173394 441857441 56491
	22 23 24 25	47 44 51 15	31 32 21 11	15 11 29 4		1 1 1	47 44 51 15	4 4 8 2	2	46 43 50 15	46 43 50 15	2		15 10 29 3	31.40 32.90 30.89 26.33	20 25 10 2	5.37 5 5.56 4 5.50 0

Table 3.—CHARACTERISTICS OF HOUSING FOR CENSUS TRACTS, BY BLOCKS: 1950—Con.

		Al	l dwelling	units by o	cupancy		All dy by co plumb	velling ur ndition a ing facili	nits and ties	Occ	upied dwel	ling un	its		et monthly	Value of o	ne-dwelling- tructures
Census tract	Block	Total	Owner occupied	Renter occupied	Vacant non- seasonal not dilap., for rent or sale	Other vacant and non- resident	Number reporting	No private bath or dilap.	No running water or dilap.	Total	Persons roon Number reporting		Occupied by non- white	Number reporting	Average monthly rent (dollars)	Number reporting	Average value (dollars)
116	26	66	26	39		1	66	8		65	65	3		38	30.21	9	5.966
117	1 2 3 4 5 7 8 9	1658 658 658 654 654 654	10 24 23 36 26 27 37	69 24 52 23 26 20 20 3	3	1 8 12 4	132 47 68 55 47 45	1 1 11 3 11 5 13	1	1637 6847 6844 5844 46	16 62 47 68 44 52 47 44	4 1 1 3 1 1		595684500 588881	458,56666 55,695 29,99,75 28,695 28,695 28,690 28,750	52 13 22 4 13 17 23	8.340 7.816 6.007 4.986 6.925 6.925 6.147 5.926
	11 12 13 14 15	62 54 55 14 2	39 37 32 6	21 17 23 7		1	61 54 54 13	10 8 5	8	60 54 55 13	5 9 5 4 5 4 1 3	2		18 17 23 6	2 8.0 5 2 6.7 6 2 6.3 0 3 8.0 0	20 22 21 3	6,360 6,581 6,480 5,666
118	1 2 3	108 61	6 8 4 3	4 0 1 8			107 59	3 1	3	108 61	103	2		3 8 1 8	4 5.7 6 5 0.0 5	4 ['] 3 26	7.039 7.096
	3 4 5 6 7 8	1 64 94 34 57 48	29 57 24 41 27	35 37 10 16 21			63 94 33 57 45	3 3	1.	64 94 34 57 48	63 94 33 57 47	1 3 1	3 4	32 37 10 15 20	4 0.1 2 4 0.7 2 3 5.9 0 4 1.2 6 4 4.2 0	9 42 11 33 12	6,000 6,523 7,363 6,545 6,933
119	1 2 3 4 5 6 7 8 9 12	9405288348 74988348	5789884534148	46264464000 4814464000 44334004	1		94882168346 864986789	3 7 3 2 1	7 8 1	9305288 74988 6728	93 68 44 88 88 67 83 97	1 2 1 3 1 3 1 5	67 44 91 85 72 24	4595093904 4114233214	7 5.0 0 3 8.5 3 4 0.2 8 3 7.3 6 3 8.9 3 4 8.8 9 4 1.6 7	13490255333 2 2353332 2 2 3 3 3 2 2 2 2 2 2 2 2 2 2 2 2 2	7.666 8.322 6.822 7.223 7.823 7.891 9.795
	13	9 5 8 0	49 39	4 6 4 1			8 8 7 9	9	5	95 80	92 80	3	l .	4 3 3 9	4 0.0 0 4 1.0 7	29	6.551 6.476
120	12334567899 10	9461360 44560 958 46	4576453845 2252514252	72212255543 1225222	1	1	945005061B3	7 7 4 129 1 4	7 2 7	94698386 9464539554	94402698385 955545	1 2 1 2 1 2 1 2 1 2 1 2 1 2 1 2 1 2 1 2	5 3 5 8	17930 230 23	513897 43887 43887 40589 33480 335858 433858	207277203523	9.555 8.650 6.907 7.946 7.850 8.000 8.843 7.925
	112345 1145 1167 1189	24 639 658 643 649	8099888685 383333338	163 330 334 86 31 27 35 122	1.	1	19 529 655 61 66 14	3 3 6 8 5 3 3	8 3 4	24 63 56 66 56 63 67 14	24 63 59 657 657 63 646		2 3 6 3 5 8 6 3 6 5 6 1 6 5 1 6 7 7 7 7 7 7 7 7 7 7 7 7 7 7 7 7 7 7	31 30 34 25 31 27 34	3 8.8 1 4 3 8.6 6 3 9 .6 7 3 7 .5 6 3 9 .8 2 4 1 .4 1	15 20 24 19 15 24	8.053 7.225 6.750 7.473 8.100 6.506 1.0.857
121	123456789910	954 775 438 544 777 294	7402452576 23253576	688 511 83 212 316 138		3	944 644 7247 411 542 70 254	21 4 6 5 15 3	2 1 4 5 3 15		951 711 49 411 58 471 27		3 5 3 3 5 5 4 5 7 5 4 6 5 7 5 4 6 5 7 8 9 5 1 1 2 8 9 5 1 1 1 2 8 9 5 1 1 1 2 8 9 5 1 1 1 2 8 9 5 1 1 1 2 8 9 5 1 1 1 2 8 9 5 1 1 1 2 8 9 5 1 1 1 2 8 9 5 1 1 1 1 1 1 1 1 1 1 1 1 1 1 1 1 1 1	27 50 18 22 11 35 9	4 7.03 3 9.66 3 4.44 4 3 7.25 3 6 1 6 4 1 6.28 4 1 6.28 5 8.20	18 16 23 28 28 28 28 28 24 14	8.928 7.4418 6.3557 9.8387 7.638 7.638
	11234567890 111234567890 21	7 3 5 4 7 4 8 4 7 2 9 1 1 3 7 8 6 3 3 2 6	446 344 322 173 125 2767 11	29 13 16 30 168 47 62 16		4	3 5 3 0	4 4 7 17 2	1 8	735 647 447 213 1748 33	28 112 74 68 33		37 28 4 7 7 7 8 8 1 5 5 5 8 8 5 5 5 5 8 8 5 5 5 5 8 8 5 5 5 5 8 8 5 5 5 5 8 8 5 5 5 5 8 8 5 5 5 5 5 8 8 5 5 5 5 5 8 8 5 5 5 5 5 8 8 5 5 5 5 5 5 8 8 5 5 5 5 5 8 5 5 5 5 5 5 8 5	19 12 16 29 15 87 47 60 6		37 30 39 14 80 18 17 85 99	5,777

Table 3.—CHARACTERISTICS OF HOUSING FOR CENSUS TRACTS, BY BLOCKS: 1950—Con.

		A	l dwelling an	units by oc d tenure	cupancy		by co	velling us ndition a ing facili	nd :	Occ	upled dwe	ling un	its		et monthly		ne-dwelling tructures
Census tract	Block	Total	Owner occupied	Renter occupied	Vacant non- seasonal not dilap., for rent or sale	Other vacant and non- resident	Number reporting	No private bath or dilap.	No running water or dilap.	Total	Persons room Number reporting		Occupied by non- white	Number reporting	Average monthly rent (dollars)	Number reporting	Average value (dollars)
122	123456789	1 3 0 3 5 6 7 2 8 7 4 7 2 4 7 7 2 5 4	461 200 286 281 3365	842 8362 313668 11668	4 2	8 5 6	125339 25339 264451 253	168314315	1 6 8 10 14	1 5 3 6 3 1 4 4 7 2 3 5 5 5	1 2 5 2 5 2 5 2 5 2 5 2 5 2 5 5 5 5 5 5	4 1 1 2 2 1 3	1422	80 316 26 11 116 25 16	47.51 34.83 36.33 36.38 38.44 35.45 28.43 42.89	257 18 116 22 159 21	8.95 6.64 4.35 6.80 6.84 7.33 6.80
	10 112 13 145 167 1189 20	49 44 71 64 65 53 40 24 201 110	21 2372334036744	28 2341 331 2337 42 42 44	11	11141	47 4359 659 4498 237 1967	10 201 201 26 28 28	5 12 7 2	49 4113 6623 4031 8316 8316 8316 8316 8316 8316	4 9 4 4 3 8 8 3 6 5 5 3 8 3 6 5 7 1 9 0 1	3774 1122 523	3 6 2 7 1 2 5 8	26 22 34 32 37 37 42 61	36.57 37.81 36.76 40.93 31.62 29.91 31.28 39.75 38.38 48.75	11 12 22 17 12 18 11 16 23 33	7.2 2 7.658 6.25 6.35 6.31 6.36 6.91 7.4
123	1 2 3 4 5 6 7 8 9	8 3 8 9 9 0 1 0 7 8 8 0 3 7 6 4 6 6 3 5	31 47 51 55 53 29 11 19 23	530884088631 262	2 111	1 12 1	867078 9078 108474 3243 434	103629224	18 18 7 13 1	8379 78937 8037 8455 435	3762796555 108796555 1325555	3 2 2 3 2 3	14 10 63 52 8	519 367 474 198 85 11	47.45 3610 39.27 27.00 35.42 34.05 321.52 38.56	22 32 42 34 37 16 13 13	64689755698 54935698 56936657
	1134567189	6 0 4 1 27 26 3 6 6 0 4	31 28 18 14 16 21	29 19 8 120 20 35	1 2	23 1	588 866 854 554	10 14 10	10 10 7	611 2666 3563	60 41 86 36 56 5	3 3 1 2	9 2 3	27 19 120 36 1	4 0.8 8 2 7 1 0 4 1 5 7 2 6 8 3 2 7 9 0 3 0 9 1	15 18 12 10 12 10	5,8 0 5,5 6 6,8 3 4,8 3 8,4 0
151	1234567890 10	769 188 173 230 440 307 172 67	18812648030 23030	52951237951 1662379901 237951 353	1 1 11 2	1 1 2 51	747 1869 1699 4003 1765	9 16 316831 21	1	7567 18638 17288 3707 17672	7565 18775 18785 1656 1656	4 1 6 7 2 1	1 2 1 3 7	5929266550 151486550 123821	5198 5348 52859 52859 52845 5845 51146 51796 5510	13 10 12 9 6 13	13.66 13.66 15.18 17.28 14.83 12.66
	1123 1134 1156 117 1189 1189	56 317 40 63 93 74 91 83	57542005 9 222	504 241 116 40 83 728 862 217	1 2 6	1 2 1	55929810843 5585582	4 5 8 10 20 1	7	55 31 44 402 924 92 226	51340 401 615 66927 18	121111111111111111111111111111111111111	1.	· 4	4 3.57 6 3.80 5 4.66 5 4.23 5 4.23 5 2.4.7 5 1.1.0 4 4.5.0 5 8.8.7	3 4 18 20 10 9	1933 1933 1738 1038 900 1331
152	123 4 56 77 89 10	1918 1278 1279 1210 158 755 642 1189	18 33 17 11 16 18 31	171 243 1111 1099 136 700 322 1123 89		1 1 1 2 2 1	157 74 64 111 87	1 10 3 2 2	1 1 2 2 1	1896 1200 1200 154 753 1129 28	112 89	1	3 2 4 6 1 1 4 1 4	132 67 30 107 84	5 1.8 1 5 1.59 4 8.20 4 5.9 5 4 3.1 0 4 6.4 4 5 5.1 6 4 4.2 3 4 6.9 4 5 5.2 6	19	8.1.6 7.8 6.4 6.6 12.5
153	123456789	1053 1555 3 958 2 580 8 51 8 51	39 19 34 218 7 38 11	66 204 119 3078 248 141 74 66	3 2 1	2	322	82 6 2133	3 1 2 2	105 223 1533 1533 96 259 80	216 152 321 94 253 175		3 7 2 6 3 7 3 3 3 3 1 5 3 1 5 5 5 6 3 2 2 9	188 112 291 71 237 130	4 9.68 4 9.68 4 8.69 5 0.69 4 0.31 4 3.76 4 4.45 4 5.48	5 1 3 7 1	9,5 8,1 8,1 8,5

Table 3.—CHARACTERISTICS OF HOUSING FOR CENSUS TRACTS, BY BLOCKS: 1950—Con.

4.44		A	ll dwelling ar	units by o	cupancy	,	All de by co plumb	welling u indition a bing facil	nits ind ities	Oc	cupied dwe	lling un	its		et monthly rent ¹	Values of unit	one-dwelling
Census tract	Block	Total	Owner occupied	Renter occupied	Vacant non- seasonal not dilap., for rent or sale	Other vacant and non- resident	Number reporting	No private bath or dilap.	No running water or dilap.	Total	Persons roor Number reporting		Occupied by non- white	Number reporting	Average monthly rent (dollars)	Number reporting	Average value (dollars)
153	1123456789 111111111111111111111111111111111111	18311 9817 98 6790 17346	1768 1853 7328	157 20 20 82 78 130 40 120	21 21 21	5 4 3 4	161386978001 167338 167332	3 1 1 1 1 1	1 1 1	1746 387 887 16632 1122	173683877766801120	3 2 1 2 18 4	21 12 3	1 2 1 7 6 9 2 4 4 7 1 8 7 1 8 7 8 7 8 8 8 8 8 8 8 8 8 8 8	955800085844008584664784	4 2 2 16 3 5	8.375 7.713 7.350 8.500 6.260
	20 21 22 23 24 25 26	69 43 48 62 254 27	338 37 142 62	3 2 5 1 0 4 7 2 2 6 2 1 5	1 1 6	3 1 10	934421 6552 8	47		65 43 47 61 238 27	642 450 636 2355 2355	2	3	32 10 46 229 18	48.31 154.90 64.90 42.86 48.89 43.94 38.35	166 334 4 15 1	11.843 10.808 12.117 7.750
154	1 2 3 4 5 6 7 8 9	1515439645 1570052 113439645	9916687898 38558888888	1 8 4 9 9 7 3 7 6 2 5 1 1 8 5 1	1 1 1	1 1 1	11539950340 1515700340	2	2	153 153 155 155 103 103 103 103 103 103 103 103 103 103	115339 14579 10319 10319	3	39 137 84	18198 10307 1034710 1051	4 8.9 7 7 5 4 4.0 5 4 3.6 6 5 5 4 4.9 7 7 2.0 0	6785584788	125000 15000 15000 15000 15038 11038 8758 11433
	112 13 14 15 16 17 18 19	21 28 99 823 167 333 43	18 214 20 30 10 30 30 30 30 30 30 30 30 30 30 30 30 30	3 7 72 57 93 148 3 4	2 2 3	1	81 84 983 1866 333 43	1 2 1 2	2 1	21 28 984 123 133 40	21 24 964 183 163 163 33 38	1 3 1	1	3 78 56 91 141 33	4 9.6 6 7 8.6 6 4 0.4 0 4 5.7 3 4 4.5 6 4 6.9 3 8 0.0 6 9 1.6 6 5 4.8 4	16 21 18 19 16 31 29 21	1 4.656 1 2.952 8.500 7.562 7.750 1 43.93 1 5.952
	21 22 23 24 25 26	56 130 146 233 60 36	29 11 44 22 33 17	27 118 98 205 26 19	1 4 3	3 1	56 130 146 230 58 35	2 3 4	8	56 129 1427 255 36	55 129 142 225 57 33	3 4	12	25 115 99 200 26 17	49.28 41.71 45.07 61.92 59.36 54.05	18 7 8 6 13	13722 7785 8312 8416 14038 10125
155	12345678910	63 89 102 100 71 60 96 74	39 425 45 329 400 541 47	23756607560730 106243	1 1 1	1	62 88 1007 999 707 57 96 74	4 3 2	,	629 1011 979 700 966 74	680 10999 6996 5964 64	1	1 1	3457998093 845568 631	4530530754560 453053075685455 45385455 45555455	56833821574 83388378384574	7.814 9.468 9.340 8.333 8.1986 81164 8.164 8.240
	112 13 14 15 16 17 18 20	63 80 94 871 127 97 78 27	48338204521 338204521	17 50 48 36 100 71 30 14 58	1 12 6 1	111311	680 946 671 1966 788	1 9 1 1	1 1 1	630 93 868 120 95 766 89	63 80 93 85 68 113 95 74 88	3 1 2	2	169965 49965 4559660 144	4737 4232 4813 48147 4147 41493 44593 4574	3737 1447 1388 15	8.662 8.278 8.617 9.700 11714 9.785 8.076 9.088 8.187
	22	57 98	8 8 6 0	34	1	1	5 6 9 3	4 2		5 6 9 7	5 6 9 6	S S	1	3 0 3 4	5 0.1 0 5 3.0 8	15 46	9,366 9,184
156	123 45 67 80 11	9889445016	186972884447 27284447	17060 10627579 219	1	1	9628445016 4531333344	271 1 254	1	488293455916 13345916	457283335916 446	1		18660587539 219	49.21 48.76 49.62 31.90 61.00 58.57 50.40 341.94	17456600 205165 205165	12235 10000 113000 9.576 10,966 10,764 10,500 11,700
177	1 2 1 3 1 4 1 5 1 6	5 5 2 0 7 4 2 3 0	17 7 2 32 16	38 12 5 10 14	1		54 20 7 42 26	1		5 5 1 9 7 4 2 3 0	5 4 1 7 6 4 2 2 7	1	1	36 13 4 9	4 4.8 0 4 3.6 1 2 6.2 5 5 1.1 1 7 0.4 5	31 21 14	10.450 11.142 10.857

DETROIT, MICH.

Table 3.—CHARACTERISTICS OF HOUSING FOR CENSUS TRACTS, BY BLOCKS: 1950—Con.

		T	ll dwelling	and the same and 			All de	welling u	nits ınd		supled dwe			Contra	1950 — Co	Value ² of c	one-dwelling- tructures
Census tract	Block	Total	Owner occupied	Renter occupied	Vacant non- seasonal not dilap., for rent or sale	Other vacant and non- resident	Number reporting	No private	No running water or dilap.	Total	Persons room Number reporting		Occupied by non- white	Number reporting	Average monthly rent (dollars)	Number reporting	Average value (dollars)
157	1 2 3 4 5 6 7 8 9	103 66 99 816 556 72 108 91	3508 558 483 444 444 444 3	64497 3332625 415	1 1 1 1	122	102 98 816 55 707 1089	1 2 4 4 4 4		101 647 80 556 706 1089 19	1012 960 960 550 1089	1.	1 16 16 5	5086524246 6255524246	4 8.7 3 4 4.7 0 5 0.5 7 4 7.8 0 4 7.8 1 4 6.1 2 3 9.0 1 4 0.1 2	277899 2332 2332 2332 2333 233 233 233 233 2	10.6261 11.481 17.481 154.469 9.230 9.30
	11 13 14 15 16 17 18	101 78 99 95 46 90 89	40 446 53 540 55 55	57 32 50 50 18 40 36	1 2 4	23 4 1	101 78 97 92 56 46 90 86	1 5 6	1	974835809 97995498	973625299 54899	1 1 3	10 239 25 19 467	56120 420 400 400 406	47.96 47.28 45.35 54.60 43.67 59.62 51.11	157 27 20 130 130	8,266 8,529 8,645 9,233 9,477 8,071
158	1 2 3 4 5 6 7 8 9	48 45 9 12 9 3 9 5 5 5 5 5 5 5 5 5 5 5 5 5 5 5 5 5	239 267 277 290 356 272 206 207 206 207 207 207 207 207 207 207 207 207 207	174 153 223 233 343 435	1 1 1 1 1	1 1 3 1	31120 8120 81865 85385	1 2 1 2 2	2 1 1	0310918975 484585385	481 481 497 1867 5385 55	1 1 1 1	1 37020592	7343809443 182809443	39941.786 49.786 49.786 45.744 35.744 34.360 34.360	25 4 6 1 4 7 2 8 4 4 4 4 4 4 4 4 4 4 4 4 4 4 4 4 4 4	8.552 7.052 7.0575 5.3079 5.30795 8.07
	11 12 13 14	8 3 5 2 5 8 4 3	40 28 28 23	38 33 39 19	1	1 1 1	77 45 54 43	1 6		78 51 57 42	7 B 5 1 5 6 4 2	1.	3 2 1 5 5 1 1 6	36 22 27 17	45.80 37.45 44.18 44.05	30 25 15 81	4.463 4.884 4.840 3.638
159	1 2 3 5 6 7 8 9 10 11	158 310 550 177 130 37	9785662649 124284222	6135852567 1367	1	112	5810300906 1235957243	3 2 1	3 2 1 1	12359494 17345 17345	5810184805 1275947245 1		1	5135439466 6329466	4 5 9 0 0 0 0 4 8 0 0 5 0 0 5 0 4 8 6 0 0 5 0 4 9 4 5 0 0 5 0 4 6 0 0 5 0 6 6 0 0 5 0 0 6 6 0 0 5 0 0 6 0 0 6 0 0 6 0 0 6 0 0 6 0 0 6 0 0 6 0 0 6 0 0 6 0 0 6 0 0 6 0 0 6 0 0 6 0 0 6 0 0 6 0 0 0 6 0	3071310395 184 13818	7.7551 12.8550 12.4550 7.5663 4.7521 6.7521 8.6
	123 1145 1157 1189 2212 222 23	77703559873554347229 4	358 2668215 2231115 4	175033115112 1 0 1 1 1 2 1 1 1 2 1 1 1 2 1 1 1 2 1 1 1 2 1 1 1 2 1 1 1 2 1 1 1 2 1 1 1 2 1	1 2		7780497728 4 815484828 1	5 2	1	377605 2354597 2257 4227 14	77750596721 215434223 1	2 1	1	8111032 177032 1291119 10	50.37 41.72 48.88 42.78 48.60 38.25 43.00 43.86 43.87 36.52 43.30	2596 1715 1566 1	8.748 8.952 8.438 7.323 7.942 8.260 8.566 7.083
160	1234567890	49900790050 7206779649	8577996408 8558145835	7315604450 4753533313	1 2 2	2 2	28778782658 1207794658	3 1 2 1 1	1 1 1 1	73988 10062 75908 458	698 1286 1061 7788 5447	1	3	51857033348 474353333128	44.7.1 42.7.1 42.7.1 42.7.1 43.8 43.7 44.7 44.9 44.7 44.9 44.9 44.9 44.9	130 428 154 154 117 148	6210039919 5240542012 6840542012 693940 686 686 686 686 686 686 686 686 686 68
161	1345678901 11	&~&^^&	1150450059	7433 1377 1 6933 1 23	1	2	8663206951	3		7787126962 222652376	7782106952 222652356		1	84123765823 165823	4 0.25 4 8.21 4 5.50 4 8.50 4 8.62 4 8.03 4 7.7.8 4 9.8.2	10 85 196 160 110 317	9.50.0 8.0.7 9.4.3 1.2.75 1.2.75 1.3.05 1.3.05
	12 13 14 15 16	3 4 4 6 6 9 1 0 0 5 2	16 16 26 23 16	17 26 42 77 34	1 2	1 3 1	34 46 69 100 52	1	1.	33 42 68 100 50	33 42 68 100 50	1		17 26 41 73 34	4 4.7 0 4 2.69 4 6.58 4 7.0 6 5 6.3 5	1 5 6 5 4	24.000 8.416 8.900 10.500

For renter - occupied dwelling units and vacant nonseasonal not dilapidated units for rent.

For owner - occupied dwelling units and vacant nonseasonal not dilapidated units for sale only.

Table 3.—CHARACTERISTICS OF HOUSING FOR CENSUS TRACTS, BY BLOCKS: 1950—Con.

		Al		units by o	cupancy		by co	velling ur ndition a ing facili	nd	Occ	upied dwel	ling uni	its		et monthly ent ¹		ne-dwelling- ructures
Census tract	Block				Vacant non- seasonal	Other vacant		No	No running		Persons room		Occupied	Number	Average monthly	Number	Average
		Total	Owner occupied	Renter occupied	not dilap., for rent or sale	and non-	Number reporting	private bath or dilap.	water or dilap.	Total	Number reporting	1.51 or more	by non- white	reporting	rent (dollars)	reporting	value (dollars)
161	7890125456 1122222222222222222222222222222222222	2707922564 1553245579 121579	3907012335 512561115	38 17 69 40 198 1740 78	1 1	1 1 2 1 2 1	627969909 1559099 12552 1752	2 4 1 1 2 2	28 4 1 28	16979991333 153144579	11697988 11531883 12532	1 3 1	1 2 3 1	31659869793 166315793	03037 03037 039037 4477.2028 457.2028 45517 456.7 462 462	57005756 211246 2	8,820 8,615 9,800 10,800 10,939 9,568 10,833
	27	63 97	18 28	4 5 6 6	3		61 97	1 1	:	63 94	61 93	1		4 3 6 9	4 4.1 8 4 1.0 1	3	12166
162	1 2 3 4 5 6 7 8 9 0	34 42 46 34 535 118 70 68	17 26 36 31 22 23 23 30	17 16 9 8 22 138 36 41 38	1	1.	32 42 43 33 52 100 68 70 68	3	3	3425 445 3435 167 68	344 45 344 535 108 706	1	1	16 167 81 136 83 41 36	5 4.1.2 5 5.5.25 6 6 7.3.7 6 5 3.7.6 5 3.7.6 5 1.6.02 4 8.66	9 16 26 17 12 13 1	9.444 10.4380 10.576 10.666 10.636 10.530
	11115678990	59 679 599 1039 74 31	2029499125119	39 45 285 360 49 29	1	1	597 598 598 1088 783 318	1 4		597 577 579 102 39 74 318	597 578 508 1034 368	1.		3429419608 1408	4 6.77 5 0.26 4 6.51 4 9.322 4 6.86 4 5.86 4 9.47	23 55 22	11400
163	1 2 3 4 5 6 7 8 9	202 729 1112 2112 2112 2112 212 29	132 266 388 577 411 419 182	7923 10734 15469 657	1 1	2 3	2028077807118879459	1 4 1 5 1	3 1	20 718 1111 2111 870 1153 29	20 71 128 1111 2015 850 1053 29	2 1		77 470 1001 1444 195 5	5 2.5 7 4 2.4 6 4 5.3 8 4 18.3 5 5 2.3 4 5 1.7 3 4 1.6 4 5 3.8 3	899433440 1888 1115	11.81 2 8.44 4 6.84 2 7.837 10.15 9 14.75 0 10.04 1 9.80 0
	11 12 13 14 15 16	30 142 71 17 313 155 328	22 5 26 9 12 12 23	134 45 899 139 304	3 2 2	2 1	30 138 69 15 309 154 318	2	1	30 139 71 17 311 151 327	30 136 69 14 303 148 323	1 1	1	131 45 8 290 139 295	5 2.62 7 0.64 6 2.87 5 1.92 4 7.31 5 3.85	16 3 9 6 4 3	9,968 12,000 10,888 11,166 8,628 8,83
164	1 2 3 4 5 6 7 8 9	7 0 5 8 4 5 3 2 6 9 1 8 6 4 9 9 0	89 261 261 432 289 398 48	61 26 17 11 26 15 15 15 14 24	3	3 2 5	45 32 68 118		1 1	69 553 32 69 118 187 490	55 43 27 67 117 181 66 48	-	1	17 10 26 85 147 28	4 5 5 6 7 7 4 5 5 6 7 8 8 4 1 0 7 5 9 9 8 8 9 8 9 9 9 9 9 9 9 9 9 9 9 9 9	14 22 21 28 18 7 22 29	6.403 6.568 5.811 8.023 8.500 7.364 6.723
	112 113 114 115 117 118 119 20	126 121 964 115 77 109 72 97	442 330 559 463 106	78 60 14 56 29 55 62 84	1 1 1 1 3	1	120 120 99 61 115 77 109 71 94	1 3 1	2 13 1	126 120 994 115 108 71 94	120 99 61 115 75 108		1 1 1	1 2 3 9 4 5 9 8 2 8 2 8 2 8 2 8 2 8 2 8 2 8 2 8 2 8	4 5.4 2 4 6.8 5 3 8.3 3 4 7.4 9 4 0.8 8 4 5.1 6 4 3.8 4	10 29 43 40 41 20	6.75 9 8.90 4 7.53 3 6.57 7 6.73 0
	21 22 23	5 2 6 6 3 3	11 15	4 1 5 1 2 8	.		32			5 8 6 6 3 3	66		7	4 0 5 0 2 8	4 3.22	3	
165	1.23 4 5 6 7	19 41 46 51 31 144 127	27 17 12	2 0 1 8 3 4 1 9 1 0 3	2		51 31 144	1		5 1 3 1 1 4 %	41 45 51 31 31		2	7 20 16 33 18 104 86	4 1.8 3 8.1 3 5.6 4 0.6 4 4.7	18 25 16 10 22	8.72 7.86 7.09 6.51 9.56

Table 3.—CHARACTERISTICS OF HOUSING FOR CENSUS TRACTS, BY BLOCKS: 1950—Con.

_	·		l dwelling	units by oc d tenure		nen ya chelu	All dy by co	velling un ndition a ing facili	nits nd		upied dwe			Contrac	ot monthly rent ¹		ne-dwelling- tructures
Census tract	Block	Total	Owner occupied	Renter occupied	Vacant non- seasonal not dilap., for rent or sale	Other vacant and non- resident	Number reporting	No private bath or dilap.	No running water or dilap.	Total	Persons room Number reporting		Occupied by non- white	Number reporting	Average monthly rent (dollars)	Number reporting	Average value (dollars)
165	89 112 113 114 116	36 197 81 56 83 162 74 22	10 18 26 36 42 17 17	25 1795 155 1415 1452 155	1		365 1751 856 1601 1672 2	21146313	1 1	357 191 5583 1674 28	1861 1866 1672 28	1 1 2 1 1	1 1	25 1723 153 145 1453	37.61 49.50 43.50 40.73 49.50 43.50 43.50 43.50 43.50	706339734	8.857 9.400 7.518 6.734 8.071 7.835 7.1
166	123 45 67 8 9 1 0	331245 57342 6845	231 1146 2217 235 239	16088 1885 1733 1533 14		. 12	3903225 55542 686 45	1		9124542603 5739684	33123 5344 342 344 344 344 344 344 344 344	1 1 1 2 1	1	6885271033 1112515351	47.68 36.16 39.40 38.50 42.70 46.19 45.47 47.30	6 28823 11731 110	5.633 7.500 6.712 6.861 7.088 7.484 7.543
	11 12 13 14 15 16 17 19 20	47 412 65 71 15 42 33 67 40	885848898N	19 137 366 130 443 104 357	1	1.	471 311 715 433 60	3 5	2. 2. 2. 2. 2. 2. 2. 2. 2. 2. 2. 2. 2. 2	413405370 43370	471 411 668 1366 4367 40	1	1	1937 1375 4420 1104 347	4 2.3 6 4 5.3 8 4 8.5 8 4 4.1 7 4 6.6 5 5 0.0 0 5 7.0 0 4 2.3 2 4 6.7 6	22 64 66 29 55 7 5 22 27 5	7.833 8.833 9.750 7.012 6.740 6.825 9.120
	234527	7 1 5 9 7 4 4 7 4 0 5 2	2 4 4 1 3 8 3 5 2 8 3 4	46 18 35 12 11	1	1	69 56 71 47 40 51	1 2 1	1	70 59 73 47 39 51	69 59 71 47 39 50			45 17 34 11 11	4 5.8 4 4 6.6 4 4 0.8 5 3 5.0 0 3 7.4 5 4 8.2 3	19 36 33 33 23	8,431 8,422 7,387 5,966 6,500 5,795
167	1234567890 10	737 139 775 339 346 677 40	883401144435	463 1113 1438 1303 617 118	1 4	1 2	77765 17765 3344 776 334	1224 22	123	72 76 1355 39 34 677 40	76 1333 38 34 677 38	2 1		461 109 41830 57 12	56.762 426.33 55.83 457.83 447.50 42.50 46.42 41.99	4 66 16 110 105 26 14 15	6287 8003 71890 6837 8003 71900 6837 6000
	11 12 13 14 15 16 17	41 87 171 69 66 57 46	26 25 49 17 5 34 32	151 122 51 633 14	1 1	1	36 83 158 62 62 57 46	2 4 1 4 6	24 1 35	39 86 171 68 65 57	39 86 169 67 64 55 44	1 2 1	1	14 58 116 51 61 22 14	4.1.1.4 4.9.5.7 4.8.6.7 4.0.0.7 3.9.2.1 3.8.0.4 3.5.6.4	15 16 21 30 25	5,566 6,437 5,547 6,076 6,304
168	1234567890 10	5330333962 833396246 1246	61570.866945 2241241111	3 4 3 8 1 1 2	1	1	32623861226 12126			339 7913 496 1214 15	293 76 212 224 47 119 115	1		31 7	89.00 65.38 51.28	131 237 205 416 119 114	1 8 6 5 3 6 1 9 6 3 9 6 1 5 0 0 0 1 6 8 3 4 2 2 0 8 8 4 2 1 9 0 7 0
	1345 1156 1167 1190 1190 21	4 5 3 6 7 7 7 7 7 7 7 7 7 7 7 7 7 7 7 7 7 7	5 355955319 3 41222554	6 1 1 1 1 1 2 9 84	1	1	45367946473 2267	1	1	4 4 3 3 4 6 0 2 5 6 3 0 3 7 7 7	4 4 3 3 6 6 4 5 9 4 6 8 3 7 7 3 7 7 3	1 1 1		1 1 1 19 23	1 0 6.7 5 5 8.3 1 5 3.4 3	3 345569 3 4188888	16.717 15.314 15.422 23.973 18.840 17.869 15.134 15.975
	2345 256789 28901	1 4 5 1 0 4 4 2 7 6 9 1 0 4 4 3 4 1 3 5 4 5	83181850692 22222222222222222222222222222222222	677450 7750 4073 1153	11111	1 1 1	1437 1427 1477 1002 411 344	12 1 2	1 2	1 4 3 1 0 4 2 1 0 4 2 6 8 1 0 2 4 3 4 0 3 4 4 5	34	1	1	574359533561 2012	4 8.8 1 5 0.9 1 4 7.4 9 4 8.4 1 5 0.2 2 4 2.4 3 4 4 2.5 3 4 4 5.4 2	12	7.949 7.335 8.700 12.608 7.937 5.791

Table 3.—CHARACTERISTICS OF HOUSING FOR CENSUS TRACTS, BY BLOCKS: 1950 - Con.

	T	and the same of the same	 					ING I		CENSU	S IKA	CIS,	RI RI		1950 — Co	T	
-		Al	l dwelling i	units by oc d tenure	oupancy	· r	by co	ndition a ing facili	nd i	Occ	upied dwel		its		et monthly rent ⁱ	Value of o unit st	ne-dwelling- ructures
Census tract	Block	Total	Owner occupied	Renter occupied	Vacant non- seasonal not dilap., for rent or sale	Other vacant and non-resident	Number reporting	No private bath or dilap.	No running water or dilap.	Total	Persons roon Number reporting	1.51 or more	Occupied by non- white	Number reporting	Average monthly rent (dollars)	Number reporting	Average value (dollars)
168	25456 2575	64 93 49 32 26	31 27 22 14	32 63 27 18 25	1	12	64 90 49 32 26	1	1	630 999 35 25	58924 68432	1	1 2	758588 18	4 5.00 4 5.56 4 0.00 4 7.00 8 4.50	13 7 9 2	5.84 5.14 5.97
169	234567890111	342848110575330	32 21 8 14 9 6 34 21 18	20 40 57 11 31 12 2	1		33 42 48 71 248 37 34 23 20	1	1	341811075330	31 48 71 21 50 37 23 20		1	20 30 57 17 131 10 22	4830 6310 8731 94.00 81.26 91.38 105.80	31 11 2 11 3 6 24 21 18	9,12 7,90 10,73 22,00 24,41 24,00 16,37 14,85 11,88
	12 114 115 116 117 118 119 203	623 147 117 79 109 76 511 750	37 307 337 330 439 847 88	253849 184937 46522	3	2 1 6	62 53 146 114 77 105 76 51 74			62 53 145 117 79 106 49 69	623 1445 1158 1056 498 50	11	1	25 21 116 81 49 65 46 23 60 22	5 0.80 4 4.7.74 5 5 8.5.1 4 8 8.3.3 4 7 7.2.1 5 5 9.0.4	19 16 17 12 6 7	11.50 11.15 12.94 9,80 11.18
	24567 227 229 3312	7250 8701 888 996 4859	2 425 355 253 486	5 43 55 61 61 24 47 3	1.		6 82 66 91 85 47 92 9			7 85 70 91 86 47 95 9	7 82 70 91 85 46 91			4 4 2 5 4 5 5 9 2 2 4 3	4 9.47 9 1.85 4 7.86 5 4.74 6 8.50 5 6.30	1 1 12	9.86 13.35 9.75 15,66
170	2345567890 111	6905001586 119888843	16932899257 16559257	55128888859 888811	1		690500 11900 88486	2122	1	69 105 105 90 80 80 486 36	69059092866 1189092866	1 1 2		2311701029	5 4.00 4 0.1 8 4 6.0 5 4 7.0 9 4 5.6 0 4 3.4 1 3 7.7 8	9 11 52 46 47 48 28	103 89 89 66 63 74 73
W.	12 13 14 15 16 17 18 19 20 21	43558217017 43536217017	327 311 204 112 114 117 214 214	148 83 187 93 136 22	1 1	1	4655 5589 217 006	1	1	465 5548 3611 1700 46	4635 5436 3806 217 280 45	-	1	148 226 164 4 9 135 21	4 1.5.5.6 4 1.5.5.6 4 1.5.5.6 4 1.5.5.6 4 1.6.8 4 1.6.	220 195 53 10 10	7.2 76.7 6.2 9.3 8.7 8.5 8.6 7.8
	23 23 24 25 26 27 28 29 30	7 0 48 59 406 14 14 39 36	20 28 337 227 16 22 25	49 20 25 139 6 16 14 5	1		14	1	1.	69 48 58 40 36 14 12 39 36	57 39 36 14 12 39		1 3 1 2 2 2	48 19 23 13 13 5 13 13	3 9.61 3 6.88 4 6.80 6 1.38 5 3.69	18 22 25 25 14 2 2 3 10 2 3 10	6.9 7.8 8.0 7.4 7.3 7.4 9.4 10.1 11.1
	3 2 3 3 3 4 3 5 3 6 3 7 3 8 3 9 4 0	40 48 48 517 47 41 38 34	27 31 36 40 23 24 30 27	24 16 23 15 10	1 1 1 2 1	1	5 7 4 6	1.		3 4 8 6 6 6 6 9 6 7 4 8 8 8 8 8 8 8 8 8 8 8 8 8 8 8 8 8 8	4 2 4 7 5 6 6 4 6 6 3 9 6 3 7 6 6 3 9 6 3 7 6 6 3 9 6 3 7 6 7 6 7 6 7 6 7 6 7 6 7 6 7 6 7 6		1	12 15 17 25 12 22 15 11	4 9.3. 3 9.7.0 4 3.4.0 3 7.9. 4 1.6.0 4 2.2.0 6 0.8.0 4 8.5.0	19 15 15 15 32 18 16 16 33 23 4	8.5 7.9 7.9 7.5 8.0 7.6 11.0
	4 2 4 3 4 4 4 5 4 6 7 2	5 1 2 3 9 6 2 5	2 4 11 5 2 10	27 12 43	:	1	4 4 5 1 2 3 9 3 2 4	3		451355 292	5 4 5 5 5 5 5 5 5 5 5 5 5 5 5 5 5 5 5 5	5	2	2 2 6 2 9 5 5 5 5 5 5 5 5 5 5 5 5 5 5 5 5 5 5	47.5	3 28	9.4 8.2 10.5
171	1	47	1.9	28			4.5	5		47	7 4 6	5		2 6	135.9	6 1.9	167

DETROIT, MICH.

Table 3.—CHARACTERISTICS OF HOUSING FOR CENSUS TRACTS, BY BLOCKS: 1950—Con.

**************************************		Al		units.by oo d tenure	cupancy	-	All dy by co	velling us ndition s ing facili	nits Ind		oupled dwe			Contra	ot monthly	Value* of o	one-dwelling- structures
Census tract	Block	Total	Owner occupied	Renter occupied	Vacant non- seasonal not dilap., for rent or sale	Other vacant and non- resident	Number reporting	No private bath or dilap.	No running water or dilap.	Total	Persons roor Number reporting		Occupied by non- white	Number reporting	Average monthly rent (dollars)	Number reporting	Average value (dollara)
171	2345678901 111	9559965588 8558885658	5873800365 2222 13552	4634 17326 1		1381	64396@3156 @53@@8565@	1	1	94075578966 8558885558	8494430746 83888835538	: 1	1	62371225 1125	4 416 77.66 73.94 67.18 9 4.00	4851158945 2222 2432	15.375 10.660 19.857 14.800 15.107 15.7105 14.920
	1234 1156 1189 1189 1201	26 51 80 60 37 39 60 116 87	24611 2315 2315 2316 266 66	2593265395 1345	2 2	1 1	25090 576689 6339 61187	2		25104789993 53339934	260 783 536 339 539 1123	2 1	2	2390265383 243 1341	6239 6265 114.83 69.33 554.75 547.75 37.69	2 8 3 0 2 0 0 2 6 0 0 0 0 0 0 0 0 0 0 0 0 0 0	15.6867 113.3333 16.400 12.953 12.953 12.265
	23455678901 2222222233	8 0 8 5 8 7 0 5 4 2 4 6 4 7	66628427494 66628427494	149 16679 2358 172	3	1 2	785 785 10943 10943 466	1 1 4 2	1	8858 7041 1091 103323 466	78 83 76 104 91 101 32 39 46 45	3 2 1 1	1 1	14864993868	40712 49712 46363 4723 4723 48734 48736 48741	66455 5545 851396	6.743 6.850 7.005 7.130 6.777 7.440 7.757 7.842 7.711
	32 33 34 35	46 ·54 ·8 6	3 2 3 6 3 5	13 17 5		1	4 6 5 4 8 5			45 53 8 6	4 5 5 2 8 6	1		13 16 5 1	4 0.2 3 4 4.6 8 4 8.2 0	21 27 3 4	7,895 7,574 10,333 10,500
172	12345567890	00029246146 54522324555	268 223 221 207 231	230 286 100 1241 235	1 2	1 1 1	54522324555	3 1	1	9899246136 4342232455	9699126174 4342832445	1	1	7986196504	57.78 69.710 102.16 50.75 39.00 47.39 487.50	18 111 22 30 13 109 221	10.61.6 13.27.2 17.38.6 16.12.5 8.83.3 6.400 12.01.7 10.02.3
	112 14 15 16 17 18 19 20 21	4833552 3352 48853 4853	2009026455388 2009026455388	2 4 3 3 3 3 3 2 2 3 3 5 5 5 5 5 5 6 6 6 6 6 6 6 6 6 6 6 6	1	1 3	473256 3356 438 485 7	6 3 1	1	433259 433359 44653	47325333334384652	1		2 3 3 3 3 9 1 1 2 2 3 7 4 3 3 7 4	103.09 1245.00 78.20 75.21 64.81 49.17 47.33 42.38	2972753 1418 218	15.4180 12.4840 13.73667 9.8677 7.776
	2345 2267 28901	4444 2442 3279 33552 6666	2527 1277 1128 1128 11463	2925 2150 11322 119		2 1	8432 8432 857 855 666	1 3 2 11 7 4 2	1 1 1	8448778358 8558	4442741334257666	1 2 2 1 1	4 9	290 305 305 305 305 305 305 305 305 305 30	4 0.5 5 4 1.3 5 3 9.8 0 3 6.8 0 3 8 9.8 7 4 7.4 4 4 7.0 5	138 120 117 22 310 330 332	6.7380 7.6806 5.5441 5.8458 6.657 6.671
	32 33 34 35 36 37	58 96 78 54 85 14	39 38 49 35 35 9	18 58 35 15 48 4	1	2 1	58 94 76 53 82 13	2 6 1	1.5	57 967 54 83	57 93 76 51 75	1 1	27	17 55 34 9 42 4	47.94 46.89 47.52 43.88 49.19 35.50	26 23 30 22 15	7,47 6 7,63 0 7,49 0 8,01 8 8,1 0 6 5,25 0
173	23 45 66 7 89 10 11 12	36445234833 47 656659 68	1666 364 3490 446 446 332 356	12892355840 111116 25	1 1 1 2	1 2 1 1 1 1	89445020821 2544656659 68	1 3 1 3 6 2 5 1 2	9 1 1 6	3544556659 68	8843039481 96 8544655659 58	4 1 2 4 1 1 1 2	39 42 54 38 139 38	12 111115 25	4 8.7.62 4 8.7.62 5 9.8.6 5 9.8.6 4 9.7.92 4 4.0.7 4 8.8 4 6.1	91110369562 833333333382 131	1380 6780674 67896548857 77488557 00 898548557 00 8985867 00 8985867

For renter - occupied dwelling units and vacant nonseasonal not dilapidated units, for rent.
For owner - occupied dwelling units and vacant nonseasonal not dilapidated units, for sale only.

Table 3.—CHARACTERISTICS OF HOUSING FOR CENSUS TRACTS, BY BLOCKS: 1950—Con.

			ll dwelling	units by or		-	All d	welling un	nits		cupied dwe			Contra	et monthly	Value' of o	ne-dwelling-
Clangua		~	an	d tenure	Vacant	 	plumb	ing facili	ties		Persons				rent ¹	unit a	tructures
Census tract	Block	Total	Owner occupied	Renter occupied	non- seasonal not dilap., for rent or sale	and non-	Number reporting	No private bath or dilap.	No running water or dilap.	Total	Number reporting	1.51 or more	Occupied by non- white	Number reporting	Average monthly rent (dollars)	Number reporting	Average value (dollars)
173	1 4 1 5 1 6 1 7 1 8 1 9	26 706 46 57 6	24 51 29 39 33 43	2 19 17 25 33			26 66 45 45 58 7	3 5 5 4 10 6	25 nn 9 2	20 70 46 46 57	2695576 4457	3 1 5 6 6	129 41 44 56	29 194 1 7 2 5 3 2	3 9.8 9 4 4.5 7 4 3.4 28 4 4 2.0 3	20 32 18 30 18 23	10.415 7.793 6.800 8.206 5.750 6.186
174	345 67890112	23569 43553 46438 4455	9 16 24 16 26 27 33	149 322 155 131 211	1	1 1 1	0458465884 83554454455	10 14 10 10 3	8 11 10 9 3	25568313814 2553464455	25568302888455	125315	2255425534607981	191 391 321 134 134 1300	3 6.3 1 3 5.3 1 4 1.5 1 4 2.9 0 4 2.9 3 4 2.4 3 4 2.2 3 4 5.2 3	5 6 3 4 14 14 19 17 11	6.900 5.1666 6.185 7.7014 6.5348 6.5300 6.5363
	11156789012 111222	430 555 260 1638 555 1077	99015586 23312862 12222 228	13 10 24 11 129 29 40 81 38	1 1	2 1	439 5460 1635 1635 1635 1635	2 1 4 9 2 1 0 1 2 9	12 10 9	44556781456 1535606	409 546 1577 5514 1054	1 2 2 2	265 358 17 23 26	130 124 117 228 339 37	3 5.59 4 7.08 4 5.99 5 0.55 4 5.07 4 5.07 4 7 4 7	20 22 17 9 14 114 117 25	7.2595 7.3566 7.3667 7.3671 7.371 7.371 7.371 7.371 7.371 7.371
175	1 2 3 4 5 6 7 8 9	7 4 5 6 1 0 4 4 6 6 5 9 5 7 4 7 5 8 6 5	247 228 188 127 236 234	50615 88572 8351 8351	1 1	2 1	7 3 4 3 3 4 3 2 9 5 5 7 4 7 6 5 5 6 5	1 3 2 3	8 3	74333 14333 6556 55785	733 1011 4114 556 577 65	1 1 1 3 2	3 2 6 2 5 4	7664584159 4878488833	4 2 9 2 2 3 4 9 8 1 2 9 2 3 4 9 8 1 2 9 2 3 1 2 9 5 2 8 1 7 9 5 2 8 1 7 9 5 4 2 2 7 9 5 4 2 2 7 9	17 118 112 110 218 118 18	85556033556 87709788837789788837789788
•	112 113 14 15 16 178 190	1375 114333359 122960	2161 22999 1999 1333	1137 952 6027 296 565	1 2 2 1 2 1 4	22 1 12	1370 1142 8843 8938 1068	5 1 5 7	3 1	134 1133 171 181 181 29 101 68	134 1629 700 819 229 985	5 22 4 4	1 3	13995561295 1395561295	47.53 49.50 49.50 49.38 49.38 49.38 437.14 545 457	99114	7.377 8.966 7.727 7.750
	81	5	1.	4	÷		4			5	5			4	3 2.00	1	
176	3 4 5	20 23 1	16 15	8			2 0 2 3			8 0 8 0	23 20	1		8	3 8.7 5 4 0.6 2	14	7,178 7,375
	6 7 8 9 10 11 12	58 47 55 23 26 28 44	28 25 13 15 15 28	30 22 42 11 13 16			5664536844	2 1 1		58 47 53 28 28 44	55 47 55 23 26 28 44		4 8 13	28 22 41 10 11 13	47,50 49,86 87,19 44,60 43,18 48,00 47,25	11 12 36 58 9	8.227 8.416 7.833 8.083 7.260 8.125 8.166
	13 14 15 16 17 18 20 21 22	5967968 2112365 12365	29514 2444157 2423322	29 114 18 26 73 4 30 27	1 1 1	1 1 1 2 1	53679 2454 2118663	\$ 2	1	5552426775554 12365	5384857353 12365		2	2034503 2227 323 325	4 9 2 6 3 7 1 0 5 1 1 3 0 6 7 9 1 3 2 7 7 3 2 9 3 3 3 7 7 7 0 4 6 6 0 8	14 20 1 23 30 24 29 11	8.164 9.030 15.108 12.550 10.541 16.275 9.318 9.000
	24567899012	4265538 7038 447 445 1311 74	170372 2373334 3373334 348	25 35 40 76 10 12 88 46	1	1	42 75 72 103 487 45 130 74	1 3	1 1	42 753 1038 486 451 1359 74	42 75 71 103 48 45 41 1269 74	2 2 1	1	23371 1824	52.30 56.48 44.27 47.75 52.00 51.41 58.26 46.20	896448968686111	8.525 8.716 9.716 10.875 15.433 13.273 10.406
177	3 3 3 4 3 5	91 97 69	35 35 26	56 60 37		2 6	8 7 8 4 6 5	2 2 2	1 1 1	91 95 63	91 88 62	1 1 2	4	53 56 36	5 3.6 2 4 4.1 4 4 3.1 1	8 7 15	18.250 10.742 8.706

Table 3.—CHARACTERISTICS OF HOUSING FOR CENSUS TRACTS, BY BLOCKS: 1950—Con.

		Al	l dwelling an	units by oc d tenure	cupancy		All dv by co plumb	velling ui ndition a ing facili	nits nd ties	Ood	upied dwel	ling uni	ts		ot monthly rent ¹		ne-dwelling- ructures
Census tract	Block	Total	Owner occupied	Renter occupied	Vacant non- seasonal not dilap., for rent or sale	Other vacant and non- resident	Number reporting	No private bath or dilap.	No running water or dilap.	Total	Persons roon Number reporting		Occupied by non- white	Number reporting	Average monthly ront (dollars)	Number reporting	Averago value (dollars)
176	367890 3390 4123 4434	224186072 1088849072	362791961 3243791961	57443951110	1.	1 1	77148075888750331	1 2	2	822 102 80 80 846 947 31	8982 798 450 451	111	23	7102949990 442949990 110	4 0 0 0 0 0 0 0 0 0 0 0 0 0 0 0 0 0 0 0	123773	9,475 9,900 9,428 9,500
	45 467 489 490 55123 555 555 555	1 2 4 5 5 3 3 4 1 0 5 0 0 8 4 2 9 0 6 8 6	16 18011 559 21709	105 3932 104 110 68 18 119 47	1 1 2 1 3 1	3	121 5534 1044 1669 888 299 86	5 2 1	2	1 4 4 3 3 3 5 5 7 9 8 9 6 8 9 6	1 8 5 2 5 3 5 5 4 5 5 9 8 8 8 6 6 6 6 6 6 6 6 6 6 6 6 6 6 6 6	2 2 1	2	100 3672 1007 44 117 44	4 9491888787 9 552599887 447865093883 455535584	4 4 13 19 18 9 15 21	7,000 8,250 6,307 7,431 7,475 9,503 10,833
	55556666666666666666666666666666666666	97 994 49 426 28 792 47	378 225 152 127 370 45	5676340552 215552	1.	1 2	9739491 3874947	1 6 3 2	2	99491587227 99445879947	99499586127 99449586127	1 1		55366333114991	53477 48157 41578 416084 46056 4112	88264525544 1444	12.250 8.625 6.208 6.583 6.575 6.200 8.500 13.333 13.397
	66670123456 77777777	99946 10705 5705 5765	38 408 27 95 35 233 34	59 451 89 81 22 23 41 31	1 2 1	124	98836767055 5576	10 2 1	1	9596767055 5576	975865764			54608819190 1233	59.61 41.84 45.40 48.21 39.37 47.73 48.19 46.38 75.60	7340658344 1 8888	1 4.2 1 4 9.0 0 0 9.1 2 5 7.5 5 0 0 6.2 0 0 8.3 9 1 7.1 1 6 8.9 3 7
	7789 7789 8123 888 886	9737770711151 67715136659	38 495 443 451 465 34 334	52 228 112 512 228 112		2 3	97379 746976 115649	5	5	9747874 6674 15649	8747874 6611269 15649	1 1 2		50 21 22 8 11 11 24	5 4.6 2 6 0.1 7 6 3.4 5 5 5 9.3 6 5 5 4.7 5 4 1.6 6 4 5 2.2 0	1531955056 142 4422	1227613 227613 122613 146015 918000 72899
	878999123999999999999999999999999999999999	71 591 718 1184 128 108 67	5 4 4 6 0 0 4 4 5 5 4 6 7 5 5 4 5 0	1894 6357 367 3703 17	2 1	1 3 1 2 1	692 8757 11910 1206 67	3		70 53 97 5 117 92 119 107 58	68 50 87 51 169 118 105 66	1 3 3		1 6 6 2 5 4 5 5 7 5 5 3 7 6 5 7 6 5 7 6 7 6 7 6 7 6 7 6 7 6 7 6	41.31 53.83 52.66 62.34 56.2.2 59.2.1 53.33 56.35	48 41 21 1 37 48	7,885 9,280 8,835 8,462
	97 98 99 1001 1003 1004 1105 106	4520 8520 8520 210860 210860 8520 8520 8520 8520 8520 8520 8520 852	257 460 460 133 338 183	17 34 18 200 147 181 62	1	1 1 1 1	451 758 517 1186 2100 12095 86	2 1 4 3 1	3	42 61 80 518 2185 2185 2195 810	420 6007311 105985 2108985	1 2	ì	164 332 191 191 144 177 80	5 5.0 0 6 5 8 2 5 9 5 5 6 8 2 5 7 3 2 2 5 5 1 7 7 5 5 1 1 7 9 6		7,921 7,062 8,107 8,362 13,000
	107 108 109 110 111 112	7 9 5 8 8 4 8 6 7 9 9	5546086 266	28 50 42 17 38 72	1 1 1	1	793 867 679	3 3		7 8 9 5 8 8 4 7 6 6 9 8	7 8 9 2 8 8 4 6 6 5 9 8	1 2 1		28 48 38 17 35 69	4 0.3 2 4 7.4 1 4 5.4 7 4 9.3 5 4 1.4 8 4 3.4 7	1 20	5.864 5.511 7.645 7.300 7.416 7.247
177	123456789	157 124 98 120 81 93 57 45	27 41 46 49 46 42 46 44 41	1 2 8 2 2 7 1 4 4 2 5 3 4 4 4 5 3 4 4	1	1 1 2	86	-		1553 123 98 120 90 71 57	56	3 1	.	1 2 0 9 9 5 0 0 7 0 0 3 4 6 4 4 1 1 4	57.343 51.940 60.91 63.63 63.83 71.36 59.85	1 3 16 21	11,333 10,043 11,809 11,600

Table 3.—CHARACTERISTICS OF HOUSING FOR CENSUS TRACTS, BY BLOCKS: 1950—Con.

		A		units by o	cupancy		by co	velling u ndition a ing facili	ınd	Occ	oupled dwel	ling un	ts		ot monthly rent ¹		ne-dwelling- tructures
Census tract	Block	Total	Owner occupied	Renter occupied	Vacant non- seasonal not dilap., for rent or sale	Other vacant and non- resident	Number reporting	No private bath or dilap.	No running water or dilap.	Total	Persons roon Number reporting		Occupied by non- white	Number reporting	Average monthly rent (dollars)	Number reporting	Average value (dellars)
177	10 11 12 13 14	48 115 43 59 120	36 54 43 39 49	12 60 20 68	1	1	47 113 41 58 118	1 3 1 7	23 1 4	48 114 43 59 117	46 110 42 57 117	1 2	2 3	11 56 19 67	4 9.8 1 5 2.3 9 6 6.5 2 5 5.7 0	368 416 22	11.875 11.208 11.707 11.437 11.818
178	123456789	688365 89565 4123	38 44 19 18 7 5 1	33994688 6536633 4023	8 6	5	695 887 9493 1447 4018 281	2 4 2	1 3	938265 68885 124128 4128	68380429 8854018 124018	1 2		184986630 12916	53.3.4 53.5.69 51.6.90 57.5.7 58.7.90 54.7.04	17 25 18 15	8.441 11.560 9.694 8.033
	10 11 12 13 14 15	135 145 119 71 95	37 46 21 11 16 16 12	89 143 108 55 79	1	1	125 132 140 116 64 95	1 2	2	126 135 145 119 71 95	120 134 143 115 71 95	1 3 2	2 4 1	8 4 8 6 1 3 9 1 0 0 5 1 7 7	49.40 48.76 68.47 51.19 59.27 50.00	20 93	11.020 13.020 10.777 8.666
179	16 1234567890	5 1897 55749 58147 81476	1 2 4050656750	4 2 7 8 4 7 3 7 8 6 0 7 8 6 1 1 5 6 1 1 5 6	5 2		52 977667 457495 80496 21	3 1 2 2	2 1 2	5 1897924956 5574958049 21	5 4 177758825936 21 1	22	1 2	4 2 584 78 78 76 76 76 4 1 1 5 4 4 2 1 1 1 1 1 1 1 1 1 1 1 1 1 1 1 1 1	4 7 7 4 2 1 5 8 1 5 1 5 1 5 5 5 5 5 5 5 5 5 5 5 5	627408872332 222	10.00 10.205 10.205 9.2833 10.0631 8.257 8.2590 9.4790
	11 12 13 14	100 80 134 107	45 43 34 35	5 4 3 7 9 9 7 1	1 1 1		98 80 134 106	1		99 80 133 106	98 80 132 105	1.	8	52 35 96 68	4992 4808 4807 44.55	25 37 29 17	9,998 8,959 9,082 9,235
180	123 456 789 10	441 554 577 7671 1015 217	7532340579 232340579	1569 1411 310666 198	1	1 2122112	444 554 377 736 671 1013 217	2 1	1 1	41 55 36 76 67 11 11 21 7	2126150 45536150 76701117 1117	1 2	17 24 153 153 151	11284699049 11383679 19	5 6.8 5 5 4 8.3 5 5 4 6 7.5 5 3 1 4 9.7 4 4 4 4 4 4 4 4 4 4 4 4 4 4 4 4 4 4 4	1211 256593	1 4266 1 3263 9.027 8.88 1 9.700 1 6.200 8.733
	112345567890	682 1178 2714 2714 2670 112	31 309 40 19 36 28 37 36 38	361 370 350 250 774 1833 73	2 1	1 1 2	672 1197 270 114 210 67 63 100	1438184	1212123	67 619 769 269 112 69 111	66195777 26157 2657 2677	22111111	1 3 5	36 30 85 34 240 71 170 30 31	5 0.9 4 5 6.5 3 9 5 0.8 8 4 8.1 0 3 4 3.7 5 6 8.5 8 5 1.0 4	4 3 3 12 8 5 6	1 6 500 16 875 17 333 17 333 8 08 3 8 500 15 600 14 500 8 48 2 7 75 0
404	21	5 5	31	24			54			5 5	5 5		1	81	4 5.5 2	17	7.705
181	1 2 3 4 5 6 7 8 9 10	45851 45851 45651 4065 2849 349	31438 331818664 3888	14 23 32 133 2 386 346	1	1	46859 1493065 133065 3860	1 1 2 4	1 1 4	45751455551406489 156489	4 4 4 4 5 5 5 1 4 6 6 5 3 4 6 3 3 5 5 4 6 3 3 4 6	10	i	14 19 26 127 2 1 369 331	81.00 57.05 56.88 62.58 54.76 56.55	16 16 26 23 22 2	13.500 11.444 10.031 9.343 15.733 15.246 19.500 20.386
	12 13 14 15 16 17	29 27 30 34 38 32	264 29 29 23 23 23	1 3 1 5 4	a	2	29 27 30 334 332			27 27 30 34 36 32	27 26 30 33		1 2 11	1 2	91.66	26 21 25 28	17276 16247 17500 15321 13419 14480
182	1 2 3	78 119 121	28 41 40	50 78 81	,		77 117 121	1	1	78 119 121		1 2		4 9 7 3 7 6	4 0.6 5 5 4.4 3 5 9.7 1	7	8,28 5 7,71

Table 3.—CHARACTERISTICS OF HOUSING FOR CENSUS TRACTS, BY BLOCKS: 1950—Con.

	†	abic 5						velling u		CENSU	12 IVV	.C15,	DI DI	LOCKS:	1950 — Co)11,	
-		Al	l dwelling an	units by od d tenure	cupancy		by co	relling us ndition s ing facili	nd	Occ	cupied dwe	lling un	its	Contra	ct monthly rent ¹	Value of o	ne-dwelling- tructures
Census tract	Block	Total	Owner occupied	Renter occupied	Vacant non- seasonal not dilap., for rent or sale	Other vacant and non- resident	Number reporting	No private bath or dilap.	No running water or dilap.	Total	Persons room Number reporting		Occupied by non- white	Number reporting	Average monthly rent (dollars)	Number reporting	Average value (dollars)
182	4567890112 112	25 447 3 4 5 5 3 7 6 1 3 7 1 4 3 5 3 7 1 4 3 5 5 3 7 1 4 3 5 5 5 6 1 5 6 1 5 6 6 6 6 6 6 6 6 6 6 6	299616593 142333 2	219 229 947 231 402 17	1 3	3	2500 1422 537 112	3	3	2 4433447510 1 6537510	2 4 4 0 8 3 4 4 5 3 7 5 1 4 0	5 2 1 1	2	209 18832 218 327 17	4 8 3 3 7 6 5 2 8 5 5 9 8 4 5 5 0 3 1 7 5 5 4 4	23 10 111 330 344 20	7.926 11.950 11.00 11.514 11.925 12.787 11.50
183	1234567890	8000 11551 1468 73292 227	445 455 459 111 112 105	3585 13736 2368 2165	1 2 2 1	1 22 11 11 11 11	796 1280 1151 143 731 226	1 1 3 1 20	1 1 1 20 1	8078 1078 1153 11447 3380 270	77 101 127 152 1042 71 327 67	1	2 1	35829272782 19272782 206	28 455357 4655317 469447 109140 109140 109140 109140	35 429 129 1165	9.025 7.752 8.466 6.744 8.171 11.333 7.680
	11 12 13 14 15 16	68 84 60 125 62 34	39 433 34 33 89 32	29 41 23 92 32 32	1 1	2	67 84 59 125 60 34	3 3	3	684 57 125 161 34	67 84 56 124 60 33	8 8	1 6 4	29 41 29 30 31	5 0.7 5 6 2.4 3 6 0.8 5 5 0.1 5 5 3.8 3	32 20 19 14 28	11.484 11.800 13.578 22.714 15.946
184	1234567890	642 1280 13763 14963 14635 1199	78294 1129 1123 1164	57 1055 1162 294 168 1148 1105	2 1 1 3	1 1 1	613 730 1355 1360 1189 1635 195	1112 2 2 1	1 2 1	17756239959 129539959 119539	00 1167 13568 1191 11961 128	3 1 2 1	1	5950889985 108854287	54751519 3553233022 47330514283 55654283	2 2 11 9 3 4	8.518 9.966 12.000 10.000 8.333
	11 12 13	235 132 276	17 31 22	217 101 251	1 2	1	232 124 264	2 6 1	2 5 1	234 132 273	233 126 271	1	8	209 93 240	4 8.3 8 5 0.1 0 5 1.6 1	1 9 14	6,611 8,464
185	123 456 789 10	331 334 334 337 346 105 105	310 330 331 336 240 337 40	1 1 1 1 3 3 6 7 4 8	1 1 1	2 1 2	33334604 33333334604 45039	1 1 1 1 1 1 1 1	1 2	302279364508 188	3302 3327 9336 3379 4534	2		1 1 1 1 2 2 3 67 44	6 5.6 9 5 3.6 2 4 7.8 8	1102 33335600 3335840 2335	20 0 8 4 4 1 1 2 5 5 8 4 7 1 2 5 5 8 9 7 8 1 2 1 3 4 6 1 2 0 6 1 1 2 1 3 6 1 1 3 6 1 1
	11 12 13 14 15 16	103 100 105 96 120 204	30 44 42 39 44 24	70 55 60 55 76 180	1 3	2 2	103 98 103 95 119 202	1 1 3 2	1	100 99 108 94 120 204	99 99 100 94 119 202	1 1 1 3	20	69 55 60 55 74 173	47.86 50.47 49.38 55.78 49.04 43.29	1.2	8,500 8,975 8,708
186	123456789910	92200 12000 1000 1000 1000 1000 1000 100	5319033473 21233 2233 233	5977932512	1	212	1 9 9 7 3 4 8 4 9 3 2 2 3	4 8 3	1	1088358 92952358593	89988338483 1958238483	1	8 7 1	52 94 75 37 2 5	5 4.4 0 4 8.8 9 6 0.5 0 5 3.1 8 6 3.6 0	1 1 1 1 3 2 2 2 3 3	8.343 17.3708 28.235 18.2360 19.012 19.156
	11 12 13 14	3 9 3 5 1 7 8 1 6 4	35 34 32 36	1 4 5 1 2 7	1	-1	39 35 177 161	1 3 1 3	1 3 1 2	38 35 177 163	38 34 177 161	4	6 11 28 61	2 1 134 124	4 7.2 2 4 7.8 7		12.185 14.121 11.486 9.333
187	12345678	152 245 359 1302 102 78 135	29 17 17 28 314 37 37	121 227 342 101 335 41 97	1 1		15193500 1301 1348 775	2 4 2 14 10	2 2 6	150 844 359 129 102 349 78 134	150 242 349 128 101 347 76 131	2 4 4 4 4 4 4 4 4 4 4 4 4 4 4 4 4 4 4 4	10 8 48 38 12 69	1177 321 321 98 61 327 39	4 2.1 8 4 4.68 4 1.3 1 3 8.8 0 4 2.6 5 4 5.3 1 5 5.9 4 4 5.9 7	14 23 16	8.166 11.625 7.178 7.347 9.187 8.820

Table 3.—CHARACTERISTICS OF HOUSING FOR CENSUS TRACTS, BY BLOCKS: 1950—Con.

		Al	l dwelling an	units by oc d tenure	cupancy		by co	velling un	nd	Occ	upied dwel	ling uni	ts		nt monthly ent ¹	Value of or unit st	ne-dwelling - ructures
Census tract	Block	Total	Owner occupied	Renter occupied	Vacant non- seasonal not dilap., for rent or sale	Other vacant and non- resident	Number reporting	No private bath or dilap.	No running water or dilap.	Total	Persons room Number reporting		Occupied by non- white	Number reporting	Average monthly rent (dollars)	Number reporting	Average value (dollare)
187	9	372	65	307			368	4		372	370	6	62	286	4 4.7 3		
188	1 2 3	67 69 19 157	35 33 8 27	31 35 11 129	1	1	61 58 19 156	1		66 69 19 156	66 65 19 154	1	3 8 5 6 1 1 5 2	28 34 10 118	5 8.5 7 5 0.4 4 3 2.0 0 4 9.8 9	18 9 6	11836 7411 7500
	4 6 7 8 9 10	158 58 75 58 137 157	37 14 34 35 23	119 44 41 23 114 125	2	1	158 58 72 57 134 156	8 2 1 1 3	1	156 58 75 58 137 154	152 58 74 56 137 139	1 3 1 21 21	53 24 51 47 16 136	119 43 39 82 112 107	4 8.0 9 5 0.9 7 4 4.3 6 4 4.9 4 4 8.4 9	15 7 21 24 12	8 6 2 6 71 4 2 8 3 0 9 7 9 1 6 8 4 0 0 8 3 7 5
	12 13 14	100 104 82	4 2 4 2 2 7	5 8 6 2 5 4	1		99 102 81	3	3	100 104 81	98 96 80		57 52 18	5 4 5 6 5 3	4 4.50 5 2.7 1 4 3.4 5	19 3 5	8.55 2 9.50 0 8.00 0
189	123456789910	1 2 5 47 69 37 3 1 5 4 4 1 1 5 7 1 1 1 8 9 1	139 130 261 116 117 20	1126 355 111 1923 387 189 68	1 4 1 3	2 4 1 1 2	125 453 634 211 499 1560	21 8 28 16 27 2	6 1	1 2 4 5 5 7 3 3 3 6 4 8 8 1 1 1 8 8	123 444 633 377 2053 435 153 117	1 5 2 10 6 1	3 7 6 2	10952 10831 1088 1387 1387	46.48 52.09 57.589 57.59 57.51 60.47 50.47 50.47	853558 112558 1459	13685 10800 9307 10220 107437 213300 10853 10832
	11 12 13 14 15 16 17 18 19 20	166 178 100 171 118 103 147 46 316	1699774488891479	144 162 79 138 967 114 294 33	1 3 2 16 2 4 2	5 4 10 2 3 3	162 1759 168 1103 146 294	24 56 166 26 7 24 15 44 8	1 31 1	160 171 88 155 118 199 143 311	158 167 88 154 118 197 132 295 41	1 0 1 1 3 6 1 0 1 0 1 0 1 0 1 0 1 0 1 0 1 0 1 0 1	1 2 3 8 1 2 1 9		8 28 4 5 8 7 8 5 3 2 3 9 3 3 4 4 4 1 6 8 3 6 8 3 3 7 7 5 1 8		8000 12166 11255 9147 8833 126025 17385
1.	21 22	139	18 19	121 145	5	1	136 163	25 39	1 1	139 164	129 162	2	15	116	51.15 51.01	6 5	8,916 8,500
190	123456789	8659958163 2363	5626510635 10635 12635	3 3 3 4 8 3 3 6	1	1 1 2	19 15 28 31	1	1	19 15 28 29	18 15 28 29		1 1 3 2	2. 3 4 7	7 0.0 0 5 6.2 5 1 0 7.8 5	43 19 15 3 19 14 30	360036 377230 233333 18338 18383 113571
	12 13 14 15 16 17	23 35 39 67 65 159	16 28 34 25 29 17	6 7 5 40 36 142		2	35	24		2 2 3 5 3 9 6 5 1 5 9	35 39 62 61	1 1	2 2 2 2 3 4 4 4 4 4 4 4 4 4 4 4 4 4 4 4	3 4 37 30	7 6.0 0 8 8.3 2 6 3.7 5 5 2.5 4 4 8.2 3 5 0.8 6	35 32 21 38	15133 14200 11390 10142 11027 13541
191	123 44 56 78 90 11234567 1167 1178 1199	1453614333332955 2743861115773	29 28 20 46 49 29 31	2443536 26535792222 273222652	7 2	1	31 20 28 33 5 164 11 76 31 57	11 22 2	1 1 1	29 35 55 163 126 133 57	142702570		1 1 1 1 1 1 1 1 1 1 1 1 1 1 1 1 1 1 1 1	5 8 1 1 3 2 5	6 5.00 5 0.00 1 3 2.8: 4 3.7: 6 7.8: 4 6.9: 5 7.6: 6 3.5:	32 90 28 28 14 23 30 22 4 24 11 11 5 28 28 28 4 28 28 4 28 4 4 28 4 4 4 4 4	12.58 42 12.22 26 12.62 17 11.46 25 12.00 4 35 12.00 4 35 9.71 61.65 59 9.71 61.65 59 9.92 13.75 59 9.92 13.75 9.92 9.92 13.75 9.92 9.92 9.92 9
201	23 34		32	27	'] :		5 5 7 4 4	7] 5			7 5 9	∍		28 26 14	3 3.8	4 22	7.36 €

Table 3.—CHARACTERISTICS OF HOUSING FOR CENSUS TRACTS, BY BLOCKS: 1950—Con.

		Al		units by o	cupancy		by co	velling un ndition a ing facili	nd	Occ	cupied dwe	lling un	ita		et monthly rent ¹		ne-dwelling- ructures
Census tract	Block	Total	Owner occupied	Renter occupied	Vacant non- seasonal not dilap., for rent or sale	Other vacant and non- resident	Number reporting	No private bath or dilap.	No running water or dilap.	Total	Persons roor Number reporting		Occupied by non- white	Number reporting	Average monthly rent (dollars)	Number reporting	Average value (dollars)
201	56789111211314	486469151172	244 239 265 259 2106 17	24 113 20 23 12 10	1 1 1	2	466 339 439 335 117 22	2 1	2 1	4552 465 461 431 171 21	484 332 45 441 331 71	1 1 1		2139320 1211 1211 14	3 9.6 5 3 7.3 3 3 4 5.3 3 1 4 1 4.7 5 3 4 8 0 4 0.2 5	22 216 15 12 18 17 6	7,3,23,0 7,3,23,0 7,5,5,48,5 7,5,5,48,5 6,7,23,5 4,9,8,8 6,5
	1567890 11890 12334	3857 4357 463 499 493	17 18 23 21 22 21 16 33	159 124 244 307 150	1	1	338 435 47 463 488 489	3	2	3475 445 45 489 493	3475 452 453 453 453 453 453	2		1312206349 23232149	3 8.3 1 4 8.5 6 4 28.5 5 4 3.4 5 3 9.8 4 3 9.8 3 4 3 6.5 7 4 7.5 7	10 115 16 16 15 14 25 25	6.790 7.721 7.716 7.4062 7.400 6.891 5.994
	88889918345	61 542 312 118 118 35 43	2322225235 1162	3 3 8 1 9 1 0 5 5 5 5 5 9 2 0	1	2 1 2 5 2 1	592 425 122 118 118 35 43	3		61 51 32 10 117 118 35 42	619 4132 710 117 18 35 42	1	1	318905555599 1111	4 1.9 0 3 7.8 4 3 3 4.5 0 3 7.0 0 3 (4.0 0 4 0.2 6 4 8.8 9	17 16 19 15 1 4 7 11 6	7.082 8.031 7.084 6.740 7.625 8.285 6.285 6.285 8.416
	33390112 443444444444444444444444444444444444	30 21 30 27 37 20 8 45	1843 185 185 135 146	1 1 7 7 9 2 7 6 0 3 3		1	30 21 30 25 36 18 44 70	7 5	7 1	2910 2770 2770 459	29 21 30 26 37 19 44 65	1 2		10 6 7 9 11 6 1 9	43.30 41.66 44.57 37.77 42.81 34.33 41.77 42.82	1 8 20 12 19 12 18 37	7.0 4 1 7.1 7 5 6.9 2 0 6.9 5 8 7.2 3 6 6.8 3 3 7.1 6 0 6.5 2 1
	4 6 4 7 4 8 4 9	8 2 11 8	5 8 8	1		1 2	1 1 8			7 9 8	7 9 8			1		3 8 8	6.833 6.625 7.500
202	1 2 3 4 5 6	25 52 73 46 26	21 41 40 34 20	4 9 33 12 6	1	1	25 51 73 46 25	1 5	1	25 50 73 46 26	24 48 73 46 26	2		3 9 33 12 6	5 9.3 3 4 8.8 8 4 5.0 0 4 1.2 5 4 2.5 0	2059 209 19	9.400 8.685 8.172 7.806 6.089
	1 0 1 1 1 3	26 24 7 23	24 17 6 13	7 1 10			2 4 2 4 7 2 3	3 5	1	26 24 7 23	26 24 7 23	2		7 1 10	3 0.7 1 4 0.0 0	2 2 1 7 5 1 2	6.818 6.035 5.700 7.683
÷	145 116 117 118 1212 224 235	2076557665729	14 27 50 69 46 46 15 10 23	16 14 10 20 4 36	1	1 2 1 1	2558468855 6855 129	1 1 1 3	3	20 366 636 636 665 192 129	83683536989 1189	1		68 16 13 10 19 4 26	43.66 36.00 40.75 40.46 37.00 41.78 48.75 53.50	12677689163916382	6.883 6.76537 7.2936 6.408 6.004 7.766 6.776
	26 27 28 29 30	31 45 41 15 29	27 28 34 9	16 6 6 10	1.	1	30 44 41 15 25	8		31 44 40 15 29	43 40 15	1		16 6 5 9	5 0.0 0 4 5.1 8 4 7.6 6 3 0.0 0 3 5.3 3	8	6.812 6.817 7.693 6.125 5.164
203	2 3 4 5	28 39 34 2	26 32 29	2 6 5		1	28 39 34	2	1	2 B 3 B 3 4	ା 38	1		1 6 5	4 6.3 3 5 9.4 0		9.412 11.500 9.311 8.366
	7 8 9 10 11	6 1 15 5 24 16	12 3 17 8	2 2 7 8	1		1 5 3 2 4 1 6			1 4 5 2 4 1 6	1 4 3 2 4	1		2 1 7 8	4 5.0 0 5 8.6 2	10	9.130 9.384
	12 13 14	3 8 4 0 3 5	29 30	1 4 1 0 5		1	3 3 3 8 3 5	1	. 1	3 6 3 9 3 5	39			13 9 5	4 6.4 6 8 2.6 6 5 0.4 0	21	11.045 10.166 10.403

Table 3.—CHARACTERISTICS OF HOUSING FOR CENSUS TRACTS, BY BLOCKS: 1950-Con.

•		A.	ll dwelling an	units by o	cupancy		by co	welling us indition s ing facili	nd	Oce	oupied dwe	lling un	its		et monthly		ne-dwelling- tructures
Census tract	Block	Total	Owner occupied	Renter occupied	Vacant non- seasonal not dilap., for rent or sale	Other vacant and non- resident	Number reporting	No private bath or dilap,	No running water or dilap.	Total	Persons room Number reporting		Occupied by non- white	Number reporting	Average monthly rent (dollars)	Number reporting	Average value (dollars)
203	11678901130133333	3795650 6630 4011 1148	238 480 455 337 100 6	12 9 13 15 18 10 4	1 2 2	1	379 554 552 552 311 148	1	1	357 663 663 311 18	35735555555555555555555555555555555555	1 1		13 15 14 18 9 4 1	4715 4722 5080 4957 4711 4811 6775	19 37 41 34 19 237 10	10031 9932 11826 10800 13210 14239 13500 10000
	888833355678918	264154111857741 25122112211221122112211221122112211221	212423 54423 2200 11263 1111 11242	5 27 3 1 1 1 1 1 2 2 2	5 7 11 12	1	2555441211B75774	2	1	25544111837654 111111111111111111111111111111111111	2641154111637654			4 2 6 3 1 1 1 1 4 1 2 2	5 1.5 0 5 0.3 3 4 5.6 6 5 5.7 5	11 539 139 130 180 182 169 3	12563 12038 9374 12526 10225 9777 1026 10227 1026 1026 1026 1026 1026 1026 1026 1026
	444567890123556 5555555555555555555555555555555555	147 4160 4418 1165 1165 147	9779370901153147	3 147 134 141 28 11		1	1 47050411195547 1 1 1 1 1 1 1 1 1 1 1 1 1 1 1 1 1 1 1	1 2	1	17160440896447	1 7150 4350 4401 1166 447	1	•	3 13 6 12 1 1	5 6.0 0 4 7.9 2 5 3.0 0 4 6.9 1 4 6.8 3	6765329084347 128219084347	10.65 0 11.68 0 11.63 1 10.67 2 11.05 6 9 11.78 9 11.78 9 11.42 6 2 14.66 0 14.50 1 11.50 1
	55566666666666666666666666666666666666	6444465B9004	6 166 297 2360 330 4 4	88588285	1	1	76444 3333 3333 533 54	1	1	64445538894 235533534	-64445588884 233355534	1 1	-	88578885	57.12 44.37 66.80 75.57 52.87 61.37 95.80	6 8 21 22 17 18 35 24 40	1308 11337 11431 1245 11539 11688 10776 888
	6667712347756777799	216056735585969 24544455532321	19044499575801669	65172685732	1 2 1	2 1	2160556735585969	1 3 1	3 1	196956733374869 444553374869	196956733364769 144445532321	1		65162605732 1112	4 7.3 3 5 4.5 4 5 0.5 4 5 7.5 0 5 3.9 1 5 0.7 0 5 1.4 0 5 4.7 1 4 8.6 6	17 367 377 326 325 18 18 266 19	7.65 % 9.64 % 10.64 % 11.86 % 11.86 % 11.87 % 11.52 % 15.64 % 15.64 % 15.64 %
	81 83 84 85	6 126 35 25 27	6 11 23 29 21	1 0 3	1	1	9 12 23 33 24 9		-	6 11 25 39 84 9	6 11 25 39 23			1 9 3	5 2.1 1 6 0.3 3	6 11 19 27 18	13.58 ; 16.72 ; 13.25 ; 11.13 ; 9.68 ; 13.30 (
	H923456789967100123410678	3212534592885523697 11253459241523697	2519559455611551554 122211351554	1 0 5 0 4 1 2 2 7 2 1 2 2 3 7 0 5 4 3	1	1 2 1	22 12 52 4 59 2 5 5 5 2 7 6 9 6 2 1 1 2 5 2 4 5 9 2 5 5 2 7 6 9 6 2 1 4 5 2 1	1	1	211253449083423697 21353449083423697	2111242 2111242 11242 11242 11244 1124 1124 11244 1124 1124			5 2 7504512269552	5 8.6 0 7 7.4 2 5 7.4 0 5 62.5 0 6 22.5 0 7 4 9.6 6 5 1.3 3 4 62.0 6 5 1.6 6	19838153761879753	1533751 1333751 1333751 134350 1134350 113436 113436 113436 11436 113436 11436
204	123456	27 40 38 39 39 27	2 1 3 0 2 A 3 0 3 4 2 6	10 10 9 5	. •		27 39 38 39 38 27	1	1	270 40 33 37 27	27 40 38 38 27		- - - - - -	6 10 8 9 4 1	4 4.8 3 5 4.5 0 5 3.2 5 4 2.4 4 4 6.2 5	20 22 23 20 27 25	10.17! 10.67? 11.12! 10.47! 10.75!

DETROIT, MICH.

Table 3.—CHARACTERISTICS OF HOUSING FOR CENSUS TRACTS, BY BLOCKS: 1950—Con.

			l dwelling	units by oc			by co	velling un ndition a ing facili	nits nd		cupied dwel			Contra	et monthly		ne-dwelling- ructures
Census tract	Block	Total	Owner occupied	Renter occupied	Vacant non- seasonal not dilap., for rent or sale	Other vacant and non- resident	Number reporting	No private bath or dilap.	No running water or dilap,	Total	Persons room Number reporting		Occupied by non- white	Number reporting	Average monthly rent (dollars)	Number reporting	Average value (dollars)
204	78901231456	0642771329 3612125554	9114925511245178	15 24 42 5 22 4 8	1 1 2	1 1	0642770329 1255549	2 2 1	2 1	3664167135516	3664167130545	1 2	1	15 2414138	5 6 2 6 5 3 2 5 6 4 3 5 4 1 .6 6 5 7 .6 2	844486411 8448844830	1 2 3 3 9 9 1 0 .8 2 8 8 7 .7 2 8 8 7 .2 6 6 2 1 2 .1 9 7 1 1 2 .2 0 9 1 2 .3 1 3
	17 189 201 201 203 203 203 203 203 203	66643708413 6708413	48 50 48 31 30 31 25 23 30	132 1151 117 87 113	1	1	62 62 63 42 43 43 43 43 43 43 43 43 43 43 43 43 43	5		1232792413 6664333223	612311792413 333233	1	1	132 140 106 97 13	51.84 54.00 511.14 50.750 62.50 57.77 48.71 25.33	6774M@M@@	9.838 9.924 10.700 10.979 10.391 11.477 10.491 12.104 13,241
	289 301 323 334 336 37	27 12 27 23 12 19 6 4 18 20	14 12 12 11 19 64 18	13	1	1112	37 116 112 196 18	1		272611196480 111196480	27 12 16 11 11 19 6 4 18 20	1.		134	3 5.8 4 8 5.2 5	72111196487	8.5.00 1.3.5.50 1.4.1.18 1.4.6.36 1.5.7.00 1.4.1.9.4 1.3.2.35
	38 39 40 41 43 44 46 47 48	14 13 66 17 28 38 45	14 3 11 64 17 26 38 16 29	1 34 22	1 2 2	1 5 6	144366768 1268 1360 1360	3		1 4 3 1 1 6 4 7 7 7 8 8 9 5 1	14 3 11 64 17 27 38 40 51			3 4 2 1	9 6.0 4 8 7.5 2	1431667 1667 1758 166	1 5 3 4 3 5 4 3 5 4 3 5 4 3 5 4 5 6 6 6 6 6 7 7 5 2 7 6 1 1 2 2 2 2 1 1 2 2 2 2 1 1 2 2 2 2 1 1 2 2 2 2 1 1 2
	9012345679	321 15 106 20 116 20 116	308 111 15 169 18 18 18 5	23 22 1	1 1 1	3 1	32130560916			32 21 13 10 15 19 19	321 133 105 19 19 19 5	1		2 3 2 1	39.33	30 179 99 155 198 188 5	10723 1089227 103777 133608 1148087 148087 14900
	60 61	25	1 24	1	8		3 85			25	24			·		24	1.5.720
205	123455678910	15 730 21 19 19 32 42	43 636 836 117 328	3 3	3		5 730 2199 199 320	3 1 1	1. 1. 1.	5 73 30 81 16 19 38 41	30 21 16 19 8	1		1. 8 4 1 2 2	60.00 48.75 79.66	19 15 16 6 32	9.666 10.281 8.984 8.805 9.763 10.393 10.575 11.143
	112 13 14 15 16 17 18 19 20	20 46 15 10 22 24 3 9	16 42 13 8 7 20 21 28 3	24 22 126	2 2 2		19 45 15 10 21 23 9 23 3	2		1846 1510 7022 3092	46 15 10 7 20 22 30	:	1 1	23 11 1 1 1 6 3	4 4.8 3	1 2 8 7 2 0 2 1 2 7 3	16486 9437 8450 8450 10688 9500 10688 9500
	212234425 234425 26889031	25 12 11 32 28 22 31 32 29	21 11 10 30 27 22 28	4 1 1 1 1 3 2		1	25 11 11	1		2111 2111 22112 255 255 255 255 255	25 12 11 31 28 30 33 33		1	3 1 1 1 2 2		18 10 9 24 23 24 27 27 28	15.05 5 10.80 0 10.33 3 11.1.9 5 10.41 6 8.91 6 12.03 5 11.64 5 10.98 5
	33	3 0 1 9	29	1	ļ		30			30	30	,	1	1 1		28	9,264

Table 3.—CHARACTERISTICS OF HOUSING FOR CENSUS TRACTS, BY BLOCKS: 1950—Con.

		Al		units by od d tenure	cupancy		All dy by co plumb	velling un ndition a ing facili	nits nd ties	Occ	cupied dwel	lling un	ita	Contrac	et monthly	Value ² of or unit st	ne-dwelling - ructures
Census tract	Block	Total	Owner occupied	Renter occupied	Vacant non- seasonal not dilap, for rent or sale	Other vacant and non- resident	Number reporting	No private bath or dilap.	No running water or dilap.	Total	Persons roon Number reporting		Occupied by non- white	Number reporting	Average monthly rent (dollars)	Number reporting	Average value (dollars)
205	3567890123 3535334423	1731 1270 1398 3394 335	1789651333 835133348	1 2 1 3 6 4 5 3	1 1	2 1	1630799 12799 3399 3394 335	1 1 2 1	1 2 1	1 7317877845 333333333333333333333333333333333333	173 117 238 337 338 338 335	1 1 2 1		1 2 1 2 6 4 4	37.83 69.00 48.25 58.33	17 86 331 311 333 32	1409 6.62 1276 9.11 9.19 9.51 1101 11.15
	4567890123	3154 316 316 316 317 313 313	31146 1146 3311 3326 232	4 5 1 5 7 5 1		1	38 14 136 356 463 333 333	1 1	1	311333673333 311333333333333333333333333	38 114 36 35 46 33 33 33		•	4 1 3 1 7 4 1	8 5.0 0 3 0.6 6 4 7.0 0 4 7.4 2 4 0.0 0	37 144 300 233 246 288	10,89 11,33 11,33 110,96 111,17 10,08 8,65 10,88
	5 4 5 5 5 6	12 31 13	11 31 11	2			12 31 13	1	1	12 31 13	12 31 13	1		1 2		10 30 11	9.00 9.87 11.22
206	468901125115617	9693206348 2226348	749 2219 2319 1248	111281	2	2	76932053348 8 22253348	3	2	7495205548	7 4 9 9 3 2 2 2 2 2 2 3 3 4 8 8	1.		1 1 2 1		6392192147 8 22192147	5.46 110,16 10,16 14,15 10,28 10,38 8,06 14,03
	1122224567	88888698205	27672264228 21280	121424	1	1	78886688205 222221133	1		88888688895	27888688295 11235	1 1	i	1 2 1 4 2 4 1 5	66.75 81.25 62.60	755600000000	9 21 3 6 9 21 3 6 1 2 3 4 0 0 1 1 2 0 8 4 1 1 1 0 1 1 1 0 1 1 1 0
	8901R3 4568	51209363363 51209363363	44 108 289 299 41 30 47 23	521 34265	1 1 1	1 1 1	51329253363 51329253363	i i		9299252363 4122343523	3 %			5 2 1 3 4 6 5	93.00 61.66 63.25 51.33 130.00	4 4 9 7 9 7 9 8 7 1 1 3 2 3	12.09 11.99 11.53 11.99 12.69 14.43 11.88
	3904123445445445445445445445445445445445445445	337 337 344 3439 337 26	29 34 32 34 34 31 37 36 35 26	2 2 3 1	1 1	2	327 377 338 435 339 377 85	1	1	364 334 334 339 3366	33 36 34 38 44 35 39 39			422 2 25231	4 5.50 8 2.00 4 8.3 3	28 29 31 41 30 37 35 36	12.89 13.06 10.86 10.41 11.99 10.75 11.63 10.10
	9012345689 4555555555555	958 2854 3339 33916	95 257 333 332 332 328 304	111111112		1.	9584 1584 334 33916 236	1	1.	95 84 333 333 831 836	28 34 33 33 33 29	1	1	1 1 1 2		8563228994 12333322894	8.2 12.1 11.6 10.4 11.5 12.7 11.0 10.8 12.1
	60 61	20	19 7	4	1		1.8 1.1			19 11	19		:	4	71.50	20	12.3
207	1 2 3 4 5 7	5 1 2 6 13 5	3 7 4	3 6			5 1 3 5	2		6 13 5	6		\$7	1. 3.5.1	4 5.0 0 4 8.6 0		9,3

Table 3.—CHARACTERISTICS OF HOUSING FOR CENSUS TRACTS, BY BLOCKS: 1950—Con.

			dwelling				All dw	elling un	its nd		upied dwel		-	Contrac	ot monthly	Value* of o	ne-dwelling-
Census tract	Block	Total	Owner occupied	Renter occupied	Vacant non- seasonal not dilap., for rent	Other vacant and non- resident	Number reporting	No Private bath or dilap.	No running water or dilap.	Total	Persons roor Number reporting		Occupied by non- white		Average monthly rent (dollars)	Number reporting	Average value (dotlars)
207	89 10 112 112 114 115 117	24441603749	85423232557 25423232557	1928 4611 11291	or sale	1	2440 2440 130 23649	8.58	22	213441 13169364 23664 538	1340693636 24131232636	1		1928 837 1117 279	81.66 81.85 34.66 514.63 40.67.2 40.15 45.55	19 131 211 117 119 1161	10.868 11.032 11.909 11.3590 8.882 9.973 10.000 5.9604
	11901234567	4889 3358 3358 3373 14	93371136939 1236939	12 14 15 7 7 12 7 8 10	1	1 1	398 388 338 338 337 337 337	3 3	2 2 2	417884853337334	41 244 338 338 337 337 34			123 127 7 116 8 105	41.16 347.66 378.28 43.14 46.36 518.75 48.36 54.70 56.60	2099379 1379 121498	7.011362 6.11362 6.1514 7.184 9.9189 9.0219 10.375
•	28 29 31	5 2 4 2 2 4	37 36 21	1 5 6 3			5 2 4 1 2 4	1	1	5 2 4 2 2 4	5 2 4 2 2 4	1		1 4 5 3	6 5.4 2 8 3.4 0 6 0.6 6	37 33 20	10872 11530 10800
	3 4 3 5 3 6 3 7 3 8 3 9	100 38 34 27 38	7 16 30 29 24 25	24 65 53 11	1 1 2	1	10 20 38 33 26 38	1 3	3	9 20 36 34 27 36	9 20 36 34 27 36		1	3 4 6 5 3	4 8.3 3 5 1.7 5 4 7.5 0 5 9.6 0 4 7.3 3 3 9.0 9	25	7.1 2 5 1.1.1 3 6 9.3 3 2 9.7 7 0 1 0.3 6 5 6.2 4 1
	40 412 444 45 46 47 489 50	343113965558 133965558	8 4 0 3 2 1 1 2 7 9 0 3 2 9 4 4	6 17 10 5 8 15 3 6 4	. 3	1.	393133954358 133954558	2 1	2 3	30 477 331 132 37 455 35 18	37 45 35 35	:	L	698 594 1364	3 5.8 3 3.7 8 5 3.5 0 4 0.2 0 5 0.1 1 5 3.5 0 4 9.3 3 4 2.1 6 5 2.0 0	19 20 11 22 20 22 29 24	6790 6552 7552 75995 10452 110793 107412 107442
	1834567890 5555555556	66671 871 1180 3368 366	446935118 21123333	5 7 8	4		6668708180328385454		·	66 87 318 266 368 466	6 27 20 18 26 35 38		1	12115 15675	47.28	25 26 26 29	8,000 7,692 7,352 8,076 9,704 11,076 11,075 11,075
	61 62 63 64 65 66 67 69	5 4 2 4 4 2 4 2 3 5 3 6 1 9	2 4 5 3 1 8 2 8 2 9 3 0 2 7 1 6	4 1 6 1 4 1 2 4 8	1 1 1	1	36	1		3 2 5 4 4 1 4 3 5 5 1 2 1 2 1 2 1 2 1 2 1 2 1 2 1 2 1 2	2 5 4 2 4 2 4 2 4 2 3 3 5 7 1		1 2	1 4 3 1 6 1 3 1 0 4 7 1 1 1	5 2.1 6 4 3.3 0 4 4.3 0 6 9.0 0 4 7.8 5	5 21 5 1 4 20 2 25 2 27	9,014 10,590 10,300 10,018 11,295 11,133
4	71	3 6	36	,			3 6			3 6	5 36	5				33	8.557
208	1 2 3 4 5 6 7 8 9	289 77 55 44 89	17 23 31 36 36 36 36 36 36 36 36 36 36 36 36 36	1 4 1 6 1 6 1 6 1 6 1 6 1 6 1 6 1 6 1 6	1	۱	8297504250 1. 4250	1 2 3 1 2 2		2275544421	2 2 2 3 5 5 5 5 5 5 5 5 5 1 1 1 1 1 1 1 1 1 1	23 14 4 3 2 5 1 1 1 1 1 1 1 1 1 1 1 1 1 1 1 1 1 1	1.	1 55 43 43 14 16 21	51.2 49.0 45.8 4 4.6 7 4 3.7 4 4.6 5 1.2	12355535551594	10.521 10.300 9.148 9.100 8.892 9.800 9.100 8.875
	11245	5 5 5 5 5 5 5 5 5 5 5 5 5 5 5 5 5 5 5	39 39 39 39 39	1 1 6 6 6 6 6 6 6 6 6 6 6 6 6 6 6 6 6 6	3		2 1 3 3 4 3 3 4 3 4 3 4 3 4 3 4 3 4 3 4 3	3 2 3 3 3 4 4 4 2			4 7 5 9 1 4 2 3 0	4 7 4 8 5 1	1 2	1 6	29.0 52.6 53.1 36.5 57.5 57.5	0 6 3 5 5 6 3 6 3 6 3 1 8	8.166 9.677 6.550 9.717 13.150 9.816
e e to	8:	3 86	1	4 1			8 8	5 2	8	2 9				1 3		0 1:	

Table 3.—CHARACTERISTICS OF HOUSING FOR CENSUS TRACTS, BY BLOCKS: 1950—Con.

		1	ll dwelling				All d	welling u indition a ing facil	nits and		cupied dwe			Contra	t monthly	Value of c	ne-dwelling- tructures
Census tract	Block	Total	Owner occupied	Renter occupied	Vacant non- seasonal not dilap., for rent or sale	Other vacant and non- resident	Number reporting	No private bath or dilap.	No running water or dilap.	Total	Persons room Number reporting		Occupied by non- white	Number reporting	Average monthly rent (dollars)	Number reporting	Average value (dollare)
808	2567899012334 28333333	9303484449 4433334488	4490894815 %&%%%%%%%%%%%%%%%%%%%%%%%%%%%%%%%%%%%	5912699624	1	1	93034833443349	8		9502485459 445554482	930 440 348 3443 4439	1		5 4 1 2 4 9 9 6 1 4	5 2.60 4 6.36 5 1.36 4 8.55 4 9.11 5 2.16 7 6.50	3450586468 8838888318	8.1.66 9.2.91 10.2.80 9.1.90 9.1.04 11.7.92 9.0.87 9.1.87 9.1.87
	35 36 37 38	48 32 38 45	33 29 29 35	15 3 8 9		1	47 32 38 44	.1		48 32 37 44	48 32 37 43	ន		15 8 8	51.00 48.00 48.75 43.62	24 26 22 29	9,262 9,176 12,859 9,403
209	1234567890	180 387 440 403 839 4	12940 2940 335 332 222 221	6 11 4 7 9 14 12 5 3 1	1	1	18 40 38 37 440 40 33 23			18 40 38 37 40 40 38 34	180 387 337 400 389 403 834			6 11 7 9 14 15 13	4 1.3 3 4 4.4 5 4 5.7 1 5 7 7 0 5 10.0 6 4 6.4 6	107997714322356	7,255 9,351 9,351 9,451 8,991 8,590 9,34
	1123 113 1145 1178 1190	8967316595 11345	48 40 25 19 10 27 36 48	4516223 223214807	1	2	89587315394 645315394 5454	1 1	1 1	8967216585 1345	876672 64521 5315485	1		499412213697	47.34749.45 49.45 47.48 47.88 48.04 44.30 47.66 57.71	26 20 30 19 10 24 32 41	9,442 8,973 9,126 8,857 9,000 10,791 11,109 10,853
	1234567012	51771535822 377762222	2524131287 4465642211	38557493644 201111	1	1	5177762808 31777628808	, 1	1	5537715848821 77688821	5116 77149928000	1.	. 1	111 2514 17 115 153 535	5 5 5 0 0 8 4 5 5 5 7 8 8 4 9 3 3 3 3 4 7 6 0 0 0 4 4 8 0	43312728853 447211111111111111111111111111111111111	11.541 9.531 8.843 9.095 8.902 8.1238 9.666 10.866 10.038
210	23 45 67 89 10 11	842145744 842145433	4509997177 131 15322	2602628577 1 211	1 1	1	8011615743 848145433	1 2 1	1	840151564 84145433	610151 242151 45433	1.		2 1 2 1 2 1 1 1 1 1 1 1 1 1 1 1 1 1 1 1	4 3.1 6 5 4.0 0 4 7.4 2 4 3.2 8 4 4.4 4 5 0.7 5 5 4.2 8 4 0.5 0	105 125 1 8 164 275 222	10.333 8.000 8.764 7.592 7.7596 9.708 9.537 9.537 10.195
	2345578901 1111222	44082708720 44708720	5471072068 5525454422	5611736662 111736662	1	1.	1082707720 443444434	α α		400 342 470 446 340 4630	408847047510	1	1	5 10 10 7 8 6 4 11	5 6.20 4 0.40 4 7.70 5 7.50 6 1.00 4 9.66 3 9.33 3 7.50 4 7.63	29216 25216 25350 250 219	9.586 9.396 9.476 8.496 9.185 9.185 8.747 10.190 10.263
	&M 450001&M	45947543994 4594754344	866 484661 848 888888	9387769333	8	1	1957183883 4594334344	1 3211	321	45947 47183 4343 444	0937183994 4594334344	1		7376768312 1212	4 1.3 3 8 6 7 7 7 1 5 3 8 .5 4 4 9 7 7 1 6 1 0 0 5 5 0 9 7 5 4 8 2 7 5	26 37 16 21 31 28 19 17 25	8.884 9.162 8.281 8.333 8.612 8.625 9.441 8.960
	34 35 36 37	3 8 8 4 2 8 2 2	32 47 20 13	4 3 7 8 9		8	36 84 27 22	1 1 1	1	3 6 8 4 2 8 2 2	35 87 22		1	3 7 8 7	4 6.25 4 6.05 3 8.37 4 2.00	30 21 12 8	8,466 10,095 9,375 8,712
211	1 2	8 4 67	15	6 6 3 7	s	1	8 4 6 7		•	8 1 6 7	7 9 6 7			65 37	5 0.8 4 4 7.3 7	12 24	8.375 7.508

Table 3.—CHARACTERISTICS OF HOUSING FOR CENSUS TRACTS, BY BLOCKS: 1950—Con.

		A	ll dwelling ar	units by od	cupancy		by co	velling us ndition a ing facili	ınd	Oce	upied dwe	lling un	its		ct monthly rent ¹		ne-dwelling- tructures
Census tract	Block	Total	Owner occupied	Renter occupied	Vacant non- seasonal not dilap., for rent or sale	Other vacant and non- resident	Number reporting	No private bath or dilap.	No running water or dilap.	Total	Persons roor Number reporting		Occupied by non- white	Number reporting	Average monthly rent (dollars)	Number reporting	Average value (dollars)
211	3 4 5 6	101 83 110 116	48 63 78 74	53 20 30 39	æ	8 1	91 77 109 115	31112	1	101 83 108 113	99 83 105 112	1 1 6		9988 183	4 7.5 9 4 5.0 5 4 3.6 7 4 3.1 8	41 57 61 60	8,451 7,900 8,239 7,375
212	1 2 3 4	8 4 5 3 1 2 2 5	16 39 11 13	64 13 1		4 1	84 52 11 24	3	1	80 52 12 25	80 52 12 25			61 13 1 1	4 3.9 1 4 0.9 2 4 8.0 0	4 33 11 10	10.750 6.954 5.045 6.800
	4 5 6 7 8 9	35 50 47 60 33	18 34 26 25 20	16 16 21 35 12	1	1	33 50 47 59 33	3 6 2		3 4 5 0 4 7 6 0 3 2	34 50 47 60 32	1.		17 15 20 32 11	41.23 44.40 45.40 41.68 52.72	12 26 16 11 13	7,000 8,138 8,093 8,090 9,307
	11 12 13 14 15 16 17 18 19 20	14 10 32 10 131 98 655 43	81 31 58 559 25 18	1 4 2 1 1 6 6 1 2 6 2 6 0 2 5	8	1.	130 130 129 129 553 40	5 3 1	4 1	14029985553 1295553	113944 1985 1985 1985 4	1 1		13 1160 6084 885	4 1.4 6 5 1.4 5 3 9.3 3 1 5 5 1.1 3 5 4 3 2 5 4 4 5 4 4	7 19 50 49 29 21 11	9.3557 6.953 7.8559 7.856 7.056
213	123,4567823	47 61 40 34 44 31 11 9	1543 2319 1156 7	334884945 2215 2215 2215 2215 2215 2215 2215	1	2 1 1	450 661 333 447 11 9	3	1	45819334391 9	4580833361 9	1		838738825 23812825 23813825	51.3.2 47.4.2 52.1.4 53.8.2 100.7.8 58.0.0 42.00	3 4 10 10 8 12 4 3	8.333 10.375 11.000 20.750 9.083 9.123 6.666
	11567 1189 2123 223 24	2083 2069 8991 1074 144 63	.5 31 41 43 41 19	2033465 2465 1652 4723 1033 43	1	3 1 1 1	282 81510 8 114 6	3	3	20833 2499 86128 1044 62	208334 20834 8627 1040 1040 54	1 1 2		202246511596 611596 40	2750 57777 5250 34000 5269 73188 4759 4814 4627	3 3 8 10 9	12.33 8.33 9.50 11.25 9.80 10.77
251	3 4 5	130 6 10	5 4 4	75 2 10		1	127 6 10	1		129 6 10	126 6 10	3	1	73 2 10	64.76 85.00	33	8,91 23,75
	10 11 12 13	31 75 62 26 42 60	27 46 37 26 31 28	29 25 10	1 2	1	30 74 62 25 40 55			31 75 62 26 41 57	30 74 62 25 40		}	26 22 10 28	5 8.7 5 5 3.6 5 5 8.0 9 7 0.5 0 8 1.5 7	21 24 23 25 21 14	11.81 13.23 13.21 15.39 13.02 8.82
	145617890123 233	221 224 441 261 661 666 48	16 46 21 28 22 30 36 37 26	65 1 167 5 31 329 22		1	246224315055548	5 2 2	5	22 512 23 43 43 61 66 66 48	4 6 2 2 4 3 1 2 6 6 5 6 5		1.	541 147 40 319 81	53.00 50.25 53.07 51.42 61.25 53.06 57.62 49.23	21 15 17 21	8.64 7.96 9.82 8.66 9.72 150.13 9.83 10.55
	245 267 227 229 331	67 113 102 68 34 57 54 31	25445 3513 360 20	41 68 46 30 14 16 11	3	1 1 2	97 66	1		66 1129 68 32 57 52 31	112 97 68 32 57	1		39 5440 13 18 10	51.00 49.81 46.78 51.33 56.15 48.27 48.00	7 9 14 31 37 24	11.64 10.88 20.57 13.46 9.67 8.89 8.70
252	12345	1 4 2 8 3 1 3 4 3 3	136 319 329 32	1 2 5 1			14 88 31 34 33			1 4 2 8 3 1 3 4 3 3	28 31 34	1	L	1 2 4 1	59.50	13 24 31 27 30	7,56 8,98 9,19 9,03 8,71

Table 3.—CHARACTERISTICS OF HOUSING FOR CENSUS TRACTS, BY BLOCKS: 1950-Con.

			ll dwelling				All dy	velling u ndition s ing facili	nits ind	w.	cupied dwe			Contra	1950 — Co	Value of o	ne-dwelling- ructures
Census tract	Block	Total	Owner occupied	Renter occupied	Vacant non- seasonal not dilap., for rent or sale	Other vacant and non- resident	Number reporting	No private bath or dilap.	No running water or dilap.	Total	Persons roor Number reporting		Occupied by non- white	Number reporting	Average monthly rent (dollars)	Number reporting	Average value (dollars)
252	6789012345 111111	13515349994 3333137767	999855307557 2222125555	33 76 104 28 144 17	1		335053 335053 137767	1	1	1251534994 3331137767	32595349 337799 767	1		2566 02256 122256	61.66 559.33 46.00 50.84 50.84 54.75	268734456344 2734456344 2734456344	9.838 8.525 8.544 8.453 9.535 9.075 9.000 9.105
	1789012345 111222222	77631476534558	9746819411 4558182833	21429167036 122	1 1	1	77176312765548	1		771653 1236447 557	71 71 65 31 37 36 44 57	1	1	211 211 22 22	5673388 588588 46 15068 475934 4807	32 40 43 17 10 15 27 22 13	8,965 9,725 9,941 9,000 12,660 8,780 9,911 11,384 9,913
	87890123445 883333333	4137 337 3447 447 446 446 48	5065072751 3522454555	53964848557	2211	1	403379446846048	1	1.	40377 3379 445 445 465 468	327 337 3445 445 440 47	1		339 1449 6867	6330 67423 54207 4628 46116 48560 4917	31 888 80 368 409 890 80	9.548 9.5945 90.5475 94444 9.750 9.7160 10.165
	3789 3339 412 444 444 446	398 191 253 70 730 532	32529409578 44578	7362931834 15221		1	388 1258 1258 1258 1258 1258 1258 1258 12	2 2	2 1	398 181 253 77 35 5	38881213977332	з	1	736 19 192 20 28 14	4 7.1 4 66.64 4.16 5 5.4 7 5 0.7 5 4 8.7 8 4 8.7 5	221179779495 22117222222222222222222222222222222222	10,003 7,954 7,654 7,758 10,08 11,08 10,08 9,366
253	1234567890 10	1227 37391 2222 2222 33	9443342593	38 3 4 7 2 7 3	1	1	12739132223	2 2	23	12 73714223	12273714223			283 37273	50.25 46.66 36.66 37.00 49.57 48.33	8833021460	17.5235 8.3366 57.8535 6.9145 6.9145 8.505
	112 113 114 115 117 118 119 20	3 1 1 6 0 2 6 3 8 3 3 3 3 3 4 3 3 6	201123 234 27 266 259	10 57 31 14 57 77 77	1 1 1	1	2960 260 230 333 333 335	1 2	1 1 2	3 6 9 6 8 8 8 3 3 3 3 3 3 5 6	05968033386	2	1.	11 4 8 3 14 7 8 6 17	47.18 42.02 49.63 67.13 47.14 70.00 41.85 53.10 49.23	110938530035	8,350 6,944 9,055 8,509 8,407 8,407 8,407 6,93
	22345678990	49 44 43 43 36 350 31	373 438 439 338 288 285	1 8 6 5 8 4 3 4 1 8 5	1	1 2	9922 4432 4432 4433 4433 350	2 11 1 2	1 1 2	4933 433 437 433 330 300	49833643 443364305	1.		116624 34 34 25	\$ 0.36 4 3.16 5 1.66 5 0.50 5 0.33 6 4.50	1288 337 339 1327 20	8.841 8.732 9.0839 11.4378 12.4378 15.4378 9.675
	3123 334 336 337 339 40	40 37 41 38 43 41 42 39 54	33364289 33364389 3336969	7 4 5 3 3 3 3 10 17	1	1	386163 4163 411369 45	1.	1	397 4172 4129 43993	3546818995 44445 45			624 22 33 29 17	7 2.1 6 5 7.0 0 4 8.3 3 5 4.0 0 5 8.2 2 6 0.2 3	8525 353888 35591	10.572 10.905 11.607 12.076 12.084 11.407 10.605 11.157
	41 42 43 44 45	58 48 54 51 50	4 2 4 6 4 2 4 6 4 7	16 2 10 5 3	1	1	57 48 54 50 50		-	5 8 4 8 5 2 5 1 5 0	5 7 4 6 5 2 4 9 4 9			13 2 11 4 3	4 5.9 2 6 6.0 9 6 5.7 5 7 5.0 0	38 45 37 45 47	10,986 11,055 11,067 11,755 11,648

Table 3.—CHARACTERISTICS OF HOUSING FOR CENSUS TRACTS, BY BLOCKS: 1950—Con.

		A	l dwelling	units by oo	cupancy		All dy	velling us ndition s ing facili	nits and		oupled dwe			Contra	et monthly rent ^t		ne-dwelling- tructures
Census tract	Block	Total	Owner occupied	Renter occupied	Vacant non- seasonal not dilap., for rent or sale	Other vacant and non- resident	Number reporting	No private bath or dilap.	No running water or dilap.	Total	Persons roor Number reporting		Occupied by non- white	Number reporting	Average monthly rent (dollars)	Number reporting	Average value (dollars)
253	4 6 4 7 4 8 4 9	51 50 49 55	4 4 4 6 4 0 4 5	6 4 8 1 0	1.	1	5 0 4 9 4 8 5 5			5 0 5 0 4 8 5 5	50 49 47 53			5 4 7 10	58.00 53.75 54.71 53.30	41 42 37 39	10.878 11.619 15.110 12.910
254	1234567890 10	28877520799 28725520799	17122 1422 1422 1122 11224	1165 10110 1103 157	1	1	288775510 2755327 25797	3 1 2	1	877655 822553 2213	87765520799 2213	1 1 4		11650 1192 157 13	52.45 42.66 51.60 44.81 45.82 46.86 45.71 41.15	14 19 17 16 38 18 17	8.642 6.868 6.162 7.231 7.1964 7.355 7.568
	112 112 115 115 117 118 119 120	22 22 24 19 30 30 35 47 5	18 117 118 118 118 118 118 118 118 118 1	337 45 47 27 127 127	1 1 2 2 1 1	1 1 1	21244 1239 1239 1239 1357 158	1 3 1 1 2 3	1	21149394257 222333457	21149394156 2233455	1 1 1		24745472882 122	5 6.5 0 4 0.5 7 3 5.7 5 6 1.6 0 4 0.0 0 5 0.0 0 4 9.7 7 4 3.0 9	15 14 112 115 218 22 28 19	7.626 7.621 7.814 6.2306 7.304 7.628 8.737 8.937
	212345567801	395 411 880 22163 579	30 12 30 63 40 18 10 36 3	7 3 11 24 40 4 5 36	1	1 1	395 417 799 1162 577	1 8 5 5 2 1	5 5 3	375 417 882 135 569	375 417 798 153 67	3 1.	1	8797945193 87 1128	44.75 41.91 54.1.91 55.1.83.00 72.33.66 48.73 51.43	21040128612 521 52	9.852 8.640 7.845 8.203 10.3750 9.7083 10.653 8.495
	33 334 335 337 338	81367982 7522	32 37 26 18 12 10 9	48 36 39 58 37 13	1 1	1.	80 624 769 822	3 1	1.	80 73 65 76 59 27 28	75 61 53 76 59 87 88	4		4327683 5311	4 9.3 8 4 6.8 0 5 0.2 0 4 7.3 5 4 5.8 8 3 7.9 4 4 2.3 8	18932366	9.027 8.873 10.107 7.925 8.546 10.633 7.833
255	23 4 5 6 7 8	26 32 50 98 26 2	9 18 35 29 69 8	17 14 15 30 27 13	1 1	25	26 +32 49 60 98	3 6	1 6	26 33 50 59 96 21	26 32 49 59 94 20	1		14 14 15 13 26 6	50.64 52.21 50.80 48.61 47.03 34.16	5 10 18 18 50 5	10,200 10,720 9,194 9,210 7,970 7,000
	10 11 12 13	6 12 21 21	4 7 19	25 25 28			6 12 21	:		6 12 21	20			25 23	4 8,4 0	17	7.666 7.125 7.405
256	1234567890	2941097056 234525552	3 185 387 376 3713	656218 21823	1	1312	921797056	3		931 310 408 493 26	921 231 337 493 6		1.	66620B22	4 2.8 3 5 4.8 3 5 9.1 6 5 2.5 5 5 8.1 2 5 7.4 1	351361313	112000 112547 123446 123546 1125816 112586 123186
	1123415 1156 1178 1190	3979252929 452267565	297 388 480 450 450 450 450 450	32982991901214	8	1 3 1	3968858689 145867565	1 1 3 1 1	1 3 1 1	39762 145226655 5555	396663 44663 6658 6658 5659	1		3298 2899 1899 124	5 5.0 0 4 8.7 7 4 8.3 7 5 2.3 8 4 5.4 2 5 7.0 0 5 5.6 6 5 3.6 4	19 37	12.166 111.312 10.478 9.678 9.675 9.6518 9.443 9.443 9.427
	21 22 23 24 25 26 27	56 76 62 52 116 89 62	50 544 29 84 63 48	567 2304 14	1 1 1	1 1 2	55 75 62 53 113 88 62	23112	1 3	55 76 61 51 114 87 62	54 76 61 114 87 61	3		56 17 21 28 24 12	4 6.8 0 5 6.6 9 5 9.1 1 5 6.0 9 4 8.0 0 5 3.7 0 4 9.9 1	64	10.681 10.938 9.655 9.026 8.884 9.6653

Table 3.—CHARACTERISTICS OF HOUSING FOR CENSUS TRACTS, BY BLOCKS: 1950-Con.

		A J	ll dwelling	units by oo	cupancy		by co	welling u ndition s ing facil	nd	Occ	upied dwe	ling un	ita	Contra	ot monthly rent ¹		ne-dwelling- ructures
Census tract	Block	Total	Owner occupied	Renter occupied	Vacant non- seasonal not dilap., for rent or sale	Other vacant and non- resident	Number reporting	No private bath or dilap.	No running water or dilap.	Total	Persons roor Number reporting	1.51 or more	Occupied by non- white	Number reporting	Average monthly rent (dollars)	Number reporting	Average value (dollars)
256	89901233355557	7662322 22	558 557 1230 129 129	1914954225		1	7783151418 2322418	3	3	76683251418	77832551418 2783251418	1		179149541225	5 4.4 7 4 5.8 3 4 8.0 0 5 8.5 0 5 8.5 5 8.5 5 1.0	46 56 50 17 19 17 19 22	9.300 9.130 9.4623 9.352 9.200 8.229 7.942
	38	37 43	33	11			37 43	1	1	3 7 4 3	37	1		11	3 5.7 5 4 5.4 5	30 25	9.283 8.096
257	1 3 3 4 5	43 41 31 23 3	30 32 25 17	1 3 9 6 6			43 40 31 23	1	1.	43 41 31 23	42 39 31 23			13 9 6 6	4 8.7 6 4 9.6 6 4 5.5 0 4 9.1 6	27 27 21 8 3	11,296 12,240 12,761 13,000 9,166
	8 9 10 11	3 6 27 28 23	2 4 2 2 2 5 1 5	1 1 4 1 7	1 2 1		36 27 27 23	1	·	35 26 26 22	35 26 26 22	1 1 1		12 4 1 7	50.50 49.75 48.71	20 20 19 15	11,125 11,830 10,800 10,366
	1115678901 11111221	151850736661	17988350603	2 7 7 1 1 1 0 5 3 1 5 3 5 5 5 5 5 5 5 5 5 5 5 5 5 5 5	4 4 1	1 1 5	169 143 183 407 55 466 49	1 1	1	196 148 106 406 406 456 466	18641 40615 45545 466		1	27 17 24 10 10 5 13	4411 58.04 51.70 45.70 51.70 62.07	12 76029274 2 75729274	10.156 11.713 11.750 11.483 11.884 11.656 11.656 11.656
	2345678901 2222233	49774474255549	5555797855 55555555544	11224684925	1 2 1 1	1 1	479 477 446 4464 556 49	1 2	1	479 477 477 471 55548	4 4 4 5 5 5 5 4 7	1		11 12 11 13 7 7 16 19 10	50.006.7.52 50.006.7.52 50.006.7.52 50.006.7.52 40.006	2312525761 2312525761	11,562 12,181 11,209 90,848 19,845 10,260 9,388 9,263
	2345678901 333533333441	546 440 403 334 135 76	9121397666 343321 245	1 2 5 8 8 5 5 7 7 7 8 1 8	1		54440332244367	1 1	1	5460 5440 53442 53676	45093442533675	1 2		1588 45666 18	52.00 458.87 51.50 62.60 53.60 53.88	5687377172 332121 235	9.5941 10.83547 10.83547 11.8294 12.029 9.590
	4345678901 4445551	8 4 3 3 1 7 7 8 8 6 6 9 9 0	3796208782 55554545	186 224 148 289 110 27	2	1 1 1 1 1	84871188799 6666	1	1	84310776688 7006669	80 43 81 70 78 66 68 68	1 1 1		1 6 6 2 4 4 8 5 9 1 1 7 6	4 8.5 0 5 5.5 0 4 7.5 0 5 2.0 5 5 4.4 4 5 9.9 0 5 3.9 0 5 4.3 1	5086755077 53445755077	9,336 9,787 9,887 10,351 10,594 10,105 9,094 9,61
	52 53 54 55 56	70 47 34 32 9	39 30 20 17 5	3 0 1 7 1 2 1 3 4	. 1	1 1 3	68 47 34 32 9	-		69 47 32 30 9	69 46 32 30 9			29 17 12 12	5 2.3 1 5 2.5 2 5 7.6 6 4 9.1 6 4 5.7 5	19 24 14 11	11.147 10.366 10.228 10.318
258	1,23,45 66,78 9,0	87110925 22722925 22722925 227225	5519905405 2221252222	3 1 2 1	1	1	8700815515			8619984415	86187144415 222222222222222222222222222222222			1	67.33	5418973303 221122222 2222	12.600 13.391 14.047 14.0852 12.885 13.437 13.258 13.708
	11 12 13 14 15	22 13 18 43 42	2 2 1 3 1 8 4 2 3 9	1 2	1		22 13 17 41 39			22 13 18 43 41	22 13 18 43 38			1		20 13 16 42 34	13,900 12,769 13,250 13,695 14,676

DETROIT, MICH.

Table 3.—CHARACTERISTICS OF HOUSING FOR CENSUS TRACTS, BY BLOCKS: 1950—Con.

		Al	ll dwelling ar	units by oo	cupancy		All dv by co plumb	velling u ndition a ing facili	nits nd ties	Oòo	oupled dwe	lling un	its	Contra	et monthly rent ¹	Value of o	ne-dwelling tructures
Census tract	Block	Total	Owner occupied	Renter occupied	Vacant non- seasonal not dilap., for rent or sale	Other vacant and non- resident	Number reporting	No private bath or dilap,	No running water or dilap.	Total	Persons roor Number reporting	1.51 or more	Occupied by non- white	Number reporting	Average monthly rent (dollars)	Number reporting	Average value (dollars)
25 8	111890123345	5461266495 45434435	423348 55348 3763448 4487	3 1 3 3 4 2 1 5	1	i	3544 448 411 363 446 34	a 1	1	5461165 4545498 4498	41 544 501 345 447 32	1		የ የመን ወ 5	60.00 49.00	35298343475 24334475	13.95 12.95 11.2.95 11.2.98 11.3.98 11.3.98 11.3.98 11.3.98 11.3.98 11.3.98
	267899012333355 2001233355	3893333258883 11322883	36 281 210 83 205 285 285	1 1 2 3 5 8 3 1	1	1 1 2	388322 1122 2588 283			379333 3113 222 322 322 322 322 322 322 322	7952215685	1 1		11124841	3 4.5 0 4 5.7 5 5 1.2 5	34 28 21 10 20 25 27 23	9.69 3 8.09 5 10.95 6 8.50 6 9.07 7 11.95 7 15.27 7
	36738 39041 423445	16 120 26 28 35 28 28 22 16	141 226 226 237 235 111	3 4 3 4 5	1 2	1	162 306 235 237 233			161 106 285 278 280 16	1610 268 357 270 15	1		2 4 2 4 3 5 5 5	6 4.2 5 5 1.2 5 3 8.3 3 4 5.6 0 3 0.6 0	1 9 4 6 5 6 6 8 5 7 8 8 8 8 8 8 8 8 8 8 8 8 8 8 8 8 8	1344 1344 1429 1348 1987 1988 888 845
	7890123456 44455555555	23 31 334 333 207 316 299	1475669 221129 1277	5778432222	8		230 331 197 335 237 237 237 237	1 2 3	3	2314309 13009 13009 10009 10009 10009 10009 10009 10009 10009 10009 10009 10009 10009 10000 10000 10000 10000 10000 10000 10000 10000 10000 10000 1000	23 33 33 33 33 33 33 33 33 33 33 33 33 3			477843222 222	4 8.25 4 4.28 4 3.7 1 4 7.7 5 3 5.7 5 4 0.0 0	8175258267 1222112522	8,38 10,20 9,19 8,43 7,75 11,30 12,00 12,74
	78901R3456	2697 17798 23019	2514655597558	2431553241	1	1 1	2977982019 23173233333	2 1		89778889999 1158588999	2597 177 138 139 299			2311453141	7 8.66 5 6.25 6 0.80 5 9.66 4 6.25	22115016457	1383 1426 1282 1359 1376 1376 1270 1276
	67 689 771 772 773 775	29855595357	20 67 20 31 27 18 19 22 20 23	29 84 8 11 4 11	1 2	1 2	21785593 23593 2236	1 3 2 1	2	26855595322227	2685592 23592 23522317	1		89 84 8 11 4 11 4	35.66 59.68 59.50 50.25 54.72 50.00	20349155079	1 0 7 0 9 8 4 8 7 8 9 0 6 1 0 0 6 1 1 3 8 4
	77 78 79 80	15 25 32 9	15 21 19 8	13	1		15 25 32 9			15 25 32 8	15 25 32 8	1		12	7 2.5 0 6 2.3 3	15 20 11 8	13.60 12.77 13.54 13.93
259	23 4 57 8 9 11	14 366 323 3 113	11 34 321 311 3 22 10	3 2 3 1 2 1	1 1	1.	1466 3683 113			14 35 33 33 30 20 20	14 36 35 22 33 10	1.		2 2 3	78.33	83919 83919 820	1331 1381 1385 1386 1386 1188
	11456789011190212	3 998358884486 83554884486	30 889 451 444 194 5215	1 2 4 4 1 3 9 7	1 3 2 1		28 88355173386 8355448683			30 913355 4858 458 36	0 9135842286 55442286	1		1 1 4 4 3 7 7 11	3 9 .2 5 5 5 .0 0 6 1 .3 3 5 5 .5 7 6 1 .2 8 5 4 .6 3	14	1 2 4 8 2 9 4 9 8 1 1 1 4 3 0 0 1 1 1 1 4 4 5 1 1 2 3 5 1 1 1 4 4 5 1 1 2 3 5 1 1 1 1 4 5 1 1 2 3 5 1 1 1 1 4 5 1 1 2 3 5 1 1 1 1 4 5 1 1 2 3 5 1 1 1 1 4 5 1 1 2 3 5 1 1 1 1 1 1 2 5 1 1 1 1 2 5 1 1 1 1 1

Table 3.—CHARACTERISTICS OF HOUSING FOR CENSUS TRACTS, BY BLOCKS: 1950—Con.

		Al	l dwelling an	units by o	cupancy		by co	velling un ndition a ing facili	nd l	Occ	upied dwel	lling uni	ts	Contra	ct monthly rent ¹	Value* of or unit st	ne-dwelling ructures
Census tract	Block	Total	Owner occupied	Renter occupied	Vacant non- seasonal not dilap., for rent or sale	Other vacant and non- resident	Number reporting	No private bath or dilap.	No running water or dilap.	Total	Persons room Number reporting		Occupied by non- white	Number reporting	Average monthly rent (dollars)	Number reporting	Average value (do. re)
259	4567890147	4091 12139 2439 4413	37 35 16 33 33 33 33 39	4535993994	1	1	2091395212 4412433444	8 8	1	1091295113 4435113	11991239512411 4395141144	2		5555092574	534.6 54.6 54.6 78.4 43.3 70.3 43.3 63.7 78.7 78.7 78.7 78.7	33112338636 223336	1190 1159 923 894 1023 1014 1166 10,77
	3567890123 34423	30353793445	310 218 33333333333333333333333333333333333	8 4 8 3 2 1 5 2	. 1	1	90 545 7954 5			9002431653145 33333333333	900243365345 30023333333222		-	8 47 32 14 2	5 2.87 4 0.50 5 3.1 4 4 8.3 3 5 8.5 0	24 18 122 232 332 332 117 22	10.85 10.86 11.77 12.11 11.51 10.826 9.94 14.11
	44567890123 5555	81151169568 8168	2955057558 125022258	33 86 11 33 14			242 1131 1316 2396 118	1 1 1	1 1 1	24251169362 21332224	23 125 151 231 229 236 42	1 1 2		23 26 11 12 12	59.00 52.00 51.25	20 11 20 28 25 20 17 17	9,77 10,72 18,526 11,670 11,775 11,775
*	5555556665	3194360 3360 4360 4399	22271491469 2227523521	1 0 4 6 4 6 7 1 1 8 1 3	1	1	1616 316 316 316 418 4188	1	1	319350 3350 436 4399	3993550 3350 441 438	1		10 4 6 4 5 7 11 8 13	62.70 61.25 49.33 50.00 66.28 48.00 51.00 44.6	1229836795 1222822115	10188 1188 1288 1288 1104 1006 1006 1006
	645678990123777	161314552929 1331433319	1233237403	1 2 3 7 7 4 4 5 5 7 5 5 5 5 5 5 5 5 5 5 5 5 5	1	1	14331552729 14331552729	1		160 341 341 342 332 338	16031 41542 3342 3328		•	42 37 64 13 13	47.25 56.00 42.71 65.80 42.71 65.00 55.00 29.00	1169252781	7.86 9.55 9.46 10.42 11.42 11.43 9.46 10.05
:	775 776 778 779 80 818 83	192 428 428 49 43 47 30	13321924160	11 10 11 17 17 16 14 21		1	142 442 436 437 437 437 331			19 412 423 438 43 47 30	18 40 41 41 38 49 43 47 30	1 2		6 10 10 10 9 17 8 16 14 21	47.50 57.00 57.00 52.88 52.64 65.50 604.22 46.66	900 22 42 22 7 1 1 8 9 7 8 5	10.81 9.90 8.60 9.90 11.4 11.9 11.8 12.7 11.3 10.7
	88678990123 99999	55557455 355083554810	12221222122	34438 66564	1		55574450810			5 6 5 5 7 3 5 4 0 8 5 1 0 5 3 0	555573350 23350 41800	1		353 137 66 15 66 2	5 2.4 5 5 3.0 0 5 5.1 4 4 2.8 3 4 8 8.6 0 4 6.6 6	2672315884 12221333	181 125 115 114 114 104 104 104
•	94	83	19	4			2.3			23	23		•	4	53.85	17	8.5
260	1 2 3 4 5 6 7 8 9 10	184455439 333333161	1633 330 3318 287 330 154	2 14 4 6 4 8 3 1 7		а	1343439361	. 1	1	13445 3445 3316 33361 2	18 34 44 34 33 33 16 21			2 14 26 4 83 7	57.14 41.33 48.25 54.87 41.66 65.00	2.5	12.1 11.7 12.4 11.2 8.5 9.9 10.8 10.8 9.9
	11 12 13	3 7 3 8 4 8	28 27 32	8 1 1 1 4		1 2	37 38 48	1	1	36 38 46	36 38 45	1		8 11 13	49,62 54.09 49.15	19 19	11.0 10.7 11.0

DETROIT, MICH.

Table 3.—CHARACTERISTICS OF HOUSING FOR CENSUS TRACTS, BY BLOCKS: 1950—Con.

		ALLE ON A TONK	li dwelling				All dy by co	velling wandition a	nits ind		upied dwe	o ntar Th		Contrac	et monthly		ne-dwelling- tructures
Census tract	Block	Total	Owner occupied	Renter occupied	Vacant non- seasonal not dilap., for rent or sale	Other vacant and non-resident	Number	No private bath or dilap.	No running water or dilap.	Total	Persons room Number reporting		Occupied by non- white	Number reporting	Average monthly rent (dollars)	Number reporting	Average value (dollars)
260	11567890123	330 551 551 487 2276 353 43	81193444 8433444 84338	5798436745	1 3	1 1	30111877693	1 1 1 1	1 1 1	3881876673 4481876673	338 448 548 265 334 437 437 437 437	1		570 10843 5744	5 4 4 0 0 4 8 0 0 4 9 0 7 5 5 7 0 0 0 4 7 0 0 0 5 7 0 0 0 5 7 0 0 0 5 5 7 0 0 0 5 5 7 0 0 0	244350 3350 42175 4305	1036357 1036357 1036357 103437 104763 9833 9833 9134
	4567890183 88833333	33 26 26 18 14 34 28 28	28 23 24 11 27 27 25 16	5325 51 6333	1		33658 2144 33488 282	2 1		36684 2114 33481	33648 3144 3348 31483	1 1		53251 6335	4 5.0 0 6 1.6 6 5 5.8 0 4 2.0 0 5 1.6 6 3 2.3 3 4 5.0 0	26 20 10 12 21 22 14	9,476 11,459 9,615 10,808 7,000 6,400 6,414 7,388 6,664
	3 4 3 5 3 6 3 7	5 2 6 8 4 5 1 1	35 52 36 9	16 15 6 2	1 1	1	52 68 44 11	1		51 67 44 11	51 67 43 11	1		16 15 6 2	47.00 55.86 40.66	24 38 35 9	8,645 8,744 7,777 7,355
261	12345567890	34587502452 3453733652	895 17144 2497 61	663 1304 168 1181			34577402452 53752	634 381 1	5 2 4 3 2	345B7502452 37532552	34587509358 34537538658	1 2		65539358481 131158481	45.66 442.57 46.87 45.80 45.75 451.44 53960	2690501522 2211522452	6.459 6.307 7.1070 6.439 5.710 6.573 7.428
	123 115 115 119 119 119	1078 533 833 928 531 3740	788 330 634 517 635 357	903085 2085 17723	1		1078 502 822 253 379	2 1 1 1	23 1	1078 533 833 922 350 40	1048211233870 589235870	1 2 1	1 1	26099 1199 177 23	45.50 45.27 47.57 47.73 48.57 48.57 53.33	532842002754 53284312133	70642900638 708592328 768592338 88429 65429
	223 233 256 267 289 30	363334667 467468 388388	32 315 35 4 140 38 38 41 24	4 1 7 2 8 6 7 27 14 11	1 1	1	363 31 4165 16546 468 388	3 1 1	1	36 32 42 66 166 44 45 68 38	361 312 465 165 445 687 28	1	1	4 17 24 66 36 10	4 8.5 0 5 4.8 5 6 6.3 7 4 8.6 6 5 0.8 3 5 3.2 3 4 6.7 6 4 4.4 0	27 334 1835 1835 17 14	10.033 10.880 10.426 11.5003 9.157 9.742 9.792 8.875 8.071
	312 333 334 335 337 340 41	540 559 543 553 550 477	36 38 334 335 336 336 335 335 335 335	182 166 208 177 177 125	1	1	549963129 4465 45455	8 2 3	2 1 1	54 59 49 54 54 51 53 47 7	5499443 5431 5431 54962	1 2 2		18261831679 116791	4 9.4 4 4 6.5 0 4 6.5 0 5 0.5 0 4 4.5 0 4 7.5 6 5 1.8 8 5 1.8 8 4 8.4 7	555388555199 88888888	9,2,3,3,5,5,7,2,9,5,5,7,2,8,8,4,5,7,8,8,0,5,7,8,8,0,5,7,8,6,5,7,8,5,
	43445 445 447 449 551	35 85 54 55 42 86 61	31 48 36 37 321 14 41 41	8 36 18 17 23 20 8 39 27	1.	1 1 1 1	354392 55542091	1 2 1	1	39444 5544 3085 42085 5584	53 58 41 20 67	' '		64 116 128 20 89 24 12	5 3.0 0 4 1.1 1 4 3.0 5 5 3.4 3 5 8.2 7 4 6 2.5 0 4 5.8 8 5 1.1 6 4 8.2 5	29 27 28 23 10 23	7.7.4180 6.8.9.523 6.4.507 8.4.476 8.4.476
	553455 5555555566 6666	5 5 6 3 6 7 0 4 3 3 9 4 1 1 4 0 0 4 0	48 44 36 42 37 38 38	7 139 14 7 12 3 25 5	1	1	5517663391400 4399400 4400	1	1.	5075 6075 433 439 410 400 42	59 67 58 43 43 39 41 408	=	1	71937712322		30611 33121 3358 413358 4	7,990 8,2161 7,7414 7,7414 8,570 9,181 9,3056 8,726

Table 3.—CHARACTERISTICS OF HOUSING FOR CENSUS TRACTS, BY BLOCKS: 1950—Con.

		Al	ll dwelling i	units by oc d tenure	cupancy		by co	velling ur ndition a ing facili	nd	Occ	upied dwe	ling un	its		ot monthly rent ¹	Value [‡] of or unit st	ne-dwelling- ructures
Census tract	Block	Total	Owner occupied	Renter occupied	Vacant non- seasonal not dilap., for rent or sale	Other vacant and non-resident	Number reporting	No private bath or dilap.	No running water or dilap.	Total	Persons room Number reporting	1.51 or more	Occupied by non- white	Number reporting	Average monthly rent (dollars)	Number reporting	Average value (dollars)
261	63 64 65 66 67 68 69	55830689 5655	403901 201 446 5	136492 168		13	518 520 5628 568	1 3	1 1	3939389 55885565	55229 55229 5529 559	1		11 16 49 12 14 8	4 9.7 2 6 3.8 7 5 5.8 8 4 9.5 8 4 4 9.5 8 5 4 4 2 5	30 31 16 15 33 33 44	8,920 8,235 8,625 6,680 8,106 7,657 7,631
262	1 2 3 4 5 6 7 8 9	15988909762 13311	1443 338565 335 335	1 5 5 10 4 4 4 4			158 388 377 390 409 3716	1 1	1 1	15988 3388 3394 3376	15 39 38 37 59 40 39 16			155 50 4 4 4 3 1	57.80 70.00 70.50 60.50 57.50 77.50 49.33	10 29 23 20 31 28 31 27 15	14050 13231 14391 14393 13660 13483 14516
	1134 1145 1166 1178 1189 2201	69502 25322 35334 5389	5836480208 24224208	1124 484 21181			695022238389 8533345281			69502223889 2533345221	694 848 831 40 538 18	1		1 1 2 3 8 4 1 1 8 1	69.33 76.87 70.00 69.45 77.87	3 81 422 224 38 211 18	15.33 13.56 14.03 13.76 14.25 12.58 13.13 12.58 13.16
	2745689012 2222222555	394 366 3769 244 287	55326674575 2122	2		1	35357 269 24 148 27			9466694387 2122	33566994386	1		2 3	69.00 71.50 67.33	330 33166742 481248	1309 12370 1290 1235 1506 1541 1318
	33355789012	28 26 20 20 31 16 18 41	2648 2051156	221 6576			859 83118			28 29 20 11 11 24	28 25 9 18 30 15 18 23	1		21 11 65 28	5 7.8 3 5 4.4 0 5 6.7 5	18 20 6 12 9	12.57 11.87 13.08 12.70 11.66 12.25 13.00
	445 447 447 449 449 555 555	13 78 37 31 28 33 42 37	3353954512 1153222353	25 42 23 9 7 6		b	117508 327538 3232 3466 436	1	1	11787 11873183 234274	13267 146731 3383 4373	1		2 2 4 3 6 5 6	51.63 45.00 63.00 44.66 55.60 49.66 54.09	13349 2346 2465 233	124.6 124.6 11.2 11.5 11.7 11.3 11.3 10.7 11.3 10.7 10.7
	55556666666666666666666666666666666666	39669 469 843 358 334	3411799120061	155 155 157 157 157 156 156			39 366 469 243 35 25 29 34			39 36 46 94 43 30 25 34	39 35 46 94 34 33 35 33 34	1		135 1425 154 154 154 13	4 9.69 4 7.00 5 6 4 2 4 9.66 4 7.37 5 3.80 4 8.60 4 3.00	16 25 23 4. 34 148 118 118	8.50 9.65 9.45 9.12 10.16 9.90 11.27 10.36
	6 6 6 7 6 8	6 33 19	25 8	2 7 11	-	1	6 33 19	1	1	5 32 19	5 32 19			2 7 11	4 9.0 0 4 9.3 6	17 5	1152 1200
263	12345567891	344 550 751 557 5657 591	27797199245 2737429245	117338222586	·	1	3419989691 55949	1	1	3542 550 751 572 572 41	351060619 55756593	1	1	151125115512576	4 3.6 1 4 9.4 6 4 2.4 5 4 4.5 8 4 5 5.0 0 5 5 2.9 6 5 5 1.3 1 5 5 3.8 1	27 31 27 21 13 19 22 41	8.30 8.41 8.03 8.28 10.33 1.20 1.30 8.20
	12	48 37	8 2	23 15			4 7 3 7	1	1	48 37	4 6 3 6			21 15	5 4.5 7 5 2.7 3	12	114

Table 3.—CHARACTERISTICS OF HOUSING FOR CENSUS TRACTS, BY BLOCKS: 1950—Con.

•		A	ll dwelling ar	units.by o	ccupancy		by co	welling us ndition s ing facili	nd	Oc	cupied dwe	lling un	its		ct monthly		ne-dwelling- tructures
Census tract	Block	Total	Owner occupied	Renter occupied	Vacant non- seasonal not dilap., for rent or sale	and non-	Number reporting	No private bath or dilap.	No running water or dilap.	Total	Persons roor Number reporting	1.51 or more	Occupied by non- white	Number reporting	Average monthly rent (dollars)	Number reporting	Avorage value (dollars)
263	14 15 17 18 19 21	2349340 2349340 25548	22572 22572 110098	39 22 11 59 24	1 1	1	854934 854934 85548	:		83493493 8348845	2449348248 248254	1		3 9 21 11 5 17 22	6 4.3 3 4 9.0 0 5 1.6 1 5 6.8 1 5 1.8 0 5 5.5 0	21 11 2 11 13 7	12.357 12.363 11.363 11.714
	22 4567890123 23 22 23 23 25 25 25 25 25 25 25 25 25 25 25 25 25	*509 7681949874 333573134	888 888 448314 888 448314	1939 05422707560	1		4509 767192925631344	1 5 1 1 1 1	1 1 1 1	708 7681949874 454 4333573134	4706 45681928887 5731374			1839 184407 1315 1307 1307	5123 5123 5123 5123 5123 5123 5123 5123	769 1 269545 325 1107 116	10.285 10.588 9.2508 9.2505 11.0055 9.8650 7.7561 8.9641 8.9643
	345 356 378 399 411 423	7 5 4 4 0 5 4 8 4 4 6 5 4 6	800576835489 3357535838	4529 1109 1109 2217	1	1	73244 448 448 445 4536	3 1 2	1	71240 540 410 440 445 46	711513496 449468405346	1.		43 22 9 12 10 7 4 20 21 17	4 3.7 4 4 0.27 4 8.4 1 4 8.20 3 6.28 2 9.7 5 4 5.80 4 5.6 4	16 18 29 20 20 318 20	7.568 7.688 7.7054 13.968 7.856 6.457 7.515
	44567890123 5555	414 3358 338 1129 1850	3188 32188 2119 21530	9 37 10 13 8 3 8 8 8		1	40 343 33 311 29 185 40	1		43588889850 11845	40 345 358 1129 185 40	1		8 3 6 9 1 1 7 3 1 1 8	5 4.6 2 5 5.0 0 4 9.1 6 5 0.5 5 5 4.2 8 9 0.0 0 5 0.8 3	25565096415 11215	9.616 9.618 10.686 10.694 10.794 12.793 10.793 10.793 10.793 10.793
	555678990123 5666	3 6 8 3 6 3 6 7 7 7 4 1 2 9 5 6 9	254248600015 22122223	1 0 5 1 1 3 9 1 0 3 4 1 1 3 1	1.	1.	368 6366 337 531 559	1 1 1 1 1	1 1 1	3836764129 3863335356	357 6366 33663 531 539	3 1		10 3 50 11 9 8 31 10 30	4 8.0 0 4 1.5 6 4 6.1 4 5 0.0 9 4 7.1 1 4 4.6 2 5 4.3 0 4 4.5 2 4 4.8 2	171 2212 1216 133 133	9,485 9,484 7,505 7,505 7,965 7,965 7,965 7,965 8,195
	6 4 6 6	38 12	20 7	1.8 5		:	1.2		,	38 12	38 12	1		18 5	4 3.8 3 4 2,60	13	9,538 10,000
264	1 2 3 4 5 6 7 8 9 0	32 678 648 1438 1355 11643	13 32 37 108 108 106 128 117	18 355 20 27 38 29 29 22 39 27	1	1 1 1 5	376823830 1135003 1144	2 1.1 3 1	8 1 1	31 67 57 646 135 155 154	3177 5734 1434 1334 1455 1451	1. 4	1 2	19 35 27 36 27 36 27 37 27	5 9.2.6 5 8.8.0 5 6.1.0 4 9.1.0 4 9.6.6 5 9.6.6 5 5 0.0 5 5 0.0	5422 1224 140 190 1175 70	11.300 10.678 9.000 8.978 8.008 8.218 9.118 8.628 10.309 13.035
	112 113 114 115 116 118 119 120	134 277 227 227 227 256	96 177 275 286 244	3 18 9 2 1 1 1 1 2	1.	1	134 277 2766 266 2751	1	. 1	12467799756 2222255	12466767 226767 2255	1.		4 18 7 2 1 1	6 9 .0 0 6 5 .8 8 6 9 .8 5	1 9546655 888885	15.888 16.540 15.750 15.707 13.115 14.500 8.346
	21 22 23 24 25 26 27 28 29 30	508 399 555 551 4417	338 17 152 335 337 37 37	17 20 17 14 19 18 3		1 1	45349540887 55553337	5 1 3 1	1	55325554437	55349 55325 553333 564088 553333	1 1		17 19 17 13 18 18	5223 57.68 48.52 47.30 41.73 45.38 44.38 68.66	8848565645	8.132 8.928 7.175 8.169 7.896 8.4130 14.250 14.460
	31 32	3 5 4 4	3 2 4 4	2	1		3 4 4 3	.1	1	3 4 4 4	3 4 4 3			8		3 3 4 3	13.693 14.441

Table 3.—CHARACTERISTICS OF HOUSING FOR CENSUS TRACTS, BY BLOCKS: 1950—Con.

· 3		AÌ	l dwelling an	units by oc d tenure	cupancy		by co	velling ur ndition a ing facili	nd l	Occ	cupied dwel	ling uni	ts	Contrac	enti	Value ¹ of or unit st	ne-dwelling- ructures
Census tract	Block	Total	Owner occupied	Renter occupied	Vacant non- seasonal not dilap., for rent or sale	Other vacant and non- resident	Number reporting	No private bath or dilap.	No running water or dilap.	Total	Persons roon Number reporting		Occupied by non- white	Number reporting	Average monthly rent (dollars)	Number reporting	Average value (dollars)
264	33 33 35	58 49 29	39 28 17	1.8 2.0 1.2	-	1 1	57 49 29	1	1	57 48 29	57 48 29			17 19 11	5717 6494 6678	23	13717
301	23456789011	9 97632212 8 2 2 2 2 1 2 B	77 87 23 22 22 21 18	10		3	7 296553222108			87974332222108	7 6 9 8 8 8 8 8 8 8 8 8 8 8 8 8 8 8 8 8 8	1		1 1		4 8 6 2 2 2 2 1 1 1 9 8	39.178 28.5601 26.465 24.871 23.566 23.577
	12 13 14 15 16 17 18 19 20	2199 2210 220 207 207 1195	209 299 180 290 207 207 195	1		3	219790 2190 1197 1195			21999 299 1207 125	21 29 180 29 197 197 125			1		19 29 17 20 18 19 16 19	25.63 26.03 26.03 27.60 27.60 24.11 27.13 24.68 23.88
	245678290123 2333333	11437514634 22322	12222504574	1.	1 1 1	1	1443 2644 2264 23533 23533			1226514534	1222484342			1		1225584234	22.40 25.16 24.95 28.12 25.16 22.16 24.95 24.58 26.12
	3567690 37690 4123	234212555921 11221	22221 1121 22221 1121	1	2 2 1 1	1 1 1	192 221 125 149 220			233 221 221 10 15 17 19	21 23 21 21 45 157 219			. 1		0301045710 1122	2 4.1 5 2 5.4 5 2 6.9 0 2 5.4 5 2 5.7 5 2 4 8 6 2 5 5 5 2 6 9 9 2 8 5 5
	4567890234 44445555	182 160 202 207 183 91	18 21 16 13 1	160 201 202 205 182 728	9 1 3	6	16264 1524 1544 2064 2084 1875	1 1 1	1 1 1 1	181 1602 205 205 206 182 91	161 2163 1532 199 204 187 90		1	1 138 125 204 202 182 67 85	82,94 97,00 88,326 83,26 84,36 83,31 79,20	17 21 14	2517 2895 2357
	55555555555555555555555555555555555555	64 19 24 17 27 29 24 37 1	1 39 24 16 27 8 11 28	63 1 12 8		111	61 394 166 836 236	1	1	6 4 3 9 2 4 1 7 2 7 8 2 3 3 6	61 37 24 15 27 83 35			127	7 9.0 6 5 8.5 0 6 5.4 2	35 24 15 27 8	2277 2475 2480 2503 2722 1842
	65 66 67 68 69	57 25 6 38	28 12 1 25	29 13 5 13			57 25 5 34			5 7 2 5 6 3 8	57 25 6 36			26 13 5 9	6 5.0 0 6 3.2 3 7 3.0 0 5 9.4 4	5 1 14	16.00
	70 71 72 73 74	22 11 22 15	3 10 22 15	19			18 11 20 14			2 2 1 1 2 2 1 5	20 11 22 15			13	5 8.9 2	10 21 15	1923 230 231
	75 77 78 79	19 75 191 193	19 2 11	72 187 182	1	3 1	19 72 163 178	3	3	19 72 189 193	19 71 183 188	1 1	. а	64 175 176	9 5.3 1 6 0.2 9 7 0.4 2		23.1
302	123 45	11 24 26 29 27	10 22 22 20 23	1 2 4 9 4			11 24 26 28 27			11 24 26 29 27	26			2 4 7 3	81.25 79.42 66.66	17	13.66 12.93 13.56 14.29 15.06

DETROIT, MICH.

Table 3.—CHARACTERISTICS OF HOUSING FOR CENSUS TRACTS, BY BLOCKS: 1950—Con.

		Al	ll dwelling	units by oc d tenure	cupancy		by co	velling ur ndition a ing facili	nd	Occ	upied dwel	ling un	its		et monthly rent ¹	Value ² of o	ne-dwelling- tructures
Census tract	Block	Total	Owner occupied	Renter occupied	Vacant non- seasonal not dilap., for rent or sale	Other vacant and non- resident	Number reporting	No private bath or dilap.	No running water or dilap.	Total	Persons roon Number reporting		Occupied by non- white	Number reporting	Average monthly rent (dollars)	Number reporting	Average value (dollars)
302	67 89 0 112 113 113 115	737149 2227222222222222222222222222222222222	231604774710	1211 22 11			7271394722 22722222222	1	1	27371 22271 22271 22222 22222 221	27370 2270 2394 2347 227 221	1	,	1 1 1 1 1 1	* .	6149,2747.80	15,923 16,214 16,063 16,028 17,018 17,012 17,112 16,416 14,95
	16789014567	26 113 117 117 225 332	250 128 17 119 239 231	1113		1.	251211170 2111111250 232	1	1	2613117 11701502 2502	26 112 11 17 10 21 29 22			1 1 3 1	61.56	21028709361 2112223	14073 13850 142750 191756 15136 17186 14690 1449
	8901234567 333333333333333333333333333333333333	2466 1135 223 2304 3335	2563587944	1 4 1 1 1 1	1		246624 2122 232 233 333 333	1	1.	8811838045 33333	24663528 113528 338 3335	1.		1 4 1 1	7 5.00	3563576703 22112222333	13,732 133,0236 14,4155 144,5855 144,583,66 1146,3165 1167,1
	39011234 4434 445 447	405533333333333333333333333333333333333	38 332 331 38 27 317 26	21 11 22 33 3 4	1	1.	403022 33022 3310 334 336	1 1	1 1.	4053382 3382 3333333 3310 3316	40432 332 333 331 334 316			211122333	6 4.0 0 6 9.6 6 5 5.6 6	5780075846 300758846	17.371 16.1143 17.9559 14.7.9559 144.7.76.99 1143.7400 1133.50
	8901234567 5555555555	143333399897	13239088287	10 2 3 3 11	1	1	141298567			14423398887 23398887	168 434 331 338 388 3788 27	1		2923329	5 9.0 0 8 5.0 0 8 7.7 7 9 3.7 5	123222222 1232222222	13.36 6 9 5 1 4 4 8 4 8 4 1 5 2 2 1 1 2 0 9 0 8 1 1 7 8 3 6 6 1 1 9 9 6 6 6
	559 661 663 663 667 667	307 309 335 478 1380	29 27 30 28 29 33 46 134	1 3 2 1 1	2 1	1	30 27 30 28 31 34 17 38	2		30 27 30 28 33 35 47 35 29	29 27 30 27 33 35 47 35 47 35 29	1 1		1 3 2 1 2	6333	29685512529 1529	24.017 22.692 18.571 17.420 17.280 17.836 12.887
	689 701 772 7734 776 77	31999 2299 3329 33297 229	38898028679 28898028679	1 2 3 1 3	1	1	19999034979 3288338888	1	1	3899 899 3339 3339 879	29			2 3 1 1	81.66	XXXXXXXXXXXXXXXXXXXXXXXXXXXXXXXXXXXXXX	13385 13385 1446 13269 10564 1046 11257 1232
	777881234567 888888888888888888888888888888888888	28 30 28 29 12 310 24 25	2287828263 2282 2282 2282	1 2 1 1 9 4 1	- New York		808 89 1810 304 3045			28 30 28 29 18 31 31 24 25	30 88 89 12 8 31 30			2 1 1 9 4 1	B 4.3.3 8 1.3 5		12.44 12.46 12.57 11.87 12.23 15.00 18.01 17.37 18.00 22.20
	8 8 9 9 1 9 2 9 3 9 4 9 5	23 29 31 29 26 27 32	23 28 30 28 25 24	1 1 3 3		1	2 3 2 7 2 8 2 9			23 29 31 29 25 27	23 27 28 29 25 27	1		1 3 3	87.33	227 227 227 227 227 227	20.81 8 20.09 1 16.85 1 9.18 8 21.00 6 20.30 1

Table 3.—CHARACTERISTICS OF HOUSING FOR CENSUS TRACTS, BY BLOCKS: 1950—Con.

	The state of the s	All		inits.by oc	cupancy		by con	relling ur	nd	Осс	upied dwel	ling uni	ts		ct monthly		ne-dwelling
Census tract	Bluck	Total	Owner occupied	Renter occupied	Vacant non- seasonal not dilap., for rent or sale	Other vacant and non- resident	Number reporting	No private bath or dilap.	No running water or dilap.	Total	Persons room Number reporting		Occupied by non- white	Number reporting	Average monthly rent (dollars)	Number reporting	Average value (dollars)
302	967 978 999 1001 1002 1003 1005	386 386 3147 5333 337	285649524 3251545324 226	3 3 2 11 14 1 6	1	1	3858542197 3831463388	1	1.	5868 58145 53146 53307	5768332297		·	2 3 2 9 14 1 5 1	5 4.3 3 6 8.4 4 7 8.3 5 1 0 4.4 0	296 222 127 226 120 226	12311 13307 11558 1645 1865 1875 1875
	100000111111111111111111111111111111111	411730BBBBBBBBBBBBBBBBBBBBBBBBBBBBBBBBBBB	29462987127 22821127	126111 1122	1		41173088 23240 2113	1		410 473 330 288 129	41073088 473088 222119			12 16 19 10 1	80.25 87.00 93.73 92.00	15 15 28 28 26 11 28	1926 1830 1830 1731 1751 1784 1631 1250 1272
	116 117 118 119 120 121 127	32 31 26 88 40 316 40 38 39	5191 820 331 1318 84	1 2 3 7 5 4 8 1.0	1 2	8	32 29 26 28 37 31 16 40 37 89	1		3147816989 33223311338	320 330 330 331 331 3389			1 2 3 7 5 4 9 10	125.00 125.00 125.00 70.50 79.00 83.80 85.00	318 280 1931 889 1193	1285 12843 12843 1285 1373 1726 1594 1600
	128 129 130 131 1333 1334 1336 1337	5 4 2 2 1 8 2 2 2 2 3 3 3 3 3 3 3 3 3 3 3 3 3 3 3	9841812908	1 1 2 2	1	1	545523099 3455235322	1.		348118 5518 333000 333333	352 451 550 350 350 350 350			14 17 18 1	77.50 78.64 95.00 90.55	24 11 15 20 30 37 30 27	1679 1886 1986 1990 1844 174 165 1644 183
	1334012344511445	4496 3343596 33596 33596 33596	23 1 1 5 2 2 6 6 4 3 5 5 5 5 5 5 5 5 5 5 5 5 5 5 5 5 5 5	20314421231		3	448683586678		- Comment	41 46 32 43 25 29 26 37 33	44883559673 4883559673	1		182 14 12 12 13 13	77.28 73.75 69.58	14 20 27 26	17.6 19.5 16.9 17.2 17.3 17.4 16.8 17.3
	1490 1490 1552 1553 1556 1567	31 24 45 49 40 39 43 526	302 304 304 300 306 306 17	1 14 12 9 22 27	1 3	1 1	31. 244 448 230 38 47 56	-		303 834 446 840 39 483 853	30 23 446 246 29 38 47 53			1 1 4 1 4 8 2 0 2 6	9635 88.85 86.37 81.25 82.46	17 22 30 15	193 169 175 196 197 200 203
	158 150 161 162 163 164 166 167	12 35 35 30 338 11 17 19	94 33 33 28 10 17 19 24	2 2	1	1	35 34 30 32 28 10	1		11355 350 388 10 179	32 28 10 17		1	1 1 2		8 330 300 31 266 100 17 18 24	13.58 14.1 14.2 13.7 14.2 15.5 14.5 15.5
	168 169 170 171 173 173 174 175	3 2 2 8 2 9 3 0	21 21 24 20	1 4 1 4 1 1 5 1 0	1		28		1	2746327902 2016327902 2016327902	27 1 4 1 6 3 3 3 0 2 7 2 9			1 2 2 2 2 1	8 7.0° 7 5.1° 7 4.8° 8 7.0° 7 1.8°	12 7 6 1 6 3 12 0 18 3 10	135 185 165 165 205
	178 179 180 181 182 183	49 35 24 20 21 32	21 22 23 20	1.1	1		3 5		1	4 5 5 5 6 5 6 5 6 5 6 5 6 6 6 6 6 6 6 6	3 3 3 3 3 3 3 3 3 3 3 3 3 3 3 3 3 3 3	5 5			6 9 5 6 9 7 9 6 5 3 9 6 4 4	5 14 23 19 21 3 16	18, 17, 17,

Table 3.—CHARACTERISTICS OF HOUSING FOR CENSUS TRACTS, BY BLOCKS: 1950—Con.

		THE RESIDENCE OF STREET	l dwelling	units by oc		· OI.	All dv	velling u	nits	^				<u> </u>	1950 — Co	T T	nc-dwelling-
				d tenure	Vacant	<u> </u>	plumb	naition a ing facili	ties	Occ	upied dwel		118	1	rent¹	unit st	ructures
Census tract	Block	Total	Owner occupied	Renter occupied	non- seasonal not dilap., for rent or sale	Other vacant and non- resident	Number reporting	No private bath or dilap,	No running water or dilap.	Total	roon Number reporting		Occupied by non- white	Number reporting	Average monthly rent (dollars)	Number reporting	Average value (dollars)
302	185 186 187	31 30 14	15 17 8	16 13 6			31 30 14			31 30 14	30 30 14	·		1 6 1 3 6	76.06 79.92 73.83	2	
303	1 2 3 4 5 6 7 8 9	622 230 195 194 29 102	21 20 18 14 19 25 10	1 3	1	1.	62 230 195 195 28			622 20 18 15 19 28 10	620 20 1159 1194 210			2 1		20 20 18 14 19 4 22 10	12.750 16.375 16.175 20.305 19.964 12.575 15.259 14.600
•	11	19 16	18 16	1			19 16	1	1	19 16	19 16	1	1	1		16 15	13406 13133
	14567 1178 1190 21	10 13 22 19 17 17 20	9 12 22 19 17 16 20			1 1 1	7 13 22 17 16 16 20	1	. 1	9 12 22 19 17 16 20	9 12 22 19 17 15					11 22 19 15 16 20	12000 14909 13004 13736 15720 14425 13150
	23456789931	229 290 324 280 3326	22 190 26 28 28 38 26	1 4	1	1	239081225 325 330 36	1		290 290 292 293 293 293 293 293 293 293 293 293	22 190 20 32 32 27 20 28 26			1 4	81.25	2807447986 242222	15.336 15.333 14.1785 15.0870 19.145 14.833 14.607 15.669
	32 33 34 35 36 37 38	27 23 24 25 39 19	27235 2235 194	1 1 2 2		1	27 23 23 24 37 19	1 1	1 1	27 23 24 25 38 19	27 23 24 25 31 96	t		1 2 2		27 22 23 25 36 13	18888 15254 13891 12992 12300 11910 12800
	40	21 34	15	13		3 1	1 7 3 1			1 8 3 3	18 33	1 3	L	12	6500 8175	1 : '	16.015 15.858
	423 444 456 478 490 51	2577509614 2322333333333333333333333333333333333	1837558893883381	1 1 2 3 2	1		23277509614 232323333333	, 1	1	27 35 27 26 29 29 35 31	27 35 27 26 25 29 29 35 31			9 1 1 1 13 3	9 4 6 1 1 0 1 0 0	32 27 25 26 28	14100 15421 16421 19920 18417 144884 13453 15932
	5545678 5555555	22 18 22 30 37 26	22 17 22 30 35 18	22 7 1 1	1	1	21 18 22 29 36 11			2 2 1 7 2 2 3 0 3 7 2 5 1 1	24			2 8 11	8 5.0 0 8 5.9 0	22 17 22 30 33 15	16.295 19.382 19.227 16.766 14.239 13.893
	60 61 62	1 12 30	10	1	æ	1	1 2 3 0			10				1		9 25	12,100
	63 64 65 66 67 68 69 71	3 0 2 9 2 5 2 8 3 7 2 8 3 0 2 0 2 8	26 26 29 27 20	1 1 1	3	1 1	27			309227688088088088	29 21 26 26 28 30 28		1	1		89,45689708 822222222	
	7 3 7 4 7 6 7 7 7 8 7 9 8 0 1 8 1 8 3	26	26	1	11 22 22 22	1	2 6 1 2 2 3 2 3 3 1 3 3 2 4	1	1	3122222222222	1 24 21 22 26 26 26 26 26 26 26 26 26 26 26 26			1		26 120 24 21 23 20 27 22	13.757
	8 4	1	Ji				24	. 1		22				2		21	1

Table 3.—CHARACTERISTICS OF HOUSING FOR CENSUS TRACTS, BY BLOCKS: 1950—Con.

		Al	l dwelling i	units by od d tenure	cupancy		by co	velling ur ndition a ing facili	nd	Occ	cupied dwel	ling uni	ta		et monthly rent ¹	Value ^s of or unit, st	ne-dwelling ructures
Census tract	Block	Total	Owner occupied	Renter occupied	Vacant non- seasonal not dilap., for rent or sale	Other vacant and non- resident	Number reporting	No private bath or dilap.	No running water or dilap.	Total	Persons roon Number reporting		Occupied by non- white	Number reporting	Average monthly rent (dollars)	Number reporting	Average value (dollars)
303	5679012345 888999999	24 85097383 22 13333	22 858971170 23 1333	1 1 1 1 3	2	1	262 285 285 287 2373 3373			27 22 85 199 217 23 33 33	7285997283 121333	1		1. 1. 1. 3	101.66	2627 5697 1697 1717 370	11136 11296 11398 11398 11563 11676 2035 11738 11444
	96 97 98 99 100 101 102 104 106	321 237 237 235 1138 27	882764593333 22193333	23 7 1 1 1 1 3 4	2	1 3	33277561787			309 237 235 103 67	309 277 275 103 103 27			1 1 2 4	105.00	14658158 22158 1	17,35° 15,09° 13,88° 14,20° 21,63° 14,95° 11,30°
	107 109 110 111 112 113 115 116 117	18074220 222114 1134	17 30 20 21 18 10 13 10	1 6 2 3	1 1 1	1.	1307 224 220 1103 1111			1806 231 203 2103 1134	18 30 26 23 210 13 10 13	1.		1 7 1 3	94.71	15 30 20 21 18 10 12 8 13	12.50 11.08 13.15 12.22 11.38 14.33 13.45 13.61 13.61
	1123345678	17 13 17 17 10 88 20 19	1457255 1159609	1 1	38252	1	17 137 17 17 10 28 20 19			1 4 4 5 7 2 1 1 5 0 7 2 2 9 1 9	1 5 7 2 5 1 1 5 7 2 2 1 9					4728159609 11 11 220	1425 1353 1353 1663 1590 1686 1287 1287
	2373778901	1330 274 121 232 232 232	123 144 244 111 227 220	1 3 3 1 1 8 2	1	1 1	133064217712	E,		13377 42 1317 12 232	123 27 27 27 121 230 28	1		1 4 3 1	97.92	2913210453 13211	1850 1185 2116 1859 1544 1333 1481
	142 1446 147 148 149 151 153	21 226 237 222 167 181	2015 185 222 156 183	1 1 1	1	1 1	20263372267314			20 21 22 22 27 22 16 18 13	19 21 23 23 23 23 23 23 23 23 23 23 23 23 23			1 4 8 1 1	68.25	20 19 15 23 21 16 18	164: 142: 184: 170: 170: 173: 161: 199:
	154 1557 1559 1661 1663 1663	8599 162 144 153	7599 16114 1142 133	1 3 2	1	1	8 159 9 16 12 14 16 14 12			7599622 124 145 155 12	7599 152 124 144 153			1. 3.2	6 5.3 3	759816114111012	1578 134 134 1358 1600 167 167 162 149
	165 1667 1668 1699 1771 1772 1773 174	16 190 201 200 24 25 111 1	15 19 17 18 21 21	1 2 4 1 2 4 2		1 1 1	159 1000 2204 251	1		16 19 21 21 23 25 11	16 19 9 21 19 23 25			1 1 4 1 2 4 2	70.00	17	142 121 117 141 144 153 162
	175 176	22 15	19	3 3			22 15			22	22			3 3	53.33 101.66	18 8	150
304	1 2	3 4 2 5	3 3 2 4	1			3 3 2 4			3 4 2 5	3 4 2 5		1.	1		14	103

Table 3.—CHARACTERISTICS OF HOUSING FOR CENSUS TRACTS, BY BLOCKS: 1950—Con.

		A	il dwelling ar	units by oc d tenure	cupancy		by co	velling us ndition a ing facili	nd	Occ	upled dwe	lling un	its		et monthly rent ¹		ne-dwellin g cructures
Census tract	Block	Total	Owner occupied	Renter occupied	Vacant non- seasonal not dilap., for rent or sale	Other vacant and non- resident	Number reporting	No private bath or dilap.	No running water or dilap,	Total	Persons roor Number reporting		Occupied by non- white	Number reporting	Average monthly rent (dollars)	Number reporting	Average value (dollars)
304	34567890112	288 4 4 5 6 2 5 8 3 0 0 2 7 7 4	28 28 112 6 21 46 30 27 71	261	69 3 2	3.	288 442 446 248 330 277	3	1	2883 3762 2466073 277	288 276 276 2466 277 277	1 1		381 1	90.51	27 28 100 18 46 33 71	10,032 11,32 11,84 10,97 11,0,76 112,60 12,29 11,99
	13 14 15 16 21	2 5 7 7	5 5 4		1.3	1	5 7 7			5 5 4	5 5 4					5 6 4	1550 1991 1525
	24 25 26 27	2577146953 223	4 6 8 2 4 2 3			1 1	4 6 9 25 23			4 6 8 2 4 2 3	4 6 8 24 23					4 5 8 24 23	1437 1660 1687 1580 1213
	289 311 3334 335 336 37	44433262275375333	413 311 262 171 271 371	1 1 3 1		1 1	434 336 336 316 327 333			453868747 881158333	41336 336 2278 12870 2333		1	1.0	8 8.8 0	41 331 26 22 18 18 27 331	11.67 123.08 123.045 123.42 123.42 123.42 134.08 140.77
	38 39 40 41 42 43 44 45 46	4086796529	4 1 9 7 2 2 6 6 8 8 6 5 2 2 2 3 5	1 1 3	1 1 1	1.	4075796429			46076668 276668 28486 2818	44 207 266 268 268 268 278			1 1 3	7 6.66	20 25 25 27 42 25 22 25 25 25 25 25 25 25 25 25 25 25	1188 1274 1388 1388 1338 1338 1338 1338 1338 133
	48 50 51 52 53	35 20 20 37 33	14 19 19 37	16	4	1	34 20 20 37 33	1	1	30 20 20 37 32	29 20 20 37 32			16 1 1	8 6.5 6	13 19 19 37 31	11.84 10.66 11.43 13.21
	555 557 61	1 4 4 33 28	32 32 21	1		1 1	33 22			3 3 33 21	3 3 3 21	1		1.		32 32 31	1937 2016 1039
	63346689 66789 77123	21 26 13 13 20 27 29 27	21 25 12 13 15 26 27 9 18	1 3	1 1 1	1.	21 26 13 13 20 27 27 27 27 19	1	1	21 25 13 13 18 26 27 19	21 25 13 13 18 25 28 28 19			1. 28	:	20 25 12 13 13 13 28 27 19 18	11.89 11.69 10.7 13.5 12.7 12.7 12.7 12.7 12.7 12.7 12.7
	74 75 76 77 78 80 81 82 83	24 26 28 33 26 38 18 18 27 24	26 25 25 13 25 10		11233321	3 1 5	24 26 28 33 25 27 17			246 27 22 23 23 20 10 23 4	29 25 10 16 25			1 2 15	9 6.3 3	224 143 123 1175 1175 22	14.5 14.4 14.5 14.5 15.1 14.9 14.2 14.4 14.5
	84 85 86 87 889 90 91 93	21	21 23 13 16 18 22	8		1 1	233 266 213 233 1160 229			233 266 233 1160 233 120 233	2 6 2 1 2 3 1 6 1 9 2 8			1 6		23 169 213 133 16 16 219	14.7 14.8 18.4 16.5 19.7 16.9 16.8 18.2
	94 95 96 97 98 99	26 22 23 18 11	15 20 23 17 11	1	1	1	2 5 2 2 2 2			26 21 23 17 11 31	21 23 17 11 31			11	9636	15 22 17 11 31	1 6 1 1 5 6 1 5 0 1 7 4 1 7 4 1 4 8 1 6 2

Table 3.—CHARACTERISTICS OF HOUSING FOR CENSUS TRACTS, BY BLOCKS: 1950—Con.

		Al	l dwelling an	units by oc d tenure	cupancy		by co	velling ur ndition a ing facili	nd	Occ	upied dwel	ling un	its		ct monthly cent ¹	Value ⁷ of or unit st	ne-dwelling- ructures
Census tract	Block	Total	Owner occupied	Renter occupied	Vacant non- seasonal not dilap., for rent or sale	Other vacant and non- resident	Number reporting	No private bath or dilap.	No running water or dilap.	Total	Persons room Number reporting		Occupied by non- white	Number reporting	Average monthly rent (dollars)	Number reporting	Average value (dollara)
304	102 103 107 108 109 111 112 113	20 20 14 29 23 23 13	199 194 148 230 237 13	1	1	1 1 1 1	1906 1492 2215 335 12			199 144 2830 233 13	199 144 2830 237 13					199 133 136 239 199 11	15,026 14,605 16,335 11,765 10,540 12,200 10,833 10,483
	114 115 116 117 118 119 120	20 18 11 24 20 12	18 18 10 23 13		1 7 2	1	1.8 1.8 1.0 2.4 1.3 1.0	1	1	18 18 10 23 13	18 18 10 23 13					15 17 23 10 18	10806 1259 17185 20160 2325 13460
	123 45567890123 1122333333	183 243 244 2711 238 4427 1138 1245	182 43346017 221212745	111111	1	1.	13 22334513844			12 2222212745	183 43347126644			111111	88.27	12 2222112121 12 222211212121	15.05 5 15.33 7 14.62 8 13.00 0 16.05 9 16.05 9 17.03 3
	134 1356 1337 1339 1441 1443	12 17 21 20 24 12 16 13	12 17 19 20 24 12 16 13	2111	1		1161 2200 224 12637			171 221 221 234 1637	12 17 21 20 21 24 11 16 13			211		11 17 14 20 24 11 16 12 18	1840 2097 1933 1585 1715 1602 1586 2106 1560
	1445 1446 1446 1449 155 155 155	143 180 221 177 127 125	7 13 17 19 21 16 10 16 11	1 1 1	1 2 1	1	1118006121111			1437 1179 1170 1171 1174	14 17 19 21 10 17 11 23	1		1 1	98.57	7 9 17 18 21 10 16 11 22	1 5,9 8 1 4,3 2 1 4,0 8 1 3,9 8 1 1 3,9 8 1 1 5,9 5 1 7,5 3
	156 157 158 159 160	17 7 15 19 9	14 5 12 18 7	1 3	3 2 1	1 1	15 13 18 9	1	1	14 5 13 18 9	14 5 13 18 9			1 2		1 4 4 11 17 7	20.57 20.00 14.63 11.52 10.85
305	1 2 3 4 5 6 7 8 9	5191315022 122212245	3 16 12 14 18 11 10 14 13	2556554079 1079	2 1	1	5 219 29 231 15 20 429	1 1 2 1 7 9 11	1 1 7 9 7	5 217 203 215 215 241 52	5 217 123 231 119 415		3 1 3 1 5 4 1 5 5 2	10	3 0.4 0 4 5.6 6 5 0.5 0 6 1.0 0 4 8.6 0 3 7.6 6 3 2.1 6 2 8.1 8	11 12 16 14 10 10	7.53 7.04 6.83 5.10 7.55 7.70 5.22 4.23
	112345 11567 1167 1190	446 83 442 53 53 53 53 53 53 53 53 53 53 53 53 53	14 110 109 118 86 84	28 357 374 37 25 25 25 34	1	1 1	4 2 4 6 2 3 3 4 2 3 3 5 8 7 3 3 8	10 7 3 1 2	44339333	4 2 4 6 3 7 4 1 3 5 3 3 8 3 3 8	46 37 43 41 34 32 28 33	1	4 4 2 4 6 6 1 4 6 6 1 4 4 3 6 4 4 3 6 4 4 3 6 6 6 5 6 6 5 3 8 8 3 3 8 8 3 8 8 8 8 8 8 8 8 8 8 8	3 4 2 7 3 4 3 0 2 5 2 5 2 5	25.55 25.70 25.70 25.60 25.70	8 6 6 8 7 6 4 4 4	4 4 7 5 3 4 6 7 4 5 5 3 3 6 7 9 8 5 5 3 3 5 4 5 5 5 3 3 5 4 5 5 5 4 5 5 5 4 5 5 5 4 5 5 5 5
	1234567890 222222222222	16 30 31 30 34 44 37 29 29	136 227 321 358 263	166 223 222 21 17	9 1 1		30 33 43 37 29	1,	1	16 198 334 37 29 27	19 28 30 33 43 37 29		5 16 1 1 1 1 1 1 1 1 1 1 1 1	6 2 3 2 1 2 1 1 1	6 3.3 3	13 25 26 30 40 35 27 26	8,55 8,45 8,35 8,85 8,85 8,85 8,85 8,85 8,85 8,8

DETROIT, MICH.

·Table 3.—CHARACTERISTICS OF HOUSING FOR CENSUS TRACTS, BY BLOCKS: 1950—Con.

		A	ll dwelling				All dy by co	velling ur ndition a ing facili	nits nd	***************************************	upled dwe	····	ts DI	Contrac	et monthly		ne-dwelling- ructures
Census tract	Block	Total	Owner occupied	Renter occupied	Vacant non- seasonal not dilap., for rent or sale	Other vacant and non- resident	Number reporting	No private bath or dilap,	No running water or dilap.	Total	Persons roor Number reporting	1,51 or more	Occupied by non- white	Number reporting	Average monthly rent (dollars)	Number reporting	Average value (dollars)
305	333345689	5 4 5 1 1 3 9 7 1 3 7 1	4 9 10 4 6 37 2	48 3315 315 316 50	1	1 1 1	54400 839 4338	1 3 4 12 1	1 1 5 1	5 4 5 1 9 4 4 3 2 9 1 9	525 451 419 443 529	105754551	50 4.4 41 19 40 422 19	48 35 31 16 34 16 50	27.8568 27.89.680 28.6.268 28.5.26.2 28.5.57	4 6 9 4 2 3	4.250 5.500 6.511 6.125 5.875 6.369
	401 234456478901	378 3791859568 23689 319	32 3595662078	35 447 34 136 1	4 3 2	1 2	355 329180755689	15 52122	1 4 2 1 2 1	377 327 3268 1180 227 2356 119	367 3694 11807 2367 119	2 2 1	37 26 37 17 2	25 4373413511	4 5.0 0 4 5.0 6 3 4.8 5 3 8.3 3 4 6.2 5 4 2.0 0 4 9.8 0	29 19 31 22 14 14 26 18 17 17	7.275 7.578 7.783 6.9474 7.500 6.264 7.777 8.024 7.330 7.294
	8345678901 85555555566	41 30 41 30 33 87 33 31 38 30	406460555471	1 4 6 2 7 7 11	1 4 1 2 1	8	4100 400 862 832 831 88	1114915	1 1 1 4 5 1 2	4100 400 8385 83188 83188	41 30 40 25 32 31 31 36 8	2 52 2	21	1 4 6 1 7 7 10 7	53.75 49.00 41.85 44.85 41.20 33.14	9546842226	8.534 8.323 8.3257 8.453 7.8543 7.8145 7.818 8.000
	623 665 667 667 669 71	3 4 3 3 5 2 3 5 2 3 5 8 4 4 7 5 2 2	257889 5741 41	957310 233344619	1	. 1	32587886652 33333333333333333333333333333333333	8 9 10 3 4 3 5 3	5 2 4 1 1 1 5 3	342352357847784750	34 335 38 37 48 46 45 20	6 4 5 5 5 3 5 8 1 3	32 35 40 37 37 47 47	9 4 5 18 30 30 44 42 40	42.66 49.35 46.60 35.16 35.16 36.40 38.78 38.78 37.89	200 204 165 212	8.300 8.000 8.075 7.364 7.916 5.800
	72 73 74 75	18 35 36 38	11 26 32 35	1 2 2	6 5 1	1 1 2	17 35 36 37	;		11 29 34 37	11 28 34 35	1	. 2	1 2 2		11 28 32 34	8,663 8,685 9,468 8,997
306	123455678910	55 30 86 27 89 30 30 30 30 30 30 30 30 30 30 30 30 30	5504377886 2277886 216	4 1 1 1 5	4	æ	5587478879			5508478961 22961	55 30 224 227 229 221	. 1 .		3 1 1 1	62.00 49.75	55832778866	10.500 10.100 11.2556 10.5545 10.462 10.411 9.6567 6.350
	11235 1111 1111 1111 1111 1111 1111 1111	29 28 18 93 18 16 16 13	27613291751679	87 1 1	3	1 1 1	29 28 18 19 17 16 16 13	1	1	29 28 17 89 18 16 16	29 28 17 80 9 17 16 16	1		1 2 4 8 7	4125 9551	25631975679 115679	4.7122 4.822 20.0073 20.0073 19.532 24.022 16.22
	2545678901 222222235	170 100 236 236 280 210 222	17 10 3 20 25 19 20 18 22	311221	1	1	170 1033 2268 2200 2202 22	1 1	1 1 1	17 10 33 236 27 20 20 19 22	17 10 33 236 25 20 20 19 22			3 1 1 1	3 0.0 0	160 177 258 199 208 181	14406 16150 10166 7764 8165 11345 10871 12895 1495
	3345 3345 3378 3378 3390 441	20 21 22 16 13 25 17 15	22 15 13 25 16 13		1	1 1 1	19 19 21 1 3 13 15 13			200 202 202 103 105 103 104						200 222 1 4 3 1 1 3 1 6 9 1 3 6	12.100 15.225 15.013 15.857 115.726 15.326 26.444 19.769

Table 3.—CHARACTERISTICS OF HOUSING FOR CENSUS TRACTS, BY BLOCKS: 1950—Con.

	L:	adie 5.–	-CHAR	ACIER	CISTIC	S OF				JENSU	STRA	C18,	BI BI		1950 – Co		
	2.72.7	Al	l dwelling t	units by oc d tenure	cupancy		by co plumb	velling ur ndition a ing facili	nd ties	Occ	upied dwel		its		et monthly rent ⁱ	Value ² of or unit st	ne-dwelling- ructures
Census tract	Block	Total	Owner occupied	Renter occupied	Vacant non- seasonal not dilap., for rent or sale	Other vacant and non- resident	Number reporting	No private bath or dilap.	No running water or dilap.	Total	Persons room Number reporting		Occupied by non- white	Number reporting	Average monthly rent (dollars)	Number reporting	Average value (dollars)
306	44567489012 445552	2947134 2227334 2223144 2314	3827911204	1 1 2 2 1 1	1 1 2 1	1	247370044 227322324404 14	1	1	2937032304 2223232304	237370 222370 223230 23230 14			211		28 8 1 5 9 9 1 1 2 2 2 2 2 2 2 2 2 2 2 2 2 2 2 3 1 4	185946 171443 171443 144536 147386 147386 147386 14285
	53 54 55 56	13 22 23 20	10 21 22 19	3	1 1	14	13 21 23 20			13 21 23 19	13 20 23 19			1	6 5.3 3	19 20 22 19	14850 15525 15068 18736
	58 59 60 61 62	23 23 23 23 29	22 22 21 22 8	1 1 1 1			22 23 22 23	1	1	2 2 2 3 2 3 2 3 9	22 23 22 23			1 1	-	22 21 20 10 6	18454 20000 17200 13700 19000
	5455789023 667777	2089989 11989 11909 20946	1989989 1991199 19945	1 1			208 199 1189 209 246			208998 1198 1199 20946	20 17 19 18 19 20 24 26			1.		988989899945 11111 22	18763 18055 15655 14789 14361 150542 163553 14080
	745779081238834588	2257932783 27932783	2523332732306111	2 3 2	1 2	1	2256831650 2256831650	1	1	262 256 225 235 235 231 111	22569536661			1 13 2 2	8 8.3 3	3282730673	148994 148994 14897 147777 15833 1587187 216145
	87 88	17	15	1		1	165			1 6 5	16			1		15	18200 17300
307	12345678910	6528529795 82795	65327502254 5221502254	1 1 32 5 112 1	2	1 2 4	651851969 221851969 2325	1	1	6442 185 827 337 215	642275237 15223235 15223235			1 30 5 10 2	9 1.4 0 9 5.0 0 6 3.6 0	8.0	21.5.5.5.5.5.5.1.5.7.6.0.2.9.1.6.7.5.7.5.7.5.7.5.7.5.7.5.7.5.7.5.7.5.7
	11 12 13 14 15 16 17 18 19 20	17 37 20 13 20 13 20 28 31 43	16 32 19 12 13 13 137 27 30	1 4 1 5	1		178 200 120 120 208 231			17 36 20 18 18 13 27 30	17 31 20 12 18 137 26 30 42	,		1 1 1 5 1	9 4.0 0	12 17 26 26	14.75 0 15.70 5 14.22 2 22.42 6 18.25 4 18.51 9 23.56 8
	21 22 23 25 26 27 28 29 30	24 11 15 29 30 10 42 46 32	25 19 6 9 23	17	1 1	1	19 11 14 26 28			24 11 15 26 29 89 40 45	1 4 2 6 2 8 8 9 4 0 4 3			1 10 2 16 11	96.56	3 8 12 30	28.33 16.56 28.68 23.68 23.68 23.46 28.65 18.65 18.65 21.12 21.12
	3 2 3 3 3 4	3 9 7 3 3	36 63			2				3 7 7 2 3	3 5			1 4	1	34	19.94
	34 35 36 37 38 39 40 41		5 2 5 5 1 4 4 3 3 3 3 4 3 3 3 4 3 3 3 4 3 3 3 3		1	1 1	5 8 2 7 2 5 1 4 5 5 7 7 7 7 7 7 7 7 7 7 7 7 7 7 7 7 7	3	-3	5 3 2 6 2 5 1 4 2 4	5 3 2 5 2 5 1 4 2 4 2 1		1			555445315	40.03 32.03 30.58 39.57 32.00 29.64 34.00
	43	10	10	,)			10		1							10 14	31.25 34.67

Table 3.—CHARACTERISTICS OF HOUSING FOR CENSUS TRACTS, BY BLOCKS: 1950—Con.

			ll dwelling	**************************************			All dy by co	velling un	nits Ind		cupied dwel	-		Contra	et monthly	Value of o	ne-dwelling- tructures
Census tract	Block	Total	Owner occupied	Renter occupied	Vacant non- seasonal not dilap., for rent or sale	Other vacant and non- resident	Number reporting	No private bath or dilap.	No running water or dilap.	Total	Persons roor Number reporting	1,51 or more	Occupied by non- white	Number reporting	Average monthly rent (dollars)	Number reporting	Average value (dollars)
307	56789012334 4444555555	20 18 27 77 179 49	20 18 19 57 17 68 48	3 1		1	208 127 169 199		-	20 18 21 77 179 48	19 17 21 67 16 9 48		1	1		20 16 17 7 15 7 4	349.600 349.600 349.600 359.600 359.600 4600 4600 4600 4600
	5 5 5 6 5 7 5 8	12 11 11 3	11 9 8 3	1 1 1	s	1	12 11 11 3			1.2 10 9 3	12 10 9		1			10 9 8 3	39200 47777 45000 45000
	58 59 60 61 65 65	1 12 7 8 7 4	11 7 7 5 2	1 2	1	1	12 7 8 7 4			1 1 7 7 6 4	1 1 7 6 6 4					11 7 7 4	40.909 56.428 55.000 37.500
	66789012377345	2 17 27 15 8 8 9 26 7	1675 1275 8895 270	1		1 1	15 26 15 8 9 25 11	į		177275889925710	15 26 14 7 8 9 24 10		1			153 14 87 81 410	35.733 32.642 34.642 40.000 36.428 29.1266 31.665 41.650 44.000
	76 77 78 79 81 82 83	10 2 14 10 23 17 12	13 18 18 9 12	1 5 5	1	1 1 1 3	10 14 10 23 16 12			8 13 9 23 14 12	8 13 9 22 13 12			5 5	115.00 91.00	8 13 8 11 7	55.000 45.230 43.125 31.000 35.857 37.545
351	23456789112	29122253 2253 2253 254	1772 1224 1222 2074 46	22 5 4 8	7 1 1	2 1	1002252601	1122	1	9992452514 112122514	9992452592	1 1 2 1 6		2 1 5 4 7	61.40 48.75 48.85	167 2145 145 220 443	4.450 5.894 4.8078 8.808 8.9585 9.3977 8.953
	13 14 15 16 17 18 20 25	177 377 379 483 599 36	353186637 36637 370	123411111236	5	1 1	167487 33487 8478 6585 35			177 372 247 389 4638 296	177 372 373 47 658 36	1 1 2		1231111	50.00	20339761779 20339761779	7,900 10,205 11,432 10,965 10,955 12,555 8,77
	27 28 29 31 33 33 35 35 35 36	383433793 2433793 1166	31920352935 233512935	832343 237	1 1 1 2	2	33433793 2433793 11063	1 2 2	1 1	3224 3378 1162 3378	38 22 24 337 38 10 26 32	1, 1,		83214222333	3 8.8 7 5 6.6 6 8 2.0 0 4 8.3 3 3 6.0 0	25 170 26 23 23 23 23 27 27 27	8.7.64 8.7.9.1 10.6.3.3 11.7.6.3.3 11.8.8.3 11.8.8.3 11.8.6.6 12.6.6
	37 38 39 40 41 42 48 49 51	294 395 295 295 359 359 50	1894 286570 2853 453	11572 29735	1 4	1 132	9519595580 2272125545	3 2 6 5	5 5	29 24 31 28 159 29 29 46 48	15 29 29 52	1	1 1	11472 29735	4 8.63 5 7.50 5 2.7 1 3 4.4 4 5 2.2 8 3 8.3 3 3 7.2 0	21 24 15 26 20 42 39	11.5939 7.319 9.10860 10.865 9.05394 9.5394 8.697
	55555555555555555555555555555555555555	5 0 8 4 8 2 6 4 2 7 5 5 5 5 6 6 7 5 5 6 6 7 5 6 7 5 6 7 5 6 7 5 6 7 6 7	45 46 43 38 23 39	42123298	3 3 1 2	1. 1 9 1 3	5 0 4 7 4 8 5 1 2 6 4 2 4 6 5 2			49 48 44 40 26 41 43 53	4 4 4 0 2 6 4 1 4 3	1		4 22 1 1 3 2 8 7	4 6.25 5 0.0 0 3 9 0 0 4 7 2 8	45 43 39 18 33 29	10.714 11.511 10.755 11.012 7.8072 7.706 7.764

Table 3.—CHARACTERISTICS OF HOUSING FOR CENSUS TRACTS, BY BLOCKS: 1950—Con.

		Al	l dwelling an	units by oc d tenure	ccupancy		by co	velling ur ndition a ing facili	nd	Occ	upied dwel	ling un	its	Contrac	ct monthly		ne-dwelling- tructures
Census tract	Block	Total	Owner occupied	Renter occupied	Vacant non- seasonal not dilap., for rent or sale	Other vacant and non- resident	Number reporting	No private bath or dilap.	No running water or dilap.	Total	Persons room Number reporting		Occupied by non- white	Number reporting	Average monthly rent (dollars)	Number reporting	Averago value (dollars)
351	0123456789 6666666666	660 343 119 153 250	543667 11029	1265723 135 1	3 1 3	1 2	1913094310	1 2	1 1 2	649 333 3399 1132 20	65332 9 9 4 3 2 2 0	1		115551313 1	4 0.8 3 4 2.3 3 4 4.4 0 4 2.0 0 6 3.3 3 3 0.3 3	4465 32466 13929	84989 74989 7483000 84709 749 84709 74709 84700 84700
	701 722 733 745 777 778 79	255 233 4263 405 1065	2346 2241 23241 5451 125	214 85 25 34 12	1 2 7 6 18	3 6 3 4 10	223332 442638 406 106	1 1 2	1 1	2550657666857 257 257 257	255 260 366 376 566 485 957	1. 2.4		2148625241	3 5.0 0 3 8.5 0 4 3.0 0 3 3.0 0 4 7.7 5 4 3.6 3	22 24 13 25 30 28 43 90 12	8,213 7,838 7,538 7,640 6,865 10,717 10,561 8,809
352	1 2 3 4 5 6 7 8 9	255 456 494 447 530 330 40	20 423 449 435 435 223	2 3 1 1 3 4 3 5	3 2 4 3 2 7 1 1 2	1	255694463937 4452937	1 1 3 1	1 1 3 1	2535056928 24535056928	2 4 5 3 5 4 5 5 4 5 5 4 5 6 4 4 5 8 5 3 5 8	1 2 3 3		1 2 1 2 4 2 4	4 8.7 5 4 0.0 0	22 423 448 549 401 27 30	8.031 10121 9.2627 8.484 8.977 8.552 7.651 8.596
	112 113 114 115 116 117 118 120	1 2 0 7 0 2 9 2 7 4 4 5 2 3 7 4 5 4 5	114 695 255 259 266 369 408	4112341633	8	2 2	118 70 29 27 44 52 37 44 45	2 2 1 3 1	1 1 1 2	118 706 2742 507 453 41	117 70 25 27 42 49 37 43 41	1 1 1 1 1 1 1 1 1		4 12361632	35.00 31.33 82.73 42.16 46.66	118533556468 2333333333333333333333333333333333333	8.7.1.5.2.5 8.7.1.5.2.5 8.7.1.5.2.5 8.7.1.5.2.5 8.7.1.5.2.5 8.7.1.5 8.
	21223 223 225 225 227 229 230	3 8 4 4 0 4 3 3 4 4 8 3 4 2 4 4 4 3 4 4 4 4 4 4 4 4 4 4 4 4 4	30 36 38 38 37 40 48 39	792553466424	115 122	1 1 1	38 46 40 43 41 43 44 51 39 23	1 3 2	1 3 1	343 441 446 445 44 446 446 446 446 446 446 446	3754340 440468 403	2 1		7814246424	3928 49.68 53.75 37.25 41.33 41.25 46.50	27 27 27 23 37 38 38 38 38 38 37	6.811 7.697 8.1281 8.1233 8.1618 9.4605 9.923
	31233 334 335 336 337 339 40	17 42 46 51 46 42 47 28 31	15823 443687 4253 4269	1 2 8 5 7 4 3 1 2	1 2 2	1	17 46 51 46 47 28 31	5 2 1 1	1	17 444 51 415 415 415 427 31	17 414 51 41 45 41 45 27	1 8		1438563512	5 3.2 5 5 6.6 6 4 0.3 7 5 0.4 0 4 6.3 3 3 8.3 3 4 7.6 6	133490125859 13334333322	9.78 0 9.36 7 9.04 1 8.49 2 8.25 4 8.25 4 8.50 4 8.57 5
	41 42 43 44 45 46 47 48 49	482558 55879 23349 24	385 440 598 229 408	10755744554994	2 1 7	1 1 1	48208797393 432342	2 2 1 1	2 2 1 1	45455627392	482956227392 437392	1 1 3 3 3		9745645494	3 4.1 1 4 3.8 5 4 0.0 0 3 9.6 0 3 8.6 6 2 8 2.5 3 4.8 0 3 2.5 8 4 1.2 5	39 43 36 27 19 26 38	7,739 8,075 7,507 7,143 7,316 7,386 8,003 7,186 7,640
	5123 555 555 555 555 556 6	5143 553 553 553 559 468 48	31 44 39 46 38 44 27 33 45	7 7 7 3 11 4 3 6	1 1 3 5 4 4 2 2 1 1 1 1 0 2	3	5542335097667	1 2 1	1 2 1	31 469 499 487 366 46	38 51 46 49 48 27 36 45	1		7 6 7 3 9 4 2 6	39.57 43.66 36.00 39.33 38.22 37.75	43 39 46 35 43 27 33	8.1 5 6 8.76 7 7.86 7 8.48 6 7.76 8 8.3 3 8.1 5 6 8.78 6
	61 62 63 64 65	5 0 4 8 5 3 4 6 4 0	45 44 47 43 34	4 1 3 3 1	1 2 3 5	1	5 0 4 7 5 2 4 6	a	a	4 9 4 5 5 0 4 6 3 5	4 9 4 5 5 0 4 6 3 5		-	4 1 3 3 1	6 2.0 0 4 3.3 3 3 5.0 0	43 43 46	9,0 2 (8,5 7) 8,1 9 7 8,5 3 3 8,4 2 1

Table 3.—CHARACTERISTICS OF HOUSING FOR CENSUS TRACTS, BY BLOCKS: 1950—Con.

3		A)	ll dwelling		1177,800 to 117.	ALLENDARY,	All de	velling u ndition a	nits		oupled dwe			Contra	et monthly	Value of o	one-dwelling- structures
Census tract	Block	Total	Owner occupied	Renter occupied	Vacant non- seasonal not dilap., for rent or sale	Other vacant and non- resident	Number reporting	No private	No running water or dilap,	Total	Persons roor Number reporting		Occupied by non- white	Number reporting	Average monthly rent (dollars)	Number reporting	Average value (dollars)
352	6 6	16	14		æ		16			1.4	14				ž .	1.4	7,585
353	1 2 3 4 5 6 7 8 9	18 10 31 99 22 23 20 22	1 592162392 282392	1 2	3 1	1	1 931882302	э		1593 2188 223 223 223	15931882392	, 1		1 3 1	57.66	15 9 20 84 21 23 18 21	8.486 8.088 7.520 9.107 8.700 8.611 8.761 8.723
	167890183 190183 28345	1 17 24 30 28 30 14 28 22 16	17 23 30 26 29 14 28 19 13	1	1 3 3	1.	17 24 30 28 30 14 28 22 16			1740 2307 229 148 129 13	1240794893 1233113	.1		1		17 23 30 29 13 28 23	8.829 8.878 11.310 6.769 7.448 8.453 7.832 7.760 7.307
	26 27 28 29 35	3 0 2 8 3 0 2 4 2 3	30 24 28 22 23	3 3	2	1	30 28 30 24 23			30 26 30 22 23	30 26 30 22 23	1.		300	5 3.3 3	30 23 28 21 23	7.513 8.378 8.739 9.047 9.191
	37 40 41 42	1 19 36 23	19 34 20	1	1	2 1	1 9 3 6 2 3			19 34 21	18 34 21	1		1		18 34 19	12,522 12,582 11,394
	4 3 4 4 4 5 4 6	23 28 15	23 23 15	1	3	1.	23 28 15	:		23 24 15	23 24 15			1		23 21 15	12.600 11.576 11.273
	49 551 553 554	15 24 22 13 29 15	13 23 21 29 11	1 1 1	1 7 1	2	15 24 22 13 25 15	1 1	1 1	14 24 22 6 29	14 24 22 39 12	1 1		1 1		13 22 21 6 29 11	8.723 8.604 8.652 6.333 7.289 6.681
	5678901245 55566566	24 428 485 445 445 175	199639 439133 131	1332132122	4 9 3 4 9 1	1 1 3	24 42 38 45 40 42 17 35	1.	1	202 429 45 40 34 41 97 33	20 429 45 40 31 19 17 3	1	2	+೧೯೮ +೯೯	63.56 66.00 35.00 51.66	19963893859 40893859	7.710 8.323 8.826 9.4689 9.793 9.545 10.046 9.872
	667 688 701 772 773 775	3497 4510 1055 355	337 2644 29 17 81 324	1 1 2 1 4 2		1 1 2 2 2 2 2 1	349 275 2451 200 2555 35	8		338 87 46 88 18 85 34	3864988 44988 2544	1 2 1 2 1 1 1		112 1 2 1		34 869 818 8013	10,118 11,941 10,430 10,5460 9,475 8,975 8,735 8,696
	778 779 801 867 889 9	3244 3268 228 548 53469	33314 33314 27344 444 434 434	1 2 1 6 2 4	54225	1 1 1	3334688332448	2 1	1.	3343573 2273 53444	3343357 3357 39644 344	1 2		121 514	4 6.2 0 6 4.7 5	32 33 23 24 34 35 35 35 35	7.8375 8.5784 8.58065 9.6633 9.6663 1.9.969
	9123456789 99999999	46358 221 224 221 226	4 0 3 5 1 6 3 2 4 1 2 0 6	2	. 8	1	46358 2358 224 221 226	S	1	4355834106	4 4 3 3 5 1 8 3 2 3 4 2 2 0 6	1 2		4 23	5 3.7 5	224534986	9.538 9.522 8.700 7.913 8.091 8.694 8.322 8.083
354	1 4 6	130	124	6			130	-		1.30	129	4		6	5 5.0 0	124	7,430

Table 3.—CHARACTERISTICS OF HOUSING FOR CENSUS TRACTS, BY BLOCKS: 1950—Con.

-		Al	l dwelling an	units by oc d tenure	cupancy		by con	elling un adition a ing facili	nd	Occ	upied dwel	ling un	its	Contra	et monthly rent ¹		ne-dwelling - ructures
Census tract	Block	Total	Owner occupied	Renter occupied	Vacant non- seasonal not dilap., for rent or sale	Other vacant and non- resident	Number reporting	No private bath or dilap.	No running water or dilap.	Total	Persons room Number reporting		Occupied by non- white	Number reporting	Average monthly rent (dollars)	Number reporting	Average value (dollars)
354	82 1134 1156 117 119 20	1229670014 8432322222	7418659081 21212	1 2 3	1 1	3 1 1	829660014 823823	,		74286690003 231222	74276699003 2312222	1		1 2 2	63.00	7417559071 23122122122122122122122122122212221222	8.736 8.546 11.7708 9.122 9.121 10.5564 8.485
	22 4 5 6 9 s	35 195 22 19 26	31 3 19 18	1 1 1	192 6 2	2	35 195 9 82 18	1		3 2 1 3 20 19	32 1 3 20 19	1		1		28 22 17 18	12.448 11.694 13.083
	30 31 32 33	20 23 38	25 21 20 20	2	1		2 G 2 G 2 G 2 G	3		26 21 22 20	26 21 22 20			1		25 21 19 20	12216 11561 1227 11600
	3357897456	134 273 224 19360 8	13431 231 222 1320 6	1 1 2	3 1 4	÷	11878819608 118788191			11442249208	1144 222 239 130 8	1		1 1 2 1		11221216906 1006	11.44 11.44 11.85 12.10 11.44 11.49 11.49 11.79 11.79
	7 8 9 9 0 1 2 4 5 5 5 5 5 5 5 5 5 5 5 5 5 5 5 5 5 5	389 146 440 176 29	38 29 143 16 16 27 18	21 17 1 1	1 4	1 1	3946057699 146057699			389 144 315 117 28	38 29 14 435 17 27	1		21 18 1 1	91.42 114.94	36 29 14 23 20 14 16 27 18	9.53 9.53 12.13 12.61 12.31 12.35 11.35 10.37 11.20
	58 60 62	16 22 15 30	15	1			16			16	16			1	7.500	15 21 10	11.81 9.17 9.03
	63 65 66 67 69	30 35 27 38 37	10 11 2 12 19 17	14 14 16 17	5 1 3 3	1 1	22 159 29 35 26 36	1	1	155 255 24 265 354	15 25 24 26 35 4			19 4 14 19 18	75.00 98.21 120.00 90.00 90.63 89.44	11 2 12 19	10.17 10.06 10.35 10.58
	70 71 72 73 74 76 77 78 78	3 1 6 3 8 7 3 3 3 3 3 1 1	22 24 20 26 26 20 21 19	7 3 1 1 2	2 1 1 2 2	1.	2 8 2 5 2 2 2 2 2 2 2 2 2 2 2 2 2 2 2 2 2 2	2 1 1 1	1 1	29 24 237 277 327 321 19	29 242772272219	1	L	2 2 2 1 2	60.83	13 205569 20569 219	9.66 8.76 9.29 9.46 11.11 9.96 9.14 9.34
	888889999999999	130754015 230754015 23151	2004499229	15	1 1		22 28 27 24 20 31 20	22 1	22	166 266 254 291 291 20	16663499150	1.	1.	2 3 2	71.66	26 26 23 24 28 28 29 29	9.26 9.40 9.71 10.47 10.41 9.67 9.15
	95 96 97 98 1001 1003 103	25 19 15 17 18 19 22 17 17	24 18 127 13 16 16 10 15	2 1	6 4	3	18 15 17 17 19 20			24 18 14 17 16 16 10 15	16 16 10			1		130 120 126 131 160 100 150	9.30 8.93 8.81 8.88 10.15 11.95 9.53
355	1 2 3 4 5	61 80 36 89	5 9 6 2 0 3 6 2 8	1		1	5 9 6 1 8 3 5 2 9		-	6 0 8 0 3 6 2 9	20 20 36		1			5 9 6 8 0 3 6 8 7	8.08

DETROIT, MICH.

Table 3.—CHARACTERISTICS OF HOUSING FOR CENSUS TRACTS, BY BLOCKS: 1950—Con-

		Al	l dwelling an	units.by oc d tenure	cupancy		by co	velling un ndition a ing facili	nd	Occ	upled dwel	ling uni	ts		ct monthly rent ¹		ne-dwelling- tructures
Census tract	Block	Total	Owner occupied	Renter occupied	Vacant non- seasonal not dilap., for rent or sale	and non-	Number reporting	No private bath or dilap.	No running water or dilap.	Total	Persons room Number reporting		Occupied by non- white	Number reporting	Average monthly rent (dollars)	Number reporting	Average value (dollars)
355	67890 11123 1123 115	391 180 185 123 123	37 218 110 117 22 110 122	1		1 2	3918081180 1180813	1	1	991808 1112 123 133	39180 1180 1184 1103	1		1		35 20 18 10 16 24 110 110	8.3783 8.3783 111.8873 111.8873 111.995 111.545
	167 1189 120 222 233 245	51 333 330 27 23 24 28 68	517203 230 230 2623 288 88	1 1		1 3	50 31 330 23 23 23 23 24 28 86	1	1	51 30 30 31 26 23 28 28 68	500 300 3106 3147 82768		1	2 1 1	· · · · · · · · · · · · · · · · · · ·	5223 222388 5223 222388	11517 105006 9,1807 9,1804 9,1804 9,204 9,205 9,205 9,205 9,205
÷	278990123341 2783341	31 26 28 14 23 23 13 13	31 26 16 10 19 6	1	1 1 3 1 3 7 1	1 3 3 2	31 268 24 234 334 133	1.	1.	31 267 10 19 6	31 26 17 10 18 9					316 170 120 126	10,335 10,661 11,682 12,950 11,300 10,500 9,800
	7890123455 55555555	28 37 432 29 323 336	768310 3310 24329 5	1 1 1 3 1	1 1 1 1 5		870219 34329 3305			8791042336	86810 33810 242315	2	•	1 1 1 2		7 36 39 31 10 84 32 29 5	9.1.9.1 9.1.9.1 10.0.5.6.7 12.2.2.4.5 11.2.5.5.5 14.9.0
	559901233456 6666666666666666666666666666666666	328 227 230 336 336 336 342	388 2276 22 0 5 1 5 7 1 2	17 6 6 5	1 4 1	1	38827806522			38877796188	38175576102	1 1 1		7 6 6 5	8 0.7 1 7 7.3 3 8 4.1 6 8 3.0 0	35507620552 2223111	9,53 9,53 9,40 10,91 110,52 110,54 9,14 9,14
	. 76	18	17	1			18		!	18	18			1		15	8.1.53
356	3 4 5	11 15 7	10 14 7	1 1			1 1 1 5 7			1 1 1 5 7	11 15 7	1		1 1		10 14 7	11850 11321 11428
	6 7 8 9 10 11 12	1 12 21 22 11 4	11 21 22 10 3	1 1 2	1		13 21 22 11 4	1	1	11 21 22 11 4	11 21 22 11 4			1 1 2		11 21 22 8 3 15	11,545 12,571 11,781 13,750 9,066 11,566
	13 14 15 16 17 18	21 15 18 20 25 23 40	19 14 15 19 19 21	3 2 1	1 1 4 1 19	1	20 1550 255 20 40	1	1	19 14 18 19 21 22	.22	1		3 2 1	6 5.00	20 13 13 19 19 21 21	8.690 8.392 7.533 11,266 12,066 8.961 9.166
	33 31 30	1 18 15	15 12	1	3 8		1 8 1 5			15	1.3	- '				15 14	12.200
	23 24 25 26 27 28	22 12 6 19 8	21 12 6 18	1	٠		22 12 6 19 8			2 2 1 2 6 1 9	1.2 5			1		20 12 6 17 7	12.50 5 11.62 5 12.25 0 12.04 7 12.50 0
	29 30 34 35	13 14 20 26	13 14 20 26				1 3 1 4 2 0 2 6	*		1 3 1 4 2 0 2 6	1.4					13 14 20 26	8.338 8.628 10,928 9.70
	36 37 38	2 B 2 7	26 26	3			2 8 2 7 7			2 8 2 7	27	Į.		2 1		26 26 5	9.826 10.38 7.24

Table 3.—CHARACTERISTICS OF HOUSING FOR CENSUS TRACTS, BY BLOCKS: 1950—Con.

-		A	l dwelling an	units by o	cupancy		by co	velling u ndition a ing facili	nd	Occ	upled dwel	ling uni	ts		et monthly rent ⁱ	Value ³ of or unit st	ne-dwelling tructures
Census tract	Block	Total	Owner occupied	Renter occupied	Vacant non- seasonal not dilap, for rent or sale	Other vacant and non- resident	Number reporting	No private bath or dilap.	No running water or dilap.	Total	Persons roon Number reporting	per 1.51 or more	Occupied by non- white	Number reporting	Average monthly rent (dollars)	Number reporting	Average value (dollars)
356	390123443444444444444444444444444444444444	259 299 344 269 1179 118	259589884287 1111111111	2 2 2 1 1	468644	1.	25994369 233229 11698			259 2258 220 212 2137 1197	259581052211111	1 2		22 1		25 29 25 29 28 19 11 14 11 18	9.64 10.37 9.40 8.81 15.46 6.88 7.95 8.89 13.88
	9012345678 455555555555	151 121 222 189 199 7	111218997 21111	8	1		1131218997 1131218997			15031222189997	150 131 221 221 2199 1197	1	•	a	,	140 111 220 119 1197	1035 1035 1146 965 987 987 987 987
	5901233456678	340 103 120 222 222 222 222 222	311180322250	2 1 1 2	1. 1.	1	34 10 13 19 20 24 23 28 28			311390422662	311390422662 	1	•	1 1		31118022159	8.89 9.15 9.16 9.16 8.46 9.16 9.16 9.16 9.16
	69 701 72 73 74 75 76 77	27721020 200220 200220 10429	7508049826 2221221 221	1 1 2	1 2 2 1 1	2	27 20 17 20 10 21 20 10 39			2618040021 12040021	276180420 22102216	2 1 1		1 1 2 3		7000049646 2224224 24	1000 1105 1000 1105 900 805 805 805
	79018345688688888888888888888888888888888888	2998011928B3B	2989182877 22237282877	1 1	7		2777292838 277222838			2980192858 22255222222	2980192837	12		1		47899578877 RRRRRRRRRRRRRRRRRRRRRRRRRRRRRRRRR	9.2 9.2 11.6 11.0 10.5 9.4 9.1 8.6
	89912345678 999999999	266273330 213300 33773	24422 221108 23763	1 1 1	1 1 1		266733300773 11333773	1.		257221309773 11323773	2657223999773	1 1		1 1 1		2347 227 110 237 237 231	8.4 8.6 8.4 8.6 8.6 8.6 8.7 8.6 8.7
	99 100 101 102 103 104 105 106 107	290377776555 1177765553	27 3 9 1105 222 222 12	3 1 1 1 1 1	1 3 3 4 1 2 12 10	1	20977286258 1152231	1	1.	80 9 14366333 1528333	80 9 4 4 3 6 6 3 3 3 3 3 3 3 3 3 3 3 3 3 3 3	1		1 3 1 1	4 8.3 3	24 28 14 54 22 12	9.2 9.1 7.8 7.7 7.5 8.7 8.8 8.9 8.8
	109 1102 1123 114 115 116 117 118 119	12483514992 1111122	11 16 17 14 9 14 17 19	2 1 1 2 1 4	4 6 4 1 2	1	12188514992	1 1	1	118 18 15 114 18 19 20	10 18 18 15 11 14 18 19 20	1		2 1 2 1 3	6 2 .6 .6	10 15 14 9 11 8 136 18	8.5 8.4 8.7 7.0 6.0 7.4 9.1 8.5 8.5
	120 121 122 123	27 27 27 16	26 25 26 12	1	1 1 3		27 27 27 16			26 26 26 13	26 26 26 13	1 1		1 1		26 25 26 11	8 4 9 5 8 4
357	1	19	17	1	1		19			18	18		1	1.		16	9.0

DETROIT, MICH.

Table 3.—CHARACTERISTICS OF HOUSING FOR CENSUS TRACTS, BY BLOCKS: 1950—Con.

		Λ	ll dwelling ar	units by o	cupancy		All d	welling u indition o	nits ind ities		cupied dwe				et monthly		one-dwelling- structures
Census tract	Block	Total	Owner occupied	Renter occupied	Vacant non- seasonal not dilap., for rent or sale	Other vacant and non- resident	Number reporting	No private bath or dilap.	No running water or dilap.	Total	Persons root Number reporting		Occupied by non- white	Number reporting	Average monthly rent (dollars)	Number reporting	Average value (dollara)
357	2345678123	4363159957 2224525122 3	22741334756 217241334756	24228682 1682	2 5 5 3	1.4	24362 22362 4509 3499 227	8 3	2	2224192956 2224192956	4163162956 2224510122 3			24228 1782 262	8 5.0 0 7 6.3 7 8 3.7 0 8 6.2 4	2640913626 21245 3122	8,9,9,85 8,9,9,85 9,1,0,0,0,0,2,7,0,0,0,0,0,0,0,0,0,0,0,0,0,0
	14 15 17 18	16 4 15 8	1.3 3 1.5 8	1.	3		16 4 14 8			13 4 15	1.3 4 1.5 8			1	·	13 3 15	8.1.00 8,666 8,546 9.1.25
	21 22 23 26 27 28	26 45 26 30 30	25 42 20 25 18	3 1 1 3	4 2 1	1. 28 8	26 45 26 29 30	1.	1	26 45 21 26 21	26 45 21 26 21	1		3 1 1 2	7 6.3 3	26 40 19 24 16	7,988 7,720 8,694 11,304 8,137
-	29 30	17	6	2	6	1	1.7			10	10	1		8		8	8,862
	34 357 389 401 42	3 3 3 4 4 1 3 1 4 7	1 33 40 13 14 3 19	3	1	1	3 3 4 4 1 1 1 1 7	1	1 1	3 3 4 2 1 3 1 4 3 7	32 42 12 14 3 19		-	2	·	32 39 13 14 3	8,762 9,471 10,230 9,930 10,000 9,638 9,142
	4 4 4 4 4 5 4 8 4 9 5 0	5 4 3 1 1 8 3 3 8 4 1	4 1 4	537 116 332	4	2 2	538 116 337 3	3	3	541 117 332 4	539 116 331 4	17 3 10		535 116 333	3 <i>9.9</i> 4 4 0.4 3 3 9 9 6	3	6.000
	5 8 5 3 5 4 5 5	2 2 3 6 122	3 1 2	117		5 3	2 6 116			3 1 119	3 1 118	3		112	4 0 1 5	3 1 1	7,333
	56789012345	329 117 408 119 15 16 10 10	4 7 13 13 4 8 6	306 116 400 119 2	1	1611 211111	3177123 1177123 1177123 1177123 117777	1 1 1 1	1 1	3106 4079 1135 158 75	91629355875 11039355875	25 1 17 3	1	268 116 397 119 1	4 4.4 2 3 9.8 1 3 9.4 4 3 8.3 6	13 12 3 6 4 11	8.38 4 7.82 5 5.33 5 5.80 0 0 8.99 0
	66 67	5 12	5 12				8			5 12	5 12	1				. 4	6.050 7.033
35 B	1234567890	68 12 45 43 36 39 40 321 16	56 43 42 36 38 330 17	1 1 1 2 2 3 3 2	1	1 1	6.72 4.53 4.43 5.77 4.02 3.00 1.6	1 1		72443690805 1443690805	672 443 539 430 320 15	1 1 1 1 1		1 1 2 2 3 2	27.66	630 422 442 337 538 112	8,9007 8,80669 7,8669 7,887 5,875 6,252 7,8875 6,252
	112 123 14 15 16 17 18 19 20	80 33 50 88 44 46 43 43 49	175 426 168 168 435 435 44	36719625555	1 1 1		1310876 2436 4369	11341	1 3 1 1	23197766059 44659	201971360 214974360 214360 214360 214360	1 2 1 4 1 1		3 6 7 1 4 6 2 4 5 4	51.66 39.16 46.14 38.90 45.25 58.33 60.00 41.60 41.00	1748 377 3372 3378 36	8.43084 7.28579 7.770053 7.10054 11.415 7.770054
	21234 2234 2266 27899 30	63635 2253 3463 11125 255	6033 231 238 334 10 184 29	33 442 23 6	1 1	1.	66552463055	1 1 1	1 1	5622431223	50000000000000000000000000000000000000	1		33 23212 5	4 5.3 3 5 8.3 3 3 8.3 3 6 0.0 0	579239 2133207 1124	9.35840 8.354632 8.96111 9.28700 8.957 8.957 8.957
117-0	31 32	2 B 3 2	23 24	5 7		1	2 8 3 2			28 31	31			5 5	41.00 45.00	21 22	8.0 6 1 8.3 9 5

Table 3.—CHARACTERISTICS OF HOUSING FOR CENSUS TRACTS, BY BLOCKS: 1950—Con.

		A	l dwelling an	units by od d tenure	cupancy		by co	velling u ndition s ing facili	nd	Oc	cupied dwe	lling un	its		et monthly rent ¹	Value* of o unit s	ne-dwelling- tructures
Census tract	Block	Total	Owner occupied	Renter occupied	Vacant non- seasonal not dilap., for rent or sale	Other vacant and non- resident	Number reporting	No private bath or dilap.	No running water or dilap.	Total	Persons roor Number reporting		Occupied by non- white	Number reporting	Average monthly rent (dollars)	Number reporting	Average value (dollars)
358 	33456789012	7194303583 32342443 22342223	3787810343 3823133343	3417593 1 1 2 3	1		711743034430883	1 1 3	3	3619443035744303273	361 384 483 400 485 857	1 1 1 1 1 1 1		431748323 1 1 1 2 1 2 3	550.08 560.44.50 550.45.50 550.45.50 550.55	30 15 21 33 17 25 21 22	9.050 9.333 8.693 7.839 7.570 8.143 8.068
	445 445 447 449 449 555 555	17155 13257309904	17035046038 133333333333333333333333333333333333	112362936	1 2	1	17 1314 127 139 139 139 239 234	8	1 1 1	171 1247 1247 330 439 439 234 3364	179 1284 1377 330 438 336 336 34	1		11 552925	35.00 45.60 72.33 58.40	12 169 1231 239 284 255 207	8.458 9.53273 1.53273 1.53115 9.9684 9.2883 1.19667 8.507
	5456789018 555555666	35846556019 36843	358 311 20 64 188 38	2673141231	1	1 1 1	3574645019 6843	1 1 1	1 1 1	3748 3345 33128 650 419	374 374 315 230 240 39	3	,	2543141221	4 4.0 0 4 1.2 5 3 5.0 0 6 1.2 5	34698 282161568 116153	7.788 7.5188 6.8971 9.825 14.259 6.086 8.155 7.897
	63 665 668 670 773 773	4778991242348133	4 4 3 5 3 7 3 7 3 7 4 3 1 7 1 8 1 3	3 2 1 2 3 1 1 2	1	1	4773837412 422418 1832	2 3 1	2 2 1	477379 402 422 1183	47779942 339402 437113	. 1		31 23 11 1	3 5.0 Q 7 0.3 3	4557751375113781	8.38 4 8.79 4 7.62 9 8.23 4 10.04 8 9.33 9 9.13 3 9.13 3 9.83 8 9.71 9
	745 776 778 790 812 883	3243864865 333333333333333333333333333333333333	38833538 33538 344	1 11 22 23 24	1	1 2	391 331 333 336 34 36	1 1 2	1 1	3984 3377 3375 3375 3575 3575	398 337 337 331 365	1		1 1 1 3 8 1	6 6 0 0	7888337 43	10.59: 10.940: 11.20: 12.77: 10.65: 10.45: 11.23:
	3 4 8 5 8 6 8 7	3 8 4 0 4 3 1 4	28 36 37 14	1 4 5	1	1	35 32 40 43 14			35 31 40 42 14	3°5 31 40 42 14			2 3 5	4 3.3 3 5 3.0 0	33 29 33 33 14	9.800 8.434 8.550 11.311 9.220
359	1234567890	168 1869 61119	6 8 8 4 8 6 8	4 2 1 2	1 1	-	6 8 12 6 9 5 11	1	1	6 8 12 6 9 10 18	6 12 6 9 6 10			2 2 1 2		6852839	7.533 8.083 6.583 6.563 8.664
	1123 11567 11902	32631 2221 100051	315 25 20 4 10 29 28	1 1 2 2 2		1	326 236 230 40 300 304	1	1	326 326 320 40 330 333	326320 2204 10033	1		2 2		1 MARO 40959	9.46 9.634 9.634 9.634 9.634 9.634 9.633 6.633 6.631
	234678901233 334678901233	3342296649511	324 199 155 4 15	3	1	.1	32 24 22 16 6 4 9 15	8	3	334 231 219 1156 4 9 9 15	324 241 211 115649 14		7	2		240965495 22211 15	59556 699560 188240 1890743

Table 3.—CHARACTERISTICS OF HOUSING FOR CENSUS TRACTS, BY BLOCKS: 1950—Con.

		ADIC 5	li dwelling an	units by oc	cupancy		All dy	velling u ndition a ing facili	nits nd		cupied dwe				ct monthly, rent ¹	Value of o	ne-dwelling- tructures
Census tract	Block	Total	Owner occupied	Renter occupied	Vacant non- seasonal not dilap., for rent or sale	Other vacant and non- resident	Number reporting	No private bath or dilap.	No running water or dilap.	Total	Persons roor Number reporting		Occupied by non- white	Number reporting	Average monthly rent (dollars)	Number reporting	Average value (dollars)
359	3 5 3 6 3 7 3 8 3 9 4 0	43 67 81	4 3 4 7 6	3	1		4 3 6 7 8			43677	43 66 77	1		2		2 3 7 6	7.666 5.500 8.000 7.500
401	1 2 3 4 5 6 7 8 9 10	218 470 444 444 335 33	1257630288 333333288 225	6 12 0 1 0 4 1 1 1 1 2 1 2 6 5 8	2	1	20 36 46 40 44 43 33 33 33	1	1 1	21770442443333	21 36 47 40 442 433 333	1		6 12 10 11 11 15 8	5 5 5 5 0 0 0 0 5 5 5 5 0 0 0 0 0 0 0 0	8 14 26 29 27 22 22 22 22 23 23 23 23 23 23 23 23 23	10.514 10.7192 111.179 13.448 13.583 13.837 13.809
	123 145 145 1167 1189 20	2748 285 283 1138 273	22483838112832	2 2	2	1	2748857312873			274858333843	274885733843			1 2		22222222222222222222222222222222222222	18,436 16,875 17,080 16,8015 15,615 14,675 14,575 14,575 16,833
	1254567890 22222223	299233448 33569	289674 2374 2369 2883	1 36 7 7 3 6 8 6	8	а	27 29 29 43 40 45 31 36 37	1	1	9993169 884469569 33333	89993169569 844483569	, 1	•	1 24 7 7 3 5 7 6	53.00 55.00 59.33 55.00 61.28 47.16	7940464735 2223222222	17.759 17.465 16.839 143.7904 133.538 144.7186 12.451 10.480
.* •	33334567890 333333333333	31723359 213359 23105	2 4 6 2 7 1 2 6 4 4 8 3 2 3 3	7 11 6 4 3 4 5 2	2	1	0623498195 3213322322	1 1	1	1727598904	321335989994 3333222222	1		6 11 4 4 3 2 3 2 1	56.50 50.72 45.00 48.25 60.00 56.00	# ####################################	12.156 11.888 10.0913 11.980 10.740 12.7682 12.7620 13.057
	41 42 43	24 26 23	2 4 2 5 2 2	1	1		2 4 2 6 2 3	1	1.	24 25	2 4 2 6 2 2	1				2 S 2 S	14573 12818 11500
	4 4 4 5 4 6 4 7 4 8 4 9 5 0	9 22 33 34 15 32	21 28 27 15 30	5 7 2		1	9 22 31 35 15 32			9 21 33 34 15 32	9 21 33 34 15 32			2 7 1	66.00	6 21 25 26 14 29	15.666 15.166 14.800 11.480 13.607 14.258
	555555555556	33 28 39 64 34 34 34 70	337 377 379 356 333 68	12 42 5 15 7 2	1 1 1		338838433863413487011			33 289 63 33 34 41 34 69	389 339 639 449 10	1		113251372	60.00 71.00 56.46 61.57	36667450797 53757	15.287 14.576 12.0.05 14.1.14 13.7.85 11.0.10 11.3.67 9.542
	6123 663 665 667	15 29 344 10 35 3	13 28 27 24 10 34	2 1 6		1	12344053			15 29 33 24 10 35	1593 334 1053	1		2 1 5	57.60	125 253 24 10 33	11.991 11.312 11.073 11.612 12.050 11.203 16.333
402	123 345 667 80 111	55 311 290 332 49	31 28 29 32 35	1 2	2 1	8 1 1 1 2	475 301 331 289 336 49			47 25 30 31 289 35 40 88	30 31 88 89 31 34			2 1 2		465007913996 2353396	17.15466 15.7666 15.7550 15.7529 15.75241 144.642 6.9330

Table 3.—CHARACTERISTICS OF HOUSING FOR CENSUS TRACTS, BY BLOCKS: 1950—Con.

		, A	ll dwelling ar	units by or id tenure	cupancy		by co	welling us indition a sing facili	nd	Occ	supied dwe	lling un	its	Contra	ct monthly rent ^t	Value* of o unit s	ne-dwelling- tructures
Census tract	Block	Total	Owner occupied	Renter occupied	Vacant non- seasonal not dilap., for rent or sale	Other vacant and non- resident	Number reporting	No private bath or dilap.	No running water or dilap.	Total	Persons roor Number reporting		Occupied by non- white	Number reporting	Average monthly rent (dollars)	Number reporting	Average value (dollars)
402	1111111122	75504598005 12223355	33 9 177 257 330 85	34116624	1	1	755045989995	3	1.	7503597095 128833388	7503597095	1		3 4 1 7 2 3	41.66 5625 2528 80.00	3417 1255 1285 1385 1385 1385 1385 1385	5.267 6.480 6.243 6.052 7.892 1.1,266 113,360 1.5,800
	2745676901 222222233	215 229 238 335 111 4	20595604505 22322113	2	1 3	1 1 1	2059 259 280 24150 41	1	1	20595804508 22232113	205 225 226 230 245 2113 38			2	6 5.6 0	939560450n	16.471 15.482 15.982 15.936 14.804 14.550 9.83
	33455678901 333333333441	39 49 45 22 17 29 23 18	340544445368 11211	434116267	. 1		393 495 455 227 2238	51	1 1	3439 4455 227938	3439 445 2278 18	1 1		4341,15267	45.75 49.33 52.25 62.00 41.50 421.4	3750344268 11211	9,90 9,81 9,60 8,62 9,08 7,89 6,93 5,81 7,36
<i>:</i>	4 2 4 3 4 4 4 9	25 10 7 26	27 22	2 3 4 3		1 1	25 10 7 26	3	1	25 10 6 25	2 4 1 0 6 2 5			1322	46.66	2 2 7 2 2	8.063 7.263 8.840
403	1234567890	2 410 32330 220532 23532 2161	092278322750	209	8	1 4	2 4 5 0 5 5 3 2 6 1 2 1 2 1 2 1 2 1 2 1 2 1 2 1 2 1 2	3 2 7 1 1	2 1 1 1	90053058861 200588861	903330528661 232223323528661	36	3	210116222	37.35 52.00	0926722740 321132112	7.556 7.400 5.356 5.560 7.31 7.73 5.90
	12345567890	24 207 12 7 5 2 2 1 18	21 19 15 6 4	3 1 2 3 1	1.		24 20 17 12 7 5	3 1 2 2		24 20 17 12 65 5	24 20 12 12 65	:		3 1 2 3	6 0.0 0 4 8.3 3	21959 1964	6.1.4.1 5.0.7 (5.2.0 (5.8.8 (6.3.8) 7.7.5 (
	1234567890	25 10 22 120 110 25 9	4 9 0 1 1 1 1 1 1 1 1 2 2 8	1 1 2 1 1 3 1			5 102220 1207 11059	22 3	.1	10 10 10 10 10 10 10 10 10 10 10 10 10 1	18 50 22 12 17 10 29 17 10 29	1 2 1 1 1		1 112 1 13 1	3 9.0 0	17 38 16 11 19 15 81 81 81	5 6 3 3 3 3 3 3 4 3 4 3 4 3 4 3 4 3 4 3 4 3 4 3 4 3 4 3 4 3 4 3 4 3 4 3 4 4 5 6 6 6 7 6 7 6 6 7 7 8 7 8 7 8 7 8 7 8 7 8 7 8 7 8 7 8 7 8 8 8 8 8 8 8 8 8 8 8 8 8
	1234567890 333333333334	23 84 30 19 14 12 18 20 23	16833 223 111490 200	6 17 1 1 4 13		1	21 84 30 19 14 12 180 23	1 1 2 1 2	1	284409442803	19824 309 194 128 1922	21 1 1 2		5 1 7 1 1 1 4 1.	47.00 34.28 38.75	14 8 22 23 17 13 10 14 17 20	5316 5316 686 686 6753 63247 6331
	1234567890	18 26 16 28 21 11 16 25 30 13	12140095063 1221	452812152		8	186 166 271 1165 2913	2 5	1	186681116583 111283	18658 12811658 211658 11883	1 2 1		4 4 2 6 1 8 1 5 2	28.25 44.50 39.16 43.20	1403 1809 105 122 122 122 122	5.38 6.11 5.51 5.62 5.64 5.64 5.52 4.41

DETROIT, MICH.

Table 3.—CHARACTERISTICS OF HOUSING FOR CENSUS TRACTS BY BLOCKS 1950—Con.

		A	ll dwelling an	units by o	cupancy	1	All do	velling w ndition a lug facili	nits ind	Oc	apied dwe	lling un	its		ict monthly rent		one-dwelling- structures
Census tract	Block	Total	Owner occupied	Renter occupied	Vacant non- seasonal not dilap., for rent or sale	Other vacant and non- resident	Number reporting	No private bath or dilap.	No running water or dilap.	Total	Persons roor Number reporting		Occupied by non- white	Number reporting	Average monthly rent (dollars)	Number reporting	Average value (dollars)
403	2345789012 555555666	1 0 4 6 6 9 9 0 1 6 6 9 1 1 1 1 1 1	8344479049 1179049	2112525612	1 1	2	1 0 4 6 6 6 9 0 2 1 6 6 5 1 1 1 1 1 1 1 1 1 1 1 1 1 1 1 1	2 2 5		1 45699466511 11311	1045 5699 194 1345 111	28 1 1	-	8 18584511	4 2.50 4 8.25 3 2.8 0	7344 148 148 20 148	8350077 938005222692 9380056492692 5492692 5495544
	63 645 667 667 669 771 772	159 2919 340 222 11	12704495 2235 190 1101	11155411	1 1 1	1111	1 591940 22340 23101	11142	1	1 8 1 9 4 9 9 0 0 0 1 1 1	138184990901111	1 1 3 1		2 155311	4 6.4 0 4 1.0 0 4 9.3 3	17928388990	7,758212 4,758212 4,758212 4,9552 4,9562 6,7518 5,160 5,160
	73 74 75 76 77 78 79 80	20 12 12 6 7 3	19 5 11 6 4 3	1 4 1		3	20 12 6 7 33	1 1 1 1 2		20 9 126 4 33	20 126 4 33	1	-	1. 3 1.	4 6.0 p	19 4 116 433	5.352 64.25 6.218 5.7550 6.500 3.400
404	123456789910	3 4 3 5 8 8 3 0 2 3 3 0 2 1 1 7 1 1 4 1 6	33665356460 10	4524 54383	1.	8	34 35 37 30 23 30 21 114 15	2 11322	1 2 1 3	4580300745 2111	3580300743 20113	1 1 1 1 1 1		3584 54868	48.33 48.00 37.00 42.20 34.75 53.33	70355455460 8588811 1	5916353000 5916353000 66666553000
	112 113 115 116 118 119 201	4370 100 18833 233 25	23699 1144 2313 2313	1 1 1 2 4 4 2 2 1	1	1	437 1005 187334	2	1	3370968334	3370958330 11188330	1 1 1 2	8	1 1 2 4 2 2 2 1	43.00	2169914102	6.5445 6.7128 6.7128 6.5638 6.5639 6.977
	22 23 24 26	3 8 3 6 1 8 1	30 34 17	2		1 1	38 36 16	2 3 1	1 1	32 35 17	28 35 17	1		2		29 33 17	6.051 6.290 6.711
	28 29 30 31 32 33	24 27 29 29	23 27 21 26 19	7 3	1	1	24 27 29 29	1 5 2	8	23 27 28 29 19	22 27 28 29 19	3 1 2 1		7 3	37.57 49.33	23 26 20 25 19	7,234 6,030 5,675 6,624 5,468
	3567890 33830 4423	238 38 18 17 22 14 17 22 2	236 255 166 213 170	3	8	1111	2388762214722			2368 166 161 117 23	2368651372	1		3	23.00	365 155 123 170	6,300 5,730 6,493 6,253 4,293 4,684 10,643 10,33
	45555555555555555555555555555555555555	1315339 23339 19413 16	13052338 1148 126	1 1	1	2	115389311316			105339 23339 1149 126	1055389376	ខ		1 1 1		131 231 231 331 331 231 231 231 231 231	9.184 9.766 9.720 9.558 9.542 8.887 10.257 10.000
1172	6620 7712 775 776	1116913	6 29 21 13				6 28 20 13			6 29 21 13	6 29 20 13					6 29 20 13	8,883 8,275 8,820 9,069

For renter - occupied dwelling units and vacant nonseasonal not dilapidated units, for rent. For owner - occupied dwelling units and vacant nonseasonal not dilapidated units, for sale only.

Table 3.—CHARACTERISTICS OF HOUSING FOR CENSUS TRACTS BY BLOCKS: 1950—Con.

	-	Al	l dwelling an	units by oc d tenure	cupancy		by co	velling un ndition a ing facili	nd l	Occ	upied dwel	ling uni	its	Contrac	et monthly	Values of or unit st	ne-dwelling- ructures
Census tract	Block	Total	Owner occupied	Renter occupied	Vacant non- seasonal not dilap., for rent or sale	Other vacant and non- resident	Number reporting	No private bath or dilap.	No running water or dilap.	Total	Persons roon Number reporting	1.51 or more	Occupied by non- white	Number reporting	Average monthly rent (dollars)	Number reporting	Average value (dollars)
405	1234567890 10	5759178296 3223333441	56426117813 2525232313	117550 1177 1177 11773		1 1	5756156196 33756196	9132584 1	9 3 1 4 18 4	5759167286 5225555441	5759167276 32233333441	111132		116550372 111	4 6.6 6 4 6.0 0 4 6.0 0 4 5.1 5 4 6.4 1	5550501583 220202282 222222	9.2187 11.289 5.45 5.45 5.323 6.17 6.46
	1234567890	3119 319 3317 337 318 119	217 177 134 330 333 167	10222152422		2	31 30 19 35 35 37 25 18 9	115513	11 5 1	3199 1361 3365 1365 119	3189 3151 3353 3552 119	1	1	4222151522	4 5.0 0 4 0.0 0 4 1.6 6	19 14 33 30 27 23 8 16	6.57 6.63 5.39 6.53 6.77 6.77 6.76 6.56
	2224567890 222222222	2404479466091 2331	190727112878228	5 74885983		1 1 3	24046691231	4 2 3 7 2 3 1 3	1 36 1213	240 246 226 236 236 379 31	2946936491 22233	1 1 1 3	. 1	5 53215722	4 3.4 0 4 4.4 0 3 3.3 3 3 3.2 0 4 2.4 2	170 1177 1170 2258 288	6,96 6,39 7,19 7,29 6,47 5,79 5,88 6,73
	33334 33335 3353 3363 341	341782117988823	2111112222 221111122222	8 12 13 22 5 11	2 1		3217827823	1 2 6 6	4 255	349688 119688 119888 2883	349682 1182788881 22881	1122		7 1 2 3 2 5 11	4 4.28 4 5.33 4 0.80 3 7.5 4	2111112221	5.25 11.65 12.65 12.76 11.29 6.76 6.76 6.83
	43445 445 467 448 450 151	22248584305 22348584305	11222212255	24313 5032 1		1 1 2	0848584585 8888158 8	2211135511	21 22 1	02448574285	202 224 275 237 328 25	1 1 1 2 2 1		23 11 13 5 10 32	2 4.00 5 3.3 3 8 9.4 0 4 4.3 0 6 6.3 3	188 127 227 121 143	67 58 66 66 66 54 71
	2345678123 55555555666	11222304987	11 201 193 193 193 287 31	4 1 3 1 1	1	1 1 1	1220204976	3 4 1 2 1 8 5 6	2 1 2 1 4 4 3	1112230 2230 230 2376	1112204866	1 1 1		3 1.	4 0.7 5	11 29 19 29 27 27 29	7.1.0 6.7.6 6.7.6 7.6.0 7.6.0 5.5.9 5.5.9 6.2.0
	6 4 6 5	3 2 3 4	3 0 3 4	8			3 2 3 4			3 2 3 4	32 34	2		2	,	2 5 3 4	7,9 7,9
406	1234556789	79381 3381 24879 4879 30	6 18 28 26 30 26 30 26 487 830	115111		1.	79 326 31 278 479 30			79332731127348 2732930	68 135 250 247 290 30		1	1 1 5 1 1	7 4.50	58 186 255 286 286 487 278	13,9 15,6 14,6 15,7 16,3 17,9 16,1 18,2 16,4
	112 13 14 15 17 19 20	8303719987	239271092 21092	1 1		1	839 839 839 831 998 37			28 23 23 23 21 19 23 27	28 23 30 23 27 11 9 29 31 27			. 1		239171B916	16.6 15.0 14.7 15.7 13.5 20.3 17.0 16.5
	22	29 30					2 9 3 0			29 30	2 9 3 0					29 30	18. 17.

DETROIT, MICH.

Table 3.—CHARACTERISTICS OF HOUSING FOR CENSUS TRACTS, BY BLOCKS: 1950—Con.

		Ai	l dwelling an	units by oo d tenure	ccupancy		by co	velling w ndition a ing facili	nd	Occ	upied dwe	lling un	its		ct monthly rent ¹		ne-dwelling- tructures
Census tract	Block	Total	Owner occupied	Renter occupied	Vacant non- seasonal not dilap., for rent or sale	Other vacant and non- resident	Number reporting	No private bath or dilap,	No running water or dilap.	Total	Persons roor Number reporting	1.51 or more	Occupied by non- white	Number reporting	Average monthly rent (dollars)	Number reporting	Average value (dollars)
406	4567690123 2222235555	2662 3370 307 307 207 36	222400968 233333112 23333333112 334	2 1 1 1	1	1 1 1	266 237 333 117 236			88353331183 88353331183	8835988685			1 2 1 1 1		2255798685 1125	190807 140867 14485 15439 153093 13803
	355 356 357 359 411 423	39 29 20 20 20 20 20 20 20 20 20 20 20 20 20	38457338 22222421	1 1			39557332260 2000	1	1	3955733261 322223521	3855733960 2000			1 1	79.50	3684638660°	16.015 16.103 18.690 18.958 16.576 17.956 20.726 12.880 14.980 7.000
	44567801234 4555555	832 144 28 42 43 37 37	831 335 325 421 377	1 9 3 2 1	1	1	832 444 2842 4237 37	3	3	83238 21438 443177 3377	832 1438 4430 4430 867	1		19321	60.22 43.33	721149 213234066 334323	7,428 7,210 7,209 6,316 7,756 11,268 115,255
	55 55 57 58 59	28 32 33 26 60	28 31 32 26 59	1 1	*	1	28 32 33 26 60			28 32 33 26 59	28 33 33 26 59			1 1.		26 33 26 59	19596 16000 15468 17653 17005
407	1234567890	1623170357 111357 1116	137 420 236 110 115 116	14 3 5 3	1	1 1	323170357 111111111111111111111111111111111111			3131502576	3031502576		i	13 3 4 4	6225 86.00 77.25 53.00	14059000465	109786600 109786600 1137786600 1137786000 1137786000 1137786000 1137786000 11377860000 113778600000000000000000000000000000000000
	1123 1145 116 117	17 13 13 24 39 12	17 10 12 20 22 22 12	1 1 4 16 7	1.	1.	172 113 24 39 12			17 11 13 24 38 29 12	17 11 13 24 38 28 12			1 1 4 15 7	7 5.7 5 5 0.4 6 6 4.4 2	17 9 11 19 9 14 12	21,470 17,8227 18,227 18,368 13,928 14,000
	120 1234567890	278 5948027124 55545433224	154 281 281 337 338 337 338 337 321 21	1 2 4 7 2 2 5 1 6 6 1 1 2 0 1 1 1 1 1 1 1 1 1 1 1 1 1 1 1 1	4 1 1	3 1 1 1 1 2	28 4848025123 3554543322			278 553378 4427012 222	28 4236827011 35544433222			93 64 116 115 9 10 8	61.88 66.00 72.83 66.08 62.43 758.77 79.33 72.37	52 52211300010 2 212233223	11 11 11 11 11 11 11 11 11 11 11 11 11
	31 32 33	26 28 17	26 28 15		1	1	26 28 17			26 28 15	25 28 15					26 28 16	17,653 15,410 14,875
408	12345 56789 10	17672469 1286 128186 126	1553145512 125314512 1165	3 11 1 1 1 1 15 23	1	1	17572269288 12249288 1224928886	1		176 172 459 178 11786	14672591776 11776	1		30 4 1 1 3 1 5 1 3	66.66 54.60 56.50 62.27 48.33 63.00 48.00	121746220952 12221952	114390 114390 114271 1104271 11040 11140 11140 11140 11140
	11 13 14 15	15 27 19	12 19 14 6	2 6 5	:	1 2	15 26 19 6	1		14 25 19 6	14 21 19 5			2 5 5	5 4.00 6 7.00	10 9 9 3	12100 13888 13000 14000

Table 3.—CHARACTERISTICS OF HOUSING FOR CENSUS TRACTS, BY BLOCKS: 1950—Con.

		A.	ll dwelling an	units by oc d tenure	cupancy	· .	by co	velling un ndition s ing facili	nd [Occ	cupied dwe	lling un	its		et monthly	Value' of o	ne-dwelling- ructures
Census tract	Block	Total	Owner occupied	Renter occupied	Vacant non- seasonal not dilap., for rent or sale	Other vacant and non- resident	Number reporting	No private bath or dilap,	No running water or dilap.	Total	Persons room Number reporting		Occupied by non- white	Number reporting	Average monthly rent (dollars)	Number reporting	Average value (dollars)
408	78901123456	11233449761	63368951667	4284644483 1 1123	1 1 2 2	1 1 1	1150 1150 1449 13760			11510 1333 14135 60	1410 1123 133 143 135 155			4284633483 1183	5 5.7 5 4 3.0 0 6 2.7 5 5 7.1 6 4 8.3 0 5 1.0 0 6 8.2 0 5 7.1 3	5 10 11 27 24 13 12 24 20	11,400 18,050 10,636 13,523 10,061 12,583 10,625
	27 28 39 31 32	32 16 80 33 23 15	2 4 7 45 26 14 13	8 33 12 9 2	1 1	1.	32 16 79 39 23 15	. 3	1	32 16 78 38 23 15	32 16 77 38 23 15	1		7 8 3 3 1 3 8 2	50.71 71.00 57.90 70.69 73.37	16 4 15 16 11 9	10,29 3 12,50 0 9,36 6 13,65 6 15,27 2 11,38 8
409	1234567890 10	6061236924 222222	4950233904 11222223904	21111			818888188			6061236924 212222122	60 6111359 21222122			1 1 1 2 2		4850123994	13,750 15,627 13,333 12,053 11,835 11,356 11,356 11,841
	1123 11567 1167 1190	2012220362	21990 1200 22101 1261	1 1 2 2 1	2	*	20122210362			2012020362 222220362 1123	22011201122011261	1.		1 2 1 2 2 1		19 18 18 19 19 10 116 29	18.50 C 18.67 R 13.42 7 13.47 2 13.57 R 18.63 6 13.53 R
	1234567890 223222223	9000917239 333233333	8799886139 8888833338	3 1 3 1	1	1	9000906039 8000906039			80009817239 8338833338	88 300 89 831 334 333 89	1		3 1 3	63.33 53.33	868887661289	13,96 4 135,02 5 138,03 5 118,57 6 118,57 6 118,57 6 118,58 5
	3334567890	326 309 153 144 309 30	319 279 143 128 280	1 1 1	1 6 2 2	1	30698 153 1140 299			31889534890 111883	309 279 153 148 290	1		1 1		30 19 25 14 13 130 829	12,916 14,16 14,11 12,38 11,83 12,61 12,61 11,98 12,20
	1234567890 44444445	2066169878 23222	8650048758	14 212112	1 3	1	90064869778 272722222	1		9052169878222	29052 23252 33259 2222 22827 22827	1		1 4 2 2 1	4 0.0 0	8659008758	10,96 4 11,10 1 12,50 0 12,40 1 13,40 0 12,97 9 13,66 0 12,68 9
	1234567890 555555556	11222233225 1222233222	4555908644 11222522222	1 1 3 2 1		1	1437688288398553			11222772255	143 266 280 332 285 24			1 3 2 1	7 8.3 3	4555805584 11222305524	13788 13788 13788 13787 13787 13761 13843 13843 13843
	623 645 656 678 69	1893692 12311	1693592280 1280	1 2 3 1			18 9 3 6 9 12 3 30 11	•		189 369 123 111	17 9 3 6 9 12 31 11			1 1 2 2 1	9 4.0 9	16935922660	10.81 10.88 10.33 10.40 11.77 13.04

Table 3.—CHARACTERISTICS OF HOUSING FOR CENSUS TRACTS, BY BLOCKS: 1950—Con.

	A	l dwelling an	units by oc d tenure	cupancy		l by co	ndition a	.nd	Occ	upied dwe	ling un	its				ne-dwelling ructures
Block	Total	Owner occupied	Renter occupied	Vacant non- seasonal not dilap., for rent or sale	Other vacant and non- resident	Number reporting	No private bath or dilap.	No running water or dilap.	Total			Occupied by non- white	Number reporting	Average monthly rent (dollars)	Number reporting	Average value (dollars)
712 774 775 776 778 901	9333594857 1212222	9328 817 228 227 228 247	1 5 3 2		1 3 1	933359 18128847 2822		-	933349 1349 13847 237	933349 12122 12122 247	1		15 22	5 5.0 0	8328861737 112222	11,93 5,46 10,06 10,95 12,37 11,34 11,85 12,70
8345678901 888888991	235 256 274 146 2132	23346345663 2215669	2 2 1 1 1 5 5 1		1	234 236 237 244 146 232 20	1	1	235627 2364 231 231 20	23567446 2322 2322 2322 2320			&1111 H541	7 5.8 0 6 0.0 0	19 21 21 19 10 15 18 9	123,54 123,54 123,54 164,50 148,48 103,0
92 93 94 95 97 98 99 100 101	20 24 25 27 28 28 28 28 20 33	12266682402	2 2 2 3	1.	1	12257874892			245688 2222 2222 2222 2222 2222 2222 2222	2456784702 2232323232323232323232323232323232323	1		213 A. 233	5 4.00 7 4.66	3666361508	144.756 444.756 144.756 142.25.88 112.25.88 112.26.18 112.26.18 112.26.18
102 103 104 105 107 108 109 110	2236 11933 227 227 230	199653323456	2 3 4 1 5 3 2 4		1	22668328570	1		226 169 226 227 227 270	21 22 16 19 23 23 23 27 27 30			23 4 15324	28.66 50.00 55.00 71.33 60.50	9863210351	1 2 8 8 1 0 9 2 1 1 2 3 5 0 0 1 2 3 2 4 1 2 3 6 6 6
113 1145 115 116 117 119 120 181	299685559081 202822122 11	27533512 2233222 218 10	143543118	1		29968559881			896685590B0	295 225 225 225 225 225 225 225 225 225			1923 4 4 8 2 4 4 8	52.00 57.66 55.75 58.75	8019017859 18811	11111111111111111111111111111111111111
1234 1234 1225 1226 1220 1230 1331	22 234 235 235 239 26 327 19	20315339477	1632243122	1	111	24343762268			29 26 30	2043533753259 20335375359			1552255122	9 2.0 0 5 0.0 0 5 1.66 6 5.0 0	1856203338 222338 2215	158 147 1432 127 122 121 128 133 128
132 133 134	16 20 14	14 17 14	2 3			16 19 14	1	1.	16 20 14	16 20 14			1 3	4 6.0 0	13 16 13	12.5 14.2 13.8
1 2 3 4 5 6 7 8 9	87 163 175 53 153 153	87 176 114 42 38 114 12	2 1 1	1	1	875375534 17533153	2	2	17	8776 11114444 3114 114443			2 1 1		87 16 11 177 475 14 13 12	164 175 179 164 111 109 163 173
112 113 114 115 116 119 119	155 155 1 5 3 3 1 1 2 1 2 7 2	123 143 133 2185 2251	2 1			155 155 1 166 2 186 2 2			1 2 3 3 1 5 1 3 3 2 1 1 8 7 2 3 2 1 3 3 3 3 3 3 3 3 3 3 3 3 3 3 3 3	123 133 15 133 21 186 21			1 2		1153331 1111 2185 200	19.3 16.8 20.9 18.7 17.3 18.2 16.9 18.8
	1245678901 2345678901	Block Total 933359948857 35567744461220 2245778921282237 35567778921282237 32268557778921282237 32268557778921282237 32268567778921282233333333333333333333333333333333	Block Total Owner occupied 712 7745 7767 789 81 823 8245 8246 8246 825 8246 827 8286 8286 827 8286 8286 8286 8286	Block Total Owner occupied Total Owner occupied Renter occupied Rent	Block Total Owner Renter Renter	Block Total Owner Renter Rent	Block Total Owner Cocupied Cocupie	Block Total Owner cerupied Cerupie	Block Total Owner Cocupied Cocupie	Block Total Owner Renter Security Owner Coupled Owner Coupled Coup	Block Total Owner Ronter waste was	Block Total Owner Ronter Ront	Sheek Total Compared accorping of Comp	Block Total Dever Rother Security Security		Short

Table 3.—CHARACTERISTICS OF HOUSING FOR CENSUS TRACTS BY BLOCKS: 1950-Con.

		Al	l dwelling	units by oc d tenure	cupancy		All dy by co plumb	velling ur ndition a ing facili	nits nd ties	Ogo	upied dwel	ling un	its		et monthly rent ¹		ne-dwelling ructures
Census tract	Block	Total	Owner occupied	Renter occupied	Vacant non- seasonal not dilap., for rent or sale	and non-	Number reporting	No private bath or dilap.	No running water or dilap.	Total	Persons room Number reporting	per 1.51 or more	Occupied by non- white	Number reporting	Average monthly rent (dollars)	Number reporting	Average value (dollars)
410	234456789901	200 241 226 229 120 22	09094499202 212122 122	1 1	15212		20 17 21 22 26 26 20 20 22			20919549 12349 1222	2091217549 1191			1.	·	19007439098 1128	1887 1685 1619 1545 1541 1460 1676 1713
	33455 3367 3367 3390441	219 237 228 1165 1121 110	2175226632209 22111229	2 1 2 2 1	1	1	188 273 176 144 120 10			219638 238 2111209	209 225 216 1112 209	1		1 1 2 2 1	·	014965 8811111111111111111111111111111111111	15.77 13.85 11.57 19.10 17.40 17.41 16.59 21.55
	4445689013 4445555	81 10 94 46 14 118 119 31	2 198346 14879	1 1	1	1 2	30 10 9 4 4 6 14 118 119 31			81 108 44 66 148 1188 29	2108446641189			1 1 1 0	74.50	2983464864 11111	2123 1868 21733 27333 20733 1133 1131
	55555556666	22 24 23 10 20 16 17 22 26	19319900 20517224	1	2	2	21.33399 20.55 11.72 26		-	2241 2190 100 167 224	22 22 21 10 10 16 17 22 24			1.	8 8.3 3	122 11172 122 111122	1590 1497 1530 1667 195 303 179 199
	66667890134	27 62 21 19 21 19 22 20	27 6137 21 11798 119	1 2 1 1 1		1.	21 62599920 21111 22			23761258 215819920	2776 2176 2158 2118 200			28 11 11 11 11		27613778 213778 219	19.1 18.0 19.1 18.1 20.3 19.8 81.1 22.3 19.4
	756 777 778 779 812 812 813 84	536 230 230 1126 1126 1126 1126 1126 1126 1126 112	4359808653 181111	1 1 3	1		5360202783 22111	1 1	1 1	1260202883 1211	1360202 12202 1128 111 111 1111 11111 11111 11111 11111 1111	-		1 1,	4 6.5 6	5259292855	19.1 18.9 19.1 18.9 17.8 11.8 11.8 11.8 11.8 11.8
411	23 4 5 6 7 8 9 0 1 1 1	22450002903	210422 2762 2762 1891	1 3 3 3 4	1 1	1	212 24 25 30 31 20 12 20 13	a	2	21 114 25 30 40 18 19	211 244 255 300 402 19 12	t	L	1 2 1 33	6 9.4 2	210411752 22752 1891	13.4 13.5 11.6 12.1 13.0 17.6 18.9 21.3
	13345 115678901	1 2 5 5 5 0 0 1 1 1 7 2 8 1 8 1 8 1 8 1 8 1 8 1 8 1 8 1 8 1 8	12570091 2091 2171 216	1.	1	2	1 3 5 5 2 0 0 2 1 1 7 2 2 1 8	7	7	1 3 5 5 2 0 0 2 0 2 1 7 2 1 6	5 20 20 20 21 17 21			8	8918	1 35 7 0 0 2 2 9 1 6 1 6 1 6 1 6 1 6 1 6 1 6 1 6 1 6 1	1755 2080 1080 1788 1788 2005 2005 1788
	22 23 24 25 26	13 20 50 52 42	13 18 45 44 39	1 3 7 1	1 1	1 1 2	1 3 2 0 5 0 5 2 4 2			1 3 1 9 4 8 5.1 4 0	51		-	1 3 7 1			20/ 11/ 11/ 11/ 9/

Table 3.—CHARACTERISTICS OF HOUSING FOR CENSUS TRACTS, BY BLOCKS: 1950—Con.

		Al		units by oc	cupancy		All dy	velling u ndition a ing facili	nits nd	Oci	cupied dwe	lling un	its		et monthly		ne-dwelling- tructures
Census tract	Block	Total	Owner occupied	Renter occupied	Vacant non- seasonal not dilap., for rent or sale	and non-	Number	No private bath or dilap.	No running water or dilap.	Total	Persons room Number reporting		Occupied by non- white	Number reporting	Average monthly rent (dollars)	Number reporting	Average value (dollars)
41.8	23456789111	36657 1257 22171 121715	3648 1227 207 1111 113	2 2 2 4 3 1 2	1		36655 12374 23171 115		-	3664740715 122115	365 154 17 244 207 171 5			2 2 4 3 1 2 2	5 5.0 0 5 7.6 6	3 63 133 177 18 166 113	1000 122,2017 123,588 111,687 133,583 111,667
	145678901 11901 1201 222 23	1169466939131	955885558889	2142113112		1	11683366939131			126946668391	1168466739121			21421131	6 9.5 0 5 6.0 0	8421445278	12.250 10.741 12.240 12.095 12.542 11.530 13.104 11.811 7.016
	256890123 23333333333333333333333333333333333	222 222 266 207 207 207 31	113026119568	65324	1		222266220761 22223266220761	3	1	22266110760	21922661207260	1		6534	39.50 32.60 40.75	16789 1196119 119465	7,718 8,747 8,111 9,289 10,730 13,863 14,078 14,792 10,769
	567890 33334423444444444444444444444444444444	20 113 212 224 221 224 24	196 110 120 120 120 117 111	1 1 1 1 4 4 2 7	1 1 1	1.	20 1831 21130 2214 24	1 1 1 1 1 3	1 1	1172 112 212 20 214 24	197 121 210 230 230 231 234	1 2	1	1. 1. 1. 1. 1. 4. 3. 2. 7. 3.	44.25 49.66 39.28 46.15	1509795770 121111	13,407 13,340 12,720 10,884 9,318 8,773 8,713 8,713 6,782 6,100
	5678901234 444455555	19122224492	9155811558	1 8 1 1 1 1	3	3	HH12222222	1		1818881458	12652221422		1	1 1 1	3 5.8 5 3 5.2 6	9175290120	568096514 57038080514 88538651 111285
	55789012334 555666666	109810981098112	193 200 172 200 183 129	4113 225 3	2 1	1 1	1668167108122	1 1 2	1	197 211 185 200 218 12	17 24 20 20 18	1		2 1 3 2 4 1	70.00	173 194 114 116 112 112 8	13330 13321 12321 12321 12325 10,982 6853 6855 6855
•	6 5 6 6	1029	5 9	2 O			1 0 2 9	8	1	10	1029			20	3 8.4 0 4 7.8 0	4 8	7.500 6.000
413	1 2 3 4 5 6 7 8 9	189 1134 223 220 220 220 220 230 240 240 240 240 240 240 240 240 240 24	157 113 234 231 2196	1	1	1	199133332226		-	187 113 234 231 206	20			1		137 113 231 220 20 185	9.5.7 6.1 1.5.0.2.1.8 1.5.0.5.0.0.0 1.5.9.0.2.5 1.6.0.6.0 1.4.4.0.6.0
	123 14 15 167 178 20	755 255 260 2168 18	7555674366 255674366	2 1 2 2 2	1		754 256 205 205 126 126 126 126 126 126 126 126 126 126			755 255 255 269 195 186 188	25 26 15 26 16		1	11312	8 5.0 0	6555367 2256 21740 216	165000 155504 1554152 14592 15922 10034 140
	2 2 3	1.5	13 15	1 1	1		1 5 1 5			1 4 1 6				1		13	13.153

Table 3.—CHARACTERISTICS OF HOUSING FOR CENSUS TRACTS, BY BLOCKS: 1950—Con.

		A	ll dwelling an	units by or d tenure	cupancy	1 .	by co	velling us ndition a ing facili	ndi ∣	Occ	upied dwe	ling un	its		et monthly ent ¹	Value of o	ne-dwelling- ructures
Census tract	Block	Total	Owner occupied	Renter occupied	Vacant non- seasonal not dilap., for rent or sale	and non-	Number reporting	No private bath or dilap.	No running water or dilap.	Total	Persons room Number reporting		Occupied by non- white	Number reporting	Average monthly rent (dollars)	Number reporting	Average value (dollars)
413	24	5	5				5			5	5					5	13.400
414	123456789	22.55 69.57 1.56 1.57 1.98	18555555555555555555555555555555555555	1 1 2 2 2 2 2 2 2 2 2 2 2 2 2 2 2 2 2 2	-	3	22 15 36 68 15 13 13	1 2 1 1	1	21 15 67 15 17 19 18	108457985 1 2 6 1 1 1 1 1 1 1 1 1 1 1 1 1 1 1 1 1			3 11 22 2	5 3.3 3 6 0.8 1 7 3.7 2	16 150 500 15 19 18	13.34; 13.000 11.57; 10.98; 9.33; 10.000; 15.11; 16.61; 15.25;
	10 112 113 114 115 116 119	2221383412	17 22 23 22 14 23 12 19	1 3 1 3	-	1 1	23131227 22127 23111 23111	1.		2131372412 121212	9930172411	1 2 1		3 .1 .3	6 3.1 6 5 0.3 3 7 5.0 0	100 231 222 111 211 217	1318 1156 1591 1490 1590 695 1024 1011
	0123456769	2158 2179 1160 2168 119	20 12 165 115 1160 115 115	1.77514 44444	1	1	21. 258 167 145 148 19	1 1 2 3 2	1 1 3	21577960 1160 1181 119	2276746489	1		1 65 2 2 4 4 3	38.00 59.20 31.25 36.00 36.33	198165448314 11114834	78389 78389 77492503 655246
	30 33 33 33 33 35 35 35 35 35 35 35 35 35	135 121 28 15 16 17	125 160 108 115 112	125 18 1115			1135188 28 85 1127 1117	1 2 2	1	1131885627 11117	151885562 11626	1.5		1 3 4 18 1	35.75 38.94 39.20	123 136 100 14 14 111	6.1 5 8.80 8.82 7.90 7.75 6.85 6.00 7.23
415	1237455602375	1503 231 200 164 148 3	13399886372	3 16 4 2 1 11	1 2	1.	150 231 200 186 148 3	1 2	1	14939086483 1212181	14939 199 198 1483	1		3 16 4 2	4 6.6 6 4 0.5 0 4 8.7 5	1286 11788 1185 1186 1186 1186	7,95 9,34 10,22 8,60 10,13 10,60 10,23
	16 17 19 20 21	13 12 8 13	12 10 5 13	1 1 3	1	,	1 3 1 2 8 1 3	3		13 11 8 13	13 11 8 13	1		1 1 2		11 10 5 12	6.33 7.25 7.60 10.37 8.21
	26 28 29 34	1.0 3 1.0	7 10 3 9	1			10 3 10	3	3	10 3 10	9 10 3 10	1		5		10 3 9	928 101 101 6.4
	5678901234 5578901234	406 16 16 19 20 18 21 21	3 18 25 14 1.5 19 20 15	121111	1		20 26 16 19 20 18 21	1 2 1	1 2 1	40 20 20 11 11 11 12 12 13 13 13	40 20 35 11 11 19 19 20 81	1 1 1 1 1 1	1	1 2 1 1 1 1 3	5 3.3 3	37 17 24 114 115 118 20 130	7.50 10.77 10.82 10.10 10.82 10.82 10.83 9.90
	44445555555555555555555555555555555555	2557977499717	10 15213975 11 12213975	2 6 8 4 5 1 2	1 1	1 4 2 1	1554974997	6 1 1	1 1	2044 253 266 249 119	0352664996			2 5 8 3 5 1 2 1	6 8.0 0 4 4.2 5 4 5.6 6 6 1.0 0	13	6.8 7.8 8.6 8.0 7.5 6.7 8.8 8.8 9.9
	5 6 5 7 6 3	2 0 4 6	1.8 3 6	2 1			30			2 O 4 6	20	-1		2 1		1 B 3 5	9.8 7.3 10.0

Table 3.—CHARACTERISTICS OF HOUSING FOR CENSUS TRACTS, BY BLOCKS: 1950—Con.

666666677777 7778888888 8889999999999999	Total 101 110 73 169 160 117 637 24 121 19 167 27	Owner occupied 1 0 3 9 6 3 3 14 7 7 1 4 6 6 1 1 1 6 4 1 1 4 1 2 1 4 4 1 2 1 4 4	Renter occupied	Vacant non- seasonal not dilap., for rent or sale	and	Number	No private bath or dilap.	No running water or dilap.	1.0 4 1.0 7	Persons room Number reporting		Occupied by non- white	Number reporting	Average monthly rent (dollars)	Number reporting	Average value (dollars)
666667777 77788888888 888999999	1073369160 11763724219 1296117	14 27 14 11 4 11 4 12	2 2		1 1	11 10 7 3 3 16 27			10	10			1.	•	8 3	5.666
7790123456 78901234 68901234	7 63724 121 19 167	11 4 12	2 1 2 1			10	1 3 2	1 1 1 2	16 29 14 8	7 3 3 167 148	1 1 1		1 1 2 2 2		8396331655 1255	7.555 10.000 6.666 6.400 8.363 8.211 6.400 6.916
8456 78901254 888 8899999	12 1 19 16 17	1.2	1		1.	11 6 6 13	21225	2 1 1 2 5	1 1 7 5 1 3	11 7 5 13 6			1 1 1		11 5 4 11 4	6,218 5,480 5,625 5,727 2,500
87 889 9123 94	16 17		a	1.	a	1 2 1 9	1	1 1	1 2 1 6	1 2 1 5			. 2		12	6.991
97	24 19 22 15 11 20 20	1559058829314	1 2 2 2 2 6 3	2 4 2 3 1 3	8	112249051197	1.0	10	16700 2070 2070 2031 1197	16 17 20 20 17 20 12 12 11 19	1 1 1		121 21 263	2 4.1 6 4 2.6.6	15513765924 11223111	5,8666 5,809 6,070 6,070 6,425 6,934 4,94
98 999 1001 1002 1007 1109 1111 1112	194 177 1167 1169 118	121111111111111111111111111111111111111	1 2 4 1 3 1 1 1 1	4 3 1		153 177 167 1167 1169 118	5 9 2 1 6 4 2	5 9 1 5 4 1	1244 1166 1126 1126 1135	15344 16672 1163 115	1 3 2 2 1		1 4 1 3 1 1 1	3 8.2 5 3 8.6 6	14842520523 111111111111111111111111111111111111	4.777 5.800 4.941 4.83 5.87 5.75 6.93 5.40
111111111111111111111111111111111111111	4210 120 1175 1293 228	71045 11545 1162 127	2 2 2 2 1 3	1 1		3 8 8 3 6 6 1 7 5 1 5 9 2 2 2 2 2 2 2 2 2 2 2 2 2 2 2 2 2 2	2) 1 7 1	1	37 30 167 173 128 13	15 17 13 19 22		L	1. 2. 2. 3. 3.	4 3.3 3	18	7,43 6,78 7,08 4,85 6,466 6,08 7,92 7,37
123 124 125 126 127 138 129 130 131	20 15 14 16 15 15 22 21	17 15 14 13 123 20 15	3 3 3 2		8 1	15 14 16 15 15 21 20 15	1 1 6 3	1. 5	1 5 1 4 1 6 1 5 2 0 2 1	1.5 1.4 1.5 1.5 1.5 1.5 1.5		1	3 1 1	47.66	153 112 122 129 141	5.76 7.66 4.95 6.36 5.39 5.96
133 134 135	2	:]	1				7 1	. 1		3 6	3		1	L		5,35
23 4 5 6 7 8 9	17 22 20 16 20 18	17 28 20 20 20 16 17 17 18	3 3 3 3 3 3 3 3 3 3 3 3 3 3 3 3 3 3 3 3	1.		12 20 12 12 12 12 12 12 12 12 12 12 12 12 12	7 1. 0 0 8 0 8 3		11 22 22 21 21	7 1 2 2 2 2 2 2 2 2 2 2 2 2 2 2 2 2 2 2	7 20 20 20 20 20 20 20 2		;	1	10 17 22 20 18 18 19	120.0 13.0 13.3 13.3 12.6 12.6 12.6 12.6
112 123 14 16 17	15 25 35 35 35 35 35 35 35 35 35 35 35 35 35	2 1 2 1 2 2 2 2 2 2 2 2 2 2 2 2 2 2 2 2	9 2 3 9 9 7 9 7 7	1 3 3 3 8		1 153 22 22 22	926228975	1	1 2 1 5 3 2 3 2 2	924229075	2 4 2 2 9 0 6 5			1 2 3 3 6 9.3	3 25 25 25 25 25 25 25 25 25 25 25 25 25	10,9 11,8 11,6 11,6 11,1 11,5 11,5 12,7 12,8
	2 3456769012 345 1234567890 123111111122 2 2285232333 335 1234567890 1 11111122	1 2 2 3 4 1 5 2 1 1 2 3 1 1 2 4 1 1 2 5 1 1 2 3 1 1 3 1 1 1 1	1 2 2 1 3 1 0 1 1 7 1 1 3 1 2 1 3 1 1 1 1 3 1	123 20 17 15 12 15 12 12 12 12 12 12 12 12 12 12 12 12 12	123	123	1 2 2 3 2 0 1 7 3 1 4 1 4 1 4 1 4 1 4 1 4 1 4 1 4 1 4 1	1 2 2 3 1 3 2 0 1 7 1 3 1 4 1 4 1 5 1 1 4 1 6 1 1 5 1	1 2 2 3 1 3 2 0 1 7 1 3 1 4 1 4 1 4 1 1 4 1 4 1 1 4 1 1 4 1 1 4 1 1 4 1 1 4 1 1 4 1 1 4 1 1 4 1 1 4 1 1 4 1 1 4 1 1 4 1 1 4 1	1 2 2 3 1 3	1 2 2 2 2 0 2 0 2 0 2 0 2 0 1 1 2 1 1 2 1 1 1 1	1 2 2 3 1 3 1 3 1 3 1 3 1 3 1 3 1 3 1 3	1 2 2 3 1 3 1 0 3 1 3 2 0 1 3 1 3 1 3 1 3 1 3 1 3 1 3 1 3 1 3 1	122	122	1 2 2 1 3 10 3 3 35.00 16 12 12 15 15 15 15 15 15 12 12 12 12 12 12 12 12 12 12 12 12 12

Table 3.—CHARACTERISTICS OF HOUSING FOR CENSUS TRACTS, BY BLOCKS: 1950—Con.

		Al	l dwelling an	units by oo d tenure	cupancy		by co	velling un ndition a ing facili	nd	Occ	upied dwel	ling un	its	Contra	et monthly rent ⁱ	Value ² of or unit st	ne-dwelling- ructures
Census tract	Block	Total	Owner occupied	Renter occupied	Vacant non- seasonal not dilap., for rent or sale	and non-	Number reporting	No private bath or dilap.	No running water or dilap.	Total	Persons room Number reporting		Occupied by non- white	Number reporting	Average monthly rent (dollars)	Number reporting	Average value (dollars)
451	222222222222222222222222222222222222222	5891459896 1242223	5789458895 2211322225	1 2 10 1		1.	2790159896 422223			2881459896 1842883	27 81159895 221242223			2 9	8 2.2 2	27 8 8 9 4 7 8 7 5 2 2 3 3 3	12017 11779 13216 8479 8504 89111 11637
Su Su	334 355 367 389 41 42	265090096667 233332222	204899086513 20223222222	1 1 3 1 2	4 2	1 1 . 1	25499009 230996667			265990996615 22332332232232323232323232323232323232	25499098615 2223322222			1 3 1 2	61.56	5479085512 222252222222	13.25 0 13.33 2 12.02 3 11.22 3 11.23 1 12.41 5 12.47 8 11.78 1 11.79 8
	445 445 447 449 555 55	10 79 24 25 23 26 26 26	579442245566 2222222222	1 1 1		1	1 7 9 3 5 5 3 4 5 6 6			1 7 9 4 4 3 3 5 6 6 6 6 6 6 6 6 6 6 6 6 6 6 6 6 6	107934346656	1 1		1.	8 6.00	5795584566 88888888	11.100 10.98 10.98 10.85 9.90 10.83 11.35 11.35
	555555555666	2760060 2260 22453	273966609 1222211110	& 65a	1	1 1 1	7695602 122222222 221	7 3	7	2396601 221 222 222 221 221	2396601 22122222222222222222222222222222222	2		2552	73.00 31.66	2296699889 1111 111	12340 12360 11360 8355 8377 8775 6341
	6456780123 7777	170 26 27 27 22 22 22 22 21	17055632008 222222222 1102222222222	1 2 2	3	1	17067752121	1	1	1706776522 225222 22128	170676522128	1		1 2		10054600000 222222000 10000	1181 1255 1247 1216 1224 1077 648 679 1019
	74 75 76 77 78 79 81 82 83	234633 24633 230337 26	3465514016 2221 2221 2221 2321 2401 2401 2401 2401 2401 2401 2401 24	1532	1. 4		22463529376	1		3463529336 222222	234635229336	1		1532	4 4.0 0 4 3.3 3		13.36 12.94 12.94 12.94 12.94 12.90 6.34 7.00 11.00
•	8 4 5 5 6 7 8 8 9 9 9 1 1 0	32 34 25 7 25 25 24	33 2 5 7 6 9 1 2 1 2 1 2 1 1 2 1 1 1 1 1 1 1 1 1 1	1 3 1	3	28	31 34 25 7 25 25			3 2 3 4 2 5 7 2 2 2 2	32 34 25 7 7 82 81	1		1 2 1		32 32 35 7 4 19	1278 1278 134 k 134 k 134 k 134 k 134 k 134 k 134 k
	99 9999990123	34 56585550748 88 88888888858	22 4646029454	1 16 2 11 35 3	3 2	1 3 1	22 22 12 22 25 25 25	22684	**************************************	22 24 25 22 23 20 70 70 70 70 70 70 70 70 70 70 70 70 70	234 46522330707 232 23223070707	1 1	L	168 1333	3 8.5 0 6 0.0 0 4 6.6 6 6 1.6 6	192 2243 2343 100 229 1943	13.44 13.40 11.40 10.90 5.93 4.20 6.20 6.20 6.20 6.20 6.20 6.20 6.20 6
	104 105 106 107 108 109 110	25 27 23 21 21 20 21	17 22 20 13 21 19 20	5 5 3 8 1		3	25 27 23 21 20 21	3 1 2	3 3 1 1	27321201	227 231 21 20			3 5 3 7	4 0.0 0 3 2.4 0 4 1.6 6 3 7.4 2	16 31 19	6.05 5.86 6.06 5.93 9.86 1.8.55 1.5.86

Table 3.—CHARACTERISTICS OF HOUSING FOR CENSUS TRACTS, BY BLOCKS: 1950—Con.

		A		units by o	ecupancy		l by co	velling us ndition a ing facili	nd	Oo	cupied dwe	lling un	its	Contra	et monthly rent ¹	Value of o	ne∸dwelling - tructures
Census tract	Block	Total	Owner occupied	Renter occupied	Vacant non- seasonal not dilap., for rent or sale	Other vacant and non- resident	Number reporting	No private bath or dilap.	No running water or dilap.	Total	Persons roor Number reporting		Occupied by non- white	Number reporting	Average monthly rent (dollars)	Number reporting	Average value (dollars)
4.5 1	111 112 113 114	22 20 18 12	21 20 18 10	1 2			21 20 18 12	1		22 20 18 12	20 20 18 13	1		1 2		20 20 17 10	12150 12030 12858 7350
452	1 2 3 4 5 6 7 8 9	100 393 432 442 413 433	147 379 4401 441 440 441 441 441	1 1 2	1 1	23 1	1509 339 432 441 441 433	1	1.	1999 411 411 413 43	1999 411 410 433	1 1 1 1		2 1 1 1		14 27 39 42 40 41 40 41 43	1 2 3 4 4 8 1 2 1 4 4 1 1 1 1 9 0 0 5 9 6 6 3 9 0 9 6 9 6 9 9 6 9 6 9
	11 13 13 14 15 16 17 18 19 20	430 333 331 237 334 338	42 38 334 330 311 27 337 38	2 1 1 1	1		4 3 4 4 4 4 4 4 4 4 4 4 4 4 4 4 4 4 4 4	2	2	4 0 5 3 1 1 7 7 4 7 B	41 394 332 311 377 347 36	1		1		42 37 34 33 30 29 27 33 37 38	8,971 9,2894 10,457 9,156 9,033 9,1587 111,88
	2224567890	478 289 290 255 287 26	45222222222222222222222222222222222222	1 1 2 6		1 1 2 2 2	47789057708 232323232			7889946588 43888888888	47889946488 2222222222222222222222222222222222	1		1 1 2 5	5 6.00	45569956569 488888888881	1 1 1 2 5 5 8 4 5 5 8 4 5 5 6 8 1 1 0 0 5 5 5 8 9 9 3 3 9 9 3 3 9 9 3 3 9 9 3 3 9 9 3 3 9 9 3 3 9 9 9 3 3 9 9 9 3 3 9
	3334567890 333333333333	31 245 245 2164 335 17 18	134262 42152217 117	1 1 1 1 1	28 1 1		314526435 226435 133571 18			1352625477 3242132217	33526225477 13526213224777	1		1 1 1 1		1232624367 243267 117	12,5940 111,5940 111,5971 111,5571 111,59600 111,008
	1234512345 55555	28 30 32 34 30 19 20 41 45 35	12293060945	3 1	15531	2	28 30 33 33 30 18 20 41 44 35			12333090045	133 233 233 239 18 20 40 44 35			3	51.66	18623050945 1873518745	10,383 10,633 110,833 111,313 12,473 13,473 13,883 15,983
	57890123 5566656666666666666666666666666666666	35 39 38 36 43 52 23 3 1	325 18 36 41 650 30	1 2	1319	1 1	359 38 366 423 6467 30		i	35 25 18 36 41 65 27 30	35 25 18 36 41 65 27 30			2 2		325861 3613468976	13,278 12,68 15,111 15,611 13,458 11,579 13,679 15,071
	67 68 69 70 71 77 77 75	8 167 763 416 35	8 157 6 76 22 39 42 33	1 2	1 4 2		8 167 67 60 146 35			8 157 6 76 23 41 42 33	8 15 17 6 76 24 14 23			1 1		85657629 1657629 133413	14,318 13,841 13,841 13,501 15,501 16,27 13,708 13,708
	77 78 79 80 81 82 83 85 86	29 13 16 22 17 15 16 18 17	28 12 14 22 16 14 16 18 17 12	1	1 1 1		3 9 3 3 4 5 5 1 6 8 1 7 1 2 1 2 1 2 1 2 1 2 1 2 1 2 1 2 1 2	1	1	292 152 26 15 16 17 17 12	29 115 22 15 15 16 17	1	L	1		28 12 13 22 14 14 17 17 12	1 4 85 7 1 5 28 0 7 1 5 24 7 1 6 24 7 1 6 4 5 7 1 7 8 5 7 1 6 3 7

Table 3.—CHARACTERISTICS OF HOUSING FOR CENSUS TRACTS, BY BLOCKS: 1950—Con.

		Λ	ll dwelling ar	units by od	coupancy		by co	velling u ndition s ing facil	ınd	Occ	cupied dwe	lling un	its		et monthly rent ¹	Value ² of or unit st	nc-dwelling - ructures
Census tract	Block	Total	Owner occupied	Renter occupied	Vacant non- seasonal not dilap., for rent or sale	Other vacant and non- resident	Number reporting	No private bath or dilap.	No running water or dilap.	Total	Persons room Number reporting		Occupied by non- white	Number reporting	Average monthly rent (dollars)	Number reporting	Average value (dollars)
452	8 6 8 9	17 23	17 22	1		·	17			17 23	17 23			1		16 22	12287 13459
453	1.23 4.56 7.89 1.0	9419712935 5555533232	3141 8461 651 832 32	7 7 26 1 13	3	11	933197 557 5339 6339 334			8488712925 33246332325	8487512925 3324633225	1		8 7 2 5 1113	8 8.7 5 9 5.0 0 7 3.4 0 5 3.3 3	9416912712 13245912712	9.48.4 9.52.0 10.04.2 10.41.0 9.24.7 9.48.0 8.35.2 9.98.0 8.35.7
	1123 1145 1156 11789 1190	18431 1261 137205 555	1609 511 111 643	144		1	18 263 114 12 37 650 54	1 1 1	1 1	17431 631 1372 555	174431 1142360 555	1 1		1444	32.50 51.25 34.66	16971409971409972	8,677 11,277 6,877 9,55 8,65 8,65 8,65 9,04
	1234567890 8888888888	333370443831 443831	3398933420 23443420	1 9 1 3 1		2 1	3988 337 444 37 443 443 41	-		39 36 37 37 34 43 37 41	369 379 379 4437 341	1.	1,	1 3 9 1 3 1	6 2.0 0 8 0.0 0 7 5.0 0	3 2 3 3 6 6 6 9 1 3 4 2 3 4 2 4 0	9.68469 9.5669 9.5699 8.5934 8.935 1035
v	32345567890 333333333	617100 3320 1108393 433	5372204526 5372204526	2 2 4 7 3 8 5 7	1	1 1 2	60 35 30 20 11 10 28 48 45 33	4		63319207373	6133192120 270433	1. 1		8247 3657	4 4.7 5 3 8.2 8 4 7.6 6 5 5.5 0 4 9.0 0 4 1.7 1	56 30 25 10 10 20 40 37	11.42 { 9.23 { 8.88 { 10.00 { 8.01 { 10.12 { 9.79 ! 8.94 { 7.84 { 6.46 { 8.46 {
	44568901 44551	2377355081378 237323	9537048837 1221122223	4 22 .4 6 5 6 3 4			23663 23663 2108 2178 2378	8		2773508 2273508 1323 233	277 277 273 150 281 278	1 1		4 4 5 6 3 4	2 5.7 5 5 1.0 0 4 3.2 5 4 0.2 0 3 7.3 3 4 5.0 0 5 3.2 5	1221 12225	8.147 8.471 9.411 10.16 9.76 11.97 9.59 8.59
	2345678901 5555555566	389236927445	7620561641 722212244	1 3 3 1 1		1 2	3792236 2236 122 2735 45			38821692745 212245	38821692212345	1 1 1 1	-	123311	61.66 60.00	56620361637 2222122457	8.17' 9.01' 8.45' 8.64' 8.93' 11.61' 10.60'
	634 665 667 667 670 772	1 8 0 2 5 5 2 5 6 7 4 4 1 5 5 5 5 5 5 5 5 5 5 5 5 5 5 5 5 5	86389403 5	2 7 146 7 5 1		2	97 891 550 624 44 35			880255154 744 7	869 252 665 44	1. 2		26 14 23 7 5	5616 4621 4878 5657 6040	74956931 1855931	6.40 7.25 9.68 9.36 8.37 8.22 9.45
	7 3 7 4 7 5 7 6 7 7	3 0 1 8 2 2 2 7 2 4	268932	4 3 3 2		1	3 0 0 1 8 2 2 7 2 4			35 30 18 22 26 24	35 30 18 21 26 24	1		4 3 3 2	8 0.0 0 5 1.6 6 6 0.0 0	35 26 17 19 21 21	11.06 11.28 9.60 8.62 8.39 8.63
454	1 2 3 4 5	12 22 10 4	10 15 10 3	2 4 1	2	1	12 22 10			1 2 1 9 1 0 4	3 11 18 10 4		2	2 4 1	5 4 5 0	3 8 14 10 2	8.50 10,27 12,23 10,59

Table 3.—CHARACTERISTICS OF HOUSING FOR CENSUS TRACTS, BY BLOCKS: 1950—Con.

		. Al	l dwelling an	units by oo d tenure	cupancy	7/10/21	All dy by co plumb	velling ur ndition a ing facili	nits nd ties	Occ	upied dwe	ling un	ts		et monthly rent ⁱ		nc-dwelling- ructures
Census tract	Block	Total	Owner occupied	Renter occupied	Vacant non- seasonal not dilap., for rent or sale	Other vacant and non- resident	Number reporting	No private	No running water or dilap.	Total	Persons room Number reporting		Occupied by non- white	Number reporting	Average monthly rent (dollars)	Number reporting	Average value (dollars)
454	67 89 0 1 1 2 1 1 1 1 1 1 5	867 168 19 118 15 11	867 1767 118 1185 11	3	1		867689 11175 111	1	1	86 176 179 118 151	867 176 179 108 151	·		13	5 0 0 0	767 1767 151 151 150	11.042 10.6661 10.6661 11.0700 10.5772 9.853 11.160
	16 17 18 19	26 21 14	21 19 12	4 2 2		1	26 21 13			25 21 14 5	25 21 13		1	4 2	51.75	19 16 12 5	9.826 9.781 9.041 8.700
	21 22 23 24 25 26	5 13 36 35 29 19	13 32 33 29 19	8	1 1	1.	1 3 3 6 3 5 2 8 1 9	1	1	13 34 34 29	13 34 34 29 19	1		2 1		13 32 33 29 19	10.376 10.275 10.148 9.889 8.084
	27 28 29 30 31 32	23 10 12 32 30	22 12 26 29 29 29	1 6 1 1	1	1	22 10 12 31 30 31	1 1 1	1 1 1	23 10 12 32 30 30	23 10 12 31 30 30	1		1 5 1	5 0.0 0	22 12 26 29 29	8.568 7.755 7.383 8.219 8.596 10.510
	3 4 3 5 3 6 3 7	21 42 35	19 30 20	1 12 15	1	1	2 0 3 9 3 5	1	1	2 0 4 2 3 5	19 42 35	_		1 12 15	5650 51.60	1 19 28 13	10,331 9,996 10,500
	38 39 40 41 42 43	22 18 62 12 4	14 16 45 8 3	7 2 15 4 1 5		1 3	20 17 61 12 4	1	1	21 18 60 12 4 12	20 17 59 12 4		1	5 1 2 3 1 5	4 6.8 0 5 2.5 0 5 6.6 6 5 7.0 0	9 14 3 5 2 5 5	11.666 12.142 10.730 10.400
	4 4 4 5 4 6 4 7	13 30 1 4	27 27	3	2		13			13 30 2	13 30 2			3	4 6.5 0 4 7.3 3	2 5 2 5	9.437
	4 8 4 9 5 0 5 1 5 2	23 20 23 19	18 19 22 19 8	1 1 1	4		22 20 23 19	1 1	1	19 20 23 19	19 19 23 19	1		1 1 1		20 19 22 19	13,350 9,826 8,095 8,189 19,387
455	1 2	26	24	a			25			26	86			1		18	14.238
	1 2 3 4 5 6 7 8 9 10	2 2 9 6 24 26 7 15	9 6 19 19 5 15	5 7 2		-	9 5 24 26 7 15	1 5	3	9 5 24 26 7 15	9 6 24 26 7 15	2	1	5 7 1	3 8.0 0 3 6.5 7	9 6 14 17 3 15	12.611 9.983 8.857 8.394 9.666 9.766
	11 12 13 14 15	1.9 1.5 4 3	16 13 4 2	3 1 1		1	1.9 1.5 4 3	1 1	1	19 14 4 3	1.9 1.4 4 3			3 1 1	3 8.3 3	14 11 4 1	8.842 7.454 9.025
	17 18 19 20 21	2 8 8 23 19	8 7 15 14	1 8 4	1		7 8 23 18	1	1	8 8 23 18	23			1. 7 3	5 2.4 2 5 1.6 6		8375 9483 9476 8891
	2 2 3 4 5 2 7 2 8 9 3 3 1	2 10 16 4 14 18 18	8 13 4 12 9 11 16	2 1 2 7 2			10 15 4 14 8 17	1	1	10 14 14 14 18	1 4 1 4 1 4 1 8	1		2 1 2 7 2		1.6	11.187 11.346 10.125 8.981 13.937 7.530 8.906
	33 33 33 35 36 37 39 40 44 42	22 12 377 13 84 99 63	8 3 9 5 9 6	1 1 2		1 1 1	8 4 9			1 2 3 7 1 2 8 8 3 9 9 6 3 3	3 7 1 1 8 3 9 7 9			11 2		8 3 4 8 7 3 8 5 9 4 1	17.750 12.833 14.625 14.687 15.857 15.857 11.600 11.600 13.250

Table 3.—CHARACTERISTICS OF HOUSING FOR CENSUS TRACTS, BY BLOCKS: 1950-Con.

		Al	l dwelling	units by oc	cupancy		by co	velling u ndition a ing facili	nd	Occ	cupied dwel	ling uni	its	Contra	ct monthly rent ¹	Value ² of o	ne-dwelling- ructures
Census tract	Block	Total	Owner occupied	Renter occupied	Vacant non- seasonal not dilap., for rent or sale	Other vacant and non- resident	Number reporting	No private	No running water or dilap.	Total	Persons room Number reporting	per 1.51 or more	Occupied by non- white	Number reporting	Average monthly rent (dollars)	Number reporting	Average value (dollars)
455	444567899012 n	4668 189 1966 1155 1	00266733019 111111	1 1 1 1 1 1 1 1 1 1 1 1 1 1 1 1 1 1 1		1	456889 1166 1155	3	. 1.	4888966355 111111	4468 188 11663 1155	8		11 22 22 22 23 22 4 4	4 3.0 0 4 8.3 3 5 5.0 0 4 9.5 0 6 6.7 5	2092 11472 110785	10.225 11.542 11.466 13.000 13.675 13.100 11.714 10.000
456	1 2 3 4 5 6	7 11 1 1	7 9	3			7	1.	1	7 11	7 11	1	1	5		7 9	17,557 9,800
	567890 1234567813	11126488 1690568918	2367 96780686 6	1 1 2 1 1 4	2	1 1 1 2 2 1	4267 1169055689 111689	1 1 3 2 1 1 1	1 2 2 1 1 1	6468 116894687 7	6468 11689 14687	1	1	2 1 2 1	3 4.5 0	2267 96789686 5	5,9164 5,214 6,644 5,083 10,42,88 9,57 10,38,88 7,52,5 11,66
	245678990123 222233333	360 100 100 100 443 433	25 6 8 9 10 18 30 17 3	1 1 12 3 5	4 2 11.55	1	36 10 70 18 37 23 42	1 1 3	1 1 3	3568009208	356800920 109208 238	1		1 1 1,0 3 4	5 0.9 0 4 5.0 0 2 7.0 0	256890867 10867 2132	7.500 6.733 7.377 10.590 8.911 13.0152 8.734
	3467899041843444	3 5 2 3 3 5 6 3 5 7 2 1 2	254 33335572 12	2	2	1	295 3343 2435 718	1 1 3	-	3 5 355557 2 2 1 2 1 2 1 2 1 2 1 2 1 2 1 2 1 2 1	315 3333 2335 718	1		1	4 5.0 0	244 338357 12	8.22 9 15.00 0 16.66 6 11.33 3 10.51 6 7.20 0 7.20 0 5.33 3
	4 5 4 6 4 7 4 8	13 4 9 1	12 2 5	1 2 4			1 2 4 8	1		13 4 9	13 4 9	2	,	123	5 3.3 3	1 2 2 5	7,29 1 13.600
457	5672123463 4561	3431581515 4500	243 57 5 3 3399	2 1 1	1	1	3 4 3 5 7 · 5 1 4 3 2 0	2	2	2443 57 5 15 430	2442 57 5 14 14219	2		2 1		43 57 5 12 11 138	10.685 11.000 12.300 12.936 11.500 7.206 5.646 7.373
	37 38 39 40 45 46	26 30 24 212 11 3	25 30 24 191 1	2	18	1	26 29 24 211 3			26 30 24 193 1	26 30 23 189 1	1.		3		25 30 24 190	9.27 10.91 10.38 10.03
	5183 5545 555 555 557	112505556	11259535 1239535	2 1	3 1 1		1134045	5	5	11259556	11 12 25 18	1		1 1		11259535	8,24 8,33 11,16 11,23 9,58 6,20

Table 3.—CHARACTERISTICS OF HOUSING FOR CENSUS TRACTS, BY BLOCKS: 1950—Con.

		A	ll dwelling ar	units by o	ccupancy		All do	velling u ndition s ing facili	nita nd ties	Occ	supied dwe	lling un	ita		et monthly rent	Value of c	ne-dwelling- tructures
Census tract	Block	Total	Owner occupied	Renter occupied	Vacant non- seasonal not dilap., for rent or sale	Other vacant and non- resident	Number reporting	No private bath or dilap.	No running water or dilap.	Total	Persons room Number reporting		Occupied by non- white	Number reporting	Average monthly rent (dollars)	Number reporting	Average value (dollars)
457	8901234567	11722137953	92332007943 1122222231	1 1 298 1 3	73	3	103 376 203 203 203 203 204 204 204 204 204 204 204 204 204 204	2 1	1	103 1112 3122 237 213 213	837 3072 200 207 2914 3	1.		1 1 365	8 4.4 0	9232006843	5.278 6.308 11.0409 12.4089 12.4083 9.500 11.0089 11.0089 11.0089
	68 69 70 71 72 73	16 20 17 17 22 20	10 19 17 17 21 19	1.	1.		160 17 17 21 19			120 177 122 19	120 176 129			2 1 1		10 18 17 17 21 19	8.880 8.772 11.429 12.258 11.947 11.842
458	1235681212	2 1 2 1 2 2 1 1 3 2 8	101	2	18	6	124			103	103			1		112	9,866
	234567899041	29 27 339 31 26 22 27	8 6 8 9 9 5 0 6 8 8 8 8 8 8 8 8 8 8 8 8 8 8 8 8 8 8	2 1	2 1		287327327326	1 1	1 1	2973916 22323232 206	2 9 9 7 3 2 2 3 2 3 2 3 2 3 2 3 2 3 2 3 2 3 2	1.		1 1 2 1		2 262774 25	8.603 8.138 7.668 8.170 9.007 9.008
	44444445555	24 4112311976688	24 302221755668	1 1 2 2 2 2			28 28 28 21 28 66 88			22 22221227688	28 88881886678	3		1 1 2 2 2		20 2022174668	25.5.54.85.5.7.7.4.86.7.7.7.4.86.7.7.7.4.86.7.7.7.4.86.7.7.7.4.86.7.7.7.4.86.7.7.7.4.86.7.7.7.4.86.7.7.7.4.86.7.7.7.4.86.7.7.7.4.86.7.7.7.4.86.7.7.7.4.86.7.7.7.4.86.7.7.7.4.86.7.7.7.4.86.7.2.4.86.7.2.2.2.2.2.2.2.2.2.2.2.2.2.2.2.2.2.2.
	5356 556 557 559 611 623	2588 288 288 277 2533	248 288 288 287 264 110	1 1 1 1	3		258688877533 2211			258888888775530 28775330	2588 288 287 275 30 211	1	-	1 1 1		24 28 27 27 26 27 26 27 20 10	9.820 10.739 10.739 10.7562 9.796 8.400 8.9330 8.775
	6456689077127745	27829043096	82128801995 221223	3 1 2 4 2 1		1	27829002095 23233223	1.	3	22129043096 23123322	28129002995	1 1	1	1 2 2 1	4 6.0 0	22122222222222222222222222222222222222	8,240 8,356 9,000 9,814 10,300 9,986 11,820
	767789799812883488	16 45 14 19 18 19 14 8	154 153 188 177 127 7	1 1 2 1	1 1 2		154537189 1199 1488			1 6 4 5 4 9 1 1 9 8 1 9 3 7 7	1 4 3 5 4 9 1 1 9 1 1 7 7	-		1 1 2 1		15453 1173 1173 11738 8	11.000 12.575 13.033 13.230 12.429 10.008 10.307 9.312
	8 6 8 7 8 8 8 9	22 19	7 19 18 8	3 1 1			22 19	s	2	7 22 19	22 19 9			2 1 1		7 19 18 7	9148 8463 8077 7648
459	5	36	26	1	2	77	36			27 9	27 9	1.		1		25	10226

Table 3.—CHARACTERISTICS OF HOUSING FOR CENSUS TRACTS, BY BLOCKS: 1950—Con.

		A)	l dwelling	units by oc d tenure	cupancy		by co	velling un ndition a ing facili	nd	Occ	cupied dwel	ling uni	ts	Contra	ct monthly rent ¹		ne-dwelling- ructures
Census tract	Block	Total	Owner occupied	Renter occupied	Vacant non- sensonal not dilap., for rent or sale	Other vacant and non- resident	Number reporting	No private bath or dilap.	No running water or dilap.	Total	Persons roor Number reporting	1.51 or more	Occupied by non- white	Number reporting	Average monthly rent (dollars)	Number reporting	Averaga value (dollars)
459	57 89 10 114 115 116	19 16 19 16 25 14 15 30	195930 1102 1123 123 23		3 1,3 ,1	1 2 5	15686054500 211333			9593022340 11111123	9593088340	1 1 1	·			15930 & 23340 110 110 110 110 110 110 110 110 110 11	11.215 11.300 11.300 10.307 11.950 8.916 10.307 10.300
	1890123 223 234 25	27 29 15 27 24 4 10	26 24 37 27 24	1	2 4 1 3	1 5 10	2795 295 241 48	1	1	26 23 27 24 37	26 24 37 24 27	1		1		254364127 22 22 22 27	11.420 10.920 8.633 11.496 11.630
	22 8902345678 22 333533333333333333333333333333333333	11 2376065458 232222222	121 15256025939 1139	1.	1	11 9 12 12 4 5 12 17	11 4276055438	1	1	1 1312322330	121 4256025920	1		1		1 1155025979	7.738 10.8423 11.8203 11.8208 9.5154 9.3160 9.3160 10.3055
	3 4 0 1 2 3 4 4 4 4 4 4 4 4 4 5 5 5 5 6 6 7 8 6	227872 1187 1154 11549	10 8 1 4 6 5 12 9 14 29	1	6 1 3	12 9 27 13	22 178 17 126 11 124 29			1 8 1 4 6 5 2 0 4 4 9 1 2 9	108 1465 129 149	1		1		1 0 8 1 4 5 5 2 2 2 4 9 1 2 2	10,700 10,312 9,125 9,920 6,500 9,908 9,888 11,821 11,510
	1234567890 55555555556	2200675314 2214	2769622691112 221221221	1 1 1		4 4 5 2 2	223006753113	1.	1	27606270112	2760062700112			1.		2769526912221	12377 123926 1117746 84816 85226 83778 608
	6634567890 666666667	8542557559 11111221	3310432548 11112248	1		5231121	8542553548 1111221	1 1 1	1 1 1	3311432558 11432558	3311 1143 1254 18	1		1		33 10 133 122 125 2318	8.000 5.000 7.260 8.200 7.125 8.372 8.471 8.471
	71234556777890	223085565732 2312	50975557a	1 1 2		1	269 208 255 255 257 13	1 1	1.	28555573 2855573	268 265 265 265 265 265 265 265 265 265 265	1		1 2 1		258 297 251 257 257 257 257	9.20 0 13.09 0 10.45 1 10.44 0 9.38 4 9.41 6 9.72 5 9.58
	12344567890 888888899	26627509907121	85566599064	1		1 1 7	86667509071			286 266 266 250 290 300 14	86665099064 200000000000000000000000000000000000	2		1		85665999065	12.52 12.31 11.51 11.50 11.50 11.18 10.76 9.96 8.93
	9934567 999999	29 23 21 26 25 14	29 53 20 17 25 13	1		1.1	2 2 2 2 2 1 4 2 2 1 4 2 2 1 4 2 2 2 1 4 2 2 1 4	1	1.	29531753	2 9 5 3 2 1 1 7 2 5	1		1		29 5 23 20 17 25	8.41 7.50 8.23 8.38 8.82 8.76 8.42

Table 3.—CHARACTERISTICS OF HOUSING FOR CENSUS TRACTS, BY BLOCKS: 1950—Con.

		A	ll dwelling	units by o	ccupancy		by co	velling u ndition s ing facil	ınd	Oc	cupied dwe	lling un	its	Contra	et monthly rent ¹		one-dwelling- structures
Census tract	Block	Total	Owner occupied	Renter occupied		Other yacant and non-resident	Number reporting	No private bath or dilap.	No running water or dilap.	Total	Persons room Number reporting		Occupied by non- white	Number reporting	Average monthly rent (dollars)	Number reporting	Average value (dollars)
459	98 999 1001 1002 1003 1004 1005 1007	597711713981184	58576133873 11222112	1 1 1 1		12	5977713984 2112218	1 1	1 1	59577139 11722139 1183	59577 1712 2139 1183	1 1 1	·	1 1 1 1		58 56603 238 1162	8.700 10.312 8.968 9.130 10.052 8.694 1.295
	108 109 111 1112 1113 1114	3 4 2 2 2 2 2 2 2 2 2 2 3 8	340 221 230 231 297	1 1 1	1 1	1	34 22 22 22 22 23 23 26 26 26 26 26 26 26 26 26 26 26 26 26		-	34 22 22 20 21 28	3222 220198	1		1 1 1		33 20 22 21 20 21 18 7	12.166 12.1725 12.277 12.166 12.125 12.680 13.661 12.671
501	1 2 3 4 6 7 8 9 10 11	173 101 178 1279 107 23 43 22	32 22 31 31 44 6	139 79 147 94 59 17 41	23	2 2 4 1	172 98 168 124 104 122 42	331 75 435 17 19	2 13 2 1 3 1 3 1	171 178 178 125 103 14 23 42	170 100 176 123 101 14 23 41	2 6 12 10 10 15 8	120 20 57 40 9 21	137 76 142 91 57 8 17 38	5 0.627 4 1.36 4 3 3 5.0 1 4 1 5.64 3 5 4 6.68	5 4 4 11 24 4 2	10,100 5,125 5,750 6,506 5,662 8,475
	13	7	1	5		1	7	- 1		6	6				•		
502	1234567812 112	44 64 39 58 48 50 74 1	16 21 25 25 21	87 336 336 336 483	10	1 1	440 668 574 4974	35 165 155 33	6 5 2	43 54 39 58 47 49	43 53 38 57 47 49	6 6 1 2 1 4 2	27 24 27 27 37 72	263 3326 462	3 41 1 5 1.5 3 4 5.5 1 2 9 0 3 3 9 1 1 5 0.6 3 4 7.9 8	5 11 3 11 6	5,240 7,136 6,333 7,963 4,866
	13 14 15 16	1.4 1.6 1.3 1.4	7 4 3	7 11 10 11	3	1	14 16 13 13	7 13 10 9	1 13 7 9	14 15 10 14	1 4 1 5 1 0 1 4	1 1 4	8 3 10	7 9 13 10	3 5.1 4 3 0.8 8 2 9.4 6 4 6.8 0	3 4 3	4,833 4,500 3,666
503	1 2 3 4 5 6 7 8 9	4990288158144825	15 26 28 10 12 28 20 8	322 722 524 534 537 511 48	1	2 1 1 4	498714551327 5757327	72385111072 12385111072	55012013	4789028 99028 514 53148	47 96 61 57 71 54 81 148	3 4 5 9 7 2 3 9 3 4 4 3 4	4 5 4 1 7 4 5 7 4 2 7 6 2 4 7 6 2 7 8	3008122 55423 7537 97	10333394681 96536967682 3733333333333333333333333333333333333	7 12 2 1 7 11	10.714 6.458 8.214 6.818
	11 12 13 14 15 16	15 84 15 1 6	1.	14 80 15			15 79 15	12 18 15	12 12 15	15 84 15 6	15 80 15	2 6 2 1	9 1 14 1	14 72 14	2 3.4 2 1 3 1 2 0 2 8.6 4 2 8.3 3	1.	
504	12 34 56 78 9	4857 7849 550 4853	115 100 126 155 1614	3705 55672 443 3588 368		2 112 11	36638 76383559 44465	30 92 11 12 12 13 4 13 4	5330359972 513 9972	4855838824855	368 57 73 55 442 484 50	5531 1671 415	48672531723 4867254352	374554125882 365624125882	2252 22772 27773 27073 2	&&#&&##B</td><td>5, 6 6,000 5,000 7,500 4,400</td></tr><tr><td></td><td>112 123 144 155 166 17</td><td>33 36 12 11 39 172</td><td>5 8 1</td><td>27 27 11 16 39 172</td><td></td><td>1 1</td><td>31 34 66 57 1719</td><td>20 95 3 4 1 6</td><td>20 8 5</td><td>32 35 12 11 69 172 9</td><td>30 34 5 6 5 5 170 8</td><td>3 2 3 1 4 11 1</td><td>11 16 9 1</td><td>2624 555 1708</td><td>35.11 32.25 47.20 34.00 55.58 57.95 43.75</td><td>2 5 1</td><td>5.540</td></tr></tbody></table>	

Table 3.—CHARACTERISTICS OF HOUSING FOR CENSUS TRACTS, BY BLOCKS: 1950—Con.

		Al	l dwelling t	inits by oc d tenure	cupancy		by cor	velling ur ndition a ing facili	nd !	Occ	upied dwel	ling uni	ts		et monthly		e-dwelling- uctures
Census tract	Block	Total .	Owner occupied	Renter occupied	Vacant non- seasonal not dilap., for rent or sale	Other vacant and non- resident	Number reporting	No private bath or dilap.	No running water or dilap.	Total	Persons roon Number reporting		Occupied by non- white	Number reporting	Average monthly rent (dollars)	Number reporting	Average value (dollars)
504	19 20	1 4	2	. 2		,	4			4	4			2		1	
505	1 2 3 4 5 6 7 8 9	23443346534674 6534674	3 488335533	205585555555555444421		1 2 2	2527134555 45534553	25527 4571389 45513	2547135971 254554 3371	3523144653467448	233462124674 4474	75 53 120 103 104 3	3 0	1957 1957 1957 1955 1955 1931	27.4.5.4.4.8.7.6.0.3.1.4.9.7.6.0.2.2.4.4.8.3.6.0.3.4.9.7.6.0.2.2.4.2.2.4.2.2.4.2.2.4.2.2.4.2.2.4.2.2.4.2.2.4.2.2.2.4.2.2.2.2.4.2	3 1 1	7.833
	11 12 14 15 17 18 20 22 23	18 36 55 30 10 10 39 16	5 7 2 12 1 1	139 444 27 107 16 39		5 1	186 366 537 101 166 30	13 56 22 4 60 4	182 35 460 168 3	186 366 568 1086 1169 6	18 36 56 27 108 16 39	1 2 2 7 1.1 1.5 8	1	129 444 244 1035 157 5	3 0.1 6 2 7.3 4 3 7.0 0 3 0.0 6 5 3 0.5 5 3 7.3 3 4 6.4 8 3 7.8 0	1 1 1	
506	1 2 3	47 56 10	13 13	4 3 4 3 9			45 54 10	3 0 1 5 1	30	47 56 10	4 7 5 3 8	2	28	41 41 8	2 8.5 1 2 8.2 6 3 6.8 7		6.250
	12346789 1011	729 729 737 50 16	5 3 2 6	72 52 30 35 44 14		8	70 58 31 37 47 13	46 32 29 34 11	259462 29462	72 57 33 37 50	70 57	1.7	65 50 1 30 40	72 51 30 34 43	31.95 37.54 23.60 32.35 36.95 48.08	1 2	
	12 14 15 16 17 18	12 33 31 35 34 66	2 6 8 3	130 244 27 28 63	3	1 1 3	10 31 30 33 34 64	28 7 9 8	27 1 9	133051336	33 31 51	1	5 10 3 21	80 20 25 29 47 2	5 4.3 7 4 3.5 3 4 0.1 0 2 3.3 2 4 5.1 7 6 5.4 4	8	7.666
	20 22 23 24 25 26	18 8 68 158 12 4	5 6	10 63 151 123	а	1 1	13 8 62 141	7 6 1,1 56 8	1 8	1 4 5 6 8 1 5 7 1 2	9 5 60 156 12	2	3 3 6 1 1 2	7 55 146 12	6 3.1 4 5 2.0 0 3 9.3 6 4 7.8 1 2 4.3 3 3 0.0 0	1 2	
507	3 4 189 225 256	1 1 4 1 4 1 1 12	2	3 2 12			12		8	1 2	+		4	2 11			
508	1 4 7 8 9 10 11 12 14 16 17 18	13 187 244 453 145 234 20 493	1 4 5 1 1 3	80		1	4 5	8 27 41 45 20 5 1 8 3 4	1 27 41 45 20 21 17	18745	3 15 27 27 43 45 45 45 45 45 45 45 45 45 45 45 45 45	5 5 5 5 5 5 5 5 5 5 5 5 5 5 5 5 5 5 5 5	1 1 2 6 4 1 1 2 1 2 3 4 4 4 1 2 3 4 4 4 4 4 4 4 4 4 4 4 4 4 4 4 4 4 4	8 14 5 27 1 39 4 0 9 20 3 11 0 19	45.00 27.70 25.43 29.23 31.90 34.00 26.60	3 3 5 5 0 1 1 9	
	19 22 23 24 25	15 15 33 15 34 53	1 7	1 4 2 7			1 3 3 3 3 5 8	1 1 1 2 3	111	1 1 3	3 3 3 3 3 3 3 3 3 3 3 3 3 3 3 3 3 3 3 3	3 4 3	3	6 29 3 12 9 27	2 5.3 2 7.9 7 2 5.1	1 1 2	
509	1. 45 67 89	2 2 4 8 17 49 19 24	6 1 4 6	1 3 4 0 1 8		-	3 4 7 1 5 4 7 1 9 2 4	7 5 7 41 9 18	5 1 9 9 L 41	1 4	8 7 1 6 4 9 1	8 7 3 9	1 6 4 1		5 5 0.0 3 42.0 2 5.7 5 2 4.9	0 1 0 3 5 3	.

Table 3.—CHARACTERISTICS OF HOUSING FOR CENSUS TRACTS, BY BLOCKS: 1950—Con.

		A	ll dwelling	units by oc d tenure	eupancy		by co	velling u ndition a ing facili	ınd	Oac	upied dwel	ling uni	ts		et monthly ent	Value of o unit at	ne-dwelling- ructures
Census tract	Block	Total	Owner occupied	Renter occupied	Vacant non- seasonal not dilap., for rent or sale	Other vacant and non- resident	Number reporting	No private bath or dilap.	No running water or dilap.	Total	Persons roon Number reporting		Occupied by non- white	Number reporting	Average monthly rent (dollars)	Number reporting	Average value (dollars)
509	10 1123 1134 1156 11780	42257555812 4225755124	55 83123	0885243518 4124755123			317692 42246551659	3492428111	31191428144 344528144	42257555812 42257555812	4278543760	5111573 1	4283551387 5511387	41246551122	25.54 25.65.9.45 25.65.44 25.65.44 25.44 25.45 2	2 4 4 1 2	7.0 0 0 5.3 2 5
	19 20123456	42 39 51 28 75 1343	4 9 6 2 2 11	35 41 22 13 13 32		1	37 39 15 15 14 19 34	3 4 2 6 3 2 1 2 1 3 1 5 2 3	26 312 12 13 143	4 2 9 5 5 8 7 5 5 4 3 4 3	4 2 3 8 4 6 2 7 1 2 3 3	4 3832213	42 39 50 26 7 15 33 43	36 37 18 11 27 31	25.41 31.83 31.81 24.50 24.72 29.25 27.12	3 4 6 2 1 7	6.1 6 6 8.1 2 5 4,2 5 0
510	1236789 1223	2248 428 3357 4362 357	5 10 10 13 16 3 10 26	13180632768	1	31112	2407 2407 330 14349 27	3 5 8 1 10 7 7	1 4 4 6 7 12	2183326262 3336262 143527	20183252406 2333142526	4 4 3 2 3 2 2	17 366 315 14 413 517	58800622548 1212112221	500.60 50	4658525297	6.2 5 (6.1 3 : 4.3 2 (5.2 5) (5.3 5) (6.1 5 : 5.3 5) (7.1 5 : 5.3 5) (7.1 5 : 5.3 5) (7.1 5 : 5.3 5)
	145 167 1189 120	69 84 45 46 38 46	1926 1212 121 121	488 584 444 334		2 4 1 1 1 1	528 556 454 434	53 65 5 8 4 3	425 65 84 21	67 80 405 465 457 45	64 78 35 46 37 44	5 18 9 5 5	39 63 44 37	5818815 4584583	34.93 38.61 35.84 35.84 32.80 29.47	6 11 6 11 5 6 13	3.66 3.81 4.27 6.14 4.58 9.76
511	1 3 4 5 6 7 8 9	45 40 63 67 35 444 57 67	17 14 22 11 13 15 9 10	8699689887588884571	1.	7	29924235530 435630	1 2 8 1 5 9 9 1 9 5 4 5	107 13 132 164	501755477771 446634477771	457 6675 4477 5566	3 1 1 4 5 3 5 8 6 7	44897565437761	8595296800 8275222456	32.89 29.44 33.70 28.73 38.96 25.21 31.45 29.13	1 8 0 4 5 1 5 3 5 2	7.66 6.63 6.90 4.07 10.40 5.90 5.00 5.80
	11 12 13 14 15 18	68 81 58 48 58 62	8 15 14 12 11 10	6 0 6 6 4 4 3 6 4 7 5 1	1		65 79 57 46 54 58	29 45 18 15 19 12	29 43 15 18 17	68 81 58 48 58 61	6.6 7.5 5.8 4.7 5.6 6.1	3 9 7 4 5 7		59 64 43 35 47 50	30.71 31.73 28.62 28.65 27.63 28.52	297 5666	5,50 5,42 5,30 4,88 5,23
512	1 2 3 4 5 6 7 8 9 10	477666 50118 899567	136011 2177323 223	32368031415 55234	1	1 1 1	4422010872 4432010872 4522	23.11165236	2381	463691 6691 408937 67	360 644 49 400 888 49 61	33 4 2 1 5 2 1 1 6	66 47 37 76 88 45	27 264 27 19 550 24 30 41	38.77 34.11 34.58 34.59 38.84 37.69 344.06 46.65 32.53 31.21	21 15 13 10 14 18 12 6	35,4630 55,4630 57,0039 55,6140 55,440
	11 12 13 14 15 17 18 20 21	75696681854 6681854	30 16 24 25 15 17 24 14	4384328 4432 511355 550		2 1	754545510 66245510	5 16 14 35 18 12 59 2	14328 1328 1292 522	736 486 668 318 483 64	736 48 664 264 864	3 1 2 5 8 1 7 3	5 5 4 6 5 7 6 7 2 8	41 38 41 419 17 30 54 50	3197 3623 3345 3597 3354 3954 3190	18 16 15 15 6 12 13 6	6.53 7.18 5.70 5.04 6.87 8.41 6.91 3.66 6.25
513	1 2 3 4 5 6 7 8 9	111 263 270 623 337 61	6 26555353 21530	5 12722 22838731 33131		3 1 1 1 1	1 0 637792212	4 8 13 16 17 8 4 13	4 8 13 13 17 8 13	11 24 13 277 51 51 26	11 233 265 550 255 328 550	1 4 4 3 5 1	22 40 49 26 21	21 32 37 24 13	5 0.6 0 3 7.0 9 3 8.5 7 3 2.9 5 4 1.8 4 3 4.3 7 3 4.4 1 4 0.5 3 3 2.9 3	8 4 3 10 1 1 6 18	7,37 6,05 7,16 5,90 5,75 5,86

For renter - occupied dwelling units and vacant nonseasonal not dilapidated units, for rent, For owner - occupied dwelling units and vacant nonseasonal not dilapidated units, for sale only.

Table 3.—CHARACTERISTICS OF HOUSING FOR CENSUS TRACTS, BY BLOCKS: 1950-Con.

	1: 		- CFIAR				All dy	velling ur	its		upied dwel				1950 — Co		ne-dwelling-
			an	d tenure		<u> </u>		ndition a ing facili		Occ	upied dwei		its		rent ¹		ructures
Census tract	Block	Total	Owner occupied	Renter occupied	Vacant non- seasonal not dilap., for rent or sale	Other vacant and non- resident	Number reporting	No private bath or dilap.	No running water or dilap.	Total	roon Number reporting		Occupied by non- white	Number reporting	Average monthly rent (dollars)	Number reporting	Average value (dollars)
513	11 12 13 14 15	41 53 68 37 5	18 32 1	33555 35555		1 1	37 50 65 36 5	8 5 25 4	6 55 8 4	41 53 67 36 5	41 51 67 36 5	2 7 2	289 626 35	2555 2555 2555 2555	3 5.4 3 3 6.8 4 3 0.7 7 3 2.6 8 3 1.0 0	12	6.750 5.964
514	123456789910	20 57 69 54 33 33 90	109399608 1108352	108 409 136 126 148	3 1 2 2	1 1 1	25669433099 55233399	6 4 8 3 3 1 6 8	2 2 5 4	857388359990 853339990	207 538 533 339 30 30 30 30	6 1 4 5 1	158 128 127 129 467 17	97 38 18 13 12 16 47	4 2.8 8 4 1.3 7 4 0.9 2 3 8.1 3 3 2.4 7 3 8.5 0 3 4.2 8	6 15 7 2 7 3 5 8 3 16	6250 5700 6100 8000 7200 7200 7266 5218
	1123 1134 1156 1178 119	8 0 6 6 2 9 4 7 2 9 5 8 4 4 6	3938 3383 4366 4213	41 354 48 38 13 16 22 23	3 2	1 1	8 0 6 1 9 2 6 7 2 9 5 5 4 1 3	97 21 18 10 13 20 14 20	3 27 27 23 20 14 20	8 6 9 9 8 3 6 9 8 3 6 4 4 6	80 651 91 64 29 58 43	4 3 5 5 3 1 2 1 3	4 2 4 0 4 0 1 3 2 9 3 8	38 332 49 39 14 20 18	35.52 34.30 40.31 38.16 39.17 41.48 416.05 32.55	192 1463 1411 1211	54159 54164 78115 4615 5659 5270
515	1 2 3 4 5 6 7 8 9	1.01 61 20 47 97 460 52 37	431186990 745	559 99 191 1180 453 37			97097 1979 477 9677 5535 6	35 21 29 4 77 20 11	311 212 44 73 170 5	101 20 47 97 47 60 52 37	990 476 967 967 967 953 953 953	7 4 3 2 5 1 . 2 4	50 137 71 37 367 19 35	518999975 15772 1338 132	4 2.5 0 3 8.9 6 4 7.6 6 3 6.3 5 3 4.8 6 3 6.5 8 3 6.5 8 4 3.5 3	17 136 143 180 128 17	5.08 8 6.74 6 7.25 0 5.21 4 6.57 6 5.11 1 6.20 0 5.87 5
	112 112 114 115 116 117 118 119 20	1 0 19 6 19 7 7 7 3 6 7 3 8	23 23 23 23 24 29 21 1	717 7376877 73749 749657	1 1 1	1 1	96118243528 443528	19 13 4 6 7 13 37 7	24 52 8 17 5	999094635738	9680 137 745 445 7528	111 22 25 26 25 4	55 85 85 85 85 85 85 85 85 85 85 85 85 8	727 374 157 417 454 177	34.77 34.90 38.23 38.23 48.35 29.21 30 30 30 30 30 30 30 30 30 30 30 30 30	17 12 12 19	6.200 6.090 6.16 5.660 5.250 4.100
516	34556789 10111	317060 2360 44708 47781	8 110 7 18 19 22 27 8	2 6092331022453	-	11	2 8 17 20 26 29 43 470 77 40	931 32 35 118 39	93 3 25321	3170 2060 2063 4270 777 40	30 15 20 26 30 42 470 777 40	1 1 1	1 4 1 7 2 6 2 9 4 0	2599203001	4 7.9 5 3 4.4 0 3 8.5 5 4 3.5 0 4 4.7 5 3 3.1 0 3 3.1 0 8 8.5 4	9 3 5 9 11 12 19	7.05 6.33 6.30 5.85 5.81 7.20 6.40
	13 14 15 16 17 18	78 30 50 43 97 68 138	29 10 13 87 26 51	49 20 35 34 60 41 87	1	1 1 1	77 30 48 42 94 65 125	3 0 5 6 28 14 3 0	30 4 6 27 11 22	78 30 48 42 97 67 138	78 28 46 42 94 65 135	10	2 2 3 6	46 20 35 34 55 41 84	3 6.5 6 3 0.5 6 3 9.4 8 3 0.9 4 3 7.4 1 4 1.4 8 3 6.0	6 4 4 9 11	7.80 4.25 5.55 5.66 5.54 7.2
517	13456789 1011	496 4362 11362 98 1044 195 99	22 14 23 14 21 4 21 3 3 3 3 3 3	272282149 444 1546 54	1 2	111221	49 36 112 36 98 103 183 93	4 9 9 5 5 1 6 2 1 0 8 2 4 5 7	14 1621043 643	49 36 111 35 906 102 195 97	494 106 105 86 102 195 95	1	9 26 6 14 1 61	21 75 20 53 77 15 36	36.11 36.13 44.13 319.34 436.66 40.13 38.4	14 10 18 15 15 16	6.62 5.62 5.21 3.57 5.13 3.86 4.93 6.59
518	1 2 3 4	7 2 7 5 9 3 9 0	17 34	5 4 5 3 4 9 5 9	2 2 7	1 1 1	68 75 93	17	1 1	70 74 90 82	7 6 7 0 7 3 9 0 8 2	1		5 5 4 0 4 9	4 8.1 8 4 4.1 7 3 5.1 0	3 7 15) 11	13,00 8,83 9,77 10,81

Table 3.-CHARACTERISTICS OF HOUSING FOR CENSUS TRACTS, BY BLOCKS: 1950-Con.

	<u> </u>	l	ll dwelling	units by o		-	All dy	velling u	nita		upled dwel	# (5 mm) 70 70 7		Contra	.ct monthly	Value' of c	ne-dwelling-
				d tenure	1	I	plumb	ndition a ing facili	ities	000	upled dwel		168		rent ¹	unit s	tructures
Census tract	Block	Total	Owner occupied	Renter occupied	Vacant non- seasonal not dilap., for rent or sale	Other vacant and non- resident	Number reporting	No private bath or dilap.	No running water or dilap.	Total	Number reporting		Occupied by non- white	Number reporting	Average monthly rent (dollars)	Number reporting	Average value (dollars)
518	56 7 8 9 10 112	725 444 643 1133 57	389887 88884 8848 16	335 230 406 406 3150	11 2	2	70 73 44 63 111 53 56	15 6 15 15	2 6 1	71 74 44 62 111 5 8	69 73 44 61 109 53 85	4 7 1 6 4 1	10	30 45 20 39 60 31 38	4 2.0 0 4 0.4 4 4 1.65 3 8.8 6 3 5.4 8 4 0.2 0 4 9.5 5	142 126 129 11 13	8.571 6.458 9.312 6.015 5.500
519	12347890213	477 107 112 96 14 15 34 67	3475 455699 11991	955659 55659 1475	2 1 1	313	47 106 108 94 93 135 386 48	31 24 20 35 35 3	1 1 1 3 3 2 2	472 1011 1119 9145 36646	47 102 110 92 92 135 31 66 46	11774	55 39 2 16 18	52332933356 5565933336	52.42 54.562 54.562 54.57 57.44 41.766 57.765 44.19	3400 1 36 1 8 548	11.088 8.525 8.350 7.000 6.150 5.900 7.500
	145 166 177 180 2122 23	18 76 71 76 75 31 83 11	169 499 493 151 255	16 21 32 43 16 61 28 5	1122	1 1 1	18 75 69 75 73 30 79 30	1 4 2 9 19	6 2 2	1750 770 773 31 8310	17 75 70 74 73 88 79 30	1 4 1 3 3	4 0	461 302 459 525	50.19 47.71 44.60 34.97 42.93 40.37 38.92 27.80	14845 3265 611	9.985 12.666 7.935 7.956 7.083 8.300 10.583
520	1 2 3 4 5 6 7 9 10 11	225487556645 25445	37 6557 117 2 3 9 4 2 2 4	198 183 117 117 120	1 1	1.1.1	25 25 25 26 26 27 25 26 25 25 25 26 25 26 25 26 26 26 26 26 26 26 26 26 26 26 26 26	23 48 97 24 7	26 17	2548646553 2229552544	25537612882 9552444	1 2 8	1 4	1177 1779 1877 1877 2879 190	537.58 41.88 45.69 40.17 39.20 43.78 43.78	1585698899	8,500 16,000 8,833 7,344 6,200 6,966 7,055
•	1334567 1167 1189 122	1 2 9 7 5 2 4 4 2 5 5 7 0 5 5 9 0	283 227 217 218 111 114 36	924973445901 2541255	1 2	1. 1. 1.	1287 5103432 55959 838	5 23 28 10 2	21 24 10	1267 547 55432 557 55334 87	1 2 5 7 5 1 2 5 7 5 1 2 5 6 5 3 3 4 7 8 7	1 3 3 2	21 12 10 7 4 16	924952332911251	53.23 42.62 38.86 42.17 30.95 34.57 40.78 38.00 41.17	12 46 7 17 65 5	137.1.2.665 6.1.2.665 5.9.1.65 12.5.544 2.5.6442 76.9.2 9.9.2
	23 24 25 27 28	69 71 8 44 38	22 34 1 17 11	4 5 3 7 7 2 7 2 7	1	1	69 68 8 44 38	1 9 15 1	1 1 12 1	67 71 8 44 38	67 69 8 44 38	1 1 4		39 34 5 27 27	4 0.1 0 4 5.1 7 2 7.2 0 3 6.7 0 3 3.8 8	1 18 2 8	9.055 5.125
521	1 2 5	8 6 4 3 6	15	8 1 2 7 3		1 1 1	8 4 4 3 6	19		8 5 4 2 5	8 4 4 0 5	1	10	79 27 3	51.96 37.92 65.33	1 1	
	6 7 9 10 11 12 13	27 11 48 81 43 42	2 5 18 14 21	5 5 30 63 21 30	1 1	3 1 1	7 11 48 78 42 39	1 2 1 2 5 1 5	2 2 4 4 1	7 10 48 77 48 41	7 10 47 75 40 41	1 2 1 1	1 13 1 3	4 5 30 60 20 30	37.50 46.80 41.10 47.21 46.05 36.96	2 3 6 .10	8,000 9,333 7,480 7,916
	14 15 16 17 18 19 20 22 23	9222866868 4333211552	192 144 162 123 262 334	299 166 168 67 322 13	1 1 2 1 1	1 1	470732281685557	10 4 4 1 2 3 7	1 4 1	48103208 33208 1167 5547	48 31 30 32 20 11 57 46	1 1 2	3 1 3 6 12 11	29 19 16 15 10 7 31 12	35.20 31.47 35.75 40.33 43.80 47.50 44.42 39.96 32.90 42.91	7 4 7 7 4 5 4 15	67758 600445 600470 827056 6065 97056 9057
	256769125 222333	648888888	10 8 12 13 12 13 12 13	5117 1166 1166 1140	1	1	639947863	55171231	1 5 2	639959863 22222	189558663 22822 22822	1	11	50 30 14 15 14 13 20	3 9 9 4 4 9 7 0 4 2 0 0 4 0 8 6 4 1 8 7 4 1 1 4 3 5 3 8 3 3 3 5	6 5 7 3 5 7 4	6,916 9,800 7,642 7,646 6,420 6,514 6,000

¹For renter - occupied dwelling units and vacant nonseasonal not dilapidated units for rent.

¹For owner - occupied dwelling units and vacant nonseasonal not dilapidated units, for sale only.

Table 3.—CHARACTERISTICS OF HOUSING FOR CENSUS TRACTS, BY BLOCKS: 1950—Con.

		A	ll dwelling an	units by oc d tenure	cupancy		by co	velling ur ndition a ing facili	nd	Occ	upied dwel	ling uni	ts		et monthly ent ¹		ne-dwelling - ructures
Census tract	Block	Total	Owner occupied	Renter occupied	Vacant non- seasonal not dilap., for rent or sale	Other vacant and non- resident	Number reporting	No private bath or dilap.	No running water or dilap.	Total	Persons roon Number reporting		Occupied by non- white	Number reporting	Average monthly rent (dollars)	Number reporting	Average value (dollars)
521	33334423 4443 445	49151448574411	162 326 162 152 152 1126 17	3777993 12993 26214	2 2 1	11.	490 351 148 7541	10 14 4 1	1, 1,	99931488231 413743	4883144723 414723 431	10 5	1 5 1 1 4 1 1	3877993 1293 2521	3385 43870 43870 4997 4777 479.08 33777 4485	8 18 46 29 4 97	7,06 2 7,36 1 6,87 5 9,66 7,44 4 7,18 5 7,61 4
	4 6 4 7 4 8 4 9	1 4 5 0 5 4 3 6	20 20 4	12 28 34 32	1	1	1.4 5.0 5.4 3.6	1 7 10 10	1 2 1	1 4 4 8 5 4 3 6	14 48 54 36	4 2	2 5 9	11 28 32 31	3 4.0 9 3 8.5 3 3 8.2 5 4 5.4 8	13 6 1	7.1 5 3 7.3 3 3
522	1234556789910	90 68 78 71 965 167 152 99 76	28 224 30 363 431 723 534	60 45 52 39 60 53 78 44 40	1 2 1 2 1 1 1	1121 1 11	84 67 731 904 151 98 75	1150099577 110999577	10 2 16 14 1	88 67 76 69 108 150 157 74	87 66 75 68 96 101 66 149 97	1 1 1 1	1,	54119999 5555377360	39.490 34.90 36.82 31.15 33.29 39.72 30.50	86867752999	9.875 10.416 7312 6.285 7.407 5.673 7.7378 6.055
	11 12 13 14 15	63 77 125 70 74 14	23 35 74 49 32	40 39 49 20 39 8	1 2 1 2	8 8 8	62 77 125 70 71 14	1 7 4 1 4 3		63 74 123 69 72 10	62 74 123 69 71 10	1		38 38 47 20 38 7	2 9.68 2 9.10 4 2.53 3 8.15 2 9.81 2 8.57	25 40 35 11 1	6.533 6.525 6.528 6.363
5 2 3	123456789	5 8 4 6 8 9 4 6 6 4 7 5 5 1 4 1	9595760803 222132233 132233	9004986518 2252212318	1	1 2	5 6 6 6 9 6 4 7 5 5 1 9 6 3 5 6 3 5 6 3	3 149113 7	122	545 79 466 635 561 41	747753618 747753618 1	1 1 1 2 1 4	10	97149655518 2152221233	31.27 26.05 33.31 30.58 30.88 35.54 30.63 25.54 36.36 25.75	186 490 102 177 125	7.19 4 6.84 3 6.12 5 6.56 6 5.66 6 5.67 0 7.50 0 6.40 0
•	112344567890	30189370319	15004545150 110020 1102150	17505 5505 4473 2351 1166	1	1 2 1	3998976825083316	1 4 4 5 6 1 1 2	1 2	351 1016 769 827 40 321 28	35 1013 739 816 36 40 310 26	2 2 2 2 4 4 4 1 1 1	1 5 13 3	14	2 5.52 2 5.30 3 2.1.8 3 3.5.3 3 3.5.1 3 6.60 3 3.88 3 4.00 3 5.7 3	5 6 19 6 8 16 7	5.69 6 6 6 6 6 6 6 6 6 6 6 6 6 6 6 6 6 6
	2123455678290	253748111377 554427	66003339 203339 1190 17	196 173 258 22179	1 2 2	:	253727113 5572711377	552 47 1	4 2 4 7 1	25273810176 554425	37 52 58 51 40	2	7 2 5 5	25 20 24 17	4 0.8 9 3 8.9 1 3 3.8 7 3 1.6 6 3 6.2 4 3 7.4 9 5 3 0.1,8 8	7 13 9 11 10 11 10 9	6.1 4 4 6.1.9 7 6.7 7 7.1.9 6 6.8 3 7.0 4 6.8 6
524	123455678910	1 2 9 8 3 8 2 6 3 4 6 1 8 4 4 5 7 4 0	52,0 11,4 11,3 3,2 3,2 3,2 3,2 3,2	67 18 15 19 28 50 22 18	1 1	1.	1 2 5 5 8 5 5 5 5 5 5 5 5 5 5 5 5 5 5 5 5	16 1 1 16 28 1	1 1 15 26 1	83 43 56	58 38 25 33 61 82 43 55		3 3 3 3 3 3 3 3 3 3 4 1 3 1 2 4 1 2 4 1	30 18 15 18 28 49 21 23	3 6.5 9 3 5.4 2 4 1.2 7 3 7 7.2 6 4 7.7 6 4 2.0 6 3 2 8.0 6 3 7 1.6	1 2 8 8 9 17 17 13 13 24	6,058 6,083 5,183 6,333 6,117 55,25 6,57
	11 12 13 14 15 16 17 18 19 20	456 347 4136 3525 2525	21 28 17 23 12	23 40 13 19 26 13 19	1		4 4 4 6 3 4 7 4 3 6 3 2 8 5 5	25 4 3 3	1 1 1	4 3 3 6	67 34 47 43 36 31		1 1 5 4 4 1 6 6 1	3 9 1 2 1 9 2 6 1 3	4 2.75 4 4.65 3 7.65 3 2.46 3 6.89	9 13 5 14 3 14 1 9	

Table 3.-CHARACTERISTICS OF HOUSING FOR CENSUS TRACTS, BY BLOCKS: 1950-Con.

		ADIC 5	ll dwelling	units by oc			All dy by co	velling ur ndition a ing facili	nits nd		upied dwe			Contra	et monthly	Value* of o	ne-dwellin g- tructures
Census tract	Block	Total	Owner occupied	Renter occupied	Vacant non- seasonal not dilap., for rent or sale	Other vacant and non- resident	Number reporting	No private bath or dilap.	No running water or dilap.	Total	Persons roon Number reporting		Occupied by non- white	Number reporting	Average monthly rent (dollars)	Number reporting	Average value (dollars)
525	1234567890	85 85 86 86 86 86 87 86 87 87 87 87 87 87 87 87 87 87 87 87 87	115837 11837 118059	177482 12165286 12145	1 1	1.	28 42 58 48 44 41 23	463872646	1405514 2	8225924194	8924884183 83386434183	1 2 2 2 1	242325	12232255225521145	31.90 31.523 38.74 26.438 29.66 31.128 37.28	921 18 176668	5.888 5.281 5.450 4.928 5.333 5.160 4.500 5.187
	11234567890 11304567890	230 646 216 221 231 155	86 355 87 122 123 8	154 2113 139 129 77		1	3854 354 354 354 355 355 355 355 355 355 3	5 12 12 3 22 21 11	7 6 1 2 1 1 1	20641641255 2122113	23961 2364 2164 222 1154	2 2 1 1 1 2	12 12 5 2 7 11 6	132 213 213 119 87 16	26159 26519 26519 37300 38877 48.62 29.00 3831	3685363179	5.833 5.862 5.027 5.000 4.750 6.000 7.071 4.555
	1234567890 222222222	60 24 22 12 23 22 61 74	22 1112 68 1334 22 12	3 8 1 1 3 9 6 5 1 1 8 9 2 2 2 2 2 2 2 2 2 2 2 2 2 2 2 2 2 2	1.	1. 1	52342218884 21225634	29 1 3 8 16 37	27 1 1 1 8 36 4	63341232 21232 673	60341222934 21222934	2 2 3 1 3 3 4	8 9 8	3 8 111 129 6 130 387 22	33.54 37.58 40.33 35.50 40.84 47.194 37.82 36.40	137644 446944	5.071 6.580 8.025 4.756 5.9665 5.9550 7.250
	3234567890 3233333333	12483454 122454 15823	60 10 11 23 21 11 16	94025233305		1	12463243810	6 22 152 139 6	22 22 5 3 1 1 1 1 5	12123454811 121224523	154732244 1732244 542311	2 1 6 8 3 1	4 5 2 2 1 6	8 14 10 12 14 20 33 13 14	36.42 36.30 36.33 46.23 46.53 46.53 36.55 36.57	27 48 20 10 27 65	5,214 5,400 5,125 5,500 10,333 4,416 4,900
	443 445 445 478	367 465 465 266 408 18	1 4 19 26 15 15	2079 2079 2079 2079 2079 2079 2079		1	367 440 26 36 37	1122171	82 17 2	366455 4456 269 18	35 264 441 206 34 18	1 3 1 1 1	10 28 26 15	22 197 27 23 23 23 17	35.45 30.94 40.74 32.73 39.91 49.00 29.39 27.64	13 12 10 3 10	3.666 4.250 5.230 5.666 6.150
526	1 3 3 4 5 6 7 8 9 1	461563357115 45545	200 103 118 20 118 20 131	3124159364	1	1.	415694R194 434 R35344	7 18 36 12 17 8 4 22 11	16 33 12 16 4 29 10	46134562347319545	450 450 451 343 444	57 53 11 24 44 15	25 39 51 38 49 28 47	220 314 204 221 194 232	37.54 29.85 42.80 49.00 44.85 28.79 39.42 36.73 32.91 43.13	8 4 4 1 7 2 1 5 5 3 1 0	5.750 4.750 4.750 5.857 4.916 6.560 4.500 4.720
	112 13 14 15 167 189 20	5354867358 42845531	18949 1975 1865 151	11321199601		1 1	3375 408 463 453 11	157 319 1130 307 133	11 13 34 11 12 26 31 12	33559867253 2847552 1	33559 83553 83614 531	4 2 4 2 5 2	28 47 37 26 40 43 29	149 310 2118 250 9	4 5.5 0 3 4.3 6 3 5.8 3 4 5.7 5 3 6.1 4 2 7.4 5 3 3 3.5 6 4 1.5 0 4 7.5 5	7 9 13 8 2 5 7 11 5	6.071 4.7.22 4.053 5.775 5.785 4.985 4.980
	21 22 23 24 25 26 29	4 23 13 29 54 36 14	2 8 5 8 11 4	2 15 13 24 46 24		1 3	22 13 28 54 36 13	1 13 7 18 46 34 11	1 13 4 2 46 34 11	2339 1339 535 133	433935 2935 11	111111111111111111111111111111111111111	10 29 54 33	2 15 13 24 44 8	30.73 26.38 32.70 31.59 33.62 29.87	2 6 3 4 6 2	5,033 7,833 4,500 4,016
527	12345678	10 38 42 4.3 32 16 40	39859235	7934 338 22 16 133	1	5	107 413 430 18 135	3 8 16 13 6 9	35a3	10 38 42 43 18 16 38	10 37 42 43 31 17 16 37	2 6 8 2 5 5 8	36 37 28 17 16	7 28 34 36 22 16 13 31	17.57 29.71 30.08 30.36 26.87 30.69 33.38	2 2	6.833 6.560 4.914 2.800

Table 3.—CHARACTERISTICS OF HOUSING FOR CENSUS TRACTS, BY BLOCKS: 1950—Con.

,		A	l dwelling an	units by od d tenure	ecupancy		by co	velling ur ndition a ing facili	nd	Occ	upied dwel	ling uni	ts		et monthly ent ⁱ		ne-dwelling- cructures
Census tract	Block	Total	Owner occupied	Renter occupied	Vacant non- seasonal not dilap., for rent or sale	Other vacant and non- resident	Number reporting	No private bath or dilap,	No running water or dilap.	Total	Persons roon Number reporting		Occupied by non- white	Number reporting	Average monthly rent (dollars)	Number reporting	Average value (dollars)
527	2345678234	5017350221 211221	3 8 4 3 1	22 12 23 10 4 9		1.	30 37 11 10	7 23 11 4 10	6 23 11 4 10	5 20 27 13 4 10	26 11 4 10	3 5	23 14 23 10 4 9	21 11 23 48 8	2 8.0 9 3 7.7 3 2 2.7 7 2 5.0 0 3 0.0 0	3 6 2 1	1466 3916
	26 30	1 9		9			9	6	6	9	9		7	9	27.22		:
5 2 8	1234567890	48 116 115 19 113 40 55 14 139 22	92 10 12 12 9	38 114 105 17 111 38 54 130 22		1 2	4733 1113 1113 1117 5533 1331	4593 1976539 1290	45 153 196 553 129 20	4765838585492 1128385492	47 116 1138 1137 5136 1361	1 12 11 12 12 5 12 8 5	45 116 1137 108 333 135 135	38 114 102 108 388 5128 1282	2 8 8 2 9 3 8 8 2 9 7 0 8 9 9 0 0 8 9 9 0 0 8 9 9 0 5 9 9 5 9 5 9 5 9 5 9 5 9 5 9 5 9	3 4 1 1	5.000 4.700 3.816
	11 12 13 14 15	37 11 92 7 14	1 4 1	36 10 83 7		1 5 1	37 10 88 7	35 10 56 7 12	35 10 56 7 12	36 11 87 7	36 9 85 7	111	36 10 85 6	3 6 1 0 7 7 7 1 1	25.38 26.80 26.12 28.71 25.81	ı	
	16 17 18 19	53 20 6	4 8	47 17 6 50		2 3	48 17 5 58	19 2 1 11	16 2	51 17 6 58	43 17 6 52	7	4 8 1 5 5 5 7	3 9 1 7 5 4 5	29.89 27.17 41.60 31.88	1	
	33	15	1	1 4 1 3		1	1 4 1 3	7 5	5 5	1 4 1 4	12	1 1	11	13 13	13.76		
529	124567890 111	56295255917 56131466527	1 1	56131356427	1	2 26 85 2	5994205585 5513146648	1 13 22 20 64 28	1 9 22 19 64 28 7	55275097497 1356497	51749772667 5613 356427	6 7 1 7 1 8 7	10 39 55 64 46	5075 1308 1356477	58.76 25.00 25.00 25.00 25.00 25.00 25.00 25.14 25.14 26.29		
· · · · · · · · · · · · · · · · · · ·	1234155 1155 1178 1190 21	467 29 190 68 57 40 15	1 4 2 1 2	4429 1072 1072 1072 1072 1072 1072 1072 1072	1 1	2 4	448185588 185588	459851258 12588 12588 1552	459 85 118 36 18 52	444 43 29 190 67 567 27 39	44 43 29 190 364 54 26 38 12	1 6 2	19 30 67 56 27	18 28 62 50 25 37	1 9.5 5 3 5.3 7 4 0.6 0 3 0 1.7 6 3 3 5.3 7 3 6.8 0	3	
	2 2 2 3 2 4	1 0 2 1 0 2	2 4 3	6 9 9 7		3	8 11 89	111	3	13 100	8 11 91		8 13 99	8	3 1.2 0 3 4.8 7 4 3.7 0	7 1	
530	1 2 3	42	3 1	39 12			41	B 6	4 1	42	4 1 1 2	1	40		3 8.5 6 4 2.5 0		18.56
	6 7 8 10	1 5 22 9	1	2 1 5		1 3	2 O 7	5 2 5	5 2	2 1 6	21		3	20	6 6.8 0 5 8.6 5 5 3.6 0	5	
	18 19	7	2	5			5			7	6		4	5	31.00	1	
531	1 2 3 4 5 6 7 8 9 10	314 2742 13203 2882 4265 18 6 2 8	3317222222 Q	287 1287 104 281 860 340 344 184	4 2 7	2	3662 36323 130534 2963 18353 1	29 85 180 10 31 36 16 84	5 1 1 1 5 7 30 1 160 6 0 155	31 270 130 131 283 88 32 426 186	262 128 103 270 38 32 39 35 184	3	5 27 67 3 268 5 88 7 24 7 42 3 35 178	255 1237 253 253 253 273 3746	4 2.69 3 7.46 3 6.00 3 6.3 2 8.00 3 1.59 3 2.00 4 5.1	3 1 9 5 1 8 9 6 8	

Table 3.—CHARACTERISTICS OF HOUSING FOR CENSUS TRACTS, BY BLOCKS: 1950-Con.

		Λ	ll dwelling an	units by o	cupancy	,	by co	velling us ndition s ing facili	ınd	Oce	cupied dwe	lling un	its	Contra	et monthly rent ¹		ne-dwelling- tructures
Census tract	Block	Total	Owner occupied	Renter occupied	Vacant non- seasonal not dilap., for rent or sale	Other vacant and non- resident	Number reporting	No private bath or dilap.	No running water or dilap.	Total	Persons roor Number reporting		Occupied by non- white	Number reporting	Average monthly rent (dollars)	Number reporting	Average value (dollars)
531	123 1145 1156 1189 1190 221	61 1038 288 436 1108 150 95	2751125411	594 994 202 425 1205 444 99		23	55940680 240680 100640 910	20 10 23 49 77 34 49	10221142	11153 60153 42008 1085 1085 1085 1085 1085 1085 1085 1	61855368126811430	5944 2296 41	43	578915339309 12399309	45.50 45.50 34.20 30.20 30.30 45.34 45.35 30.35 45.77	3	8.666
	23 23 24 27 28 29	67 47 7 6 23 6	1 1 1	63 45 7 5 20	2	3 1 1	66 40 56 19 6	533453	5 2 5 3	6 4 4 6 7 5 2 1 6	58 36 6 5 20 6	1 3 3	6 22 22 24 4 6	60 41 64 19 5	37.06 36.85 40.33 40.00 57.63 39.80	1	
532	1234567890	233 991 993 555 24 723 574	324313152	23009 889 5239 888 688 47	10 8	1	2399034 2419 277511	1 40 5 12 11 70 17 31	1 3 1	33335423334 8885527857	233 81 48 51 23 713 80 68	20 33 33 12 20 37	2 7 1 1 2 3 3 4 1 0 4 8 3 7 3	3841717384 4426746	4 4 4 2 5 6 4 2 4 0 0 9 3 3 3 4 8 2 3 3 3 3	1 1 1 1	
	11234567890	269 871 1244 795 551 1971	34 3873242	234 587 1166 491 2486 1892	1 5 1 1	3 7 6	2575 5849 5841 7564 1100	18 408 785 285 411 1790	10 1 14 125 45	268 587 122 744 564 250 194	2577 113746 2509 1894	1337463553	70 53 22 50	2340117751 116417751 179	31.999 31.999 40.931 40.931 410.57 411.41 31 31 31 31	23 422	15666
533	1 2 3 4 5 6 7 8 9	56 114 201 1157 362 2277 13	58625138 4	51 1093 1099 15379 2143 116	1224	2 2 4 2 8	56808 1088 1088 2683 2930	14825991255 12256	239 174 51618 128	5191588830 1191588830 1298	563 1187 108 1537 2062 116	4 6 410 8 1 25 25	149 67 152 38 62 181	093441129 104349915 1991	49.750 49.750 49.750 49.59.69 49.59.69 42.34.69	1 1 1 3	16333
	11 12 13	76 110 30	8 3 8	73 105 28	-	1 2	74 109 29	4 4 B 8	4 B 4 B 8	75 108 30	71 103 28	11	3 107 29	70 99 27	5 9.4 2 4 4.0 0 4 7.2 9	1	
534	123 4 5 6 6 7 8 9 1 0 1 1 2 1 1 2 1 2 1 2 1 2 1 2 1 2 1 2	179964395383794300 10335	12462391107 96	4550000381 89	1	2 1	55142355765 553727329 55	1413874021 23121 31021 29	7 4 2 3 3 7 2 3 5 2 1 2 0 2 8 8	55562394488 74488 733	5714237 5382374287 429 35	3448 4627 36	l	4486864870 68	7,069 40,711 388,310 358,310 358,310 356,331 356,331 356,332	3 1 4 22 4 3 8 10	7.333 9.125 6.500 6.500 5.625 3.000 4.450
	13 14 15 16	45 53 98 24	15 15 5	39 38 93 19		8	47 86 82	22 48 7	21 40 7	55 53 96 24	55 55 55 95 23	3 6 2 5 1 0 1	50 93 23	3 8 9 0 1 9	30.58 30.08 33.77 39.05	4 6 1 2	5.0 0 0 4.4 1.6
535	122 445 678 99111	77 415 445 837 833 653 141	79532 1	702 88 41 35 82 96 53 14		2	75909 73909 7393 7393 8599 134	46 14 44 4 5	4 4 1 3 5 1	7134 7434 9447 89633 141	77 41 89 39 37 83 90 537	5 4 2 1 1 9 7 4 3 2	83 93 61 53	70 33 88 33 81 92 63 128	2 8.27 2 9.79 2 7.98 2 81.47 2 16.86 4 1.85 4 3.00 3 6.42	3 5 1 1	6,466 5,300
	1 2 1 3 1 4	114 124 145	2	112 122 140	12	1 3	111 123 132	3 3	23	112 122 142	112 121 135	4 5 4		111 121 133	3 5.4 8 3 7.2 6 3 7.5 0		

Table 3.—CHARACTERISTICS OF HOUSING FOR CENSUS TRACTS, BY BLOCKS: 1950—Con.

			l dwelling	units by oc			All dy	velling ur ndition a ing facili	nits nd	-	upied dwel			Contrac	ot monthly	Valuet of o	ne-dwelling- tructures
Census tract	Blook	Total	Owner occupied	Renter occupied	Vacant non- seasonal not dilap., for rent or sale	Other vacant and non- resident	Number reporting	No private bath or dilap.	No running water or dilap.	Total	Persons room Number reporting		Occupied by non- white	Number reporting	Average monthly rent (dollars)	Number reporting	Average value (dollars)
5 3 6	1234567890	487 1090 554 1034 1134 11	7663554532	40 811 106 49 658 29 48 107		1 21 12	457 1009 500 1001 48 104	9393935103 1935103 423	529563300 129563300 129563300 129563300 129563300	4777 14779 57024 10359	457 1029 5494 5692 1023 48	5 11 8 7 10 4 11 3 10 10	457 4804 5602 1035 1035 10	559258366661 37 346926661 10	30.31 27.59 28.77 33.41 28.54 23.17 28.77	1 3 1 5 3 3 4 1	4.500 5.000 4.700 3.900
	11 12	9 0 4 9	2 3	8 8 4 2		4	87 47	80 36	78 35	90 45	89 44	8	8 6 4 4	87 41	26.39 32.29	1	
537	12345678910	61 137 136 68 100 140 74 47 80	19 312 8 4 25 119 111	42 106 114 60 115 23 54 35 69		2 1 1	552 1322 607 1388 72466	16180 680 4833356	13 36 56 14 28 6	61 137 136 68 10 140 38 73 46 80	60 136 136 107 338 72 46 79	18 13 8 5 14 37 36	114 59 10 136 33 67	38 104 109 596 1123 534 69	40.36 27.92 27.71 316.82 34.93 288.41 288.47	7 10 8 1 3 7 5 10 6 5	6.07 ± 5.93 0 4.90 0 5.64 8 5.30 0 4.06 0 5.88 3 6.20 0
	1123 113 1145 117	33 100 67 113 41 99 41	8 10 5 6 7 5 2	25 89 607 107 390 38	1 2	4 1	30 92 43 111 499 39	1 8 2 3 3 4 9 4 3 6	1 81 23 33 94 34	33 99 65 113 41 95 40	32 99 64 112 41 95 39	1 5 7 1 5 6 1 1 5	98 65 113 39	25 85 506 300 37	30.40 88.25 87.94 30.11 31.40 88.32 33.67	1 3 1	6,000 5,600 6,666
538	1234567890	191 61847 737 63384 9	30 55 15 87 111 2	13 525222 525222	2 2 1 1	1 1	9073782548 736333	24 24 23 23 13 13 15 3	15 2 9 10 16 5 21 11	1998 7177 6718 848	128 17771548	11 25 85 74 1	40	16033 2805 2073 24	3 8.8 7 3 0.7 2 2 3 3 3 3 3 1 .6 0 3 9 .6 2 3 1 .8 0 4 4 .6 6 2 7 .4 3 0	7	4.666 4.666 5.428 5.125 4.833 6.071
	1234567890	6183418891	1.9 1.9 1.2 1.0 1.0 4 8 8	4 9 3 1 4 5 1 8 1 3 4 5 2 2 4 8 4 8 4	1	1	6119332122990 6154335185	26 10 15 12 22 7 34 19	23622 2212 20534 16	65128 6334115 5129 51	6411613400 641163400 641163400 6411633400 6411633400 6411633400	111 22 23 10 10 10 10 10 10 10 10 10 10 10 10 10	7 55 3 33 2 20 3 28 7 47	457 400 223 489 400	3 4 5 5 4 7 3 2 8 5 8 7 8 2 9 9 5 3 5 1 5 5 7 7 2 2 9 9 5 3 5 5 7 7 2 2 9 9 5 3 5 5 7 7 2 2 9 9 5 5 5 7 7 2 2 9 9 5 5 5 7 7 2 2 9 9 5 5 5 7 7 2 2 9 9 5 5 5 7 7 2 2 9 9 5 5 5 7 7 2 2 9 9 5 5 5 7 7 2 2 9 9 9 9 9 9 9 9 9 9 9 9 9 9 9 9	25 3 4 15 3	5,300 5,700 4,666 4,500 10,000 3,433 5,250
	1234567890	1773274535 5574535	3 1 7 6 13 4 3	850449 449 5344 128 448	3	1	1752903452 1352	6 21 17 13 15 5 18	66 99 14 5 15	11 77 470 552 57 415 425	11 76 460 51 55 4 15 40 55		6 7 7 4 5 5 5 5 5 5 7 4 1 4 4 1 4 1 5 3	5 37 43 37 51 3 12 41	39.33	1 2 1 7 2 3 3	3.533
539	1 2 3 4 5 5 6 7 8 9 9 1 0	76015 8015 878 789 111	26154015045 14015045 15045	5 7 4 9	1		696 551 350 71 809 109	251 100 101 128 25 15	3 2 2 4 2 5 6	58 21 35 81 70 82 79	69 82 77 10	1	155345661131586615515	33 14 21 60 47 55 47	2 8.8 1 2 7.8 5 2 8.2 6 3 0.4 1 2 7.1 0 2 6.8 9 3 7.0 0	8 2 2 3 9 1 3 3 5 6 4 4 1 5 5 5 1 5 5 6 1	6.37 8 4.26 6 4.68 7 4.50 0
	112 13 14 15 17 18 20 21	107735455135595 55135595	16 24 25 22 26 31 28 31 28 32 32 32 32 32 32 32 32 32 32 32 32 32	2 3 8 3 5 5 6 5 7 8 8 8 8 8 8 8 8 8 8 8 8 8 8 8 8 8 8		3	5 5 6 0 9 3 5 4	18 24 26 9 31 28 30	19 6 3 22	677355 555 695 65	66684118565		8 4 5 9 6 4 5 8 6 1 1 S	3 8 3 8 8 8 8 8 8 8 8 8 8 8 8 8 8 8 8 8	27.1. 32.0. 30.5. 29.9. 30.9. 29.9. 27.6. 26.4. 32.8.	5 8 6 1 1 1 1 1 1 1 1 1	3.75 4,00 4,96 5.16 5.13 6,05 5.33 4,88 3,80

Table 3.—CHARACTERISTICS OF HOUSING FOR CENSUS TRACTS, BY BLOCKS: 1950—Con.

		A	ll dwelling an	units by oo	ccupancy		by co	velling u ndition s ing facili	ınd	Occ	upled dwe	lling un	its		ct monthly rent ¹		ne-dwelling - tructures
Census tract	Block	Total	Owner occupied	Renter occupied	Vacant non- seasonal not dilap., for rent or sale	Other vacant and non- resident	Number reporting	No private bath or dilap.	No running water or dilap,	Total	Persons room Number reporting		Occupied by non- white	Number reporting	Average monthly rent (dollars)	Number reporting	Average value (dollars)
539	23 24 25	3 8 4 8 6 3	14 20 17	23 28 46		1.	38 46 63	6 10 31	1 22	37 48 63	37 48 63	3 5 6	31 43 49	21 27 44	2823 3237 29.79	7 9 7	5.757 6.111 3.200
540	12 34 56 78 99	355242857507 327327 326	116093225 2211123	199 329 488 182 193	3 3 1	1	324 427 7107 224 326	525 1196346	5 26 33	325 25 25 25 25 25 25 25 25 25 25 25 25 2	3232 488 560 221 23 23 26	111222		1 7 2 8 8 8 7 2 1 1 9 3 1 1 9 3 1 1 9 3 1 1 1 9 3 1 1 1 1	31.78 310.115 28.78 28.47 28.29.83 42.83 43.47 31.15	36 63285333	6.833 5.583 5.583 6.500 5.206 6.000 6.333
	112 115 116 117 118 119 201	352 643355 1355 47	101 177 198 5 182 13	2509340683 111683	1 2	1 1 1	351 6463 432 1354 445	75 75 73 33 19 152	3 5 4 7	351 442 335 154 546	35 60 45 41 32 15 34 50 46	1 3 1 2 2 1 5	3	599079579	27.88 37.89 38.93 28.86 31.53 30.76 27.14 35	7 2 3 9 2 0 6 2 3	6.642 7.500 6.111 5.300 3.666
541	1 2 3 4 5 6 7 8 9	7625 3536631 77465 45	275326137 128237 1199	4 0 2 1 1 0 2 2 1 4 0 2 4 5 5 1 7 5	2 1	6 3 1	720 331 613 677 7363	32429 12907 33535	1 1 16 15 10 7 6	75553653836668364	653536383 6658364	4 6 4 2 1 4 4 9 1 8	12 10 2 6	4412 4412 13993 4564	3467640688 86756697711 886756697711 8888888888888888888888888888888888	10 23 10 6 11 9 214	6,200 4,500 4,300 4,950 4,972 6,444 4,092 4,648
	11 12 13 14 15 16	79 94 85 69 50	25 22 23 23 24	52 71 60 44 25 37	2	1 2 1 2	78 91 82 69 49 59	3 0 3 0 3 4 3 8 2 7 3 3	3 7 2 17 25	77 92 87 50 61	77 92 82 67 50 61	2 7 2 4 2 8		51 70 59 43 24 37	28.84 32.90 27.03 22.65 38.70 30.67	3 3 2 4 10 7	4,400 5,833 5,750 4,150 4,400
5 4 2	23671234557 89123 1111111 111223	12111405 51114455 5644 555 5152 77	17 2941113 175597	141201531 30789 5214474 4 31552		1 2 1	000114162533 5 95086	45772887821 1287821 14699	31776667010 101048869	8111495644 058776 5118776	5409334623344625544 554455546	1 5 3 1 8 8 1 0 4 1 5 6 7 2 4 6 6 7	1803775533 554 3 3 585	94114340430 42114374430 4315569	775364 775364 88773148 887731367 8873337 88873343 88873343 88873343 88873343 88873343 88873343 88873343	45 5 3 6 4 848	4,350 4,400 4,800 7,000 5,583 5,950 5,687 5,500 4,312
543	1234567890 1234	34 76 111 143 101 84 123 49 69 125 177 72	85647911 1117911 10 0260	5159451547 55551 2692969745 0145		1 1 2 2	0342929956 149817466 11146 11460	110970246001 1996	6477541139681077934	376 1113 1014 1014 1214 1214 1214 1214 1217 1217 1217 12	16530 1081 1082 1827 16 2176 12161	68 10 11 15 9 11 15 20 23 10	7587 1087 1082 1882 1883 64 12 32 365	4929826327 1561 2592868745 0135	3554181 3554181 3654181 3654181 3654181 3654181 36401	1666535513344 2855	8.500 9.453 7.453 4.833 4.640 6.536 6.750 9.000
	15 16 17 18 19 20 21	78 68 39 106 61 34 36 13	19 8 18 17 16	57 53 31 88 41 18 23		3	729 534 54 54 53 30 13	23435115	202222	7629 1053 1534 363	752 638 1057 33 34 13	99 66 3	75 60 34 103 55 28	563 577 79 40 16	37,98 38,01 36,48 361,35 40,65 35,37 36,09 421,0	1 4 6 3 10 6	1 0.875 9.833 3.666 4.000
544	1	8 4	13	7 0		1	83	4	3	8 3	83	ε	8.8	69	40.79	6	8,083

Table 3.-CHARACTERISTICS OF HOUSING FOR CENSUS TRACTS, BY BLOCKS: 1950-Con.

	I .	-		units by o		S OF	All dy	velling u	nita	· · · · · · · · · · · · · · · · · · ·					1950 — Co		ne-dwelling-
			An	d tenure	1	1		ndition a ing facili		Occ	upied dwel		1.8		ent ¹	unit st	ructures
Census tract	Block	Total	Owner occupied	Renter occupied	Vacant non- seasonal not dilap., for rent or sale	Other vacant and non- resident	Number reporting	No private bath or dilap.	No running water or dilap.	Total	Number reporting		Occupied by non- white	Number reporting	Average monthly rent (dollars)	Number reporting	Average value (dollars)
544	23 46 78 9	1788 1881 1886 590 885	6 13 4 9 11 17 6 9	171 775 1779 55 41 733	1	2 1 3	178 608 168 775 588 78	35 183 89 17 16	76 2 8 1	1 7 7 8 8 1 8 1 7 8 6 6 5 8 7 9 8 2	174 877 1700 657 75	159555	177 878 1785 558 753	167519 167519 16553665	4 5.9 0 4 0.8 0 4 2.4 7 4 7.7 6 4 5.4 4 4 5.3 3	1 1 3	7.875
	11 12 13 14 15 16	43 80 72 67 45	12 90 29	39 78 63 57 44 35	,	1.	40 78 72 65 45 44	13 15 11 21	13 8 10	40 80 72 67 46 44	37 79 72 67. 46	15 4855	39 80 70 64 44	36 75 65 43 35	3 2.27 4 0.21 4 1.1 1 3 9.60 4 5.06 4 4.76	3 2 1 3 0	5.666 6.233
	17 18 19 20	61 63 49 131	295973	56 54 42 128			60 61 48 119	11 5 3 21	8 2 3	61 63 49 131	59 56 49 128	5 3 16	61 63 47 127	52 50 41 124	4 6.8 6 3 9.1 0 4 6.2 9 4 4.1 4	2 1 7 3	10885
5 4 5	1234567891	100 164 229 98 131 60 77 112 75	4 14 3 3 1 6 9 2	96 142 225 97 128 58 103 46	2 1	6 1 1	99736 12236 1308 1066 1066	2 9 2 1 2 3 2 4 1 2 3	151	100 156 228 97 131 597 1126 56	99 117 222 97 129 106 106 54	11 7 11 6 3 6 4 3	96 153 115 131 131 59 75 20 133	90 117 211 90 118 53 69 91 43	4 4.5 0 4 7.9 3 5 1.4 4 5 0.1 6 4 8.4 0 4 0.2 1 4 9.3 4 1 1 4.4 3 5 7.5 0	1 1 1 2 2 2 2	17.333
	1117801245	724 1371 333 252 856 2569	53 43 33 15 28 1	6600 1365 1377 2377 2415	1 7 53	1 2 3	668343356387 263336387 2653348567 265367	5 3 8 6 4 1 1 2 1 7 8 7 8	8 64 11 25 15	713 1349 332 343 855 116	677 1314 332 341 241 251	8 8 5 4 8 8 5 8 8 2 3 3 2 3 3 2 3 3 3 3 3 3 3 3 3 3 3	237 82 238	65519 12511 22766 22765 16	4 9.3 4 5 0.1 8 4 9.7 4 3 5.7 4 4 0.8 8 6 0.1 8 6 0.8 1 9 9	2 2 1 1 2 1 2 1	
5 4 6	1 2 3 4 5 6 7 1 1 1	50 1018 1354 244 1148 92	71281635 10	9134 7712 9134 11781	1	1 1 1	9135 83480 9179	51 114 223 47 166	8 9 4 5 1 5 2 2 3	58764834791	9176483 917648 91768	5 24 28 5 10	31 2 21	5632575036 81334 11036	3200 5772 4 523 3 684 4 573 3 757 2 900 3 088 4 536 4 536	1 12 22 5	8.400
	156 117 189 201	34 25 145 36 65 300 122	1 2 15 13 7 9	31 230 330 388 291 117	3	3 1	30 21 134 36 58 294 120	15 3 61 8 1 9	4 45 6 1	32 24 145 36 65 300 119	30 21 138 35 65 290 117	3 17 1 1 31 13	139 34 65 300	20 56 272	4 3.5 0 4 2.0 5 4 1.8 7 5 2.8 5 6.3 2 5 0.3 3 4 8.3 9	10 4	8.333 8.100 7.075
5 4 7	4 5 6 7	22 7 1	3 3	1 9 5			2 2 7	10 4	4	9 2 2 7	9 22 7		4 8 7	17	5 2.1 6 4 5.2 3 2 8.2 0	1 1	
	10 11 12 13 16	25 7 32 14 2 5	8 6 4 8	1 6 1 2 8 5		1	6	4 1 2	2 1 2	2 4 7 3 2 1 4 5	14	5 1	6 29 14	2 8 6	3 4.1 0 2 6.6 6	3 2 5	5.800 6.333 6.100
	18 20 21 22 23 24	7 3 2 3 107 26	1 10 5	7 2 1 97 21		2	5 3 8 8 8 8 6	1	1	7 3 1 107 26	102	26	1	1 1 94	4 1,3 0		
548	13456789	3 4 5 5 6 1 2 5 1 2 5 1 4 3 8 8 3 6	36 11 76 16 48 33 9	5 34 17 94		2 1 1 1	5 5 1 2 4 8 2 5		4119222	3 5 12 0 5 2 4 8 5 1 8 3 5	53 120 50 25 142 88	2	3 20	41 5 29 17 88	3 8.8 k 3 6.6 0 3 5.0 3 3 4.0 5 3 2.7 6 3 4.7 4	3 6 5 5 6 2	6.333 4.916 6.860

Table 3.—CHARACTERISTICS OF HOUSING FOR CENSUS TRACTS, BY BLOCKS: 1950—Con.

			l dwelling			. OI	All dy	velling un	nits nd		upled dwel			Contra	et monthly		ne-dwelling- ructures
Censu. tract	Block	Total	Owner occupied	Renter occupied	Vacant non- seasonal not dilap., for rent or sale	Other vacant and non- resident	Number reporting	No private bath or dilap.	No running water or dilap.	Total	Persons room Number reporting		Occupied by non- white	Number reporting	Average monthly rent (dollars)	Number reporting	Average value (dollars)
548	11234567890 111122 11234567890 1122	4945508 1095588 7904 38	2241042261996 432222214	25468821996 58431996 3	15 22 1	1	493 1033 19447 458 788 788 788 788	201222 2322 1313 268 10	88 10 10 14 12 2	474 1040 5582 7882 737	411 1020 556 558 787 73	ଅଟର ଓ ଅଷ୍ଟ	1244 583 48	4218528902 n	265144 660.8144 277.849 2675.826 2675.8364 2675.836 2858.1364	14 15 10 7 47 55 37	3.621 6.733 5.430 4.300 3.750 5.614 6.400 7.000 4.071
549	1235678901 23115	55881 1050 693 28840 177 80 77956	5254376592 8035 123122 2 3 2322	4665468466 26559 45821 5 54559	1 1 1 2	2 1 2	5851055987559 10565987559 87796	148 135 180 180 186 337 68 337 68	1 4 8 7 1 1 2 1 1 2 1 1 2 1 2 3	554 8000 677 828 399 158 806 778 54	554 944 949 677 828 339 158 806 784	1.4 55 22 24 6 25 54 66	29 49 12 17 20 42 193	50054441564 0451 50054581 5 5455	274.459 274.490 274.49	111 14 52 1878 80 1058	4750 5666 3936 5500 4100 2711 3714 3687 6400 5300 3937
550	12345678910	233150448011 20113448011	10 8 14 17 12 16 21 17	1511032 2322 16214		1	2311504477051	3 5 3 4 7 7	1 2 7	231140 231140 4201 551	2331 231 330 428 551	1.	1	15117 1171 2100 6012	35.763 35.799 36.0893 36.073 40.034 86.5	36 564394	6.66 7.75 6.3000 5.905 5.438 5.76 5.76
	1234567890	496 556 473 4473 406 45	11 165 172 165 172 164 162 14	36011822245 32244 31	1	3 3	9565739963 4444334	1 4 1 2 6 2 3 3 4 7	11	477 366 45 444 409 406 45	455654409011 4354409011	1 2		31707235 2235 2148	30.64 37.70 84.50 34.70 27.31 40.40 32.90 32.37 29.75	25 8 4 12 8 73 4	5,700 6,687 7,000 6,916 7,662 5,500 7,666 6,125
	12234567890 2234222330	71 35 38 21 39 50 30 877 39	16 10 20 18 129 25	45 16 22 11 19 31 55 90	23 1	1 2 1	86 67	10 4 2 5 2 2 4 3 3 10 6	7 1 6 1 1	71 35 381 319 498 84 64 37	38 21 38 48 28 84 63	1 1	1	40 132 10 19 88 16 54 31	2917 3046 3200 40.70 37.31 2628 4556 27.79 33.82 34.47	5763662739	6.300 6.142 7.5000 5.000 5.416 6.571 7.000 4.388
	32 33 34 35 36 37 38 39 40	5 1 5 4 4 4 4 3 9 3 7 1 3 4 0 3 9	18 16 22 25 27 11	4 2 2 3 2 4		1 3	43 88 70	8	3 1 1 2 2	69	5 4 4 2 4 2 9 1 6 8 3 4	2	e 2	3660 3660 3604 33346	8 9.4 0 3 4.5 8 8 8.9 6 8 5.8 5 3 0 3.8 3 3 5.3 4 2 8 6.0	7 7 4 7	5.9166 6.666 3.071 6.3348 7.250 7.400
551	1 23 3 4 5 6 7 8 9	1 4 4 3 9 1 4 2 3 2 1 2 3 1 5 2	19 16 11 20 14 10 24	101 126 28 121 18 94	2	1	1.44 37 142 32 32 118	17 11 62 12 13 85 22	2 2 3 3 1 4	1 2 0 1 4 2 3 9 1 4 1 3 2 1 1 8	108 141 37 141 32 32 31 17	2	5 49 1 23 3 23	85 120 27 118 18 22 91	4 4.7 8 4 4.4 4 4 4.7 7 4 6.3 6 4 3.8 7	5 3 2 5 6 7	7,055 10,500 12,166 8,000 11,100 10,833 12,285
	11 12 13 14 15	97 39 25 68	3 0 8 8 8 17	65	8	1	94	5 0 1 4 2 6	4	9 5	9 2 3 3 5 3 5 7 8 6 5 7 8 6 5 7	1	1 21	26 13 49 3 20	67.53 46.84 47.24 41.45	8 2 1 6 2 2	

Table 3.—CHARACTERISTICS OF HOUSING FOR CENSUS TRACTS, BY BLOCKS: 1950—Con.

Census				units by oc	cupancy		All dy	velling ur ndition a	nits	Occ	upied dwel	ling oni	ts		t monthly	Value of or	e-dwelling-
	- 1			d tenure	Vacant	· [ing facili		Occ	Persons		v	r	ent ⁱ	unit st	ructures
tract	Block	Total	Owner occupied	Renter occupied	non- seasonal not dilap., for rent or sale	Other vacant and non- resident	Number reporting	No private bath or dilap.	No running water or dilap.	Total	Number reporting		Occupied by non- white	Number reporting	Average monthly rent (dollars)	Number reporting	Average value (dollars)
					·							,					
551	17 18 19 20 21	113 53 63 77 56	17 12 9 12 3	9 3 4 0 5 0 6 4 5 3	1 3 1	2 1	102 46 62 77 54	18 20 35 48 11	8000	110 52 59 76 56	108 51 58 74 55	5 4 6 11 3	9 4 3 9 3 7 2 1	85 37 50 59 51	4618 41.51 40.58 52.23 57.82	5 2 1 3	10200 9666
552	1234567890	9267559082 316512335	4511110 211110 1121 1121 111	5756346611 241	1	1	87682 1552 1489 5489 359	17	1	926 3167 4480 1233 352	88692247755 15512254	2 1	9941848088 212412328	55 48 31 4 14 19 39	47.60 51.00 43.54 41.59 49.07 47.75 55.84	2573666892 192	12.600 16.285 14.666 10.968 11.916 10.000 12.583 9.555
	1123 14567 1151 1150 1150 1150 1150 1150 1150 115	31 20 34 88 109 141 69 128 55	193090 1290 121156 7	1 0 6 4 9 9 8 3 5 5 9 8 3 5 5 3 9 0	1	1 1 1	2 9 183 855 1053 645 1218 48	1 321 131 231 119 6	23 1	29 1348 108 1409 169 185 27	298466 13662785554 1365554 27	4 4 1 4 1 3	27 183 880 289 1663 13	8536081424 9 85914 12 1	50687017 50687017 50687017 507909 5079050 490979 5037 5037 5037 5037	106 8 2 2 3 3 7 9 6 4	1 2 1 2 5 9 2 5 0 7 5 0 0 8 8 7 5 9 8 3 3 9 0 0 0 7 1 4 2 7 4 4 4 6 0 0 0 1 0 2 5 0
553	123456789910	14 16 93 69 51 66 64 115	112151346671 11211131313131313131313131313131313131	1357 1357 280 305 478	1 2 5	1 2 1	136 888 264 47 609 107	13 20 22 19 19	13 32 31	1163 9308 5514662 109	115988873526 6475526	1 3 2 12 5	43 63 60 54	1926686512481	55.50 41.57 44.57 44.59 45.56 47.76	111 231121	10750 108001 85600 8900 9206 8906 65339
	1234567890	733 643 417 554 60 561	44532620882 4433214222	32772790441.3 2963	1 1 2 4	2 1 2	698 684 634 10553 5566 86	3 5 3 2 6 3 1 30	1 3	733 631 1166 557 558 85	782106406 11552555555555555	1 1 4 9 1 2 1 6	62 60 351 69 556 556	352 5412852	4 5.2 2 4 3.6 9 4 4.0 7 7 4 6.4 8 4 0.4 6 4 2.9 6 4 5.5 3	88881 81111 81111	8.137 8.127 8.327 8.956 9.056 11.55 9.117 13.218 19.618
	1234567890 222223	1141 248 4439 1887	28 99 165 17 15 7 26 19	23542628555 22628555		1 1 2 1 3	211112698 24398 24398 2283	1 8 21 10 32 10	1 8 3 2 12	4 11 14 20 47 43 37 125 81 84	2111953 111953 44363 18313	2 2 5 7 4 3	43 19 81 76	23 195 251 1051 153	47.56 44.31 47.20 44.71 56.40 46.76 42.96	11	32857 21800 17535 15200 12818 19666 9666 9954 7125
	323 333 336 336 339 40	9991 1388 1068 768 56	434 218 1134 338 227 28	555 1013 772 286 51 496 48	1	2 1	94 1284 179 102 62 80 73 53	7 6 6 4 1 1	1,	98 129 131 866 1066 80 76 85	94 127 128 1065 79 74 55	5 2 5 1 3 2 7	126 88 39 104 63 80 72	539 1068 696 251 467	4 3.4 5.5 1 3 4 9.5 1 3 4 9.5 1 3 4 9.5 2 2 4 6 4 0 5 9 1 6 5 1 9 7 5 1 9 7	1376 111 211 210 210	8.844 9.461 9.428 11.666 7.818 6.757 8.461 11.670
	42	247	21	886			828	3		247	245	3	243	219	5 6.3 9	1,9	12.315
554	2345678901	21414596768 145553	6776 13695 2311	1 7 4 8 5 8 3 1 7 2 3 3 5 2		1	0213595645 2121 14553	22 1 5 4 4 4 3	12154313	21 121 14 15 19 46 57 53	1946 57 5637		1 1 1 1 3 4 5 1 8 4 7 5 0 1 4 7 5 0	7 14 8 5 17 23 31 35	3 3.5 3 4 9.1 0 2 8.5 0 2 9.4 0 4 1.4 6 3 6 6 0 3 4 5 4	2 2 3 4 1 2 0 9 1 0	4,625 6,750 7,366 8,100 6,800
	1 2 1 3	1 4 3 6	14	8 8			14 31	2	8	1 4 3 6	1 4 3 6		3 3 0	\$ 2 8	3 3.0 0 3 3.6 3		5.50 C

DETROIT, MICH.

Table 3.-CHARACTERISTICS OF HOUSING FOR CENSUS TRACTS, BY BLOCKS: 1950-Con.

		ADIC 5	ll dwelling				All d	welling us andition a sing facili	nits ind		cupied dwe			Contra	ict monthly	Value of c	one-dwelling- tructures
Census tract	Block	Total	Owner occupied	Renter occupied	Vacant non- seasonal not dilap., for rent or sale	Other vacant and non- resident	Number reporting	No private bath or dilap.	No running water or dilap.	Total	Persons roor Number reporting		Occupied by non- white	Number reporting	Average monthly rent (dollars)	Number reporting	Average value (dollars)
554	14 16	3 3 3 4	8 19	25 15			28	1 9	9	33 34	32 34	1 2	20 32	23 15	3 8.6 0 3 0.6 6	2 1 4	7.000
555	2345678911	7 9 9 5 3 5 5 6 6 6 5 6 6 6 5 6 6 6 6 6 6 6 6	315188 1123 12402 422	3658 34267 4234 5342		3 6 2 1 2	71 477 5536 555 6554 946	52 3 5 5 7 1 4	32 23 9	74333 156426 15694	71 423 533 164 553 90 46	5 4 9 3 1 5 3 6 10 3	6772355665 165528 185683	248806903 123553	4 3.1.0 0 3 4.0 1 3 5.4.7 1 5 9 4.7.6 6 3 5 6.0.3 4 6 6.3 5 6 6.3	13 8 4 1 14 18 18 17	6.115 5.500 6.000 5.785 7.312 5.988
556	1 2 3 4 5 6 7 8 9	633 591 1790 795 999 917	2747735589 235589	369 3266 1366 1409 534 667	1	1 1 1 1 1	62 554 118 170 683 990 86	10 11 4 9 16 18	4 4 1 1 3 5	33999994906 551769698 11	555575 55775929975 69775	2125 1967 106	611 5518 1177 6868 885	3 8 5 2 6 0 9 5 8 4 5 5 5 6 4	33.0.0 3.0.0 4.25.5.0.0 4.25.5.0.0 4.55.0.0 4.55.0.0 3.46.4.1 3.46.4.1 3.46.4.1	136 132 132 16 180 120 140	5 4 4 2 7 4 3 8 6 5 2 5 7 2 7 0 0 6 0 7 5 0 5 6 5 7 5 0
	11 12 13 14 15 16	43 55 48 53 16 48	18 25 19 16 3	31 27 29 37 13 25		3	42 53 48 49 15 47	6 1 1 9 1	1 1 1 5	432 548 5168 48	3 8 4 8 5 2 1 5 4 6	552212	4 2 5 2 4 7 4 8 3 4 4	28524 28524	39.67 36.57 45.17 33.97 38.41 36.18	8 12 10 2 1 16	7,250 7,250 4,970 7,187
557	1234567890	560 1007 1407 423 431 431 349	3227 444651130 2222	247 5506 1063 268 268 266		1	596777 1778 1075	262676 220 2010	2 6 6	59970 14772 143096	597 1377 411 344 34	211 321 34	5970712686 14744233	ᲓᲠᲓ Მ ᲠᲓ Ნ Დ Მ Რ Დ Ნ	5 3 3 3 6 4 7 3 0 4 5 5 3 3 6 4 7 3 5 4 4 5 6 7 7 7 5 0 4 4 5 5 4 7 7 6 3 7 4 5 5 4 5 5 6 7 6 7 6 7 6 7 6 7 6 7 6 7 6 7 6 7	22190982 110982 1172	8.386 7.238 8.168 8.9003 8.625 6.687 17.208
	112345567890	30 822 74 35 59 40 24 26	194 331 28 128 172 87 155	10 48 945 11 37 32 17 11		1	28 787 7173 7345 539 265 15	553 54 9 22 1 1 1 1	6 33 2 6 13 8	29223 127359 42467 267	270 1172 7358 402 226 15	1 2 4 6 2 6 7 3 1	26016382256 126382256	97947504 4847533 1111	5549556771 540,23,8,6,5,2,8,6,5,2,8,6,5,2,8,6,5,2,8,6,5,2,8,6,5,2,8,6,5,2,8,6,5,4,6,6,6,6,6,6,6,6,6,6,6,6,6,6,6,6,6	12367472212	8.535 8.108 8.718 10.117 7.375 8.514
	21	63	19	44			61	5		63	61	10	5 2	41	47.60	10	7.150
558	123456789	160 865 54 665 88	8937122641	1 5 7 2 7 2 2 4 0 9 0 5 5 5 5 5 6 6 6 7 2 7 2 7 2 7 2 7 2 7 5 7 5 7 5 7 6 7 7 7 7 7 7 7 7 7 7 7 7		1	15865 5658 5658	107 18 79 22 43	107 17 7 29	16655 6653 6653 1	1 5 8 5 5 5 5 5 5 5 6 6 5 5 8 1 8 1 8 1 8 1 8 1 8 1 8 1 8 1 8 1	1992213206	157 655 543 644 611 78	14670327090	313,307 144,57 3254,357 3354,35 3354,308	2 10 14 9 16 18 18	6.50 6.50 6.50 6.50 6.50
	10 112 113 145 116 1178 1190	51 112 45 49 44 75 42 437 95 78	19 5987054876	31 666165798880	1 1	1 1 1	45 1083 448 428 409 691 64	5 30359 42535 235	39 11 4 1 1 3 14 24	50 115935236556 76	4 9 1 0 9 4 4 8 4 3 4 4 2 4 2 2 4 2 2 6 6 8 7 6	133 1 32 770	108 49 49 42 74 38 36 55	3 62215224659	3 2.8 2 3 3.3.9 0 3 3.5.9 0 3 4 5.6.3 2 4 4 6.4.2 3 4 2.9.9 3 4 2.9.9 3 3 7.9 8	9 31922376787	7,444 6,5000 8,50900 7,57661 9,6000 7,976 9,9111 9,928
	21 22 23 24 25	32 24 19 50 32	7 5 6 19 14	25 19 13 31 18			25 24 18 45 29	8 21 11 23 12	7 21 11 23 12	324 29 532	30 24 18 50 28	22272	27	23 19 12 30 16	36.56 33.21 38.00 33.20 41.31	4 4 8 7	9.000 5.125 6.125 5.614
559	4 5	11 65	2 17	9 4 8			1162	7 7	7	11 65	11 63	1 1 4	6 2 9	9 4 5	2 8.7 7 3 8.9 5	10	4.650

Table 3.—CHARACTERISTICS OF HOUSING FOR CENSUS TRACTS, BY BLOCKS: 1950—Con.

			l dwelling				All dv	velling ur ndition a ing facili	nits nd		upied dwel				et monthly	Value [‡] of o	no-dwelling-
Census tract	Block	Total	Owner occupied	Renter occupied	Vacant non- seasonal not dilap., for rent or sale	Other vacant and non-resident	Number	No private bath or dilap.	No running water or dilap.	Total	Persons room Number reporting		Occupied by non- white	Number reporting	Average monthly rent (dollars)	Number reporting	Average value (dollars)
559	57 89 10 112 112 114 18	22 19 46 34 29 46 91 57	97567429 1 224 1 9	121 131 227 133 133 133 18		1 1 4	21 1854 439 4667 37	52534 23112 1117 3	52534093 11093 1	19649910757 2143246831	21864 438 410 687 17	8264265851	19 19 45 34 29 41 57 34 1	11177156688	1.99.8.9.2 1.99.8.9.2 1.89.8.2.0 1.89.8.2.0 1.89.8.0 1.89.7 1.89.8 1.89.8 1.89.8 1.89.8 1.89.8 1.90.8 1.90.8 1.90.8 1.90.8 1.90.	451 144 190 231 12	54890 54890 54890 54890 548675 55019 55019
	21 26 27 28 29 30	15 14 17 175 105 150	2 7 6 72 35 48	13 7 10 98 70 101	1 1	4	15 14 16 172 104 148	7 3 60 23 13	3 2 2 27 19 10	15 14 16 170 105 149	15 14 16 168 104 146	13 5 14	6 3 69 35	12 7 11 96 64 99	4 4.5 0 2 3.8 5 3 6.8 1 3 1.0 8 3 6.6 0 3 9.8 8	1 3 23 18 24	3.833 5.100 4.750 6.279
560	1 2 3 4 5 6 7 8 1 1	1 0 6 8 5 9 5 9 4 2 5 5 2 1	6613510 12510 23111	3968 111322 1429 39	1 1 1 1 1	2	1095922254521 621	6 5 2 4 10 3 4 3	1 1 9 1 4	1 0 9 7 5 6 4 8 8 5 1 0 6 8 0	10575 26432435 4510	2 1 1	s	37 852 123 131 18 310	3627 37.76 34.53 30.57 33.00 234.93 34.10	48 51 82 16 13 23 8	6.016 5.913 5.562 5.958 5.625 5.546 6.695 5.437
	2756789012	285222115	14643	22 1 17	1	1	28 4 5 2 7 5	7 3	11	22 48 5 40	22 48 5 39	7	26	8 22 1 15	29.37 28.04 32.60	9 17 3 13	5.388 5.352 6.000 6.461
	2346271	62 9 5 8 31 10	15 6 3223	47 3 4 5 19 7	1		56 8 5 7 27 9	3 4 5 6 17	31 5 16	62 9 4 8 31 10	61 9 4 8 31 10	5	9	45 3 5 17 7	3 0.3 7 1 8.6 6 3 2.4 0 2 0.4 0 2 8.5 8 3 2.5 7	2 3 5 3	4.2 2 0 5.4 0 0 3.3 0 0 3.8 3 3
561	1 23 4 5 6 7 8 9 10	8 8 7 7 3 4 0 1 3 5 6 5 9 4 1 4 3 4	7 12345632	1415 115 188 797 10	1.	3	8777389035569 4134	15 5 5 1 5	5 4 1	8 77 4 9 1 3 5 6 5 9 1 4 4 3 4	86771734 380569 414	1 1 2 2 2 2 2 2 2 2 2 2 2 2 2 2 2 2 2 2		121596878660	2 9.8 3 3 1.4 0 3 0.2 2 3 7.6 6 4 3.0 0 3 2.2 8 3 6.5 6 3 9.8 0	10 16 28 38 48 53	4,991 4,500 4,643 6,410 5,315 5,577 6,551 6,110
ı	1123 145 115 1167 1190	49244800848 990848	270155 23355 26511 4678	17918829967		11	449 4467 4467 9548 8698 8	5 7 6 9 2 2 2	1 1	4922 437008 489078 89078 8	433 423 39 87 89 70 974 8			15 10 18 21 17 29 37	3 2.2 0 3 6.2 5 2 8.6 0 3 7 5.5 8 2 7 3.6 4 3 5 3.7 1 3 1 7 1	21 22 15 55 18 37	5.705 6.009 6.159 6.250 5.650 5.921 6.527 6.3750
562	12 3 4 5 6 7 8 9 10	11529879789 33779789	152243 1033 1031 15	1 955 194 294 4373		1	19 15 39 36 78 37 437	° 3 8	38	19 15 31 39 38 79 397 438	15 13 31 39 36 7 387 436	1	3 5 5	9 55 1 2 2 3 4 5 4 5	3 5.1 1 4 0.2 0 3 2.0 0 3 0.5 0 3 0.6 5 4 1.1 9	34 27 6 10 12	6.085 6.377 5.316 6.520
	11 12 13 14 15 16 178 19 20	11154300690	1455396266 314553962666	85 10 9 10 7 3 4 3		1.	112 215 43 50 43 28 349 10	2 6 2 2	2622	1 1 6 2 15 2 4 5 4 5 3 4 6 2 9 3 6 9 1 0	4 4 5 3 4 6 2 9 3 6 2 9		5 2	8 4 70 1 0 8 8 6 3 4 3 4	4 2.8 7 5 0.7 5 4 4.5 0 3 9.6 6 4 8.7 5 3 2.3 3	11 7 30 37 37 34 5 23 5 23	5.728

Table 3.—CHARACTERISTICS OF HOUSING FOR CENSUS TRACTS, BY BLOCKS: 1950—Con.

		ADIC 5	ll dwelling				All d	welling us indition a	nits ınd		cupied dwe			Contra	ot monthly	Value of o	one-dwelling- tructures
Census tract	Block	Total	Owner occupied	Renter occupied	Vacant non- seasonal not dilap., for rent or sale	Other vacant and non-resident	Number reporting	No private bath or dilap.	No running water or dilap,	Total	Persons roor Number reporting		Occupied by non- white	Number reporting	Average monthly rent (dollars)	Number reporting	Average value (dollars)
562	1234567890 2222222222	135 355485 135 355485	112 13445 26706 453	55 13 14 12 10 28 9		1	13576092 35542774	1 1 3 1 9	1 3 1 5	135 60 9 3 5 5 4 8 8 5 5	135 6091684 254	1 2 1	28	537 131 120 128 9	39.60 40.00 36.28 29.00 35.45 33.20 318.28 31.66	7 29 39 4 21 42 40 30	6 2 8 5 7 0 3 7 7 6 7 7 0 0 6 2 1 9 6 7 2 0 6 9 4 0 6 7 9 0
	33333333444 4	26488103311579 1318579 12	253 48 6 141 23	110 110 1214 123 4 149 12		1	25288 100 1318 157 17	3 2 5 2 1 2 1	2 2 4 1	264 588 110 1303 1175 379 12	230 551 123 164 379 12	2 1 11 1	11 7	1180 1281 1233 119 119 12	33.61 412.63 42.648 304.38 358.75 37.53 31.91	25 48 41 6 11 22	6.688 6.712 6.890 8.166 6.409 8.500 7.672
563	12345 67890 10112	3938437 1271 22445 58	251 280 10 205 234 338 429	14 110 4 1397 113		1	33384 3384 718225 445 542	2 1 1		99284 314 7 21835 445 58	39 37 14 7 21 28 43 5 5	1 1 1 1 2		121103 1267 6	31.75 40.09 34.50 30.00 40.00 39.28 38.50	18 19 28 79 227 39	7.436 7.456 7.687 6.428 6.326 6.1814 6.545 7.302
	1111567890 123	424 2288 389 329 323 434	211231238 806	1 4 3 5 5 6 8 1 4 3 4 1 6 8 8	1 1 1	1	122860712 58	1 22 21 12 2	1 1 1	4122889722 484	41428889712 319712 4384	1 1 1		1033457334 1566	003008530 600 003508135 655 673755433 594 43385454 383	2 18822176 879 1231721 188	8.18720991416 6.576399180 1.56 7.693 1.156 7.276 7.276
564	245 1.234567890	231 476633330 21133330 438	17 2921899891	1845523517	1 1 1		443 46665383398	1 1	1	2 37663112308 221133343	2 37 663 H 22 2 9 8 1 1 3 3 2 3 3 3 3 3 3 3 3 3 3 3 3 3 3 3	1	1.	1735423506	3 8 2 8 4 3 6 6 3 7 4 0 3 9 5 0 3 3 3 3 3 5 0 0 3 7 3 0	11 31 8 6 8 6 4 4 4 5 8 2 8 2 8 2 8 2 8 2 8 2 8 2 8 2 8 2 8	1.0.5.4.5 1.0.5.4.5 1.3.7.0.0 9.4.8.5.7 6.4.5.7.5 6.4.3.7.5 6.4.3.7.5 7.0.6
	11234567890	40 42 40 44 69 137 18 2	3105558 335545331 314 3	9 1 1 5 9 2 0 4 4 3	1.	1 1	39 41 40 44 68 19 37 18	132	1 1	40 41, 40 448 19 37 17	39 41 40 44 66 19 37 17	1.		8 9 4 9 1 9 4 3 3	4 0.0 0 3 6.0 0 3 8 5.0 0 3 8 5.7 3 6 9 6 0 5 5	98559498 8	7,927 7,195 7,393 7,586 10,045 8,348 10,291
	2225567 22222 2235 2235 2335 2335	19 14 12 1864 3349 40	18314 1259 1314 1359	1 1 1 1 1 1 2 0 1 7 1 1 2		1 1 4	1114 116118 11899	12	1 2	19 14 14 18 36 33 38 48 36	19 144 1863 338 485	1		1 1 2 11 13 20 15 10	35.63 35.76 37.95 42.80 41.30	18 12 14 8 18 12 3 18	9,255 9,271 9,271 10,818 8,000 8,500 11,500
	33 33 35 35 37	37 44 43 2 1 3	26 33 27	9 9 15	8	2 1	3 6 4 3 4 3	1	1.	3 5 4.2 4 2 3	35 42 42 3	1 1		9 8 1.3	36.00 29.37 38.84 26.66	21 22 14	10857 9,909 11821

Table 3.—CHARACTERISTICS OF HOUSING FOR CENSUS TRACTS, BY BLOCKS: 1950—Con.

		<u> </u>	ll dwelling	units by or		- I A VIII- LAND VIII-	All de	welling undition a	nits ınd		oupled dwe	S-100-100-100		Contra	1950 — Co	Value ¹ of o	ne-dwelling- tructures
Census tract	Block	Total	Owner occupied	Renter occupied	Vacant non- seasonal not dilap., for rent or sale	and non-	Number reporting	No private bath or dilap.	No running water or dilap.	Total	Persons roor Number reporting		Occupied by non- white		Average monthly rent (dollars)	Number reporting	Average value (dollars)
564	38 39 40 41	23 34 30 20	17 26 24 20	6 6 5	2 1		20 34 30 20	1		85890 8588	21 32 29 20	1		4 6 5	4 4.0 0 5 9.1 6 4 2.0 0	10 24 20 20	9.860 9.791 8.840 7.470
5 <i>6</i> 5	1,23 45 66 7 89 17	22919393843 3433 5	1629 289 275 41 1	6712842645		1 1 1	28119393843 433 5	2 1		2909383742 5	219093 33093 83742	1 1		6711284 264 15	4 8.3 3 4 3.7 1 3 5.0 9 5 5.6 6 4 5.7 5 5 0.0 0 4 4.1 3	1266 266 202 3 1 1	7.458 8.676 7.680 8.835 9.033 12.333
	2345678903 222333	9950363853 8546654383	21851503399 443212	7106860553 11053	1 2	1	995055855 85466545855	54117R R	1 32 2	89557363848 8545654383	28 55 55 55 56 56 53 32 31	3		60 10 26 17 13 14 3	4 6 3 6 0 3 7 7 8 4 3 7 7 8 4 3 8 6 6 1 3 3 8 2 1 4 2 2 1 4 2 8 3 3 4 2 8 5 3	1685 230 339 231 247	7.331 6.957 7.510 7.510 6.010 7.490 7.308 5.114
	35 36 37 38 39 40	30 35 65 48 34 17	885588 1	3 6 1 1 5 4	1		30 35 64 48 34 17	3	4	29 35 65 48 34 17	28 34 65 47 34 17	1.		4 6 9 1 5 3	2 4.7 5 3 3.8 3 3 7.6 5 3 3.8 5 2 6.6 0 5 1.6 6	2 2 5 2 5 2 4 2 8 9	7.250 6.400 5.259 6.333 7.196 7.833
566	123456789	957454484 88555555	77001007	22952424 1		1	83643301 88353333	11473 25	1 25 25	257134 257134 3533333	95712401 225733333	1 1 1 1		2295223 1	3 9.4 4 4 8.60 4 0.5 8 3 3.3 3	27 15 23 23 28 28 26	5.777 4.880 5.380 5.404 5.190 5.217 4.771 4.230
	10 11 12 13	30 22 18	19 15	8 3 3		1.	29 22 18	6 2 1	4 1 1.	29 22 18	28	8		8 3 3	32.50 31.66	17 18	4.882 4.750 5.708
	1567 1190 1120 21	98 563 557 381	75 48 40 50 43 23	17 10 26 10 110 27	1	1	95825 55730 538	4 6 1 23 5 3	2 4 2	9565530	18 98 562 553 79	2 1 2 1 1 1		16926207 26207	31.66 34.37 36.33 39.00 55.83 31.90 34.81	12 71 44 36 47 37 18 36	5.708 4.585 5.431 5.436 6.305 5.550 5.550
	22345678012 225678012	87741964138138	592725589725 119725	16537 1939 19413	1	-	87660864181118	2 4 2 10 2	7	85709418138 663331	85608418018 63331	2 122		1110 9 2 8 4 2 2 1 1 1 1 2 4 2 2 1 1 1 1 1 1 1 1 1	4 0.2 2 4 3.0 7 5 5 3.7 1 8 4 4 2.2 6 3 6 3.3 8 2 4.7 5	55541 484996613	5.840 5.940 5.338 5.597 6.0012 3.916 8.500
	3 3 3 4	28 	1 7	3 21			2 8			2 g	28	. 1	2	3 81	25.00 36.09	4	4.625
567	1 2 3 4 5 6 7 9 0 1 1	11089 5777 982 8	683375 23745037 56371	5256926940 1156926940	1	1	1868 868 776 910 88	1 1 1 3 1 1 4 1	3 1 1	1308 389 557 762 81	19783556818 78818	1		4245794847 11222222	518.2865 468.366 3468.366 346.086 344.967 314.70	3116145 1163143 31433 4433	6.636 8.636 7.080 7.452 7.452 7.1344 16.744
	12 13 14 16 17 18	89 31 68 63 30 27	50 10 47 28 20 12	37 17 21 35 10 11	4	8 4	89 31 63 63 37	6 2 1	3 1 1	87 27 68 63 30 23	82 27 67 63 30 23		1	35 17 19 34 9 15	3 6.0 0 3 8:7 0 4 6.0 0 4 8:1 1 4 7.0 0 4 3.2 0	22 32 11 16 11	6.863 9.984 9.045 9.331, 10.954

Table 3.—CHARACTERISTICS OF HOUSING FOR CENSUS TRACTS, BY BLOCKS: 1950—Con.

	L:	adie 5		ACIE	(1211)	S OF				CEMOC	9 IKV	CIS,	01 101	JOCKS:	1930 — Cc	11.	
		Al	l dwelling an	units by oc d tenure	cupancy	,	by co	velling ur ndition a ing facili	nd	Occ	cupied dwel	ling uni	ts		et monthly rent ¹		ne-dwelling- ructures
Census tract	Block	Total	Owner occupied	Renter occupied	Vacant non- seasonal not dilap., for rent or sale	Other vacant and non- resident	Number reporting	No private bath or dilap.	No running water or dilap.	Total	Persons room Number reporting		Occupied by non- white	Number reporting	Average monthly rent (dollars)	Number reporting	Average value (dollars)
568	123456789	599303831 2003831	5925 665 5723 15	177 377 380 111 158	3	8	5981 9981 5538 33	2 7 9 16 3	6 & 8 &	5969 993 473 4383	555982 47383	1 23 1		12521137	823425 33425 389215354 331535 43359 43359	17 48 44 39 27 22 18	7,958 7,8747 6,3551 9,0904 7,888 9,000
	10 11 13 13 14 15 17	27 33 330 34 50 37 62 65	16 21 15 21 18 18 34 27	11 12 15 13 32 18 26 36	. 2	1 2	25 339 329 50 37 62 65	1 5 2 5 6 1	1 2 1 4	27 33 30 34 50 36 60 63	27 29 29 33 49 360 62	1 1 2		11 11 15 13 30 18 28 34	3 6.1 8 3 8.5 4 3 5.7 3 4 9.9 2 3 9.6 6 3 6.5 3 3 9.9 7	11 15 15 7 9 18 17	8.4 5 4 8.1 8 6 6.7 5 0 6.0 6 6 8.1 4 2 5.9 4 4 6.4 4 4 4.8 7 0
569	1 2 3 4 5 6 7 8 9	366 853 449 5139 614 56	174902122799224	131335 3335 3333 3333 3212	2 1	1 1 2 1	3653 448 517 642	37 27 21 95 4	2 1 1 2 1	5523789136 54543645	384927881336434	2 2		91122342021 13233322321 233441	4 0.4 2 3 2.2 2 3 6.6 8 3 4.7 0 3 3.0 6 3 6.6 5 3 6.8 8 4 5.8 0 4 1.8 5	999759113333 1113333	6.7797 6.840 6.840 6.3080 6.0015 5.9750 6.750
•	112 123 15 16	114 56 21 1	52 23 7	62 31 14	1	1	113 50 21 64	1 3 5 1	8	114 54 21	112 48 21	1	2	58 27 12	3 9.0 0 3 3.1 8 3 6.9 1 3 5.8 1	35 11 2	6,040 5,036 6,752
5 7 0	19 123 34 56 78 9	1 4 17888371174 54365374	2 2 1 5 0 6 3 3 3 2 2 1 6 1 6 1 6 1 6 1 6 1 6 1 6 1 6 1 6	05718872857 138138147	1.	2 2	4 7 8 8 8 3 5 7 7 7 3 6 6 7 7 7 3	3 2 7 2 5 4 23	1 1 1 1 1 2	4 78683517365173	62 48 26	1 2 1 1 1 1		1 1767755335 127775333 145	29.63 20.00 29.87 44.88 32.80 29.63 29.63 26.51	1568 17688	5.7.5 5.3.5.0.9 5.3.5.0.9 5.3.5.0.8.7.5 6.8.7.5 5.8.7.5
	11 12 13 14 15 16 17 18 19 20	53948 4860 335 641 49	21 24 37 22 30 16 21 32 4	32 24 13 23 30 16		1.	599 428 460 3356 4.1 49	6 4 6 6 6 7 3 1.1	1 1,4 4 1,1	6 0 3 2 3 5 6 4 4 0	48 40 45 52 35 64 39	3		8222227 1227 1327 1377 131	3 8 5 5 6 4 1 5 7 4 3 2 5 3 4 1 5 7 8 3 2 5 4 3 2 5 3 3 3 3 3 3 3 3 3 3 3 3 3 3 3 3 3	18 6 5 14 11	7.1 25 5.500 5.200 6.1 66 6.250 10.1 50 7.357 5.909 6.350
	21 22 23 24 25 26 27 28 29 30	22 50 67 45 59 40 33	7 16 32 15 126 21 15 18 9	30 31 26 37 25		1	2 2 4 9 6 7 4 4 3 5 9 4 0 3 3	7 19 7	18 4 2 1 1 12 7	6 7 4 5 4 5 5 2 5 8 4 0 3 5	50 67 44 45 52 58 40		3	3 3 2 8 2 8 2 6	2 8.3 0 3 0.4 2 4 0.3 9 3 2.4 6 3 0.0 2 2 8.0 0 3 5.3 6	15 6 7 10 9 5	6.22 7,536 6,500 6,500 6,5100 6,5100
	31 33 34 35 36 37 38	77 112 62 40 111 42 74	12 29 19	4 4 2 8 8 0 2 3		1.	107 62 40 107 41	10 6 3	1	111 62 40 109	108 62 40 108 37		a 3	38 62 41 27 75 22 43	3 2.3 7 3 1.3 4 3 8.8 8 4 2.4 0 3 6.5 0	10 3 4 5 9	5,984 6,500 13,666 6,750 8,800 8,322 7,760
5,71	1 2 3 4 5 6 7 8 9 1 0	5 3 8 0 5 0 4 6 3 1 1 4 1 1 6 3 3 3	45495 5332 1115	8 2 3 1 1 1 1 1 5 7 1 1 7 1 7 1 1 7 1 7 1 1 7 1 7	2	1	5 0 4 6 3 1 1 2 1 4 1 6	6 5 5 4 1	5 5 5 4 1	5 7 5 6 6 6 6 6 6 6 6 6 6 6 6 6 6 6 6 6	5 3 5 6 5 6 5 6 6 6 6 6 6 6 6 6 6 6 6 6		1 1 1 1 2 2	8 2 0 1 1 1 8 5 6 1 1 7 5 1 7 7	4129 4310 365 377.0 2850 27.0	39 333 333 28 24 33 133 111	6,862 7,166 6,092 7,384 7,454

Table 3.—CHARACTERISTICS OF HOUSING FOR CENSUS TRACTS, BY BLOCKS: 1950—Con.

		ADJE 5	l dwelling				All do	velling ur ndition a ing facili	its nd	t 	upied dwel				ot monthly		ne-dwelling- ructures
Census tract	Block	Total	Owner occupied	Renter occupied	Vacant non- seasonal not dilap., for rent or sale	and non-	Number- reporting	No private bath or dilap.	No running water or dilap.	Total	Persons room Number reporting		Occupied by non- white	Number reporting	Average monthly rent (dollars)	Number reporting	Average value (dollars)
571	134567 11567 11990 1201	513264 98730 98730 127	3583815497 113815497	178 133 13667 1899		1 1 1 1	481 296 3966 309 175	16 117 56 89 21	1611 2421	50 131 26 997 720 318 26	41266249869876	2 8 7 4 5 4 2	24058 1158765368 6655084	14823552498 13552498	377848 37848 3848 3848 3848 4334 4334 3744 374	25 99 35 45 163 4	6.577 5.555 5.833 6.555 7.655 5.755 5.755 5.755
	23 23 24 25 26 27 28 29 31	606 1066 1066 285 777 158	1981468316 41545116	18 437 18 14 18 35 24 4		1 1	58 94 101 55 28 75 69 77 15	2149298712 12712	168 124 186 186 1	5925 1059 28 74 777 158	59 98 102 56 25 74 73 77 14	5 7 7 3 1 6 1	495 795 739 47 22	14166485321 1222 1	39.88 40.788 444.87 376.81 489.76 36.65 36.65	2515208555054355115	7,707 5,625 5,781 6,280 6,312 6,312 5,995 7,040 5,400
	33 34 35 36 37 38 39 41	1774658666149966	133 131 557 842 88 16 44	4 4 4 16 110 16 9 113 15	1	1 1	177 177 648 951 388 60	1 2 7 8 1	7 8	177 177 475 669 519 959	177 477 646 951 399 59	1 1	8	4441867125 1115	40.00 40.00 41.21 39.97 35.25 32.14 32.45 34.58 35.46	1124575217	5.858 5.553 6.0122 6.751 6.751 6.409 6.456
	434567 44567 4901	6455542 5542 1046 106	5778 330 1137 1 9	865550 1150 126 16		1	643354469465	17812	7 7 1 1 1 1 7	63335455 42169 1265	6433544694465 1225	3	8	7 6333 1033 262 16	4 7.1 4 3 7.5 6 3 7.0 0 2 8.5 3 3 5.6 0 4 0.0 0 3 3 7.6 6	53265114518 1	6713 67509 67088 77088 77087 6800 8200 82454 54450
	5 2 5 3	11 25	80	2 5			10	а	2	1 1 2 5	11 25		1 3	2 5	40.60	9 18	6,655 6,000
	55578901 55555561	26 28 14 19 18 19 89	56323 112 119	1 1 2 1 7 5 8 29	-	1	68 14 19 18 18 85	6 3 2 1 8	1 2 1 3	68 14 19 18 19	68 149 18 18 86	6	7 15 1 30	1 11 7 4 7 28	3 5.5 4 3 5.7 1 3 6.5 0 4 5.7 1 3 6.8 5	3 11 17 9 7 42	5,566 6,245 6,563 6,000 5,666 7,714 6,083
	6 2 6 3	95 99	5 9 6 2	36 35		2	93 94	6 15	3 2	95 97	9 4 9 5	5	6 9 7 8	3 4 3 3	3950 3624	43	5.797 6.285
572	125 67 89 1112	87 194 285 244 338 70 112	406435767	89058958 1918958365			8695 1895 248 288 702 112	1 15 10 3 1 2	1 1 8 2	87 1945 24 33 87 102 12	851543 1925433 2233870212	25 22 22	193	884 1845 17 183 83 83 65	31.71 31.76 37.46 34.14 32.66 38.00 40.80 40.80 31.00	25 11 5 3 5 7 4	5,300 5,090 4,760 4,666 1,1,300 6,205 6,305 7,000
	1145 1156 1178 1190 212	1761 111 220 440 627	9498128692 11142432	6 2 2 3 9 2 0 4 3 5 1 2 1 2 1 2 5			1 7 6 1 1 2 1 9 4 7 0 2 2 7 6 6 2 7	5 3 1 5 10 7	5 2 1 3 6 4	156 11 210 254 48 602 27	15 10 21 11 15 46 60 87	111111111111111111111111111111111111111		B 2 2 2 7 0 9 3 1 5 1 2 2	4 3.2 5 3 4.2 8 3 1.8 0 3 2.8 4 3 3.4 6 3 4.8 0 3 3.6 0	939533416 132416	6.5537 9.2700 5.7200 5.7253 5.688 5.883
	2345567899012 22223333	24446659 88999126 1996	1451910331 2276665453	14947388 1388 15345	1	1 1 1 1	85 92 89 97	3 2 2 10 7 31 17	3 2 2 76 26 14	25 38 94 86 86 94 91 191 76	85 84 92 97 97		1 1 4 1 4 2 3 7 6 8 9 1 8 9 5 6 4 4	13 19 23 16 30 47 53 8	36.7.58 36.7.7.4 36.7.04 36.7.04 40.1.4.36 37.0.5.96 37.0.5.96 38.3.96	16 57 49 51 40 21 16 30	5.223 6.750 6.049 6.683 6.378 7.187 6.380 5.200 5.200
	3 3 3 4	64 71	27 34	3 6 3 4	1	1 2	50	110	107	6.3 6.8			5 6 0 6 5	3 4 3 3	3 9.3 8 4 1.0 9	15	6.080 5.300

Table 3.—CHARACTERISTICS OF HOUSING FOR CENSUS TRACTS, BY BLOCKS: 1950—Con.

	3	A	l dwelling	units by or d tenure	cupancy		All de	welling us ndition s ing facili	nits ind		cupied dwe			Contra	ct monthly		ne-dwelling- tructures
Census tract	Block	Total	Owner occupied	Renter occupied	Vacant non- seasonal not dilap., for rent or sale	Other vacant and non- resident	Number reporting	No private bath or dilap.	No running water or dilap.	Total	Persons room Number reporting	1.51 or more	Occupied by non- white	Number reporting	Average monthly rent (dollars)	Number reporting	Average value (dollars)
572	3567890 337890 44234444444444444444444444444444444444	52237 12327 2611 27621 457	97796257091 24553357091	275409 770964106 216	1	3 1 1	51280278087 1128656645	385 257 169 54	38 2 12 9 3	52336 1236 1236 7611 6497	531 1335 1335 7791 571 475	46 123 1115 31115 311111	537 11204 1063 550 3102	2742 7773 27773 27773 2773 2773 2773 277	34.44 410.08 3923.52 365.58 365.58 365.79 365.79	9942555066	43247861050 5347866050 55480050 6580666666666666666666666666666666
;	4448901234 55555 5	6330755341 55535733 5733 3	405 166 368 19 410 207 24	2 0 7 4 9 6 3 3 3 0 4 9 7	1 1 1	1 1 1	60195541 553341 57337 32	1 22 6 4 9 6 3	1	602 335 554 573 573 573 573 573 573 573 573 573 573	60 31 30 54 54 54 54 70 34 36 31	1 1 1 5 1	5 1. 1	206352330938 111111111111111111111111111111111111	36.453 36.863 311.001 315.610 315.910 313.695 48.14	020099445756 0	68085444400 655555144540 65555565534 655334 655534 655534 6655534 6655534 6655534
601	1 2 3 4 5 7 8 9 10	9831 9831 1146 2218 25	14 83 18 10 10 17 19 83	1123346221 22		1 1	207311449 20185	1 1 1	1	29431469 2213122 25122 25	29431439085 29431439085	3 2	(51225421 2	4 6.4 0 4 5.7 2 3 1.66 3 5.00	97 806 983 1198 1198 81	1103311232725 97123275 97123275 9742327 559929 842
	12 13 15 16 17 18 190 21	27 50 55 45 23 45 27 199 116	206479928 3333928 114	14 15 8 13 5 197 2	1	1 1	270 550 4527 88 198 16	1 2	1	25095278787787716	26 49 49 45 52 27 8 197 17	14		14 14 18 18 19 19 19 19	3625 55721 550218 4656 5000 3000	7182718 92 121522 1	8.2558 8.9594 7.3594 7.3704 8.43
	234456789 222222222222222222222222222222222222	12 81 11 28 7 19 21 41 49	938 3533 1336 57	1. 27332 68443 438	2	1 1	1811879199 12345	4 9 1 1 1 2 4 8 8	4 9 1 1 1 4 8 8	10016791085 12445	10 80 11 267 181 240 48	1 1 3	8	1635268 134438	41.84 37.66 45.00 47.66 34.66 30.79 31.87	70888398354	9.64 2 7.67 5 9.66 2 8.71 5 9.33 1 10.33 3 8.16 0 4.67 5
	33 34 35 36 37 38 41 42 43	18 39 23 39 7 50 31 57	10 46 44 127 43	18993 113 1842 842 46	1		18833 23647 136648	18 1 1 1 5 7 2	18 1 1 1 1 3 6 2	13939750 2359750 23549	18939 2397 5016 3569	2 1 2		189933 1843 2546	29.83 29.747 31.43 31.66 39.12 38.896 30.88	8 3 17 2 3 11 3 12	7.187 8.833 8.717 10.000 7.336 8.500
	4457 4489 4450 4555 5555 4	25 64 29 45 181 12 62	25 5 3 1 1 6 0 4 1 0	23 1 28 43 174 22	1	1	2554 295 478 1726 11	171 22 2	171	25 6 4 29 460 180 126	25 6 48 44 178 126 11	1 2 3 18		2 3 1 2 7 4 4 1 7 3 1 2	30.26 39.96 30.13 31.42	2 4 2 1 1 4 7 4 9	6.750 6.500 5.285 6.900 7.722
	556 57 601 663 665	32 32 24 15 12 11 11	12 2 15 14 12 17 10 9	20 28 5	1 4 1	1	312 225 1129 111	1 1		320 204 112 119 111	31 30 18 14 12 19 11	1 1 1		199 29 51 212	31.57 30.65 48.00	11 2 12 14 12 17 10 8	7.636 6.833 7.014 7.350 7.088 10.080 7.812
602	1 2	23	14	9			23	1		23 14	21	1.		9 5	2 9.1 1 3 6.20	10	8.550 8.200

Table 3.—CHARACTERISTICS OF HOUSING FOR CENSUS TRACTS, BY BLOCKS: 1950—Con.

		Al	l dwelling an	units by or id tenure	cupancy		by co	velling u ndition a ing facil	nd	Occ	upled dwe	ling un	its	Contra	ct monthly rent ¹	Value ² of o	ne-dwelling ructures
Census tract	Block	Total	Owner occupied	Renter occupied	Vacant non- seasonal not dilap., for rent or sale	Other vacant and non- resident	Number reporting	No private bath or dilap.	No running water or dilap.	Total	Persons roor Number reporting		Occupied by non- white	Number reporting	Average monthly rent (dollars)	Number reporting	Average value (dollars)
602	3467890123 1123	1 97888165706	176165500248 12222122	2172615568 1 1333			177881336570645	1 4 13 9 5	3	1 97881 22316570646	1 78816570646	1 2 7 5 1 2 1 2 1 2	22 22 35 5 7 3 4 4 5 5 4 4	2172515353 1 15353	29.47 37.821 40.40 27.61 27.61 27.12	15 86 17 17 17 19	5,900 6,200 7,750 7,570 7,170 8,33 5,341 8,07
	1156 1178902334	1 1 1 1 1 1 1 1 1 1 1 1 1 1	1 7 3 4 10 13	1 4 1 2 5 2			13 8 3 6 14			15 8 3	138 3 65	5	13	1 2 1 2 5	27.75 38.20	6 3 3 8	6,41 7,00 5,33 5,81
	256 27 28 29 30 33 33 34	166733375696 113321321321	140 140 122 291 207 2107	4631184624	1		1 11113355596	1 122 2	1 2 2	15 186 167 133 375 1695	1 11111381 83	1		2 453 174525	3 8 .2 5 3 5 .4 0 3 5 .0 0 3 5 .4 2 4 5 .0 0 3 6 .0 0	13 10 7 10 11 23 16 9 5	6.5 9.1210 86.444 5.575 7.610 7.610 6.67
	3012345678 444444444	9071804257	8030537755 20532232 1755	1 4 1 3 6 7 5	1		90714802257	1 3 2	1 2 2	907189 27189 21257	802937 22147 22147 22157	2 1 1		1 3 1 11 7 5 5	41.66 30.00 34.71 29.40 43.00	17 8 10 19 18 27 19 13 5 14	6 6 9 9 6 6 9 9 8 9 9 9 9 9 9 9 9 9 9 9
	9012345679 5555555555555	99 20 4 720 4 7 35 4 5 5 5 5 5 5 5 5 5 5 5 5 5 5 5 5 5 5	3342968715	3215554232 11	1.	1 2	39920 4304331037	4 1	4 1	39929412947 3333333333	99929412937 23342333237	1		32145553331 11	3 2.3 3 3 2.0 0 3 1.0 0 4 3.0 0 2 8.3 3 3 0.8 4 4 0.2 3	3559229411183	6.60 5.89 7.18 6.76 6.86 7.69 8.16
	60	15	9	6			14	2		1.5	15	1	-	6	3 2.8 3	4	7.62
603	23 4 5 6 7 8 9 0 1 1 1	1496321915	78 18 77 19 16 8 17 20	4627412111	2 5 11 1		1449 1231 2311 2311 215	1 4	1 4	11 24 14 23 17 10 18 21 15	14994159 1259815	1		362641221	40.00 32.16 42.16 38.75	1467 191 1560 13	1196 649 9413 844 7796 856 8956
	1111111122	8168044875 11211111	22 113 114 117 111 114 116 113	31242 2312	1 1 1 1	1	26 16 18 20 14 14 18 17	1		25 15 18 19 13 17 17 15	211111111111111111111111111111111111111		1	3 1 4 2 2 2 1 2	43.33	22 4 3 3 2 6 3 1 4 5 1 1 1 1 1 1 1 1 1 1 1 1 1 1 1 1 1	8,46 9,96 10,50 9,94 12,70 11,95 11,95 10,65
	2456789012 22222222333	12287708651	11 12 8 7 15 9 7 4	1 2 1 3 1			12 12 8 7 17 10 8 6 5	1	1	12 12 8 7 17 10 8 65	12 12 8 7 17 10 8 65	2	1 0 7 7 1 6 8 5	2 1 2 2 1		8 12 8 7 2 9 7 3 3	9.33 10.03 8.58 9.55 10.55 8.88 6.50 6.33
	3 3 3 4 3 5	14 3 17	1 1 3 1 4	3			1 4 3 1 7			1 4 3 17	1 4 3 17		1 1 3 1 7	3	4 0.0 0 4 5.0 0	. 9 3 10	8.8 7.6 11.0

¹For renter - occupied dwelling units and vacant nonseasonal not dilapidated units for rent.

²For owner - occupied dwelling units and vacant nonseasonal not dilapidated units for sale only.

Table 3.—CHARACTERISTICS OF HOUSING FOR CENSUS TRACTS, BY BLOCKS: 1950—Con.

			l dwelling				All dy	velling u	nits nd		supied dwel			Contra	ct monthly		ne-dwelling- tructures
Census	Block				Vacant non-	Other	piumb	ing facili	No		Persons roon				Average		
tract	2.00.	Total	Owner occupied	Renter occupied	seasonal not dilap., for rent or sale	vacant and non- resident	Number reporting	No private bath or dilap.	running water cr dilap.	Total	Number reporting	1.51 or more	Occupied by non- white	Number reporting	monthly rent (dollars)	Number reporting	Average value (dollars)
603	3.6	1.5	11	4			1.5			15	1.5		1, 4	3	41.66	10	8,260
305	36 37 38 39 40	15 17 12 10 20	11 12 11 9	5 2		1	15 17 12 10 20			15 17 12 9	15 17 12 9	3	1.6 1.2 8 1.9	3 5 1 2	41.66 47.00	10 9 18	7,225 10,750 13,666 9,972
	41 42 43	17 8 20	13 6 8	4 2 12			17 8 20			17 8 20	17 8 20	1.	17	4 2 1 2	3 8.7 5 8 0.0 0	10 5 8	11130 10920 10187
	4 4 4 5 4 6	23 19 29	1.4 18 27	8	1.	1	23 19 28			2 2 1 8 2 9	22 17 28		1	88	76.11	13 18 26	10115 9727 11596
	47 48 49 50	20 17 16 17	18 17 15 16	2 1	1		20 17 16 17	S		20 17 15 17	20 17 15 17	1		2 1		17 17 16 16	11211 9494 8193 8543 7927
	51 52 53	19 20 23	17 19 22 17	1 1	1 1		19 20 23 18			18 19 23 18	18 19 23 18			1	,	18 20 21 17	7,927 8,795 9,242 9 ,194
	5 4 5 5	18 21 12	18	1 3			12			12	20	1		3	44.00	16	7.693 7.375 5.863
	57 58 59 60	12 22 21 14	11 19 20 9	1 2 4	1 1	1	22			12 21 20 13	12 20 20 13	1	:	1 2 3	40.00	11 20 19 6	7,085 7,463 9,016
	61 62 63 64	19 29 19 29	15 22 13 24	5 5 5	1	1 1	14 19 29 18 29	1. 3 3	1 3 3	19 27 18 29	19 27 18 28	1		3 3 4 4	3 5.00 4 0.00 3 4.50 4 5.00	13 17 8 18	8.646 9.282 9.337 8.111
	65	36	3 0 2 8	10			39			40 36	35 13	1	:	7	3 3.8 7 3 7.1 4	21 21 10	7.509 6.819 7.570
	67 68 69 70	14 24 11 12	13 13 10 10	1 2	9 1	1	14 24 11 12 15 24			1 4 1 5 1 0 1 1	15 10 11	1 1	1	2	0.007	19 11 9	8.436 9.254 7.122
	71 72 73 74	15 24 14 13	9 20 13 11	1 6 3 1 1	1		14	5	5	11 15 23 14 12	15 23 14 12			6 4 1	2 9.8 3 4 2.0 0	17 12 12	6,3 2 B 7,47 6 7,95 B 8,25 0
	75 76 78	16	1 4 1 8 5	4		1	16 22 5 7	1.		15 22 5 7	15 21 5 7	1	l	4	57.50	13 17 5	9,39 & 9,01 7 7,04 0
	79 80 81 82	7 9 13 13	6 12 11	1 3 1 2			1 3 1 3	1		7 9 13 13	7 9 13 13	1 1 1	1.	1 3 1 2	26.66	5 4 12 9	8.260 8.750 7.491 7.900
	8 4 8 5 8 6 8 7	1.6 1.8 2.3 1.2	12 17 16 10	4 1 7 2			16 18 21 12			16 18 23 12	16 18 23 12		15 18 22 11	1 2 3 1 6 2	5 3.3 3 3 8.0 0	10 13 9 8	9,900 10,576 8,888 5,375
	8 8	14	11 6	3			14	,		1 4 8	14	1 1	127	3	3 5.6 6	10	9,100 7,500
	90 91 92 93	1 9 8 17	8 7 12	1 1 5			8 8 16			9 8 17	17		7 6 1.6	5	4 2.4 0	5 6 8	7.28 0 5.95 0 6.70 0 7.31 2 6.94 5
	9 4 9 5 9 6 9 7	19 25 27 18	17 25 25 17	2 2			19 25 27 18			19 25 27 18		1 2	19 20 27 18	2		16 24 25 16	6.945 6.492 8.218
	98 99 100	21 21	18 18 10	3 2 2		1	18 18 11			21 20 12	17		21 20 10		29.66	15 16 9	8100 7175 7666
	101 102 103	1.6 7 6	15 5 6	1 2			1 6 7 6	1 2	1	1 6 7 6 1 6	1 6 7 6		14	2	3 6.8 0	1 4 4 6 9	7164 55550 5583 6722
	104 105 106 107	206 8	4	1 1 9 9 1 1			1 6 5 2 0 3 8	1	"	206	206	24	1	1	3 5.0 2	3	8.566 6.416 7.642
	108 109 110	5 2 3	1		-		5			5						5	6,940
	111 112 113	1.3 1.2	5 6 11	1			1 3 1 2 1 8	3	3	1 2	13		3	1 7 1	29.71	4 5 10 17	6.800 5,900 5.310 6.164
	114 115 116 117	16 15 9 22	14	1 1			14 9 21	1	1	1.5	15			1 1 5		13	6.800 6.583 6.656
	118 119	19 16	14				1 9 1 6	-		19 16		:	L	5 3	3 2.0 C	129	7,375 7.611
604	1 2	11					11			11			5			9	

Table 3.—CHARACTERISTICS OF HOUSING FOR CENSUS TRACTS, BY BLOCKS: 1950 - Con.

		A		units by od d tenure	cupancy		by co	velling u ndition a ing facili	nd l	Occ	upied dwel	lling un	its		et monthly rent ¹	Value* of or unit st	ne-dwelling- ructures
Census tract	Block	Total	Owner occupied	Renter occupied	Vacant non- seasonal not dilap., for rent or sale	Other vacant and non- resident	Number reporting	No private bath or dilap.	No running water or dilap.	Total	Persons room Number reporting		Occupied by non- white	Number reporting	Average monthly rent (dollars)	Number reporting	Average value (dollars)
604	34567890112 112	1729 33967 439 4439 4439	15700984 33512849554	1 5 9 3 7 0 8 9 6 1	1 1 1	1 3 2 1	17086703387439419	2 2 1 1 3 3	1 1 1 1 3	13336828 1333833443	628834788 133332334435	23 1 1 1 4	121 227 227 163 309	1593817861	4 2.00 4 2.00 4 0.00 4 8.127 3 9.57 4 7.62 5 7.50	152286679421113753	5.365 6.955 6.956 7.716 6.364 5.451 7.418 1.178
	134 1156 1178 1189 212	5381985798 4333424	3425M156646	17 13 8 12 17 17	1 1 1	1. 1. 1	553818 4188 33578 433 483	1 1 7 2 1 8	1 1 7 2 13	554419755583 443333483	51 538 441 337 3544 2842	2 2 3	5 18 28 22	15 113 85 177 14	4 8.6 6 4 8.0 9 4 4 4.0 0 3 5.3 7 3 7 8.6 1 5 2 5 7 4 4 8.3 3 4 3.0 0	1377680825 2212121	9.00: 8.43: 6.09: 6.68: 7.07: 7.55: 8.29: 7.42:
	23 24 25 26 27 28 29 30	37 44 21 9 20 10	24 32 14 6 17 5	13 11 7 3	1	1	37 44 21 9 20 10	13 5 4 4 2	1.1 3 4 4 2	342 9809 t	36 43 21 9 80 9	1 2	4 3 1	1 1 1 1 7 3 3 4	41.16 32.54 37.85 35.66 28.33 38.75	15 23 11 4 6 16	7.43 6.82 6.01 7.70 6.00 5.68 5.41
	3 2	12	36 11	6 7	1	1	26 42 10	3 4	1 2	26 43 11	26 43	1	1	7	37.25 31.71	16 34 18	5.21 6.15 5.40
	3 4 3 5 4 0	27 10 11	23 9 8	3 1 2	1	1	27 10 11	8	8	26 10 10	26 10 9	1	2	2 2 2		2 2 5	4.55 7.46 5.40
605	123456789 10	7497983541 23222323232323232323232323232323232323	5031646193 232222	245234625 256	1 1 1	1 1 1	74 247 277 298 335 235 241	1	1	7483988349	74839982349 232349	1 2		145233462246	30.00 38.80 48.33 38.75 43.00 28.70 29,56	589332509.5	99.62 99.62 86.43 86.43 89.94 89.94 10.00
	11 12 14 15 16 17 18 21	218246653 2221 2221 2221 2221	17 218 218 20 23 23 23 29 10	1 1 1 2 4 1 1 4	2 1	6 2 11	21 28 22 34 26 26 25 1	1	1	22934543	21 23 12 23 24 25 24 25 24 12	1 1	1 2	4 1 1 1 3 1 4	47.00 29.33 49.50	11112538 9	8,40 8,48 8,52 8,09 8,54 7,98 9,31
	223 245 256 267 289 301	24 16 80 111 133 15 217	42 12 19 7 9 11 19	4 2 4 3 4 2 3		1. 1	4 168 201 113 115 217	2 1	2	468911251 112517	468 1912 112 125 17	1	3 2 1 2	4 2 4 2 3	46.50 41.85 26.75 25.00	20 10 17 67 77 16 13	8.35 7.20 8.61 8.91 8.28 7.31 6.56
	32 335 356 37 38 39 40 41	255238664542 2533552335	19 83 16 28 38 16 29	658711815943	1 1	1 1 1	254 723 2376 3355 341	2 1 2 1	1	21723763532 2172335233	2530376252 233522 33522 33522	1 6 2 1 1 1 1	4 8 15 37 23	65 68 7 107 138 33	37.50 40.85 27.55 36.71 39.30 42.42 82.83 56.13 55.33	178 121 221 231 240 27	7.77 8.55 7.20 6.59 6.74 10.05 8.25 7.59
	4 4 5 4 4 5 4 6 4 7 4 8 4 9 5	28 41 27 47 410 28 9	23 23 23 33 33 40 27 4	5029 11015	1	1	26 39 26 44 39 27	1	1	28 41 25 47 41 50 28 9	28 40 25 45 41 49 28	1	7 2:1 3:5 3:8	5 18 2 9 10 10	5 8.0 0 3 2.1 6 3 8.6 6 5 0.4 0 4 8.1 0 4 2.8 0	20 7 24 31 22 29 24	7.60 8.00 8.41 7.85 8.08 8.06 6.54
606	1	46	1.3	3 2	1		46			4 5	. 44		•	3 3	3015	12	8.97

Table 3.—CHARACTERISTICS OF HOUSING FOR CENSUS TRACTS, BY BLOCKS: 1950—Con.

			ll dwelling	units by oc			All dy	velling un ndition a ing facili	nits nd		upied dwe			Contra	et monthly	Value of o	ne-dwelling-
Census tract	Block	Total	Owner occupied	Renter occupied	Vacant non- seasonal not dilap., for reut or sale	Other vacant and non- resident	Number reporting	No private	No running water or dilap.	Total	Persons room Number reporting		Occupied by non- white	Number reporting	Average monthly rent (dollars)	Number reporting	Average value (dollars)
606	2 3 4 5 6 7 8 9 10 11	3789668153153	27 34 357 370 377 307 311	33331698422	1		307388 33655 3580 1053			30788 33356681 153	30 37 38 36 54 31 15 13	1 1 1	·	2331697422	4 8.66 5 1.00 4 7.3 3 4 3.5 2 4 5.5 7 3 7.7 5	53117934510 2333322 10	18.460 9.0453 8.505 8.305 8.4795 7.945 6.680
	12 13 14 15 16 17 18 19 20	18 30 24 9 12 21 35 41 41 41	153969711226	37 174 33 143 109 4	1	1	180 249 122 2135 410 41	1 1 3	8	180339 121 241 441 440	18 30 22 9 12 21 34 41 41	1		37 14 33 14 10 7	33.0.0 33.0.0 714.0.0 574.3.0 274.3.0 41.57 581.57 581.57	1895772564 3883	6.769 8.2450 8.265 9.008 9.0542 11.251 11.251
	2345678901	375335 3355 450 357 554 556	331 310 116 3346 5161	4 4 3 6 3 4 3 9 4 8 4	1	1.	37533449 367554 556	4 1 1	4	3335065546 3355555555555555555555555555555555	375335 349 496534 55345	1	1	4 4 3 6 3 4 2 9 4 8 4	35.75 47.25 45.00 37.00 30.02 59.50 57.50 47.50	300 307 1137 39463 4438	8.5666 9.2188 8.430 9.170 8.4278 8.209 8.581
	2345678908 235555555544	61 317 25 18 14 16 15 13	48 26 41 10 11 15 15 10	185346311223	2		61 317 317 318 146 164 113	2 1		63175 1256 1166653	6017551466153	1 1 1		1 2 1 2 1 4 7 2 1 1 2 3	37.08 49.50 28.66 29.71 36.14	413 22 10 10 9 4 143 10	7.878 7.486 7.340 8.300 7.166 7.7550 6.423 6.950
	3457890234 4444455555	2 4 8 6 8 2 6 6 9 3 3 0 6 2 3 6 6 9 3 3 0 6	1176124458100000000000000000000000000000000000	13 1 20 22 24 10 6			3862669306 37838	1 2 1 2 6 1	21261	2 8 6 6 9 3 O 6 2 3 8 6	2 8 6 6 9 3 9 6 8 2 8 6 6 9 3 9 6 6 9 3 9 6 6 9 3 9 6 6 9 3 9 6 6 9 3 9 6 6 9 6 9	1 2	1	13 20 22 4 5 10 6	2 8.3 0 2 8.8 5 3 8.7 5 3 8.6 0 3 7.7 0 5 0.8 3	976 1144 22 17 15	8.1.6.6 6.1.4.2.5 6.0.4.7.5 6.0.8.5 5.0.5 5.0.7.3.6 5.0.7.3.6
	5567 557 559 559 6623 6666	220 245 2528 2634 376 38	20 19 22 16 126 130 24 32 32	22 1 28 16 9 4 13 1 6		1 1 1	2044764764768	1 1 1	1	2 2 2 0 2 4 4 2 2 5 3 4 7 2 5 8 3 5 8	2024854758	2 2 2		1 1 2 7 1 4 9 4 11 15	5 0.1 4 3 7.9 2 4 1.5 5 5 1.2 5 3 6.8 1 3 6.60	1970559 17059 1372238	6,421 6,260 8,3667 7,884 7,11230 6,539 5,792
	666 667 669 71 72 73	311 34 224 337 46 36	25 20 17 13 13 40 25 27	6 11 7 3 8 10 5 11 16 9	1	1	31 313 234 213 437 463	1 9 5 3 9	7 5 3 8 1 2 4	314 314 214 3365 345 3656	31 31 24 21 44 34 35 45	1 1 2 1		69728951159	37.83 39.22 35.71 40.87 39.77 37.40 33.36 34.93 36.22	275 9555 2255349	6,200 6,606 6,056 6,055 5,800 6,020 6,025 6,025 6,025
	75 76 77 78 79 80 81 82	331 335 335 336 8	22 21 24 25 18 24 16	10 10 9 10 15 11	1	1	32 31 33 35 35 35 36	1 2 1 6 8	1 1 5 4	31 31 33 35 35 35 25	32 30 33 35 35 35 35 85	1		10 10 9 10 15 10 8	4 1.50 4 5.00 4 5.3 3 3 6.5 0 3 3.8 6 3 8.2 0 3 8.1 2	13 22 19 12 16	5.612 5.615 6.768 5.280 6.937 6.250
607	1234567	25 97 76 32 25 65 71	40	9 48 22 7 6 25 34	2	1	25 96 76 34 65 71	7 15	1 1 7 14 17	2973255 73267	3 2 2 5 6 5			9 46 20 7 6 25 33	3 8.5 5 4 1.8 0 4 6.8 0 3 4 1.3 3 3 8.7 9 4 3 .6 9	38 45 23 18 30	5,961 6,531 6,522 6,522 5,860 5,561

Table 3.—CHARACTERISTICS OF HOUSING FOR CENSUS TRACTS, BY BLOCKS: 1950-Con.

	<u> </u>		CHAP				All di	velling u	nits				×======		1950 — Co	1	ne-dwelling-
			ar	d tenure		T		ndition a ing facili		Occ	upied dwe		its	Contra	et monthly rent ¹	unit s	ne-dwelling- tructures
Census tract	Block	Total	Owner occupied	Renter occupied	Vacant non- seasonal not dilap., for rent or sale	and non-	Number reporting	No private bath or dilap.	No running water or dilap.	Total	roor Number reporting		Occupied by non- white	Number reporting	Average monthly rent (dollars)	Number reporting	Average value (dollars)
607	8901234578 11234578	61884488868 115488868	321285363 453733212	237 141 162 196 11	1	1 2	668 471 1153 432 336	1 5 8 4 1 1 5	1 3 7 4 15	698347224 154323	66778 11154 477 322 34	1 2 1		2276841961 11961	45555 45555 44535654 445366146 44676 436676	37 40 87 87 80 80 12	5.651 6.080 6.810 6.329 6.000 5.696 7.200 5.640 5.486
	201234556789 222222222222222222222222222222222222	45235642084 7776	3539438095 4448	15 19 7 10 28 31 28 39		1	4298 3792 5521 67764	422 132 176	2 2 2	464 509 644 770 7764	4 6 4 2 0 3 7 6 1 6 3 7 7 0 7 7 6 4	1 1 3 1 3		14779509037	3.241 37.57 37.53 39.003 43.245 40.18	27 4 8 5 2 2 4 5 5 5 5 5 5 5 5 5 5 5 5 5 5 5 5	5.68 5 6.36 2 5.92 0 6.10 4 7.40 6 6.32 5 6.47 0 9.72 0
608	1234567890	9607 119646 2298 1298	37208 388 4 4 182 165	58739066272 533	3	1 2	90041654624 19654624 1988	1 8 1 7 1		90 60 87 111 97 64 124 124 88	899 596 110953 6034 1248 84	1 1	1	7661806800 4257466433	4 5.7 6 4 0.1 1 4 7.9 6 4 9.3 5 4 7.0 0 5 1.8 6 5 5.7 3	266 170 24 149 529	9.711 12.673 7.764 8.875 8.437 10.107 9.697 10.776
	11 12 13 14 15	37 54 74 84 84	27 45 45 27 13	10 9 28 57 10	1	1	37 54 68 80 24	3	1	37 54 73 84 23	355 550 28	1.	1 1	9 7 27 56 10	5 9,8 0 5 6,0 0 5 0,9 2 5 4,8 5 5 6,2 0	18 39 23	11.500 11.217 13.91
609	123 34 56 78 90	918692 176692 11792 11797	68 42 62 40 70 37 41	335 36179 8655 8556	1 1 2 3 2 1	1	9 177 1458 782 1107 97	1 6 3 3 2 3	2 1	9 11 775 1459 708 1076 92	91165 76587 14587 10797	1 2 1 3	1	3259505743 37333253	31.00 50.55 53.35 59.80 50.65 66.74 45.87	3525267818 121545288	4.000 5.500 9.875 9.096 7.419 9.419 9.419 4.996
	11234 11567 1190	44367736929 16929	350655588973 2233475	120 22 138 205 16	2	1 1 1	44167716829 44616	6 6 2 4	5 2	47 406 27 26 41 46 69 12	470666060446929	1 2 2	-	122 22 1 1 22 80 4 16	5 2 2 5 6 9 5 9 4 0 0 0 4 3 4 0 6 5 0 0 4 2 9 3	2 9 6 5 3 3 2 9 8 5 7 4 7	1185 1911 2350 1441 1561 1469 653 683
610	1.23 4.56 7.89 1.0	1172359661 1544782453	1902579970	1 2 6 1 0 1 8 3 8 1 0 7 1 7 1 1	а	1	141 477 420 703 244 50	3 2 1 1 2 1 3 1	1 1 2 1 1 1	1162359641 1562359641	15161849431 24531	112		11 10 10 14 36 10 17	517759 44.66 35.488 43.820 44.57 49.640	62 334 327 427 134 237 12	6.97 6.395 6.596 7.58 5.98 7.91
:	1234567890	401 409 486 466 411 14	27 131 28 37 47 28 11 15 9	13 19 11 18 16 3 15	1.	1 1	40 11 40 39 46 66 46 13 30	2 1 1 2	2 1 2	401 409 403 405 44 110 114	3110886544 46544401314	1 1 2 1		12 18 10 18 16 2 15 5	48.66 38.62 49.30 50.77 40.38 42.00 41.33 47.00	169 264 339 20 10 5	7.68 7.070 5.88 6.14 6.54 6.69 8.85 11.70
	21 22 23 24 25 26	48 47 53 6 34 34	27 36 29 26 23	21 10 24 6 10		1	4 8 4 5 5 6 3 4 3 4	1 9 1	1 9 1	48 46 53 6 34 33	48 46 52 5 34 33			21 10 22 6 8 10	41.71 39.30 36.45 36.66 58.50 40.30	17 33 18 20 19	7.32 6.93 8.53 6.62 6.60

Table 3.—CHARACTERISTICS OF HOUSING FOR CENSUS TRACTS, BY BLOCKS: 1950—Con.

		Algo o		units by oc	cupancy		All dy	velling un			upied dwe			Contra	et monthly		ne-dwelling-
·			an	d tenure	Vacant		plumb	ing facili	ties		Persons	per			rent ¹	unit st	ructures
Census tract	Block	Total	Owner occupied	Renter occupied	non- seasonal not dilap., for rent or sale	Other vacant and non- resident	Number reporting	No private bath or dilap.	No running water or dilap.	Total	Number reporting	1.51	Occupied by non- white	Number reporting	Average monthly rent (dollars)	Number reporting	Average value (dollars)
610	278990123 33333	29 526 337 140 11	250 4033 235 137	19 16 25 4			29 58 36 31 17 40 11	1 2 4	2 1	29 59 26 39 17 40 11	29 59 231 17 40	1.		1939 2939 253	52.00 42.78 38.33 51.77 48.00 33.33	20 310 19 130 5	6,490 5,716 6,490 7,978 8,576 7,663 10,300
511	1 23 4 56 7 90 111 12	4817 556 857 7337 1174 28	3350 3350 3511448 2624 2654 4	11623 11623	3	1 1	489766371363 117 28	1 2 1 2 5 1	1 4 1 1 1	797357 8372374 17 28	479 497 565 3723 1164 8	2 1 1 2 2 1		11113358 23358 520 4	3 4.58 4 6.23 4 1.00 4 2.45 5 5.5.5 1 4 3.64 4 3.00 4 6.1 3 4 6.1 0	230402 22402 2222 23240 2460 4674	7.586 7.100 6.908 6.825 7.521 7.050 8.461 7.130 6.729
612	1234567890	30 453 444 489 200 201 22	25326098333 3533343383 1239	5 2 0 8 8 9 2 2 7 4 3	1 1 3	1	7 3 5 4 8 9 0 0 1 2 2 3 5 2 2 5 2 5 2 5 2 5 5 5 5 5 5 5 5	1 1 1 4 1	4	3.5 4.2 4.4 4.8 4.8 2.0 2.7 2.2	30 45 42 44 48 20 20 27 22	R		5 1 2 9 6 7 9 2 7 5 3	37.60 44.75 47.22 47.20 52.57 46.00 41.71 36.60 44.00	220380868 22802187 115	7.8.6.0 9.1.3.1.7 9.6.2.9.6.5 8.8.9.3.7 7.7.9.4 8.7.9.4
	123 115 115 117 1190	31 12 10 48 33 22 237 36	22 10 9 37 39 190 27 30	81119	1. 1.	1 1 2 1	23		1 2 1	30 11 10 46 3 81 11 29 37	30 11 10 46 3 21 11 29 37 35		L	8 1 10 2 1 2 7	5 0.7 0	16 8 85	6,968 7,730 5,375 6,085 13,666 7,737 6,187 7,580 8,060 9,568
	21 23 23 24 25 26 26 26 26 26 26 27 26 27 26 27 26 27 26 27 26 27 26 27 26 27 26 27 26 27 26 27 26 27 26 27 27 27 27 27 27 27 27 27 27 27 27 27	1 5 4 4 5 5 5 5 5 5 6 3 6 6 5 5 5 5 6 3 6 6 5 5 5 6 3 6 6 5 5 6 5 6	4 4 4 3 4 7 4 1 4 2 2 5 2 6	20 16 4 13 19 4	1 1 9		1 5 4 2 8 8 1 4 2 0 6 5 5 5 5 6 3 4 5 5 6 5 6 5 6 5 6 5 6 5 6 5 6 5 6 5 6	1.	1	1 4 4 6 4 9 5 5 1 4 1 9 7 5 4 1	6 1 2 9		1 1 1 1 1 1 1 1 1 1 1 1 1 1 1 1 1 1 1 1	63 20 14 9 15 11	47.3.1 45.1.5 43.0.0 45.5.6 45.5.6 45.5.6 45.5.6	19 26 28 42 28 42 28 26 11 18	
	31 33 33 35 35 36 37 39 41	7 7 2 3 5 3 5 5 6 4 6 6	4 5 1 7 4 0 2 6 2 1 3 1	3 2 1 0 3 1 1 8 1 8 8 8		1 1	6 4 7 7 7 1 3 3 9 5 6 6 4 7 7 1 5 5 6 6 6 6 6 6 6 6 6 6 6 6 6 6 6 6 6			677 778 738 738 738 738 738	7 2 7 3 3 3 3 3 3 3 3 3 3 3 3 3 3 3 3 3	7 1. 3 9 9 9 8	1	25 3 4 3 1 3 1 4 5 6 6 6 6 6 6 6 6 6 6 6 6 6 6 6 6 6 6	4 4.96 4 7.70 4 9.09 4 7.83 5 0.55 5 5 6.66 3 8.83	1 2 1 0 1 0 1 4 1 8 1 2 8 1 2 5 1 2 2 5 2 5 2 5 1 2 2 5 5 2 5 5 2 5 5 2 5 5 5 5	9.108 10.5555 8.0877 9.7935 8.496 8.38
•	4 4 4 4 4 4 4 4 4 4 4 4 4 4 4 4 4 4 4	3 6 4 6 5 4 4 7 4 8 5 6	3 3 3 3 3 3 3 3 3 3 3 3 3 3 3 3 3 3 3	2 6 1 5 5 5 5 5 5 5 5 5	3 2 3 4	1	4 0 3 4 6 4 7 4 7 4 7 5 7 4	7 1	L	4 6 5 5 6 4 7 4 8 5 5 6 4 9 6 6 6 6 6 6 6 6 6 6 6 6 6 6 6 6 6	3 4 2 5 7 7 4 4 4 4 5 5 4	8 6 6 6 7 8 8 0	1 1 1	1 1 1 1	4 2.6 4 6.0 4 4.1 4 0.3 5 2.1 5 2.1 5 4 1.8	285 255 256 757 223 337 337 337 337 337	2 4.58 9 8.26 26 7.85 57 18.99 57 13.99 57 10.43 7
	55555555555555555555555555555555555555	5 3 5 7 5 9 4 4 9	8 5 3 8 8 9 8 3 3 9 3 3	7 1 1 5 5 7 7 1 1 5 7 7 1 1 1 1 1 1 1 1	5			5 5 7 7 7 7	3		B 5 1 3 8 5 7 4 7 4	7 6 0 6 7 7	1 1 1	.1	5 48.2 9 49.1 9 47.7	0 31 0 31 1 43 7 33 4 38	7.166 7.133 7.692 14.652 10.821 8.851
613		1 2 3 2 2	7 2	8 6 5	1		2 2			3 2		8 7 5		1	1	2	

Table 3.—CHARACTERISTICS OF HOUSING FOR CENSUS TRACTS, BY BLOCKS: 1950—Con.

		Al	l dwelling i	units by oc d tenure	cupancy		by co	velling u ndition a ing facili	nd l	Occ	upied dwel	ling uni	ts	Contra	et monthly ent ¹	Value ^t of or unit st	ne-dwelling ructures
Census tract	Block	Total	Owner occupied	Renter occupied	Vacant non- seasonal not dilap., for rent or sale	Other vacant and non- resident	Number reporting	No private bath or dilap.	No running water or dilap.	Total	Persons roon Number reporting		Occupied by non- white	Number reporting	Average monthly rent (dollars)	Number reporting	Average value (dollars)
613	45678901123 1123	2333244603 244466	3404628458 233323232124	4 3 1 7 20 32 36 14	1 1 1 1 1		238444697092 44092	1 3	1.23	3834798692 23333234456	238 334 334 238 476 468 552	4 6		43 67 286 15	36.50 66.00 41.33 41.47 34.46 32.41 47.66	221 3314 3314 329 1 809 1 809	12.65 11.32 9.13 9.13 9.18 7.50 7.63 7.85 7.81
	145 156 1199 201 224	448 552 488 330 176	33448 3397 330164	1 2 6 8 3 9 1 3 1 1	1	1	448 522 466 37 429 176	2		4882 54882 44882 75 15	43 38 52 41 48 38 41 29 17	1		11 67 37 13	5 4.7 2 5 1.8 3 5 0.7 1 8 2.6 6 4 5.4 2 6 8.3 3	21088887452 255522211	772 956 930 1082 1145 1203 1344 1217 1066
	25 26 27 28 29 30 31 33 34	2775530 2113023445 33445	665888068 11188888	1 11 2 2 8 3	1		7 27 15 12 30 32 44 35	1	1	775202245 21302245	775 1130 234 334 344 35			1 11 2 8 3	4 0.4 5 4 2.5 0 5 6.6 6	6553281582	9.33 8.46 8.46 1.36 1.283 1.474 10.93 10.65
	356 37 38 39 401 42 43 44	45 167 488 17 20 27 10 38	31774886486 1286 36486	1 0 1 0 1 1 4 4 9 9 4 3 2 2		1.	45678 4478 46760 2798	1	1	4567 4867 487 170 27108	456 477 477 206 200 38	1		1041038842212	37.60 119.50 46.90 44.03 33.38 39.85	248549421271 271	8.95 9.16 8.16 7.27 1.28 7.63 8.75 8.75 8.75
	4478901234 44555555	63306258796	5223950565 5223211221	85 23 23 20 27 13	1 1 1 1	1	5323333221	3 1 1 9 1	1 1 9 1	63296157695 333333333	5529 5529 5535 5535 5669 15	1 2 3	1	852220813	3 4.52 4 9.8 0 2 6.3 0 2 7.2 1 5 2.6 6	322351748455 2255	8.1.6.5 7.5.5 9.4.2.6 9.6.0 9.8.3 8.8.3
	5789012345 5666655	133335533567 27	17 3326 3366 17 33343	1 3 3 3 4 3 9 2 2 3	2 1		13359053567 553567	16	16	182590633366 33566	1825 906 835 553 553 3366	3		1 4 3 3 8 3 9 8 2 3	31.25 36.66 27.43 27.58	172 329 355 178 333 20	7.1 7.4 7.8 7.9 1 0.0 9.5 9.0 9.1 7.7
	667 679 70 71 72 73 74 75	2988 4527 1374 34	5988988896	5 6 3 5 3 5 3 1 7	1		188 137 487 203 123 23	2		20 19 38 45 27 13 13 33	20 19 38 489 27 137 3	34	1	4 6633 53 11 17	5 2.5 0 3 7.8 3 3 4.0 5 3 2.3 6 4 9.2 0 4 1.6 6	16 32 11 17 16 24 10	9.3 8.0 7.6 8.2 7.5 8.5 7.9 7.5 7.8
	778 779 81 82 83 84 85	3833847454 2222	27183356120 23112222	5 7 4 29 7 3	2 1 2	1 1 1	33332 3332 44645 2234	3 2 1 3 1	3 2 1 3 1	3883388648	38 32 33 42 21 26 24 22	1	a 2	7 1 3	3 6 2 0 4 5 2 8 4 1 3 3 2 7 1 4 2 7 2 8 2 6 6 6 4 7 7 5	26 25 33 13 13 24 20 21	7.5 8.9 8.9 8.9 9.4 8.3 8.3 8.2 8.8
	8 8 8 9	2 3 3	S 1	2			23			23	22			1 1		20	9,1
614	23	16	15 5	1		2	167			1.6	1.6		L	1	*	15	9.5

DETROIT, MICH.

Table 3.—CHARACTERISTICS OF HOUSING FOR CENSUS TRACTS, BY BLOCKS: 1950—Con.

		Al	l dwelling i an	inits by oc d tenure	cupancy		by co	velling us ndition a ing facili	nd	Occ	upied dwel	ling uni	ts	Contrac 1	et monthly ent ¹	Value ² of o unit st	ne-dwelling- ructures
Census tract	Block	Total	Owner occupied	Renter occupied	Vacant non- seasonal not dilap., for rent or sale	and non-	Number reporting	No private bath or dilap.	No running water or dilap.	Total	Persons room Number reporting	per 1.51 or more	Occupied by non- white	Number reporting	Average monthly rent (dollars)	Number reporting	Average value (dollars)
614	45678901123 11123	18828888889	13698166630 12222239	1 1 3 3 1 1 2 4	2	1	12603467744 12222222222222222222222222222222222	5	8	1222277654 222222229	1260 2246 2265 2265 239			13311 224	9 6.6 6 7 1.6 6 3 6.2 5	12598156633 11222228	10.2584 10.2584 10.2584 10.3957 111.7100 111.8432 19.732
	11567890131 111222234	319 38 39 40 38 36 41 20	308 337 339 336 335 410	1 1 2 1 2 1		1	319 337 337 340 376 410	2	1	419 339 337 408 410	419 3397 338 407 335 410	1 1 1		1 1 1		4 30 38 36 37 39 34 35 420	5,875 10,186 11,1761 11,5640 11,504 10,544 10,546 10,805
	2678901234 282333333	19 30 32 14 18 26 29 17 29	149 303 149 128 1727	1 1 3 3	1	14	190333311969169	2	3	140 331 1179 2979 12979	140 3147 9 12979	1.	r	1 1 2	5 6.6 6	1499214912876	11128 100516 105916 130611 1116185 12153 11153
	3567 337 333 441 443 444	30 334 334 332 29 27	31 29 333 331 307 27 27	1 1 1 2	1	1 1	3933109 33333333333333333333333333333333	2	2	392341 3924 3341 3947 29470	39841999370	1		2		319223333333333333333333333333333333333	12.267 11.8403 11.2.32602 11.5.5714 20.7.142 87.833
	4 6 7 8 9 0 1 2 3 4 4 5 5 5 5 5 5 5 5 5 5 5 5 5 5 5 5 5	1343 430 440 2314 224	59 28 27 15 22 22 22 22	75153 1536554 2311	2 1 1		11430621462	3	1	12 34 43 40 20 31 23 25	11 34 43 40 60 31 25 23	1		75 114 136 632 11	8 9.2 8 9 0.8 6 8 6.7 1 8 9.6 9 8 9.3 3 6 9.3 3 4 3.6 6	2967 227 1222 1222 2222	9.436 8.788 8.248 8.664 11.270 9.240 10.504 10.727
	5678901234 5555666666	20 31 43 22 27 32 30 43	18 29 30 30 37 29 27 28 36 36	1116221145	1 1 2 1 1 2 1 2 2		190 311 432 27 339 43	1.	1	19 30 31 42 21 27 30 29 41	31 42 21 27 30 29	2 3	ιl	1 1 1 5 2 1 1 4 5	7 8.0 0 4 3.5 0 4 2.0 0	16 27 29 28 22	10.576 8.731 7.766 7.604 9,387 10.379 11.497 9,176 8.870
	66678 6678 6677 66777777777777777777777	324 321 325 221 326 228 228 288	29 24 30 22 20 31 26 23	3 1 2 1 1 2 2 1 2 1 2 1	а		3 4 1 1 5 1 2 6 4 8 6 4 8 6 6 8 6 6			3 4 4 1 1 2 6 4 6 4 6 3 3 4 6 3 3 6 4 6 3 3 6 4 6 3 3 6 4 6 3 3 6 6 4 6 6 3 6 6 6 6	2 4 3 0 2 4 2 1 3 2 2 6 2 4 2 6	1	L	1 1 2 1 2	31.66	28 24 300 21 31 22 21 17	8,982 10,404 11,040 9,375 7,747 8,358 9,188 10,877 11,447
	7767789 7789 888888888888888888888888888	19 17 29 31 39 24 17 236 26	17 17 22 29 37 21 15 19	1 4 1 1 2	1 3 1 1 2		1 9 1 7 2 9 3 1 3 9 2 4 1 7 2 6	1 2	1	1 7 6 3 0 8 4 7 1 2 4 6 8 8 8 8 8 8 8 8 8 8 8 8 8 8 8 8 8 8	17 26 30 38 24 17 21			1 3 1 1 1 3 5	5 4.3 3 3 9.4 0	29 35 23 13 15	11.783 9.813 8.973 9.364 8.644 8.620 11.646 10.43
	87 88 89 90 91 92 93	17 19 31 26	14 18 25 20 21 23	3 1 5	1		1 69 29 26 25 25 21	1	. 1.	1 7 1 9 3 0 2 5 2 5 3 5	1 9 3 0 3 0 3 5 2 2 3 5 2 5 2 5		2	1 1 5 5 2	5 3.8 0 5 3.6 0		10.83 10.20 8.65 10.60 10.30 8.89

Table 3.—CHARACTERISTICS OF HOUSING FOR CENSUS TRACTS, BY BLOCKS: 1950—Con.

		А	ll dwelling ar	units by oo d tenure	eupancy		All d by ec plumb	welling u ondition a oing facil	nits .nd ities	Occ	cupied dwe	lling un	its		ct monthly rent ¹	Value* of o	ne-dwelling-
Census tract	Block	Total	Owner occupied	Renter occupied	Vacant non- seasonal not dilap., for rent or sale	Other vacant and non- resident	Number reporting	No private bath or dilap.	No running water or dilap.	Total	Persons room Number reporting		Occupied by non- white	Number reporting	Average monthly rent (dollars)	Number reporting	Average value (dollars)
614	94 95 96 97 98	20 28 31 30 32	17 25 30 29 29	3 3 8 8	1 1		207092 2092	1		20 28 30 30 31	20 20 30 31	1		ମମ ଅପ	4 8.3 3 4 5.0 0	16 22 29 28 27	10.475 10.300 10.465 9.117 9.022
615	1 3 4 5 6 7 8 9 10	1 11 113 114 115 116 420	72 114 20 138 29	3 1 3 1 1 1 1	1 3	1	113 114 120 160 420	1	4 1	10 114 151 14 39 30	10 13 14 15 21 14 38	1	:	21311111	3 6.3 3	6 12 11 13 16 13 38 29	7.333 6.641 5.436 7.630 7.231 11.071 8.189
	156789012889	21 25 8 15 11 30 15 22 3	203846512 1 21 22 3	1584 1	2	1	20585105323 1135323	1 1 2	1	23851775323 11275323	193 8 151 117 127 132 223	1.	1.	1 3 3 3 1	39.33 31.66 38.33	20 20 14 6 26 10 22 22	7.65 0 7.77 0 6.53 7 7.87 1 5.75 0 9.65 0 9.65 0
	33123456890 3333333333333	20 153 175 94 346 30	185365 16583219	1 1 4 1	1 2 1		2053759 1759 4469	1	1	19537584250	19 15 3 17 5 8 4 32 30	2		1 4 1	93.75	185 153 157 3198	7.80 0 7.82 6 7.33 3 8.08 6 8.50 7 6.43 3 7.87 7 11.83 2
	1345678901 444455	303 234 236 47 330 401 168	20 21 23 41 29 33 46 11 34	1 26 1 64 23	911	1.	303 234 246 471 400 516 38	1 4 1 1 2 2 1	1 4 1 2 2 1	2236709067 24335137	22367990 23567990 137	1 1		1 26 1 7 4 23	6 4.66 4 3.28 4 1.50 5 0.00	000326556433 22222324433	10.580 8750 9.086 9.259 8.410 9.242 8.036 9.466 9.468
	2345678901 5555555566	30 30 37 40 37 27 34 33 22	27835 225 404 3330 1	2 5 2 1	1 2 10 2 1		3807976338 33333338	2	2	9887056338 24323332	9887956388 88883338338	2 3 1		5 3 1	5 5 .2 0	7894886391 2212338382	8.52 22 10.73 55 11.00 00 10.25 07 9.09 06 8.62 33 8.87 44 9.08 0
	6545678901 66666677	167533 4233 12748 1169	15562 323 123 123 1667	2 2 1 4 2 1	1 7 1 2 1 8		157533 4533 12748 1169	2 1	1. 1.	12783362 2321262 127	157 383 233 126 317 167	1		1 2 1 3 2 1	88.00	1232128B546	8.566 6.650 7.528 7.528 7.633 7.633 5.989 5.946 7.405 7.405
	723 734 756 777 778 88 8	1 77689233546 223353525 2 3 7	107 255 266 270 331 28 320 29	2 11222726 7	1	1	1 37 58 89 8 3 3 5 3 4 6 3 7	1 1 1	1	1 22233546 6	1767923546 6	2 1 1		2 1222726 4	47.57 61.50 72.75	963247 2227 2317 26	8.411 8.500 9.004 10.754 10.611 9.7375 10.535 12.305
616	1 2 3 4 5	16 439 37 33	14 39 26 32 31	2 3 3 3	1	1 2	16 42 29 37 33			16 42 29 35 31	16 42 29 35	1		28 44 33 22	5 2.00 5 1.66	11 34 22 30	1145 4 1223 5 1293 1 1218 3 1026 4

Table 3.—CHARACTERISTICS OF HOUSING FOR CENSUS TRACTS, BY BLOCKS: 1950—Con.

		Al	ll dwelling an	units by oo d tenure	cupancy		by co	velling un ndition a ing facili	ınd	Occ	upied dwel	ling un	ts		ct monthly ent ¹	Value* of o unit st	ne-dwelling- ructures
Census tract	Block	Total	Owner occupied	Renter occupied	Vacant non- seasonal not dilap., for rent or sale	and non-	Number reporting	No private bath or dilap.	No running water or dilap,	Total	Persons roon Number reporting		Occupied by non- white	Number reporting	Average monthly rent (dollars)	Number reporting	Average value (dollars)
616	67 8 112 113 114 115 116 117	7590795709 2214334352	22 17 40 33 44 42 423	311 2 1286	1	1 3 1	221479 2479 1479 34789	2 1 1	1	82145595609 2014352	6280695609 8214334352	1 1 1 2		3 1 1 2 2 8 4	33.33 46.50 4125	239 196 332 338 443 339	8,221 8,357 8,434 8,556 8,556 11,784 11,557 12,81
	1901234012 220123	6 376 29 348 23 150 30	64695539311399	7 10 6 5 2	3 2 2		61 376 293 833 235 300	1		6.169 3769 318 21309	61 376 290 338 21 309	1		7 9 8 4 2	4 6.4 2 5 1.5 5 7 8.1 2 4 6.5 0	56 29 32 23 23 23 23 23 23 23 28 28 28 28 28 28 28 28 28 28 28 28 28	12900 13218 12865 10441 8091 9595 10436 10220 11178
	3345 335 336 339 441 443	194331 3348 3365 5555 5555	1538 383 285 285 284 461	41581532711	1	1 1	13317865542 5555	1.	1	1331805433 4333555555	19431 331 437 85 55 55	1.1		5 7 116327 10	7 1.6 6 6 9.0 0 6 12.0 0 4 3.3 3 4 5.5 7 4 2.0 0	12 31 24 23 17 18 18 32 43 33	10.708 9.518.956 14.083 13.956 12.950 11.472 10.953 10.818 11.945
	4 4 4 5 4 6 4 7 4 8 5 0 5 1	3 2 6 4 4 5 5 4 3 1 2	29 22 40 22 40	3 1 3 3		1 3	32 33 40 24 43	1	1	3 2 2 5 4 1 2 5 4 3	32 23 41 24 43	1 2		22 ± 23 m	3 5.0 0	26 21 40 18 36	10.423 8.657 8.782 8.777 8.813
	5 3 5 4 5 5	17 22 24	17 22 22	1		1	17 21 22			17 22 23	17 21 22					17 21 21	8,488 8,704 7,957
	56 57 58 59 60 61	25 30 33 27 33 21	21 26 25 22 24 14	4 4 8 5 9 7			24 30 33 27 33 21			25 30 33 27 33 21	25 30 33 27 33 21	1 1		4 4 8 3 9 6	43.50 43.75 47.00 47.00 35.44 45.00	18 20 17 17 17 8	10305 11725 12500 12776 11476 8937
651	23456679 1112	14855999544	11295860 143295860 14324063	3 3 4 6 1 3 5 8 1	,	1	1484899297334434	4 1	2 4 1	14255599544 2244 2444	142 254 409 284 404 244 244	21 12 22 22 22		3 1 4 6 1 3 5 8	1 0 3.3 3 5 6.2 5 5 9,3 3 3 9.6 6 4 8.8 0 4 3.3 7	11 377 13 16 446 23 37 11	9.636 9.402 8.623 13.69 7.142 9.81 9.57
	1156789 11212 1122 1222	99 36 31 40 136 27 48	496 2910 2910 310 324 162 42	1 8 8 3 3 3 6	1 1 1	1	99611024606 3413224	ಜ		89 26 39 25 39 12 35 27 28 48	8950925714 335714	1 1 1		1 8 2 4 3 6	4 9.5 0 5 1.0 0 5 7.5 0 5 0.0 0 8 7.3 3 6 2.5 0	3958890467 328833813	9.666 10.576 6.766 6.489 10.757 9.388 10.326 7.408 11.356 12.410
	2345 2357 2367 2390 332 332	446 177 377 119 119 125	36 11 13 26 18 18 18 22	5 4 4 4 1.0 8 1.2 1.2 1.2 1.	1 2	1	416766699823			4357 17637 199 199 113	42 157 379 199 113			5 4 4 10 8 2 1 2	8 0.60 7 7.50 5 1.25 4 9.00 5 0.7 5	3 4 8 8 1 9 2 2 1 7 1 6 4 7 2 1	13.108 10.212 9.750 10.531 10.886 10.892 10.892 8.928
	334 366 378 39	20 4 23 18 21 27	18 4 15 15 12 9	8 3 9 18			20 23 17 21 27	1. 5	1.4	20 4 23 18 21 27	19 4 23 16 21 27	2	3	2 6 3 8 18	4 3.0 0 5 5.0 0 4 6.1 2 3 4.6 1	8	10.533 11.333 10.590 18.409 19.963
652	1	29	82	6	1		27			28	88			6	60.66	18	13.08

Table 3.—CHARACTERISTICS OF HOUSING FOR CENSUS TRACTS, BY BLOCKS: 1950—Con.

	T	able 3	-CHAR	ACTE	RISTIC	SOF	HOUS	ING	FOR	CENSU	S TRA	CTS,	BY BI	LOCKS:	1950 — Co	n.	
		Al		units by or d tenure	cupancy		by co	velling ur ndition a ing facili	nd	Осс	upied dwel	lling uni	ts	Contra	ct monthly rent ¹	Value' of or unit st	ne-dwelling- ructures
Census tract	Block	Total	Owner occupied	Renter occupied	Vacant non- seasonal not dilap., for rent or sale	Other vacant and non- resident	Number reporting	No private bath or dilap.	No running water or dilap,	Total	Persons roon Number reporting		Occupied by non- white	Number reporting	Average monthly rent (dollars)	Number reporting	Average value (dollars)
652	23 44 56 7 8 9 10 11	52985734409	9536613651 22322533553	6669850847 11 1	1 1 1 1	2	5298573399 3333344399			3195463 3333344398	35175546333444388	1		65 69 81 148 74 16	504.008 504.0884 600.603.1140 605.7155	21 20 24 21 22 23 24 28 29	157653 15833 13438 118838 116836 10804 112077 11444
	123 145 156 178 190 21	52345576816 53345553324	245330177095 33773395	3 2 5 6 1 1 2 0 0 8 8 1 1 1	1 1		5609923556816 5556816			5609 411 557 538 46	52311555806	1 1		29 56 10 18 19 8 7	50.34 47.20 55.50 46.11 53.94 48.62 57.14 50.18	16 27 27 22 22 22 23 26 38	9.062 10.000 12.089 11.0350 11.045 11.194 11.045 12.012
	22 23 24 25 26 27 28 29 30	504234750874504870	3397855899 23333312	14 12 15 10 15 7	3	1 1 3 3	451 433 445 446 2740	1 2	1	4745 4345 445 445 445 445 445	452 412 445 445 456 40	1 1 1		1390 10560 15760	5 0.3 8 4 9.1 0 4 5.4 0 4 7.0 0 4 7.0 0 4 7.5 3 4 1.2 0 5 8.4 0	272 2215 225 235 235 235 231 2121	11.037 11.300 10.095 10.404 10.384 9.750 11.316 10.683 12.000
	32 33 34 35 36	59 52 24 55 11	42 31 14 45 10	16 21 10 10		1.	58 51 24 55 11	3		58 52 24 55 10	58 52 24 55 10	1		16 21 10 10	5 2.3 1 4 8.9 0 3 6.8 0 5 6.0 0	27 22 10 3	11325 10818 10900 10632 10857
653	123 45 67 89 10	3213 3333 387 387 380 350 406	2068 2250 230 230 230 230 230 230 230 230 230 23	1 0 4 3 9 6 7 3 4 6 8 1 1	1 2 4 1	1 1 1 2 1	3133 333 377 2634 339	1	1	30 31 334 366 70 38 44	39 314 335 226 537 44	1		10 4 39 6 7 32 6 7 8	53.70 51.25 45.00 40.44 53.57 49.28 48.50 57.15 57.87	3151612465 1222132465	14884 13924 13928 113928 105590 125600 121600
	11 12 13 14 15 16 17 18 19 20	3 8 3 5 3 5 5 5 3 7 3 7 2 3 4 6 4 2	275828115933	11 61 65 55 87 9	1	2 1	3 5 5 5 5 7 6 5 6 8 4 4 4			3543 3534663 353663 442	3 8 5 3 3 3 5 3 3 5 5 3 3 5 5 3 4 6 2 4 2 6 4 2 6 6 4 2 6 6 6 6 6 6 6 6	1 1		10 6 21 6 4 6 7	5 3 2 0 4 9 6 6 5 5 0 4 6 3 8 5 5 6 6 5 5 3 2 5 4 9 4 2 5 1 1 1	2 1537 436 12 1 2 2 2 2 2 2 3 3 1 3 3	11.442 10.900 10.673 12.962 10.966 10.866 11.818 11.234 11.500
	2234567890 222222222	42343394853455542	2958 337 3311 332 33333333333333333333333333	13857 1128 1159	1	3 1 1	4 1 3 4 9 8 5 9 2 5 2 4 5 5 2	2	1	4339 4339 459 459 451	423 433 339 445 445 441 541			1 2 8 5 7 1.0 1 2 7 1.1 5 9	5 5.3 3 4 7.7 5 4 7.6 0 4 9.1 4 4 9.1 0 4 6.5 0 5 3.1 4 4 1.5 0 5 8.2 2	\$56564566584 \$288888888888888888888888888888888888	11.760 9,903 10.133 9.657 9.137 10.080 12.0030 9.221 9.916
	31 32 33 34 35	53 53 36 21 28	34 38 20 17 18	18 15 12 4 10		1 4	53 53 32 21 27			52 53 23 21 28	52 53 32 21 28			17 14 11 4 9	4 3.4 7 4 7.28 4 3.8 1 5 5.0 0 4 9.5 5	23 26 12 13 12	9.695 9.03 9.583 10.423 8.541
654	1 2 3 4 5 6 7 8 9 0	32734685438036 85438036	31945587340 2274440	8899141475	2	1 23	32623628026 35436885	1 1 1	1 1	3973 6346 548 557 857	3862846 6245542 357085		3	77 28 35 20 14 10 13 34 14	5 2.8 5.7 4 9.5 7 4 9.5 7 4 9.5 7 4 9.5 7 4 9.5 7 4 9.5 7 4 9.5 7 4 9.5 8 5 4 4.5 3.0 8 5 4 4.5 8 5 8 6 6 6 6 6 6 6 6 6 6 6 6 6 6 6 6	11750270557	13776 115050 115050 116075 111075 111776 111777
	11	56	32 37	3 1 1 7	ន	1	6 3 5 3	2	. 2	63 54	6 3 5 4		1.	3 0 1 7	4 3.3 0 4 8.7 6	20	8.176 9.975

Table 3.—CHARACTERISTICS OF HOUSING FOR CENSUS TRACTS BY BLOCKS: 1950—Con.

W			l dwelling	units by oc		*******	All dy	velling ur	nits		supied dwel		-	Contra	et monthly	Value* of o	ne-dwelling-
			an	d tenure	Vacant			ing facili			Persons				rent ^t	unit s	tructures
Census tract	Block	Total	Owner occupied	Renter occupied	non- seasonal not dilap., for rent or sale	Other vacant and non- resident	Number reporting	No private bath or dilap.	No running water or dilap.	Total	Number reporting		Occupied by non- white	Number reporting	Average monthly rent (dollars)	Number reporting	Average value (dollars)
654	11456789012 112222	177613301084 5584 5584	5223560135 3323523531	56247639659 129659	3 1 2 1 3	2	37022 682 641 640 446 523	1 1 1	1	414 686 701 639 748 52	999560999688 660999688	1 1		6394419538 35381 12	4 6.2.3 2 4 6.2.3 2 4 4 0.3.7 2 4 0.3.7 5 4 6.9.9 6 5 1.1 2	31008299122122122122	111273 99900 88111 90584 105803 105803 19683
	22222222222222222222222222222222222222	5522455522996	3563 114 4064 11375	16 18 9 15 9 7 62 1	3	2	457 144 534 167 196	1 1 1	. 1	55245551996 153211	9422444489996			16 18 9 15 9 7 62 1	43.75 50.88 3433 47.20 44.88 51.28 57.50	313 1149 115 15 15	9.435 9.108 9.6914 8.6916 8.6956 8.6956 9.400 6.400 6.60
	3 4 3 5 3 6	31 84	23 51	3 3			23 82	1		31 84	31. 84	1 1		8 31.	3937 41.06	17 38	13541 9157
655	1234567890	5 8 4 190 120 446 192 741	2 9 9 0 6 8 2 4 3 2 4 1 1 1 1 1 1	2 B 1 9 4 4 4 4 1 1 5 2 2 9 0 3 0	4	1	5799 100 120 406 469 369 41	279 338 554 3	37 31 62 52 1	5 8 9 1 0 1 2 4 0 6 4 6 9 3 7 0 4 1	578 10 12 40 46 191 70 41	247	1 1 1 1	281 334 164 129 27	2 6.2 1 3 8.4 4 3 0.2 5 3 5.3 7 3 8.9 2 3 0.6 0 2 6.2 5 3 9.8 5	5957 1860 1163 4	456078600518 5602860518 56588 5788
	11 12 13 14	26 42 27 11	10 12 13	1.6 2.8 1.4 7	8		25 42 27 11	1		26 40 27 11	26 40 27 11	1		15 28 14 7	37.60 41.46 69.14 36.42	5 7 11	6,400 7,928 7,163
656	123456789 10	6481 57836 5543386	37 35 39 42 17 37 23 24 23 33	26678483 126678483	3 1 2	1 1 1	648 488 773 5433 332 46	1 2 1 3	1 1 1	38 481 5783 5420 235 4302 4302 4302 4302	6771 5713 54292 4292 45	1		24 110 35 166 27 48 12	4 4.3 7 4 3.4 5 5 1.8 0 4 3.8 2 6 0.9 3 4 3.3 4 5 0.0 0 4 3.7 5 4 4.0 0 4 2.5 8	2791956298 12298	9.010 9.037 10.3666 10.6611 10.6300 8.6345 9.5784 8.428
	11234567890	36445 628 448 337 337	22559652423 2252 3333333	7583216254	2	1	36 43 52 60 44 36 37 36	1	1 1	3 4 4 3 5 3 6 2 4 4 3 6 3 7 3 7	32 42 53 60 43 35 37 37			85 157 22 206 25 4	41.87 43.33 45.23 54.00 57.20 62.66 49.00 56.00	210220 22048 23000 23000 26	9190 9185 11613 120500 11778 11906 11728 12930 12192
	1234567890 113 22222222222	3333715769 20	99921383536 11	113332222222222222222222222222222222222	1 1 3	1 1 1	300233715769 520 520 520 520 520 520 520 520 520 520	1	1	299 3326 336 5768 233	29923360 33360 5767 233	1	-	1222455		20 21	13.78905 12.78905 12.78905 12.55323 12.2405 13.45009 13.4540 15.02 15.02 15.02
4	3 8	24 29	29		1		24 29		, .	29	89			11	4.5.27	29	1.4.568
6 5 7	123344556789910	46 777 377 345 436 439 429	310667129438 27129438	12 46 10 10 3 13 7 5	3	2 1	37 37 34 44 35 29	1 1 1	1	436 766 3745 3456 3998	7 6 3 6 3 7 3 4 4 4 3 6 2 9 3 8		L	1 1 2 3 1 1 1 7 5 6	5 0.0 0 4 6.0 0 4 1.7 0 4 9.6 6 4 2.9 0 5 6.4 2 4 0.4 0	11 20 21 28 23 20 19	9.075 9.575 9.575 9.4834 13.936 113.478

Table 3.—CHARACTERISTICS OF HOUSING FOR CENSUS TRACTS, BY BLOCKS: 1950—Con.

		Al	l dwelling an	units by od	cupancy		by co	velling ur ndition a ing facili	nd	Occ	upied dwel	ling un	ts		et monthly rent ¹	Value of or unit st	ne-dwelling- ructures
Census tract	Block	Total	Owner accupied	Renter occupied	Vacant non- seasonal not dilap., for rent or sale	Other vacant and non- resident	Number reporting	No private bath or dilap.	No running water or dilap.	Total	Persons room Number reporting		Occupied by non- white	Number reporting	Average monthly rent (dollars)	Number reporting	Average value (dollars)
657	11	25 23	25 23				25 23			25 23	25 23					25	15920 15318
658	1 2 3 4 5 6 7 8 9	290 553 444 610 893 452	19 27 33 44 38 67 33 30	10 23 10 30 22 20 10 22	2		29 53 44 64 18 59 43 52	1 1 1 1	3	29 53 44 610 57 432	29 49 43 42 62 8 57 43	1 1 1		220 220 220 220 220 201	35.55 42.54 37.70 47.35 41.10 37.20 43.28	11 20 28 42 55 28 14	8745 7360 7200 9075 7045 7180 7020 8320 7028 7407
	11 12 13 14 15 16	46 47 28 70 38 57 36	34 30 24 45 32 34 16	12 17 23 26 20	1 1	1	46 468 688 537 36	1	1	467 467 688 556 356	46 47 27 67 38 56 36	2		1163 225 220 20	4 6.63 4 4.50 3 6.00 4 7.50 4 5.80 4 6.82 4 5.45	28 27 22 29 30 22 10	7,910 8211 6,586 7,006 8,746 7,827 8,350
659	1234567890 10	825 307 339 479 339 441 56	651 181 2257 237 3305	11121112111	1 1	1 1	7650 4788 347 344 414 54	1 2 5 2	1 1 5 2	139779994 822473345416	839 479 439 441 55	1		14 12 10 24 12 83 13 7	4 2.4 1 4 2.4 1 4 6.8 6 4 4.8 3 3 3 7.5 4 8 7.5 4 4 7.1 4 4 3 3.1 4	5 1111222222 5 11112222222	5332333535353535353535353535353535355355
	13345678901 11521 11901	4514 554 554 734 823 4	36 35 33 33 48 11 16 22 21	96931353199 10000000000000000000000000000000000	1	1	440 555 5542 366 39	2		45135543 555573234 40	45135548 55555738709	1		9291831297 121297	4 4.1.1 4 5.2.6 4 7.2.2.8 4 7.2.2.3 4 6.3.3.7 4 3.3.3.2 5 3.3.5.2	281 223 197 279 137	8.5355 9.2660 9.26527 8.647712 8.07246 9.4462
	2 2 2 3 2 4	47 52 28	3 4 3 0 2 2	13 22 6			4 6 5 2 2 8	1		47 52 28	47 52 28			13 31 5	4 8.7 6 4 3.3 3 4 1.2 0	28 18 18	9.750 9.083 9.694
660	1234567890 10	1988 2814 2314 133463	972000 22200 1302 132	1 1 2 1 2 1 2	13		9810 8810 1141 33453			98801183553 13353	98281193 221123 3423	1		12111		9610091 20991 209110	11.444 113.848 113.645 113.649 113.649 113.6707 111.900
	112 134 1167 11890	26 418 24 217 237 53 53	214 377 366 110 375 353	5 7 1 1 3 1 1	222	. 1	25973072653 2212353			2613495 2195 21753 2333 2	29809517752 21752			4 6 1 3 1 1	7 7.50 5 7.00 7 3.3 3	26	126551 126551 126978 127718 127718 1345527 13445 13445 11340
	2234567890 2232222223	41 215 40 28 16 15 37 40	221175525252 2275525252 2375525253	19 3 2 3 1 7 5 3	1 1 2 1		1040465960 4211234			411 314 328 153 337 337 339	401339853398513979	.1		18 3 23 3 16 4 4	4 6.2 7 4 8.3 3 7 0.6 6 8 5.1 6 4 1.2 5 6 5.0 0	21 29 36 21 12 12 22 30	8.35 0 11.95 2 12.74 1 13.06 1 14.14 2 13.24 1 12.92 7 12.23 3 12.20 6
	31 333 334 355 37 38	2646 2671 2671 3172	21 160 29 38 150	4 7 5 8 3 1 2	1 1 2	1	26 24 26 37 40 29 17 20	3		253 257 429 122	25 25 25 37 407 121	1		365831 2	5 0.00 5 5.33 4 9.00 4 0.87 5 6.00	12 18 23	9,905 7,985 9,077 10,939 11,214 11,750 11,585 10,685

Table 3.—CHARACTERISTICS OF HOUSING FOR CENSUS TRACTS, BY BLOCKS: 1950—Con.

		A	ll dwelling ar	units.by o	ecupancy		by co	welling u indition a ing facil	nd	Oc	cupied dwe	lling un	its		et monthly rent ¹	Value of c	ne-dwelling tructures
Census tract	Block	Total	Owner occupied	Renter occupied	Vacant non- seasonal not dilap., for rent or sale	Other vacant and non- resident	Number reporting	No private bath or dilap.	No running water or dilap.	Total	Persons roor Number reporting		Occupied by non- white	Number reporting	Average monthly rent (dollars)	Number reporting	Average value (dollars)
660	39012344544544544544544544544544545445454545	8025058692 4132465354	3031570228 4122245228 52	5 8 4 14 18 14 7	1		41025035371 4653371	1	1	40115958698 65354	470 1315 235 558 558 554	3		4 8 4 14 16 16 12	4725 51.62 47355 39.60 464663 48.83	5 99680 112355418 1418	10.488 10.188 9.018 8.723 8.739 8.832 6.8317 13.18
	9012345678 55555555555555555555555555555555555	60 80 5 6 47 48 44 22 25 13	22 666 38 19 28 38 19 10	37 112 25 19 4 53	1 1	3 1 1	608 506 468 432 835 13			5900 5800 447 422 432 13	59 79 50 43 47 41 22 24	1.		31406494453	539.0 479.16 479.16 443.775 443.775 633.0	147 30 102 346 1179	12.70° 9.445 9.17° 8.220° 9.57° 11.16° 12.59° 10.41° 11.50°
	590234566789	462377994184 514	31 14 18 18 10 2 39 30	1584 179 272 4954	8	1 2 1	461 2367 377 4667 14	3 3 3	1 1 1	462243577 48884 14	46224577 4577 8574	1 1 1	1.	1 8 3 3 9 6 2 2 7 5 4 2 4 2 4	5 2.8 3 5 0.7 5 4 3.1 7 6 1.0 0 5 4.7 7 4 3.2 6 6 0.8 0 4 3.1 2 4 9.5 0	2 5 8 2 1 9 5 2 8 8 7 1 1 7 1 1 7	8.95 8.98 9.16 9.88 8.15 10.10 8.34 8.16 8.42
661	70 123456890111	1 2 1641334344417837	2 147 287 315 122 25 122 25	10 26 22 76 12 12 10	1.	1	1 0 1 6 6 3 1 3 4 4 4 1 7 2 3 7	1 1	1 1	1 1333436372727	1 13234163727	1		9 2627613 111	43.33 33.00 39.00 38.56 47.76 43.00 49.18	1 2164353700	56.355 6.997 7.062 8.497 8.497
	123 134 145 116 117 1189 21	210 76 319 283 794 844 444 71	1462377652753277	6328 828 817 828 1143	1	1 1 1 3 1	1905 1805 1832 1832 1832 1832 1832 1832 1832 1832	2 7 4	1	209411833773334410	20 79 74 31 78 83 44 41	1	2	40008185033 22 2 2111	4 5 5 5 5 5 5 6 5 6 5 6 6 6 6 6 6 6 6 6	7 41 40 14 41 39 38 19 46	9,3382 5,3382 7,735 84,773 7,375 55,45
	2345678901 22222223	31 27 79 47 102 105 67 760	169565855635604	1 4 8 1 4 1 1 5 5 1 5 5 1 1 5 8 4	1 1 1	1 1	31 27 79 464 101 51 67 79	2 2 4	z	37777301788 15678	287 776 4639 4639 56788	22 21 22 1		11 8 14 15 34 10 14 17	3.6.18 41.55 39.3.6 337.00 377.08 4.8.2 31.2 31.2 31.2 31.2 31.2 31.2	7559 559 333 49 423 551	7.71 8.90 7.90 7.17 8.15 8.27 7.35 6.92
	33345 3357 3390 412	487349803543	4645 5658998 38	20 17 17 33 21 14 11	1 2		4773 663 998 1030 42	2		48632980303 154	4862 989 103 48	1	**************************************	16 17 3 3 1 11	30.75 32.31 38.25 38.53 38.30 50.00 34.09 38.40	3559 536 537 370 24	7.55 7.22 7.81 9.41 6.50 8.33 7.31 7.16
662	123455678910	21 29 34 66 51 71 76	117 273 4813 236 499	91758934 1193484	1 1 1 1 1 1	1	244066161657765	2152454131	3 2 2 4 1	28486060776	2074860558565565665566666666666666666666666	2 1 1 2 2 1	2133	1097 14691 1194 2263	37.00 42.11 28.71 37.57 42.52 43.52 43.42 37.43 37.43 37.43	5625246931 1234213331	6,45 5,72 5,73 6,33 6,03 6,03 5,80 5,80 5,75

Table 3.—CHARACTERISTICS OF HOUSING FOR CENSUS TRACTS, BY BLOCKS: 1950—Con.

		Al	l dwelling an	units by oo d tenure	cupancy		by co	velling u ndition a ing facili	nd	Occ	cupied dwe	lling un	ita		et monthly rent ⁱ		ne-dwelling- ructures
Census tract	Block	Total	Owner occupied	Renter occupied	Vacant non- seasonal not dilap., for rent or sale	Other vacant and non- resident	Number reporting	No private bath or dilap.	No running water or dilap.	Total	Persons roor Number reporting		Occupied by non- white	Number reporting	Average monthly rent (dollars)	Number reporting	Average value (dollars)
562	123 1145 1167 1189 1190 21	67976622 1622 316	44641R411111111111111111111111111111111	2333548089 11		1	65876512276	1 1 2 1 3 7	112126	67976622 1222 1323 16	679765229 12229 16	1 1		2333537967	. 60.33 40.66 340.66 36.40 38.71 44.11 38.40	3353 1190 1085	5.833 6.666 7.360 7.166 7.045 6.333 6.810 2.9900
	22345678901	257381126481 33333	16 12 11 16 16 22 19 26 20	752235 1235 1452 10		1	27 27 28 121 206 33 33 31	1 1 3 4	1 3 4	27728 1212 1216 3338 330	23 173 238 281 236 338 30	3	1 5 5	7521254529 1129	33.28 38.00 36.25 46.00 36.28 36.28 35.50 43.33	10 11 9 14 15 15 19 15 19	5.750 5.236 5.2888 7.092 5.700 6.733 7.100 6.078 6.678
	3 2 3 3 3 4 3 5 3 6	30 36 35 43 47	12 27 27 24 14	8 9 8 19 32		1	20 36 35 43 46	1 1	1 1	20 36 35 43 46	20 35 35 43 46			7 9 8 18 31	4 3.1 4 3 6.8 8 3 9.6 2 3 6.0 0 3 7.7 0	8 23 20 15	7,312 6,356 6,615 7,000 6,500
663	1234567890	1066 366 266 131 1224 447	712 20 178 715 28	3145 11587774429	1 3 1	1 1	106 355 26 26 131 130 44 57	3551	2 4 4 1	1066 3355 225 1489 1214 57	1066 334 255 255 127 128 144 57	1 2 1 1 3 2	1.	32 14 14 8 77 51 22 29	39.81 36.81 30.50 40.72 40.82 40.65 40.65 47.58	46 117 113 114 37 47 10	5.850 5.855 5.855 6.465 6.463 6.1183 7.850 1.850
	11234567890	9789663993 45356244	2163 223 235 235 244 25 25 25 25 25 25 25 25 25 25 25 25 25	271 333 476 197 127 2011	1	1 1 2 1 2	497 497 499 356 556 637 493	1 1 3 2	1 2 2 1	48769554 53554 62493	47 5669 5354 606 493	1 1		23235587201 232121	43.642 42.655 48.600 39.16 37.50 313.00	958 364215 221122	7,988 1,8000 8,000 6,459 6,1142 5,236 6,672
	2234567899 222222222222	576034667839 228234	405 105 109 115 123 122	14111141165 147	1 1	1 1	57501 224568 2359	33233	23 2	57891366889 8888888	5591366729 222234	1 1 1 1 1	6	147 112 124 105 155 25	47.50 45.00 459.09 42.4.1 31.8.50 33.8.7 48.00 36.46 40.76	29 40 16 15 10 7 18 11	6.682 6.412 5.535 6.166 6.393 6.528 6.328 6.4514 6.718
664	1 2 3 4 5 6 7 8 9 10	7855026050 7822255	3996558122608	59 18 18 21 4 4 5 1	2 1	1	377 844 732 229 1350	1 1 1 2 3 6 2 3	1 2 1 4 1 3	7843026059 722234	377329 77329 71225059	1 1 1 1 2 3		56 17 18 1 13 4 4 12	3 8.4 0 4 2.5 0 4 2.2 3 4 0 .3 8 3 8 .3 3 4 5 .5 0 3 3 5 5	80	7.1353 7.353 7.513 7.539 7.539 7.105 6.225 6.275 6.275
	11 12 13 14 15 16	24 16 3 44 10 18 10	16 12 30 7 14	8 4 12 3 4		2	24 15 3 43 10 16 10	1 1 1 2	1 1 1 2	24 16 3 42 10 18 10	24 16 3 42 10 18 10		1	7 4 1 9 1 4 1	4 0.0 0 3 1.7 5 4 1.3 3 3 6.2 5	11 2 23 7	6,000 6,409 5,826 5,648 6,111 5,937
665	123456789	65 1165 1655 1655 1663 1663 1669	46 13 14 44 47 14 49 69	2 2 4 2 1 1 9 7 1 5 2 1	2	1	675 1185 664 331 664 89	5 2 2 1	2 1 2	655 1653 1653 341 2649	675 158 663 663 364 90	1		21 21 21 18 67 19	3 7.66 4 7.25 4 2.76 3 8.66 3 3.57 3 6.50 3 9.05	11 9 35 41 80 6 46	7.1.30 7.0.5 5 5.81 5 7.2.9 6 8.40 6 6.58 7 7.7.3 6

¹For renter - occupied dwelling units and vacant nonseasonal not dilapidated units for rent.

²For owner - occupied dwelling units and vacant nonseasonal not dilapidated units for sale only.

Table 3.—CHARACTERISTICS OF HOUSING FOR CENSUS TRACTS, BY BLOCKS: 1950—Con.

		A		units by o	cupancy		by co	velling u ndition o ing facil	ınd	Oe	cupied dwe	lling un	its	Contra	et monthly rent ⁱ	Value* of c	one-dwelling- tructures
Census tract	Block	Total	Owner occupied	Renter occupied	Vacant non- seasonal not dilap., for rent or sale	Other vacant and non- resident	Number reporting	No private bath or dilap.	No running water or dilap.	Total	Persons roor Number reporting		Occupied by non- white	Number reporting	Average monthly rent (dollars)	Number reporting	Average value (dollars)
665	10 112 123 134 115 117	51005 536415 445 445	32 21 447 333 355 351	19 15 8 13 12	1	1 12	53545 545 545 545 545 545 545 545 545 54	1	1	5199541 5399441 5415443	51995 5995 415 415 483	1 1		199 158 623 112	37.155 36.556 41.050 42.666 42.75 44.80 40.0	205287349 21522221	8.150 7.859 7.559 7.593 8.239 8.195 10.342
666	123 45 67 89 11	14609 129 1602 1022 1	152 127 140 222 177	1 2 2	6 1	8 6	13 15 20 19 16 20 22 13	1		86 128 166 202 13	86 128 138 100 223 139	1		11 12 1 2	,	54 112 117 1139 1212 12 15	10,420 11,300 11,533 11,447 10,389 10,704 11,833
	134 1145 1167 1189 1190 122	20441944528872	151 1530 250 197 262	5 13 10 9 11 14 3	1	1	24419 4419 445 2872 2872			04194428662 24428662	20 44 41 29 444 22 27 26 28	1		5 12 10 9 11 13 1	3 6 4 0 4 8 1 6 3 9 3 8 8 4 0 1 8 4 0 8 4 3 6 6 6	1125 2277 1276 222 222 222 222	9,84,285 8,4285 8,4386 111,30 111,00
	234567 2222	22 19 16 15 1 28	21 18 13 12	1 8	1 1 1	1 3 2 3	22 19 14 15			21 18 14 12 26	20 18 14 11	1		8	87.75	21 18 12 12	8.747 11.555 12.141 11.966 11.225
	28 30 31 32	11 19 24 17	19 22 16	1	2	3	11 18 24 17			8 19 22 17	8 19 22 17			1	2 2	8 18 21 16	11.187 11.355 12.971 14.312
	334567 3367 4423 44344	155769 359773168	1547972396555 15479729655	7 21 15 8 15	1 1 3		155759977167	1		11476 877165	1547 3577 3577 3716 15	1		7 18 14 8 15	4 8.8 5 4 1.5 5 3 19.8 5 3 5.5 0 3 2.8 6	15 147 27 22 23 25 94 16	13720 14292 8214 7674 7679 8078 7978 7978 7978 1325
	4 5 6 7 8 9 0 1 2 3 5 5 5 5 5 5 5 5 5 5 5 5 5 5 5 5 5 5	18 223 117 229 111	18 23 12 12 12 12 13 14 17 11 19	1 1 1 18 2 1	1 1 2	1.	18833789910	·		18 23 13 16 27 11 20	182 233 1157 237 110	1.		1 1 1 5 19 2	8 9.0 0 8 5.0 0	18 21 23 11 20 20 95 10	12855 12953 11953 10968 109315 12277 101656
	5 5 5 6 5 7	3 1 1 1 2	30			1	31 12			30 12	30 12					30 12	12.890 24.235 10.492
•	58 59 61 62 63 64	15 10 11 30 37 16	13 9 10 28 3 35 14	1 1 2 1 2	1	1	15 10 11 23 37 15			14 10 11 30 36 15	14 10 11 30 36 15	1.		1 1 1 1 1 1 1 1 1	!	13 8 9 13 33 33	10.492 10.755 11.1333 11.633 10.145
	65667669712	25 24 30 76 21 18	240 222 25 108 128	1 4 5 4 2	3	1 1	2349 237 1618 18	1		254 29 267 161 18	2548557618 218	1.		1 4 5 4 1	58.75 51.60 46.25	24 17 19 85 16 19	12391 12535 11921 11500 9200 11425 10835
667	235 689 10	9752235 11912	8 7 14 11 71 11 22	1. 4	1 7 1	1 10 2 1	965293 11813 24			97 141 175 123	96 141 77 112 22	1		1 2		8 6 14 11 68 11 20	1 0,812 1 0,333 1 0,332 1 0,409 1 0,879 1 7,727 1 6,510

Table 3.—CHARACTERISTICS OF HOUSING FOR CENSUS TRACTS, BY BLOCKS: 1950—Con.

			Al	l dwelling an	units by oc d tenure	cupancy		by co	velling un ndition a ing facili	nd	Occ	upied dwe	lling un	its		ot monthly rent ¹		ne-dwelling- ructures
Ç	Census tract	Block	Total	Owner occupied	Renter occupied	Vacant non- seasonal not dilap., for rent or sale	Other vacant and non-resident	Number reporting	No private bath or dilap.	No running water or dilap.	Total	Persons roor Number reporting		Occupied by non- white	Number reporting	Average monthly rent (dollars)	Number reporting	Average value (dollars)
	667	1234567890 1111112	12280325941 122112211	152 180 122 1163 1163	3 3 1	2		12280 1228 1222 1222 1122 1122 1122 1122			12380 1231 12349 4	12280 12280 2110 2214 1194			331	5 9.3 3 5 9.6 6	52869128855 22855	6.866 6.672 8.177 15.722 9.086 7487 8.793 8.166
		21 22 23 24	17 34 13 12	14 38 11 12	2 5 1	1	1	17 34 12 11			16 33 12 12	16 32 11 12			3 1	5 5.00	13 27 8 11	14653 14759 15875 13381
		25 26 27 28 29 30	1 14 16 28 14 18	11 15 28 13 17	2 1	1	1	14 15 28 14 18			13 16 28 13 18	13 15 28 13 18	1		1	-	10 14 88 13 14	1 1,250 1 3107 1 3,285 1 4,884 1 5,607
		3123345567356735940	36 17 147 337 48 19	3 4 11328 3361 3177 24	1112	1 5 1	1	31127973895 11233344125			36 132 338 337 48 19 25	35 163 238 337 489 25	1		1 11 2 1	79.54	35111851564 37118334364	13742 115666 9718 87092 96780 87886 8788 8788 9379
		1234567901	3138 118 124 233 15192	28 16 17 17 23 21 13 47 18	3 7 1 1 2 8	2 1	a	338 1174 223 145 20	1		138 117 217 22 15 15 180	338 1874 2235 1570	1 1 1		3 5 1 . 1 5	4 6.3 3 6 2.0 0	17 17 22 21 13	9,363 10,133 8,494 8,905 8,6347 8,685 11,655 110,552
		5 2 5 3 5 4 5 5	12 3 20 11	11 3 17 9	8	1		1 1 3 1 7 1 1			11 3 19 11	11 3 19 11			2		11 3 16	9,309 8,233 9,818 12,722
	668	1 2 3 4 5 6 7 8 9	15984790432	157 184 1435 199 1432 21	2	1	1	1598144904322	2		158 188 147 199 193 21	14 37 19 19		1	1 2		96 18 14 34 19 19 23 20	9.077 8.387 9.777 10.442 10.132 8.500 9.484 10.5485 8.895 8.895
		1127890122314	20 17 14 25 20 20 20 20 20 20 20 20 20 20 20 20 20	20 17 9 24 20 30 28 27 32 27	1	5 1 3		20 16 14 23 33 29 27 32 27		1 1	20 17 24 20 27 27 27 27 27	17 9 24 20 29 29		12211	1		20 17 9 24 22 28 27 27 32 27	9.080 8.670 8.888 9.735 10.195 8.945 9.051 8.909 9.351
		25 26 27 28 29 31 32 33 34	31 23 29 147 28 30 37 28	33 27	2 1 1 1 3 2	3	1	37			3 1 2 3 4 5 5 5 5 6 5 6 5 6 5 6 5 6 5 6 5 6	23 24 28 28 28 28 28 28 28 28 28 28 28 28 28	, , , , , ,	1 1 1	1 1 0 3 1	8 6.0 6 8.3	30 23 28 25 25 27	11.42 5 9.48 5 9.14 0 9.12 8 9.40 9 8.83 6
		378901233445 443445 46	260 299 325 280 300 241 29	29 28 25 28 28 29 24 31	2 1				1	1	2 6 7 2 8 8 8 8 8 8 8 8 8 8 8 8 8 8 8 8 8 8	3. 3. 3. 3. 3. 3. 3. 3. 3. 3. 3. 3. 3. 3	3 3 3 3 3 3 3 3 3 3 3 3 3 3 3 3 3 3 3 3	į.	1 1 1	3	5	8.577 1 0.022 9.458 9.551 8.81 8.62 8.16 8.29

Table 3.—CHARACTERISTICS OF HOUSING FOR CENSUS TRACTS, BY BLOCKS. 1950—Con.

		Al	l dwelling an	units by oc d tenure	cupancy	- 2001 (0.00	All dy by co plumb	velling un ndition a ing facili	nits nd ties	Occ	upied dwe	lling un	its		ct monthly rent ¹		ne-dwelling- ructures
Census tract	Block	Total	Owner occupied	Renter occupied	Vacant non- seasonal not dilap., for rent or sale	Other vacant and non- resident	Number reporting	No private bath or dilap.	No running water or dilap.	Total	Persons room Number reporting		Occupied by non- white	Number reporting	Average monthly rent (dollars)	Number reporting	Average value (dollars)
668	7890123455 444555555555	17578867866 222222	11222222222222222222222222222222222222	3	1	1	11278 22222 22222 266	а	1	7567867866 11222222222	112222222 2222222222	1		1		11222222222222222222222222222222222222	9.340 8.500 9.315 8.8710 9.192 9.137 9.288 9.588
	555901233456 6666666666666666666666666666666666	27 24 29 226 27 24 13 16	86377225 2244723	1 1 2 2 1 2 2	1 2	1.	271 288 286 27 248 116			2748 228 226 226 247 33	274889 28664 284733	1		1 2 2		26 237 227 223 237 113	9.1 9 2 8.7 2 1 9.6 2 9 9.8 1 1 9.9 5 0 9.8 5 4 7 1 0 0 1 4 9.6 0 7 8.6 0 7
	6789 669 777 777 776	135 150 158 183 234 231	104 104 104 104 103 103 103 103 103 103 103 103 103 103	1 1	1		135 150 158 188 234 238	1	1	12 15 10 15 18 18 23 23 18	125 159 188 223 233 18	1		1 1		9 14 10 14 7 17 23 23 23 18	8,354 7,648 7,648 7,583 101,716 19,64
	7780823 883885 8878	22112225122	19135230002 1235230002 330003	1 1 3 2	2	1 1 2 1 1	2238383110	1	1	2 2 3 3 5 3 5 3 5 3 5 3 5 3 5 5 5 5 5 5	2235252012 12252012	1 1 1		1 1 3 2	47.66	19135 1237 1237 1339 233	11.3157 11.157 8.938 7.9245 8.2346 7.5640 10541
	890 991 993 994 996 997 998	3373138683 3333333434	3163035535 33333335 335	111111111111111111111111111111111111111	1	1 1 1	33273037 3373037 33737 4373	а		342 327 330 337 467 437	342 327 330 337 447 432			1 1 1 2 10 4 6	4 8.0 0 5 6.2 5 4 0.0 0	2161035557 2222	16.234 11.238 10.573 11.8426 11.657 9.604 10.144 10.24
	9901 1002 1003 1005 1007 1008	17 14 27 76 15 29 25 24	14 11 24 73 14 73 14 28 88 85 4	1 2 2 2 2 1 1	1 1 1	2 1 1 1	17 14 27 76 15 28 31 29 25	1 1 1	1 1 1	153 265 714 289 285 24	75 14 28 29 28 25			1 2 2 1 2		12 11 22 73 13 26 28 23 4	10.233 9.472 14.173 10.794 11.873 11.7398 11.217 11.338
	111123 111134 11115 11118 1118	29 26 23 27 42 47 23 20 24	2885227081 227081	1 1 1 0 5 2 2		1 3 4	26 41 17 23 20		1	29 29 26 27 40 13 20 20 20 20 20 20 20 20 20 20 20 20 20	29 24 22 27 39 13 23	;	L	1 1 1 9 5 2 2 2	5 5 1 1 5 4 . 0 0	287 225 227 287 287 207 18	14.728 10.577 12.558 9.028 8.688 9.500 10.300 9.5128 9.5528
	119 120 121 123 123 124 125 126 127	185 196 282 212 24	14 17 15 21 20 17 12	1 2 3	1		1196 1196 221 231 234	1	1	17 15 22 22	15 17 15 22 28 20 12		1	1 2 3	4 8.3 3	12	10.744 11.355 111.798 11.986 12.566 12.125 10.345 8.75
669	1 3 3 4 5	1 4 1 5 1 2	1.4 1.5 1.1	1	.		4 1 4 1 4 1 2 1 0			1 1 1 1 1 1 1 1 1 1 1 1 1 1 1 1 1 1 1 1	1 4 1 5 1 1 2			1 1		3 14 11 11 10	13.50 11.87 10.54 11.03 13.15

Table 3.—CHARACTERISTICS OF HOUSING FOR CENSUS TRACTS, BY BLOCKS: 1950-Con,

		A	l dwelling ar	units by o	ccupancy		by co	welling un ndition a ing facili	nd	Oce	supied dwe	lling un	its		ot monthly rent ¹	Value ¹ of o unit s	ne – dwelling tructures
Census tract	Block	Total	Owner occupied	Renter occupied	Vacant non- seasonal not dilap., for rent or sale	Other vacant and non- resident	Number reporting	No private bath or dilap.	No running water or dilap.	Total	Persons roor Number reporting		Occupied by non- white	Number reporting	Average monthly rent (dollars)	Number reporting	Average value (dollare)
669	678901123 11121 1115	1 2 9 5 4 2 5 5 2 5 0 9 8 9 1 8 9	11880 120 120 120 127 127	7 1 3	1 1 3 1 1	1	1 2964950988 2222112	.1	1	1851040878 22722112	118 241 304 280 1178	1		7 1 3 1	7 6.4 2 8 5.0 0	11 18 18 23 24 11 17 27	1038 1041 1128 1192 1182 1039 11300 1158
	167 1890 123 233 245	24 196 24 198 198 198 198 198 198 198	3775339 12339 1233 1233	1 2 3	2 1	1	24964396 223989 11982			247 115 23 19 117 28 38 313	247 115 223 117 118 118 13			1 1 2		237 15 233 197 18 16	1340 1366 1396 1287 1333 1264 1336 1350 1353
	8889018345 8885355555	3071 323 323 325 325 324 324	3067 2253 2354 11328	1 3 4 2 8	1 1 1 1 4	1	3071 2268 2268 23033 24	1		307055 207025 20704 1130	307 225 227 224 1134 20	1 1 1		1 3 4 2 2	4 6.66 6 6.25	0665054118 222221118	1214 1236 805 1333 1305 1269 1366 1224 1301
	3333444344 444444	29 125 122 122 122 122 122 122 122 122 123 124	260 10 12122 20842 222	1 1 2 4 1 2	2 1	1	29 11 15 22 13 23 25 24			260 123322323233234	2 6 9 1 5 2 2 3 2 2 2 2 2 2 3 2 3 2 3 2 3 2 3 2			1 1 2 3 1 2	4 4.3 3	80 5980541 1112888	1 2 5 6 1 2 6 4 1 1 4 9 1 1 2 7 9 9 5 8 1 0 4 9 9 8 1 8 2 1
	447 449 445 555 555 555 555	271 239 171 138 330 271	5658755504 8881 88881	1 5 4 4 3 1 3 4 4 5 5	1 1 1	1 1 1 2 1 2 1	27 329 17 138 330 27 20	1 1 1 1 1	1 1 1	261 296 108 29 29 29 29 29	25196089910899559	2		1544422354	72.00 3425 34.50 4125 33.58 20.33 50.00 47.75	5159488375 888 18811	7.36 7.57 7.50 7.90 6.51 6.60 8.11
	557890123545 566666	535113807171 11328 1	2655 1772 26065	8 6 3 6 1 6 1 4		2 1 2	371 318 118 128 281 79	2 5 5 1 1	1 1	328 333 138 236 227 9	37373737312862179	1	1	8 6 3 6 1 6 1 1 4 4	4712 6216 43.76 6316 3616	19 15 19 26 19 15	7.8 6.6 6.6 7.1 9.6 10.5 5.9 5.4
	66 68 69 70 71 72	557044 2821	4 1 5 2 1 2 1 2 1 9	1 5 4 3 5 2		1	4 5 5 10 24 28 21	1	1	4 5 6 10 24 28 21	4 5 6 10 24 28 21	1		1 5 3 3 4 2	37.20 55.66 43.33 43.75	1 8 4	6.3 6.5 13.2 10.8 10.8 11.3
670	1234567890	99115994569	37 144 179 1903 283 280	6176931213	1		9915834553	1 1	1	9815834563 122212222	97 0 0 5 8 8 3 4 5 6 3 8 8 8 8 8 8 8 8 8 8 8 8 8 8 8 8 8 8	3		100 3 1 2 2	37.33 50.66 43.71 61.90 50.00	15 10 14 17	1 2 5 1 0 5 8 4 8 8 7 6 1 0 5 1 2 0 1 2 0 1 0 5
	11 12 13 14 15 16	29 24 16 17 19 12 111	2 4 2 3 16 17 19	5 1 3 111	1		29 24 16 17 19 12 106	1	1	294 16 179 111 111	29 23 16 17	1 6	3	5 1 2 111	4 4 2 0	20 22 16 17 18	10.8 11.0 12.4 15.3 11.7 12.0

Table 3.—CHARACTERISTICS OF HOUSING FOR CENSUS TRACTS, BY BLOCKS: 1950—Con.

		I T	ll dwelling				All dy by co	welling us ndition a ing facili	nits ind		cupied dwe			Contra	et monthly	Value ² of o	ne-dwelling- tructures
Census tract	Block	Total	Owner occupied	Renter occupied	Vacant non- seasonal not dilap., for rent or sale	Other vacant and non- resident	Number reporting	No private	No running water or dilap.	Total	Persons room Number reporting		Occupied by non- white	Number reporting	Average monthly rent (dollars)	Number reporting	Average value (dollars)
670	19901234567 234567	55386205 445205 12257 227	1 1 1 28 23 27	54 53 47 44 51 491 2	1 1 1	1	5537620 5544550 55757	1	1	553844294857 55445541822	558442944857 5544452948	122 54 76	1	55365191 2 5544591 2	31.00 ,31.39 ,31.38 31.11 30.94 31.36	14 38 21 24	10.885 11.546 11.319 12.308
	28 39 30 31 32 334 35 36	3577423157242	301 236 336 296 298 288	3 4 1 1 7 3 5 10 8 14	1 1		3347 3347 334 331 335 42	1 2		3357 337 333 331 337 4	357 357 353 353 357 4			34 17 35 10 82	4 7.0 0 6 8.5 0 4 6.0 0 6 7.3 3 4 9.5 0 4 3.5 0 4 3.5 0	999443 883 885 885 188	11.889 10.896 11.020 10.847 9.4430 10.2486 9.513 9.880 11.016
	38 390 41 42 43 445 45 47	47 331 238 336 336 333 331	33 226 226 252 331 330 331 339	14053556632	1 1 1		4630983368331	1	1	472 331 837 336 337 331	462 307 377 336 337 331	1		1942556632	4 5.5 7 5 3 6.6 6 4 8.7 5 4 7.0 0 4 3.2 0 4 5.3 3 4 7.5 0 3 5	2847765689 21222222222	10.795 11.11 10.020 11.304 11.944 11.642 10.076 110.085 10.448
	8912345678 5555555555	34 39 192 37 339 330 20	32 27 5 4, 9 3 4 17	1 87 22 21 23 26	3	1 1 1 3	31 29 163 27 30 29 32 20	3 ì	2	192 29 26 30 28 30 17 20	328 190 26 30 27 30 17 19	2 6 4 4 1 2		1 1 0 6 2 2 1 2 5 2 6	30.62 41.95 30.23 88.72 30.19	286 3493 497 117	10.410 11.519 7,966 8,625 9,366 8,466 10.18 9,50
	9012345678	14945755285545569	126 126 124 221 230 29 166	23 61 34 14 68 63	1 1	1	118457 2275 2275 385 4339	1 2	1 2	11225754349 11225754349	119257533386			23512344559 1 659	5 9.3 3 4 6.0 0 5 2.3 3 4 6.1 4 4 3.5 0 5 4.8 4 4 8.0 0	1462089943 119943	8.96 10.44 11.31 13.81 10.36 10.37 10.97 12.75 14.00
	69 70 71 72 73 74	30 23 13 53 15 26	23 18 10 32 7	7 5 3 21 8 26			30 23 13 52 15 26			30 23 13 53 15 26	29 23 13 53 15 26	1	а	7 4 3 21 8 25	47.57 52.50 61.66 44.14 47.00 52.44	21 15 9 13	11.61: 11.80: 11.66: 10.88:
671	1 2 3 4 5 6 7 8 9 10	2 85 4 4 6 9 2 5 5 5 7 4 6	164 1830 335 444 556	19 11 26 29 17 23 19 20	1	1.	2 8 5 5 4 4 4 9 5 5 3 6 5 7 4 6	8		085445923356777	1 8 8 5 4 4 4 9 9 9 5 6 7 7 6	1 2		1 7 2 1 1 2 4 1 9 7 3 9 0 1 2 9 0	4 6.4 1 5 2.8 1 5 2.8 3 4 4.1 9 4 2.7 7 5 6.5 2 4 4.7 8 4 4.5 2 4 4.8 5	3645682559	11.33; 10.166 9.07; 8.786 8.90; 8.61; 7.91; 7.91;
	11 12 13 14 15 17 18 19 20	52291405 213262 13222 13222 13222	369339 1922 1922 1972 11721	15 17 12 8 3 4 4	1 1 3 1	1.	9290493151 4232122221	1 2 1	1 2 1	5090400 2100 2160 20160	41880402162 132162	1 1 1		1.4 1.6 2.6 3.4 2.1	4 5.7 1 3 4.6 6 3 1.6 6 3 9.3 3 4 5.7 5	24099110081181111	8.117 7.26 8.127 10.405 7.55 9.022 6.922 12.722 13.816
	127456789 2222222222	317 127 141 227 236 236 236	26 26 14 17 12 22 17 22	3 1 4 8 1,1,2 5 2	1 2	4	3074117534415	1 1 1		3174 11335 1235 234 234 24	3174 2244 2244 2344 244 244 244 244			3 1 4 8 11 1 4 3	5 3.3 3 5 1.2 5 4 4.2 5 4 0.8 1 5 7.5 0 5 1.0 0	2652 123 123 123 120 141	13.884 13.206 9.000 7.850 13.400 13.150

Table 3.-CHARACTERISTICS OF HOUSING FOR CENSUS TRACTS, BY BLOCKS: 1950-Con.

	1	<u> </u>	7					velling u		CENSC	S IKA	CIO,	DI DI	1	1950 – Cc	T	
		A	ll dwelling an	units by od d tenure	cupancy		by co	ndition a	.nd	Occ	cupied dwel		its	Contra	et monthly rent ¹	Value of o unit at	ne-dwelling- ructures
Census tract	Block	Total	Owner occupied	Renter occupied	Vacant non- seasonal not dilap., for rent or sale	Other vacant and non- resident	Number reporting	No private bath or dilap.	No running water or dilap.	Total	Persons roon Number reporting		Occupied by non- white	Number reporting	Average monthly rent (dollars)	Number reporting	Average value (dollars)
671	30 31 32 33 34 35	11 16 12 25	1175125 125125	1 4 7		·	107629510	1		176295 1295	176295 1295	1		1 1 7 5	5014	11 7 12 12 4	12.95 4 13.85 7 12.85 3 10.50 0 10.25 0
	36 37 38	31 50 70	3 9 5 4	1 1 1 5		1	50			31 50 69	31 50 68	1		11 13	47.20 41.90 35.69	22 29 49	10418 8662 7302
701	1234567890	31160 14737645 55645	22 16 37 43 37 43 37 43 37 43	1 1 9 1 1 1 1 1 1 1 2 2 1 4 1 2 1 1	2 1 1	1. 1.	11160 11366 10736635 5556	2 2		21607734633 14555556	301 260 107 555 555 553	1	1	1 0991310152	53.77 50.55 44.00 46.00 47.06 43.36	159 128 243 238 129 25	11833 11588 12208 9487 6503 85550 8,933 8,933 8,933 8,933 8,933 8,830
	112 113 114 115 117 118 120	58 56 17 41 40 38 27 25 36 16	5 0 1 1 3 5 8 9 9 2 8 2 8 2 8 2 1 0	754 166 129 45 116		1	58 557 400 38 37 24 36 16	1	1	5567 1108 4438 2856 16	57 55 17 40 40 40 82 83 16	1		7 14 15 12 7 4 55 96	4 1 1 2 2 6 6 0 0 4 1 5 2 6 6 0 0 4 2 5 6 6 5 3 2 5 6 3 7 2 6 4 3 9 0 4 0 0 6 6 6 6 6 6 6 6 6 6 6 6 6 6 6 6	4332 1170 200 2176	7.134 5.639 9.865 10.852 11.475 11.860 10.1666 9.676 9.570
	22222222222	52 633 608 39 28 234 33	78060635388	5 14 21 14 8 13 5		12	5133 6189 838 8340	3 2 1	1 2	5 6 2 1 0 8 9 8 5 4 3 8 8 3 3 3 3 4 3 5 6 1 3 8 8 3 3 3 5 6 1 3 8 8 3 3 5 6 6 6 6 6 6 6 6 6 6 6 6 6 6 6 6 6	522 670 137 2333	1 1		54 119 1188 125 11	4 6.0 0 4 1.0 0 4 4.4 2 4 6.9 2 4 0.3 7 4 8.5 8 4 8.4 0 5 6.3 6	8119601523 3445 2223	6,3286 7,2253 7,0916 8,957 10,000 10,000
	3123 334 336 336 378 390	4.585459 7.5693286 7.3286	2700073972 45131221	8 1 1 3 4 1 5 2 8 3 1 1 3 4 1 3 8 3 1 3 1 3	1	1 2	457 743 555 729 231 15	3 1 1		48756873885	4275590285 7325	1 2 1	1.	2210 110 114 126 1 14	47.86 41.45 39.53 41.81 44.53 46.66 45.23 45.00	1502 136 134 141 126 8	9.86 6 10.50 5 6.55 2 6.93 4 7.34 7 8.65 7 1 10.00 0 10.00 0
	41	27	7	80			23			27	27			\$0	5 5.6 0	4	10000
702	1 2 3 4 5 6 7 8 9	17747180 1180 1180 1180 1180 1180 1180 1180	1531671 21671 13572 1272	24 1 18 11 11 94	1	1 1 4 1 1	17 17 24 17 18 40 19 36 37			177281689 1463366	1772689 11313316 1336		1	24 1 16 2 11 9 4	6 3.0 0 6 6.0 0 5 4.0 0 4 5.8 8 6 0.7 5	129 119 1175 125 1231	13500 14000 13657 13500 14135 13460 11157 138365 13863
	112345567890	2457026495	134649 13649 13700	3 1143 100 100 7 9 12	2	3 1	258585026494	4		23 45 50 477 516 23 429 42	14107716498 47353884	1		30 14 137 97 77 914	3 3.3 3 4 8.1 0 4 9.0 7 4 6.8 4 5 6.8 5 3 7.0 0 4 3.7 1 4 4.4 2 6 0.0 0 4 2.9 2	24 34 16 15	10.05 8 10.01 8 9.30 4 13.35 3 13.14 5 8.132 8 8,968 13.333 11.781
	2234567890	5360983238 1322233	30 20 14 26 25 19 21 31	5224954327		1	5&60985&58 15&2&2	1	1.	32260983238 22838	5260983238			5224934527	5 1.8 0 4 7.5 0 5 7.4 4 5 5.0 0 4 5.0 0 5 8.3 3	17 10 25 15 22 17 13	10.526 15.605 13.055 13.186 14.772 12.533 13.735 13.735
	31 32	3 O 8 9	27 25	2 4		1	3 0 2 9	1	1.	29	29			2 4	66.25	24	12.72

Table 3.—CHARACTERISTICS OF HOUSING FOR CENSUS TRACTS, BY BLOCKS: 1950—Con.

		A	ll dwelling an	units by oc d tenure	ecupancy		by co	velling m ndition a ing facili	nd	Oce	cupied dwe	lling un	its	Contra	et monthly rent ¹	Value* of c	ne-dwelling- tructures
Census tract	Block	Total	Owner occupied	Renter occupied	Vacant non- seasonal not dilap., for rent or sale	Other vacant and non- resident	Number reporting	No private bath or dilap.	No running water or dilap.	Total	Persons roor Number reporting		Occupied by non- white	Number reporting	Average monthly rent (dollars)	Number reporting	Average value (dollars)
702	33456789012 33333333444	37229 3329 300 4367 236	26666277303	1 1 6 6 3 8 3 7 3 5 3	1	2 1	35029 35329 35333 3533 366	1 1	1	7229004656 33323431236	77229094656	1		11663827452	68.7.830 68.5.000 68.0.005 68.0.0.850 69.0.00 69.0.00	1711288701166	14000 151785 14045 147790 111130 111130
	4456789018 5555	407 228 422 350 400 18	23614 2214 2314 23613 2313	17954189295 1189295	1	3 1	35668 2241 2334 3347	1 1	1	45568222808 4223551	3368 280 280 337 518	1.		1953988175 1175	150635763575 465.0.66357655.465.8.43 7555.8.43 468.8	122738111912 1111912	9.1.7.8.2.7.7.5.2.7.7.2.2.7.7.2.2.7.2.7
	555555556666	17 18 38 37 42 31 30 33	11264 2264 2222 223 237 237	1 12 12 10 16 9 2 3 13	1		177375356399273240			17738672 3372 4333340	177386367393103340			1602949233 11949233	45.830 53.41 651.11 81.64 68.00 74.35	105 112 118 118 128 128 128 128	7,300 9,533 11,888 13,006 133,147 133,147
	6656789012 772	44038 381 383 373355	25292 192 197 2177 2230	19 17 12 5 13 11 10 8 12 14	2 1	1	4393 8361 8377 3355	1	1	49917187254 232323333	439 331 231 231 237 235 335 4	1	1	18626300823	643.8 64.9.3 668.8.7.6 668.7.7.6 677.8 677.8 677.8 677.8 677.8	13 12 11 18 14 11 16 17 10	1224555 1225557965 122452350 144555 14455
	73 74 75 76 77 79	17 38 28 31 15	91 22 26 22 11	8 9 6 8 9 4			170 288 28 31 15	1.		17088 281 15	17 30 28 28 30 15	1	:	896894	51.00 39.44 46.66 65.44 72.50	157 175 178 178	10,000 7,060 8,741 9,060 11,029 13,687
703	123456789 10	143389677164	84079556952 2322222322232	2 7 3 1 1 1 2 2		1	1438967164			1138967154	14389957154 223333	1.		273	5 4.5 7 4 8.3 3	6187946932 32222332	11.333 44.148 14.017 12.722 13.479 14.403 13.206 13.386
	11 12 13 14 15 16 17 18 19 20	36358 3358 337 410 24	34258 3358 337 337 2413	2 1 4 5	1		36335 357 337 41 30 124	1.	1	335837 2337 4314 314	3558357 2357 311 3114	1		1 1 4 5	4 4.2 5 7 4.0 0	342 358 337 4723	12.802 13.64 13.714 13.767 11.0.391 10.3591 11.147 13.791
	2234567890	28866707078 283228	865547 823 827 827 827 827 827 8	2 1 2		1	288567 20707 20707 20707 20707			28566706078 2872232322	8866706958		-	2 1 2		27454706978 2232222222	13,840 13,840 14,000 13,000 13,13,13 13,53
	1223456789 333333333333333333333333333333333333	356147986	33 4 7 0 3 3 6 8 5	1 2 2 4 4 4 3			323 3361 334 379 86	1.		356 356 314 379 86	333 336 331 337 98 6	1		1. 24 4 3 3 3	7 9.5 0 8 0.0 0 5 8.6 6 5 8.3 3	303337 2728 3333 84	12.766 13.2864 12.030 11.907 12.239 12.453 103.060 12.500

Table 3.-CHARACTERISTICS OF HOUSING FOR CENSUS TRACTS, BY BLOCKS: 1950-Con.

			ll dwelling	units by o			All dy	velling us ndition a ing facili	nits .nd		upied dwel			Contra	et monthly	Value* of or	nc-dwelling- ructures
Census tract	Block	Total	Owner occupied	Renter occupied	Vacant non- seasonal not dilap., for rent or sale	Other vacant and non- resident	Number	No private bath or dilap.	No running water or dilap.	Total	Persons roon Number reporting		Occupied by non- white	Number reporting	Average monthly rent (dollars)	Number reporting	Average value (dollars)
703	4123456789 444444444444444444444444444444444444	1749780327 12337122227	3512278321 123311222 222	1237511 3		1	4749788327 1233112227	112	112	17497 2357 11932 227	17 12 17 12 17 11 12 12 12 22 27	1		1225411	5 4.60 5 3.7 5 5 4.3 3	1510068311 20112311	10,66 6 9,06 6 14,03 6 12,03 3 12,03 3 13,00 5 10,10 9 11,37 6
	55555555555555555555555555555555555555	2022407542 1133	21 20 21 23 19 16 16 34	1 1 1	1	1	20122407641			210222306664233	21 22 22 22 23 20 16 13 3			1. 1		18 19 21 21 19 16 31	13,716 13,368 13,210 14,000 14,300 13,052 13,052 13,052 13,006
	613456678990	9920252642 5445553	40 47 40 48 413 39 437	9222127685	1	2	4 9 2 9 2 5 2 5 4 2 5 5 5 3	1 1 1	1 1 1	4992025 4455 4455 553	489 398 440 442 551 31	1		6211127685	47.16 51.00 47.56 49.00 64.20	39 439 47 413 396 36 35	12,38 8 113,69 9 12,95 1 13,62 5 12,97 5 10,72 7 10,34 1 12,03 6 11,25 0 11,90 0
	7123 7734 7767 77890	9 8 4 18 19 13 40 34	784661711677	2 222237			98 48 18 19 12 40 33	1	1	98 48 18 19 13 40 34	9 8 4 8 17 19 12 8 40 34			2 222227	5 6.1 4	5 8 4 6 14 15 10 37 24	10,500 11,623 11,623 12,250 12,466 11,600 11,750 11,432 14,300
	8123 885 886 887 889 90	52 433 334 337 337 383	57912335070 3335070	5 14 2 2 5 11 1	1	1	52 8402 334 336 336 338 31	1	1	5233486181 243335333233	5234833533371	1		3 13 2 2 5 11 1	4 6.66 5 8.0 7 7 2.2 0 4 5.3 6	51909800 11909800 280079	12.000 12.045 11.542 11.816 12.344 10.032 11.175 13.648 13.958
	91 92 93 94 95 96 97 98 99 100	13 14 28 28 28 33 33 33 42	11369620321	1 2 2 2			1 3 4 7 9 2 8 8 3 3 2 3 3 3 4 1			118998223322	134 289 283 332 332 42			1 2 2 2		326941022 2333334	11,723 11,016 11,680 18,706 14,237 12,906 12,819 12,406 11,939
	101 102 103 104 105 106 107 108 109	31658 18535 3535 43199	2845835540766	2 6 3 3 3 3 3 3	2 2 1	2	31648 14835 35345 3199	1	1	30 4 4 5 8 5 1 3 5 5 4 3 3 9 9 2 9	30 24 15 8 35 51 43 30 39			2 27 33 23	4 4.28 7 5.56 7 0.00 5 2.00	27 24 15 33 43 42 20 24	11,814 11,570 11,1335 16,506 13,7685 14,095 14,0880 11,779
	1112 1113 1114 1115 1116 1116 1119 120	16 48 33 23 1 26 53 1	17 41 26 23 10 65 2	1 7 6 2 2	1		167 3233 13 853			188 482 232 128 853	1.8 4.8 3.2 2.3 1.8 8.5 3	1		1 7 6 2 2	5 0.4 2 4 6.6 6	17 34 25 23 11 6 4 2	12264 12191 9,552 8,730 13.063 12,166 7,250
	121223122412251227	5 11 14 37 29 29	28 11 35 31 28 29	3 3 3 2 5 1		1	5 114 37 39 29			5 11 14 37 36 29 29	5 114 37 36 28 29			33323 1	5 1.3 3 5 3.3 3 5 1.6 6 6 3.3 3	6 8 32	9,750 12,812 12,131 12,480 15,407 15,172

Table 3.—CHARACTERISTICS OF HOUSING FOR CENSUS TRACTS, BY BLOCKS: 1950—Con.

	T:	able 3	-CHAR	LACIE	CISTIC	SOF		·		CENSU	STRA	CIS,	RA RI	LOCKS:	1950 — Co	n.	
	*	Al	ll dwelling an	units by oo d tenure	cupancy		All dy by co plumb	velling ur ndition a ing facili	nits nd ties	Occ	upied dwel	ling uni	ts	Contra 1	et monthly rent ¹		nc-dwelling- tructures
Census tract	Block	Total	Owner occupied	Renter occupied	Vacant non- seasonal not dilap., for rent or sale	Other vacant and non- resident	Number reporting	No private bath or dilap.	No running water or dilap.	Total	Persons roon Number reporting	1.51 or more	Occupied by non- white	Number reporting	Average monthly rent (dollars)	Number reporting	Average value (dollars)
703	89012354567 111111111111111111111111111111111111	33641 8383 8374 14	33104467 4322 1 33544569	2627154315		2 1 1	347316389 5338974	2		4721728874 336533821 1	347 6517 5572 887 14	1		26971533 5	4216 45.66 49.71 45.20 40.00 63.33 60.60	18977449 33333811 1155	1035 6635 27,63455 27,93455 112,355 11
	138 139 140 141 142	11 8 4 7 11	7 5 2 4 5	4 3 1 2 6		1 1	11 8 4 7 11			11 8 3 6 11	11 8 3 6 11			4 2 2 5	73.75 58.60	53223	11.700
704	1 2 3 4	12 31 21	1.1 30 1.8	1 1 3			12 31 21			12 31 21	11 31 20			1 1 3	71.66	. 5 29 18	10,700 12,200 13,472
	5 6 7 8 9	29 41 39 30 32 36	27 33 25 27 29 27	2 7 12 3 2 6		1 2 1 3	2 8 4 1 3 9 3 0 3 2 3 5			29 40 37 30 31 33	29 40 37 30 31 33	1	,1	2 7 11 3 2 6	5 0.1 4 4 4.09 6 2.00 4 9.00	27 28 15 25 29 23	8,740 9,632 8,266 8,700 8,958 8,500
	112 13 14 15 16 17 18 19 20	69810996552	47727187841397	22 1 3 5 4 5 5	1	1 1	6981099 888318353	1	1	69810895 28231235 33333	68800895 28031895 183538			881 3 5455	8 5.0 0 5 2.6 0 3 7.5 0 4 8.0 0	44600992876 8882118888	0991048 57745546860 28379449 112879449 11287997
	22345567 2232222222222222222222222222222222222	333839 1239 1235 1235 41	387173334 12173334 1218334 12183	35 122 21 24 3		1	33183843581 2112124	1	1	33183943581 12112184	33188843581 21112184	1		751221 242	4 3.6 6 5 5.6 0 5 0.2 5	8670858158	983370080 123370080 12337695566 123376955667
	31 32 33 34 35 36	35 34 41 33 18 10	29 28 31 25 14 10	6 6 10 7 4		1	35 34 41 32 18 10			35 34 41 32 18 10	35 34 40 31 18 10	1		6 10 7 4	4 9.1 6 5 6.0 0 4 3.2 0 5 6.4 2 4 7.5 0	23 25 26 23 13	8.826 9.620 1.0.411 8.269 1.2.769 1.2.888
	37 38 39 40	1 17 33 39	15 29 31	2 4 6	2		17 32 39			17 33 37	17 33 37	1.		2 4 6	5 4.2 5 3 9.6 6	1 4 2 6 2 6	13785 11403 10211
	41 42 43 44 45 46	34 48 33 21 10	26 15 31 16 9	3 1 2 5 1	1	-	34 47 30 21 10			3 4 4 7 3 3 2 1 1 0	3 4 4 7 3 3 2 1 1 0			8 30 2 5	5 2.1 2 4 3.8 3 4 4.0 0	23 13 28 14 9	9,478 8,923 8,610 11,785 14,722
705	1234567890	3597 41737 3375 46953	12661322 21232183722 1222183722	2231333 113333 1284 181	1 1	1	3456447566953 4423333	1	1	34974656753	3873656723 3423334233	1 1 1	1.	221312647 112647 111	67.09 49.04 46.45 54.4.90 49.58 64.9.09 46.86 49.00 49.00	60 10 12 12 17 14 180 15	1213600 997052 997052 997144160 99776
	1123 1134 1156 1178 1190 21	47944155365435 6435 6435 6435 6435	3640 240 256 263 263 28	10 24 14 17 23 15 18 27 22	1 1 1	1 1.	44	1	1	4 4 4 9 9 5 5 4 4 2 5 5 5 5 5 5 5 5 5 5 5 5 5 5 5	4 4 4 9 8 5 4 4 4 2 5 0 5 5 6 6 7 7 8 7 8 7 8 7 8 7 8 7 8 7 8 7 8 7	1 2		9337295796 1	4 8.4 4 5 1.69 5 7.30 4 1.35 4 4.8 1 4 9.68 3 6.00 4 2.4 1 4 8.00 4 2.8 4 3 9.4 2	25 14 21 13 24	9.648668 9.73188 9.73188 9.73188 8.7315 8.7315 8.7315 8.7315 8.7315 8.9995 9.14 10.75

For renter - occupied dwelling units and vacant nonseasonal not dilapidated units, for rent.
For owner - occupied dwelling units and vacant nonseasonal not dilapidated units, for sale only.

Table 3.—CHARACTERISTICS OF HOUSING FOR CENSUS TRACTS, BY BLOCKS: 1950—Con.

		A	ll dwelling an	units by o	cupancy		All dy by co plumb	velling un ndition a ing facili	nits nd ties	Oce	cupied dwe	lling uni	ts		ot monthly ent ¹		ne-dwelling- ructures
Census tract	Block	Total	Owner occupied	Renter occupied	Vacant non- seasonal not dilap., for rent or sale	Other vacant and non- resident	Number reporting	No private bath or dilap.	No running water or dilap.	Total	Persons roor Number reporting		Occupied by non- white	Number reporting	Average monthly rent (dollars)	Number reporting	Average value (dollars)
705	23445678912	65334487774891	3207295027 4322342322	2113 237 147 1127 4		3 2 1	5522 5522 544 5777 428 28	4	2	653446673491	65324 55324 4466 736429 31	1		0187370273 1211	4 8.47 4 3.46 4 7.42 4 7.42 4 5.77 4 8.86 4 9.18 4 1.66	8462409850 22122211112	9.660 10083 8.843 8.900 9.376 9.526 9.526 9.713 8.750
	334 335 336 337 388 399 40 412	6554453551 555555555555555555555555555555	360 435 339 334 255 281 383	25 114 110 219 124 125	1 2	1 1 2 1	65499 45543341	1 1 3	1	65445553354 65445553354	65499234328 65334328		1	211121 2144 1121 112	437.320 437.320 437.320 438.9.96 480.96 480.96 554.070 550.70	1341116405 1383831131	8.403 8.060 8.273 8.153 7.880 8.900 7.876 8.633
	4 3 4 4 4 5 4 6 4 7 4 8 4 9	30 34 17 15 34 57 20	154 123 130 331 15	1 5 9 5 2 4 2 5 2 5	1 2		30 34 17 15 34 57	1	1	30 33 17 15 34 55 20	30 33 17 15 34 55 20		1	130 105 232 25	4 0.1 5 4 2.2 0 4 5.8 0 6 0.3 3 4 4.1 3 4 2.6 0	10 16 89 26 19 12	7.300 7.343 8.375 6.944 8.338 8.710 7.975
706	1 3 4 5 6 7 8 9 10 11	135 455 137 117 227 52	121 4 535 113 111 21	1 3 4 6 15 30	1	1 1 1	135 155 137 161 275	1 3		145377706 11226 1251	13353750 11750 12061	1	1	13 23 128	73.33 53.33 33.80 50.14 52.32	1195211290114	11.090 10.051 10.050 11.208 7.831 6.150 6.388 10.781
	1345 1156 1178 1190 21	3643227330349	2763324100228 133228	97	1 1 1 2 1		33432 2130349	1	1	333262 333262 130328	3332620328	3		8 6 2 1	511 8 41.50	2272420239 137122	8.5.16 7.28.67 1.2.1.59 1.2.1.59 1.1.3.97 1.1.2.06 1.1.2.06 1.1.2.06 1.1.2.06
	2225678901	1222333451502 4433	1430 255 264 270 368	22672212434 112434	1 1	2 1 1	145223461502 3344502	1 2	1	145 231 3369 433 338	1452213369 231369 448233	1		22 67 112 114 114	3 3.3 3 3 7.4 2 4 6.7 2 4 5.6 6 4 7.0 0 5 5.4 1 5 2.5 0	25	11.785 10.617 11.420 74.361 77.355 8.8595 8.900 77.750
	33345567338339411	321318 22318 2231 3158 288	28 19 32 18 27 10 35 14 36	13 22 22	1	1	32131829458 213182			321 321 321 327 127 138 145 28	32 21 33 21 21 11 38 14 58	1	:	* 13	4 4.3 3 5 6.0 0 7 3.3 3	19 35 27 10	12.710 10.815 9.153 12.153 11.677 10.300 10.843 11.607
	44345678901 55	23371 440377 337339	209 225 221 322 221 228 316	21 110 32 7 149 23		1 1 2	22 337 41 64 29 37 33 29	1	1	2 2 3 0 3 6 4 1 6 3 2 9 3 5 3 7 3 3 2 9	22 30 361 413 29 35 37 33 26	1		21 1192649 1 1 1	4127 4036 54.75 46.50 4214 47.00 58.33	13 23 16 18 25 30	9.5.3.5 8.2.3.3.8 8.4.3.9.3.8 8.5.3.8 9.3.1.8 8 9.3.1.8 8 1.9.9.2 1.0.4.8
	55555555555555555555555555555555555555	27 11 30 20 16 31 26 30	26 11 29 18 15 28 24 27	1 2 1 2 3	ន	1 1	27 11 30 20 15 31 26 30	1		27 11 29 20 15 29 26	11 29 20 15 28	1	-	2 2 2 3	57.66	21264926 21226	9,912 11,2231 10,251 10,251 10,256 10,268 10,268

¹For renter - occupied dwelling units and vacant nonseasonal not dilapidated units for rent.

²For owner - occupied dwelling units and vacant nonseasonal not dilapidated units for sale only.

Table 3.—CHARACTERISTICS OF HOUSING FOR CENSUS TRACTS, BY BLOCKS: 1950—Con.

		Λ	ll dwelling ar		***************************************		All de	welling us ndition s ling facili	nits Ind	-3	cupied dwe			Contra	et monthly	Value of o	one-dwelling- tructures
Census tract	Block	Total	Owner occupied	Renter occupied	Vacant non- seasonal not dilap., for rent or sale	Other vacant and non- resident	Number reporting	No private bath or dilap.	No running water or dilap.	Total	Persons roon Number reporting		Occupied by non- white	Number reporting	Average monthly rent (dollars)	Number reporting	Average value (dollars)
,																	
706	0123456789	39409 3398 3398 3890 388	333265 2265 2222 2222 2323 2323 2323	7 11 8 11 3 10 1	з	-	374 330 338 338 338 328 327 1			9407889088 3333838881	394 357 288 299 198 17	1		7 11 7 11 3 10 1	4 6.0 0 4 7.1 8 4 4.8 5 4 9.3 6 4 5.3 3 5 0.0 0	299 1198 122 222 227 227	8.040 8.657 9.150 8.658 9.4550 12.635 13.000 13.429
	71234567890 7777777890	2639369835 223322435	234397699154 22221254	1 6 10 10 7 6	1	1	28 25 5 2 2 2 4 5			22 2332245	88 89369815 89369815	1 1		1 6 9 6 6 9	51.66 41.55 49.56 44.50 48.83 35.44	23 24 37 24 23 14 18 29 18	15,434 13,554 11,000 6,741 8,339 11,450 8,482 9,638
	81 82 83 84	17 22 27 22	16 21 27 21	1	1		17 22 27 22	1 1	1	17 22 27 21	17 22 27 21			1 1		16 20 27 22	11,881 12,325 13,333 12,095
707	1234567890	1115422629	15 13 13 14 11 12 12 15 10 7	1 2 2	1		5535421529			111111111111111111111111111111111111111	43344821689			1 2 2		1335 15320 10497	111176538 111116538 111119335643 111119338
	1234567890	26 170 178 183 286 206	22 4 9 6 8 2 7 6 6 0 9 1 9 6 0 9	1 1 1	7		21278785606 11222222			8181188609 11818881	2121122221 2121122221	1		4311 111	5 8.7 5 6 1.6 6	2111122222 203968117606	111377800 11137907800 11137907800 11137907800 1113800
	1234567890 22222222	21755 2250 2302 240 305 402	156582 22222 2350 411	2	5	1 1	217502 2352 2352 25050 412	1	1	188508 188508 10501 11	56500 40591 10000000	1		2		055582-48581 2222222231	10.256 10.256 10.256 13.772 13.214 13.776 13.545
	1274568901 333333333344	37 189 200 299 304 175	36 19 19 14 29 23 14 5	1 1 1	5		37 18 20 20 28 30 24 17 5			31890590445 212321	37890 20449 30445 145	2		1 1 1 1	7 6.5 0	344 1486 11799 22175	14.558 13.578 16.500 12.7758 112.264 10.861 111.20
	423 445 445 445 445 445 455 551	260093221477753	250999 222 1467 43	1 1 2		1	260093 2231477743	1	1	23092217753 433	80005847755 855884 4	2		1 1 2		25098245711 252221 41	9.572 10.123 11.003 9.635 10.071 13.400 13.571 14.292
	85555555566 6	1744 1544 1 2800 1222 1	1639 1838 280 300 3261	1 1 1 1 1	2	1	174 154 177 280 330 225	1	1	11518480072 23322	1151 2772	1 1		1 1 1 1 1 1 1 1 1 1 1 1 1 1 1 1 1 1 1 1	6 2.5 0	1537 148 1800 1900 1900 1900 1900 1900 1900 190	11.730 10.274 12.3566 8.410 8.8183 10.807 11.23

¹For renter - occupied dwelling units and vacant nonseasonal not dilapidated units, for rent, ¹For owner - occupied dwelling units and vacant nonseasonal not dilapidated units, for sale only.

Table 3.—CHARACTERISTICS OF HOUSING FOR CENSUS TRACTS, BY BLOCKS: 1950—Con.

		Al	ll dwelling	units by od	cupancy		by co	velling un ndition a ing facili	nd i	Occ	upied dwe	ling uni	its	Contrac	et monthly rent ¹	Value of o unit s	ne – dwelling tructures
Census tract	Block	Total	Owner occupied	Renter occupied	Vacant non- seasonal not dilap., for rent or sale	Other vacant and non- resident	Number	No private bath or dilap.	No running water or dilap.	Total	Persons roor Number reporting		Occupied by non- white	Number reporting	Average monthly rent (dollars)	Number reporting	Average value (dollars)
707	3456789012 66666777	251800064120 22220	4080064126 232332221	1 1		1	518004M0R0 8383M8888	1		3180064189 3383388881	51800052027 2523522227	1		1 1		4080065984 85855888588181	979 1007 970 885 880 795 1143 1276 1853
	7745 7767 7789 812	20 24 24 26 24 28 29 32 29 31	195344407999	1 7 1 2		1	201463189993 223223	1 1 1	2 1	24 24 64 0 89 9 9 2 1 2 2 2 2 2 2 2 2 2 2 2 2 2 2 2 2 2 2	2014 4664 268999 11	1 2 2		1 7 1 2	5 2.1 4	5050407998	1 5.63 1 0.50 8.98 8.67 8.17 9.10 9.55 1 0.07
	8345 88567 889 990 9999	423 139 326 336 357 32	3999 11994 2945 31478	23 12221	1 3 3	1	42 23 19 26 24 37 33 57 32	, 1		41 22 19 32 37 3 35 7 32	391 170 305 305 305 305 305 305 305 305 305 30	1 2		23 122 4 1	61.33 67.50 62.50	99989847366 2008	1 0.0 2 9.46 1 0.3 2 1 0.66 1 2.21 1 0.62 1 1.50 1 1.56 1 1.96
	934 995 996 997 999 1001 100	424074328880 224328880	4252222770 42522322770	1 2 1 1 1	1 2	1	4 2 3 5 6 6 6 3 3 3 2 2 8 8 3 0	3	3	4 4 9 4 4 5 2 8 8 8 8 8 8 8 8 8 8 8 8 8 8 8 8 8 8	4 2 4 9 3 4 3 2 2 8 8 2 3 0	1		1 2 1 1	·	4 4 5 5 4 8 8 7 6 0 4 8 5 8 8 7 8 8 8 8 7	1 0 7 6 9 0 7 1 0 7 6 1 1 0 6 1 1 0 6 9 7 7 9 8 8 7 9 9 9
	103 1005 1006 1007 1009 1110 1112	303375 22355 22332 2332 2332 2332 2332	8214202550 2214202550	1113158211	1 2 2 1 1		3337353461 233461			9527354561 2233333333333333333333333333333333333	95327354551 223223551	1 1		1111247311	41.00 37.75 62.66 45.00	8887870849 8878847788	9.75 8.55 10.13 97.5 9.5 10.1 9.1 8.3
	1115 1116 11119 11189 1128 1128	323177809995 23222	3000 6778995 1 000000	1 1 1 1 2	1		3917780993 231780993	2	1	3090 3077 2099 2099 2099 2099	29 39 30 17 28 29 29 33	1 2		2 1 1 1		3098 1577 2098 2282	8.6 8.9 9.7 6.7 9.7 1 2.3 9.0 8.9
	1 2 2 4 5 6 7 8 9 0 1 1 2 1 1 1 1 1 1 1 1 1 1 1 1 1 1 1 1	369265899111	316715 5522 2222 319	53334 2211	1	111	368235891111 3682323352	31221	3 1 1	369055899110 23332	35984589 782589 3330	1 1 3		5322 4 2211	4 4.0 0 4 1.1 5 4 9.5 0 3 2.0 0	290 427 427 228 229 227 17	1 0 3 8 7 1 0 2 8 7 7 8 8 9 2 9 5 9 8 8 8
	13356 13356 13356 13339 1442 1442	22310352702 2316522	269 3775 1175 2243 116	368 1632 6	i	2	2272752702 2272776522	2 1	1	8910158508 88585588	2910152502 23335502	1		3664215	7 5.0 0 4 0.1 6 5 3.3 3 4 3.7 8 4 8.7 2 3 8.5 0	249 2317 223 2311 231 217 16	9.1 9.5 9.5 7.8 8.6 1.0.4 8.3 7.7
	143 144 146 147	10 31 45 14	10 27 15 6	29	2	2 1	10 31 45 13	1	1.	10 27 44 14	10 27 44 14			2 9 8	8 3.9 6 8 5.3 7	10 28 15	6.9 9.3 9.5 9.8

For renter - occupied dwelling units and vacant nonseasonal not dilapidated units for rent.
For owner - occupied dwelling units and vacant nonseasonal not dilapidated units for sale only.

Table 3.—CHARACTERISTICS OF HOUSING FOR CENSUS TRACTS, BY BLOCKS: 1950—Con.

		T	ll dwelling				All do	velling u ndition a ing facili	nits and		cupied dwe			Contra	et monthly	Value of o	ne-dwelling- tructures
Census tract	Block	Total	Owner occupied	Renter occupied	Vacant non- seasonal not dilap., for rent or sale	Other vacant and non-resident	Number reporting	No private bath or dilap.	No running water or dilap.	Total	Persons room Number reporting		Occupied by non- white	Number reporting	Average monthly rent (dollars)	Number reporting	Averago value (dollars)
708	346789011123	2529638879 22243321	31942 2242 33737 217	2 1 2 1	1 2 2 1	1	296288879 243321			519428858 22243321	219 2242 338 338 18	1		121		19962283735518	10715 9793 9611 8700 88724 8683
	1111122234	26 16 27 22 29 27 38 42 3	223 1155 227 236 339	1 2 4 1 2 1 2 1	3 1 2 1 2	1	265672 2778 2778 23430		49	23356295700 22223700	23356295700 2235700	1		1 2 4 1 2 1	6 6.2 5	25 10 26 27 27 27 27 27 40 29	9.58 4 0 0 1 5 5 0 6 8 9 5 2 0 0 4 8 8 5 5 0 4 4 2 8 5 5 3 4
	25690123333556	32 19 14 11 4 17 34 29 72 66	29 163 163 163 290 63	33128	1.		329 1140 1139 1392 65	1		399 114 1147 139 16	32 19 14 11 4 17 34 29 71 66	1		23 12 1	75.00 81.33	29 12 12 9 4 14 131 29 63	8 6 3 8 7 1 0 2 4 5 5 5 1 1 1 4 5 5 5 1 7 1 8 6 4 9 8 8 6 7 1 0 6 6 7 1 0 6 6 7
	37 38 40 41 42 43 44 45 46	67 666 555 48 58 71 47 64	622 621 432 57 630 440	443 388588	1 2 1 1 2 2	1 1 2	67 64 54 47 57 77 64	8	2	66643572 4572 4577452	66642572 44577452	1 4 1		443 388518	7 4.0 0 6 8.0 0 7 2.0 0 7 6.6 6 6 6.8 0	68013596551 68013596551	11,476 11,476 11,476 11,360 10,907 11,089 10,48
	7890123455 55555555555	7 0 4 0 7 7 9 8 5 6 5 7 7 4 8 8 6	61937 6659 75669 66984	12161424	2 1 2	13.	6408842385 77567788	1	1	76709850384	69309850755677864	1 1 1 1		1 1 4 1 4 2 3 1	50.00 55.75 82.66	9251768565 6667556422	9.46876 9.46876 10.46453 10.46453 10.46460 11.46760 9.7690 11.4688
	5 7 8 9 0 1 2 3 4 5 5 6 6 6 6 6 6 6 6 6 6 6 6 6 6 6 6 6	20423134653 22134653	2 2 2 2 3 3 4 6 3 2 1 1 2 2 1 1 2 2	1 2	1		20422 2213 224653	1		2042303246143	20423034633	1		1 1 1		20 4 1 22 9 3 4 6 6 4 22 1 1 2 2 2 1 1 1 2 2 2 1 1 1 2 2 2 1 1 1 2 2 2 1 1 1 2 2 2 1 1 1 2 2 2 1 1 1 2 2 2 1 1 1 2 1 1 1 2 1 1 1 1 2 1	12,953 13,476 13,476 11,300 11,1,08 11,596 11,596 12,1,1
	67 689 771 772 773 775	20174520100	200274319199197	1 1 1 1 3			20174320 2374320 237333333333333333333333333333333333	1	1	0174320100 2222333333	201 2174 223 230 330 330 330			1 1 1 3	6 2.3 3	20064219196 222232322	13.190 14.607 13.181 12.919 11.789 11.780 11.300 10.403
	77 78 79 80 81 83 84 87 88	117741114495 35	157540922 11922 11922 11923 11923	1 2 2 2 2 4	1		157 177 124 110 133 39	1	1	16 177 177 241 111 214 48 35	167 177 241 211 214 8	1		1 2 1 2 2 2 3 4	4 3.6 6 4 8.2 5	157 1143 1181 1114 30	10.080 12.500 10.585 10.130 11.303 11.545 13.000 10.776
	89 90 91 92 93 94 95	423 127 460 40	3 4 2 3 1 2 7 2 9 7 4 0	16	1		41 19 12 43 10 39	1 1	1	41 23 12 7 45 10 40	41 22 12 7 45 10	1		1 5 3	5 2.6 6 1 0 4.8 6 7 3.3 3	29 21 12 7 28 6	11.637 10.257 11.550 12.285 11.232 12.816 11.887

For renter - occupied dwelling units and vacant nonseasonal not dilapidated units, for rent. For owner - occupied dwelling units and vacant nonseasonal not dilapidated units, for sale only.

Table 3.—CHARACTERISTICS OF HOUSING FOR CENSUS TRACTS, BY BLOCKS: 1950—Con.

		A	ll dwelling ar	units by oo d tenure	cupancy		by co	velling u ndition a ing facili	nd	Occ	cupied dwel	ling un	its	Contra	ct monthly rent ¹	Value* of o unit s	ne-dwelling- tructures
Census tract	Block	Total	Owner occupied	Renter occupied	Vacant non- seasonal not dilap., for rent or sale	Other vacant and non- resident	Number reporting	No private bath or dilap.	No running water or dilap.	Total	Persons room Number reporting	1.51 or more	Occupied by non- white	Number reporting	Average monthly rent (dollars)	Number reporting	Average value (dollars)
708	967 98 999 1001 1003 1004 1005	338 337 332 333 333 333 337 337 337	328 337 331 330 338 27	2 1 1 2		1	38887021396 333333388			348 338 333 333 333 337 337	33887020397 33823333222	1		1		8567910357 8558855588	13.450 10.517 113.57 113.57 113.516 113.516 114.260 141.29
	106 107 108 109 111 1112 1113 114	3359343653409440	3378638 338638 338638	3 2 5 2 2 3 3		1	358 358 358 3648 353 353 353 353	1	i	335936550930 435340	31593 4365 433 433 433 433	1		2 2 4 1 2 3	66.50 63.33	1168588548	12463 11463 11557 113565 113665 112866 112866 112866 11346
	111890112311123112311231123112311231123112311	51 49 41 36 34 18 60 9	4400 4400 43337 489	541 12 11 14 13		1	51 491 411 332 180 92			51 481 411 334 180 912	5481 4415 3318998 1598	1	1	5 4 1 1 1 1 1 1 3	7 4.60 9 5.00 4 9.4 2 4 3.3 3	6408507188	11.600 123.262 123.262 123.069 109.76 11.7785 11.628
	126 127 129 130 131 132	3 44 58 8 15 33	20 45 7 14 32	1 4 7 1 1			3 43 52 8 153	1	1	3 44 52 15 33	3 44 5 8 15 3	1		1 4 7 1 1	63.00 58.71	29.7739 12	11.085 10.518 10.214 11.730 11.493
709	23 44 55 66 7 8 9 10 11	750 250 255 451 271 295	3225790752	43878264443		1	27502551 282542 282542 2135	1 2	1	7502516195 2225422213	7582416195 2215422213			438781544 12	73.75 81.66 67.75 66.14 54.00 69.40 68.25 64.91	220 86 36 16 11 11 16	143285 143285 144986 155712 15572 13590 133968
	123 114 115 116 117 118 119 20	317823 2335637 2727	27547630165 222333323	4 2 4 5 5 5 2 6 2 2	2	1	31 28 28 31 35 35 36 37			17882156367 8353233887	327 281 335 335 336 27	1		4 2 4 5 5 2 5 2 1	67.75 63.25 70.20 86.00 55.60	55111124951 2222222222	14.140 12.928 15.2661 15.778 15.44 15.14 14.613 14.613
	22345 256 267 289 331	8846955669 88888888888	25223581918 2235223812291228	3 23 45 16 41	1 1 1	8 2 1	8246843669 828883888			884467385559	882466123547 8828883547			3 2 1 2 4 1 6 4	7 3.3 3 7 5.2 5 6 8.1 6 5 5.0 0	221207040B	14,386 15,166 13,547 14,295 15,950 15,91 16,687 15,710 15,44
	33345 3345 3367 3389 4041	29717538 23733538 3348	2 4 4 6 5 5 7 6 8 8 4 4 5 5 5 5 5 5 5 5 5 5 5 5 5 5 5 5	53 4 17 7 7 93		1 1 1	9717428 273732332 3737			297 306 338 338 314 28	2970643328 33833283348	1		4 3 3 1 7 6 7 8 3	9 6 2 5 8 2 6 6 6 6 6 6 7 0 4 2 5 4 0 0 5 9 7 1 6 3 7 5 8 3 3 3	5427205525 1222222122	14,44,4 14,75,1 12,63,1 13,95,1 14,00,1 16,54,6 15,98,0 17,38,0
	44444444445	318 193 233 227 338 27	248 18228 2180 2122 224	50 11 17 135 3	1	2	3312225286	1	1	989535587	989335387 12225387			49 1 1 1 2 5 3	6 2.5 0 7 5.5 5 7 5.7 1 6 3.4 1 7 6.5 0 7 3.3 3	20 23 150 21 13 137 15	15,550 14,837 14,297 14,288 16,077 15,887

For renter - occupied dwelling units and vacant nonseasonal not dilapidated units for rent.
For owner - occupied dwelling units and vacant nonseasonal not dilapidated units for sale only.

Table 3.- CHARACTERISTICS OF HOUSING FOR CENSUS TRACTS, BY BLOCKS: 1950-Con.

	1						·			CENSU	IS TRA	.CTS,	BY B	LOCKS:	1950 – Co	on.	
		A	ll dwelling ar	units by o	ccupancy	· ·	All d by co plumb	welling u indition a	nits ind ities	Oce	cupied dwe	lling un	its	Contra	et monthly rent ¹	Value* of c unit s	ne-dwelling- tructures
Census tract	Block	Total	Owner occupied	Renter occupied	Vacant non- seasonal not dilap., for rent or sale	Other vacant and non- resident	Number reporting	No private bath or dilap.	No running water or dilap.	Total	Persons roor Number reporting	1.51 or more	Occupied by non- white	Number reporting	Average monthly rent (dollars)	Number reporting	Average value (dollars)
709	\$1 52 53 54	24 19 34 33	21 14 18 20	3 5 16 12	1		21 19 34 32	1	1	24 19 34 38	22 19 32 31			2 5 14 10	7740 6100 5950	18 11 14 12	15,611 17,081 15,285 13,041
710	1 2 3 4 5 6 7 8 9 1 0	25 154 8236 155 868 18	13 75 21 16 14 16 81	2 1 4 1 1 0 5	1	1	154 793 115 264 15	2	а	1 49 2 6 6 5 6 6 7	1 499 79255 11283 17	1		2 1 3 1 10 5	3433 10000 7560	13 76 20 15 13 16 80	11.830 8.859 10.575 11.333 11.669 11.468 10.683 9.970
· -	1123 1134 1156 1169 1190	136 436 644 254 288 311	135 409 422 221 230 331	122223311	1	. 1	136 421 444 254 261 261 261 261 261 261 261 261 261 261	1	1	136 421 444 25 27 311	1360 461 461 485 487 330	1		12112211		1358 588 411 206 230	10.115 8.200 11.323 12.155 11.6221 10.430 10.663 10.683
•	1234567890 223222223	239 177 189 266 1359	229 157 17 19 25 16 318	1 1 1	1	1	239 177 189 266 355 19	1	1	2397 177 119664 1319	229 177 119 216 134 19			3 1 1		2295 1 7 8 9 5 6 2 1 5 1 8 8 1 5 1 8 8 1 8 1 8 1 8 1 8 1 8	11490 11526 11571 11205 11363 11360 12125 12077
	1234567890	22458226220 22212226220	2320 121 231 231 231 230 231 230	2 5 1 1 3 3 1			23458 2326 2326 2329	1.	1.	2458226220 221221222	3457216229			24 11211	41.00	22 22 16 119 119 119 20	11068 97812 13088 143957 10353 12310 10890
	1235678012 44444555	17 18 18 26 35 20 17 18 3	16 18 185 17 29 18 16 18	1 17 3 2 1	,	1	178 155 155 116 118 118 118 118	1	1	118642 12642 13207 113	11866429783 111833111			1 17 3 1	7011 66.00	168 185 185 188 158 118	11375 11677 8900 14840 13857 12722 12826 14733
	55555555666	1255 2255 22748 1122	12335 235 237 217 238	2 2 3 8	16		11555 2557 2274 11732	112	1 1 2	1855 2855 287 1132 287	25555747132 1222221122	1 1 1		2 2 2 2	39.00	122 222 225 221 115 123 18	6,441 7,731 10,909 11,316 10,800 8,428 8,577 7,540 11,161
	63 647 658 699 712 73	23 165 183 142 50 49 26 19	2265 165 1693 455 4568	1 1 2 7 5 4	1	2	23 165 182 1410 47 26 18	1		236 157 110 459 269	21 57 100 9 6 9 1 1 4 5 4 2 1 1	1 1 1	:	1 1 2 7 5 3	4 4.5 7 8 0.6 0 4 1.5 6	2155 158 158 343 426 18	12.785 13.800 10.200 7.566 9.250 7.897 9.597 9.385 10.003
	75 76 77 78 88 83 84 85	221569205 16905 2005 2008	221 221 221 221 221 221 227 8	2 4 2 1 1	8	1	2215690500B	1	2	221469 22225 2222 22188	2046905188 222122 21	æ		2 4 2 1	4 4.5 0	220 220 230 2165 2165 216 2168	11,490 8,700 10,113 9,156 8,427 7,200 6,720 6,720 13,300
	86	25	24	1			25			25	25			1		24	15.166

For renter - occupied dwelling units and vacant nonseasonal not dilapidated units, for rent.

For owner - occupied dwelling units and vacant nonseasonal not dilapidated units, for sale only.

Table 3.-CHARACTERISTICS OF HOUSING FOR CENSUS TRACTS, BY BLOCKS: 1950-Con.

		A		units by oc	cupancy	·	All dy by co plumb	velling us ndition a ing facili	nite ind ities	Occ	upied dwe	ling un	its		ct monthly rent ¹	Value of o	ne-dwelling- tructures
Census tract	Block	Total	Owner occupied	Renter occupied	Vacant non- sensonal not dilap., for rent or sale	and non-	Number reporting	No private bath or dilap.	No running water or dilap,	Total	Persons room Number reporting		Occupied by non- white	Number reporting	Average monthly rent (dollars)	Number reporting	Average value (dollars)
710	87 889 901 993 994 996	31338 88 382 3355 15	112 8881 2881	16 21 55 8		1	31338113355 31355	12313	1113	11338125555 112 3331	1338125555 312 3331	1.		16 215361	33.60 41.00 45.16	112763834 22814	13,953 13,9592 13,976 12,428 8,776 7,282 8,930 8,750
711	1 2 3 4 5 6 7 8 9 10	11 29 18 20 17 18 47 55 40	877 118 117 116 330 537 14	3212 2943	1		119 189 180 17 18 47 40 13	2 1 1	1	119807 12187 1474 4404	1177216772435444	1 3		3118 8943	5 0 .6 6 4 4 .6 6 4 2 .5 0 5 4 .3 3	86556557054 211175571	662146533664933326740933223
	11 12 13 14 15 16 17 18 19 20	1 22 185 25 25 25 25 25 25 25 25 25 25 25 25 25	1 1 5 5 5 8 2 2 5 8 6 6 1 2 2 5 8 6 6 2 2	11 3 2 2 3 3 10	1	1.	128 185 203 237 129 713	1		1850 21850 22719 1273	120 185 202 211 2971 2971	1 1 2	1	11 2 1 2 3 10	53.54 45.00 41.00 36.30	7 5 8 7 8 5 5 5 5 8 8 8 5 8 8 5 8	9.1.38 9.1.38 9.1.58 9.0.45 5.780 7.1.551 6.818
	2123 223 234 256 278 289 30	21 122 59 112 23 112 23 117 3	176 106 45 110 113 113 113	17 6 12 4 2 10 4	1	1	1329 1229 1229 1123 1173 1173	2 1 3 12	3 1 1	1332755236673	21 112 25 113 113 113 113 113	1		15 13 13 4 20 10 43	51.25 40.33 43.00 39.61 48.75 34.80 28.25 33.00	138 984 141 10 111 182	7.638 9.142 6.056 9.166 6.738 8.810 9.00
712	123 445 678 99	2326030 2325230 22139	1389189281175	11 16 7 8 5 11 5 2	1 2	1	44469300248 83883322138	1	1	4469302397 2322232213	4468792797 27222222797			11 16 7 8 5 11 52	120.90 75.56 78.71 70.62 61.85 66.45 74.40	11148302940	14453201 1453201 1554252 155261 15526 115326 11542 1144
	1123 1145 1178 1178 1190	3874095 33535 3555 5565	232005 33205 3435 4355 4555	9 6 4 3 3 2 5 1 9 2	2 1 1 1 1 1	1 1 1	3277 277 355 5566 54	1 1	1	28 4 3 8 8 5 7 5 5 3 3 4 3 5 5 6 5	374437 834785 5553			9 6 4 3 3 2 5 9 1 2	60.44 56.66 90.00 73.33 65.00 77.00 67.77 76.20	15032231 223433 441 4492	1343 13725 13725 13784 1480 19059 175638 15425
	22345567890 222223	64097882142140	49973588 33588 2276	15 1 3 3 4 3 1	1	2 1	630 449 337 441 224 138			640768821379 4422379	63 40 37 36 48 42 21 23 17 3	1		151 334 221 2	69.53 88.33 78.00 59.50	367 3740 340 3180 3180 109	15.74 13.279 14.6345 14.833 13.0125 11.537
	3123 3345 3335 3333 3390 4	309 3107 3370 224 2377 377	232 24 29 20 20 20 20 20 30 30 30 30 30 30 30 30 30 30 30 30 30	5 6 3 1 2	. 1	2 2	309 310 330 224 21 367			8819704165 8833838833	28 28 31 29 35 20 24 21 33			5 5 6 6 3	5 8 .2 0 6 3 .4 0 6 5 .0 0 8 5 .8 3 7 0 .0 0	21728701055 22055	12.557 13.200 13.501 16.277 219.050 17.050 14.671 15.671
	41 42 43 44	37 29 14 22	32 26 9 18	5 3 5 4			37 29 14 22			37 29 14 22	37 29 14 22			4 3 1 2	7 5.0 0 9 3.3 3	32 26 9 18	14.612 13.634 14.166 13.500

¹For renter - occupied dwelling units and vacant nonseasonal not dilapidated units for rent. ¹For owner - occupied dwelling units and vacant nonseasonal not dilapidated units for sale only.

Table 3.—CHARACTERISTICS OF HOUSING FOR CENSUS TRACTS, BY BLOCKS: 1950—Con.

		A	ll dwelling ar	units by o	eupancy		by co	welling u endition a eing facil	ınd	Oc	cupied dwe	lling un	ita	Contra	et monthly rent ¹		one-dwelling- tructures
Census tract	Block	Total	Owner occupied	Renter occupied	Vacant non- seasonal not dilap., for rent or sale	Other vacant and non- resident	Number reporting	No private bath or dilap.	No running water or dilap,	Total	Persons room Number reporting		Occupied by non- white	Number reporting	Average monthly rent (dollars)	Number reporting	Average value (doliars)
712	4478901234 44555555	18711 3222 2308 3308 427	132222222	1 4 1 1 5 4 0 19 4	2	3	132222342			13711368516 23742	13301368406 23406			1 1 5 3 10 1 4	64.60 61.66 68.10 54.20 74.00	150 200 220 231 189 18	1423360 152605 1507562 22605605 1725066 124166 13418
713	1234567890	97551336045 3322334433	3895089970 112219970	14 1964 1256 1164	1 1 1	1 1	9759736945 1234333			777592356034 13344334	377 377 859 333 4033 333	a .		1485 1135 1135 163	8.4.1.60 5.7.7.5.2 5.7.7.7.6 6.6.0.0 7.1.7.6 6.8.0.0 8.5 8.5 8.5 8.5 8.5 8.5 8.5 8.5 8.5 8.5	8 115 15 16 14 13 24	15.5600 14.5000 10.1663 10.1663 12.0678 13.526 13.526
	11234567890 11234567890	34453312991996	26465806936 28311936	89883211160	1	1 2 1	33431090 423 423			33343127096 333333332423	34333333333333333333333333333333333333			78773211869	61.00 561.12 73.28 541.4 56.66 84.63 60.33 681.1	21720663092 2122221192	14236 14366 14567 14567 14503 14559 14559 14559 14559 14559 14559
	1234567890 22222222	3681879232314 379232314	25393641503 2232331503	1051313111 1	1 1	1 2 1	35438691414 353831			35806777232404314	350 43566224 33404		1	10 12 11 13 8 2 1	7 5.2 0 6 6.6 3 6 8.3 0 5 0.1 2	1866600 1000 201300 31300	13434565014 1443565014 1443665014 144360 144360 144360
	31 333 344 356 357 399 40	25381206464 3422221	23444 2249 1187 1199 11	28855295572	1 1 1	1 1	23891196413 233333322221	1	1	5269206467 2333342221	85169896558 8555558881			2833518552 1112 1	37,50 553,61 563,00 58,87 68,40 50,38	22112020 111111 11111	14.5662 12.5230 12.5230 14.7520 12.5230 14.7520 14.7520 14.7520 14.7520 14.7520 14.7520
751	1 2 3 4 5 6 7 8 9 1	4943 5571 5576453 6433 6433 6433	36307 407 408 335 337 229	13 13 13 10 6 8 12 12	1 1		4332 534 4431 4431 4431 4	1 2	1	49 43 53 70 44 32 41 24	933350 433536 443384	1	1.	12 11 13 19 19 47 7	5 8.66 4 9.00 4 1.23 4 9.4 4 4 5.57 6 0.00 7 0.7 1	88871963580 2353580 260	7.533 7.918 7.853 7.853 11.127 12.242 13.760 8.025
	12456789012 11222 223	516626052447 3166264447	317504504550440214	3 1 1 4 3 2 2 1 0 3 2 2 3 1 5 7	1 1	1	51668603833 0644333	4.7.*	7	5155626032447 32	5156864441 50			21. 322.2932212 112	4 3.0 0 5 0.8 4 4 6.2 7 4 7.4 4 7 1.5 6	23 31 31 229 37 409 13	7.87 8 9.29931 10.1120 10.1128 11.1283
752	25 123 34 56 78 9	186 5251 4257 4267 12264	16 3128125240 12215240	13 133 233 553 668 14	1114	1	16 0511559959 584864188	2 2	2	18 52 42 64 11 12 13 13	178 55157 4267 41231 1123	12	2 1 2	12 131 231 531 6703	57.50 42.76 42.76 45.00 55.00 45.77 44.60 43.92 44.76	307116 116 1133335	5.3 2 5 10.1 5 0 8.5 7 1 5 0 8.8 4 5 3 0 8.4 5 3 0 9.3 1 8 7.3 0 3 7.4 5 0

For renter - occupied dwelling units and vacant nonseasonal not dilapidated units, for rent.
For owner - occupied dwelling units and vacant nonseasonal not dilapidated units, for sale only.

Table 3.—CHARACTERISTICS OF HOUSING FOR CENSUS TRACTS, BY BLOCKS: 1950—Con.

		A	ll dwelling an	units by o	cupancy		by co	velling u ndition s ing facili	ınd	Occ	upied dwe	lling un	ita		et monthly rent	Value ¹ of o	ne-dwelling- tructures
Census tract	Block	Total	Owner occupied	Renter occupied	Vacant non- seasonal not dilap., for rent or sale	Other vacant and non-resident	Number reporting	No private bath or dilap.	No running water or dilap.	Total	Persons roor Number reporting		Occupied by non- white	Number reporting	Average monthly rent (dollars)	Number reporting	Average value (doliars)
752	10 112 13 145 16	51 76 11 9 5 10	455 455 153 41	6 31 1 4 2 1			51 75 11 9 4 5	2 5 1 1	2 1	51 76 11 9 5 10	51 75 11 9 5 5	1	433	6 30 1 4 2 1	4 7.5 0 4 0.0 3 3 7.5 0 8 0.6 2	38 20 8 4 3 4	7.189 6.715 5.875 3.500 32.333 35.000
	17 19 20	26 19	12 13	1 3 6		1	26 19			25 19	25 19			13	61.53 4516	5 6	14200 12666
	2123 223 225 225 227 229 230 230 230 230 230 230 230 230 230 230	300 335 388 234 364 441 42	25366846062 266846063	479 1159 104 1510		1 1	309 357 232 364 448 48			905573336411 4542	2995 337 335 448 41	1	3	469 1159 104 128	57.00 65.00 61.09 50.66 63.70 63.75 48.00 67.62	9687579674 111111322	11843 11861 152060 15460 15684 13944 13944 13933 1899
	31	4 4	38	5		1	44			43	43			5	57.00	36	14750
753	1234567890 10	32 4 124 223 250 108 83 47 125 104	132 44 91 104 35 44 35 413	19 80 131 144 738 111 82 50	1 1 1	2 1 1 1	31 420 220 248 108 1837 1204	9 3 7 1 12 6	9 2	3 2 1 2 4 2 2 2 2 4 8 1 0 8 4 6 1 2 3 1 0 3	32 124 221 245 108 46 123 102	1 2		17 76 128 140 70 36 80 51	6 6 5 8 5 7 1 4 4 6 0 1 4 4 6 2 4 4 6 2 4 9 4 7 6 0 6 2 4 7 8 5 4 3 2 1	1 177912225	1 0.1 19 8.34 0 8.39 3 1 2.86 8 1 1.89 6 1 3.85 9 7 8 0 0
	11 12 13 14 15 16 17	138 100 103 70 54 50 81	53 58 59 51 51 45 39	83 41 43 19 35 42	1	1	136 97 100 70 52 49 80	23	1	136 99 102 70 54 50 81	135 96 101 70 54 49 81	2	1 2	82 41 42 19 3 4	47.91 42.78 42.47 49.31 63.33 88.75 48.90	26 39 42 48 48 48 48 48	7.365 10.366 7.448 10.428 12.802 11.792 11.400
754	1 2 3 4 5 6 7 8 9 0 1 0	114 108 148 210 237 2242 155 141 176	977504455 555257678	61 513 155 1116 1962 665 95	3 2 1 3	1 72 222	1148 1105 1105 12032 12402 12442 1257 125	15 16 12 16 23 16 8	8 13 2 6 7	108 108 148 1305 235 235 2139 176	1108 146 2023 2497 21535 170	5 2 2 2 2 3	18	2909898328 110898328 11088678	47.52 44.34 44.34 45.45 40.89 42.31 40.31 44.29	2518164668	8.998 7.848 7.848 1.0.0 6.6 8.2591 9.3.662
	11234567890	186 136 684 1002 152 159 149	8 4 8 8 8 6 4 8 9 4 4 9 4 5 5 4 5 2 8 4 5 3 4 8	101 69 12 24 16 57 46 105 127 95	1 22 20 5	1	157 1337 57 84 1002 143 156 149	13 34 30 10 12 10	2936 124	185 137 60 84 506 1000 150 143	182 137 60 83 58 100 142 157	1 3 5 6 1 3 3 2 3 3	133 91 35 59 4 31	968236754575 10233	39.78 41.30 344.13 491.97 448.95 39.75 39.75	31143 33443 4055 3102 115	7.002 6.027 9.027 9.028 9.028 8.1322 8.1322 7.84
	21 22 23 24	150 108 152 42	5 4 6 2 8 8 3 3	96 46 63 9		1	133 106 149 39	9	6 1	150 108 151 42	146 106 150 39	2		9 4 4 5 6 0 9	4 3.1 8 4 0.5 5 4 0.3 1 4 7.6 6	15 30 61 26	8.380 8.113 10.308 8.203
755	123 345 69 102 113	40 666 120 109 221 221 110 178 238	97759946122 1793 1	217 817 818 789 1445 1774 1726	1 1	13122	4660 12077 21077 2007 21078 20071786	335383423 413 4236	31 31 11 47 4736	40 618 103 888 201 1076 238	404 617 102 215 199 1086 236	2 6 1 7 5 5 5 5 1 2 2 1 8	7 3	19 47 76 75 66 1499 777 166 217	3 9.0 0 4 8.1 0 4 3.6 1 4 1.9 8 4 3.7 2 5 3.2 9 3 5 1.2 8 2 4 3.9 5	1546 122 1146 151 11	5.000 6.730 7.909 5.8650 5.96 9.59
756	123 4 5 6	1 0 1 66 1 2 1 7 0 1 3 5 2 5 4	22 21 17 19 54 60	78 45 100 50 78 189	1 4 1 2 2	1 3	100 62 121 70 131 252	5 11 5 7 7 8	2	100 66 117 69 132 249	100 56 117 69 132 246	1 277 77 177		79 44 101 48 79 178	4 5.77 4 3.56 4 7.10 4 6.00 3 7.60 4 2.9 3	13 11 4 5 18 20	6,961 5,709 5,750 9,300 7,738 11,500

¹For renter - occupied dwelling units and vacant nonseasonal not dilapidated units for rent, ²For owner - occupied dwelling units and vacant nonseasonal not dilapidated units for sale only.

Table 3.—CHARACTERISTICS OF HOUSING FOR CENSUS TRACTS, BY BLOCKS: 1950—Con.

	, 	apic 5				***************************************	_			71140O	O IIA	O10,	דות דים		1930-00	<u> </u>	
		A1		units by oc	cupancy	···	by co plumb	velling un ndition a ing facili	nd ties	Occ	upied dwel	ling uni	ts		ent ¹	Value ² of o unit s	ne-dwelling- tructures
Census tract	Block	Total	Owner occupied	Renter occupied	Vacant non- seasonal not dilap., for rent or sale	Other vacant and non- resident	Number reporting	No private bath or dilap,	No running water or dilap.	Total	Persons roon Number reporting		Occupied by non- white	Number reporting	Average monthly rent (dollars)	Number reporting	Average value (dollars)
756	78901123 1123	55 408 136 106 44 146 116	20 92 45 48 27 66 1	35 310 90 57 16 80 114	2 1 1	4 1	55 399 135 106 41 138 116	4 14 15 11	1 14 4 13	55 402 135 105 43 146 115	55 3935 104 38 137 115	3 4 1 4	1 1 1	32 296 87 56 16 75 113	4 5 2 3 4 4 2 3 4 4 2 3 4 4 2 3	66 26 12 24 16 43	1 1.6668 8.9485 5.8862 6.206 6.730
757	1 2 3 4 5 6 7 8 9 10	202 103 133 187 966 704 68	312 321 481 481 431 326 469	165 69 111 735 553 532 437 37	3 1 1 1	1 1 1 2	196 1009 121 125 934 707 726	15 11 12 15 15 15 15 19	2 1 8 2 10 7 5	190121 103216 11289 66936	1900 1300 1321 1852 669 766	11121221	1 1 3 2	162 68 108 70 54 52 32 40 27 37	50.727 49.85 49.87 48.89 36.76 40.74 40.74 38.37	1195347318 2121318	1 3.1 0 0 8.2 2 7 1 1.2 3 3 7.0 4 0 7.4 0 0 7.2 5 0 6.7 9 4 5.7 3 5 1 6.0 2 7
	112 112 114 115 116 117 118 120	44 102 157 36 91 125 270 74 165	21 16 9 4 14 12 7 6 18 29	21 866 52 71 1163 1365 134	1 1 2	1	44 100 156 368 120 269 72 163	5821312239	5 1 1 2 1	10566055 1269 1269 1269 163	420 1003 54 366 905 125 263 722 163	1 1 1 1 2 5 3 2	a	21 88 51 52 51 115 52 6	8.5.5.6.7.0.2.2.2.6.5.5.4.4.0.5.2.2.1.4.9.5.4.4.0.5.2.2.1.4.9.7.4.2.2.2.2.2.2.2.2.2.2.2.2.2.2.2.2.2.2	885293 368	5.687 7.687 6.140 5.688 10.333 6.000 7.500 6.944
	21 22 23 24 25 26	267 137 102 40 16 145	17 19 39 18 11	247 117 63 22 130	1 1 4	2 1	258 135 87 29 16 141	13 10 8 5	8 3 1 3	264 136 102 40 13 140	261 134 102 38 13 140	2 4 3 2 8	1 5	238 114 62 21 124	7 5.0 0 4 6.1 9 4 3.6 4 3 6.3 8 5 2.0 4	7 13 27 7 11 6	7.285 7.000 6.540 6.428 28.363 27.000
758	1 2 3 4 5 6 7 8 9 1 0	3622 37622 137653 492461	232 120 120 122 222 128	327 127 1214 724 721 333	1 1	1 3 2 1	5662055 22055 12055 4926 47	3 7 11 17 7	2 1 1	5559165 1365 13845 4935 421	524 19 124 45 922 447 17	8 2 2	1	90 4 5 7 2 6 1 3 9 6 1 3 9	50,820 50,75,744 75,747 78,137 49,181 54,181 561,44	1010 110 9538 465	10.4572 16.900 17.111 12.538 9.850 15.050 11.000
	11 12 14 16 17	28 696 227 10 35	5 2 1 9 27	8 3 8 0 0 8 8	25 1	5 1	675 819 10 30	2	a	28 685 801 9 35	28 647 191 30	1 1 1	3	22 648 213	79.00 114.07 230.10	3 9 27	15,666 18,888 26,333
759	123 4567 89 10	305 544 176 56 38 101 90 278 141	7016 100 346 133 29 18	2916 1936 2217 2217 5657 2657	1112332	3 1 1	54 16 56 37 99 89	18 21 3 4 5 16 12 17	48313 1313 8	30 201 52 17 56 37 100 88 274 139	305 1952 152 1535 9842 2738	1 1 1 2 2 2 2 2 2 2 2 2 2 2 2 2 2 2 2 2	1 3 15 4 2	23337 18337 190 749 263	51.8 95.65 32.21 46.14 44.05 41.75 39.86 60.96 50.51	20 5 9 6	6.000 6.442 4.888 11.000 9.575 14.500 6.611 7.900 10.800
	11234567890	93 1033 530 10 151 67 93 96 301	23 21 22 22 27 32 37	29 39 1 129 39 59	1 2	2 1	59 10 150 60 91	2 3 1 8 6	2 1 1 1 1 1 1 2 2 1	93 108 52 60 10 151 66 91 93 300	52 60 10 149 62 89 91 296	3	7 4 3 3 4	39 124 36 53 57 281	41.41 47.27 37.51 46.97 56.23 37.00 34.32 46.87 51.97	18 12 14 10 10 10 17 2	5.840 16.861 5.691 8.857 8.833 6.720 5.057 5.450 5.958
	21 22 23 24	28 66 32 24	12	5 2 2 0	Į.	1 1		1.6	6 1 1	28 64 31 24			1 1	24 49 20 11	5 0.6 6 4 5.0 8 3 5.9 5 4 0.4 5	5 3	4,300 17,600 5,775
760	1 2 3 4 5	6 1 17 3 5 5 0 5 6	11 12 25	2 3 2 4		1 1	3 5	2 4	3		1 6 3 5 4 9		1 7	23 24	4 0.37	5 3 1 1 4	6.461 6.800 6.166 5.850 8.000

For renter - occupied dwelling units and vacant nonseasonal not dilapidated units for rent.
For owner - occupied dwelling units and vacant nonseasonal not dilapidated units for sale only.

Table 3.—CHARACTERISTICS OF HOUSING FOR CENSUS TRACTS, BY BLOCKS: 1950—Con.

			ll dwelling				All dy by co	velling un ndition a ing facili	nits nd		upled dwe		ts BI	Contra	ct monthly	Value ¹ of o	ne-dwelling- ructures
Census tract	Block	Total	Owner occupied	Renter occupied	Vacant non- seasonal not dilap., for rent or sale	and non-	Number reporting	No private bath or dilap.	No running water or dilap.	Total	Persons roon Number reporting		Occupied by non- white	Number reporting	Average monthly rent (dollars)	Number reporting	Average value (dollars)
760	6789011231113115	890 777 860 408 1122 858	43615 33615 21608 13285 225	52249482913 4545239563	1 1 1 2 1	2 1 2 1	87455980117858	825754843 23	1 2 5 2 1 2 1 2 1 2 1 2 1 2 1 2 1 2 1 2	888 755 844 450 11703 858	866 722 823 357 1703 838	116 3211	6 25 5	424171581113 45238463	3652 47552 444511 4451176 43553 4356 4356 4356	11679616505 1 1105	7.658 7.0188 7.09588 7.28333 11.4666 5.030 8.133
	16 17 18	22 136 87	14 36 32	100 55			22 136 87	. 8	2	22 136 87	22 135 86	1		93 53	56.57 51.29 47.39	10 12 16	12850 7666 9625
761	1 2 3 4 5 6 7 8 9	37 28 12 36 45 36 14	322 132 232 232 232 232 12	5 4 1 15 30 16 25	1 1 1 1	1	378 128 339 359 453 593 13	1 1 3	æ	367 129 3604 4363 13	367 129 3582 3542 362 12	1 1	11 14 8	3 3 1 14 26 16 25	66.66' 30.33' 37.14 33.26 47.18 38.56	88127 11337 69	12535 17047 17916 18281 6465 7260 1283 192
	1123 1145 1156 1178 1190	11 30 33 16 27 97 470 20	1964451289	17 22 14 46 22 13	1	1	1108 155 265 74 460 12	2 9	2 3	110336 1577 460 12	11023555 1555 296602	1	12	1 6 1 41 24 12 2	4 0.5 0 3 8.5 8 3 5.3 7 5 0.7 5	1803413978	1 7.40 9 8 1.5 2 2 2 5 3 2 2 5 3 2 5 4 5 5 5 5 5 5 5 5 5 5 5 5 5 5 5 5 5
	21234 2234 2236 223 223 230 230	24 18 34 15 15 47 25 17	9719315335 1111335	5 10 22 24 32 13 32		1	22 18 31 40 14 15 46 25 17	26	4	248111557 41557 42567	28 13 13 14 15 14 15 17		2	3 91238	5 5.0 0 4 2.2 2 3 6.0 4 8 6.3 3 5 0.0 7 7 7.7 2	175 178 977 1388	16.058 14.100 9.347 8.375 16.111 17.2928 16.038 22.312 19.437
	31	34	31	13			38	3		34	31			12	4816	1.0	13.950
762	1 2 3 4 5 6 8 9 10 11	71 49 55 71 69 720 42 89 82	31933715 333333 3428	3790600 33334 14751	21212	1 1 1 1	71 49 65 71 68 71 20 42 89	1 6 5 11 1	1	68 483 697 71 19 417 79	68 48 68 69 671 119 411 878	2 2 2 1 2	5 1 5	1 2 1 7 4 5	395.0 35.6.55 46.4.5 40.7.3 46.0.5 53.6.4 49.81	13 18 17 19 26 15 20 22 33	7.076 6.944 10.970 7.631 7.711 8.493 13.666 14.225 8.681 8.424
	123 145 167 189 2021	8692 7698 5592 763 9783 9790	54397073256 4456	33333333333333333333333333333333333333	1 2	3 2 1	858198 77558 77558 9778 9778	151 1622	1 5	83 792 728 698 289 737 87	81 79 72 69 585 288 74 71 86	1 2 2 1	15 4 20 20	32 317 18 44 328	4 0.4 0 3 6.9 1 3 5.4 0 3 7 9.4 5 4 4.9 4 3 3.4 5 3 8.8 3 3 8.9 0	244 227 1157 230 230 26	7.541 8.800 6.543 6.055 6.818 5.601 7.574 7.143
	22 23 24 25	79 79 79 19	46 49 40 13	31 29 37 5	1	2 2	77 77 76 19	1 2 3 1	1 1	77 78 77 18	77 78 73 18		5 4 4	29	3 8.8 2 4 0.6 2 4 4.6 2 5 8.3 3	3 4 3 3 2 4	8.1.70 7,92.4 9,10.4 13.18.1
763	1 2 3 4 6 7 8 9 10 11	1 0 5 5 7 5 4 8 6 7 7 6 8 7 7 7 6	3736 436 435 1539 46	6607571319.70552641	11111121	1 1	1075467532786 10766	6 3 1 5 5	31113153	103 733 93 85 634 103 74 67	1 0 3 7 2 9 3 8 4 6 6 4 1 0 2 7 7 7 7	11 22 22 23 23 24 25 25 25 25 25 25 25 25 25 25 25 25 25	2 2 3 7	30 54 40 32 18 68 36	4 4.5 3 5.7 3 1.8 3 4 0.8 3 3 8.0 3 7 8.3 4 7 8.3 4 7 8.3 4 3 9.0 7	29 25 19 20 20 20 20 20 20 20 20 20 20 20 20 20	8.400 6.61 7.700 7.631 10.05 6.78 6.78 6.79

For renter - occupied dwelling units and vacant nonseasonal not dilapidated units, for rent.
For owner - occupied dwelling units and vacant nonseasonal not dilapidated units, for sale only.

Table 3.—CHARACTERISTICS OF HOUSING FOR CENSUS TRACTS, BY BLOCKS: 1950—Con.

,		Al	l dwelling	units by oo d tenure	***************************************		All dv	velling ur ndition a ing facili	iits nd		upied dwel			Contra	et monthly	Value of	one-dwelling- structures
Census tract	Block	Total	Owner occupied	Renter occupied	Vacant non- seasonal not dilap., for rent or sale	Other vacant and non- resident	Number reporting	No private bath or dilap.	No rupning water or dilap.	Total	Persons room Number reporting		Occupied by non- white	Number reporting	Average monthly rent (dollars)	Number reporting	Average value (dollars)
763	134 115 115 117 118 119 119 128	691 987 1115 1105 1105 1106 80	354791881335548833333	33099 56150 1173344	3 2 4 2	1 2 2 3	688792 11105966	8 5 10 4 27 13 29	1 4 1 2 6 1	68778 80093115067	687 868 109 1082 1599 66	3 8 4 3 1 3	7 4 11 2 1 6	33471074551651479	45.74 41.7.74 410.3.69 40.8.6.137 52.1137 39.51137	1148 1148 1197 2197 21	7 6 6 8 4 8 8 8 7 6 8 8 8 5 7 6 8 8 5 5 6 6 6 9 6 6 6 9
	23 24 25	97 78 71	40 39 39	5 4 3 9 3 0	2	1	95 76 69	1.3		9 4 7 8 6 9	92 76 67	2	4 5	52 38 31	4 0.7 1 3 9.68 4 2.00	17 23 32	5,282 8,100 7,409
764	1 4 5 6 7 8 9 10 11 12	540 755 755 379 449 368	3353630 3353630 22333	21 19 37 31 11 36 21 4 33	2 1	3	5502 557 557 557 547 757	3 2 3 1 3 6	1 2	5 4 9 2 5 5 7 5 5 7 5 5 6 6 6 7 6 6	59 71 55 37 546 467 66	1 1 1	1 2 7 5 1	21851025 11325 11325 1443	4 2.4 2 5 5.3 3 4 6.4 0 4 7.7 7 4 6.4 0 4 3.5 3 4 0.6 4 4 5.2 0 4 1.7 5	282 117 186 119 119	9,5568 8,000 8,0087 7,008 6,687 7,1850 7,1850 7,471
	1 3 6 7 1 8 0 0 8 1 8 2 3 4 2 5	39 53 651 56 33 39 29 36	327 425 447 28 23 42 42	76369 251655 11655		1.	38 55 55 55 55 39 29 109	1 1 2	1 6	93551629967 117	355514299967 11	1 1	5 1	6596840555 21552	5 0.8 3 4 0.3 3 4 4.3 1 5 3.1 6 5 1.0 0 4 0.9 5 4 7.7 0 9 2.8 6 4 3.6 8	3333664856 2212	9.1 00 10.2 3 9 7.1 7 3 8.2 0 9 7.8 3 3 7.6 0 4 7.0 9 0 7.3 3 3 6.1 3 4
	26 27 28 39 30 31	96 64 51 47 54 86	49 47 41 40 46 50	4 4 1 6 1 0 4 8 3 5	8	1 1 3	91 62 51 47 53 86	3 7 1	3 3 1	93 63 51 44 54 85	93 60 51 44 52 85	1 2		43 13 9 3 7 35	3 9.7 9 6 3.8 4 4 0.0 0 4 1.6 6 5 1.4 8 4 3.9 1	26 41 41 40 44 40	6876 8.621 9.609 9.475 8.572 6.762
765	12234556789	28664476515 2451686513	9 31 27 31 364 449 8 23	11797188853 3 10	2 3	1	245544476315 24516865135	4 2 2 1 3	1	248 4653 1686 4664 133	284422466213	1 2 2 1 1 1	5 1 1 2 5 6 5	3	3 8.56 4 0.65 4 6.85 4 24.8 3 8.4,3 3 9.7 4 4.60 3 8.00	291149923 11149923 13365	7,518 7,628 7,628 7,028 7,056 6,536 7,538 6,48
v	112 13 14 156 17 189 20	381158 41158415 98415 48	2334 2050 550 41794	99 49 16 21 33 44 34 34 34 34	181	1 1 1	30 82 41 40 91 49 44 49	1 5 11 12 1	3 1 6	29 82 40 413 903 515 48	292 82 40 402 90 81 45 48	2 1 1 2	3 2	1 4 1 8 3 8 3 0 3 8	4 4.5 5 5 4 2.2 1 3 4 0.2 1 3 9 9 7 3 7 8 7 3 9 9 8 9 8 9 8 9 8 9 8 9 8 9 8 9 8 9 8	27633 1133 433 116	6,761 5,9425 6,425 6,403 6,633 6,833 6,833 6,837 6,837
•	21 22 23 24 25 26 27	71 92 72 61 108 75 58	48 47 45 40 35 43	20 45 27 20 69 31 25	1 2 2 3	8	70 89 70 61 108 74 57	4 6 4 7 3	14251	68 92 760 104 74 55	67 86 71 60 103 74 55	3	1 1 0	39 26 20 70 29	39.854 39.903 42.75 42.01 38.27 44.92	31 35 30	6.258 7.368 5.968 6.258 6.50 7.013 7.476
766	123456789 10	979 799 799 803 775 500 38 105	9306639060 3422060 4422060	555 484 447 347 267 263	1		999793567586 36	7232 12652	1 1 1 1 1 1 1 1 1 1 1 1 1 1 1 1	968 988 780 537 766 87 363	52 76 56 86 36		3 5 6	47 43 26 32 24 63	5.41 38.06 39.76 42.39 42.39 56.41 36.41	18 13 17 24 10 11 27	6.648 7.000 7.6941 12.995 6.700 7.071 10.272 6.622
	11 12 13 14	112 38 29 47	4 2 1 0 1 2 2 8	7 0 2 5 1 6 1 8		3	112 34 29 46	3 4	1 3	112 35 28 46	28		1	68 19 15 18	3910) 3 5 5	6,731 4166 6,800

For renter - occupied dwelling units and vacant nonseasonal not dilapidated units, for rent, For owner - occupied dwelling units and vacant nonseasonal not dilapidated units, for sale only.

Table 3.—CHARACTERISTICS OF HOUSING FOR CENSUS TRACTS, BY BLOCKS: 1950—Con.

	T							ING . relling ur		LENSU	o ikw	C19' 1	OI DI		1930 — Co		a_dwalling_
		· Al	ll dwelling t	inits by oc d tenure	cupancy		by con	dition a	nd	Occ	upied dwell		ts		et monthly ent ¹		ne-dwelling- ructures
Census tract	Block	Total	Owner occupied	Renter occupied	Vacant non- seasonal not dilap., for rent or sale	Other vacant and non- resident	Number reporting	No private bath or dilap.	No running water or dilap.	Total	Persons roon Number reporting	1	Occupied by non- white	Number reporting	Average menthly rent (dollars)	Number reporting	Average value (dollars)
766	15 16 17 18	9 5 9 6 5 3 4 0	42 20 17 15	53 75 36 24		1 1	93 91 51 39	5 11 1	5 2 1	95 95 53 3	99529 553	4 2	8	51 74 32 24	4 3.4 5 4 0.9 0 3 7.8 4 3 2.0 0	23 14 9 6	7,760 4,828 5,111 5,133
767	1 2 3 4 5 6 7 8 9	888 1284 5786 1856 1856 331	247 300 200 41 300 204	570 1227 477 444 6527	1	1 1 2	8134 5578 5584 5584 5584 1856 310	8 2 6 5 4 7 18	2 1 3	8274 55774 5576 1856 231 11	80 120 57 61 185 930 10	1 2 4 1 1 1	3 4 4 7 1	50444 10244 144223 1018	4 8.9 6 4 8.4 5 4 1.7 5 4 1.7 5 4 1.3 6 5 3 9.6 6 3 7 6 3 7 6 3 7 6 3 7 6	13 10 19 17 10 21 16 15	9.038 8.540 5.921 6.117 8.79 6.168 5.680 5.653
	11 12 13	5 1 4 1 9 3	6 9 37	4.5 3.2 5.3	2	1	51 40 90	9 3 6	2	51 41 90	51 41 90	3	3	4 4 3 1 5 2	39.50 39.29 34.17	18	6.850
768	1 2 3 4 5 6 7 8 9 10	91 68 175 106 363 600 71 63	2553 953 444 268 403 28	639 639 631 236 3357 334	2 1 2 1	1 1 1 1 1 1 1	88 683 1706 535 59770 63	32526	3 a 3 a 6	867265229502 11 15 10 10 10 10 10 10 10 10 10 10 10 10 10	867 1706 1065 559 7706	5 1 2 3 3 2 1 1	4 5 1 2 2 5 2 7	9299120472 55758233323	46.91 37.51 413.01 439.09 439.40 454.87 444.43	1313777 1450 1333 1450 13313	8.730 7.857 5.822 5.714 7.166 10.405 9.807
	11 12 13	106 62 116	28 36 58	7 6 2 6 5 8	1	1	106 60 108	2 0 6 4	2	104 62 116	98 61 113	4 1 4	1.1 3 5	73 22 57	47.54 42.00 40.17	11 23 35	9.727 6.382 6.771
769	1234567890 10	2056467938 666751677938	293505798 3343505798	223752256 22376	2 2	1	656865755 16938	23 61 11 4 51	2 1 1 1 3	556257928 567557928	583 7663 157 157 492 858	1 2 1	6 3	752752135	42.7.20 42.6.88 43.6.88 43.5.20 31.00 34.6.05 3.6.26	8853879547 11817	7,229 6,220 6,469 5,959 5,076 6,546 7,047
	1123 1134 1156 1178 1190	856 493 548 477 6687	54519189 319189 3289 2894	3417 147 147 220 18 371	1	1	8568388471468	3 9 31 3 6	1 1	846 48 33 548 47 66 85	85558602365 45602365	2 1 4 2 2	5 10 3 11 6 8 5	397 1147 220 146 368	3 9.3 6 3 6.3 6 4 0.9 2 4 0.7 1 3 2 3 3 4 4.8 5 3 8.1 6 4 1.3 6 3 5.1 9	23 20 12 23 26 23 21 21	6.916 7.113 5.460 7.041 6.404 6.192 6.113 5.7614 7.285
	21 22	7 6 3 6	30 21	4 6 1 5			7 4 3 6	1	-	76 36	7 2 3 5	2	12	4 5 1 5	4 5.5 3		7,294 6,556
770	1 2 3 4 5 6 7 8 9 10	1499 4234 4234 4237 1133	17 15 13 30 82 89 83	77276859300 1 5655	3 1 1 1 2 1		1445348997112 1153	5 6 2 5 8 6	12	1445 433 2389 135 143 143	43 22 28 39 134 148 133	1 6	2 5 2 4 5 8	70 186 9 14 55 55 45	42.43.5 42.5.3 42.5.3 53.5.5 33.5.5 41.5.3 41.0 41.0	463 115 110 23 110 23 54 55 51	7.254 6.2655 7.0760 5.9836 6.8531 6.7112 7.278
	11 12 13 14	60 68 138 112	46 97	2 0 2 1 4 0 3 3	1 1 1 1		60 68 138 112	9 4		58 67 137 111	137		3 2	38	4 0.26 3 9.0 4 4.8 4 1.5	1 26	7.681 7.550 7.083 7.033
771	12 3 4 5 6 7 8 9	1433 1123 1148 1447 2060	61 76 73 86 94 38 82	82 61 47 39 60 49 107 121 70		1 2 1	146 143 147 204	22	3 2	1483863381444537	120 123 111 144 141 145 202	1	1 1 0 6 6 6 6 6 6 6 6 6 6 6 6 6 6 6 6 6	45 106 111	39.56 34.06 41.1: 40.9: 40.0: 45.5: 43.86	5 41 60 52 53 60 82 82 82 88	7.356 6.620 6.665 7.064 7.283 7.977 8.592

For center - occupied dwelling units and vacant nonseasonal not dilapidated units, for rent.

For owner - occupied dwelling units and vacant nonseasonal not dilapidated units, for sale only.

Table 3.-CHARACTERISTICS OF HOUSING FOR CENSUS TRACTS, BY BLOCKS: 1950-Con.

		ADIC 5	l dwelling				All dy	velling un	nits nd		cupied dwel		**************************************	Contra	ct monthly	Value ² of o	ne-dwelling-
Census tract	Block	Total	Owner occupied	Renter occupied	Vacant non- seasonal not dilap., for rent or sale	Other vacant and non- resident	Number reporting	No private bath or dilap.	No running water or dilap.	Total	Persons room Number reporting		Occupied by non- white	Number reporting	Average monthly rent (dollars)	Number reporting	Averago value (dollars)
771	10	111	76	3.5			110			111	110			33	3 9.0 9	58	7.098
772	123 45 67 89	158 117 68 79 82 84 88 83	37 417 418 439 439 53	120 750 266 37 40 387 29	1 2 1	1 2 2	15765 116569 11378 11378	824 36613	3 1 4	157 116 87 67 79 61 86 82	157 115 87 67 79 78 81 86 81	1	1 1 1	174234322 174234322	353368 0,7,8,7,8,3,8,0,6,3,8,0,6,3,6,0,6,3,6,6,5,6,6,5,6,6,5,6,6,6,6,6,6,6,6,6	20 14 33 14 30 37 41	6443340397 773340397 774897 77407
	10 112 13 14 15 16	107 138 55 88 83 59 105	18607656 43243236	6698 8455 3703	1 1 3 1	1	1076 1355 873 573 1057	3 3 1 3 4 4 7 3	2 1 4 1	107 137 545 852 59 1058	107 1353 888 58 104	1 2 2	1	41726800 44373	4 2.7 8 4 6.6 8 3 9.5 9 4 5.4 0 4 2.7 4 4 5.4	29 110 15 139 181	6.827 8.818 8.050 9.3467 7.444 10.93
773	1 2 3 4 5 6 7 8 9	94 79 135 84 104 125 155 111 150	40 42 38 44 39 37 26 33 4	527 977 397 6673 877 3897 116	1 1 1	2 1 1	949 7354 102555 1105 11559	7 8 3 1 6 3 3 2	2 4 2 1 1 7	2953245300 1 1 5 5 5 0 0 1 1 5 5 1 1 5	92 79 132 102 124 151 110 149	1 1 3 2	1 8	5554 557614 5641 8764	4 3 3 8 4 4 4 6 3 3 5 4 4 6 3 3 5 4 4 6 3 3 5 5 4 7 1 2 6 6 6 6 6 6 6 6 6 6 6 6 6 6 6 6 6 6	3130438269 221212131	6421992217652 642109920217652 653353022 653553022
	11	9 1 8 4	32 27	5 8 5 6		1	88	10		90 83	8 6 8 0	1		5 2 5 0	4 0.6 1 4 8.6 2	10 19	10:170 8:826
774	34567890 1112	107 1146 1109 869 1663 134	18 22 22 23 27 47 30 24 30 24 30 30 30 40 30 40 30 40 30 40 30 40 40 40 40 40 40 40 40 40 40 40 40 40	884388 7281 44288 11222	1 1 2 1 1 1 0 4	1 1 1	986 1099 1058 1611 132	238 188 76 10 137 11	1441144112	102 1144 1155 8774 152 1150	106 114 1055 847 162 1537	3 5 1 2 1 3 3	22	8126826840 7369 1229	4 0.8 5 4 1.9 0 4 1.9 0 3 8.15 4 0.0 0 4 4.3 5 4 6.1 1	42035822569	7.3758 7.433073 7.89337 6.9337 7.1400 6.532 6.532
	13 14 15 16 17 18	56 145 61 69 99 41 57	24 19 14 25 26 9	28 121 46 38 67 28 33	1 2 4 6 1 9	3312	56 142 60 69 95 38 57	18 12 4 8 16 16 30	11 12	5 2 1 4 0 6 3 9 3 3 7 4 6	52 140 59 63 90 36 46	8 2 3 4 2 6		26 117 45 40 63 27 40	4 0.26 4 2.47 4 3.73 4 2.55 4 3.80 4 5.66 4 1.47	13 12 18 11 14 25	7.300 6.416 4.137 6.863 6.721 5.000
775	12345678910	98 97 95 112 116 107 194 95	438 444 39 117 50 45 55 37	5550 724 444 56357 157	3 2 2 1 2 1	1 1	98629 9097 1097 1991 1945	10 12 11 2 2 11 11 9	1 3 7	98 93 94 111 25 11 104 106 191	98 93 94 110 25 114 104 191	1 1 1 4 5	1. 4	557 49 71 14 54 531 157	3 9.9 4 3 6.8 5 4 5.7 7 3 7.9 8 4 1.7 8 5 4.5 0 4 0.1 4 4 0.5 4 5 1.6 4 3.1 2	213095433572 22372	5:7666 5:7666 6:7100 8:2000 7:7530 7:7394 7:372
	1 1 1 3 1 4	45 108 113	20 34 38	25 72 73	2 1	1	45 108 113	2 4 4 3 1	33	45 106 111	45 106 111	1 3 2	6	2 5 7 4 7 4	41.92 40.05 40.31	13 14 25	6.784 6.071 6.120
776	1 2 3 4 5 6 7	118 137 115 103 109 161 193	46 62 49 42 43 49 29	70 72 62 58 128 164	1 2 1 3	13311	117 134 114 102 109 160 191	20 24 89 82 5	7 19 7 2 5	116 134 111 100 108 157 193	111 129 111 100 107 157	1 5 2	1	67 68 59 65 56 53 16 16	4 3.5 6 4 2.9 5 4 2.6 9 4 3.3 5 4 0.9 2 4 1.3 0 4 0.8 3	24	5.983 6.354 6.340 6.615 7.875 6.916
777	1 2 3 4 5 6	59 100 129 141 53	4 1 5 6 5 8 6 2 2 2	18 42 70 78 30	2 1 1	1	59 100 127 139 53	2 8 11 2 12	7	5 9 9 8 1 2 8 1 4 0 5 2	124	1 2 2 2 2 2 2 2 2 2 2 2 2 2 2 2 2 2 2 2	5 2 3	4 4 7 1 7 8	4 0.1 6 4 0.2 9 4 1.5 2 4 5.9 3 4 2.9 0	35 36 25	6.384 5.822 7.791 8.172 7.250

Table 3.—CHARACTERISTICS OF HOUSING FOR CENSUS TRACTS, BY BLOCKS: 1950—Con.

			l dwelling	units by oc			All dy	velling us	nits		upied dwel			Contrac	et monthly	Value of o	ne-dwelling-
C			an	d tenure	Vacant	Γ		ing facili	ties		Persons	per	-	T	ent ¹	unitst	ructures
Census tract	Block	Total	Owner occupied	Renter occupied	non- seasonal not dilap., for rent or sale	and non-	Number reporting	No private bath or dilap.	No running water or dilap.	Total	roon Number reporting	1.51 or more	Occupied by non- white	Number reporting	Average monthly rent (dollars)	Number reporting	Average value (dollara)
777	7	64	29	3 0	5		61	7		5 9	57	1		29	4 4.0 3	15	7.480
778	4 5 6 7	101 99 1	37 43	6 2 5.6	.2		9 9 9 8	11 11	5 5	9 9 9 9	98 98	4 2		6 0 5 5	41.95 40.63	38	6 43 5 6 ,9 3 8
779	123 45 67 90 11	826 7077 645 441 1257	37899298374	2925542781 5845542781	1 2	3 2 1	855 70 72 622 91 128 188	4 4 2 1 5 2 2 2	1 5 8	856 774 6730 4400 1285	8255 700 74662 400 1241	2 2 2 2 2 2 2 5 5	1	508 423 453 403 857 13	39.5.4.2.4 39.5.4.2.4 34.6.4.3.7 45.0.1.4 45.3.5 45.3.3	21 15 11 10 22 21 20	7.595 7.785 8.060 9.045 8.300 8.458 8.128 11.920
	12 13 14	214 90 111	78 42 22	135 47 89	1 1		208 89 109	5 10 23	1 12	213 89 111	212 89 110	1 1 5	1	134 48 86	4 2.1 5 4 5.3 1 4 3.5 0	24 17 9	8.520 9.088 8.500
780	1223456789910	11200 1200 1007 8536 3455 67	852 1066 3467 3152 3152 37	2587 5647 2611 23328	4 11 22	3	1119 1100 107 842 343 657	1 2 1 2 6	1 1 1	11003 1203 1003 10033 1003 10033 10033 10033 10033 10033 10033 10033 10033 10033 10033 100	108 120 93 106 83 63 63 65 65	1 1	1 1	3643630927 21564222227	4 1.895 4 58.092 4 8 1.634 5 6 0.45 3 8 8.86 3 8 8.96 5 8 8.96	74 93 19 20 4	7.872 8.770 8.868 7.375 10.250 8.678 8.285
	11234567189	150 74 81 36 85 143 101 101	34107344 527344 344 14	111 310 99 42 99 67 75	1	321	142 730 805 84 143 1001 89	7 122 1 4 6 7 5 5 1 5	1 1 7	147 720 836 836 1430 1099	144 71 776 385 1429 999 89	2 2 1 1	1	103 289 841 965 573	41.37 38.85 44.55 41.17 42.41 41.41 40.50	17 34 24 24 20 17	9.394 8.058 7.979 8.791 8.750 8.600 8.147
781	1 2 3 4 5 5 6 7 8 9 1 0	24 27 37 47 32 43 19 29 1	15 20 12 16 16 16 13 13 18 11	9751659712 231712		1	2662 3663 463 439 1993	1 1 1		24773477 43412 43993	24 27 37 47 32 432 432 28		Į.	87305 2305 1546 112	4 2.7 5 3 7.0 0 5 8.3 9 4 6.8 3 4 4.4 0 4 2.7 9 5 0.6 2 5 1.1 4 5 0.3 6	9 6 8 7 5 9	9,000 8,323 8,055 7,583 8,812 13,342 6,700 7,038 8,277 7,038
	12 13 145 16 17 18 19 20	555545554 554554 554	957612 237773 267773	1222249170		2	51472645 55472645 5543 543	4 3 3 3	1 1 2	5149365845 545543	514 554 456 554 554 554 554 554 554	1		1746821490 2221490 1150	4 0.4 1 4 3.6 6 4 1.3 4 4 5.5 4 3 7.5 7 4 2.8 2 3 8.7 0 2 1 3 3.4 0 4 5.3 0	17 14 15 20 21 14 22 29	7.327 7.088 6.7866 8.215 6.942 7.848 6.544 7.243
	2345670123	492 55193 493 50792 10292	2608 108 797 122 122	222324126679 1116		1	81162825582 44 5582 129	1	1	48 22 51 49 43 52 107 129	477 200 500 488 428 522 1066 1288			20 12 43 41 3 5 10 4 11 2 10 4 11 2	47.35 50.63 39.39 36.07 30.78 29.40 36.37 50.97	1 4 2 6 7	6,900 12,750 8,866 5,928
	3 4 3 5 3 6 3 7 3 8	114 57 50 33 17	32 37 36 10	81 20 14 23		1	112 56 49 33 17	1	1 1	113 57 50 33 17	111 56 49 33 17		1.	76 20 13 23	4 6.8 6 3 9.6 5 3 6.4 6 4 5.8 6	27 26 29	6.981 7.057 6.603 6.600 6.800
782	1 2 3	108 117 115	66 78 84	42 39 31			108 115 114	1	1	108 117 115	1.15	.		4 2 3 8 2 9	47.34	1 49	9,078 8,753 7,210

¹For renter - occupied dwelling units and vacant nonseasonal not dilapidated units for rent.

²For owner - occupied dwelling units and vacant nonseasonal not dilapidated units for sale only.

Table 3.—CHARACTERISTICS OF HOUSING FOR CENSUS TRACTS, BY BLOCKS: 1950—Con.

	All dwelling units by occupancy and tenure							welling un			-						ma_dwalli-~
			an	d tenure		r	by co plumb	ndition a ing facili	nd ties	Occ	cupied dwel		its		et monthly rent ¹		ne-dwelling- tructures
Census tract	Block	Total	Owner occupied	Renter occupied	Vacant non- seasonal not dilap., for rent or sale	Other vacant and non- resident	Number reporting	No private bath or dilap,	No running water or dilap.	Total	Persons roor Number reporting		Occupied by non- white	Number reporting	Average monthly rent (dollars)	Number reporting	Average value (dollars)
782	45 56 79 112 112	54 179 1476 669 76	410 1207 449 450 445	139107761 1333	1	2	54 172 1363 669 74	107	1 8	5 4 1 7 9 1 3 8 7 6 6 7 7 8 7 6	54 178 136 764 67 78	3 1 2 1	1	120 509 307 11568	39.9.96 45.9.96 45.8.0.9.6 41.8.0.0 48.6.2 5	39610 38734422 4422	5.882 6.743 7.486 8.200 7.539 9.180 8.3
783	1234567890	515 444 675 5637 8827 877 877	25527208 323881 1002 1100	20293311357	22 1	1. 22 22	5447535261 22247	1 63 163	6	154465339489 54465539489 32247	055312442 22222	1 1 4 1	1.	216117 31337 311365	4 98.12 4 98.12 4 98.7 1 4 4 1.7.7 6 4 12.7.2 8 4 12.7.2 8 5 12.7 8	1757 221 11364 11366 755	107455322 3618055322 77453924486 775565562
	112	398 394	87 74	318	1	1 2	390	3	2	396 392	382	2		888	50.90 46.92	42 30	8.847 8.800
784	1 23 4 5 6 7 8	7 5 5 1 5 6 6 4 2 5 6 7 6 4	34 85 101 85 105 101 36	38 77 53 41 126 154 30 63	2 1 2	1 1 2 1 1 1	7654 1654 1235 1235 663	. 2	1 1	2246615664 111222	710 1525 1235 1235 2355 6	2 1 1. 1	3	38 763 41 123 146 29 57	4 3.0 7 4 4.3 1 4 1.1 1 4 1.8 2 4 3.6 0 4 4.6 2 4 3.0 0	25 55 75 60 42 60 18	9.460 8.113 8.3136 8.3321 7.622 9.72
785	1 2 3 4 5 6 7 8 9 1 0	88399888818974	51 44 20 10 58 729 33 46	3798906526429496	1	3	87 71 29 68 77 106 81 91	2 1 2 17 3	1 1 1,7 3	838988518978	8 8 2 8 4 4 7 8 8 5 1 8 5 5 1 8 9 2 2 7 2	1. 2. 1. 1.		32 86 8 5 1 1 6 5 0 8 7 4 4 9 7	4 5.3.2.5 4 5.3.2.5 4 5.3.2.5 4 5.3.2.5 4 3 8.2.9.7 3 8 2.9.9 2 4 2 8 2 9 2	9354354491 5644835	7,0,1,0,0,0,0,0,0,0,0,0,0,0,0,0,0,0,0,0,
	123455789 111111	900 653 766 77 67 45	4435788331 33130	44565554564 4222443564	1 1 1 1 1 1	1 1 1	8776532 5533 77654	3 2	2	888 651 575 667 644	87 681 50 755 76 633 43	2 1		41 27 24 23 43 43 11	4 2.62 4 2.47 4 3.88 3 7.32 4 6.88 4 8.58 3 8.79 4 1.27	330 330 3318 244 17 35 19	8.1.469 8.1.469 8.1.702 8.702 8.702 8.702 8.702 8.703
786	1234567890	87 41 283 396 264 263	51 200 118 117 1173 2	36 81 88 81 157 137	1		871887618876153			87188996463 84883858	8718286463 248285252	1		3608805558 205581	37.66 59.12 43.60 49.25 54.37 48.70 53.13 47.17 41.41	5 7 11 11 11 2 8 14 8	8.940 9.928 12.500 11.636 9.500 10.187 7.264 10.625
	1123 1134 1156 117 1189 20	411 416 35 419 55 55 55 55 55 55	309905752 2275752	10 16 15 30 14 13 15 19	1 1 1	-	40 516 445 441 399 499 51	1 2 3 1	1 1	10555519001 4543543555	10554 4354 4354 4354 555	1 1 1 1		9 21 11 13 13 13 14 13 14 19	4 2.20 4 3.96 2 5 0.31 4 5.93 3 8.25 4 6.42 4 2.8	26292583812	7.146 7.613 7.078 7.480 9.480 5.527 7.0260 7.704 8.123
	2024567901 2022222275	5730 497 406 4364 50	35429635689	187 289 115 1164 1164	1 1	1 1 1 2	562 5647 4740 3244 520	255 5731	3 1	55748396228 4433458	5566396884 533454	1	1	1776 176 175 1157 11606	4 4.7 6 4 3.3 5 4 3.3 0 5 8.1 7 4 1.3 3 5 5 5.6 3 3 7 6.6 2 4 8.7 5 4 0.6 2	2397220118291 11291	8.3565 7.8335 6.2335 7.045 8.2977 6.3738
	3 8	46	33	12		1	42	1	1.	4 5	44			10	37.00	24	7,291

¹For renter - occupied dwelling units and vacant nonseasonal not dilapidated units, for rent.

¹For owner - occupied dwelling units and vacant nonseasonal not dilapidated units, for sale only.

Table 3.—CHARACTERISTICS OF HOUSING FOR CENSUS TRACTS, BY BLOCKS: 1950—Con.

	1:		l dwelling	units by oc			All dy	velling us	nits nd		upied dwel			Contra	ct monthly	Value ¹ of o	ne-dwelling- tructures
Census tract	Block	Total	Owner occupied	Renter occupied	Vacant non- seasonal not dilap., for rent or sale	Other vacant and non- resident	Number reporting	No private bath or dilap.	No running water or dilap.	Total	Persons roon Number reporting		Occupied by non- white	Number reporting	Average monthly rent (dollara)	Number reporting	Average value (dollars)
786	33456890123 336890123 4423	0678630270 5455557667	0716223121 3233433555	1175144951159		2211 22	844685529 55556657	1	1 1	8467618270 4455556667	6367618260 4455556667	1 1 1		177494951138	39.1.16 39.1.16 37.1.0.8.20 42.5.6.1 42.5.6.1 44.6.6	21148739765 24445	6.800 7.618 9.818 7.053 7.443 7.562 7.0254 7.444
	4 4 4 5 4 6 4 7 4 8 4 9 5 1 5 1	5 7 4 9 3 9 4 3 9 9 8 9 8 8	36 459 23 16 151	159 200 201 130 8		1 1 1	537738968 2288	2 3	1	57499955 6000000000000000000000000000000000	574958948 2222	3 3	1	14 29 18 17 10 10	4235 4472 3788 5205 5144 39560 7083	322 325 129 117	7.384 7.415 6.512 9.208 8.377 7.569 8.590 5.700
787	1 2 3 4 5 6 7 8 9 10	5 7 3 9 7 4 3 5 5 8 8 8 8 8 8 8 8 8 8 8 8 8 8 8 8 8	39 7 6 6 9 9 17 16	20 7 3 8 5 4 9 9	1	2	5 7 3 9 7 1 1 2 2 3 8 2 8	2		5 7 3 9 7 1 1 3 6 5 5 8 5	5 0 7 3 9 1 7 4 1 2 6 2 5 5 2 5	1	1	18 737 733 99	4 4.7 7 5 5.4 2 5 0.3 3 5 0.0 0 4 7.3 3 4 3.8 8 5 0.0 0 5 1.3 3	36 4 3 4 57 8 10 8 9	7.430 14.250 11.5000 13.400 12.071 11.650 11.050 10.250 18.166
	11234567890	34504408 4408 457 443	2195182756	1140 1057 1208 1308 16		1 1 1 1	34490 3476433 44633	8		33 45 39 40 38 44 57 38	359 439 437 635 435 430		я	11 14 10 14 10 14 11 12 12 15	6 6 6 0 0 0 0 5 5 2 5 0 0 0 0 5 5 2 5 0 0 0 0	112121272741	11166 10657 9,909 10656 11791 113727 10571 8,571 9,785
	######################################	43182983105 33333333333333333333333333333333333	27763 288 2731 222 222	164291106583		3 1	3-182933995 4525355223	2 1	2 1	4388983895 33333895	43182983895 3333895	-		16 13 10 10 10 15 4 7	4 6.6.2 4 9.1.5 5 6.4.2 5 6.8.2 5 6.8.0 5 5.7.5 5 5.7.5 5 7.5 5 7.5	14 19 21 12 19	10.606 13.363 12.166 11.857 11.3380 12.008 10.631 10.750 14.314
	3123 334 336 336 337 339 40	36 29 34 44 30 19 41 34 30 38	22358786965 2235	1 0 6 8 5 5 1 1 2 1 4 4 1 3 2 1 2	1 1 1	1 1 1 1	368 343 309 411 388 38			36 29 33 49 19 40 39 37	369 333 439 19 40 338 37			96 75 12 114 144 10	5 0.5.6 4 5 2.9.2 5 5 1.2.5 5 5 1.2.0 5 5 1.2.0 5 1.2.0 5 1.2.0 5 1.2.0 5 1.2.0 5 1.2.0 5 1.2.0 5 1.2.0	17 15 14 11 4 11 10 22	17.233 10.941 11.433 12.107 10.875 13.000 11.000 8181 8368
	4123445 445445 447890	346315554463	33 28 17	1989841295 2821295	1	1 1	34 34 139 55 55 538 263	1.		3 4 6 3 6 6 3 9 9 5 5 4 0 6 3 4 6 3	3 4 3 6 1 6 3 4 8 5 3 4 0 2 4 4 3		1	8 1 9 7 9 2 8 2 4 2 1 1 1 9 2 5	4 3.5 0 5 5 5.4 2 4 6 4 4 4 5 3 9 5 1 3 0 6 4 9 1 8 5 9 1 8 5 2 7 7	12 4 16 9 14 19	1
	123456789 555555555555	57 457 42 18 29 63 30 23	20 15 12 18 11	400 279 121 3 177 45 184	2 5 3	1 1	1 8 2 8 5 8			55 34 41 18 63 23	5 4 9 3 3 4 4 1 8 9 2 8 9 3 4 •		11111	41 26 19 20 3 17 43 16	5 7.8 4 5 3.4 5 4 3.3 5 9 4.7 0 5 1.1 6 5 7.2	9 1 1 1 1 5 3 9 0 7 5 5	10545 10400 12000 12571 11333 13100
788	2 3 4 5 6 8	3 2 4 4 3 1 4 6 5 3 3 7	25 23 30 27	1 6 2 6	- 1		3 2 4 4 3 1 4 6 5 3 3 6	1 1 4	1 2	3 2 4 4 3 1 4 6 5 3 3 7	27 42 31 46		1	8 18 16 26 17	4 7.1 4 6.2 3 9.3 4 1.0	1 8 2 3 1 5 1 5 1 5 1 5 1 5 1 5 1 5 1 5 1 5 1	6.170 6.318 6.488

For renter - occupied dwelling units and vacant nonseasonal not dilapidated units for rent.

 $\begin{tabular}{ll} Table 3.-CHARACTERISTICS OF HOUSING FOR CENSUS TRACTS, BY BLOCKS: 1950-Con. \\ \end{tabular}$

		. A		units by o	ecupancy		by co	welling u indition o	nits ınd		cupied dwe				ct monthly rent ¹		one-dwelling- tructures
Census tract	Block	Total	Owner occupied	Renter occupied	Vacant non- seasonal not dilap., for rent or sale	Other vacant and non- resident	reporting	No private bath or dilap.	No running water or dilap.	Total	Persons roon Number reporting		Occupied by non- white	Number reporting	Average monthly rent (dollars)	Number reporting	Average value (dollars)
788	9 111 124 115 120	40 26 35 38 341 502 257	29 227 28 27 28 27	11 4 8 338 111 492 247	1.	3 1	39 25 35 27 31 29 475 230	2 2 1 1 4	1 1 4	40 26 35 38 340 499 254	39 25 23 33 49 49 24	1 13 9 7	1	11 4 8 333 11 489 242	39.36 45.85 43.68 41.88 43.00 48.76 40.31	24 18 18 24	5.483 6.094 12.011 13.291
789	124 456 789 101 14	186 520 93 49 33 94 78 87 48	1319386311 3753286311 65 6	1839 199 146 158 284 25 45		1 1 1	1 4892723736 8 47 47 47 47 47 47 47 47 47 47 47 47 47	17551 1111 8	175 1 1 1 8 45	184 90 939 433 775 86	1.820 863 477 332 7 44 85 38	1 2 2 2 2 1	2	182 17 18 31 15 26 24 25 45	26292 38879766 38879766 4377212 46083 46083 46083 2600	30 57 45 19 20 55 48 44	5410 7377 6813 7347 7347 7358 9.260 7.234
790	123 45 67 89 10	1549 1792 11407 1207 1207 1504	97 104 128 41 87 123 127 130 114	5400 1104 1368 15697	1 4 1	1 1 2 1 1	1409 1792 11405 11405 1165	20 1 1 1 1 7 9	8 1 1 1 1 1 1	151 1448 17520 11304 11304 1165 1151	150 1475 1751 1134 1204 1169 151	2 2 1	1. 1. 1. 1.	50 49 119 67 537 537	3 6 3 3 5 3 9 3 6 3 5 5 9 9 8 4 9 7 9 8 4 9 9 1 3 3 7 8 9	66 81 110 36 64 48 77 99 107	5.52 5.50 6.99 5.60 6.90 5.60 6.90 5.90 5.60 6.90 5.90 5.60 6.90 5.90 5.90 5.00 6.90 5.90 5.90 5.00 5.00 5.90 5.00 5.00 5
	11 12 13 14	153 80 109 97	9 0 5 5 6 2 7 1	6 2 2 5 4 5 2 4	1 2	1.	151 80 109 97	1 1 2	a	152 80 107 95	152 80 107 95	1 2 3	3 1	58 25 41 26	4 0.2 4 3 7.0 0 4 7.4 6 4 0.3 0	6 4 4 3 3 9 5 4	6.489 6.790 6.589 7.866
791	12345567890	8241 120963 73628	55110630182 40182	370003332526	1 1 1	1	44398852 11222578517 57875	1 2 3 5 1 7 0 2	2 1 5 1 7 9	8231 1220962 123257875	442789332598 1122257865	1 1	1	0869311505 3671143328	31025 31025 316297 3464999 374968 374978 3778 3778	447 2217 133 253 2312	6.86734 6.9733 7.9104 7.3390 6.5738 6.5738
	1123 1156 1167 1190	43 54 60 15 41 40 529 68	252924 224 338 22670	17 28 14 17 68 12 24 12	1	1 1	4 3 9 4 3 0 6 1 4 0 9 5 5 9 8	2 5 1	1 1 3 1	450395 45140096	420 439 439 440 400 529 6	1	2	17 83 16 16 18 18 18 12 17	4 2.7 0 3 9 9.3 8 3 4 6.6 2 3 8 4.4 0 4 4 4.3 7 3 8 8.7 0 3 9 9.7 0	13 13 23 23 27 17 15 13	4.769 5.000 5.238 6.740 7.092 6.315 6.393 6.393 6.393
	21 22 23 24	122 41 13 26	85 26 12 16	36 15 1	1		117 40 13 23	1 2	1	121 41 13 26	107 34 13 24	ន	5 1	37 13 1 9	3 5.8 3 3 5.6 1 3 5.8 8	67 15 10 11	6.352 6.006 6.950 7.090
792	1234567890 1	50 37 84 84 77 41 82 701	811557762376 28543425555	21693692845 212245	1	1 1322	50 378 863 40 41 70 10	73 1141451	7 1 3 1 2 3 1	497 888 436 388 76 380 70	48 37 77 86 42 76 38 797 97	1 2	122 22 589	206736622632 4 22224	3 0.60 4 1.32 4 4.15 4 4.15 4 6.15 3 65.34 3 55.37	18 43 27 30 16 34 36	7,425 7,425 7,4373 6,8336 6,538 6,444 6,57
	112 113 115 116 17	69 69 93 107 97 85 77	48 56 55 53 49 52	1354254	3	1 1 1	69 69 93 107 97 84 73	1 1 1	1.	69 69 90 107 96 84 76	66 69 90 107 96 83 76	1 1 1	1 5 1 5 1 5 4 8 4	92553224 1135632	41,94 102.00 34.60 42.05 37.58 38.15 36.04	34559 4333 1340	7.828 7.075 6.794 6.971 7.281 7.212 6.625
793	1	27	80	7			27	1.		27	26		4	6	4 5.8 3	17	8.947

¹For renter - occupied dwelling units and vacant nonseasonal not dilapidated units, for rent, ¹For owner - occupied dwelling units and vacant nonseasonal not dilapidated units, for sale only.

Table 3.—CHARACTERISTICS OF HOUSING FOR CENSUS TRACTS, BY BLOCKS: 1950—Con.

		ADIC 5	ll dwelling				All do	velling u ndition a ing facili	nits .nd		upied dwe				et monthly	Value of o	ne-dwelling -
Census tract	Block	Total	Owner occupied	Renter occupied	Vacant non- seasonal not dilap., for rent or sale	Other vacant and non- resident	Number reporting	No private bath or dilap.	No running water or dilap.	Total	Persons roor Number reporting		Occupied by non- white	Number reporting	Average monthly rent (dollars)	Number reporting	Average value (dollars)
793	23 45 67 8	55 75 88 78 58 49	45 42 537 27	1023512		1	55 74 75 75 49	8	·	55 748 788 788 49	554 76 754 9		1 1	30 33 23 20 30 30	4 6 2 2 4 5 6 0 6 3 3 3 4 4 2 1 4 0 0 5 4 2 0 4	40 29 5 43 29 12	8.16 2 8.20 6 9.10 0 7.89 5 7.07 9 7.66 6
	10 11 12	7 4 6 1 3 6	41 33 21	31 28 15	5		73 58 36	1 1 1 1	1.	72 61 36	7 2 6 1 3 6	1	1	32 28 15	4 5.4 0 3 4.8 2 4 3.0 0	35 16 14	7.731 7.125 6.821
·	13 14 15 16 17 18 19 20	7 57 119 89 104 50 25 82	2555 47 446 28 48	52 71 45 13 3	3 1 1 1		7 56 119 88 104 49 25 82	1 4 3 1	1 1 1	77 116 88 103 50 25 81	77 115 187 103 463 75		8	3 22 71 41 58 13 29	31.00 37.81 43.59 39.93 47.184 50.00 47.13	25 21 27 86 17 35	7,040 6,633 6,729 9,068 8,696 10,800 7,360
794	12345578910	419 511 317 126 338 28	249 155 162 7 117 20	160 366 154 117 113 114 117 8		1 1 1	419 511 5315 1225 1235 1235 2535	4 7 5 2 6 3 7 3	155	49911 551646 1283338	40 39 511 313 124 26 31 38 28	2 1 1	1.	16 20 355 150 1133 137 18	3 2.3 1 3 3.7 0 3 5.8 0 4 5.7 0 5 9.4 4 4 6.8 4 4 0.8 4 1 3 3.1 2	20 14 9 5 10 25 116 116	5.145 6.957 6.860 10.500 7.550 9.800 6.909 6.950 5.866
	112 13 14 156 17 18 20	19 32 41 33 33 66 76 338	12231044743	70 179 137 69 15	1 1 1 1	1 1	17 32 41 31 33 65 75 38	1 1 1 1	1 1 1	172 400 331 556 738	172 400 333 656 731 28	1 1 2	1 3 9 1 1	6080269465 1115615	33.40 34.05 37.10 35.08 49.31 46.59 48.06 44.93	7 8 4 7 1 1 1 5 9	6214 6527 7.178 6.588 7.464 7.550
	2334 234 227 238	17 11 46 37 7	139 125 224	168622 158		1	17 11 45 37 12	1 3 1	1 3 1	17 11 45 37 12	17 11 44 36 7		1	15 86 12 48	31.66 35.50 34.61 40.25 47.50 40.37	1 4 19 1	7.00 U 6.84 B
795	123 45 56 78 99 101	27 79 43 48 78 77 94 44 43 42	115801338309 158309	151487442012	6 1	1 1 1 1	27 79 43 48 77 77 94 43 41	17 12 26 3 1 9	2	722 722 488 774 411 41	272 722 423 486 777 943 411	1 1 2 1		152 122 27 264 41 17 17	46.50 41.90 344.82 399.33 399.31 31.52	4975658194	6.125 6.112 6.766 6.861 6.872 6.042 6.463 7.166
	1115678901	545210935513 773332313	197 188 173 166 166 21	318 328 328 423 179 152	2 1		5429883513 66833213	33 17 31 ·11 3	1571113	5450093513 234 5450093513	5 4 5 0 8 0 9 3 5 5 1 3 4 3	1 1 1 1		30 27 34 41 51 8 17 15 22	37.46 33.07 34.70 40.48 41.47 36.25 40.76 31.06 33.45	60 107 21 86 111 118 14	6.166 7.000 6.542 7.142 6.937 6.711 5.200 6.909 6.862 6.521
796	1234567890	1855435045 43455435545	1655444488888 22223333	11900 207 251 267	11	1 1 2 1	17553333045 434345	2 21 423		18444 3444 3544 35445 455	338444139445 444139445	11 22	11	82 189 207 261 276	2 9.3 7 3 7.5 8 4 3.6 1 3 6.7 5 3 7.7 1 3 1.6 9 4 0.8 3 3 5.1 1	21222 1725	6.38 6 6.21 0 5.78 6 5.45 4 6.45 4 6.28 5 7 6.51 0
	112 113 114 115 117	58 45 55 50 438 51	35 30 33 36 18 21 39	2 2 1 5 2 1 1 3 2 6 1 3	1 1 1 1		5 8 4 5 5 5 5 0 4 3 2 8 5 1	7 1 9 2 5 1 4	17	5 7 4 5 5 4 4 9 4 3 2 7 5 1	57 45 54 49 43 27 51	5	2 2 2 2 2 2 2 2 2 2 2 2 2 2 2 2 2 2 2 2	23 15 21 11 25 11	4 4.5 3 4 3.4 0 4 0.4 7 4 0.1 8 4 3.2 8 4 3.0 0 4 6.8 1	24 24 22 30 12 17	7.291 7.5727 7.227 7.110 7.875 6.811 7.829

For renter - occupied dwelling units and vacant nonseasonal not dilapidated units, for rent.
For owner - occupied dwelling units and vacant nonseasonal not dilapidated units, for sale only.

Table 3.—CHARACTERISTICS OF HOUSING FOR CENSUS TRACTS, BY BLOCKS: 1950—Con.

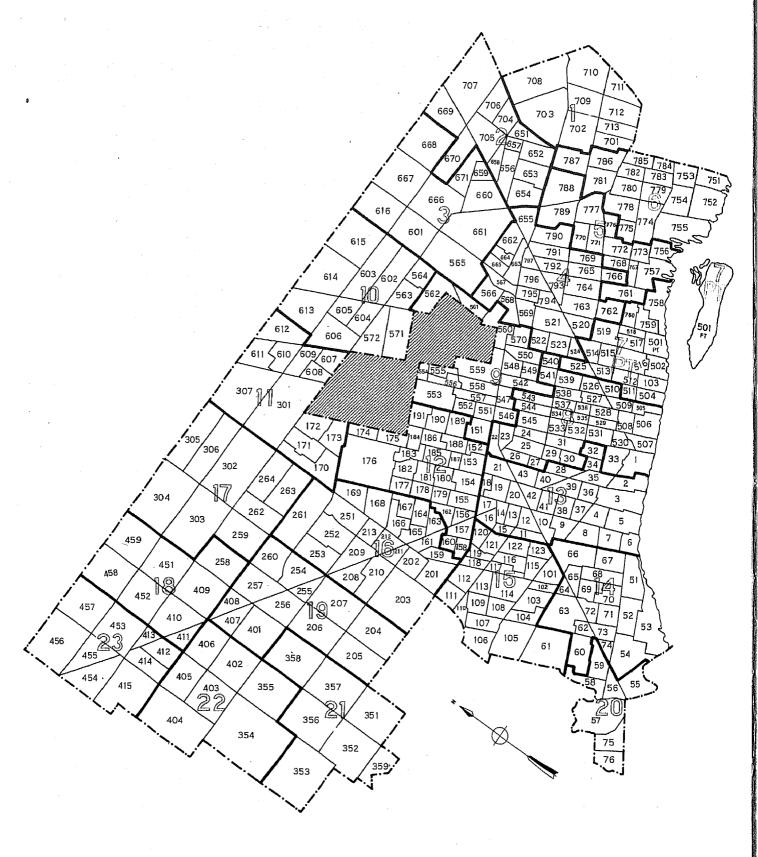
		Al	l dwelling i	units by oc d tenure	cupancy		by co	velling u ndition a ing facili	nd	Occ	cupied dwel	ling uni	its .		et monthly rent ¹		ne-dwelling- tructures
Census tract	Block	,	0	70	Vacant non- seasonal	Other vacant		No	No running		Persons		Occupied		Average		Average
		Total	Owner occupied	Renter occupied	not dilap., for rent or sale	and non-	Number reporting	private bath or dilap.	water or dilap.	Total	Number reporting	1.51 or more	by non- white	Number reporting	monthly rent (dollars)	Number reporting	value (dollars)
796	18 190 221 23	62 59 57 42 97	37 37 29 28 23 54	23 23 29 29 12	1	3	61 559 57 42 97	7 3 2 3	1 1 1 3	60 56 57 42 96	59 50 56 57 42 96	1 1 1 2	1.5	22 13 26 29 19	43.77 37.00 44.50 36.93 34.31 36.55	25 25 11 11 15	7.660 7.181 6.566 6.638 6.917 6.600
	25 25 26 27	7 4 6 0 4 7 5	4 2 3 6 2 2 3	31 22 25 1	1	1 1	72 57 47 4	8 4 1	2 1	73 58 47 4	73 57 47 4	1.	17 14 3	27 22 25	41.40 39.86 37.76	26 25 13	7,307 8100 8192
	28 39 30 31	68 49 63 35	29 27 35 11	3 B 2 2 3 B 2 4	1		68 49 61 35	6 3 11 3	4 1 2	67 49 63 35	67 49 63 35	3	5 3 1.	35 22 37 23	39.05 36.27 40.86 36.91	22 17 11 7	7.136 7.405 8.227 7.042
797	1 2 3 4 5 6 7 8 9	42 50 145 100 82 38 71 60	523 2312571 6571622	386635557 2557 287	1 1 1	2 1	8 427 1456 838 354 700	3 5 8 2	2	8 40 49 144 100 82 38 53 70 59	8 40 49 144 100 82 38 53 70 58	1 1	7	3 18 17 31 34 24 7 17 29 36	4 6.0 0 37.77 4 6.5 2 4 3.7 0 3 6.6 7 3 8.6 2 3 3.5 7 3 6.5 5 4 0.5 5 3 3.4 7	365 25737 437 285 11	366639 763669 742119 7421980 74569145
	11	25 12	12	1.3	1.		25 12			25 11	25 11			13 10	35.76 31.00	8 1	7,075

¹For renter - occupied dwelling units and vacant nonseasonal not dilapidated units, for rent.

⁸For owner - occupied dwelling units and vacant nonseasonal not dilapidated units, for sale only.

PO 192

DETROIT, MICHIGAN, BY CENSUS TRACTS: 1950

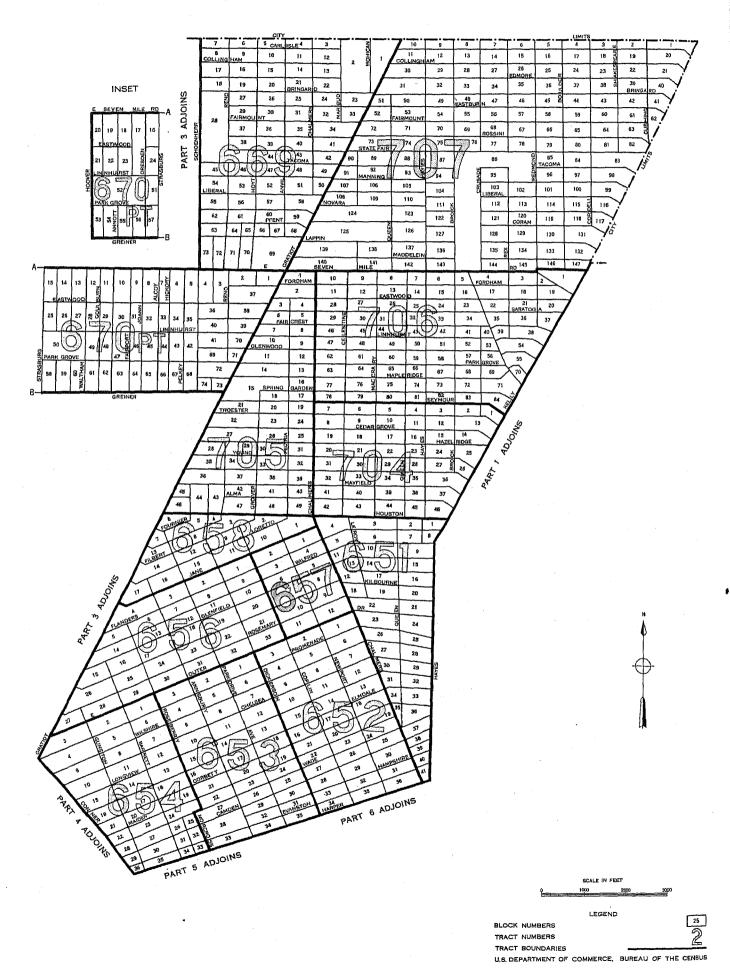


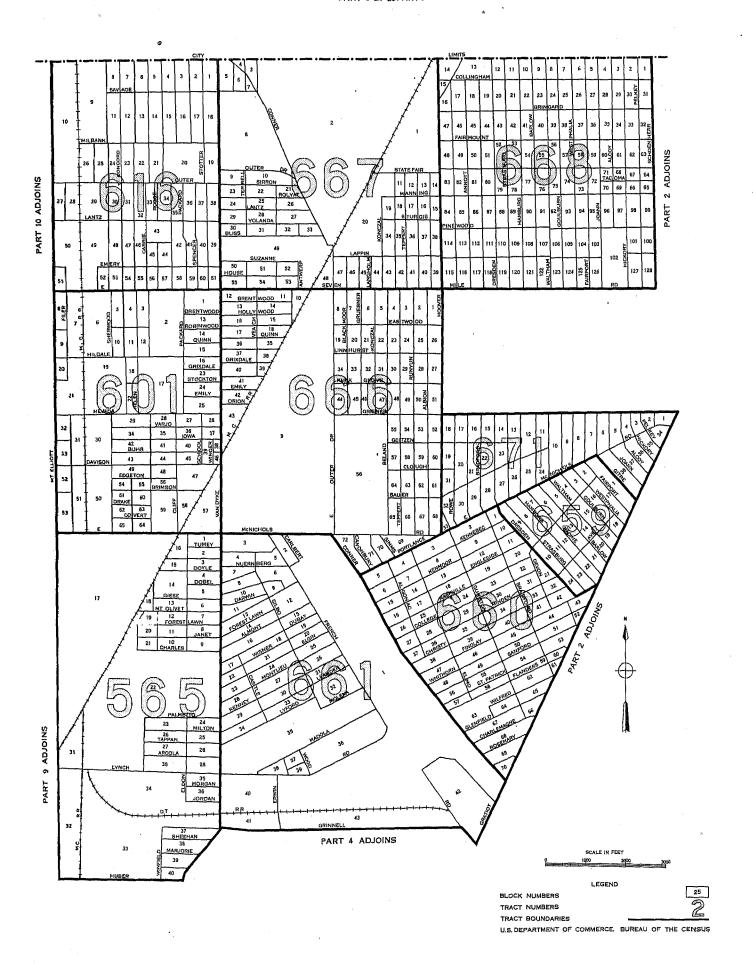
LEGEND TRACT NUMBER PART NUMBER OUTSIDE OF CITY



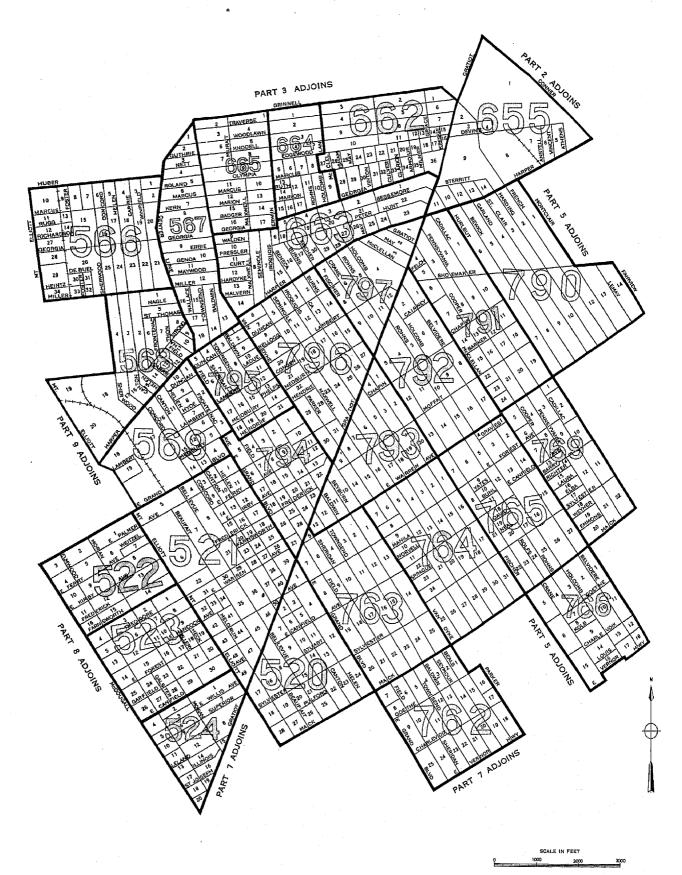


DETROIT, MICHIGAN, BY CENSUS TRACTS AND BLOCKS: 1950 PART 2 OF 23 PARTS

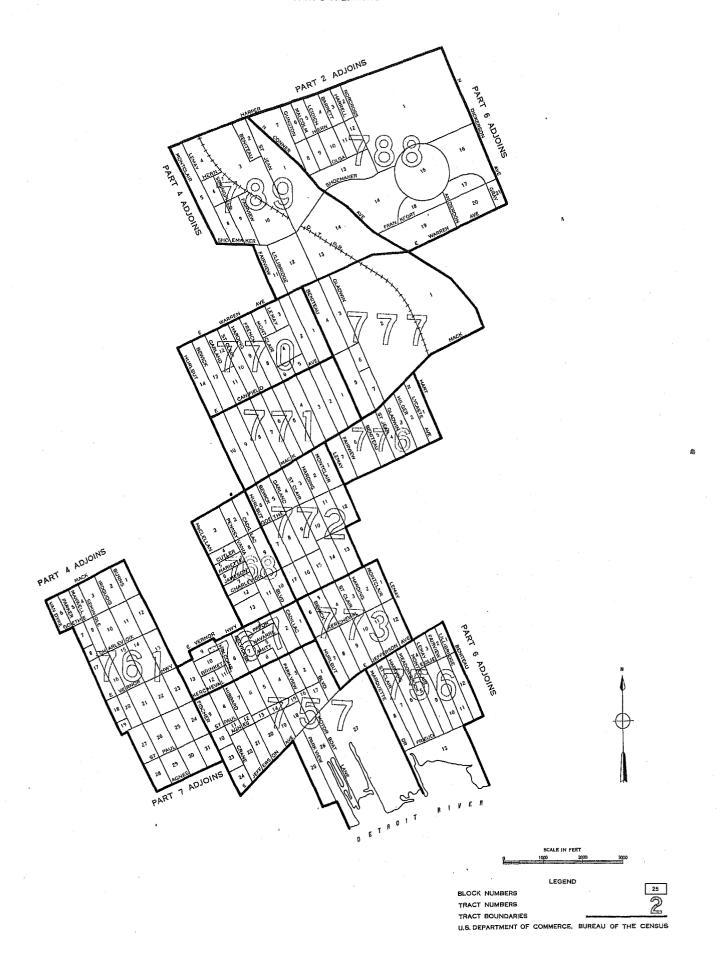


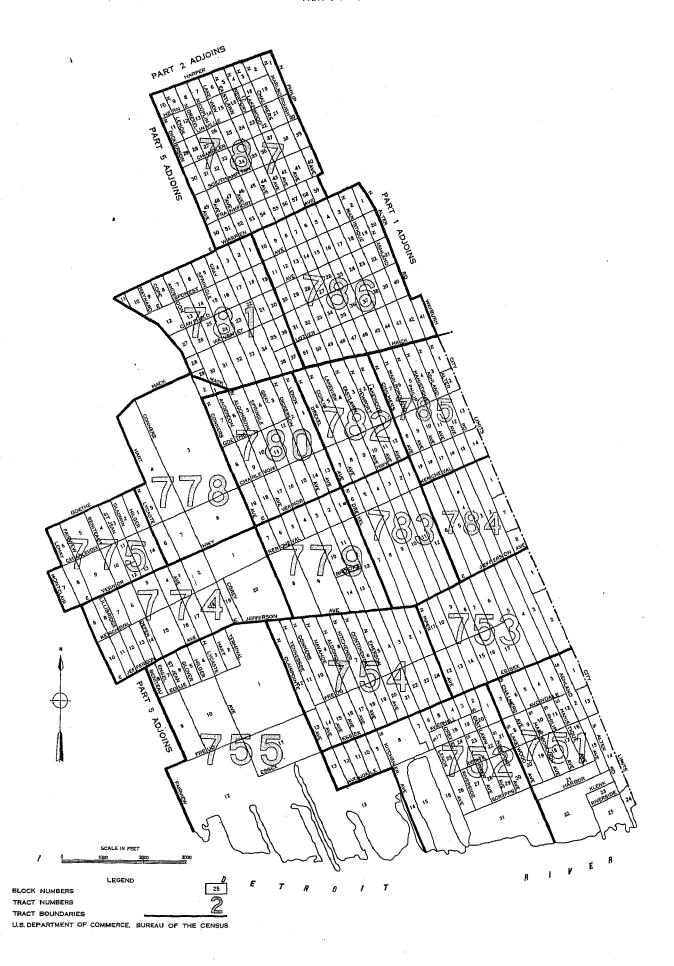


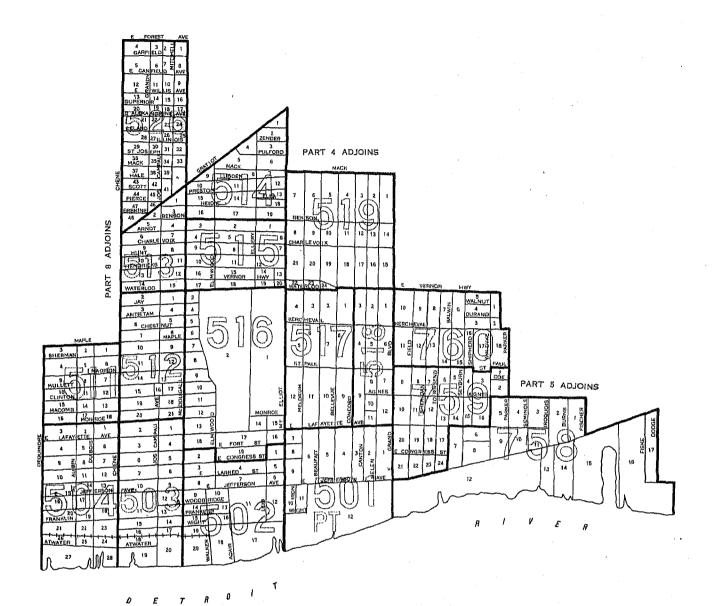
DETROIT, MICHIGAN, BY CENSUS TRACTS AND BLOCKS: 1950 PART 4 OF 23 PARTS

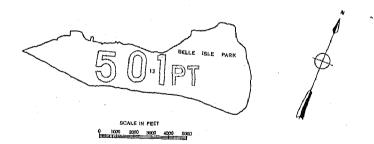







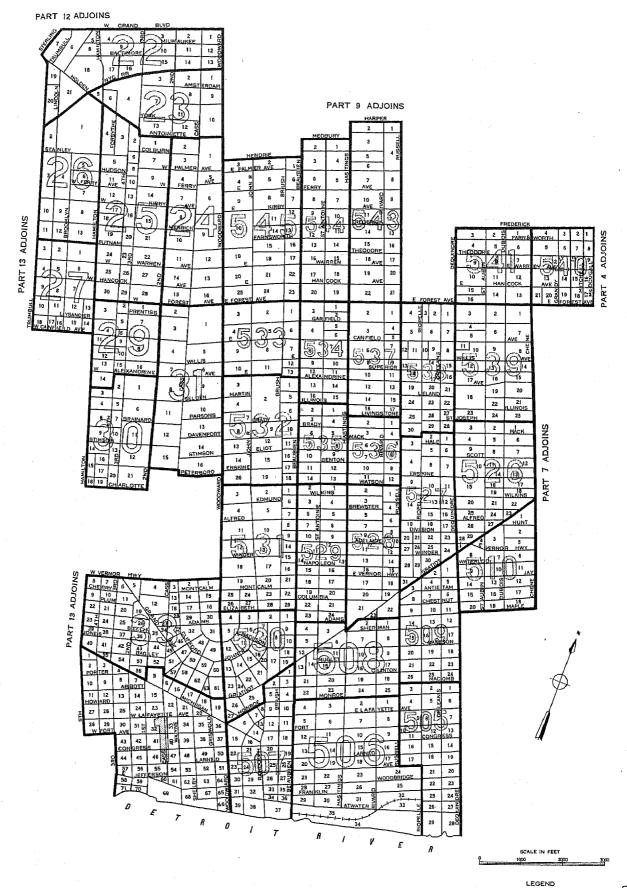








DETROIT, MICHIGAN, BY CENSUS TRACTS AND BLOCKS: 1950 PART 8 OF 23 PARTS

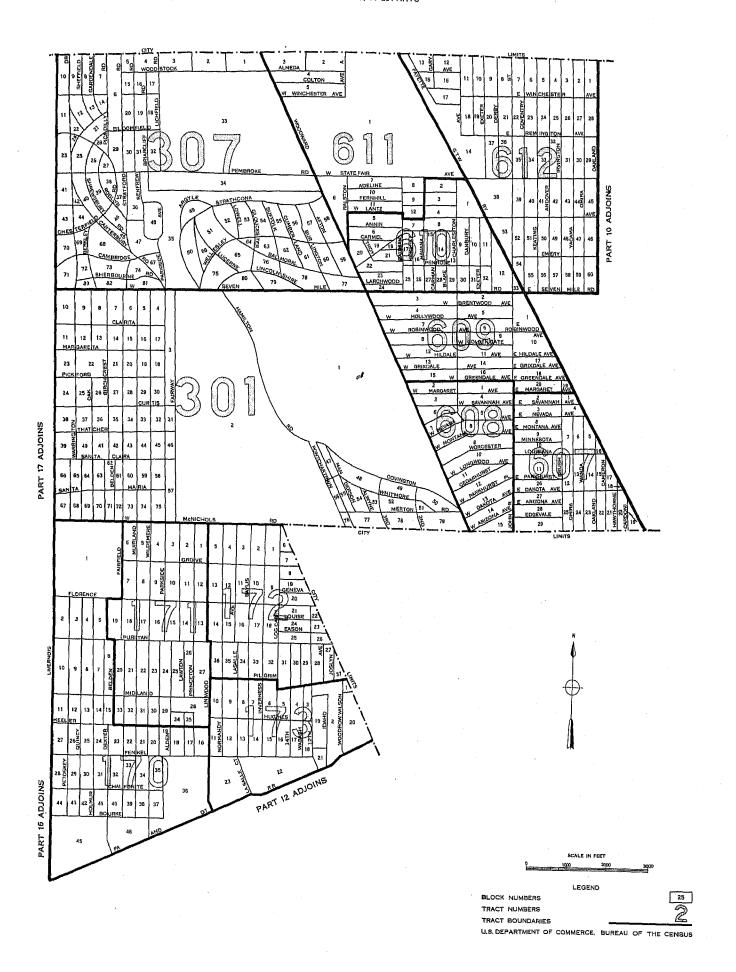


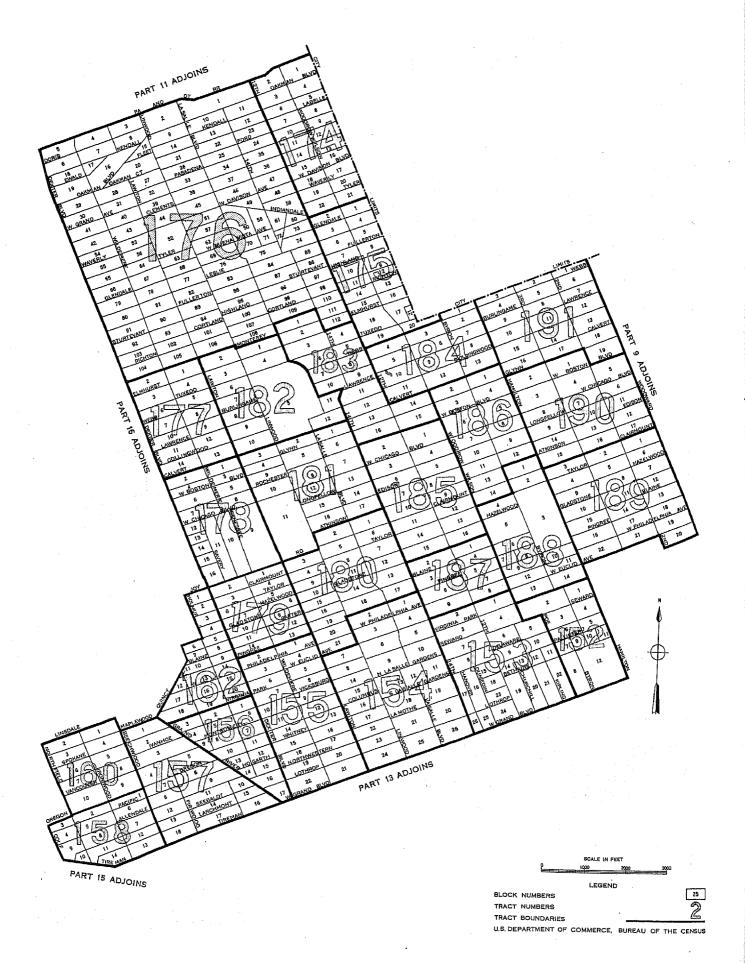
BLOCK NUMBERS
TRACT NUMBERS
TRACT BOUNDARIES
U.S. DEPARTMENT OF COMMERCE, BUREAU OF THE CENSUS



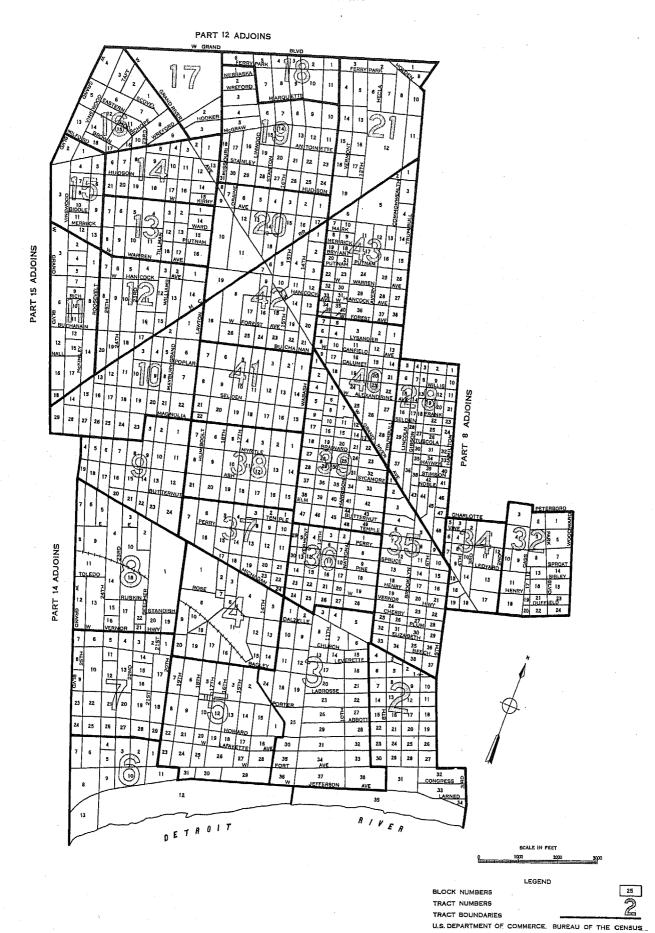
DETROIT, MICHIGAN, BY CENSUS TRACTS AND BLOCKS: 1950 PART 10 OF 23 PARTS



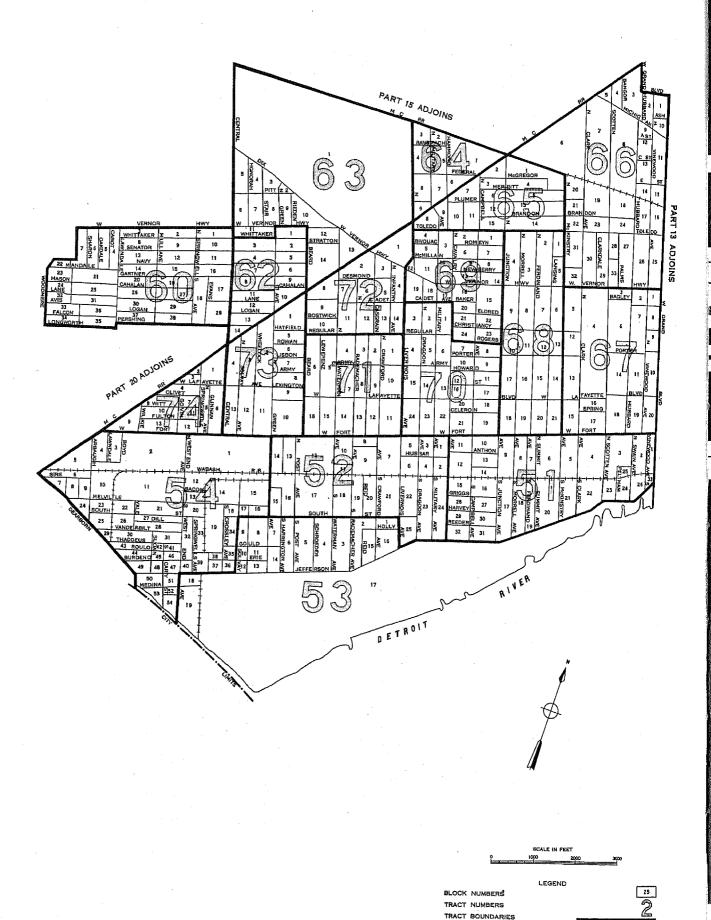




DETROIT, MICHIGAN, BY CENSUS TRACTS AND BLOCKS: 1950 PART 13 OF 23 PARTS

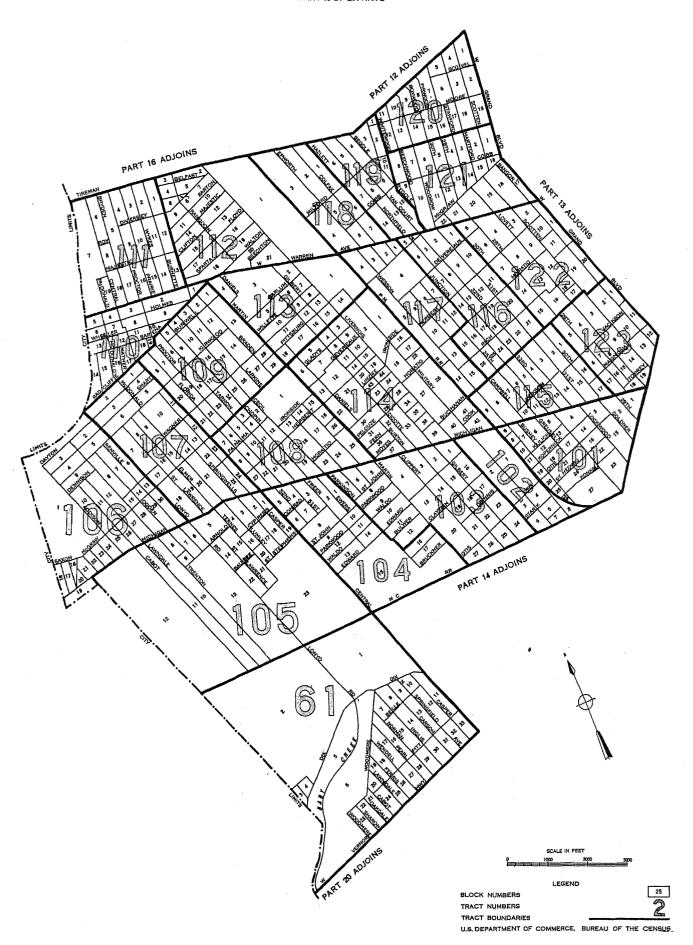


DETROIT, MICHIGAN, BY CENSUS TRACTS AND BLOCKS: 1950 PART 14 OF 23 PARTS

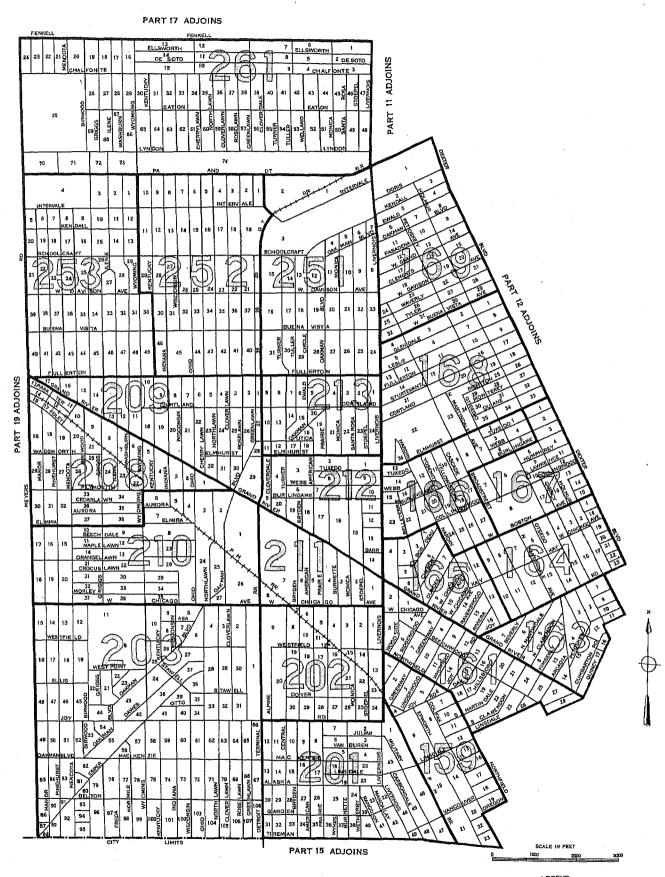


TRACT BOUNDARIES

U.S. DEPARTMENT OF COMMERCE, BUREAU OF THE CENSUS



DETROIT, MICHIGAN, BY CENSUS TRACTS AND BLOCKS: 1950 PART 16 OF 23 PARTS



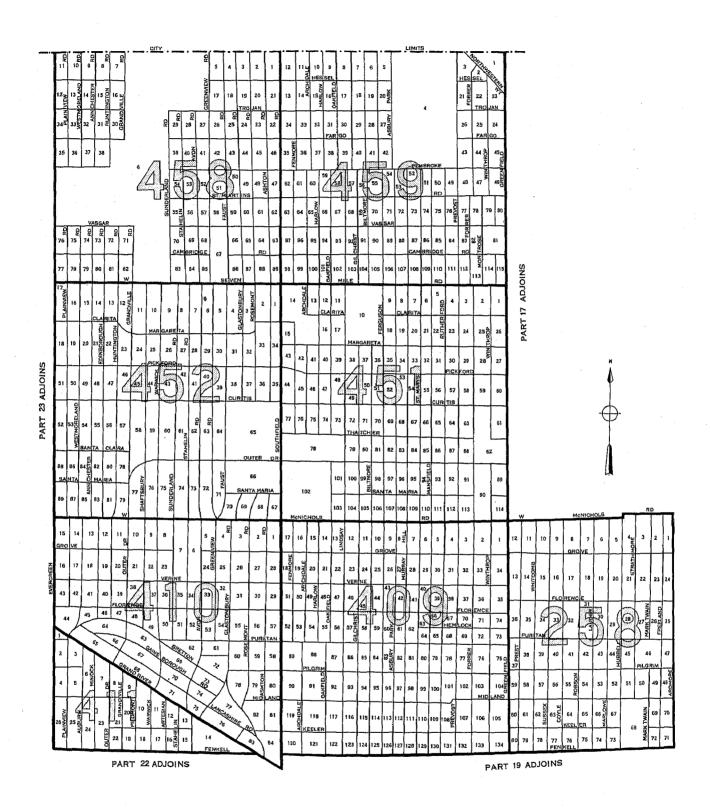
BLOCK NUMBERS
TRACT NUMBERS
TRACT BOUNDARIES
U.S. DEPARTMENT OF COMMERCE, BUREAU OF THE CENSUS


DETROIT, MICHIGAN, BY CENSUS TRACTS AND BLOCKS: 1950 PART 17 OF 23 PARTS

٠.,			-		μ.	_	 -	Ψ.	•••		2 م	ΙΤΥ	٠		,	 -	_	_		, .	_			_		<u>-</u>			_				,	,	_	,. _			.	.,	 ,				. , -		, LIM	ITS									.
	t	9	AUDREY	OXI EA	17	16	TO TO	5		HUBBELL		12	- 1	11 NOR		9		8	7	6 RD				. 5			4	3	2	'	25	24	23	22	21	20	19	18	17	16	15	1 1	1	12	11	10) g			7 Nor	FOLI	.5	,	3	i		
	\)	<u> </u>	" /				LAUDER	14	13	_	gn .	MARK TWAII	29	30 Ct	3	, E Y	32 /A	33	34		,	HIP	PEW	/ A		35	36	37	38	26 N	27	28	29 2	30	GRIGGS	32	33	34	35	36		17 38)	39	40		5	1	3	44	45		4	7 48	4	9 5	ю
	59	13	? 	/*	X V			5	26	27	28	SIKALHMOO		FREELAND	52	51	STANSBURY	LESURE	49 PEM	46	4:	T	T	Т	Т	WARD	42	41	40	39	75	74	73	72	71	70	69	68	67	66	S9 CF	64	NISNO 63	62	61	60	59	1	- 1	57	56	51	5.	53	5;	: :	,
	60		1	62	63	6	`\ , ,	65	67	68	69	70	2) ₇₁	72	7	3	74	75/	4	Щ	e	٠l	쒸	L.	AFE	TINE	в3		85		15			densite	14		-	_		- -	نسلم		Ь	12	11	10	T	Т	ROK 7	T	5 5	14	3	+	. ,	1
	111	,,,	۰			10				103	100	2 1		100	99	9	7	97	96	95	94	9:	3 9	, Çme	HEYENNE	90	89	88	87	86	16	17	18	19	П	21	Г	23	24		4) ((A	25	6	•	7 28	29	30	0 3	7	33	MA 34	R TINI	Т	-
İ	112	11		114	11:	5 11	6 1	17	118 ARLOWE	119				123	124	12	5 1	26	127	128	129	13	10 1	- 1	132	1	33	134	PPOLINE	136	61XAN SOX	60	59	58	S S S S S S S S S S S S S S S S S S S	GRIGGS	55	54.	- YY 53	52	51	50	49	48	47	(26	45	44	ABARA 43	3 4	2 41	40	39	38	3	,
	161	164	N KHI	159	158	1	- 1		155	,	,	$\overrightarrow{}$	52 52	150	14	11	18 1	47	146	145		I IA		Ţ	141	Т		139	H	137	62	63	64				\vdash	69	70	71	72	73	74 8	75	76	a 77	79	80	1	-	6;	CA 3 84	M BR	DGE 86	87	13-430 88	
FENFIELD	25	24	1	23	22	21	2	,	19	18	17	,	6	15	11	6		1	TRACEY	9		Ī	,	6	5	1	인	- 1	2	1 8	2:	2	21	20	٠	1			18	17	16	15	14	13		_	10	9	8	η,	6	N JUAN	4	3 5		T	1
Ď	PPEST	27	1	SUSSEX	29	30	3	,	32	33	34	35	WAIN	36	37],	Ø.	39	40	41	42	AEI 4	SNOWDEN	"	45 0	1	SORREN	47	48	49	23	TONTEVIST	24	25	26	CLA 27		29808	30	3143	32	335	34	35	36	375	38	39	40	41	42	43	44		<u> </u>	47	
ľ	"	73	T	72	71	70	69	LAUDER	68	67	660	65	MARK	64	63	62	T	<u>"</u> "	59	58	1	51	- 1	5 2	54 PICK	s	3	52	- 1	- 1	73	72	71	- 4	69	68	67	WASH B	65	64	63		61	60	59	20SE	57	56	55	54	53	52	51	50	49	48	
SNIO			75			76	77	,	78	79	8010	81		32	5)	84		5	86	87	89)) [, 9	Ę	92	9	3	94	95	96	74	75	76	77	78	79	80	81	82	83	A Par),	86	87	88	(89)"	91	92	93	94	95	5 950 960	97.	98	99	,
<u> </u>	18 117 116 113 112 = 110 109 108 107 25 105 104 107 104 17HATCHER													0 9	STEEL	98	97	•			119	118	117	116	115		7	Ċ	H	110	109	108	107	106	105	104	103	102		x	101		<u> </u>	П													
PART 1	PREST	7 20 12 10 12 W OUTER 123 124 125 126 127 128 129 130 131 132 133 136 137 13													38 1	39	140		20	NEHURST	121	122	2		123		124	125	126	127	4WN 123	129	130	131	132	133	134	135	136	137		139	140														
,	, 19	# 56		-						BELL	154	153	15	2	151		SAN	150 TA M	IARI	Α	149	148	,	17		145	-14	, ,	42	141	٠		6	163	162	161	O ILENE	159	150	157	156	155	154	CHERRY	152	151	150	149	148	147	146	145	144	f43	142	141	1
1	3 1	59					155	w		HUB	160	161	162	2 1	63	164	16	5 1	66	167	168	169	17		171	17;	17	73]	5 1	76	1 McN	64 ICHC		165	166	167		169	170	171	172	173	174	75	176	177	178	179	180	181	192	183 PRAIDIE	184	185	186	187	
																,	3 1	2 1 ROV	- 1	10	HARTWELL		8 9	7	6		5	1	3	MEYERS	MANOR	a	URST V	6	2000	SEGRE	3	2	YOMING	-			11				LAWN	NU		Τ		T	4	3	2 2	y y	KNOIS
																1	T	T	8	ŀ	3	GRS 20	1	21	22	2	ENTO	4 2	1	4	V	13	PINE	15				19	~				ARY C	ROV	4)	GREEN	10	9	8 7	/ s	5		GRO	Į ū	_	
							Ħ								15	-	+	-	-	+	7.5	REN	ICE	i i		+	SOR	+	jij.	_		<u> </u>		26	FI O	REN	CF	ı					15 1		18 to	18	19	(COM		K	1	•	20	21 ATANA	1	1	
							\							4000	40	35	31	37	TRAC	36	35244	34	33	12 (d)	31 PV	3 9 22	0 2	9 28	APPOLIS	27	MAROR	S TEN	** 	\ '}	25	24	23	WSHBU	21	KENTUC	34	3300SIM	32 3	E :	10 (29	28				SAIT		27	26	25	24	
	\$\\ 41\\ 42\\\\ 63\\\ 44\\\\ 60\\\ 50\\\\ 52\\\ 53\\\\ 52\\\ 53\\\\ 62\\\ 53\\\\ 62\\\ 62\\\ 62\\\ 63\\\ 62\\\ 63\\\ 62\\\ 63\\\ 62\\\ 63\\\ 62\\\ 63\\\ 62\\\ 63\\\ 62\\\ 63\\\ 62\\\ 63\\\ 63\\\ 62\\\ 63\\\ 62\\\ 63\\\ 63\\\ 62\\\ 63\\\ 63\\\ 62\\\ 63\\\ 63\\\ 62\\\ 63\\\ 63\\\ 62\\\ 63\													a 1	1	31	³² /4		ADOTA	35	7	37	3) 39]_	N 1			14 1		1'''	10	,	9	URNER	,	VELLAND	5	4	3	2	,																
															_	67	1	6	+	+		-0						STEEL		_1		1	Z PURST &	D L	ND	44	43	41	_	18	19	20	21 2	4/2	3 20 024			Ž	-); }	28	_	GRIM G	29 LOBE 30	<u></u>	
															69	70	71	72	2 7	13	74	500	76	77	78	7	9 84	8		2	50	51	2 52 52 KE	E LE	MOON H	555/45		57 3	59	48	47	46	45 4	1 43	42	41 NMP I	40	39	38 3	AST T	36	35	34	33	32	31	
															94	93		9	2		91	90	89	88	87	a	6 8	5 84	a	3	68	67	56 65 FE	ا ا	õ	63	62	WASHBU	50	49	50	51	52 5.	54		SOS.	57	58	59 6	0 (61	62	63	64	65	56	
																		P	ΆF	₹T	19	ΑĽ	JC	ΝI	S																		,	AF	RT 1	6 A	٩DJ	110	15						, ~		

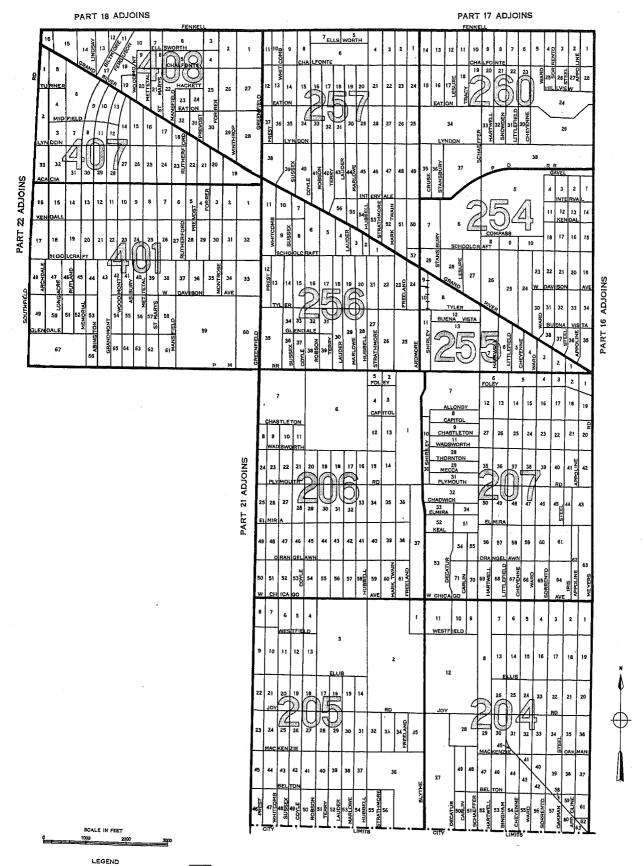
SCALE IN FEET	
0 1000 2000 3000	
LEGEND	
BLOCK NUMBERS	25
TRACT NUMBERS	2
TRACT BOUNDARIES	Œ.
U.S. DEPARTMENT OF COMMERCE. BUREAU OF THE	CENSUS

DETROIT, MICHIGAN, BY CENSUS TRACTS AND BLOCKS: 1950 PART 18 OF 23 PARTS



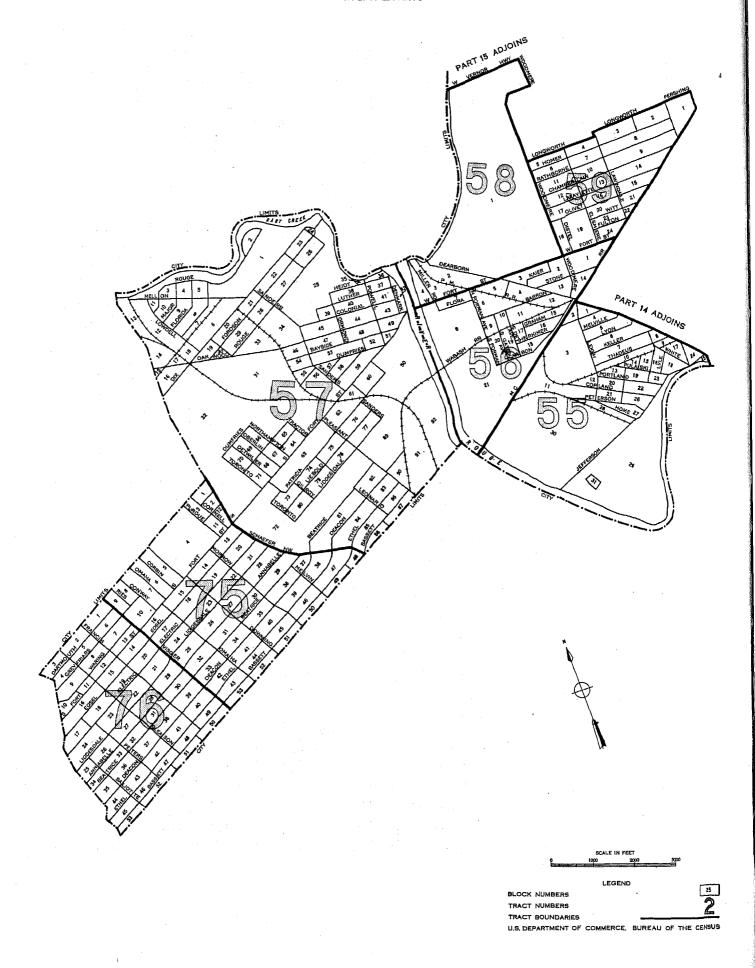


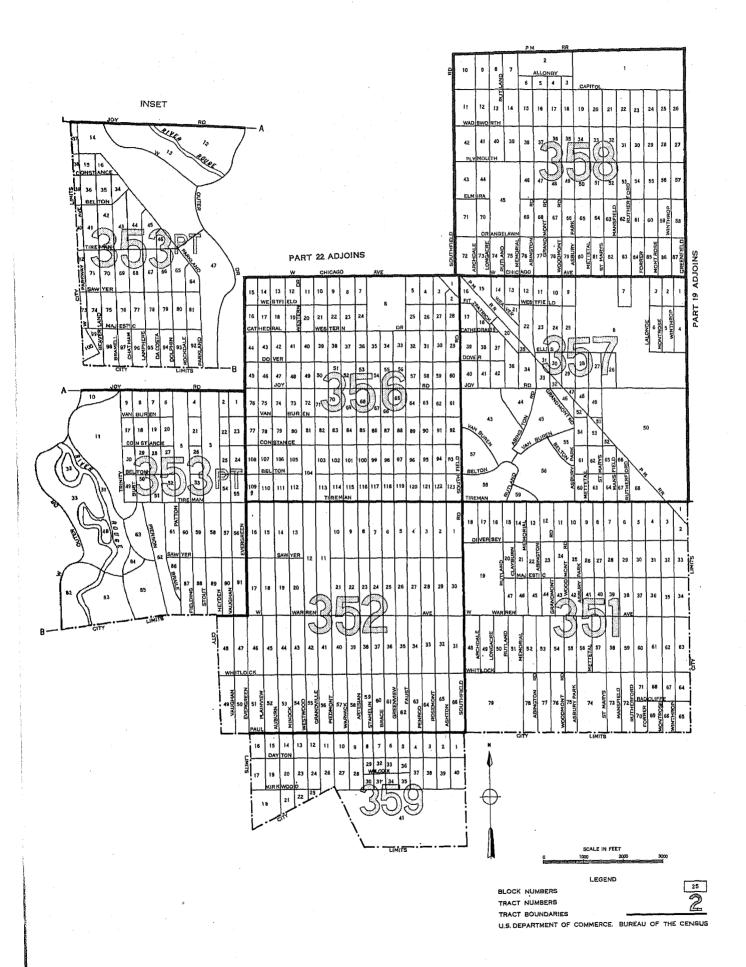
DETROIT, MICHIGAN, BY CENSUS TRACTS AND BLOCKS: 1950 PART 19 OF 29 PARTS



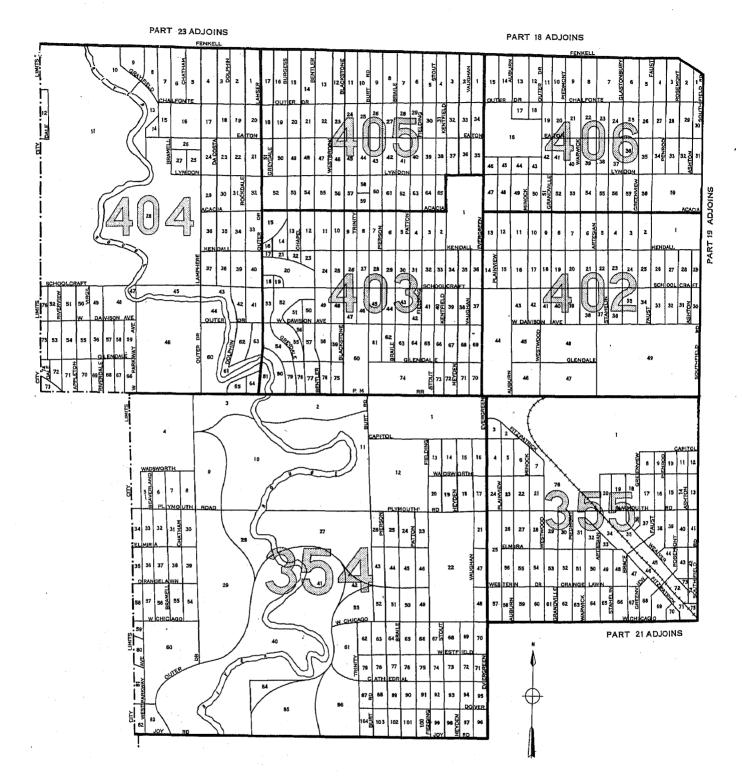
BLOCK NUMBERS
TRACT NUMBERS
TRACT BOUNDARIES
U.S. DEPARTMENT OF COMMERCE, BUREAU OF THE CENSUS

DETROIT, MICHIGAN, BY CENSUS TRACTS AND BLOCKS: 1950 PART 20 OF 23 PARTS





DETROIT, MICHIGAN, BY CENSUS TRACTS AND BLOCKS: 1950 PART 22 OF 23 PARTS



SCALE IN FEET 0 1000 2000 3000

LEGEND

BLOCK NUMBERS

25

DETROIT, MICHIGAN, BY CENSUS TRACTS AND BLOCKS: 1950 PART 23 OF 29 PARTS

