1950 UNITED STATES CENSUS OF **HOUSING** U.S. DEPARTMENT OF COMMERCE - BUREAU OF THE CENSUS





U. S. CENSUS OF HOUSING: 1950

Volume

- I General Characteristics
- II Nonfarm Housing Characteristics
- III Farm Housing Characteristics
- IV Residential Financing

V Block Statistics

Housing statistics for census tracts are to be included in the Population reports on census tracts.

U. S. CENSUS OF POPULATION: 1950

Volume

I Number of Inhabitants

- II Characteristics of the Population
 - Succeeding volumes will cover the following subjects:
 - Census Tracts, Nativity and Parentage, Nonwhite Population by Race, Persons of Spanish Surname, Institutional Population, Differential Fertility, Labor Force Characteristics, Occupation, Industry, Income, Internal Migration, Education, Characteristics of Families and Households.

 \mathbf{n}

UNITED STATES CENSUS of HOUSING : 1950

U.S. DEPARTMENT OF COMMERCE CHARLES SAWYER, Secretary BUREAU OF THE CENSUS ROY V. PEEL, Director



BLOCK STATISTICS

EVANSTON ILLINOIS

Prepared under the supervision of

Howard G. Brunsman, Chief

Population and Housing Division

1950 HOUSING CENSUS REPORT VOLUME V, PART 61

UNITED STATES GOVERNMENT PRINTING OFFICE 1951

BLOCKS · CENSUS TRACTS



BUREAU OF THE CENSUS

ROY V. PEEL, Director

A. Ross Eckler, Deputy Director Howard C. GRIEVES, Assistant Director Conrad TAEUBER, Assistant Director Morris H. Hansen, Assistant Director for Statistical Standards Robert Y. Phillips, Assistant Director for Operations Calvert L. Dedrick, Coordinator, International Statistics FRANK R. Wilson, Information Assistant to the Director

Population and Housing Division-

HOWARD G. BRUNSMAN, Chief WAYNE F. DAUGHERTY, Assistant Chief for Housing ROBERT B. VOICHT, Assistant Chief for Operations HENRY S. SHRYOCK, Jr., Assistant Chief for Population EDWIN D. GOLDFIELD, Program Coordinator

Quality and Equipment Statistics—Robert C. Hamer, Chief Inventory Statistics—Carl A. S. Coan, Chief Developmental Programs—J. Hugh Rose, Chief Residential Financing—Junia H. Honnold, Chief Territories and Possessions—Joel Williams, Chief Statistical Sampling—Joseph Steinberg, Chief Statistical Procedure—Morton A. Meyer, Chief Processing Operations—Milton D. Lieberman, Chief

Administrative Service Division—WALTER L. KEHRES, Chief Agriculture Division—RAY HURLEY, Chief Budget Officer—CHARLES H. ALEXANDER Business Division—HARVEY KAILIN, Acting Chief Field Division—Lowell T. GALT, Chief Foreign Trade Division—J. EDWARD ELY, Chief Geography Division—CLARENCE E. BATSCHELET, Chief Governments Division—ALLEN D. MANVEL, Chief Industry Division—MAXWELL R. CONKLIN, Chief Machine Tabulation Division—C. F. VAN AKEN, Chief Personnel Division—HELEN D. ALMON, Chief

SUGGESTED IDENTIFICATION

U. S. Bureau of the Census. U. S. Census of Housing: 1950. Vol. V, Block Statistics, Part 61. U. S. Government Printing Office, Washington, D. C., 1952.

For sale by the Superintendent of Documents, U. S. Government Printing Office, Washington 25, D. C., or any of the Field Offices of the Department of Commerce - Price 15 cents

IV

PREFACE

This report presents statistics on characteristics of dwelling units by blocks for the city. The tabulations are based on data from the 1950 Census of Housing, taken as of April 1, 1950. Authorization for the 1950 Census of Housing as part of the Seventeenth Decennial Census was provided by the Housing Act of 1949, approved July 15, 1949.

The major portion of the information compiled from the 1950 Census of Housing appears in Volume I, General Characteristics; Volume II, Nonfarm Housing Characteristics; Volume III, Farm Housing Characteristics; Volume IV, Residential Financing; and Volume V, Block Statistics. Volume V consists of separate reports, issued as bulletins for each of the 209 cities which in 1940 or in a subsequent census had a population of 50,000 or more. These reports will not be bound into a single publication.

The subjects covered in both the 1950 and 1940 reports on characteristics of dwelling units by blocks are substantially similar.

This report was prepared under the direction of Howard G. Brunsman, Chief, Population and Housing Division, and Wayne F. Daugherty, Assistant Chief for Housing. Robert C. Hamer, Chief, Quality and Equipment Statistics Section, was in charge of coordinating the content and the format of the report with assistance from Carl A. S. Coan, Ohief, Inventory Statistics Section; Floyd D. McNaughton, Chief, Equipment and Facilities Unit; Beulah Washabaugh, Chief, Tenure and Vacancy Unit; and Walter A. Hines. The compilation of the statistics was under the supervision of Robert B. Volght, Assistant Chief for Operations.

The collection of the information on which these statistics are based was under the supervision of Lowell T. Galt, Chief, Field Division. The geographic work, including the assignment of all block numbers and the preparation of maps, was under the supervision of Clarence E. Batschelet, Chief, Geography Division. The data were tabulated under the supervision of C. F. Van Aken, Chief, Machine Tabulation Division.

v

January 1952.

EVANSTON, ILL.

CONTENTS

INTRODUCTION

(a) A set of the se	Page	and the second	Page
General	1 De	finitions and explanations—Continued	• • •
Related reports	1	Condition and plumbing facilities.	. 2
Census tracts		Persons per room	
Use of data		Color of occupants	
Comparability with 1940 Housing Census data	1	Contract monthly rent	
Definitions and explanations	1 {	Value of one-dwelling-unit structures.	
Dwelling unit	1	Number reporting	
Occupancy and tenure		Block identification	
	• •		
	TABLES	and the second	

	Lage
Table 1Characteristics of housing for the city: 1950	3
Table 2Characteristics of housing by census tracts: 1950	
Table 3.—Characteristics of housing for census tracts, by blocks: 1950	4

Map of city, by blocks, appears following last page of tables.

ΥI

BLOCK STATISTICS

INTRODUCTION

GENERAL

Volume V of the Reports on Housing consists of a separate ^{re}Port for each of the 209 cities which in 1940, or in a subsequent tensus prior to 1950, had a population of 50,000 or more. Each "Port presents for the city, by blocks, tabulations for a limited mumber of subjects obtained in the Census of Housing. The subjects in these reports are similar to those in the block statistics supplements to Volume I of the reports of the 1940 Census of Housing. The subjects in this report present the number of dwelling units classified by occupancy and tenure, condition and Mumbing facilities, persons per room, color of occupants, average contract monthly rent of renter-occupied and selected vacant units, and the average value of one-dwelling-unit owner-occupied and selected vacant structures. In table 1, the statistics for these subjects are summarized for the city. Table 2 contains the statistics for census tracts. In table 3, the data are presented by blocks within census tracts. Maps identifying the location of each block and the census tract boundaries are a part of this report.

Related reports.—Related statistics for this city are contained in the Reports on Housing, Volume I, General Characteristics; and in the Reports on Population, Volume I, Number of Inhabitants, and Volume II, Characteristics of the Population.

The Reports on Housing for each State in Volume I present Inta on the characteristics of dwelling units for the State by residence (urban, rural nonfarm, and rural farm), for standard metropolitan areas, urbanized areas, counties, for urban places, places of 1,000 to 2,500 inhabitants, and rural-nonfarm and ruralfurm dwelling units for each county. Each report includes the following subjects: occupancy, tenure, race of occupants, type of structure, year built, condition and plumbing facilities, water supply, tollet and bathing facilities, number of rooms, number of persons, persons per room, electric lighting, heating equipment, heating and cooking fnels, refrigeration equipment, kitchen sink, radio, television, and, for nonfarm units, the contract monthly rent, gross monthly rent, and value of one-dwelling-unit structures.

Volume I of the Reports on Population shows the 1950 population of each county and of each minor civil division within the county. It also contains figures for each incorporated place, for each unincorporated place with 1,000 or more inhabitants, and for incorporated places of 5,000 or more by wards. A special series of tables presents data for each urbanized area giving the incorporated places and portions of minor civil divisions within it.

Volume II of the 1950 Population Reports contains statistics on the general characteristics of the population. Chapter A of this volume repeats the figures on number of inhabitants as shown in Volume I; Chapter B presents demographic, economic, and social characteristics of the population; and Chapter C gives more detailed cross-classifications for States and large cities and standard metropolitan areas.

Census tracts.—Census tracts are small areas into which certain large cities have been subdivided for statistical and local administrative purposes. In most cases the tracts are permanently established, so that comparison may be made from census to census. The boundaries of tracts are established so as to include approximately equal numbers of inhabitants or equal areas; and each tract is designed to represent an area that is fairly homogeneous in population characteristics. Although the tracted areas of some cities extend into the suburbs, the data shown in this report are restricted to the tracts within the corporate limits of the city.

Use of data .- The tabulation of housing characteristics for areas as small as city blocks provides descriptive material of considerable value for technical studies of housing in the city. The statistics will be useful in compiling totals for special types of areas that may be defined to meet the requirements of individual investigators. Users of the data should bear in mind that in practically all cases the data for a given block represent the work of only one enumerator. Consequently, housing characteristics for blocks are subject to a wider margin of error than is to be expected in the figures for tracts or wards which represent returns made by a number of enumerators. Misinterpretation of instructions by one enumerator may cause a significant bias in the statistics for a block even though it may have a negligible effect upon the figures for larger areas. In particular, the enumeration of "condition" depended to a considerable extent upon the judgment of the individual enumerator. Also, failure to indicate the correct block number for a significant number of dwelling units may introduce errors into the block data.

Comparability with 1940 Housing Census data.—In the 1940 Census of Housing, reports entitled "Block Statistics" were issued as supplements to the first series of Housing bulletins. These supplements consisted of separate reports for each of the 191 cities which had 50,000 inhabitants or more in 1930.

In the 1950 reports, the block numbers used are different, in most cases, from those used in the 1940 reports. Therefore, to compare 1940 and 1950 data for a given block, it is necessary to locate the block on the maps to obtain the corresponding 1940 and 1950 block numbers.

The subjects in both the 1940 and 1950 reports are substantially similar. However, data on number of structures, year built, and mortgage status have been omitted from the 1950 report. Furthermore, in the 1940 reports average contract or estimated monthly rent was reported for all dwelling units while in 1950 average contract monthly rent is reported for some, and average value for other, dwelling units.

DEFINITIONS AND EXPLANATIONS

More detailed and complete definitions are presented in Volume I of the Housing Reports.

Dwelling unit.—In general, a dwelling unit is a group of rooms or a single room, occupied or intended for occupancy as separate living quarters, by a family or other group of persons living together or by a person living alone.

A group of rooms, occupied or intended for occupancy as separate living quarters, is a dwelling unit if it has separate cooking equipment or a separate entrance. A single room, occupied or intended for occupancy as separate living quarters, is a dwelling unit if it has separate cooking equipment or if it constitutes the only living quarters in the structure. Also, each apartment in a regular apartment house is a dwelling unit even though it may not have separate cooking equipment. Excluded from the dwelling unit count are large rooming houses, institutions, domitories, and transient hotels and tourists courts.

In the 1940 Census, a dwelling unit was defined as the living quarters occupied or intended for occupancy by one household. A household consisted of a family or other group of persons living together with common housekeeping arrangements, or a person living entirely alone. However, the enumerator was not explicitly instructed to define rooms as dwelling units on the basis of cooking equipment or separate entrance.

The number of dwelling units in the 1950 Census may be regarded as comparable with the number of dwelling units in the 1940 Census. Some living quarters may have been classified as separate dwelling units in the one census and not in the other. Further, in the 1950 Census, living quarters with five or more lodgers were not tabulated as dwelling units; generally, such quarters were included in the 1940 dwelling unit count. However, the net effect of these changes is probably small.

Occupancy and tenure.—Dwelling units are classified by occupancy and tenure into four groups: owner-occupied; renteroccupied; vacant nonseasonal not dilapidated, for rent or sale; and other vacant and nonresident. A dwelling unit is classified as owner-occupied if it was owned wholly or in part by the head of the household or by some related member of his family living in the dwelling unit. All other occupied units are classified as renter-occupied whether or not cash rent was actually paid for living quarters. Rent-free units and living accommodations received in payment for services performed are thus included with the renter-occupied units.

A dwelling unit is considered vacant if no persons are living in it at the time of enumeration. New units not yet occupied were enumerated as vacant dwelling units if construction had proceeded to the extent that all the exterior windows and doors were installed and final usable floors were in place. The classification "Vacant nonsensonal not dilapidated, for rent or sale" is descriptive of the vacant dwelling units reported in this classification. "Other vacant and nonresident" units include all dilapidated and seasonal vacant units as well as the not dilapidated units which were not for rent or sale.

Because of changes in enumeration procedures, the counts of total vacant units in 1940 and 1950 are not strictly comparable. In 1940, vacant units were enumerated if they were habitable; units uninhabitable and beyond repair were excluded from the enumeration. In 1950, units were included regardless of condition if they were intended for occupancy as living quarters. Therefore, no comparison should be made between the data on "vacant nonseasonal not dilapidated, for rent or sale" units from the 1950 Census and data in the 1940 Census reports.

In both censuses, dwelling units occupied entirely by nonresidents were included with vacant units not for rent or sale. Trailers, tents, houseboats, and railroad cars which were vacant were excluded from the dwelling unit inventory in both 1950 and 1940.

Condition and plumbing facilities.—Data on condition of a dwelling unit are shown in combination with data for selected plumbing facilities and are, therefore, limited to units for which both condition and plumbing facilities are reported. Plumbing facilities include water supply, toilet facilities, and bathing facilities.

The category "with private bath" includes those dwelling units reported with both a flush tollet and a bathtub or shower inside the structure for the exclusive use of the occupants of the unit. The category "no private bath" includes those dwelling units not having private flush toilet or not having private bathing facilities. The "no running water" category includes units with only piped running water outside the structure or with only other sources such as a hand pump.

A dwelling unit is "dilapidated" when it is run-down or neglected, or is of inadequate original construction, so that it does not provide adequate shelter or protection against the elements or it endangers the safety of the occupants.

Persons per room.—The number of persons per room has been computed for each occupied dwelling unit by dividing the number of persons in the dwelling unit by the number of rooms in the dwelling unit. All persons enumerated in the Population Census as members of the household (including lodgers, servants, and other nonrelated persons) are counted in determining the number of persons that occupy the dwelling unit. The number of rooms in the dwelling unit includes all rooms available for living quarters throughout the year. Not counted as rooms are bathrooms, closets, pantries, halls, screened porches, and unfinished rooms in the basement and attic.

Color of occupants.—Occupied dwelling units are classified by color of head of household according to the definition used in the 1950 Census of Population. The group designated as "nonwhite" consists of Negroes, Indians, Japanese, Chinese, and other nonwhite races. Persons who are not definitely Indian or of other nonwhite race are classified as white.

Contract monthly rent.—Contract monthly rent is the rent, at the time of enumeration, contracted for by the renter regardless of whether it includes furniture, heating fuel, electricity, cooking fuel, water, or personal services.

Monthly rent for vacant dwelling units is the amount asked for the dwelling unit at the time of enumeration. The average monthly rent relates to renter-occupied dwelling units and vacant nonseasonal not dilapidated units for rent. Dwelling units which are occupied "rent-free" are not included with the units reporting rent.

Value of one-dwelling-unit structures.—Average value is shown for owner-occupied dwelling units and vacant nonseasonal not dilapidated units which are for sale only. Value is shown only if the unit is in a one-dwelling-unit structure without business and if it is the only dwelling unit included in the property. The value represents the amount for which the owner estimates that the property, including such land as belongs with it, would sell under ordinary conditions and not at a forced sale. For vacant units, value is the sale price asked by the owner.

Number reporting.—Occupancy and tenure are reported for all dwelling units, and color of occupants is reported for all occupied units. The corresponding distributions for these subjects in table 1 are based on all dwelling units and on occupied units, respectively. For all other subjects, the distributions are based on the units for which the specific characteristics are reported, that is, the "Number reporting."

The number of dwelling units for which the enumerator obtained no report on a particular item is shown for the city totals only; however, the number "not reported" can easily be derived for each area in tables 2 and 3 by subtracting the number reporting from the total number of dwelling units (or total occupied).

Block identification.—A map or series of maps is included in this report showing block numbers for each block, number and letter designations for tracts, and the names of principal streets.

Blocks are identified by serial numbers, a separate series of numbers being used for each tract. Thus, the location of each block for which data are presented in table 3 may be determined by referring to the tract and block number shown on the map. Similarly, data for a specific block may be located in the table by reference to the map for identification numbers of the tract and block.

If no dwelling units are reported for a block, the block number is not listed in table 3, although it is shown on the map. Dwelling units for which the block number was not reported are indicated in the table by the symbol "NR." Detailed data are not shown for such dwelling units, nor for blocks containing fewer than three dwelling units. Average monthly rent is not shown when the monthly rent was reported for fewer than three dwelling units. Average value is not shown when the value of onedwelling-unit properties was reported for fewer than three dwelling units. All dwelling units are included, however, in the statistics for the city and for each tract.

61

見他最強弱なな

御かかか

靈

ł,

EVANSTON, ILL.

Table 1.-CHARACTERISTICS OF HOUSING FOR THE CITY: 1950

Subject	Number	Percent	Subject	Number	Percent
OCCUPANCY AND TENURE			PERSONS PER ROOM		
All dwelling units	20,947	1.00.0	Occupied dwelling units	20,624	
Owner occupied Renter occupied Vacant nonceasonal not dilapidated, for rent or sale Other vacant and nonresident	8,505	40.6 57.9 0.6 1.0	Number reporting	19,975 19,511 464	100.0 97.7 2.3
CONDITION AND PLUMBING FACILITIES	20,947		CONTRACT MONTHLY RENT		
Number reporting With private bath, not dilapidated No private bath, with running water, not dilapidated No running water or dilapidated		100,0 96,2	Renter-occupied, and vacant nonseasonal not dilap- idated units, for rent—Number reporting	11,315	· •••
No private bath, with running water, not dilapidated No running water or dilapidated Condition or plumbing facilities not reported	461 303 1,071	2.3 1.5	Total contract monthly rent	876,364 77.45	•••
No private bath or dilapidated	764	3.8	VALUE OF ONE-DWELLING-UNIT STRUCTURES		
COLOR OF OCCUPANTS			Owner-occupied, ¹ and vacant nonseasonal not dilap-		
Occupied dwelling units	20,624	100.0	idated units, for sale only-Number reporting	5,669	
White	19,168 1,456	92.9 7.1	Total value or sale price	115,062,900 20,297	•••

¹Restricted to 1-dwelling-unit properties.

Table 2.- CHARACTERISTICS OF HOUSING BY CENSUS TRACTS: 1950

		ll dwelling	units by a und tenure	occupancy		by co	welling uni ndition an Ding faciliti	d	Oc	cupied dwe	lling un	its		ct monthly rent ¹	Value' of c unit s	one-dwelling- structures
Census tract		0		Vacant non- seasonal	Other vacant		No	No run-		Persons roon		Occu-		Average		Average
	Total	Owner occupied	Renter occupied	not dilap., for rent or sale	and non- resident	Number reporting	private bath or dilap,	ning water or dilap.	Total	Number reporting	1,51 or more	pied by non-' white	Number reporting	monthly rent (dollars)	Number	value (dollars)
•												_				
TOTAL	20947	8505	12119	120	203	19876	764	303	20624	19975	464	1456	11315	7 7,4 5	5669	20,297
E V - 1 E V - 2 E V - 3 E V - 4	1125 1033 1217 914	863 897 710 426	255 116 499 482	3 11 4 3	4 9 4 3	1074 1016 1198 882	16 12 37 16	9 3 19 5	1118 1013 1209 908	1102 996 1195 883	8 6 11		233 99 479 456	86.65 88.58 67.17 73.06	703 840 590 333	20,056 24,659 18,614 21,051
EV-5 EV-6 EV-7	1689 692 1214	516 425 565	1156 256 629	11 4	6 7 20	1599 678 1050	92 3 202	20 97	1672 681 1194	1624 665 1098	4 0 4 9 9	105 5 1106	1096 210 542	61.76 99.86 46.96	320 304 227	18,150 31,101 10,475
E V - 8 E V - 9 E V - 10	920 1137 1537	532 277 305	378 838 1151	27	3 21 54	903 1031 1422	58 40 71	37 14 30	910 1115 1456	899 1032 1402	21 36 84	70 40 41	362 738 1081	51.89 83.98 120.06	333 124 120	14,636 22,056 30,712
E Y-11 E Y-12 E Y-13 E Y-14 E Y-15	956 1228 1123 975 1659	470 358 324 638	479 862 776 317	4 3 8 9 7	3 5 15 11	897 1146 1089 922	24 40 20 24	13 8 10 16	949 1220 1100 955	909 1140 1089 944	13 45 14	33 6 4	440 783 747 294	49.22 80.32 86.57 59.78	207 216 222 462	12,368 18,319 29,828 17,411
E V-16 E V-17	1563 1965	509 378 312	$1124 \\ 1176 \\ 1625$	7 11	19 2 17	1575 1506 1888	72 6 31	9 5 8	1633 1554 1937	1595 1520 1882	27 21 18		$1073 \\ 1142 \\ 1540$	62.90 79.66 85.68	305 159 204	15,430 19,277 21,408

¹For renter - occupied dwelling units and vacant nonseasonal not dilapidated units for rent. ²For owner - occupied dwelling units and vacant nonseasonal not dilapidated units, for sale only.

Table 3.--CHARACTERISTICS OF HOUSING FOR CENSUS TRACTS, BY BLOCKS: 1950

[Detailed statistics not shown for blocks containing fewer than 3 dwelling units, nor for dwelling units not allocated by blocks (designated by NR)]

		A	ll dwelling an	units by or d tenure	ccupancy		by co	welling u ndition s ing facil	ınd	Oct	cupied dwe	lling un	its		et monthly rent ¹	Value ^t of o unit s	ne-dwelling- tructures
Census tract	Block		Owner	Renter	Vacant non- seasonal	Other vacant	Number	No private	No		Persons		Occupied	Number	Average		Average
		Total	occupied	occupied	not dilap.,	and non- resident	reporting	bath or dilap.	water or dilap.	Total	Number reporting	1.51 or more	by non- white	Number reporting	monthly rent (dollars)	Number reporting	value (dollars)
E V - 1	1	18	12	6			16			1.8	1.0						
	12345	42 37 20	12 38 32 20 15	4525 571			38 37 22 19	8	2	4 2 3 7 2 2	18393622			6 4 5 2 4 3	9 0.66 8 4.50 7 0.00	9 37 31 19	14.555 16.110 16.370 17.052
	6 7 8 9	11 22 7	8 21 7				11 21 7		5	20 11 22 7	19 11 22 7				43.25 70.00	14 7 17 7	16,142 18714 23794 24857
	10	55 27 13	46 25 12	92			55 27 13	1		55 27 13	54 27 13		: • •	8	77.12	44 24 12	21715 23104
	12 13 14 17	8 14 1 25	6 8 25	1 1 6		1	8 14 25	1	1	7 14	7 14			1 1 5	4 0.4 0	5 7	27.000 14.500 15.285
	18 19 20 21 22	25 18 38 18 20 25	18 27 14 18 24	6 3 2 1	1		18 33 18 20 25	1	1	25 137 125 25	25 18 32 17 20 24			5 3 1 1	7 4.60 7 6.3 3	25 18 25 14 14 24	27,060 25,750 17,892 22,071 17,071 22,708
	234 225 226 278 28	329 29 25 16 26	28 24 17 8 21	4 5 8 6 5			32 28 19 12 22	1	1	32 29 25 46	32 28 24 14 26			3 5 6 5 5	6 5.00 8 8.20 1 2 4.00 9 3.00 7 9.20	28 20 14 6 15	19.035 18.650 16.500 16.333 16.472
н. 26	29 30 31 32	82 21 16 15	43 19 14 10	39 2 1 5		1	69 21 16 15	2 2 1	21	82 21 15 15	79 21 15 15	1		39 1 1 5	121.66 , 88.20	34 19 13 9	18.808 21.210 21.692 16.777
	33 34 35 36 37	20 12 40	15 11 7 30	5 1 10			19 12 7 39			20 12 7 40	20 12 7 40			4 10	67,50 86,20	11 10 6 27	16,590 21,350 23,333 17,537
	38 39 40	21 27 5	18 27 2	3		1	21 27 5			21 27 4	21 27 4			3	5 5.0 0	16 27 1	22312 26925
	42 43 45	9 3 1	83	1			9	2		93	9 3	t.		1		8 3	23750 18666
	47 48 49 50	1 9 16 8 6	12 7 4	5 4 1 2 1 8 3		1.4	9 16 7 6			9 16 8 6	16 7	- -	T.	5 4 1 2	38.60 99.00	4 11 6	19.250 23.636 18.333
	51 52 53 54 55	6 15 13 49 62	4 57 10 43 52	1 8 3 4 10	2		6 15 13 47 61	1	1	65 13 13 47 62	5 6 15 13 47 61	1		2 1 5 2 4 8	62.80 120.00 101.87	2 5 6 5 5 1 3	21,500 17166 15,500 23,300 19,769
	56 57 58 59	19 16 27 35	12 7 11	14 20 24		-	17 15 25 30	1		19 16 27 35	19 16 27 35	6		12 4 19 23	12233 7075 5931 4813	3 9 7	20.000 16555 17.142
E V - 2	1 2 3	30 18 28	21 17 23	8 1 3	1	8	30 18 25	3	1	29 18 26	29 18 24	1	1	9 1 2	79,66	19 14	20,273 30,750 25,500
	4 5 6 7	19 10 20 16	12 10 14 14	7	1	1	19 10 20 16	i		19	19 10 18			4	77.50 117.00	18 7 9 14	18,857 23,333 26,750
	8 9 10	21 24 25	17 22 21	4 2 3	1		21 24 25			18 19 19 19 19 19 19 19 19 19 19 19 19 19	16 21 24 23			5 2 4 2 3	125.00 102.66	12 16 22 20	26.166 25.843 26.000 21.750
	12 13 14 15	25 7 10 15	23 6 10	2		1	24 7 10	1		25 6 10	24 6 10			2		21 5 10	20,619 22,600 20,800
	16 17 18 19 20 21	1127022 2020	15 25 17 39 19	6 5 2 1 5 2	1	1	151250 2250 222 222	3		10512 326022 222	15 31 22 35 20 21 21			5 5 2 1 7 2	68.20 31.00 134.00	15 20 16 32 19 15 17	19,466 16,675 12,300 15,984 22,921 26,600 30,882
	22 23 24	22 24 13	22 23 11 15	8	1		224	1	1		22 23 12	1	-	1		21 24 9	35,404 36,500 43,111
	26 27 28 29 30 31 32	16 17 18 18 16 25 24	15 17 18 16 24 19	1 1 1 5			167 1768 195 22			2233678865 11118 1123 28	16 17 16 18 16 25			1		15 17 16 18 16 22	36,566 34,764 31,875 30,111 24,000 23,772
1Tau	33 renter - or	21	16	5			21			84 81	23 21	1		25	48.60	17 16	19,352 13,156

¹For renter - occupied dwelling units and vacant nonseasonal not dilapidated units for rent, ¹For owner - occupied dwelling units and vacant nonseasonal not dilapidated units, for sale only.

EVANSTON, ILL.

Table 3.-CHARACTERISTICS OF HOUSING FOR CENSUS TRACTS, BY BLOCKS: 1950-Con.

		A	ll dwelling ar	units by o d tenure	ccupancy		by co	welling us ndition s ing facili	nd	Qee	upied dwe	lling un	its		et monthly ent ¹		ne–dwelling– tructures
Census traot	Block		Owner	Renter	Vacant non- seasonal	Other vacant	Number	No	No running	<i></i>	Persons	n 	Occupied	Number	Avorage monthly	Number	Averágo value
		Total	occupied	occupied	not dilap., for rent or sale	and non- resident	reporting	bath or dilap.	water or dilap,	Total	Number reporting	1.51 or more	by non- white	reporting	rent (doliars)	reporting	(dollars)
E V - 2	34 35 37 38 39	194 194 594	18 12 4 5 2	. 1	8	1 1 1	19 14 5 3			11 1 5 2	18 13 5 2	1	-			16 12 4 4 3	16,687 20,125 15,500 20,875 17,666
	40 41 42 43	2 16 19 32 79	16 19 29 70	39			16 19 31 79	1	1	16 19 32 79	16 19 31 79			39	115.66 98.55	15 18 26 69	37,133 36,500 26,326 21,533
	4456 447 490 552 553 54	203 237 121 235 122 256 12 12 4	16 211 290 125 195 12 12	3 22 6 1 8 6 3	4	1	20379123559 1212559 4			1229123562 12122562	19369123559 1228123559			3 25 1 7 6 2	131.66 106.60 59.14 68.00	18109084711 1811117 117 4	21.750 2200470 2403155 2002042 2002042 1180251 43.571 43.571 16.500
E ¥ → 3	1 2 4 5 6 7 8 9 10 11	65 857 631 213 121 121 78	2 13 18 28 28 28 12 12 11 33	63 72 9 13 1 3 1 3 43	3		65 857 6 311 1201 76	10 2 1	51	65 857 311 213 1212 76	655 857 311 221 120 120 76	4	5	63 70 1 3 1 42	48.73 62.15 102.37 118.66 99.80	1 87 199 112 112 112 22	177000 177000 274015 21057095 201000 20105 2005 20
	1234 145689 1111 12234 2234	73 84 220 16 530 520	12 16 22 18 15 13 2 48 18	60 6 7 10 2 1 1 4 4 2	.1	1	7 2 2 3 2 2 2 0 1 1 5 3 2 0 5 3 2 0	9 2 2 1	82	7 2 6 23 32 20 14 52 20	7 1 6 2 3 2 0 1 6 1 1 5 2 0	1	4	605 682 1 442	8 4.1 3 67.4 0 10 4.8 3 9 4.3 7 8 4.0 0 1 3 0.0 0	5 15 19 14 15 8 2 35 17	1 4 8 0 0 1 7,1 0 0 1 8 0 7 8 2 3 8 2 1 3 0 8 6 6 3 5 0 0 0 1 5 5 6 8 1 7 5 8 8
	2567 2267 2390 3312 333 333 334	42 42 26 20 187 306 20 20 20 20 20 20 20 20 20 20 20 20 20	30 23 13 16 292 12 22 22 22 22 22 22 22 22 22	12 19 13 7 25 1 35 1		1	40 41 260 1170 250 203 250 23	54	. 1	42 42 26 21 170 250 25 20 23	20 18 17 30 25 20		5	12 18 13 7 23 13 5 1	8 0.1 6 6 9.5 5 6 9.7 6 6 2.5 7 6 7.0 0 3 8.3 3 6 6.4 0	20 1102 122 128 128 128 128 120	17.300 14.428 16.050 13.166 15.428 14.458 14.459 14.94 21.000 19.65
	35 36 37 38 39 40 41 42 43 44	34 37 21 163 19 27 20 29	29 300 16 13 23 19 23 24	5 7 5 6 2 6 2 6 2 6 2 5 5 5 5 5 5 5 5 5 5 5			371 371 1639 2039 2039 2039			347 3716 1639 2039 2039	63 18 25 19 23	:	L	3 7 5 6 2 6 3 5 5	1 0 3.0 0 8 4.2 8 6 2.6 0 7 0.2 0 4 0.0 0 8 1.3 3 6 8.3 3 ' 7 9.0 0	10 1 11 21 19 21	1 5 0 0 0 1 4 8 5 1 3 6 6 6 1 4 4 0 0 1 5 1 8 1 6 9 5 2 3 0 5 2 4 7 2 2 0 9 1
an a	45 46	2 37		37			37			37	37			37	4 0.0 0		-
E ¥ - 4	1 2 3 9 11 12 13 14 15 17	23	8 23 24 19 21 21 21 21 21	1 2 8 1 2 8 5 2			7 93 93 150 27 863 83 8 8 8 18	1	1	7 94 94 1527 27 23 88 18	83 9 23 149 26 26 23 8		4	51 1 124 8 4 2 2 3	5 5.8 4 7 8.1 1 8 6.5 2 1 4 8.2 5 9 2.3 3	8 21 19 11 13 19 5	26.671 24.385 27.255 21.296 28.716 28.775 20.765 28.368 16.206 1.8.966
¥ .	1 8 190 221 23 23 24 25 26	113	15 18 18 14 9 6 31 30	1 1 1 2 2 0 1 2 2 4 0 0 1 5 2 4 0 0 5 2 4 0 0 5 2 4 0 0 5 2 4 0 5 2 4 0 5 2 5 1 5 1 5 1 5 1 5 1 5 1 5 1 5 1 5 1		1	17 24 27 52 32 52 107	1	1	17 24 31 52 52	16 24 29 50 37 52 108 45		2 2 1 1	2 5 1 2 4 2		15 16 9 6 6 6 14 8	1886 1700 1677 2246 2112 1433 1950 1857 1750

¹For renter - occupied dwelling units and vacant nonseasonal not dilapidated units for rent. ²For owner - occupied dwelling units and vacant nonseasonal not dilapidated units for sale only.

Table 3.-CHARACTERISTICS OF HOUSING FOR CENSUS TRACTS, BY BLOCKS: 1950-Con.

	-	A	ll dwelling an	units by or d tenure	cupancy		All dy by co plumb	welling u ndition a ing facil	nits Ind ities	Oc	cupied dwe	lling un	its		ct monthly rent ¹	Value ² of o unit s	ne-dwelling- tructures
Census tract	Block				Vacant non- seasonal	Other vacant		No	No		Persons		Occupied		Average		Average
		Total	Owner occupied	Renter occupied	not dilap., for rent or sale	and non- resident	Number reporting	private bath or dilap,	water or dilap.	Total	Number reporting	1.51 or more	by non- white	Number reporting	monthly rent (dollars)	Number reporting	value (dollars)
E Y - 4	278 289 301 32 32	31 3 31 15 21 12	15 37 13 19 11	16 4 2 2	1		29 31 121 12	3		3315 31511 121	29 31 15 20 11			14 3 1 1	57.35 93,33	10 27 111 15 9	14.000 20.925 24.727 25.400 22.666
E V - 5	1 2 3 4 5 6 7 8 9 10	1297542792 2242792	10 21 5 18 20 28 22 29 8	5 3 4 8 5 6 8 60	- 1	1	129754 2754 2377 2377	1 1 2 1	1	12965429 224278 2365	154 29 265 225 422 30 6 8			5 22 3 8 5 6 8 5 7	6 2.4 0 8 6.6 6 8 3.2 5 9 0.2 0 7 4.1 6 1 0 4.7 5 8 0.7 0	905 1100 301 27 27	22.111 23.800 18.500 23.1400 21.266 20.952 19.607 17.714
	11 12 13 14 15 16 17 18 19 20	47 511 258 235 235 94 173	10 31 10 21 18 24 28 4 12 9	37 23 10 7 14 205 88 101 64	1	112	47 54 11 17 36 231 291 110 7	10 3 12 10	8 0 8	47 50 3258 258 2923 173	47 530 31 20 35 232 92 106 72	1 3 1 7 6 3	1	34 29 122 803 82 62	6 4.0 0 6 0.8 1 6 8.8 8 7 0.5 7 5 7.25 6 5.8 4 7 4.2 6 7 3.9 6 6 3.3 5	9 27 10 7 15 18 9 1 4 4	17.277 19.685 20.350 12.071 15.766 17.694 14.222 16.375 19.000
	21 223 224 223 225 225 225 225 235 301	19 32 25 60 43 54 16 91	9 15 14 19 13 19 12 12 12	10 7 11 41 30 35 13 78	1	1	193 200 2207 434 164 89	5 2 5 11 3	2 5 1	1 22634651 22645149	192 222 58 43 54 16 44 88	1 3 1 1	14	9870674185 1383135	6 2.3 3 5 0.4 2 5 5.2 0 6 6.2 7 5 0.3 2 4 3.8 2 5 2.6 8 5 2.6 8 5 8.9 6	2 12 4 9 3 7 7 6	9,791 9,500 12,511 13,666 14,571 11,785 15,333
	32 33 34 35 36	21 88 66 57 77	8 29 13 2 7	13 56 53 55 70	3		21 77 40 57 76	3 6 7 3		21 85 66 57 77	21 68 65 56 77	1 2 3 3 3 3	1 32 47 8 1	1 2 5 2 5 0 5 5 6 7	4 4.9 1 4 4.2 3 3 4.3 8 4 4.4 3 6 0.1 4	3 8 4 1 1	9.166 10.875 11.750
E ¥ – 6	1234567890 10	114 194 114 318 114 214 214 24	8 9 15 117 27 11 11 2	55 14 23 12 9 2		11111	134 147 194 318 128 284 214			1479308304 11388304	13 14 7 19 13 30 28 13 20 20 4		1 1 1	12 01010 1	108.33	4 5 5 1 9 2 6 2 7 1 8 2 7 1 8 2	52500 51400 51800 39544 29396 28370 33909 53000
	11 12 13	35 17 18	29 14 16	6 3 1	1		33 17 18			35 17 17	33 17 17			4 22 1	168.75	27 14 16	24.14A 32.071 33.031
	14 16 17 18 19 20 21	1 17 8 11 10 26 7	16 8 6 21 5	1 5 2 5 2			17 8 9 10 26 7			17 8 11 26 7	17 8 9 10 26 7			1 3 2 4 2	1, 3 2,3 3 8 3,7 5	16 8 5 8 20 5	29.375 26.250 28.600 41.250 26.900 30.000
	22345678 2245678 22833 22833 33	16 99 14 99 60 35 10 28 106	11 7 5 67 25 17 3 8 31	5 2 9 31 34 16 7 20 73	1 1 1	1	159 14 99 55 30 28 104	12		16 94 98 599 33 10 28 104	15 97 54 31 10 28 101	1	2	288 288 15 16 71	162.00 84.50 97.21 73.42 92.80 93.20 93.20 141.75 94.76	874 1511 16339	32,937 324,250 21,256 20,500 250,003 220,303 220,303 220,303 220,303 220,303 220,303 220,303 220,303 20,303 20,303 20,303 20,0000 20,0000 20,00000000
E V - 7	12 5 6 7 8 9 0 1 0 1 0 1 0 1 0 1 0 1 0 1 0 1 0 1 0 1	36 17 11 46 41 3	16 9 3 3 3 3	3 3 8 3 8 4 3 1	- - -		3 40 17 6 11 4 4 4	23	22	3 46 17 6 11 4 6 4	3 46 17 6 11 4 6 4	13	16 5 10 8	29 29 38 38 42 1	37.62 58.75 56.66 43.75 40.25	8 4 2 1 1	7.463 11.750
	10 11 r renter - o r owner - o	16	11	2 5			3 16	1	1	3 16	3 15	1	3 16	2 5	4 3,6 0	3	8,333

²For owner - occupied dwelling units and vacant nonseasonal not dilapidated units, for sale only.

EVANSTON, ILL.

Table 3.-CHARACTERISTICS OF HOUSING FOR CENSUS TRACTS, BY BLOCKS: 1950-Con.

. :		Al		units by oc id tenure	cupancy		by co	velling u ndition a ing facili	nd	Oce	cupied dwel	ling un	its		ct monthly rent ¹		ne-dwelling- trueture 3
Census	Block				Vacant non-	Other		No	No		Persons				Average		A.
tract		Total	Owner occupied	Renter occupied	seasonal not dilap., for rent or sale	vacant and non- resident	Number reporting	private bath or dilap.	running water or dilap,	Total	Number reporting	1.51 or more	Occupied by non- white	Number reporting	monthly rent (dollars)	Number reporting	Average value (dollars)
E V - 7	12345 145 11890 128 201	31581 3158 492 2054 54 54 54	137 414 484 143 107 19	104 244 234 112 29 29			3034534359 2164534359 22759	5 1 3 5 10 4 3 4 10	612354721	3158155568 2164922254 8254	315403532 216492532 28254	2 4 4 5 1 1 4 8	0128855 21648255 2168 2554 54	1 4 3 2 1 9 2 3 4 4 1 1 2 4 4 2 2 4 4 2 2 4 4 2 2 4 4 4 2 2 4 4 4 2 2 4 4 2 2 4 4 2 2 4 4 2 4 4 2 4 4 2 4 4 2 4 4 2 4	05220 5125745 55574555 45574555 45574555 4557455 4557455 4557455 4557455 4557455 4557455 4557455 45574 455 564555 564555 564555 564555 564555 564555 564555 564555 564555 564555 564555 564555 564555 564555 564555 5645555 5645555 5645555 5645555 5645555 56455555 56455555 5645555555 56455555555	7 4 18 10 18 5 6 4 4 6	8.500 8.916 7.8583 16.406 6.500 9.253 10.833
	22345678901 222222355 22355 22355 2355 2355 2355 2	458 289 456 284 526 284 61 48	13 137 19 25 10 25 25 21	324 149 226 152 327 257		1 3 3 1 1	38 26 31 19 21 55 35	19 7 8 9 9 9 7 7 22 4	7 1 3 4 2 5 1	42761126530 4528530 648	39 25 325 320 18 23 54 54 41	9 5 4 4 2 6 2 4 6	26 33 44 25 21 35 59	25 11 194 226 10 29 23	4 6.7 & 3 7.5 4 4 0.7 8 4 1.4 3 4 7.6 8 5 3.0 6 3 6.4 0 4 7.1 7 6 1.4 3	3 5 8 9 2 3 1 5 8	1 2 0 0 0 9 4 0 0 8 4 4 4 1 9 6 6 6 9 6 0 0 7 3 7 5
	33345679012 33945679012 390442	224 526 164 137 119	14 32 34 5 13 13 6 8 14	7 5 1 8 1 3 1 1 3 5		1	13 754 6 13 11 7 10 44	2 14 5 1 83	2 10 5 1	21 84 526 16 13 17 14 9	15 799 47 16 3 13 7 10 47	173	46 6 16 4 13 7 11	3 46 14 3 1 3 31	5 3.3 3 4 6.4 1 5 9,9 2 6 0.0 0 5 6.6 6 4 7.9 3	8 17 15 12 9 3 4 4	6,508 9,958 11,470 12,966 13,668 13,000 12,875 7,625
	43 44	40 14	18	24 5		43	38 10	7	4	36 11	32 10	1	32 1	19 4	3 8.1 0 4 5.0 0	4	15,500
£¥ -8	12 37 890 101 112 113	115 122 123 123 123 90 109 4	11 14 17 14 17 6 80 20	15 17 11 6 3 47 1	1		1152 1152 31122 80 28 108	11 3 3	8 3 3	11521159074	31	6 1 1 1	10	1 15 17 12 6 3 4 7 1	5 3.0 0 5 1.6 4 5 0.0 0 4 4.5 0 6 0.0 0 4 0.0 0 7 3.8 5	9 14 13 8 10 3 14 1	2 8.1 1 1 2 2.0 7 1 1 6.8 8 4 1 0.2 5 0 1 3.2 0 0 1 5.0 0 0 9.3 3 3 1 2.6 0 7
	145678901 11501223 11223	1421 221 97 121 239 121 239 18	6 19 16 8 7 10 8 14 19 7	8 13 5 2 7 4 7 20 11	1		142 132 89 162 121 96	5 22 23 6 1	5 2 4 1	14 32 21 89 17 12 239 18	14 32 18 7 96 122 29		1	7 122 26 27 19	4 6.1 4 4 9.3 3 1 1 3.8 3 5 2.7 1 4 0.3 1 5 6.7 7	3 7 10 7 6 9 9	12,166 $10,642$ $17,300$ $213,165$ $213,1555$ $15,1555$ $15,172$ $11,255$
	4579012345 22235333345	12 4 7 13 16 4 19 30	7 5 10 11 3 12 17 6	13 3	1		12 1 7 13 16 4 19 30	2	2	12 4 7 13 16 4 18 30 11 36	4 7 13 16 4 18 30 11	1	1.1	5 12 5 1 5 1 6 5 1 8 2 8	4 0.4 0 5 2.3 3 4 5.0 0 5 1.5 0 5 6.2 3 4 8.3 3 5 1.9 0	3 22 10 8 1 8 9 3	15.000 11.000 13.100 13.375 12.750 11.222 9.333 9.833
	36 37 38 39 40 412 43 44 43 44	36 41 36 37 28 88 649 53	11 17 21 16 18 37 26	18 25 16 5 6 10 29 23	1	1	38 36 33 26 21 28	3	8	3 3 3 3 3 3 3 3 3 3 3 3 3 3	39 38 36 31 26 21 286 49	. :		21 18 25 15	4 8.9 5 3 3 2 2 3 6 9 6 5 9 6 0 5 9 6 0 5 1 6 2 6 2 6 5 6 0 6 5	9 6 4 117 117 117 117 17 17	7,944 7,750 8,875 17,750 20,352 20,352 20,785 14,636 12,511 8,500
	46 48 50	1 5 9	2	3			5 9		-	5	5		1	22		5	10,000
E Y — 9	1 2 3 4 5 6 7	6	13 15 11 17 11 11	11 16 7 6 8		1	5	1	1	19	31 18 18 23		4 12	74	58.70 52.71 138.57 96.00 69.00) 7 8 11 14 7	1.8.000 20.000 1.4.375 1.4.405 23.96 23.07

¹For renter - occupied dwelling units and vacant nonseasonal not dilapidated units for rent. ²For owner - occupied dwelling units and vacant nonseasonal not dilapidated units for sale only.

Table 3.-CHARACTERISTICS OF HOUSING FOR CENSUS TRACTS, BY BLOCKS: 1950-Con.

		A		units by a d tenure	cupancy		by co	welling un ndition a	ind	Occ	upied dwe	lling uni	its		ct monthly rent ¹		ne-dwelling- ructures
Census tract	Block				Vacant non-	Other	piction	No	No		Persons				Average		
LIACE	-	Total	Owner occupied	Renter occupied	seasonal not dilap., for rent or sale	vacant and non- resident	Number reporting	private bath or dilap.	running water or dilap.	Total	Number reporting	1.51 or more	Occupied by non- white	Number reporting	monthly rent (dollars)	Number reporting	Average value (dollars)
E V - 9	8	36	3	.33			. 36			36	36			3 1	77.38	1	
s.	9 10 11 12	2 6 50 106	23	6 48 103			6 49 98	4	8	50 106	6 48 100	8	1 4 1	6 45 96	50.83 57.42 75.80		
	13 14 15 16 17	11 6 250 44 15	5 3 76 6 4	6 2 163 38 11	1.	10	10 5 236 38 13	8 8 8	8 2	11 5 239 44 15	11 5 230 38 13	1,2	3	4 152 32 8	8 8.7 5 1 1 8.5 1 8 5.8 4 5 3.5 0	5 2 2 2 2 1	19.800
- -	18 19 20 21	2 22 27 100	3 5 7	17 22 92		2	20 26 87	3	3	20 27 99	20 26 85	2	3	17 21 75	59.11 87.14 91.56	1 1 4	20.000
	22 23 24 25	6 15 3 11	4 14 1 8	2123		_	6 15 3 11			6 15 3 11	5 15 3 11	-	1	1122	91.00	3 11 1	26.000 37.272
	26 27	42	12	88 89	-	1	41 13	5	2	41 14	41 14	4	1 4	87	66.48 53.25	8 8 1	32.000 18,250
	28 29 30 31 32	15 88 115 6 9	2 19 10 2 5	13 69 100 4 4		5	13 73 86 3 7	4	-	15 88 110 9	13 73 90 5 7	1 1	1	12 53 84 4 2	4 8.25 6 5.77 8 2.21 9 2.00	9 4 1 4	17.555 31.250 16.000
E Y ~ 10	1 2 3 5	109 26 36	90 24 10	7 26 26	9	3	106 26 33	1	1	97 26 36	95 26 34	2	1	4 1 26	165.00 37.76	23	12,333
	5 9 10 11 15 16	1 15 7 8 6 13 11	1 1 3 8 3	14 5 7 3 4 8	ິຂ	1	15 7 8 6 12 10			15 5 6 12 11	14 5 6 11	1	1	1 3 7 5 3 1 8	8 4.69 6 8.57 1 9 0.00 1 1 6.66	1 1 3 7 2	33.333 51.428
	17 18 19	239 208 28	3	236 192 28		15	205 183 20	10	2	239 193 28	233 190 28	45 3 1		225 188 25	8 8.37 8 8.55 1 3 8.56 6 2.92	1	
	25 26 27 28 30 31	2 88 46 21 5 5	2 7 13 5 5	83 28 8		3 11	82 46 21 5	14	2	85 35 21 5	77 35 20 5	3		74 26 6	9 5.21 1 3 5.92 1 6 5.83	1 5 11 5	39.600 34.909 31.400
	38	192	10	151 23	14	17	183			5 161 24	152	8		151	239.07	5	42.000 25.583
	34 37 38 42 43	41 8 12 12 20	1 1 6 19	39 8 11 6 1	1		40 6 12 12 20	16	6	40 8 12 12 20	40 8 10 12 20	2		39 9 6	6 0.1 5 6 0.7 1 5 7.2 2 6 0.0 0	5 19	28.400 32.842
· · ·	44 45 46 47	20 60 56 61	14 8 16 2	6 5 2 4 0 5 8		1	19 58 51 56	13	1 9	20 60 56 60	20 59 51 58	8		6 51 29 56	1 2 7.8 3 1 9 9.3 5 9 5.5 8 4 8.9 1	11 3 2	18636 25333
	48 49 50 51	86 27 22 22	16 13 10 11	68 13 11 11	1	2 1	8 2 2 5 2 2 2 2 2 2	6 3	2	84 26 21 22	80 25 21 22	10	7	65 11 10 6	6 8.30 5 6.81 6 8.70 1 4 3.00	4 11 8 4	19.500 24.227 28.750 38.750
EV-11	123	16 53 41	10 31 16	6 21 25	1	- 1 L	16 49 40	1	1	16 52 41	16 51 40			6 22 24	5 0.8 3 4 9.5 9 4 8.5 0	8 11 5	15,500 10,590 11,400
	4 5 6 8	70 36 2 13	32 15 9	38 20 4		1	59 32 13	3	2	70 35 13	60 32 13		8 8	30 16	54.60 46.12 51.25	12 6	11.441 10.250
	11 12 13	2 5 6	32	2 4			3			5	3			1 4	36.25	1	
	15 16 17 18 19	50 45 35 19 44	23 22 15 11 15 23	27 23 20 8 29	i		46 37 28 16 40	2 2 1	5 5	50 45 35 19 44	47 38 29 17 41	1 1	1	25 19 13 6 26	4 9 2 4 5 5 3 6 5 4 9 2 5 4 8 3 5 2 0 3	6	9,333 9,940 11,357 9,083
	20 21 22 23 24	43 33 23 25 48	23 16 13 17 19	20 17 10 8 29			43 32 23 24 48	8	1	43 33 23 25 48	43 33 23 25	t l		19 15 8 29	5 1.5 2 3 8.6 0 8 0.3 3 5 0.2 5 5 3.0 0	1.0 9 7 8	1 5,000 9,777 16,420 15,875 14,44
	25 26 27	54 54 66	25 20 27	29 33 37	12		53 52 64	343	13	54 53 64	53 53	1	L	27 34 38	4 3.5 1	9	12.11 10.11 9.33

¹For renter - occupied dwelling units and vacant nonseasonal not dilapidated units, for rent. ²For owner - occupied dwelling units and vacant nonseasonal not dilapidated units, for sale only.

EVANSTON, ILL.

Table 3.-CHARACTERISTICS OF HOUSING FOR CENSUS TRACTS, BY BLOCKS: 1950-Con.

-		A	ll dwelling an	units by or d tenure	cupancy		by co	velling un ndition a ing facili	nd	Occ	upied dwel	ling uni	ts		et monthly ent ¹		ne-dwelling- tructures
Census	Block			[Vacant non-	Other	hum		No		Persona roon				Average		. .
tract		Total	Owner occupied	Renter occupied	seasonal not dilap., for rent or sale	and non-	Number reporting	No private bath or dilap.	running water or dilap.	Total	Number reporting	1.51 or more	Occupied by non- white	Number reporting	monthly rent (dollars)	Number reporting	Average value (dollars)
: V-11 .	28 29 32	8 8 8 8 8 8 8 8 8 8 8 8 8 8 8 8 8 8 8	27 18	38		1	58 26	1		59 26	59 26		- 	31 8	4 7.4 8 5 0.3 7	10 10	9,950 12,500
	41 42 44 45 46	2 3 5 41 34	3 26 21	3 13 12		1	3 5 41 33	3		3 41 33	3 5 41 33	1		3 11 11	4 8 3 3 4 8 8 1 6 7 0 0	3 14 16	1 1,66 6 1 4,35 7 1 4,46 8
V-12	1234567890 10	93 71 36 30 13 23 34 113 119 44	16 22 19 10 7 18 9 15 14 21	76 49 17 205 25 25 98 104 22	1	1	999 30 30 31 23 31 31 31 31 31 31 31 31 31 31 31 31 31	8		9716 360 31334 31384 1183 1183	907 550 1234 118 118 118	6	1	7456875757 111575757 29079	6715 7512 75160 79363 77389 7738 7737 7585 7775 8916 7758 7758 7758 7758 7758 7758 7758 775	1022 122 115 67 11	11,2,3,4 1,2,3,4 1,9,2,3,6 3,10,5,3,0 1,5,0,2,6 1,3,0,2,0 1,3,0,2,0 1,1,9,0 1,1,9,0
	1234 11567 1157 1190	31 127 20 33 28 18 26 30 23 12	15 30 23 18 13 20 22 15 11	16 97 10 10 10 4 6 7 8 1	1		30 115 19 33 26 18 24 30 23 11	6 75 6 12	1511	317038 127038 127038 12769 287769 28769 277760 27760 27760 27760 27760 277760 277760 27777	30 116 20 33 26 17 24 29 23 11	34	19	14320 1084 578	4 5.1 4 4 8.86 4 8.66 4 3.3 0 8 3.1 2 1 1 0 5.6 0 7 9.6 5 6 3.2 5 6 3.2 5	9779422771 1112771	88007 17747 295294 15024 15024 15024 255294 205
	21 22	173 131	15 17	155 114		3	142	5		170 131	133 114	26		122 109	146.93 69.93	93	1677 1233
Y-13	23 4 5 67 8 9 10 11	97 381 583 99 188 399 188 48	9 7 10 20 18 14 11	24 29 25 25 15 11 27	1	1 2 1	972 3212 5239 2982 122 3982 41	1 2 2 1 1	1 2 2 1	9711939781 4239781	9 7 31 19 23 39 12 2 40	1		24 26 25 151 25	9 4.4 1 8 0.26 9 3.00 6 1.32 5 2.00 5 5.00 5 5.00 8 2.8 4	9 7 5 9 8 15 8 9 12	59,44 45,50 30,60 22,62 24,13 21,75 23,66 27,54
	123 1145 1190 1201 223 223	23 18 10 18 21 21 26 21 43 77		831 534 6523 65	1	1	23 18 19 19 19 19 19 19 19 19 19 19 19 10 10 10 10 10 10 10 10 10 10 10 10 10	3,1	1.	21 17 10 17 126 20 43 77	21 17 10 17 17 17 17 17 17 17 17 17 17 17 17 17	1	2	6313345 13345 2433 63	173.50 84.33 145.66 139.00 86.25 55.40 64.75 89.56 65.76	8 12 9 11 15 10 17 6	8567 89903507 4515057 4515057 8835500 8855500 885550 885550 8855500 8855500 8855500 8855500 8855500 8855500 8855500 8855500 8855500 8855500 8855500 8855500 8855500 8855500 88555000 88555000 88555000 8855500000000
	24 25 26 27 28 29 30	25 127 171 22 150 74 22	9 8 2 7 21	19 116 161 20 143 52 5		2	23 126 164 21 141 72 22	8 4 3	3	25 125 169 22 150 73 21	25 124 167 22 150 72 21		5	19 113 157 19 140 49 3	5 4.57 7 5.02 9 3.96 8 4.57 1 0 4.88 9 3.24 1 1 8.66	32	17,50 14,66 26,00 37,45
V-14	1 2 3 4 5 6	45 51 15 7	14 4 3 10	25 36 11 4 1		1	49 15 7	8 1 7 1	1 6 1	4 4 5 0 1 5 7 1 1	14	1		24 32 11 2 1	6 0.9 5 5 1.9 3 3 6.0 9	. 5	16,23
	6 8 9 11 12	1 18 17 3 20	18 17 3		1		17 17 3 19			18 17 3 19	17			5	102.00	16 17 3 11	13.59 12.29 17.50 15.36
	134 145 156 190 221 22	15 40 26 39 7 40 34 24 24 24	10 22 11 26 37 17 19 10	5 18 15 13 4 23 15 22			10 28 20 32 32 32 39 34 39 30 10 8	4		150 406 399 406 397 406 343 2183 113	14 39 25 39 7 40 33		1 1	4 18 13 13 13	7 1.7 5 4 9.8 3 5 9.4 6 5 7.8 4 1 5 0.0 0 4 5 0.9 7 8.0 7 8 9.8 5 5 5.8 7	5235 125 152 152 152 152 119	1 4 2 0 1 7 66 1 6 5 2 1 3 .9 4 1 4 .2 1 1 8 .3 2 2 0 .5 0
	23 24 25	13	13		:		13			13 9	13	; {				13 9	15,25 20,92 15,44

¹For renter - occupied dwelling units and vacant nonseasonal not dilapidated units, for rent. ¹For owner - occupied dwelling units and vacant nonseasonal not dilapidated units, for sale only.

Table 3.-CHARACTERISTICS OF HOUSING FOR CENSUS TRACTS, BY BLOCKS: 1950-Con.

		Al	l dwelling an	units by oc d tenure	cupancy		by co	velling ur ndition a ing facili	nd	Occ	upied dwel	ling un	its		et monthly rent ¹		ne – dwelling – ructures
Census tract	Block	Total	Owner occupied	Renter occupied	Vacant non- seasonal not dilap., for rent or sale	and non-	Number	No private bath or dilap.	No running water or dilap.	Total	Persons room Number reporting		Occupied by non- white	Number reporting	Average monthly rent (dollars)	Number reporting	Average value (dollars)
E V - 1 4	26 27 28	276	75			1	75			7 5	7 5					7 5	15,285 17,600
	29 30 31 32 33 34 35	1 6 4 16 28 18 18	5 4 15 17 9 13	1 11 9 5		1	6 4 15 27 18 18			6 4 15 28 18 18	6 4 15 28 17 18	1		1 11 9 5	8 9.09 7 0.7 7 3 5.2 0	4 4 14 11 1	23.125 21.375 17.642 15.136 9.000
	36	18 19	14	3		1	18 19	1	1	17 19	17 19			2		11 19	19409 13868
	39 41 42 43 44 45	4 5 15 18 7 17	1 5 13 14 10	3		2	4 5 15 18 7 17	1 1	1	4 5 13 18 7 16 17	4 5 13 18 7 16 17			436	1 3.66 5 4.50 7 3.33 2 8.50	1 9 12 1 5 13	13760 18722 11991 8000 25,615
	46 47 48	17	16 3 25	12			5			5 25	25 33			2		12 24 7	20,708
	49 50 52 52 55 55 55 55 56	33 32 62 12 33 20 12 33 12 22 12	32 5 13 20 10	1 3 2 2	15	1	8575 6875 1128 1282	8	1	33 3 5 7 13 22 12	55 5 7 13 22 12			12		6 9 13 13 8	22.428 18.000 15.444 20.730 25.807 19.125
	57	4	165	2 3 14		2	4			4	4			2 3 14	5 2.0 0 6 8.2 8	1 14	23.642
	590 63 65 65 65 65 65 65 65 65 65	3 2 5 2 1 1 8 1 0 8 1 0 8 1 0 8 5 3	5 11 8 6 17 3 2 3	4 31 10 3			5 11 8 10 48 13 5 3	1	1	5 11 8 10 48 13 5 3	5 11 8 10 48 13 5 3	t	L	4 30 10 3	6 5.0 0 6 4.8 3 6 2.7 0 4 8.3 3	82	1786 22,500 22,750 19,000 16,562
	69 70 71	312	3				3			3	3					3	18,33
E V → 15	2 3 5 6 7 8 9 11 12	12	84 14 31 4 5	100 187 30 16 20 50		1 5 1 1 1	208 54 30 49 52	32 5 1 3	2	11	50 52 8		3 9 1 2 2 1 2 2	3	5733 63.53 7033 5650 7782 64.72 80.00 46.20	5 2 10 10 14 2 5 3	17.06; 18.400 15.300 14.14; 21.40 9.00 12.38
	13 14 15 167 189 223 23	17 55 87 16 46 76 25 70		5 17 29 4 32 66 11 54	1	2	1644	21		17 55 85 16 46 77 24	84 15 46 74 24		3	5 15 26 3 31	6 0.4 0 6 8.0 6 7 2.0 0 7 5.9 6 6 2.0 7 7 5.9 6 6 1.7 5	25 30 11 510 4 57	16,31 16,44 14,93 14,26 18,72 18,00 15,62 7,75 16,00 11,25
	24 22 22 22 27 29 57 29 57 29 57 29 57 29 57 29 57 29 57 29 57 29 57 29 57 29 57 57 57 57 57 57 57 57 57 57 57 57 57			17 49 40 50 50 50 50 50 50 50 50 50 50 50 50 50			L 109 50 30 21 22 14 32) 1 7 3) 2 4 2		1150 17 61 21 21 21 21 21 21 21 21 21 21 21 21 21			3		60,50) 8) 8 7 19 7 8 7 10 7 10 3 28	26.37 16.34 20.77 13.80 11.09 16.28
	34 35 36	26	1			:	L 26 34 14	5		25				16	5 4 5.5 (5 4 8.8	0 12 7 10	12,79
E V - 16			5 1 9 1 7 1 5	4 31 9 1 8 4		1	12	6 1 9 6 4		3 (4 8 1 2	5 4 5 5 3 0 3 4 8 7 1 0	5	1	5 2 1 4 2 2	9 35.4 53.09 5 101.1 4 66.5	4 4 9 3 7 5	13.50

For renter - occupied dwelling units and vacant nonseasonal not dilapidated units for rent. For owner - occupied dwelling units and vacant nonseasonal not dilapidated units for sale only.

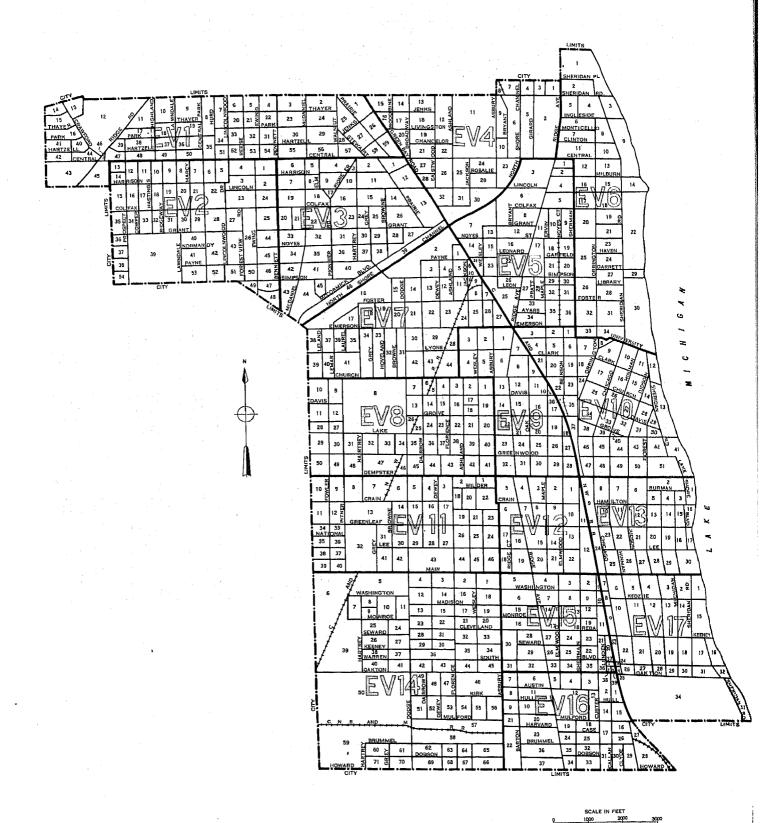
121.0

EVANSTON, ILL.

Table 3.-CHARACTERISTICS OF HOUSING FOR CENSUS TRACTS, BY BLOCKS: 1950-Con.

		AI	l dwelling an	units by oc d tenure	cupancy		by co	welling u ndition a ing facili	nd	Occ	upied dwe	lling un	ita		ct monthly rent ¹		ne-dwelling- ructures
Census tract	Block				Vacant non-	Other vacant		No	No		Persons root	per n	Occupied		Average		Average
		Total	Owner occupied	Renter occupied	seasonal not dilap., for rent or sale	and non- resident	Number	private bath or dilap.	water or dilap.	Total	Number reporting	1,51 or more	by non- white	Number reporting	monthly rent (dollars)	Number reporting	value (dollars)
E V-16	9 10 112 13 14 15 16 17 18	65 124 57 622 626 167 30 34	34 21 24 11 13 11 20	6 11 1033 50 49 4 29 14	1		65 453 1255 626 16 28 34	2 1 1	2 1 1	6547 12571 625 1571 304	6 45 1256 625 501 50 30 34	8		6 8 102 50 49 5 49 29 14	1 4 4.001 2 9.796 9.796 0.607 5.6481 1 6.003 4.500 8 5.006 7.71	18 1 7 2 1 1	25.305 12.265 14.227
	19012234 2222222222222222222222222222222222	605355 3142228 8	11 24 10 15 7 2	5 8 5 5 5 5 5 7 8 5 8 5 8 5 8 5 8 5 8 5	1	1	505 352 144 221 76	1		6305355 335544 2228 85	630 332 142 121 75	1.4		51 84 25 36 38 18 19 83	7 0.98 8 4.00 1 3 0.87 1 0 9.84 7 5.11 7 9.00 6 2.55 4 9.10 5 7.79	5 23 8 5 15	15600 18891 16337 22333 19600
	30 31 32 33 34 35 36 37	1 2 3 7 6 4 5 3 5 6 4 5 4 5 4 2 5	1 15 2 1 32 19	121 61 59 43 34 22 6	1		113 75 66 43 34 61 54 25			122 76 68 45 35 64 54 25	119 76 455 365 654 85 85	1		117 59 58 43 34 61 20 6	7 0.77 7 5.81 8 5.74 7 0.39 8 0.52 6 6.93 8 1.80 1 1 4.00	1 31 18	20,774 20,833
E V ~ 17	234 560 11234 1234	75 180 173 109 140 187 152 360 33	18 165 8 47 36 318 325	57 160 168 99 131 179 1155 28	4 1 1	15	74 176 171 133 183 152 39 29	3 1 18 2 1 2	1 1 2 1	75 176 173 107 135 186 151 360 40 33	171 104 131 183 150 34 39	111171		54 156 162 93 126 170 112 42 5	9896 9145 8294 9661 7607 8047 6350 83.75 183.00	129 4 7 1 28 28 37 20	26.875 20.055 21.750 21.214 16.546 20.7856 21.9556 21.9255 21.9255
	15 17 18 19 20 21 22	13 178 214 105 26 144 73	25 10 6 11 29 20 20 7	8 171 201 71 123 61	2	1 3 1 5	29 13 173 210 100 25 129 63	3	3	177 212 1006 143 68	13 173 211 97 23 130	1		5 164 192 68 112 55	216.66 99.16 78.55 110.30 113.75 64.24 69.76	9 1 6 4 18	32,400 19,416 19,125 23,111 12,454
	25 26 27	1 9 8	4	5			78			9 8	8			4	34.75 59.25		10,566
	28 29 30 31	10 5 4 50	5 2 2	3 2 5 0	1.1	1	10 5 4 50			9 5 4 50	1 4			2 4 9	134.55	1 3 1	15.666


For renter - occupied dwelling units and vacant nonseasonal not dilapidated units for rent. For owner - occupied dwelling units and vacant nonseasonal not dilapidated units for sale only.



LEGEND 25 BLOCK NUMBERS 25 TRACT NUMBERS 22 TRACT BOUNDARIES 22 U.S. DEPARTMENT OF COMMERCE, BUREAU OF THE CENSUS

1950 UNITED STATES CENSUS OF HOUSING

U.S. DEPARTMENT OF COMMERCE · BUREAU OF THE CENSUS



EVANSVILLE, IND. BLOCK STATISTICS

U. S. CENSUS OF HOUSING: 1950

Volume

.

- I General Characteristics
- II Nonfarm Housing Characteristics
- III Farm Housing Characteristics
 - 1V Residential Financing
 - V Block Statistics
 - Housing statistics for census tracts are to be included in the Population reports on census tracts.

U. S. CENSUS OF POPULATION: 1950

Volume

[]

- I Number of Inhabitants
- II Characteristics of the Population
 - Succeeding volumes will cover the following subjects: Census Tracts, Nativity and Parentage, Nonwhite Population by Race, Persons of Spanish Surname, Institutional Population, Differential Fertility, Labor Force Characteristics, Occupation, Industry, Income, Internal Migration, Education, Characteristics of Families and Households.

UNITED STATES CENSUS of HOUSING : 1950

U.S. DEPARTMENT OF COMMERCE CHARLES SAWYER, Secretary BUREAU OF THE CENSUS ROY V. PEEL, Director



BLOCK STATISTICS

EVANSVILLE INDIANA

Prepared under the supervision of

Howard G. Brunsman, Chief

Population and Housing Division

1950 HOUSING CENSUS REPORT VOLUME V, PART 62

UNITED STATES GOVERNMENT PRINTING OFFICE 1951

BLOCKS



BUREAU OF THE CENSUS

ROY V. PEEL, Director

A. Ross Eckler, Deputy Director Howard C. GRIEVES, Assistant Director Conrad TAEUBER, Assistant Director Morris H. Hansen, Assistant Director for Statistical Standards Robert Y. Phillips, Assistant Director for Operations Calvert L. Dedrick, Coordinator, International Statistics FRANK R. Wilson, Information Assistant to the Director

Population and Housing Division-

HOWARD G. BRUNSMAN, Chief WAYNE F. DAUGHERTY, Assistant Chief for Housing ROBERT B. VOIGHT, Assistant Chief for Operations HENRY S. SHRYOCK, Jr., Assistant Chief for Population EDWIN D. GOLDFIELD, Program Coordinator

Quality and Equipment Statistics—Robert C. Hamer, Chief Inventory Statistics—Carl A. S. Coan, Chief Developmental Programs—J. Hugh Rose, Chief Residential Financing—Junia H. Honnold, Chief Territories and Possessions—Joel Williams, Chief Statistical Sampling—Joseph Steinberg, Chief Statistical Procedure—Morton A. Meyer, Chief Processing Operations—Milton D. Lieberman, Chief

Administrative Service Division—WALTER L. KEHRES, Chief Agriculture Division—RAY HURLEY, Chief Budget Officer—CHARLES H. ALEXANDER Business Division—HARVEY KAILIN, Acting Chief Field Division—Lowell T. GALT, Chief Foreign Trade Division—J. EDWARD ELY, Chief Geography Division—CLARENCE E. BATSCHELET, Chief Governments Division—CLARENCE E. BATSCHELET, Chief Industry Division—ALLEN D. MANVEL, Chief Machine Tabulacion Division—C. F. VAN AKEN, Chief Personnel Division—HELEN D. ALMON, Chief

SUGGESTED IDENTIFICATION

U. S. Bureau of the Census. U. S. Census of Housing: 1950. Vol. V, Block Statistics, Part 62. U. S. Government Printing Office, Washington, D. C., 1951.

For sale by the Superintendent of Documents, U. S. Government Printing Office, Washington 25, D. C., or any of the Field Offices of the Department of Commerce - Price 20 cents

IV

PREFACE

This report presents statistics on characteristics of dwelling units by blocks for the city. The tabulations are based on data from the 1950 Census of Housing, taken as of April 1, 1950. Authorization for the 1950 Census of Housing as part of the Seventeenth Decennial Census was provided by the Housing Act of 1949, approved July 15, 1949.

The major portion of the information compiled from the 1950 Census of Housing appears in Volume I, General Characteristics; Volume II, Nonfarm Housing Characteristics; Volume III, Farm Housing Characteristics; Volume IV, Residential Financing; and Volume V, Block Statistics. Volume V consists of separate reports, issued as bulletins for each of the 200 cities which in 1940 or in a subsequent census had a population of 50,000 or more. These reports will not be bound into a single publication.

The subjects covered in both the 1950 and 1940 reports on characteristics of dwelling units by blocks are substantially similar.

This report was prepared under the direction of Howard G. Brunsman, Chief, Population and Housing Division, and Wayne F. Daugherty, Assistant Chief for Housing. Robert C. Hamer, Chief, Quality and Equipment Statistics Section, was in charge of coordinating the content and the format of the report with assistance from Carl A. S. Coan, Chief, Inventory Statistics Section; Floyd D. McNaughton, Chief, Equipment and Facilities Unit; Beulah Washabaugh, Chief, Tenure and Vacancy Unit; and Walter A. Hines. The compilation of the statistics was under the supervision of Robert B. Voight, Assistant Chief for Operations.

The collection of the information on which these statistics are based was under the supervision of Lowell T. Galt, Chief, Field Division. The geographic work, including the assignment of all block numbers and the preparation of maps, was under the supervision of Clarence E. Batschelet, Chief, Geography Division. The data were tabulated under the supervision of C. F. Van Aken, Chief, Machine Tabulation Division.

v

November 1951.

EVANSVILLE, IND.

CONTENTS

INTRODUCTION

General Related reports Use of data Comparability with 1940 Housing Census data Definitions and explanations Dwelling unit	1 1 1 1	Sinitions and explanations—Continued Persons per room Color of occupants Contract monthly rent Value of one-dwelling-unit structures	2 2 2
Occupancy and tenure	2 2	Number reporting Block identification	
Table 1.—Characteristics of housing for the city: 1950	TABLES	n og det som en den stær som en s Fra som en so Fra som en so	Page 3
Table 2.—Characteristics of housing by wards; 1950 Table 3.—Characteristics of housing for block areas, by blocks			

Map of city, by blocks, appears following last page of tables.

VI

BLOCK STATISTICS

GENERAL

Volume V of the Reports on Housing consists of a separate report for each of the 209 cities which in 1940 or in a subsequent census prior to 1950, had a population of 50,000 or more. Each report presents for the city, by blocks, tabulations for a limited number of subjects obtained in the Census of Housing. The subjects in these reports are similar to those in the block statistics supplements to Volume I of the reports of the 1940 Census of Housing. The subjects in this report present the number of dwelling units classified by occupancy and tenure, condition and plumbing facilities, persons per room, color of occupants, average contract monthly rent of renter-occupied and selected vacant units, and the average value of one-dwelling-unit owner-occupied and selected vacant structures. In table 1, the statistics for these subjects are summarized for the city. Table 2 of the standard series is omlitted, as this city was not reported by wards or tracts. In table 3, the data are presented by blocks within block areas. Maps identifying the location of each block and the block area boundaries are a part of this report.

Related reports.—Related statistics for this city are contained in the Reports on Housing, Volume I, General Characteristics; and in the Reports on Population, Volume I, Number of Inhabitants, and Volume II, Characteristics of the Population.

The Reports on Housing for each State in Volume I present data on the characteristics of dwelling units for the State by residence (urban, rural nonfarm, and rural farm), for standard metropolitan areas, urbanized areas, counties, for urban places, places of 1,000 to 2,500 inhabitants, and rural-nonfarm and rural-farm dwelling units for each county. Each report includes the following subjects: occupancy, tenure, race of occupants, type of structure, year built, condition and plumbing facilities, water supply, tollet and bathing facilities, number of rooms, number of persons, persons per room, electric lighting, heating equipment, heating and cooking fuels, refrigeration equipment, kitchen sink, radio, television, and, for nonfarm units, the contract monthly rent, gross monthly rent, and value of one-dwelling-unit structures.

Volume I of the Reports on Population shows the 1950 population of each county and of each minor civil division within the county. It also contains figures for each incorporated place, for each unincorporated place with 1,000 or more inhabitants, and for incorporated places of 5,000 or more by wards. A special series of tables presents data for each urbanized area giving the incorporated places and portions of minor civil divisions within it.

Volume II of the 1950 Population Reports contains statistics on the general characteristics of the population. Chapter A of this volume repeats the figures on number of inhabitants as shown in Volume I; Chapter B presents demographic, economic, and social characteristics of the population; and Chapter C gives more detailed cross-classifications for States and large citles and standard metropolitan areas.

Use of data.—The tabulation of housing characteristics for areas as small as city blocks provides descriptive material of considerable value for technical studies of housing in the city. The statistics will be useful in compiling totals for special types of areas that may be defined to meet the requirements of individual investigators. Users of the data should bear in mind that in practically all cases the data for a given block represent the work of only one enumerator. Consequently, housing characteristics for blocks are subject to a wider margin of error than is to be expected in the figures for tracts or wards which represent returns made by a number of enumerators. Misinterpretation of instructions by one enumerator may cause a significant bias in the statistics for a block even though it may have a negligible effect upon the figures for larger areas. For example, the enumeration of "condition" depended to a considerable extent upon the judgment of the individual enumerator. Also, failure to indicate the correct block number for a significant number of dwelling units may introduce errors into the block data.

Comparability with 1940 Housing Census data.—In the 1940 Census of Housing, reports entitled "Block Statistics" were issued as supplements to the first series of Housing bulletins. These supplements consisted of separate reports for each of the 191 cities which had 50,000 inhabitants or more in 1930.

In the 1950 reports, the block numbers used are different, in most cases, from those used in the 1940 reports. Therefore, to compare 1940 and 1950 data for a given block, it is necessary to locate the block on the maps to obtain the corresponding **1940** and 1950 block numbers.

The subjects in both the 1940 and 1950 reports are substantially similar. However, data on number of structures, year built, and mortgage status have been omitted from the 1950 report. Furthermore, in the 1940 reports average contract or estimated monthly rent was reported for all dwelling units while in 1950 average contract monthly rent is reported for some, and average value for other, dwelling units.

DEFINITIONS AND EXPLANATIONS

More detailed and complete definitions are presented in Volume I of the Housing Reports.

Dwelling unit.—In general, a dwelling unit is a group of rooms or a single room, occupied or intended for occupancy as separate living quarters, by a family or other group of persons living together or by a person living alone.

A group of rooms, occupied or intended for occupancy as separate living quarters, is a dwelling unit if it has separate cooking equipment or a separate entrance. A single room, occupied or intended for occupancy as separate living quarters, is a dwelling unit if it has separate cooking equipment or if it constitutes the only living quarters in the structure. Also, each apartment in a regular apartment house is a dwelling unit even though it may not have separate cooking equipment. Excluded from the dwelling unit count are large rooming houses, institutions, dormitories, and transient hotels and tourist courts.

In the 1940 Census, a dwelling unit was defined as the living quarters occupied or intended for occupancy by one household. A household consisted of a family or other group of persons living together with common housekeeping arrangements, or a person living entirely alone. However, the enumerator was not explicitly

instructed to define rooms as dwelling units on the basis of cooking equipment or separate entrance.

The number of dwelling units in the 1950 Census may be regarded as comparable with the number of dwelling units in the 1940 Census. Some living quarters may have been classified as separate dwelling units in the one census and not in the other. Further, in the 1950 Census, living quarters with five or more lodgers were not tabulated as dwelling units; generally, such quarters were included in the 1940 dwelling unit count. However, the net effect of these changes is probably small.

Occupancy and tenure.—Dwelling units are classified by occupancy and tenure into four groups; owner-occupied; renteroccupied; vacant nonseasonal not dilapidated, for rent or sale; and other vacant and nonresident. A dwelling unit is classified as owner-occupied if it was owned wholly or in part by the head of the household or by some related member of his family living in the dwelling unit. All other occupied units are classified as renter-occupied whether or not cash rent was actually paid for living quarters. Rent-free units and living accommodations received in payment for services performed are thus included with the renter-occupied units.

A dwelling unit is considered vacant if no persons are living in it at the time of enumeration. New units not yet occupied were enumerated as vacant dwelling units if construction had proceeded to the extent that all the exterior windows and doors were installed and final usable floors were in place. The classification "Vacant nonseasonal not dilapidated, for rent or sale" is descriptive of the vacant dwelling units reported in this classification. "Other vacant and nonresident" units include all dilapidated and sensonal vacant units as well as the not dilapidated units which were not for rent or sale.

Because of changes in enumeration procedures, the counts of total vacant units in 1940 and 1950 are not strictly comparable. In 1940, vacant units were enumerated if they were habitable; units uninhabitable and beyond repair were excluded from the enumeration. In 1950, units were included regardless of condition if they were intended for occupancy as living quarters. Therefore, no comparison should be made between the data on "vacant nonseasonal not dilapidated, for rent or sale" units from the 1950 Census and data in the 1940 Census reports.

In both censuses, dwelling units occupied entirely by nonresidents were included with vacant units not for rent or sale. Trailers, tents, houseboats, and railroad cars which were vacant were excluded from the dwelling unit inventory in both 1950 and 1940.

Condition and plumbing facilities.—Data on condition of a dwelling unit are shown in combination with data for selected plumbing facilities and are, therefore, limited to units for which both condition and plumbing facilities are reported. Plumbing facilities include water supply, toilet facilities, and bathing facilities.

The category "with private bath" includes those dwelling units reported with both a flush toilet and a bathtub or shower inside the structure for the exclusive use of the occupants of the unit. The category "no private bath" includes those dwelling units not "having private flush toilet or not having private bathing facilities. The "no running water" category includes units with only piped running water outside the structure or with only other sources such as a hand pump.

A dwelling unit is "dilapidated" when it is run-down or neglected, or is of inadequate original construction, so that it does not provide adequate shelter or protection against the elements or it endangers the safety of the occupants.

Persons per room.—The number of persons per room has been computed for each occupied dwelling unit by dividing the number of persons in the dwelling unit by the number of rooms in the dwelling unit. All persons enumerated in the Population Census as members of the household (including lodgers, servants, and other nonrelated persons) are counted in determining the number of persons that occupy the dwelling unit. The number of room in the dwelling unit includes all rooms available for living quaters throughout the year. Not counted as rooms are bathrooms closets, pantries, halls, screened porches, and unfinished rooms in the basement and attic.

Color of occupants.—Occupied dwelling units are classified by color of head of household according to the definition used in the 1950 Census of Population. The group designated as "nonwhite" consists of Negroes, Indians, Japanese, Chinese, and other nonwhite races. Persons who are not definitely Indian at of other nonwhite race are classified as white.

Contract monthly rent.—Contract monthly rent is the rent, at the time of enumeration, contracted for by the renter regardless of whether it includes furniture, heating fuel, electricity, cooking fuel, water, or personal services.

Monthly rent for vacant dwelling units is the amount asked for the dwelling unit at the time of enumeration. The average monthly rent relates to renter-occupied dwelling units and vacant nonseasonal not dilapidated units for rent. Dwelling units which are occupied "rent-free" are not included with the units reporting rent.

Value of one-dwelling-unit structures.—Average value is shown for owner-occupied dwelling units and vacant nonseasonal not dilapidated units which are for sale only. Value is shown only if the unit is in a one-dwelling-unit structure without business and if it is the only dwelling unit included in the property. The value represents the amount for which the owner estimates that the property, including such land as belongs with it, would sell under ordinary conditions and not at a forced sale. For vacant units, value is the sale price asked by the owner.

Number reporting.—Occupancy and tenure are reported for All dwelling units, and color of occupants is reported for all occupied units. The corresponding distributions for these subjects in table 1 are based on all dwelling units and on occupied units, respectively. For all other subjects, the distributions are based on the units for which the specific characteristics are reported, that is, the "Number reporting."

The number of dwelling units for which the enumerator obtained no report on a particular item is shown for the city totals only; however, the number "not reported" can easily be derived for each area in tables 2 and 3 by subtracting the number reporting from the total number of dwelling units (or total occupied).

Block identification.—A. map or series of maps is included in this report showing block numbers for each block, letter designations for block areas, and the names of principal streets.

Blocks are identified by serial numbers, a separate series of numbers being used for each block area. Thus, the location of each block for which data are presented in table 3 may be determined by referring to the identification of the block area and block shown on the map. Similarly, data for a specific block may be located in the table by reference to the map for the identification numbers of the block area and block.

A block area is an arbitrary subdivision established to facilitate numbering blocks in groups of less than 1,000. In some cities this division was not necessary and the blocks are numbered within the city as a whole.

If no dwelling units are reported for a block, the block number is not listed in table 3, although it is shown on the map. Dwelling units for which the block number was not reported are indicated in the table by the symbol "NR." Detailed data are not shown for such dwelling units, nor for blocks containing fewer than three dwelling units. Average monthly rent is not shown when the monthly rent was reported for fewer than three dwelling units. Average value is not shown when the value of one dwelling-unit properties was reported for fewer than three dwelling units. All dwelling units are included, however, in the statistics for the city.

EVANSVILLE, IND.

Table 1.—CHARACTERISTICS OF HOUSING FOR THE CITY: 1950

Subject	Number	Percent	Subject	Number	Percent
OCCUPANCY AND TENURE			PERSONS PER ROOM		
All dwelling units	40,819	100.0	Occupied dwelling units.	39,403	
Owner occupied. Renter occupied Vacant nonseksonal not dilapidated, for rent or sale	21,549 17,854 680 736	52.8 43.7 1.7 1.8	Number reporting 1.60 or less 1.61 or more Not reported	39,017 36,729	100.0 94.1 5.9
CONDITION AND PLUMBING FACILITIES	-	÷	CONTRACT MONTHLY RENT		
All dwelling units	and the second data was not as a s	•••	Renter-occupied, and vacant nonseasonal not dilap-		
Number reporting With private bath, not dilapidated	39,941 28,150	100.0 70.5	idated units, for rentNumber reporting	17,333	•••
No private bath, with running water, not dilapidated No running water or dilapidated Condition or plumbing facilities not reported	7,425 4,366 878	18.6 10.9	Total contract monthly rentdollars Average monthly rentdollars	636, 383 36, 72	•••
No private bath or dilapidated	11,791	29.5	VALUE OF ONE-DWELLING-UNIT STRUCTURES	•	
COLOR OF OCCUPANTS			Owner-occupied, ¹ and vacant nonseasonal not dilap-		
Occupied dwelling units	39,403	100.0	idated units, for sale only—Number reporting	17,689	•••
WhiteNonwhite		94,1 5,9	Total value or sale pricedollarsdol	127,236,400 7,193	• • • •

¹Restricted to 1-dwelling-unit properties.

(Table 2 of the standard series is omitted, as this city was not reported by wards or tracts)

Table 3.--CHARACTERISTICS OF HOUSING FOR BLOCK AREAS, BY BLOCKS: 1950

[Detailed statistics not shown for blocks containing fewer than 3 dwelling units, nor for dwelling units not allocated by blocks (designated by NR)]

		A	ll dwelling ar	units by o d tenure	cupancy	,	by co	velling u ndition s ing facil	und	Occ	cupied dwe	lling un	its		et monthly rent ¹	Value [*] of o unit s	ne-dwelling- ructures
Block area	Block	Total	Owner occupied	Renter occupied	Vacant non- seasonal not dilap., for rent or sale	Other vacant and non- resident	Number	No private bath or dilap.	No running water or dilap.	Total	Persons roor Number reporting		Occupied by non- white	Number reporting	Average monthly rent (dollars)	Number reporting	Avcrage value (dollars)
A	1 2 3 4 5 6 7	8 18 16 14 17 19 16	4 10 11 6 11 9 15	3 8 5 7 6 9 1	1	1	7 17 16 14 17 19 16	7 8 12 13 11 10 10	NAHAGU	7 18 16 13 17 18 16	7 17 16 13 17 18 16	1114552	2 6 2 1 10	3847691	1 1.3 3 2 0.3 7 2 8.2 5 1 6.2 8 2 5.5 0 1 9.5 5	3 9 10 4 10 9 14	2 2 6 6 3 4 3 3 2 8 9 0 1 7 5 0 3 4 0 0 3 1 5 0
	8 9 10 112 13 14 15 16 17	14 6 12 24 20 19 29 13 340	11 5 11 8 15 4 6 11 6 18	3 1 16 4 13 17 227		1 1 95	1 62 40 2 99 7 1 2 2 0 2 99 7 1 2 1 2 1 2 1 3 4	64 94 169 116 116 334	нн пна 18 18	146249 1249 1129 1129 245	14 6 12 19 12 18 28 13 24	22122 122 111 4 41	8	3 11 16 77 16 226	2 3.3 3 2 9.1 8 2 6.2 5 1 8.4 2 2 7.5 7 2 1.1 8 8.7 9 8 8.1 9	115 165 182 98 17	3.027 2.700 3.130 2.433 2.460 3.888 2.788
	1890 2122 223 223 225 31	360 3285 285 285 3285 3285 3285 3285 3285 3	14 13 11 10 12 14 12 3 6	22 15 13 16 11 18 13 13	1 2 2 1 1	1	360 285 260 111 389	2 91112 1112 1986	4582744273 1	30000000000000000000000000000000000000	36 29 263 25 30 11 30 8 19	5425125712		2167 117 114 1150 115 11 115 11	19.80 28.81 28.41 28.41 28.64 38.13 55.10 20.29 12.40 30.84	12 110 107 108 121 2	3.616 4.109 4.550 3.900 4.670 3.212 3.908
	33459345 3334593445 44567	16 18 64 10 29 20 33 26	14 15 6 20 4 18 21 15	2 2 6 4 9 5 2 10 10	1	1 1 2	1074 1176 1099 2036 2036	3 4 1 6 12 4 13 7 15	1 1 2	6743099015 128 122 232	16 17 64 10 29 20 31 25	132111223		22 64 32 95 20 10	47.01 30.00 23.44 34.60 24.50 21.50	11 11 11 10 10 10 10 10 10	7,500 3,476 4,711 5,333 4,331 4,331 4,380 3,283
	489 50 511 522 534 556 57	28 37 27 46 23 27 46 21 32 32 32 32 32 32 32 32 32 32 32 32 32	20 21 27 17 11 29 20 17	7 14 15 6 12 10 10 7 18 6	11111	1	867 3867 3868 382 368 388 388 388 388 388 388 388 388 388	5 10 20 6 9 6 8 13 9	5 1 2	7567511687 277227227 277227 27567511687	274 363 2251 263 221 268 383 283 283 283	2 5 2 1 2 3		7 14 14 6 11 9 10 7 18 5	37.57 29.20 27.016 33.27 35.00 39.20 25.94 26.94 32.40	200 208 11890655 125	5365 4665 3657 36730 47755 3959 41103 4183 483
	58 50 61 63 65 65 65 65 65 9	53 200 310 320 16 215 26	32 12 17 20 17 29 8 12 10	19 8 14 10 11 8 9 4 10	1 2 1	1	53 200 300 320 320 320 121 25 26	6 5 4 15 8 6 10 12 7 6	11315113	500 100 300 114 8 146	51 200 10 31 300 16 21 21 24 26	11131122		18 7 14 10 11 8 9 5 10	35.61 30.85 32.10 27.90 14.50 26.22 32.60 31.70	31105576994	B 2 2 5 5 4 5 5 5 4 5 5 6 6 6 5 1 0 0 5 0 8 6 4 1 7 7 4 3 8 6 0 0
	70 72 75 78 79 80 81 82	24 13 23 12 28 23 33	16 12 16 23	8 13 12 11 10	2	1	24 13 23 12 28 33	6 13 19 8 5 5	13 18 1	24 13 22 27 31	24 13 20 12 27 33	1 1 5 2 2	- -	8 13 9 12 12 12	4 8.7 5 1 0.9 2 2 4.0 0 3 0.4 1 3 7.3 3 3 5.2 0	12 2 8 14	8.708 5.912 5.892
	83 84	25 34 30	15 9 19	10 25 10	1		25 31 30	9 13 12	1	25 34 29	25 33 29	1 3 1		8 25 10	33.75 24.24 31.00	13 8 14	4,984 4,925 4,428
	85 86 87 88 90 91 92 92 93 94	28 76 23 28 18 12 28 12 28 28 28 28 30	16 52 13 15 10 4 13 9 4	122 10 8 10 17 13 26	1 1 2	3	28 74 123 23 123 145 24 30	8 11 5 11 6 3 8 4 13	4 3 5 3 2 3	2845236402 712236402 11323 3023	28 74 15 22 23 16 14 30 22 30	3 1 1 1 1 3 1 4		12 18 11 10 8 9 16 12 25	32.75 35.05 25.10 26.25 49.25 28.33 33.43 28.43 28.43 28.43 35.24	12 4 40 13 7 20 8 2	4.083 5.220 4.000 3.580 4.338 4.357 4.120 10.937
	95 96 97 98 1001 102 103 104 105	14 13 28 24 10 19 34 16	9 13 12 7 5 7 14 17 10	5 12 14 14 17 5 12 19 6	1	1	14 13 28 24 10 19 34 33 16	5 12 4 12 6 12 12 4 12 6 12 4	3 2 4 1 4	14 13 26 24 10 33 33 16	1434 134 264 19 333 16	2 5 1 3 1 1		5 5 12 15 15 15 11 19 16 6	39.40 31.25 30.66 40.17 34.80 34.09 39.63 21.62 28.00	5 5 4 5 4 1 3 10	6.600 3.187 6.000 5.000 5.000 5.875 3.615 6.920

.

For renter - occupied dwelling units and vacant nonseasonal not dilapidated units for rent. For owner - occupied dwelling units and vacant nonseasonal not dilapidated units for sale only.

EVANSVILLE, IND.

,

Table 3.---CHARACTERISTICS OF HOUSING FOR BLOCK AREAS, BY BLOCKS: 1950---Con.

		A	ll dwelling an	units by or id tenure	cupancy		by co	velling u ndition a ing facili	ındi	Occ	upied dwel	ling un	its		et monthly rent ¹		ne-dwelling- ructures
Block area	Block				Vacant	Other	1-4-40	No	No		Persons roon				Average		A
area		Total	Owner occupied	Renter occupied	seasonal not dilap., for rent or sale	vacant and non- resident	Number reporting	private	running water or dilap,	Total	Number reporting	1.51 or more	Occupied by non- white	Number reporting	monthly rent (dollars)	Number reporting	Average value (dollars)
A	106 107 108	40 12 4	24 9 2	15 3 3	1		40 12 4	6 1		39 12 4	39 12 4	4		16 3	47.68 63.00	17 6 2	6,852 5,833
	109 110 111 112 113 114	4 17 34 53 33 32	14 20 17 18 20	2 3 14 33 2 14 12	3	1	4 17 34 53 31 32	1 12 29 2 11	17 2	17 30 32 32	4 17 34 50 31 32	12213		3 12 34 12 12 11	26.00 19.75 26.82 26.50	14 19 12 1	5,292 4,184 4,208 5,166 4,815
	115 116 117	12	8 18	4	1	1	11 30	4 1 10	15	12 28	12 28	1 2		11 3	30.54 26.00 29.81	13 7 12 3	6,714 3,650
	117 119 120 122 123 124 125 128 129	7 88 9 35 33 12 17 32	4 7 28 14 20 1 9 12	3 1 7 21 12 11 8 20		1	8 28 35 31 11 15 27	6 8 28 9 14 11 6 10	5 8 8 8 7 8 2 1 3	7 8 28 35 32 12 17 32	7 8 28 9 35 30 12 16 31	24 125 6 14 1		6 21 10 8 18	1 8.66 1 7.33 2 0.80 3 7.91 2 7.20 3 1.37 2 6.66	6 2 9 13 1 4 5	100 233 6.055 5.561 4.000 4.760
	130 131 132 133 134 135 136 137 138 139	34 322 190 14 17 208 27 9	17 222 12 90 100 14 11 18 8	17 10 7 14 7 6 7 9		-	32 32 19 147 28 147 28 29	10 9 5 4 3 2 2		329 104 117 287 9	329 199 1147 126 29 29	12		17 97 1 4 6 5 9	30.00 28.00 45.28 34.00 54.66 59.66 44.20 48.55	14 18 8 7 10 11 18 5	4,964 6,427 6,062 6,665 8,071 10,350 9,163 6,944 7,300
	140 141 142 143 144	34 38 28 34 1	17 16 8 9	17 21 19 25		1	27 33 25 21	10 18 16 13	3 6 7 7	34 37 27 34	32 35 24 34 34	2 2 2 1		14 19 19 23	27.57 23.31 21.26 24.82	11 8 6 8	3,154 3,587 5,500 4,150
. • .	155 157 158 159	24 2 15 23	20 10 18	4 5 5			23 15 23	2		24 15 23 28	24 15 23 28	2		4	29.00 57.60 48.60 34.00	19 10 15 15	7,889 8,000 10,120 5,786
· · ·	160 161 171 172 174 175 176 177 178 179 180	28 132 43 173 25 14 26 14	17 12 10 26 13 14 19 10 23 10	11 12 17 39 44 13 1	2	1	28 13 12 40 17 21 24 14 26 14	3 1 3 4	. 1 1	2 3 2 3 2 3 4 1 2 3 3 4 4 6 1 1 2 3 4 4 6 1 1	2 1122 1122 122 2 1 2 2 1 2 2 1 2 2 1 2 2 1 2 2 1 2 2 1 2 2 2 1 122 2 2 2 1 122 2 2 2 1 122 2 2 2 1 122 2 1 122 1 2 2 1 1 2 2 1 1 1 2 2 1 1 2 2 1 1 2 2 1 1 2 2 1 1 2 2 1 1 2 2 1 1 2 2 1 1 2 2 1 1 2 2 1 1 2 2 1 1 2 2 1 1 2 2 1 1 2 2 1 1 2 2 1 1 2 2 1 1 2 2 1 1 2 2 1 2 2 1 1 2 1 1 2 1 1 2 1 2 1 1 1 2 1 2 1 2 1 2 1 2 1 2 1 2 1 2 1 2 1 2 1 2 1 2 1 2 1 2 1 2 1 2 1 2 1 2 1 2 2 1 2 1 2 2 1 2 1 2 2 1 2 2 1 2 2 2 2 2 2 2 2 2 1 2 2 2 1 2 2 2 2 2 1 2		-	11 12 15 27 4 4 4 2 1	5 0.0 0 5 6.4 2 6 6.5 0 6 0.0 0	13 8 7 18 7 10 17 7 3 23 13	7,687 9,718 7,688 4,7900 10,618 7,900 10,517 8,785 7,833 7,795 6,453
	1812 1883 1884 1887 1889 1890 1992	2 16 18 34 42 47 30 12 13 2	1 15 28 237 12 13	15 3 6 18 17 17 10	2	1111	14 18 31 45 30 11 13	13 4 9 29 27 18 9 1	10 2 13 13 15 8	16 18 34 41 42 89 11 13	1684 184 44 291 13	2 2 4 4 4 4 4 4 4		13 67 177 17 8	2 6.0 0 3 1.6 6 2 9.2 3 2 0.0 0 2 6.7 6 2 7.0 0	15 26 19 20 12 13	3,773 3,765 8,673 3,320 4,025 5,461
	193 194 195 196 197 198 199 201 202	10 23 6 23 32 13 14	7 12 6 13 5 23 8 8 5	3 6 10 1 9 3 6 7	1	1	10 18 63 32 13 13 13	2 5 3 2 3 2 3 3 8 1	1	10 18 23 5 32 11 14 12	10 18 6 23 6 32 11 14 11	1 2 1 1 1 1		3 6 10 1 9 3 6 7	36.66 21.33 31.40 38.00 46.66 88.50 41.14	5 9 5 11 4 18 5 4 4	6,700 4,611 5,210 5,218 4,750 5,288 6,300 6,625 3,625
	203 204 205 206 207 208 207 208 210 211 212	6	25 14 19 9 12 8 9 5	17 3 11 4 8 2 1 7 5	1	1	42 17 31 13 13 11 12 5 81	18 10 6 3 6 1 7 1 6		42 17 30 13 20 10 10 12 6 21	42 17 30 130 10 102 102 21	2	3	15 2 12 7 2 6 4 5	4 0.9 3 3 0.8 3 4 4.7 1 4 0.0 0 4 5.0 0 4 7.6 0	6 8 5	5.055 3.235 4.018 3.277 6.333 6.466 8.125 6.100 7.392
	213 214 215 216 217 218 219	20 20 17 25 13 24	13 9 16 9 11	7 9 1 14 6 14	2	2	19 19 17 24 10 22	14 9 14	1 9 8	20 18 17 9 25 11 24	11			6 8 1 1 3 3 1 3	11.66	14 8 6 3	7.227 5.400 9.035 4.125 2.550 4.066 2.942

For renter - occupied dwelling units and vacant nonseasonal not dilapidated units for rent. For owner - occupied dwelling units and vacant nonseasonal not dilapidated units, for sale only.

Table 3.-CHARACTERISTICS OF HOUSING FOR BLOCK AREAS, BY BLOCKS: 1950-Con.

		A		units by od d tenurs	cupancy		by co	velling un ndition a ing facili	nd	Occ	upied dwel	lling uni	ts		et monthly rent ¹		ne-dwelling tructures
Block area	Block	Total	Owner occupied	Renter occupied	Vacant non- seasonal not dilap., for rent or sale	Other vacant and non- resident	Number reporting	No private bath or dilap.	No running water or dilap.	Total	Persons room Number reporting		Occupied by non- white	Number reporting	Average monthly rent (dollars)	Number reporting	Average value (dollars)
A	201 222234 222234 222234 222234 222234 2567 289 20 20 20 20 20 20 20 20 20 20 20 20 20	400 107 1277 225 143 6	23 19 14 14 26 23 20 4 8 18 6	16 122 14 1165		1 1	388 1766 227 122 221 123 5	18 13 7 8 1 2 4 10 8 2	7276123 57 1	3066 1277 2215 12 12 6	30066761 2261543 12 12 6	2 1 1 1		16 12 21 14 14 14 16 4	41.87 32.72 34.75 2816 31.75	16 113 113 25 17 46 16 5	5,739 5,739 5,7555 5,7555 5,7555 5,7555 5,7555 5,7555 5,75555 5,75555 5,75555 5,755555 5,755555555
B	1 2 3 4 5 6 7 8 9 10	1 8 12 13 9 24 20 10	8 12 12 5 4 15 18 12 8	3 1 8 2 4 3	1	1	8 9 12 9 6 23 20 16 10	47225	3 1 2 1	8 122 18 5 30 10	8 12 8 5 20 16 10	1211		1319242	5 0.0 0 3 7.7 7 3 2.2 5	8 12 12 14 18 18 18 18 18	7 3 4 4 5 3 4 4 5 6 8 2 5 4 5 5 5 4 5 5 5 4 5
· · · · · · · · · · · · · · · · · · ·	112 13 14 15 16 17 18 19 20	22 1 48 24 24 24 29 11	28 4 10 13 10 24 9	20 10 10 5 2 2	288	2 1 1 2	48 521 18 20 29 9	23 4 21 18 13 10	237 175 124 2	4 50 120 21 29 1	47 520 18 29 11	5 2 6 8 6 5		19 10 5 9 5	27.73 12.30 13.60 20.55 28.40	23 4 7 11 8 21 9	4.21 73 8.1 3.7 4.9
	21 235 26 290 302 333 34	35 315 255 255 327 327 27 27	28 265 155 17 19 152 17	6 5 10 10 8 13 13 12 10	1	1	3415 325 225 3277 127	14 19 1 14 10 10	6 17 36	415552 22552 22787 2127	331 255 255 327 327 27	3 9 1 5 3	2	6 59 8 2 13 10 10	5083 4900 21.66 17.87 5.62 24.23 24.60 34.33 27.30	25 25 13 14 17 91 14	6.5 8.2 3.1 5.1 9.9 5.3 4.9 5.3 4.9 5.3 4.9 5.3 4.9 5.3 4.9 5.3 4.9 5.3 4.9 5.3 4.9 5.3 4.9 5.3 4.9 5.3 5.4 5.4 5.4 5.4 5.4 5.4 5.4 5.4 5.4 5.4
•	35 37 38 39 40 41 42 43 44	6 94 16 4 23 30 276 6 16 133	4 18 12 17 20 2 3 6 9	2 74 3 6 10 204 3 10 103	1	1 1 70 21	6 93 16 20 26 274 6 16 133	37 7 8 13 274 12 30	16 2 1 8 274 4 25	6 92 15 23 30 206 16 112	6 92 15 22 30 205 16 112	19 2 1 5 39 1 4	2 5	2 7 1 3 5 10 4 3 0 4 3 0 4 3 0 9 8	2725 40.66 16.00 26.40 28.02 31.66 20.20 25.80 25.80	4 9 10 16 17 17 2 6	5,0 4,5 4,4 3,2 3,0 3,0 2,2
	46 49 50 512 55 55 57 58	65 51 35 37 27 5 11 16 23	2 3 12 23 18 1 8 10 13	4 2 16 13 9 4 3 6 9	71	1	6 5 34 37 27 4 10 15 22	6 9 1.5 9 4 1 4 5	2 1 2 1	6 5 28 36 27 5 11 16 22	6 5 28 36 27 5 11 15 22	111		2 2 1 1 3 8 4 3 5 8	2571 2938 2325 2575 2733 3180 2812	1 3 10 20 16 1 7 8 11	7,3 5,5 4,8 5,0 7,6 4,4 4,3
	60 612 63 65 65 65 67 68 69	8 28 45 53 17 41 16 39 32 40	5 16 13 15 8 22 8 25 17 24	3 10 31 37 9 19 7 14 15 14	1 1 1	1 1	7 284 44 517 416 371 39	2 6 25 32 4 18 13 8 13 8	3 20 8 1 4 2 1	8 26 44 52 17 41 15 39 32 38	8 26 44 50 16 40 14 39 32 37	13 10 1 3 1 5		3 10 31 369 17 13 13 13	5 8.00 3 6.82 3 0.36 2 6.44 2 2.29 2 6.28 2 7.00 2 2.53 2 9.76	4 14 7 11 8 16 20 12 12 15	900 50 37 7 50 9 5 7 50 9 5 3 5 5 5 5 5 5 5 5 5 5 5 5 5 5 5 5 5
	70 712 73 74 75 75 75 77 78 79	32 50 33 4 50 32 15 52 14	16 3 25 8	15 26 17 1 24 19 22 6	3 1 2 1	1 3 1	32 50 32 3 5 44 32 14 49 14	10 20 19 1 27 14 3 14 3	2 5 3 1 1 2 2	31 47 33 49 27 15 50 14	31 47 33 5 48 27 15 49 14	3 3 1 5 3 2 3		15 29 17 23 23 23 26	27,93 31,55 19,17 21,30 18,47 21,71 31,50 36,00	14 15 10 1 3 14 6 7 22 7	4.5 4.0 3.3 7.0 3.4 3.5 4.8 5.5
. •	80 81 82	23 56 47	39	17 26	1	1	23 56 47	4 15 21	1 4	21 56 46	21 56 46	3		6 17 25	3 5.1 6 3 7.4 7 3 3.2 0	14 30 15	5.4 3.6 4.2

⁴For renter - occupied dwelling units and vacant nonseasonal not dilapidated units, for rent. ²For owner - occupied dwelling units and vacant nonseasonal not dilapidated units, for sale only.

EVANSVILLE, IND.

Table 3.--CHARACTERISTICS OF HOUSING FOR BLOCK AREAS, BY BLOCKS 1950-Con.

		Al	l dwelling an	units by oo d tenure	eupancy	- -	by co	velling u ndition s ing facili	und i	Oc	cupied dwe	lling uni	its		et monthly rent ⁱ	Value [*] of o unit s	ne-dweiling- tructures
Block	Block				Vacant non-	Other		No	Na		Persons				Average		
4164		Total	Owner occupied	Renter occupied	seasonal not dilap., for rent or sale	vacant and non- resident	Number reporting	private bath or dilap.	running water or dilap.	Total	Number reporting	1.51 or more	Occupied by non- white	Number reporting	monthly rent (dollars)	Number reporting	Average value (dollars)
8	83 84 85 86 87 88 89 90 91 92	54 38 31 43 30 18 80 26 80	28 14 19 15 20 10 11 13 10 12	234 240 110 2111 130 18	1	8 1 1 1	5389 329 4293 4293 129 129	248724 1972195	2 1 3 5 1 1	55891898680 57851898680	518 529 529 529 529 529 529 529 529 529 529	2 2 2 2 2 2 2 2 2 2 2 2 2 2 2 2 2 2 2		24 24 1159 110 3 8 8	3 2 9 8 7 0 6 2 3 9 8 7 0 6 2 3 0 0 4 2 9 3 1 2 9 0 0 5 3 1 2 9 0 7 3 7 1 2 2 7 1 2	24 11 15 13 17 12 92 12 92	370055684 1432476085 55545087 4576087 4576087
	93 94 95 96 97 98 99 100 101 102	345 51 458 652 420 452 4420 4420	176 160 1165 235 235 266	178 271 327 152 19 147	2 1 1	1	34 350 448 57 428 40 473	12306390953	1 13 17 7	344 35437 64203 4203	34 31 353 60 45 42 42 42	762452 2	- - -	16899 1292 13227 118	37.00 43.07 265.70 265.41 24.79 24.04 30.18 31.16	123 23 14 11 21 17 24 13	4.825 7.1558 3.9.1958 4.1,9.58 4.1,9.58 4.1,9.58 4.1,9.58 4.1,9.58 4.1,9.05
	103 104 105 106 107 108 109 110 111 112	132 421 527 536 435 435 2336	7 17 11 18 18 16 20 21 13	650 107 140 127 18 8	. 1	1 4 1	131 410 327 308 327 30 433 235 4333	32 121 105 157 29	11 1 4 1	181 421 387 267 33 37 2 37 2 37 2 37 2 37 2 37 2 3	1311 311 32764 3283 3681 382	6 2 2 15 4		650 179 149 127 127	88,50 24,64 34,30 28,94 26,66 85,78 3,60 34,41 29,71	5 10 15 15 13 16 20 8	5.000 2.9506 4.2990 4.2990 4.2990 5.70340 5.70340 5.8700 5.87000 5.8700 5.8700 5.87000 5.87000 5.87000 5.87000 5.87000 5.87000 5.8700 5.87000000000000000000000000000000000000
	114 114 115 116 117 118 119 120 121 122	30 41 44 20 26 22 34 31 60 45	245 200 1577 297	6 16 23 10 7 17 30 18	31	1	29139 4139 11224 205	3 4 15 4 3 6 7 20 1	2 7 1 9	30 413 26 24 122 47 55 45	30 4130 430 1224 255 45	1 2 3 3 8		5618 8676198 1198	32.00 44.31 33.42 44.25 29.57 65.71 33.50 31.72 39.24 35.61	19 15 7 6 14 25 18	4,920 5,70126 5,0126 4,76512 4,00522 4,00504 4,5528 4,5528 4,5528 4,428 4,427
	1234 125 125 126 127 1289 130 131 132	29 23 30 42 34 36 7 38 28 60	15 895 255 252 274 3	1330 1107 1196 1162 1161 116	1.	2	29 22 27 43 34 334 58 59	16 10 11 8 11 14 27 7 15	4 5 6 1	28 29 42 36 36 78 28 60	28 21 28 41 36 7 37 28 60	127 22 241		1397 1786260 1102 1025	31.92 31.84 25.44 47.58 31.88 31.88 29.18 29.18 29.50 30.16	11 18 20 98 14 21 21 21	4 8 8 7 5 5 4 4 7 5 6 4 7 5 5 6 4 4 7 7 5 5 4 8 7 7 5 5 5 5 5 4 8 5 7 8 6 3 4 8 5 5 8 6 3 8 4 8 5 5 5 5 5 5 5 5 5 5 5 5 5 5 5 5 5 5 5
•	1334 135 135 136 1378 139 142 142 143	191 116 322 5 5 174 328	13 5 17 16 10 10 18 20	65 155 16 13 36 7 43 7	111		180 116 322 55 117 8	7 495386 114	2 4 1	1053227417 13227417	18 105 322 551 14 327	1116158188		65 16 11 13 8 6 4 3 6 1 6	36.33 324.50 34.50 288.00 324.50 288.00 324.40 324.40 29.00	10 5 11 5 7 8 7 14 20	3,350 5,600 5,163 5,880 4,500 6,025 4,942 4,371 5,860
	144 145 146 147 148 149 150 151 152 153	47 44 40 15 30 37 23 31 21	31 22 13 8 9 14 14 14 16 10	15 207 27 10 15 23 8 13 10	1	2	463 40 159 37 20 20 21	14 11 18 99 13 7 6	1 7 2 1 1	4 6 2 0 4 4 2 0 1 1 9 9 7 2 1 0 7 2 7 2 7 2 7 2 7 2 7 2 7 2 7 2 7 2 7 2	462 420 1198 322 320 320	1 2 3 1 1 4		4873052629	28.00 37.22 52.85 41.80 55.35 54.80 25.35 25.06 25.10 25.06 25.00	25 15 5 9 10 12 15 8	4 6 8 4 5 8 7 3 5 4 2 5 0 5 2 5 0 5 2 5 0 5 2 5 0 5 4 6 8 5 0 8 5 4 6 6 5 4 6 6 5 0 7 5 0 5 0 5 0 5 0 5 0 5 0 5 0 5 0 5 0 5 0
	154 155 156 158 159 1601 162 163 164	22 19 30 40 35 34 20 37 20	11 8 18 17 18 19 2 19 5	11 10 12 20 17 15 17 17	2 1 1 1 1	1	2 2 9 1 9 2 9 3 0 3 0 3 0 2 0 2 0 2 0	3 3 19 112 121 202	2 5 1 7	22 18 30 35 35 49 36 19	21 18 29 35 34 19 35 19	1 1 3 1 4 1 2 2		11 10 12 19 16 15 17 14	4 3.27 4 5.60 2 8.0 8 2 0.7 8 2 5.87 3 4.80 2 1.47 2 6.58 2 8.78	9 8 16 13 14 15 1 14 3	4,255 5,375 5,937 5,115 3,550 4,606 3,714 3,566
• • .	165 166 167 168 169 170 171	1 41 32 40 38 35 13	20 22 12 19 17 6	18 23 27 19 18 5	37	1	39 31 40 38 35 11	25 19 24 17 16 2	2	38 25 39 38 35 11	38 25 39 38 35 11	4 1 4 2 3		17 27 19 16 5	7 2 1.9 4 4 0.8 6 2 8.29 3 3.4 7 3 3.5 0 4 2.4 0	8 7 16 12 2	3,862 4,028 4,925 3,475

¹For renter - occupied dwelling units and vacant nonseasonal not dilapidated units, for rent. ⁴For owner - occupied dwelling units and vacant nonseasonal not dilapidated units, for sale only.

Table 3.-CHARACTERISTICS OF HOUSING FOR BLOCK AREAS, BY BLOCKS: 1950-Con.

		A	ll dwelling an	units by or id tenure	cupancy		by co	welling u ndition a ing facili	ind	Occ	upied dwe	lling uni	ts		ct monthly rent ¹		ne-dwelling- tructures
Block area	Block				Vacant non-	Other		No	No		Persons		Occupied		Average		Average
		Total	Owner occupied	Renter occupied	seasonal not dilap., for rent or sale	and non- resident	Number reporting	private bath or dilap.	water or dilap,	Total	Number reporting	1.51 or more	by non- white	Number reporting	monthly rent (dollars)	Number reporting	value (dollars)
В	172 173 175 176 177 178 179	3452 3522 322 323 324	125 80 107 173 17	9558405	31	2 1 1	2452 5522 522 522 522 524 524 524 524 52	9 12 5 9 5 1	1313	10321 5221 724	00030130 50030130 50030130	3 1 1 1 4		18 276 1130 129 24	47.33 32.96 45.00 28.90 31.07 36.80 29.45	10 20 5 9 14 9 12	9.700 4.215 4.2224 4.5511 4.5511 4.5113 4.5113
	180 181 182	31 17 22	13 7 10	18 8 10	1 1	1 1	31 16 22	16 6 8	13 3 8	31 15 20	31 14 20	.3		18 6 10	37.44 39.00 32.30	12 7 6 8	4.642 5.283 7.225
	183 184 185 186 187 188 189 190 191 192	390 309 315 155 206 41	10 15 9 19 8 14 8 11 11	275 192 127 825 27	1	1 2 3	37090555069 122069	27 8 9 10 6 4 7 7 12 31	21 1 4 17	3708 332 325 325 325 3206 33 33 33 33	370 308 295 152 206 37	4 1 1 1 2		28 17 116 79 124 25	27.82 49.53 37.85 37.85 36.70 36.70 38.66 59.70 28.66 59.72	6 9 5 10 5 6 2 5 8	5,583 6,944 4,140 3,520 4,160 4,415 5,716 5,716 8,000 3,780 3,787 3,687
	193 194 195 197 199 200 201 202 203 203	38 22 28 14 38 33 52 25 17 34	19 12 16 4 16 13 15 5 9	18 8 12 9 20 18 33 19 8 22	1 1 1 3	11 1211	371 228 14 328 14 329 256 13	19 4 13 18 28 39 14 5 17	17 12 27 3 6	3708361 223561 334847 134 134	37 20 28 13 35 1 48 31 48 27 34	2 1 6 1 6 1 5 1 3		18 719 216 319 82	37.52 415.97 29.162 25.93 25.93 25.93 33.25 33.25 3412.31 32 35 35 35 35 35 35 35 35 35 35 35 35 35	11 11 10 10 10 10 10 10 10 10 10 10 10 1	4,1 4 5 3,3 5 3,6 5 5,9 2 3,6 5 5,9 2 5,9 2 5,8 5 5 8,6 6 5 8,6 6 5 4,4 7 5
	205 206 207 208 210 211 212 213 214	25 29 30 46 30 22 22 22 22 22 22 22 21	7 13 15 6 1 9 5 13 11	16 13 18 26 24 12 14 13 10	13	2 2 1 5 4 1 4	259 304 304 222 226 226 220	9 11 21 22 18 21 12 12 12 12 12 12 12 12 12 12 12 12	3 3 11 10 21	23 26 26 41 30 11 21 21 25	23 266 26 31 295	2 1 4 1 4		153944 128 1400	4 3.00 3 8.23 2 7.78 3 5.62 2 6.8 7 3 6.7 5 3 8.7 8 3 8.9 0	7 10 5 10 3 7 3 7	5,100 4,530 4,090 3,800 4,528 4,000 7,285
	211 221 221 221 221 23 21 2 22 2 2 2 2 2	44 38 26 20 16 44 17 33	14 12 18 10 10 19 4 8 9	100704 10704 2180 2180	21122 3	1 1 1 1	44 29 38 20 164 176 33	216 18 133 27 5 17	352 36117	21 449 384 185 415 415 29	21 448 288 128 15 15 15 129	2 4 5 2 2 3 4 2 2 2 4 5 2 2 3 4 2 2 3 4 2 2 2 3 4 5 2 2 3 4 5 2 2 3 4 5 2 2 3 4 5 2 2 3 4 5 2 2 3 4 5 2 2 3 4 5 2 2 3 4 5 2 3 4 5 2 2 2 3 4 5 2 3 4 5 2 3 5 2 3 4 5 2 3 2 3 5 2 3 5 2 3 2 3 5 2 3 2 3 5 2 3 5 2 3 5 2 3 5 2 3 5 2 3 5 2 3 5 2 3 5 2 3 5 2 3 5 2 3 5 2 3 5 2 3 5 2 3 5 2 3 5 2 3 5 2 3 5 2 3 5 2 5 2		10 2879 196 243 243 22	37.80 43.21 42.82 315.066 286.37 326.37 39.24 191.4 25.68	8 5 9 6 10 6 11 2 7 6	7.00 4.52 4.88 5.16 5.91 4.05 4.73 3.98 4.73 3.98 4.12 4.75
	2257 2278 2231 2333 2334 2334 2335 2356 2356 237	28 17 36 21 9 26 14 34 45 18	20 8 6 2 8 2 8 2 10 13 9	7 85 157 152 20 27 9	1 3 5	1 1 1 3 1	275 36 29 34 30 40 48	1 16 147 1622 122 122 9	10 1 13 2 7 1 1 3	27 16 34 21 9 23 14 30 40 18	27 15 34 21 9 23 14 28 40 18	2 57 1 2 1 2 7 2		7 8 26 14 7 120 30 9	31.71 17.12 34.76 34.07 19.14 22.78 21.58 27.75 24.96 25.66	1654 2261 6168 86	5.06 3.00 3.60 3.05 6.33 6.37 4.33
	8 3 3 0 8 3 3 0 8 4 4 2 8 4 4 2 8 4 4 2 8 4 4 4 8 4 4 5 8 4 4 5 8 8 8 4 4 5 8 8 8 8 8 8 8 8 8 8 8 8 8 8 8 8 8 8 8	26 43 51 29 33 35 44 30 15	12 16 20 15 9 13 14 13 11	14 25 303 21 21 28 21 28 21 99	2 1 1 1 1 1 1 3	2	262 429 2355 439 355 435 15	7 133 119 155 207	2 1 1 8 7 12 2	26 41 50 280 334 42 30 42 30 12	26 41 48 28 30 34 42 34 30 12	3 8 5 3 7 3 1		136 266 102 202 202 209 9	4 6.6 1 3 5.3 0 3 5.1 9 3 4.8 4 2 9.1 5 3 3.7 2 3 4.4 8 2 6.4 0 3 3.6 8 8 3.6 6	9 10 11 11 11 7 10 9 7 3	6 2 7 5 5 2 7 9 3 4 9 0 3 5 5 7 8 4 5 5 7 8 4 0 0 4 0 0 3 6 4 3 6 4 8 3 3
	890 2355 25554 25556 22556 22556 22556 22556 22557	33 19 30 26 20 37 61 63 47 36	11 75 14 9 15 21 18 10	2110 2120 120 2120 210 20 20 20 20 20 20 20 20 20 20 20 20 20	1 1 5 1 3	1 3 1 1	3 1 2 8 6 0 7 9 8 6 0 7 9 8 6 4 5 4 6 5	1 4 8 15 15 10 389 19 15	5 7 5 4 4 7 10	32 18 25 20 35 50 46 35	32 18 25 26 35 56 46 35	5 1 2 4 1 1 8 3 1		200 100 121 116 41 397 24	39.80 37.80 21.25 24.72 28.34 30.00 37.25 38.59 38.16	35 28 33 10 11 9 4	4.55 5.40 4.85 3.06 3.60 3.88 6.00 5.33 5.75
•	258 259 261 262 263 264 264	23 24 36 34 33 11 25	13 3 17 7 15 1	9 19 19 25 17 24	1 2 1 1 1		23 24 35 34 32 11 23	9 20 26 14 22	4 5 1 1 3	2226 226 326 326 326 326 326 326 326 326	222 225 325 320 30 20 20	2 1 1 1 1 3		10 21 16 25 17 103	29.30 40.28 40.68 30.12 32.70 21.30 19.91	12 10 3 9	6.10 4.24 3.65 7.61

8

> ¹For renter - occupied dwelling units and vacant nonseasonal not dilapidated units for rent. ²For owner - occupied dwelling units and vacant nonseasonal not dilapidated units for sale only.

EVANSVILLE, IND.

Table 3.--CHARACTERISTICS OF HOUSING FOR BLOCK AREAS, BY BLOCKS: 1950-Con.

		A	li dwelling an	units by or d tenure	cupancy		by co	velling un ndition s ing facili	ind	Occ	upied dwo	ling uni	its		ct monthly rent ⁱ		ne-dwelling- tructures
Block	Block				Vacant	Other			No	······································	Persons						
area		Total	Owner occupied	Renter occupied	seasonal not dilap., for rent or sale	vacant and non- resident	Number reporting	No private bath or dilap.	running water or dilap.	Totai	Number reporting	1,51 or more	Occupied by non- white	Number reporting	Average monthly rent (dollars)	Number reporting	Average value (dollars)
В	271 272 273 274	232 224 19	4777765	19 17 10 16	1	1	22 20 13 19	11 17 13 16	4 3 6	230 23 13 19	22 20 13 19	22 23 43	1	17 17 10 16	4 0.9 4 3 1.9 4 2 6.6 0 2 5.0 6	1 1	
	276 277 278 279	26 18 24 2	6 5 4	19 12 20		1 1	25 17 23	22 14 14	3 6 2 5 7	253 195 195 174	13 19 25 17 24	3 1 2		19 12 18	24.73 31.00 19.44	1 1 4	4.500
C	1 2 3 4 5	21 38 6 46 21	15 29 21	5 8 3 25 6	1	1	19 35 6 46	4 12 2	7	20 37 3 46	20 36 3 45	2 4		5 7 3 2 5	53.40 29.00 42.66 44.16	14 20 3 13	7,785 6035 1,400 7,300
	5 6 7 10 11 12	21 49 10 6 18 19	15 42 9 2 16 17	6 7 14 2 2	. :		21 47 10 6 18 19	6 16	25	21 49 10 6 18 19	21 48 10 6 18 19	5		2071422	21.33 21.85 52.50	14 31 9 1 15 16	8.021. 6.577 6.822 9.346 8.737
	14 15 16 17	12 19 29 15	10 12 27 14	2721			12 19 28 14	1		12 19 29 15	11 19 26 14			1 1	5 2.1 4	9 4 26	8277 10200 8723
	18 19 20 21 22 23	10 22 15 24 31	175 20 137 17 25	2721312355	1	1	16 22 15 24 30 4	1 6 2	1 2	15 26 15 30 20 30	14 26 21 15 30 19 30	1		ช > ช ₁ ท 1 ช ค ช ท	38.33 45.00 89.40	12 20 21 13 26 17 23	7,875 6,925 6,709 5,569 7,434 6,435 6,730
	24 25 26 27 28	9723 123672 22	9 25 12 21	1		1	97 122 23 26	11		9 26 12 23	9 26 12 23			1 2 7		9 25 11 21	8166 8572 8509 7642
	29 30 31 32 33	207 221 211 52	19 5 20 17 9 5	2 7 2 2 2 4 1 4 7		1	20 22 21 11 52	2	1	26 7 22 10 52	26 22 21 102 52	3	· · ·	7 22 4 1 4 7	32.57 52.25 41.57	19 4 19 17 7 5	7,31,5 8,87,5 7,92,1 7,28,8 7,78,5 6,00,0
	34 35 36 37 38	45 24 20 10 11	7 21 17 9 10	38 3 1 1			45 24 19 10 11	1	1	45 24 20 10 11	45 24 20 10 11	1		38 3 3	4 2.07 3 2.00 4 3.66	7 21 17 8 9	6,748 7,304 7,694 7,437 6,033
	39 40 41 42 43	10 4 17 2	1 4 13	9	1		10 4 17	1.0 1 3	8 1 1	10 4 16	10 4 16	6 1 1		9	1 3.00 4 6.3 3	1 4 12	4.050 5.666
	44 45 46 47 48	4 14 4 24 3 13	3 13 2 8 3	1 1 2 16			4 14 4 24 3	2 4 3	2	4 14 24 3	4 14 4 24 3	8		1 1 2 16	4 0,3 1	1 8 7 3 13	5,437 7,942 6,333 6,115
	49 51 52 53 54	13 16 20 27 30	13 9 18 18 21	7 2 9 9			13 15 20 27 29	4 1 5 3	2	24 3 13 16 20 27 30	13 15 20 27 29	1		7 2 9 8	36.00 36.22 41.37	13 7 17 15 17	6,115 7,828 6,911 6,766 6,194
	55 56	31 1	20	6	5		36			26	26	1		6	4 8.3 3	21	10.614
•	57 58 59 60 62 63 63 63	7 29 23 19 32 19 15 17	6 28 20 16 28 16 12 14	1 1 3 3 4 3 3 2	1		7 29 23 19 32 19 15 15	3 1 1		7 29 23 19 32 19 15 16	7 29 23 19 32 19 15			1 5545	4 3.66 4 1.00 3 6.25 3 8.66 4 9.00	6 27 20 15 27 15 14 12	9,666 8,033 7,840 7,3209 9,678 8,136 7,250 8,1360 7,250
	656 68 69 71 72 73 7 75	16 18 30 44 27 36 17 13	13 11 23 25 19 31 16 11	3 6 9 7 9 8 5 5 1 2	1		16 18 30 24 4 27 35 17 13	8 5 5 5 5 5 5 5 5 5 5 5 5 5 5 5 5 5 5 5	1	16 17 30 47 30 47 36 17 13	167 170 294 427 357 17 13	6		379 79 19 5 4 12	3 6.66 4 7.7 1 4 0.7 7 2 9.85 2 9.5 2 3 9.5 0 4 5.8 0 3 2.5 0	130 19 23 16 27 16 10	6.603 6.6010 6.8520 4.3727 7.075 7.075 8.250 7.095 8.250
	76 77 78	19	14	4		1	18			18	18			4	3 8.7 5	11	7.109
	78 79 80 82 83	1 18 32 22 11 23	13 24 19 5 14	5 8 3 6 9			18 32 22 11 23	33	1	18 32 22 11 23	18 32 22 11 23	1		5 8 3 6 9	4 2.60 4 1.7 5 3 4.3 3 3 9.3 3 3 3.8 8	13 21 18 1 12	6,438 6,000 6,350 5,033

¹For renter - occupied dwelling units and vacant nonseasonal not dilapidated units, for rent. ²For owner - occupied dwelling units and vacant nonseasonal not dilapidated units, for sale only.

Table 3.-CHARACTERISTICS OF HOUSING FOR BLOCK AREAS, BY BLOCKS: 1950-Con.

		Ál	l dwelling an	units by oc d tenure	cupancy		by co	velling u ndition a ing facil	and :	Oco	upied dwel	ling un	its		ent ¹		ne-dwelling- tructures
Block area	Block	Total	Owner occupied	Renter occupied	Vacant non- seasonal not	and	Number	No private bath or	No running water	Total	Persons		Queupied by non-	Number	Average monthly rent	Number	Average value
· · ·			decapieu	occupica	dilap., for rent or sale	non- resident	. cponenig	dilap.	or dilap.		Number reporting	or more	white	r chor mut	(dollars)	ichor tung	(dolları)
с	84 85 86 87 88	13 19 36 22 4	7 10 21 13 2	6 9 14 8 2		1	139352	5 3 11 5 2	2 1 3	13 19 35 21	13 19 34 21	1		6 9 13 7 2	26.00 29.77 30.69 32.14	7 10 18 5 2	3,371 4,050 4,361 6,260
	89 90 91 92 93	30 45 20 25	24 31 15 12	6 14 5 11		2	30 45 20 24	6 7 9	3	30 45 20 23	29 43 20 83	1 1		13 5 10	3420 3223 24.00	20 29 15 11	5.885 5.600 6.100
	94 95 96 97 98 99 100 101	28 47 21 20 52 35 16	10 27 7 14 36 20 5	18 19 14 6 16 15 10	1		27 45 21 20 50 35 16	15 7 6 9 8	1	28 46 21 20 52 15	26 46 20 51 35 15	3 1 1 2 2 1		10 17 14 16 13 9	2 4.4 0 1 7.5 2 3 0.7 0 2 5.0 0 2 6.2 5 2 7.1 2 3 2.7 6 2 7.2 2	10 24 11 328 18 5	5181 4390 4837 5750 6209 5363 5383 3420
:	102	22 41	17 19	5 21		1	81 41	20	3	22 40	22 40	17		20 20	32.60 28.05	16 17	4,968 3,394
	104 105 106 107 108 109 110 111 112 113	24 202 532 522 623 643 17 59	10 14 30 11 8 55 29 15 34	142 122 121 124 124 24 24	2 1 2 2	1 1	220 310 55 12 59 12 59	9 11 14 11 6 30 11 20	4 7 3 13 11	24 18 32 52 20 59 43 17 58	24 18 31 52 20 50 43 17 58	2 4 1 1 3 7 2 3		132590 1590 1023 122 122 22	25.30 26.33 28.36 37.31 28.30 36.66 21.95 27.50 24.18	B 4 129 8 6 33 26 15 34	4875 57565 571850 47157 47151 47151 5997 420
	1115 1116 1117 1119 1201 1223 123	22 25 16 25 24 19 21 18 73 22	8 107 106 111 100 500 12	14 159 14 18 8 11 8 22 9	1	1	20465491 225491 1285 1972	11 10 7 6 13 5 5 19 2	7 3 1 4 4 3	22 25 16 24 29 21 19 21 28 72 21	20 25 16 24 29 21 18 72 21	1		13 14 8 15 18 7 11 8 21	2 2.00 3 6.07 2 2.62 2 8.7 3 3 6.0 5 4 7.8 5 3 5.8 5 3 5.8 8 3 5.4 0	77 45 58 89 84 412	4.971 5.214 4.975 4.400 4.700 5.068 5.900 4.388 5.909 6.291
	125 1227 137 1372 1373 1375 1375 1356	29 14 15 29 166 37 47 15 39	22 14 24 25 36 11	7 3 6 2 2 9 11 4 13		1	274 1459 1296 1286 347 35	5 8 2 3 2		29 14 15 28 166 26 34 47 15 38	25 34 47	1	; ;	7 3 6 2 3 9 11 4 14	51.42 45.00 37.83 39.44 38.45 38.25 38.25 36.78	154 100 124 227 5 9 20	8606 7.392 7.100 7.365 7.400 6.638 7.312 6.497 6.712 6.712
: •	137 139 140 141 142 143 145 145 146 147	18 20 22 30 16 22 23 21 15 40	9 16 12 13 17 13	18 4 9 6 8	1		1 8 19 22 28 12 28 12 22 22 22 22 15 40	3 9 8 17 6 35 29		18 201 306 231 223 25 25 25 25 25 25 25 25 25 25 25 25 25	20 21 30 16 22 22 21		L L 2 L L 2	8 11 6 18 4 9 6 5 14	3 8,7 5 3 4,6 3 4 2,5 0 3 8,7 2 5 7,2 5 3 6,1 1 4 0,6 6 3 2,5 0 4 8,0 0 2 9,4 2	3 6 10 11 12 11 8	7.000 4.800 5.586 5.866 9.753 6.865 7.815 4.81 6.525 6.125 6.125
	148 149 150 151 152 153 154 155 156 157	12 12 45 24 25 25 25 25 25 25 25 25 25 25 25 25 25	9 19 7 12 15 13 9 13	26 26 27 11 80 10 15	1	2	4 2 9 2 4 2 3 2 5	14 4 5 6 4 5	3.	1 2 1 1 4 5 9 2 3 3 2 3 2 4 4 4 2 4 4 2 4 4 4 4	10 43 8 22 23 23 23 23 23		1	2 25 12 10 130 130 8	3 8.6 8 3 6.2 5 5 0.7 5 5 0.4 0 3 7.3 0 3 6.3 0 4 4.2 5	7 9 12 9 8 10	6.875 5.64 4.854 7.400 5.355 5.44 6.125 4.680 4.069
	158 159 160 161 162 165 165 165 167 168	16 20 27	8 30 7 12 8 14 20 5	13 18 4 7 6		1	29 21 48 14 15 207 1 3	4 7 6 6		27 21 48 15 15 27 15 27 15 27 15 15 27 15 15 27 15 15 27 1 2 27 15 27 15 27 15 27 15 27 15 27 15 27 15 27 15 27 15 27 15 27 1 2 2 2 1 2 2 2 2 2 2 2 2 2 2 2 2 2	19 46 15 16 15 20 27		1 2 1	13 12 17 8 4 7 5 6 1 3	37.69 38.52 46.75 28.85 42.85 19.40 37.00 31.66	6 23 6 9 6 12 18 12	6.351 5.48 5.48 5.48 5.48 5.48 5.48 5.48 5.48
	169 170 171 172 173 174 175	3 C 6 186 10		11			181 25 181 101 10	5 . E 5 . 1 . 4	3 L	28 13 29 18 19 19			5 3 8	11 2 11 176 1 1	31.72 28.36 49.99	1 5 9 5 1 5 6	3.66 7.25 4.83 5.71 5.48 6.96 7.68

¹For renter - occupied dwelling units and vacant nonseasonal not dilapidated units, for rent. ²For owner - occupied dwelling units and vacant nonseasonal not dilapidated units, for sale only.

EVANSVILLE, IND.

Table 3.-CHARACTERISTICS OF HOUSING FOR BLOCK AREAS, BY BLOCKS: 1950-Con.

		AI	l dwelling an	units by oc d tenure	cupancy		by com	velling u ndition a ing facili	nd	Occ	upied dwel	ling un	its		et monthly rent ¹		ne-dwelling- ructures
Block area	Block				Vacant non-	Other		No	No		Persons roon				Average		
		Total	Owner occupied	Renter occupied	seasonal not dilap., for rent or sale	vacant and non- resident	Number reporting	private bath or dilap.	running water or dilap.	Total	Number reporting	1.51 or more	Occupied by non- white	Number reporting	monthly rent (dollars)	Number reporting	Average value (dollars)
C	176 177 177 180 1812 182 183 184 185	8781 3781 3787 3718 59 89	23 50 23 31 22 13 15	1 21 5 94 27 61 57 14	1		24 72 32 35 24 76 28	5 1 4 13	1 2	241 372 354 761 29	230 301 344 761 28	2 2 1 2		21 4 9 3 2 5 8 5 5 2 5 1 4	7 1.7 6 5 5.0 0 4 2.4 4 6 6.6 6 5 0.3 4 5 0.4 6 2 9.8 0 3 1.8 5	23 51 26 18 27 19 13 9	8.183 8.756 7.607 7.611 8.133 7.005 5.461 4.200
	186 187 188 189 190 191 192 193 194 195	275 275 275 275 275 275 275 275 275 275	10 11 11 12 12 18 18 12 14	14 16 4 17 14 16 13 6 12	1	1	2875 275 227 157 227 150 298 298 298 298 298 298 298 209	4 22 5 5 4 1 1 2 4		27658781 221221231 22123126 123126	27 265 287 18 27 18 21 31 26	3 4 3 1 2		15 17 15 16 16 11 10	2 7.4 0 2 9.5 8 4 0.5 0 3 8.7 8 3 8.0 2 3 2.4 1 3 0.4 1 4 1.6 6 3 6.1 8	11 10 10 5 11 10 11	3,636 2,9100 4,250 4,380 4,380 5,080 5,080 5,080 4,800
	196 197 200 201 202 203 203 204 205 206 207	26 204 84 36 41 84 51 81 81 26	12 5 16 19 34 15 20 19	13 15 7 8 17 69 10	1	1	26 204 84 36 40 84 31 26	11 10 3 7 15 10 4 1 7 2	1 13 5 8 2 2	25 203 84 36 44 80 25	25 20 3 8 4 3 6 40 8 40 8 4 30 25	2 1 1 1 1		12 15 3 7 8 17 6 9 10 6	4 2.58 2 3.60 2 2.00 1 5.71 2 6.62 3 8.50 4 9.10 3 5.80 4 0.83	12 5 15 32 19 17	2,791 3,120 2,913 4,172 4,962 5,960 4,673 6,364
	208 209 210 211 212 213 214 215 215 217	19 31 37 10 34 27 30 28	17 29 34 10 31 20 26 23 21	22 3 1 1 6 1	6	1	1837 379 94 20 30 20 32	1 1 1	1	1917 3704 317 2292 22	18 30 10 31 20 27 29 22	1		222 21151	3 9-4 0	167 3300 100 95 221	7,362 9,574 10,200 7,7680 9,3260 9,3260 7,1326 7,1326 7,738 8,786 7,738
	21290 2222 2222 2222 2222 2222 2227 2237 223	23 30 35 55 617 24 24 17	21 25 25 27 37 18 3 25 5	2 5 9 2 2 7 1 2 3 7 1 2 3	1	3 1 2	23 28 33 32 58 27 4 3 17	2 3 14 26 13 2 3 11	1 2 5 9	23 30 34 329 25 25 4 4	228 288 372 59 25 4 4			229 239 237 1 2 1 1	33.55 3412 30.69 26.42 26.42	20 24 24 19 30 18 3	7.615 5.579 5.495 3.466 3.466 3.266 4.500 3.066
	242 243 2444 2445 2445 2445 2447	858 333 354 87	21 12 19 16	3 20 13 18 6 3	1	1 1 1	25 30 32	7 21 19 11 5	45	24 32 34 34 37 27	24 32 32 34 34	6	5	3 20 11 18 8 2	31.00 2055 2454 3611 35.87	15 13 23 24	4.720 3.770 3.380 5.500 5.447 11.283
D	1 2 3 4 5 6 7 8 9 10	18 22 15 20 18 14 20 30 19 20 30	16 17 14 19 14 26	3 1 6 2	2	1 1		334		18 20 14 19 18 14 19 20 28 20 28	20 14 19 18 14 19 20 28		2	4 1 3 1 6 2 3	4 6.2 5 4 3.3 3 6 5.8 3 4 3.3 3	18 15 115 17 13 19 13 28	6311 7720 7000 9341 9923 9642 9038 9646 9321
	11 11 11 11 11 11 11 15 11 15 11 18 12 10 12 10	2 2 1 8 9 4 0 2 6 1 0 9 2 1 3 4	20 31 33 9 15 20	1 55 35 96 14	1	3 2 2	40 26 109 21 31	1	4	21 21 86 38 25 107 21 34 26	21 80 38 25 107 21		1 1	2 2 51 5 25 95 4 14	4 7.8 1 3 3.0 0 3 6.5 7	31 6 11 17	10.821 10.222 9.666 9.038 7.750 8.900 6.705 5.028
	21 22 23 24 25	37	22		1		37 12 32 13	1616	5	36 12 32	36 12 38 13		4	11	3 4.1 1 2 2.4 0 4 1.0 0	22	4,0 4 4 5,6 5 0 5,2 9 0
	2 6 2 7 2 8 2 9	11	3 36		1	. 1	11 62 73	10	1	1 1 6 3 7 1	10 5 62		1	8 40	31.00) 5) 23	4.700 4.147 3.422

For renter - occupied dwelling units and vacant nonseasonal not dilapidated units for rent. For owner - occupied dwelling units and vacant nonseasonal not dilapidated units for sale only.

Table 3.-CHARACTERISTICS OF HOUSING FOR BLOCK AREAS, BY BLOCKS: 1950-Con.

		A	ll dwelling ar	units by o id tenure	ceupaney	•	All d by co plumi	welling u indition a	nits and ities	Oo	cupied dwe	lling un	its		ct monthly rent ¹	Value ² of c unit s	one-dwelling tructures
Block area	Block	Total	Owner occupied	Renter	Vacant non- seasonal not dilap., for rent or sale	Other vacant and non- resident	Number reporting	No private bath or dilap.	No running water or dilap.	Total	Persons roor Number reporting		Occupied by non- white	Number reporting	Average monthly rent (dollars)	Number reporting	Average value (dollars)
D	301267901284 33901284 4424	42 34 31 36 9 35 53 17	14 7 8 4 10	28 27 10 19 27 3 41	1 1 3	8 2 2	42 33 12 30 35 9 48 17	2179409 222 239 35	7111 1519 2 2	4348 1871 3931 517	42 31 122 271 31 37 51 51	8 12 1 8 6 1 8 2	2	287 199 30 40 17	25.78 24.37 33.155 25.48 12.55 32.50 30.70	10 4 6 1 7	3.560 3.450 3.033 2.857
	45 46 51 52 53 53 55 55 57	470 410 419 556 122 14 1	7 2 5 9 12 7 8 1 4	38 8 33 9 43 47 16 11 10	2 1 2 2	2 1 2	479 41 197 576 18 10 8	3 3 3 5 3 7 1 4 5 0 1 0 8	2 3 3 8 4 4 1	45 10 38 55 54 12 14	45 10 38 17 55 54 24 12 11	9 10 20 17 3	6	1 7 3 5 3 1 1 0 4 4 4 6 1 5 1 1 9	2 4.1 4 2 5.8 3 1 7.0 6 2 6.0 0 2 4.0 0 2 3.7 3 3 7.2 7 3 6.0 0	213 50904 1	3:16; 3:33; 2:45; 3:13; 5:75;
	601 623 665 665 667 89	5 110 22 6 3 8 37 6 3 7 6 4	1 1 7 2 10 3 6 1	4 102 39 4 34 34 34 35 7	6	1 2 1 1 5	4 80 415 186 1361 42	15915 4526587 1587	4 5 4 4 2 4 4 5 1 5 0 9	5 19 419 5 3 7 60 3 8	5 11 19 41 57 37 35 60 38	21372 1372 110	3	4 128 533 128 534 534 534	27.991 261.4894 260.04 350.140 455.80 125.86 32.57 267 32 32 32 32 32 32 32 32 32 32 32 32 32	1625 224	3.61 4.66 5.12
	701234567 7734577789	22 20 32 15 57 35 27 45 45	8 5 9 2 8 7 8 24	4459538171 1231 12171	1	1111	208 299 155 225 44 225 44	1454 2405 19176	100 111 14 15 8 13 43	2918556855 41 2225 425	219 19 19 19 19 19 19 19 19 19 19 19 19 1	444 1227 7348	2 75 32 120 20	1235953 1235953 12279	171.000 25.200 25.200 24.68 192.36 192.31 24.68 192.31 274.21 274.21	4 4 4 1 6 4 5 19	6,1 2 3,0 5 4,2 5 3,8 7 3,6 6 2,8 7 3,7 6 3,7 8
	801234 8888 8888 888 888 888 888 888 888 888	90 18 14 36 24 30 13 28 18 23	26 73 23 17 19 11 25 17 19	6111 113 123 14	3	1	90 146 320 128 128 128 122	57 6 5 10 4	104	87 1463 203 128 128 128 123	87 146 29 188 19 19 19 19 10 10 10 10 10 10 10 10 10 10 10 10 10	14 4 1 1	29 8	59 11 13 10 2 3 14	2 6.4 2 2 7.8 1 3 4.0 0 3 1.3 0 3 0.8 3 4 0.7 0 3 7.3 3 4 2.0 0	236 127 1695 19 19	3.41 5.00 3.80 4.47 7.31 8.00 7.76 7.17 6.22
	901 992 993 995 995 995 999 999	31 632 44 56 45 57 45 57 46	20331697442 20222222222222222222222222222222222	9 19 13 27 14 28 43 23	2 5 1	1	1214559255 43559255 5555	140 100 104 36 38 5 45	2 8 4 19 29 16	0 2 2 4 1 6 1 2 7 5 2 6 7 4 7 5 4 5 5 7 5	8821 441 5402 557 455 455	192111 744	6 2 18 37 27	8 18 9 13 8 27 13 27 42 21	2937 3088 2900 4469 4250 3477 4392 244 2497 2642	18 41 23 21 14 157 120	4 4 3 4 6 3 5 4 5 3 8 5 3 8 5 5 8 5 5 0 4 5 5 0 4 7 4 7 4 7 4 7 4 7 4 7 4 7 4 7 5 7 4 7 7
	100 101 102 103 104 105 106 107 108	312 324 32 37 37 77 428	12 8 14 5 1 5 7 5	194 207 3129 3129 20	112	1 4 1	310 32 32 37 37 4 77 8	202213005338 20221305338	3 6 13 16 16 14 14 5	1242376265	302 322 322 322 322 322 322 326 3126 5	3766 6122	23 16 27 22 2	18 140 17 69 129 129 21	2711 2020 2553 2553 2553 2553 2553 2555 2555	6 7 9 3 1 1	3,63 3,97 3,08 2,43
	1112 1123 1113 1115 1116 1117 1118 1119 120	370 370 110 125 286	1 2 1 1 3 3 3	3371946012 1828	3 2	1	370 370 194 88 256	34 28 10 28 74 22 22	3 1 7 4 2 7 5 1 2 2	3491059045 1225	3 34 29 110 59 10 24 25	9 12 1 1 1 4 1	16 22	34619 194119 1192	1 5.0 0 5 2 2 3 2 5 3 0 1 9 8 1 2 4 6 6 4 2.7 5 2 9.6 3 2 9.6 3 2 2.4 2 2 5 3 1	1 1 3 1 3	600 3,500
	124 127 129 133 134 135 136	27 4 5 6 19 39	4 1 3 6 3	16 34 52 133 3	5	2 3	27 4 5 5 18 39	24 4 4 13 33	2 6 2 8 8	20 4 5 5 19 36	20 4 5 5 19 36	6 5	1 1 3 4	2 1 2 1 3 4 5 3 3 1 3 3 1 3 3	39,28 36,33 42,50 20,60 50,66 32,46 21,72	1 15 2	3,700

¹For renter - occupied dwelling units and vacant nonseasonal not dilapidated units for rent. ²For owner - occupied dwelling units and vacant nonseasonal not dilapidated units for sale only.

EVANSVILLE, IND.

Table 3.-CHARACTERISTICS OF HOUSING FOR BLOCK AREAS, BY BLOCKS: 1950-Con.

		Λ	ll dwelling an	units by o d tenure	cupancy		by co	velling u ndition s ing facili	.nd	Oco	upied dwel	lling un	its		ct monthly rent ⁱ		ne-dwelling - tructures
Block area	Block	Total	Owner occupied	Renter occupied	Vacant non- seasonal not dilap.,	Other vacant and non-	Number	No private bath or	No running water or	Total	Persons room		Occupied by non- white	Number reporting	Average monthly rent (dollars)	Number	Average value (dollars)
					for rent or sale	resident		dilap,	dilap.		reporting	more					
Ð	137 138 139 140 141 142 143 144 145 146	34 20 36 44 17 21 30 25 6 36	9654 124 12069	25 14 21 19 13 15 15 15 17	1		349 1964 1205 205 35	32 17 33 13 13	8 4 1 7 1 7 2	32063710566 1232 3	34 18 362 17 21 30 25 35	9328	16 102 24 5	254187545 11215 14	26.56 25.42 26.09 25.61 27.61 29.20 26.64 49.60 58.78	4 15 193 6 14 20 14	3 2 3 3 3 4 5 5 5 5 5 5 5 5 5 5 5 5 5
	147 148 149 150 151 152 153 154 155 156	9 186 255 157 15 19 15	8 176 222 14 224 14 224 18 18	1 1 1 1 1 1	1	1	985555 115 125 125 125 125	1	1	9864557494 112 1211	9 18 15 24 5 23 14 19 14	1		11 2 1 1 1		87514485574 1121478574	2 2 0 0 4 1 2 2 0 6 1 2 2 1 3 9 2 1 3 9 2 1 3 1 2 2 8 1 2 3 1 3 3 1 2 3 1 2 3 1 3 3 1 2 3 1 3 5 1 3 5
	157 158 159 160 161 162 163 164 165 166	2207 1200 124 120 124 36 36	17 15 16 14 17 10 16 24 24 32	3 4 1 1 8 4	21	1 2 1 3	2207 1199 184 366 36	31	12	209 196 1180 1177 223 3	20 18 16 14 18 10 16 22 32 36			3 4 1 1 7 3	4 7.3 3 5 4.5 0 6 3.5 7 9 3.3 3	1866460 1460 10643 10643 1233	7266 72937 99912 107437 129320 22020 22020 2002 17225
	167 168 169 170 171 172 173 174 175 176	47 615 29 15 70 53 38 27 10	34 36 383 28 28 28 25 25 10	12 257 67 426 12 1	1	111	47 60 45 29 170 52 38 27 10	1 3 1 3	121	4615950 4950 1753760 175320	469 559 459 150 170 517 260	1 3 1 1		135 65 20 20 22 12	5 5.23 8 2.8 4 5 2.00 5 5.20 4 8.3 7 4 6.1 2 4 0.00	1948030850 11220850	15967 15741 14442 18700 1331 6688 11480 9680
•	178 179 180 181 182 183 184 185 186 187	883556050 8735560505 8050505 805050505	14 19 16 26 29 15 4 9	1 22 6 160 109 311 377 24 46	1	1 1 2 3 1	26 21 23 34 44 55 55 59 54	1 92 11 225 51	7 12 20 47	8124 83 33 40 58 55 55 55 55	2612 223 3350 501 525	5 1 4 6 3 5	4 4 4 7 2 8 5 5	12266009655 11009655 4	33.16 49.16 41.63 46.00 47.80 87.34 19.33 13.52 16.51	147 16 130 120 122 14 8	1 2,65 (8,40 7,46 5,65 5,65 5,66 5,17 4,57 3,30 2,43
	188 189 190 191 192 193 195 196 198 199	16 477 877 375 19 12 23 9	6 139 36 2 5 2 1	10 317 49 33 29 16 22 9	112211		16 45 85 37 19 12 21 9	10 312 36 20 83 13 7 9	79 24 44 4 1 9	166 855 385 182 9	16 45 83 35 34 18 23 9	3 1 3 5 7 10 4 1	45 6 1	104 188 463 296 111 219	1780 2914 3905 35.96 39.82 35.96 39.48 31.37 45.45 31.95 26.66	5 10 5 26 3 1	3,08 4,94 4,46 5,77 4,00
п	201 202 203 206 207 208 209 210 214 215	1 4 11 5 5 18 6 21 4	1 1	4 3 7 5 5 1 7 4 20 2	1	12	4 35 4 5 18 6 21 4	2 2 1 4 2 3	2	4 3 5 5 5 7 5 8 0 2 8 2 8	4 3 5 5 17 5 20 2	1		4 5 5 16 21 4	3 3.0 0 6 8.4 0 2 9.0 0 3 2.3 1 2 3.0 0 4 6.4 7 6 0.7 5		
	216 217 218 219 2221 2221 2223 2234 2234 225	5 5 18 33	2 1 1 6	5 18 26		1	15 18 12 6 35 5 18 33 34	2 1 1 1 2 3 17	6 1 11	16 18 13 5 5 18 32 34	15 18 12 5 5 18 32 34	1		14 18 115 14 5 15 24 31	4 7.57 6 2.11 5 1.81 3 8 20 5 0.25 4 7.20 3 5.7 3 3 6.50 3 6.4 5	3	6,40
	226 227 228 229 230 231 234	11 25 33 28 14	1114	24 33 27 10	1	S	11 25 31 27 7 27	8		10 25 38 14 25	10 25 33 28 7 25	\$	3	10 21 32 25 7 16	4 4 2 0 5 4 9 0 4 6 6 2 8 9 0 0 6 9 2 8 5 8 6 2		

¹For renter - occupied dwelling units and vacant nonseasonal not dilapidated units,for rent. ²For owner - occupied dwelling units and vacant nonseasonal not dilapidated units,for sale only.

Table 3.-CHARACTERISTICS OF HOUSING FOR BLOCK AREAS, BY BLOCKS: 1950-Con.

		Al	l dwelling an	units by or d tenure	cupancy		by co	velling un ndition a ing facili	nd	Occ	upied dwel	ling uni	ts		ent ⁱ	Value ⁷ of o unit st	ne-dwellin .ructures
ek a	Block				Vacant	Other		No	No		Persons		-		Average		
		Total	Owner occupied	Renter occupied	seasonal not dilap., for rent or sale	vacant and non- resident	Number reporting	private bath or dilap.	running water or dilap.	Total	Number reporting	1.51 or more	Occupied by non- white	Number reporting	monthly rent (dollars)	Number reporting	Average value (dollars)
D	56890 257374445 22222445	435399 629 146	45 22 49 11	370 3304 5175	1	1 1 2 3	433188899 119	184285110 225110	16 14 23 11	435287786	414 331 286 178	127102	13 8 1 37	350 330 257 153 33	69.71 46.90 24.83 34.78 37.00 28.60	1 1 4 3	507 51 6
	246 247	24 50	9 11	35 15 36	3		46 23 48	39 12 34	15 4 6	46 24 47	46 24 47	4	113	35 14 38	2 4.3 9 2 7.3 5 3 8.1 3	6 3 5	3.18 3.66 4.72
	248 249 251 253 253 2554 2556 2558	5109263 529263520 555571454	971 698 8277	37 22 82 45 38 61 10 32 46	3 1 1 5 2 2 2 1	9 4 4	490 82631285 71285	267 1357 274 15 25	13 12 15 9	409921792 25479293 5535	469 82 517 474 1173 53	1417784 4	67345 112 178	40 21 80 469 54 81 243	34.02 28.00 27.00 31.85 42.67 50.76 50.05 56.62 61.42 41.44	4 3 1 1 1	5.6 2 5.0 0 6.6 6
	25023 26023 2663 2663 2663 2665 2667 2667 2669	49 514 1316 140 3352	9224 666 124	37 44 59 149 3218 28	34	1 6 1 1	451 513 130 1419 350 50	1763037 110372657	5 13 8 8 20 7 20	46 46 105 125 419 252 52	45 46 8 13 20 15 41 28 34 52	2 4 5 2 4 5 10	1 8 13 16 12 8 7 16	6569474285 1 5285	4 5.6 3 3 8.7 7 1 2.8 5 2 7.3 5 2 5.4 2 2 8.9 4 3 0.0 2 2 4.2 7 2 5.2 6	3114 3566 120	7.66 3.17 3.32 5.50 6.73 3.60 6.73 3.60 4.96
	270 272 272 273 274 275 275 277 277 277 277 277 279	42 11 13 184 4 3 6 10 20 11	7361	34 8 7 183 4 3 7 10 16 6		1	42 11 13 173 4 3 8 9 17 11	31 5 24 1 5 8 15	24 1 2 3 1 5 7 10 5	41 134 184 30 199	41 11 13 182 4 3 10 18 10 18 9	1 2 1 2 1 2 1 2 1 2 1 2 2 2	39 23 13 184 2 6 10 18	34 87 182 37 184 37 93 5	2 0.4 7 2 0.0 5 3 0.8 5 2 4.0 4 2 0.2 5 2 6.3 3 1 9.2 8 2 3.5 5 1 9.7 6 1 9.7 6	5 75 1 7 8	4.71 5.64 6.1 1 3.3 1
	280 281 282 283 283 284 285 286 288 288 288 288 288 289 289 290	421 40 28 315 170 25 15	6 5 11 8 10 1 5 7 7 3	34 111 27 20 18 4 12 3 16 12	112	142	42807 407 315 140 25 140 25 140	356 132 398 113	24 1 1 32 20 6	40 16 38 28 28 17 123 15	39 16 38 27 26 57 10 10 13 15	5 21 2112	34 1 1 16 8 23	3 3 10 8 8 1 8 4 1 1 2 5 2 1 2	23.69 43.40 42.38 67.72 71.00 19.00 18.00 21.13 14.58	2 N28N4 1452	2.3 8.7 19.5 14.5 3.1 2.5
	291 292 293 295 295 295 296 296 297 298 299 300	1 2 2 6 2 5 5 5 5 3 5 3 5 3 5 3 5 3 5 3 5 3 5 3 7	2585577558 222 222	10 21 13 44 32 23 26 10 5 3	1	1 1 1	12 25 20 54 26 50 34 26 50 35 35 7	562 120 5667 172 28	4 14 8 41 13 12 13	126 21 49 35 515 33 7	12 21 49 35 30 51 32 7	3 13 8 4 3	12 26 20 48 33 28	10 20 13 31 23 4 9 5 3	33.30 23.05 21.15 15.27 19.64 20.13 28.41 45.22 37.00 33.66	13832278 17851	3.3 5.3 2.8 5.4 7.2 6.3
	301 302 303 304 306 307 308 309 310 311	25 33 36 39 17 13 12 18 19	21 22 15 9	8 16 15 17 2 1 1	1	2	23 33 36 39 17 9 13 12 18 19	6 6 2 2 1	2	23 32 36 39 17 13 12 18 18	23 32 36 39 17 13 12 18 18	1		8 15 13 17 2 1 1	33.87 44.66 47.76 31.11	10 12 16 21 14 12 12 12 12 15 17	74 92 93 73 125 116 116 145 133
	312 313 314 315 316 317 318 319 320 321	15 76 19 12 7 7 16 19 29	15 18 12 7 7	1 1	1		157 1619 119 77 162 1829	1	1	15 7 16 18 12 7 16 19 29	15 76 18 12 7 16 19 29	1		1		146 139 127 75 159 25	113 132 134 162 167 197 278 147 134
•	322 323 324 325 326 327 328	17 12 8 13 9 38 12	8 13 8 11	27			17 12 8 13 9 36 12			17 12 8 13 9 38 12	17 12 8	1		26 3	8 1.8 0 7 4.0 0	17 11 8 13 7 4	118 203 357 164 107 1352

¹For renter - occupied dwelling units and vacant nonseasonal not dilapidated units for rent. ²For owner - occupied dwelling units and vacant nonseasonal not dilapidated units for sale only.

en de la composition La composition de la c

EVANSVILLE, IND.

Table 3.--CHARACTERISTICS OF HOUSING FOR BLOCK AREAS, BY BLOCKS: 1950-Con.

		A	ll dwelling ar	units by ou d tenure	cupancy		by eo	velling u ndition s ing facili	und	Occ	cupied dwe	lling un	its		ct monthly rent ¹		one-dwelling tructures
Block area	Block	Total	Owner occupied	Renter occupied	Vacant non- seasonal not dilap., for rent or sale	Other vacant and non- resident	Number reporting	No private bath or dilap.	No running water or dilap.	Total	Persons room Number reporting		Occupied by non- white	Number reporting	Average monthly rent (dollars)	Number reporting	Averaga valuc (dollars)
D	329 331 332 333 333 333 335 335 335 337 338	25 407 25 34 234 113 19	1675221 225221 167 1193	8 132 12 13 10 4 5	1	1	27765 27765 27765 2776 2776 2776 2776 27	5	1	2407 224 234 234 13 13 13	24 40 36 24 24 7 102 18	1	1	7 12 10 2 13 9 4 5	4 6.0 0 5 3.1 6 4 9.3 0 6 2.0 7 5 5.6 6 5 7.5 0	1353 2353 174 1071	13.11 10.06 9.21 11.48 32.85 30.70 18.92 10.92
	3 3 9 3 4 0 3 4 1 3 4 2 3 4 3 3 4 4 3 4 5 3 4 7 3 4 8 3 4 9	16 78 16 50 38 30 14 31	1 1 1 1 7 1 5 3 4 7 5 1 2 7 8	5 29 8 1 1 1 1 3 8 7 2 8	2		168 178 167 167 167 30 147 30 149	2 2 1 2 1 9 2 1 9 2 1	1 1 3 3 5	16 16 18 16 50 38 30 14 30	16 75 18 16 50 38 8 30 14 30	1 1 2 3 15	79 24 27	3 29 7 15 11 21 26 22	4 4.50 3 6.66 7 1.4 1 6 4.7 1 6 3.4 6 4 9.4 5 2 0.1 8 3 0.6 6 2 2.8 6	11 7 43 6 11 25 24 10 7 5	1040 821 1086 1086 1309 888 947 6595 821 358
· · · · · · · · · · · · · · · · · · ·	350 351 353 354 355 355 356 3558 3589	21 24 22 45 1051 51 52 36 73	5 5 14 17 15 8 3 10 8 4	15 18 78 77 43 19 26 49	1 1 3 1 4	З	20 24 21 45 101 51 20 67	5 147 24 36 20 6 1	2 5 18 1	204 241 450 158 423 73	19 24 45 58 47 19 31 72	2 1 8 3 1	15 17 17 23	16 17 88 74 38 42 18 23 42	3 3.00 2 9.58 4 2.00 3 1.1 7 3 5.4 1 4 2.9 7 4 3.9 0 5 3.5 0 7 4.1 7 8 7.0 0	3 4 10 15 5 39 22	4.23 8,37 4,70 6,26 8,41 8,60 8,60 15,55 10,55 24,15
	360 362 363 364 365 366 366 367 368 369	59 31 77 44 756 29 73 69	15 10 12 19 6 1 6 8 22 19	43 19 61 48 36 45 50 45	2212 4	1 8 3 1 1 1 4	36 26 76 4 7 8 7 8 7 8 7 8	6 7 18 13 1 5 16 3	1 2 1	58937647 647582765	468 765 470 508 765 765	21425 2 5	1	30 21 58 46 35 49 19 47 45	57.26 52.31 43.80 50.34 41.33 52.40 59.00 76.33	8 8 3 3 8 16 12 11	10.50 27.18 6.03 10.66 24.66 9.19 9.63
	370 371 378 373 374 375 377 377 377 378 379	159 4 22 28 17 28 48 68 51 2	88 10 12 9 10 17 6 16	61 12 16 17 31 53	10 1 1 3		157 22 28 17 28 48 67 51	79 1 5 2 8 10 1 9	37 1 1	149 22 28 17 27 48 67 48	149 4 22 28 17 37 48 67 47	15 1 4	67	59 11 16 8 31 59 34	3222 7333 4654 6181 5562 7333 5416 6010 5000	62 64 59 57	533 1191 837 840 1630 927 840 764
· · · · · · · · · · · · · · · · · · ·	380 381 382 383 384 385 386 387 388 389	43 960 551 700 566 27 30	21 26 17 27 18 9 5 9	22 33 36 44 51 45 13 17 15	1 2 1	1	439 60551 655 155 177 28	11 912 29 14 111 19 15	2 1 12 2 1 2	4 99 5531 65868 288	43 958 531 654 18 26 26	1 1 2 1 1	1 1 2 2 1 1 1 3	21 54 38 42 45 13 18 16	4 4.8 5 3 2.5 7 5 4.4 7 5 4.4 7 4 7.6 7 4 7.6 1 5 4.0 4 4 7.0 2 2 5.2 2 2 8.6 2	14 35 15 12 7 3 7 9	5.90 3.30 6.80 5.17 7.79 7.57 5.10 4.66 4.21 4.50
	390 392 392 393 394 395 396 397 398 399	262 226 41 200 322 15 16	9 12 13 36 18 17 28 15	17 10 8 13 4 5 3 4 2 1		1	262 227 469 200 315 156	19 12 5 7	14	82216030256 22216030256 11	262 2460 2460 202 255 155	41	26 21 8	15 9 12 4 5 24 2 1	20.86 37.22 56.66 41.91 60.75 67.00 54.25	60 1 87 1 87 1 87 1 1 1 87 1 1 1 87 1 1 1 4	6.33 2.87 7.50 5.96 9.53 1.220 1.0.72 8.80 9.65 1.246
	400 401 403 404 405 406 407 408 409	135 277 287 287 287 285 285 280	13 24 18 22 24 18 19 15	3 9 5 3 7 3 4	1		12 27 27 27 27 27 27 27 27 27 22 20			1357 2778 2287 2287 2287 2287 2287 2287 22	13 4 27 28 27 28 27 25 25 22 19	1		38553634	4 8.3 3 5 0.0 0 6 2.8 0 5 3.3 3 5 7 .0 0 5 8.3 3 7 0.7 5	1 5 5 8 5 1 1 8 5 1 8 5 1 8 5 1 1 1 1	2923 2940 1012 1058 884 10,70 995 1259 1100 1156
1. 1. 1. 1. 1. 1. 1. 1. 1. 1. 1. 1. 1. 1	410 411 412 413 414 415 416	29 24 17 15 18 15 19	26 22 14 14 16 10 19	3 22 3 1 2 4		1	28 24 17 15 18 15 19	2		294 115 118 19	28 24 17 15 18 14 19	. 1		3 2 3 1 2 4	39.56 52.66 79.00	23 19 12 14 14 10 18	1147 1251 1275 1057 1190 1075 1269

¹For renter - occupied dwelling units and vacant nonseasonal not dilapidated units, for rent. ¹For owner - occupied dwelling units and vacant nonseasonal not dilapidated units, for sale only.

Table 3.-CHARACTERISTICS OF HOUSING FOR BLOCK AREAS, BY BLOCKS: 1950-Con.

		A	ll dwelling	units by or ad tenure	cupancy		All dy by co plumb	velling un ndition s ing facili	nits nd ties	Occ	upied dwe	lling uni	its	Contra	et monthly ent ⁱ		ne-dwelliu tructures
Block area	Block	Total	Owner occupied	Renter occupied	Vacant non- seasonal not dilap., for rent or sale	Other vacant and non- resident	Number	No private bath or dilap.	No running water or dilap.	Total	Persons roor Number reporting	1.51 or more	Occupied by non- white	Number reporting	Average monthly rent (dollars)	Number reporting	Average value (dollars)
D	44444444444444444444444444444444444444	11 8 7 17 14 18 20 20 21 18	9 8 77 17 17 17 28 17 18	2 1 2 3	1		1 18 77 19 114 209 121 18	1		1 1 8 7 1 4 1 8 20 20 1 8	11 8 7 17 14 18 20 18			2 1 2 3	58.66	9 876 1179 1196 118	1007 1507 1614 1342 1580 1425 1425 1425 1425 1425 1425 1425 1425
	428 429 430	15 16 9	14 14 8	12		1.	15 16 9	1	1	15 16 8	15 16 8	1 1		12		13 14 8	1473 1392 1700
	431 432 433 434 435 436 437	1 13 13 12 29 18	2 8 8 23 11 17	4 3 8 1		1	3 13 11 23 19 18	-		2 12 11 23 19 18	2 12 11 23 19 18	1	-	4 3 7 1	60.00 75.00 76.85	2 5 22 9 16	13.90 13.75 13.16 16.77 15.62
	438 439 441 442 443 444 445 445 446 447	117 122 438 235 50	96 122 11 26 18 28 18 29 19	2 10 14 11 7 18 26 30	1	1	1722984359 1712984359 2254	1 2 2 2 2 3 3	81	168 1107 535 55 55 55	11 36 12 40 37 23 53 48	8	2 14 46 25	20 10 122 177 125 27	5630 58.83 48.41 51.85 27.58 18.60 27.48	8 19 11 11 29 16 86 13	1062 881 1100 1522 1116 744 703 466 417 315
	448 449 450 451 452 453 455 455 455 455 455	49 603 337 477 30 19 25	16 19 8 16 16 15 21 16 21	31 39 30 15 20 15 13 13 4	12 12 12 52 2	1 4 1 1 1	47 58 433 47 57 37 30 12 5	29 27 11 18 27 3 10	2	4788 331 4569 2995	47 56 38 311 556 299 25	3 4 2 2 5 3		3190 3049 1158 1183 149	27.32 34.94 47.86 43.00 38.89 43.09 36.33 34.33 25.00 60.75	12 11 5 10 8 6 17 10 5 18	3.40 5.50 1.3.10 4.33 5.11 5.43 5.43 5.43 5.43 5.43 5.43 5.43 5.43
	458 459 4602 4662 4665 4665 4667 468 469	30 40 44 28 29 25 29 24 11	122513772669	13 18 18 7 5 8 7 18 5 1	1	1	29035994 4759594 2010 2010 2010 2010 2010 2010 2010 201	1 5 5 1 2	3	2038 448 2294 2294 2294 10	29 40 43 28 25 29 4 11 10	1		13 16 18 7 4 67 18 5 1	4 4.7 6 5 1.4 3 5 8.4 4 5 4.4 2 6 5.0 0 5 5.6 6 5 8.4 2 5 4.7 2 5 4.7 2 5 2.2 0	95 114 122 122 122 60 9	939 899 735 1031 1155 833 233 105
	470 471 472 473 474 476 477 478 479 480	16 11 9 12 15 8 17 14 11	14 11 9 12 14 6 13 8 15	2 2 4 3 3 2	1	3	16 119 125 8 17 13 11 17			16 119 12 14 17 11 17	14 10 8 12 14 8 17 11 11 17			2 2 3 3 3 1	54.66 80.00 48.33	13 109 12 13 13 11 6 8 14	183 186 2253 203 175 214 106 107 141
	481 482 483 484 485 486 487 488 489 490	5 28 11 10 16 12 3 16 16 10	5 25 11 8 15 20 10 2 14 16 9	1 11211		1	5 28 11 10 16 12 16 16 10	1 1	1 1	5 26 19 16 12 15 16 10	5 26 11 9 16 12 15 16 10	1		1 1 2 1		55 11 15 10 10 14 16 9	9.0 1 8.3 1 8.3 1 3.7 1 4.3 1 4.7 1 8.9 1 1.4 2 6.7
	491 492 493 495 495 496 497 498 499 500	4 13 10 23 24 14 16 18 9 20	. 4 12 223 13 13 18 92 12	1 1 1 1 5	1 1 1	3	4 13 10 23 24 14 16 18 9 20	88	3	4 12 10 23 24 13 14 18 19 17	4 12 10 23 24 13 13 18 9 17			1111	7 8.0 0	3 12 21 22 14 13 18 12	110 113 157 139 1237 107 107 107 107
	501 503 504 505 506 507 508	14 8 49 25 7 16 30	11 7 29 18 4 10 23	2 20 7 25 7		1	14 8 49 25 7 16 30	5		13 8 49 25 6 15 30	13 7 49 25 6 15 30			2 20 7 2 4 6	4 9.9 5 5 9.1 4 6 2.2 5 5 0.8 3	10 28 18 4 9 17	17.7 10.1 9.1 11.3 11.0 1.1.8 8.4

¹For renter - occupied dwelling units and vacant nonseasonal not dilapidated units for rent. ¹For owner - occupied dwelling units and vacant nonseasonal not dilapidated units, for sale only.

EVANSVILLE, IND.

Table 3.-CHARACTERISTICS OF HOUSING FOR BLOCK AREAS, BY BLOCKS: 1950-Con.

		A	ll dwelling an	units by oa ad tenure	cupancy		by co	velling u ndition s ing facili	nd	Oce	upied dwe	lling un	its		ct monthly rent ¹	Value [*] of c unit s	ne-dwelling- tructures
Block area	Block				Vacant non-	Other		No	No		Persons		_		Average		
area 		Total	Owner occupied	Renter occupied	seasonal not dilap., for rent or sale	vacant and non- resident	Number reporting	private bath or dilap.	running water or dilap,	Total	Number reporting	1,51 or more	Occupied by non- white	Number reporting	monthly rent (dollars)	Number reporting	Average value (dollars)
D	509 5112 5112 513 514 515 516 518	466 366 558 554 57 611 3613	28 17 222 20 17 20 21 20 120 43	17 180 286 31 35 398 84	1	1 1 2 6 2 2	45 40 49 537 51 136	4870661787	1	455 400 506 405 405 501 135	455 400 54 48 591 35	1 3 1 1 2 1 7	1	1122 1122 1122 1122 1122 1122 1122 112	4991457 499215562 4596874 4596874 4596874 4650 460	13 8 14 15 10 9 4 9 20 3	831789550656 51776455550 5518606 5518606 5518606 68 68 68 68 18
	519 5221 5223 5223 5223 5225 526 526 527 528	71 56 41 462 28 59 20 15 20	27 23 15 24 13 22 37 13 27	430 261 95 285 112	1 2 1 1	1 1 1 1 1	70 56 41 45 228 28 29 20 14 20	32 8 6 7 2 16 4 3 4	3	7515279939 1122 111	7031 442 279 193 19	11		43 31 260 7 52 52 12 12	4 9 2 5 5 4 4 8 5 7 8 8 5 7 8 5 4 9 7 1 5 7 5 0 4 9 8 6 3 8 0 0 4 7 8 3 4 7 2 5	13 12 13 13 9 20 21 7 3	10,500 9,875 7,588 8,907 6,277 8,900 10,476 8,357 6,833
	529 530 531 532 533 534 535 536 536 537 538	29 26 29 18 22 18 22 17 10 57 11	21 18 19 3 12 10 52 10	7 8 10 6 9 10 7 3 4	1	1	2699826051 1251	3 1 3 3 3	1 1 1	28699727060 121151	28 29 16 19 16 10 50	1		8 6 10 6 8 7 7 3 4	6312 5300 5140 64.66 40.25 38.42 49.23 50.75	16 18 19 3 7 9 6 5 48 10	9.562 8.60045 9.045 6.56600 1.3 1.3 1.5 0 1.5 0 1.5 0 1.5 0 0 0 0 0 0 0 0 0 0 0 0 0 0 0 0 0 0 0
	5345 5442 5442 54434 5445 5445 5445 5447 5448	25 23 25 12 13 43 10 8 10 5	122 22 10 13 8 8 7 7 3	12 20 2 11 1 1 2		1 1 4 1 2	24 225 123 41 10 8 10 5	22		42523 22113 9885	241 25 12 13 9 8 5	1	1	12 20 3 2 11 1 2	6 1.4 1 5 1.2 5 6 2.6 6 6 9.6 3	12 10 11 25 8 7 7 3	10.983 9.850 11.563 9.012 11.375 10.000 14.928 11.833
	5450 5551 55534 5553 5556 5556 5556 5558	12 12 37 10 16 25 10 8	11 11 3 10 8 16 22 9 6	1 1 3 1 2	1	1	11 12 7 10 10 24 10 8	2 1 3 2	2	122 132 108 125 120 120 108	11 12 5 10 15 25 10 8	1		1 3 1 2	5 6.6 6	99350861196	17,277 14,111 10,666 10,900 25,300 16,260 12,061 18,33 18,06 18,35
	559 560 561 562 563 563	61 44 21 28 52 1	26 28 20 28 43	33 16 1 9	1	1	61 44 21 28 52	3 15	3	59 44 21 28 52	59 44 21 28 52			33 15 1 7	7 2.39 6 3.8 0 3 8.5 7	21 7 20 26 43	7,036 7,842 8,640 9,923 7,683
	566 568 570 571	11 122 33 26	10 97 14 12	1 21 19 13	2	8	11 120 33 26	2 12	8	11 110 33 25	11 116 33 25	1		1 20 19 14	51.75 42.15 58.21	10 98 5 2	7.880 7.814 4.960
	572 573 574 575 576 578 578 578 581 582	36 55 29 16 19 22 13 5	16 25 14 15 18 7 17 12 8 5	20 30 15 1 5 1		1	36 55 28 16 18 7 21 19 5	4	312	3596978295	365 286 197 22 197 22 5	1 2 3 1 1		20 30 15 1 4 1	5 4.3 5 5 4.2 6 6 7.2 0 5 0.0 0	36 8 15 177 152 8 5	6.3.2.3.2.6.7 6.3.2.3.2.6.7 7.6.6.7.0.6.6.5.7 6.6.5.7.6 8.7.6.5 8.7.6 8.7.6 7.6 8.7.6 7.6 8.7.6 7.6 8.7.6 7.6 8.7.6 7.6 8.7.6 8.7.6 7.6 8.7.7 6.6 8.7.7 6.6 8.7.7 6.6 8.7.7 6.6 7.6 7.6 7.6 7.6 7.6 7.6 7.6 7.6
	586	6 11 16 11	6 10 15 7	3	1	1	6 11 16 11	1	1	6 10 15 10	6 10 15 10	1		2		10 16 7	6,133 7,160 7,700 7,071
	587 588 589 590 591 592	1 9 12 9 17 21	9 11 7 16 16	1 4		1 2 1	9 12 9 17 21			9 11 7 17 20	9 11 7 17 20			1 4	51.75	8 10 7 16 13	8,500 9,100 11,271 7,731 7,500
	593 594 595 596 597 598 599	18 41 24 27 28 35 33	16 33 18 22 27 28 18	1 8 6 4 1 7 15		1	17 41 24 27 28 35 33	3 3 1 1 9	3 1 1 1	17 41 24 28 35 33	17 41 24 26 27 34 33	2		1 8 5 4 1 7 1 4	3612 4460 28.75 44.28 44.28 44.14	192611541 2881	6,581 5,981 5,906 5,123 10,172 9,741 7,809

For renter - occupied dwelling units and vacant nonseasonal not dilapidated units for rent. For owner - occupied dwelling units and vacant nonseasonal not dilapidated units for sale only.

Table 3.--CHARACTERISTICS OF HOUSING FOR BLOCK AREAS, BY BLOCKS: 1950-Con.

		A	ll dwelling ar	units by o id tenure	ceupancy		by co	welling u indition a	ind	Oc	cupied dwe	lling un	its		ent ¹	Value [*] of c unit s	one-dwellin tructures
Block	Block				Vacant non-	Other	Protection		No	· · · · ·	Persona						
area		Total	Owner occupied	Renter	seasonal not dilap., for rent or sale		Number reporting	No private bath or dilap.	running water or dilap.	Total	Number	1.51 or more	Occupied by non- white	Number reporting	Average monthly rent (dollars)	Number reporting	Averag value (dollars)
D	600 601 602 603 604 605 606 607 608 609	343307833 563355347	25683809540 2329540	8859177888 19177888 1914	1	1 1 1	5455078257 5225078257	43374133550 1 21 20	8 8 8 8	3432976324 3225535534	2432976324 3225535524	1 2 2 1		7859967684 1212514	47,42 42,520 46,47 41,34 44,344 36,85 35,55 34,42	17 14 17 25 18 13 16 10 26	68785555577 8906306555555555555577 850578755777
	610 611 612 613 614 615 616 617 618 619	43 24 34 27 27 15 27 15 215 215 215 13 16 13	29 18 27 19 24 11 17 10 14 9	14 67 63 33 5 13	1 1	1 1 1	42 34 27 15 25 21 23 10 13	24	2 1 1 1 1	424 327 122 122 122 122 122 122 122	42 24 34 25 27 120 23 15 12	2 1 1 1		10 465555513	5210 44.75 58.33 80.00 48.33 40.00 47.33 41.80 33.33	26 16 23 18 22 12 16 18 13 9	728 745 733 950 853 543 555 536 88 556 88 556 88
	620 621 622 623 623 623 623 623 622 622 622 622	257 121 223 327 55	23 13 29 20 20 25 22 20 4 5	1 3 2 4 3 6 9 6 1	1	1	25 17 21 24 22 31 31 27 5	1122465	2 2 1	261 223 231 225 5	24 16 24 20 30 29 26 5 5	1 1 1	1	1 3 2 4 3 5 9 5 1	5 4.3 3 5 2.0 0 2 8.3 3 2 1.0 0 3 5.4 4 3 8.0 0	23 14 19 20 19 25 10 35	8.81 6.46 5.7 6.09 5.1 6.9 5.4 5.9 5.4 5.9 5.4 1.6.0 1.3.80
	65334 65334 65356 65566 65666 65666 65666 65666 65666 65666 65666 65666 656666 656666 656666 6566666 6566666 65666666	194 121 271 157 157 30	15 14 13 36 12 29 18 15	3 11 14 6 3 24 11 13	1 2 1 2 2 1	1 2 1	19 14 21 26 50 13 15 53 30 30	1 7 4 5 2 1 1 6 5	1 4 2 7 1 1	18 14 19 26 50 15 53 29 28	18 14 19 25 47 14 15 29 28	1 3 1 8		3 6 11 15 5 3 23 13 13	6 4.3 3 4 2.1 6 4 7.2 7 4 7.0 0 3 3.0 0 3 0.0 0 3 9.6 9 4 0.6 9 3 4.0 7	14 14 18 26 70 23 15 13	1185 64 554 755 663 663 48
	6644567 6644567 664467 6644501	422 9422 500 15	25 14 26 18 18 12 12 12 12 12	1659 264 264 256 164 3	1 2 1	11	41 32 45 22 45 22 40 75	11 15 3 5 11 5	3 1 3 5	41 390 422 250 325 15	41 85 432 22 50 326 15	1 1 1	1	17 14 28 25 14 3	4 6.1 1 4 5.2 8 5 5.6 3 4 1.7 7 3 4.6 6 2 7.0 0 4 1.7 2 4 3.8 5 5 5.0 0	16 10 24 19 14 17 11 122 10	6.2 4.8 8.5 5.5 5.6 6.1 1 2.0 7.8 8.0
- - -	653 655 655 655 655 655 655 655 665 665	1123 136136 1372	11 72 17 11 14 15 56 18	4 4 2 26 17 8	1		1123136137 2113727	11 12 2	1	15 112 21 15 15 15 15 15 15 15 15 15 15 15 15 15	15 11 12 31 13 16 31 73 26	1 2	-	4 3 4 2 2 1 5 1 7 8	4 2,5 0 8 3,3 3 7 5,0 0 4 8,3 3 3 2,2 3 4 7,5 0	7 5 1 2 16 10 14 5 5 17	8.3 1 5.7 1 5.1 8.0 8.3 1 3.1 5.3 6.2
	662 663 665 665 666 667 668 669 671	33 497 497 1063 1163	19 20 13 19 12 17 24 12 18	143 167 230 182 4	1	2 2 1 1	329 47 338 47 10 52	9 15 9 4 9 4 9 7 1 4	5 10 2 11 5 1	33 439 465 372 40 162 22	333945 349 445 562 162 122	1 3 8 4 2 1	6 1 11 6	123 155 219 172 4	30.25 31.34 48.33 54.00 44.47 27.21 26.05 41.25 56.25	17 17 10 5 12 21 7 9 17	37 39 70 120 620 64 60 66 67 6
	672 673 674 675 676 677 678 678 679 681 681	37 19 18 15 13 8 7 11	29 6 16 13 10 8 5 10	84 2 2 2 3 1	1	1	37 19 17 18 8 7 19 119	1 2 1	1	37 10 18 15 13 7 10	37 10 17 15 13 8 7 10	1		8 3 1 1 3 2 1	6 5.5 0 4 9.0 0 6 9.6 6	27 6 5 15 13 8 8 5 10 9	8.5 9.2 1.1.8 1.4.5 1.3.2 1.0.0 9.9 9.3 9.3 8.3
	682 683 684 685 686 686 687 688	1 2 2 2 1 0 1 7 1 3 6	9 3 16 9 16 10 4	3 5 1 1 1	1	1 2 1	1 2 2 2 1 0 1 7 1 5 6	1		12 210 16 15	1 2 3 1 2 1 0 6 1 5 1 5	1		3 5 1 1 1	61.00 68.00	9 3 15 9 17 10 4	6.8 6.0 7.0 7.1 6.8 7.1

¹For renter - occupied dwelling units and vacant nonseasonal not dilapidated units, for rent. ³For owner - occupied dwelling units and vacant nonseasonal not dilapidated units, for sale only.

EVANSVILLE, IND.

Table 3.-CHARACTERISTICS OF HOUSING FOR BLOCK AREAS, BY BLOCKS: 1950-Con.

٨

		Al	l dwelling an	units by o d tenure	cupancy		by co	velling u ndition a ing facili	nd	Oce	cupied dwe	lling un	ita		ct monthly rent ¹		no-dwelling tructures
Block area	Block				Vacant non-	Other		No	No	·	Persons				Average	·	
A164		Total	Owner occupied	Renter occupied	seasonal not dilap., for rent or sale	vacant and non- resident	Number reporting	private bath or dilap.	running water or dilap,	Total	Number reporting	1.51 or more	Occupied by non- white	Number reporting	monthly rent (dollars)	Number reporting	Average value (dollars)
D	6890 691 692 693 695 695 695 697 698	18 11 24 69 27 34 12	15 7 20 5 3 24 13 10	3 4 1 1 6 3 16 2		1	17 11 21 4 6 9 27 29 4 12	1: 1: 1.	1	181 112 8 97 23 4 23 12	181 211 24 69 236 236 12	2		3 4 1 5 3 16 1	5 5.00 4 8.7 5 5 8.00 6 5.3 3 5 5.3 7	15 2034 231 114 8	7.52 8.65 9.65 9.87 13.85 10.75 1.1.62
	6999 700 701 702 703 704 705 706 707 708	29 23 31 42 14 17 13 16 21	24 17 82 25 10 3 5 8 16	5 5 9 13 4 14 7 8 4	1	4	25 22 30 39 13 17 13 16 21	3 5 2 6 1 2 3 5	1 3 1	29291 39291 3184 117260	29 22 31 38 14 17 12 20	1 22 3	1 1 4	5 5 1 8 2 4 1 4 7 8 5	62.60 51.80 57.37 531.25 42.00 142.85 262.5 44.40	20 17 206 206 23 8 14	10,40 8,40 7,56 6,29 6,41 4,50 3,21 5,35
	709 710 711 712 713 714 715 716 717 718	24 131 229 235 245 35 35	15 15 25 15 11 26 11 26 34 27	926 159 15 15 15 7	1	1 3 2	24 16 30 23 22 29 21 45 32 55	6 4 18 22 27 19 8 1	12 12 22 16 1	8151387 1487 8288 8453 8	24 15 31 227 227 242 34 34 54	6 2 5 2 1	23 21 27 21	8 1 15 15 14 8 7 7	4 2 1 2 3 5.7 5 1 8 1 5 2 1 7 2 6 1 5 4 2 3 5 1 2 5 0 1 4 6 1 1 4	1327316915 11 222	512694 2694 201994 2199739 157190 790
· · .	719 720 721 722 723 724 725 726 727 728	231 218 250 25 281 252 253 11	19 13 14 13 29 22 10 8	4 8 4 1.8 1.1 5 1.8 2 2	1.	1. 1. 11	23; 21; 18 21; 50; 39; 2;5; 12; 10;	2 1 1 4 2 6 2 2	1	23 218 1907 282 1107 1107 1107	22 20 18 29 40 26 18 12 9	21111		4 8 4 9 1 1 5 8 1 1 2 1 1 2 1	4 8.2 5 5 4.0 0 4 8.7 5 5 0.5 2 5 0.5 2 4 9.5 4 4 5.4 0 8 7.2 2	17 1103 1107 27 17 97	7,41 7,53 6,73 7,15 6,88 7,6 8,8 7,6 7,6 7,5 7,5 7
	729 7312 7312 7334 735 735 735 737 738	8 107 9 15 22 11 27 24 14	5 5 6 13 19 7 13 16 8	3 2 3 2 3 2 3 2 3 4 1 3 5 5	2	131	8 10 79 152 11 27 24 14	1 2 10 9	131	8 7 9 5 2 1 6 1 3 1 3	8 8 7 9 5 2 1 5 2 1 2 6 2 1 3	112231		34232332 154	59.33 57.50 47.00 56.66 25.00 31.91 49.80 42.25	5 4 6 11 18 7 10 11 4	704 5875 726 601 471 4508 550
	739 740 741 742 743 744 745	1 15 21 10 24 11 36	9 16 8 14 10 2.6	6 5 1 9 10	1	1	15 21 120 210 36	1 1 1 9	2	15 21 9 23 10 36	14 21 922 10 36	1		6 3 1 8 10	5 2.3 3 4 1.0 0 5 5.1 2 3 2.9 0	8 13 13 13 10 22	6.58 6.10 7.81 6.99 5.41 5.42
E	1 3 4 5 8 9 10 11 12 13	6 2 2 7 6 3 7 5 4 0 4 2 2 7 2 7	4 53 6 48 31 39 23 23	2 165 26 6 3 4 2		6 2 2 2 2 2 2	6 226 2 7 4 4 2 7 4 2 7 2 7 2 7 2 7	26 12 1 3	1	6 218 6 74 37 37 42 27 25	6 218 6 3 73 37 42 27 85	22 3		1 6 4 3 2 5 6 3 3 2 8	3335 3133 3412 4466 5233 41.66	3 48 5 36 38 28 29 22 22 22	8,00 4,87 5,20 5,00 5,98 6,04 6,04 6,37
	4567890123 1101223	45 31 29 18 18 14 44 30 7	40 31 22 8 12 30 27 7 16	7	1 1 1 1	1	45 31 29 18 18 14 44 30 7	1 1 2 1	1	44 31 28 16 17 13 30 7 16	43 30 7	1111	1	5 8 4 9 1 12 3	4 6.8 0 5 2 1 2 4 8 2 5 4 2.3 3 4 7.9 1 4 0.0 0	40 31 12 12 30 25 7 19	6.1 4 6.1 8 7.4 3 6.5 4 6.3 4 7.0 0 5.9 9 7.2 1 7.6 1
	24 25 26 27 29 31 34	39 43 47 • 38 4 7 2 3	4	2		1 1 3 1	47 38 4	2 3 11 4	- 1 - 4 - 4	38 42 47 36 4 6 3	47 36 4 5	1		10 5 7 8 2	4 0.00 3 4.60 3 7.7 1 3 6 2 5	26 37 38 24 4 2 3	8,61 6,36 7,20 7,53 7,12 7,12

*For owner - occupied dwelling units and vacant nonseasonal not dilapidated units, for sale only.

Table 3.--CHARACTERISTICS OF HOUSING FOR BLOCK AREAS, BY BLOCKS: 1950-Con.

no se Periodo do a	۰ ۲۰۰۱ ۲۰۰۱		ll dwelling ar	units by ou d tenure	cupancy		by co	welling undition a	ind	Oc	supied dwe	lling un	its		ct monthly rent ¹	Value' of o unit s	ne-dwelling tructures
Block area	Block		Owner	Renter	Vacant non- seasonal	Other vacant	Number	No	No		Persons		Occupied	Number	Average monthly	Number	Average
	i a da Secondo	Total	occupied	occupied	not dilap., for rent or sale	and non- resident	reporting	bath or dilap.	water or dilap.	Total	Number reporting	1.51 or more	by non- white	reporting	rent (dollars)	reporting	value (dollars)
		an sugar					• • • •									-	
E	35 36 37	4 1 13	4	2		1	4 13			4 12	4			2		4	6.12 7,56
	38 39 40	21 25 5	20 18 3	1 1 2 3 5	6		21 25 5	2		21 19	21 19 5			1 1 2		19 23 2	7.63 7.48
	43 44 45 46	87 22 4 8	24 17 4 7	3 5 1	-		27 22 4 8	3	1	5 27 28 4 8	27 22 4 8	3		2 5 1	4 3,0 0	24 16 4 7	9,90 8,55 6,62 7,58
n ann Sainte	47	7 7 21	7 2 19	5 2			6 5 21	5 5 12	5	7721	7 5 21	1 2		5 1	3 9.8 0	1	4.51
e da la constante Secondo	50 51 52	5 6 310	4 25	1 2 203	69	13	21 5 6 309	11	2	5 6 228	5 6 227	1 21		1 269	29.65	3 4 12	4,51 6,33 5,75 5,06
	54 55 56	13 13 12	11 13 7	2			13 13 18	3		13 13 18	13 13 12	1		2 4	50.50	11 12 5	6.51 4,29 7,56
	57 58 59	23 14 67	20 11 56	3	3	1	23			23 13	13			3	87.00	20 11 55	5.49 7.40
	60 62 63	19 20 14	14 13 11	4	1	1	66 19 20 14	5	1	64 18 20 13	64 18 20 13	2		10 4 4	67.30 55.50 3625	14 10	9,37 9,19 5,20
	64 65 67	126	- B - 4 - 5	102	30		125		-	106	10	23	4 - 1	122	5 2.3 3 2 8.0 1	9	5,45 6,31
	68 69	11 14 17	13 17	Ĭ			10 14 17	3	-	11 14 17	11 14 17	8		5 1	37.60	5 11 17	6,20 4,95 5,35
	70 71 72	16 15 19 29	14 12 13 25	2 2 6 3	1		16 15 19	12 2	3	16 14 19	16 14 18	1	-	8 20 20	33.66	5 13 18	3,80 7,19 5,70
	73 74 75	29 8 29	25 6 11	8	1	1	29 8 20	1	ī	28 8 19	28			4	7125	8 8 72 72	10.50
- -	78 79 80	11 28 34	10 23 31	1 3 3	1	1	11 28 34	1 3	1	11 26 34	11 26 34	1		28 13 2	5 8.3 3	88 30	7.61 7.90 6.51
. **	81 82	16	10 14	8	· .		16 16	8		16	16	1		e S	4 1.3 3	9 14	4,86
	83 87 88	11 6 16	9 6 11	1	1	1	11 6 16	-3		10 6 15	10 6 15			2 4	4 0.7 5	9 6 11	5,29 6,53 5,25 5,20
	89 90 91 92	137	9 6 14 17	3	11		13 7 17	3	1	12 6 17	12 6 17	1		4 2 7	3 2.7 5	8 7 14	5.37 6.35 5.92
	93	24 7 18	17 7 15	3			24 7 18	5 1 2	4	24 7 18	23 7 18	1		.7 3	3914 34.33	16 7 15	4,73 4,48 6,31
	98 99	55 5	13 3	402	2		55 5	3 4	3	53 5	53 5	1		41	5 0.0 9	10 2	8.35
F	1	17	14	3										1			
4 	23	28 12 8	23 11 8	4		1	14 20 10	10	1 7 2	17 27 12	17 26 12	2 1		3 2 1	41.00	13 22 10	6,30 4,04 4,50
	5 6 7	10 28 65	9 25 52		1		7 9 21	3 8 14	3 6 10	8 9 28	8 9 28	1 1 6		3	1 6.3 3	8 10 24	4.46 3,37 3,38
	10 11 12	11 12 26	5 8 8 8	2		1 1	64 10 12	34 7 8	18 2 4	64 10 12	64 10 12	32		9 N 4	26.33 27.50	49 7 8	3.77 4.45 3.76
	13	7 6	35	17	1		26	1.1	·4	25 3	25	2		18	5311	8 6	3,46 6,33
	15 16 17	13 9 12	12 5 6	4	1	. 3	6 13 9			6 12 9	12	1		1 4	7325	13 5	7,46 6,73 8,94
1.1	18 19 20	18 27 4	2 21	3	11	3	12 18 25	2	[:] 1	6 5 26	6 5 26			3 5	74.33 34.20	6 2 21	8.66 7.21
	21	14	6 8	1	1	4 6	14 9			7. 9	79		-	1 1		78	7,4 2 8,3 0
	23	13 2	4	1	12		1 3			4	4					12 12	6,30 6,50
	26	2 2 5 6	36	2		1	5			5	5		n - 1	8		3	7,36 6,83
	29 33 34	7	ľ 1	5	4	2	7	і		0 1 5	6 1 6			_	7 0.0 0	6 1 1	0,0 3
	35 36	7	1 5	6			9	1	1. 5	7	7	,	I.	5	7 0.0 0	1	4 6 4
	37	15	11	3	1		15	14	13	11 14	11	3		5 3	4 5.4 0 2 3.3 3	12	1.50 1.82

¹For renter - occupied dwelling units and vacant nonseasonal not dilapidated units for rent. ¹For owner - occupied dwelling units and vacant nonseasonal not dilapidated units for sale only.

EVANSVILLE, IND.

Table 3.-CHARACTERISTICS OF HOUSING FOR BLOCK AREAS, BY BLOCKS: 1950-Con.

		. A	l dwelling ar	units by o d tenure	coupancy		by co	welling u ndition a	ind i	Oc	cupied dwe	lling un	its		et monthly rent ⁱ	Value [*] of c unit s	ne-dwelling tructures
Block area	Block				Vacant	Other		No	No		Persons						
		Total	Owner occupied	Renter occupied	seasonal not dilap., for rent or sale	vacant and non- resident	Number reporting	private bath or dilap.	running water or dilap,	Total	Number reporting	1.51 or more	Occupied by non- white	Number reporting	Average monthly rent (dollars)	Number reporting	Average válue (dollars)
F	38 39 40 41	11 13 103 13	7 4 72 6	3 9 31 7	1		10 100 13	5 8 72 10	5 8 57 4	10 13 103 13 20	10 13 100 13 20	2 4 2 5 3	6	3 8 8 6	2 2.3 3 2 1.8 7 2 2.9 6 2 3.6 6	4 3 49 4	3.750 2.166 3.769 2.625
	42 43 45 47 48	20 13 32 56	10 7 22 1	10 6 11 10 4 6	:	•	80 13 17 38 56	15 13 17 12	11 8 17 7	20 13 19 32 5 6	20 13 19 32 5 6	4 6 3	•	9 6 10 4 6	2 8.1 1 1 5.3 3 1 5.1 6 3 6.1 0 7 0.0 0 7 0.0 0	10 4 7 14 1	2.790 2.375 1.488 7.176
	492 555 555 556 558 50	6 8 195 875 525	4 4 10 6 11 6 1 3	23134214	1		6 8 10 9 13 6 7 4 5	7 7 12 5 3	3 4 7 2 2	6 7 11 9 15 8 7 5	6 7 11 9 15 8 7 3 5	21212		24 13 4 1 2 1	58.00 35.00 31.25	4 9 6 11 6 1 2	8,100 10,500 2,833 3,600 2,963 3,166 4,233 4,233
-	61 62	22					-										
	64 65 68 71 72 73	24 66 1235 285 15	22 4 115 151 17 1	2 4 8 3 11 4		1 1 1	21 33 13 35 35 25 15	10 3 12 5 27 15	7 3 11 1 19 18	2 10 10 10 10 10 10 10 10 10 10 10 10 10	2 2 5 15 2 3 4 27 15	2 1 4 2 5 2		2 2 4 8 3 8 3	2625 38.00 41.66 19.50 18.66	17 3 9 13 31 16 10	4:1 2 9 3:1 3 3 2:4 0 0 3:5 6 1 3:5 6 0 3:3 5 0 3:3 5 0
	74 75 76	15 14 36	10 9 36	4 5	1		15 14 35	11 12 1	43	14 14 36	14 14 35	33		5 4	3 5.4 0 3 3.5 0	9 9 35	2,94 4,77 6,394
	77 78 79 80 81 82 83	15 12 14 19 25 6	12 8 10 13 19 5	3 4 6 6			152 124 195 26	7 6 14 19 13	5 4 11 19 1	15 124 195 26	15 12 14 19 25 6	1 1 4 6 1		2 2 4 6 1	1 6.0 0 1 6.5 6 2 2,8 3	12 8 9 13 17 5	4.26 4.85 2.77 1.48 7.87 8.26
	84 86 87	883	752	1 2 1		1	773	3	1	8 7	7			1 2 1 1		65	6,65(6,44(
	88 91 92	7615	6 6	1			6	8	2	3 7 6	3 7 6	8				2 4 6	6,500 8,000
	94 95 96 97	16 52 18	1 12 51 15	4	1	1	5 16 52 17	5 9 9	5 5 5	5 16 51 17	5 16 50 17	1	3	4 2 1	8.50	1 11 51 8	3,25 / 6,50 (3,56 /
	99 101 102 103 104 105 106 107	39 182 57 39 82 57	33 84 126 191 47	6 10 25 22 13 13 13	1	8	3681 517 381 35 57	30 16 49 14 39 31 34 34	3 15 43 16 30 25 2	39 18 50 17 38 32 54 7	39 18 49 17 38 8 32 54 7	7 5 15 4 10 8 7	25324 124 199	4 9 23 5 21 13 13 11	2250 2111 1852 1640 1957 17.07 20.72	1 7 19 12 15 7 18 36 7	2.10 92 1.810 1.30 1.30 1.038 4.958 6.71
-	109 110	24	3		1		4	1	1	3	3			- 1			
G	6 7 8 9	22 6 7 20 21	14 56 12 14	8 1 1 8 5		1	2 2 6 7 19 21	11 2 1 3	1 1 1	2 2 6 7 20 20	22 6 7 19 20	1 1 1		7 1 8 5	17.57 41.00 45.60	9 5 6 10 12	4 8 4 4 6 7 6 0 9 5 8 7 7 6 7 0 8 3 9 1
	11 12 13 14 15	20 5 13 23	19 4 7 13	1 1 1 3	2		20 5 8 13	5		20 5 13	20 5 8 13			1 1		18 4 7 13	8,031 7,75(5,921 7,64(
	16 17 18	14 19	18 11 15	34	×	•	23 14 19	6	2	21 14 19	21 14 19	1	1	3 2 2	81.33	14 11 13	6.574 4.590 8.569
	1990 120 120 120 120 120 120 120 120 120 12	8 25 17 26 31 25 10	8 20 10 23 27 17 9	5 7 3 4 7	1	1	8 25 17 20 30 30 10	2 3 6 7 4	1 1 1 1 1	8 25 17 26 31 24 9	8 25 17 26 31 24 9			4 6 2 2 6	44.50 41.83 29.16	8 18 20 24 15 8	6.1 2 7.5 8 9.2 5 7.0 6 5.3 8 5.1 2 4.6 8
	26 27 28	3 22 17	2 15 14	1 6 2	1	1	22 17	2 9 5	: · 3 1	3 21 16	3 81 16	3	vi - 1	1 6 2	2 9.0 0	1 11 11	4,40

¹For renter - occupied dwelling units and vacant nonseasonal not dilapidated units for rent. ¹For owner - occupied dwelling units and vacant nonseasonal not dilapidated units for sale only.

1i

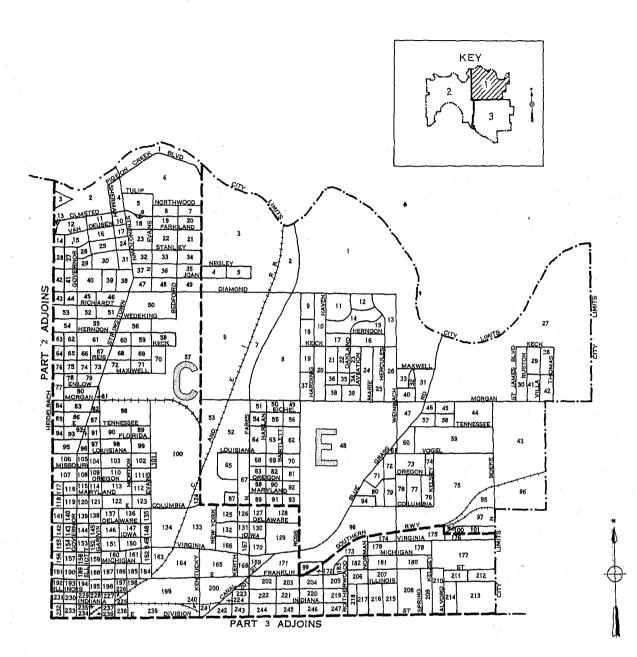
Table 3.-CHARACTERISTICS OF HOUSING FOR BLOCK AREAS, BY BLOCKS: 1950-Con.

. .		A	l dwelling i an	inits by oc d tenure	cupancy		by co	velling un ndition a ing facili	nd	Occ	upied dwel	ling uni	ts	Contra	et monthly rent ⁱ		ne-dwelling- ructures
Block area	Block	Total	Owner occupied	Renter occupied	Vacant non- seasonal not dilap., for rent or sale	Other vacant and non- resident	Number reporting	No private bath or dilap.	No running water or dilap.	Total	Persons room Number reporting	n .	Occupied by non- white	Number reporting	Average monthly rent (dollars)	Number reporting	Average value (dollars)
G	29 30 31 32 33 34	7 21 13 12 4 7	6 20 10 8 4 7	1 1 2 4	1		7 21 12 12 4 7	2 1 5 7 1	8	7 21 12 12 4 7	7 21 12 12 4 7	2		* 1 3 3	8 9.00 3 3.3 3	6 17 9 8 4 7	4.833 6.411 3.944 4.375 1.2.125 6.142
	35 36 37 38	18 16 19 21	15 6 19 13	10 . 6	1	1	17 16 19 21	1 5 5 1 16	: 2 5	18 16 19 19	18 16 19 19	1 3	×	3 9	30.00 34.33 16.25	14 4 19 14	3,878 5,250 5,463 3,750
	39 40 41 42 43 44 45 46 47 48	4 8 14 15 16 16 12	2 5 10 11 14 12 9 10	1 22 4 7 4 5 2	1	1 1 1 2	4 14 14 15 21 16 16 12	1 8 7 5 6 3 9 1	1 1 2 1	3 724 115 125 126 127 128 128	3 7 12 14 15 20 16 14 12	1 1 2 1		1 11336758	2 1.6 6 3 5.0 0 4 3.0 0 3 4.3 3 2 0.0 0	2 5 9 9 11 10 9 10	3,500 5,777 3,888 4,255 5,077 4,470 5,111 5,380
	49 50 51	11 2 5	1 8 5	13	1		3 11 5	6		2 11 5	2 11 5	1.		13	3 6.0 0	2 7 4	5.000 5.125
	52 53 54 55 56 57 58	5 1 21 15 9 41 9	17 11 6 24 7	4 3 17 2		1	21 15 9 40 9	1 5 4 12 4	1	21 14 9 41 9	3 21 14 9 41 9	2		3 3 3 17 2	27.66 26.66 45.00 40.35	14 10 21 6	3,965 3,900 5,375 4,452 4,450
	59 601 622 63 64 667 68 69	14 16 11 8 17 8 19 9 5 2	11 12 9 8 10 7 13 7 2	3 4 1 5 1 6 8 3	1	1	14 16 10 7 16 8 19 9 5	10 7 4 6 17 5 4	3 3 1 1 5	14 16 10 8 15 8 19 9 5	14 16 10 8 15 8 19 9 5	211		3 3 1 5 6 8 3	2 6.6 6 1 9.3 3 2 6.0 0 1 6.8 3 4 4.0 0	10 117 897 136 1	3,830 4,454 4,428 5,218 5,244 4,314 3,314 3,315 4,700
	70 71 72 73 74 76	13 9 13 15 15 14	5 4 8 14 14 6	8 4 5 1 1 8	1		13 9 13 14 15 10	9 7 4 3 5	3 1 4 1	13 8 13 15 15 14	13 8 13 15 15 14	2	1	6 3 5 1 1 8	19.50 43.33 18.80 21.62	3 3 1 2 1 4 3	2500 2566 4462 4966 4771 5500
H 1990 - 1990 1990 - 1990 1990 - 1990 1990 - 1990	5 6 8 10 11 12 15 16 18 19	8 3 12 47 3 47 3 47 5 47 1 1	4 34	1 5 12 1 3 1 1 3		8	8 3 4 5 3 4 5 3 4 7	4 3 3 6 1 4 6	4 3 1 1 2 3	83 12 45 34 5 47 47	8 3 4 5 3 4 5 4 7 4 7	2 1 1 3 4		1 5 11 3 1 1	28.00 36.45 38.33 2818	. 8 1 7 23 30 4 30	6.000 6.857 9.688 8.000 7.500 6.833
	20 21 23	8	6 8	2			8	4	2	- 8 - 8	8 8			2		5 8	5.100 6.437
	24 26 28 30	10 30 1 30	33	1 8 3		1	9 30 29	5	1	9 30 29	9 30 29			1 8 2	3 6.8 7	8 18 25	8.312 7.083 10.600
	33 36	10 22 4	9	13		5	29 21 4	1		10 20 4	10 20 4			12		14 4	7,444 14,900 8,125
	39 40 41 42 47 49 50	89 68 42 5 26 3 2	33 2 19	35 22 9 2 7	2	8	83 68 42 5 26 3	23 42 1 2 6	14 11 2 6	89 64 42 4 26 3	4	11 1	. 7	32 18 8 3 6	4096 2116 61.75 17.66 23.50	32 31 1	6.095 5.506 7.661 6.700 5.333
	51 52 53	38	29	8 1 4	1	• •	38 4 9	1 1 5	1 4	37 4 13	37 4 13	2		8 1 4	4 4.0 0 1 4.5 0	2	8.660 7.025
	54 55 65	7 6 27	4	3 8 7	1	1	7 6 27	4 1 5	4 1 5	7 6 25		1		3 2 7	16.33 68.71	2	5.500 15.500

¹For renter - occupied dwelling units and vacant nonseasonal not dilapidated units for rent. ⁴For owner - occupied dwelling units and vacant nonseasonal not dilapidated units, for sale only.

14 C 14 ю 1. 1 ł

PART 1 OF 3 PARTS



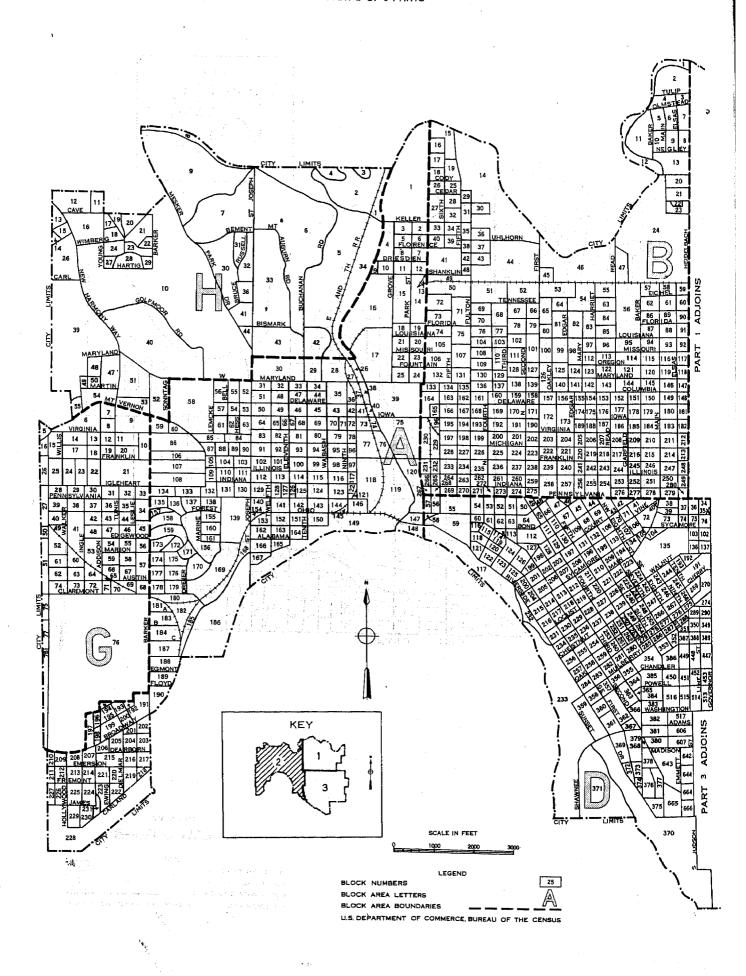
SCALE IN FEET

BLOCK NUMBERS



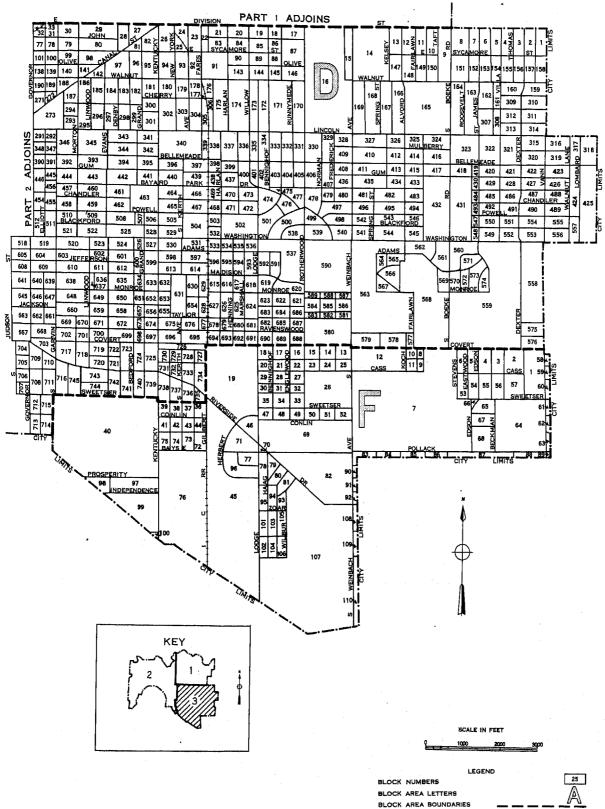
BLOCK AREA LETTERS BLOCK AREA BOUNDARIES U.S. DEPARTMENT OF COMMERCE, BUREAU OF THE CENSUS

EVANSVILLE, INDIANA, BY BLOCKS: 1950 PART 2 OF 3 PARTS



EVANSVILLE, INDIANA, BY BLOCKS: 1950


PART 3 OF 3 PARTS



U.S. DEPARTMENT OF COMMERCE, BUREAU OF THE CENSUS

1950 UNITED STATES CENSUS OF HOUSING

U.S. DEPARTMENT OF COMMERCE - BUREAU OF THE CENSUS



FALL RIVER, MASS. STATISTICS

U. S. CENSUS OF HOUSING: 1950

Volume

- I General Characteristics
- **II** Nonfarm Housing Characteristics
- III Farm Housing Characteristics
- IV Residential Financing
- V Block Statistics
 - Housing statistics for census tracts are to be included in the **Population** reports on census tracts.

U. S. CENSUS OF POPULATION: 1950

Volume

n

I Number of Inhabitants

II Characteristics of the Population

Succeeding volumes will cover the following subjects:

Census Tracts, Nativity and Parentage, Nonwhite Population by Race, Persons of Spanish Surname, Institutional Population, Differential Fertility, Labor Force Characteristics, Occupation, Industry, Income, Internal Migration, Education, Characteristics of Families and Households.

UNITED STATES CENSUS of HOUSING : 1950

U.S. DEPARTMENT OF COMMERCE CHARLES SAWYER, Secretary BUREAU OF THE CENSUS ROY V. PEEL, Director



BLOCK STATISTICS

FALL RIVER MASSACHUSETTS

Prepared under the supervision of


Howard G. Brunsman, Chief

Population and Housing Division

1950 HOUSING CENSUS REPORT VOLUME V, PART 63

UNITED STATES GOVERNMENT PRINTING OFFICE 1951

BLOCKS · WARDS





BUREAU OF THE CENSUS

ROY V. PEEL, Director

A. Ross Eckler, Deputy Director

HOWARD C. GRIEVES, Assistant Director CONRAD TAEUBER, Assistant Director MORRIS H. HANSEN, Assistant Director for Statistical Standards ROBERT Y. PHILLIPS, Assistant Director for Operations CALVERT L. DEDRICK, Coordinator, International Statistics FRANK R. WILSON, Information Assistant to the Director

Population and Housing Division-

HOWARD G. BRUNSMAN, Chief WAYNE F. DAUGHERTY, Assistant Chief for Housing ROBERT B. VOIGHT, Assistant Chief for Operations HENRY S. SHRYOCK, Jr., Assistant Chief for Population Edwin D. GOLDFIELD, Program Coordinator

Quality and Equipment Statistics—Robert C. Hamer, Chief Inventory Statistics—Carl A. S. Coan, Chief Developmental Programs—J. Hugh Rose, Chief Residential Financing—Junia H. Honnold, Chief Territories and Possessions—Joel Williams, Chief Statistical Sampling—Joseph Steinberg, Chief Statistical Procedure—Morton A. Meyer, Chief Processing Operations—Milton D. Lieberman, Chief

Administrative Service Division—WALTER L. KEHRES, Chief Agriculture Division—RAY HURLEY, Chief Budget Officer—CHARLES H. ALEXANDER Business Division—HARVEY KAILIN, Acting Chief Field Division—Lowell T. GALT, Chief Foreign Trade Division—J. Edward ELY, Chief Geography Division—CLARENCE E. BATSCHELET, Chief Governments Division—CLARENCE E. BATSCHELET, Chief Industry Division—MAXWELL R. CONKLIN, Chief Machine Tabulation Division—C. F. VAN AKEN, Chief Personnel Division—HELEN D. ALMON, Chief

SUGGESTED IDENTIFICATION

U. S. Bureau of the Census. U. S. Census of Housing: 1950. Vol. V, Block Statistics, Part 63. U. S. Government Printing Office, Washington, D. C., 1952.

For sale by the Superintendent of Documents, U. S. Government Printing Office, Washington 25, D. C., or any of the Field Offices of the Department of Commerce Price 15 cents

IV

PREFACE

This report presents statistics on characteristics of dwelling units by blocks for the city. The tabulations are based on data from the 1950 Census of Housing, taken as of April 1, 1950. Authorization for the 1950 Census of Housing as part of the Seventeenth Decennial Census was provided by the Housing Act of 1949, approved July 15, 1949.

The major portion of the information compiled from the 1950 Census of Housing appears in Volume I, General Characteristics; Volume II, Nonfarm Housing Characteristics; Volume II, Farm Housing Characteristics; Volume IV, Residential Financing; and Volume V, Block Statistics. Volume V consists of separate reports, issued as bulletins for each of the 209 cities which in 1940 or in a subsequent census had a population of 50,000 or more. These reports will not be bound into a single publication.

The subjects covered in both the 1950 and 1940 reports on characteristics of dwelling units by blocks are substantially similar.

This report was prepared under the direction of Howard G. Brunsman, Chief, Population and Housing Division, and Wayne F. Daugherty, Assistant Chief for Housing. Robert C. Hamer, Chief, Quality and Equipment Statistics Section, was in charge of coordinating the content and the format of the report with assistance from Carl A. S. Coan, Chief, Inventory Statistics Section; Floyd D. McNaughtor Chief, Equipment and Facilities Unit; Beulah Washabaugh, Chief, Tenure and Vacancy Unit; and Walter A. Hines. The compilation of the statistics was under the supervision of Robert B. Voight, Assistant Chief for Operations.

The collection of the information on which these statistics are based was under the supervision of Lowell T. Galt, Chief, Field Division. The geographic work, including the assignment of all block numbers and the preparation of maps, was under the supervision of Clarence E. Batschelet, Chief, Geography Division. The data were tabulated under the supervision of C. F. Van Aken, Chief, Machine Tabulation Division.

January 1952.

v

CONTENTS

INTRODUCTION

(ieneral	Page 1
Related reports	1
Use of data	. 1
Comparability with 1940 Housing Census data	. 1
Definitions and explanations	. 1
Dwelling unit	1
Occupancy and tenure	. 2
Condition and plumbing facilities.	. 2

Definitions and explanations—Continued	Page
Persons per room.	2
Color of occupants	
Contract monthly rent	2
Value of one-dwelling-unit structures	
Number reporting	2
Block identification	2

T'ABLES

	Page
Table 1Characteristics of housing for the city: 1950	3
Table 2Characteristics of housing by wards: 1950	3
Table 3.—Characteristics of housing for wards, by blocks: 1950	-4

Map of city, by blocks, appears following last page of tables.

γı

BLOCK STATISTICS

INTRODUCTION

GENERAL

Volume V of the Reports on Housing consists of a separate report for each of the 209 cities which in 1940, or in a subsequent census prior to 1950, had a population of 50,000 or more. Each report presents for the city, by blocks, tabulations for a limited number of subjects obtained in the Census of Housing. The subjects in these reports are similar to those in the block statistics supplements to Volume I of the reports of the 1940 Census of Housing. The subjects in this report present the number of dwelling units classified by occupancy and tenure, condition and plumbing facilities, persons per room, color of occupants, average contract monthly rent of renter-occupied and selected vacant units, and the average value of one-dwelling-unit owner-occupied and selected vacant structures. In table 1, the statistics for these subjects are summarized for the city. Table 2 contains the statistics for wards; these are the only statistics for wards that will be published from the 1950 Census of Housing. In table 3, the data are presented by blocks within wards and block areas. Maps identifying the location of each block and the ward boundaries are a part of this report.

Related reports.—Related statistics for this city are contained in the Reports on Housing, Volume I, General Characteristics; and in the Reports on Population, Volume I, Number of Inhabitants, and Volume II, Characteristics of the Population.

The Reports on Housing for each State in Volume I present data on the characteristics of dwelling units for the State by residence (urban, rural nonfarm, and rural farm), for standard metropolitan areas, urbanized areas, counties, for urban places, places of 1,000 to 2,500 inhabitants, and rural-nonfarm and ruralfarm dwelling units for each county. Each report includes the following subjects: occupancy, tenure, race of occupants, type of structure, year built, condition and plumbing facilities, water supply, tollet and bathing facilities, number of rooms, number of persons, persons per room, electric lighting, heating equipment, heating and cooking fuels, refrigeration equipment, kitchen sink, radio, television, and, for nonfarm units, the contract monthly rent, gross monthly rent, and value of one-dwelling-unit structures.

Volume I of the Reports on Population shows the 1950 population of each county and of each minor civil division within the county. It also contains figures for each incorporated place, for each unincorporated place with 1,000 or more inhabitants, and for incorporated places of 5,000 or more by wards. A special series of tables presents data for each urbanized area giving the incorporated places and portions of minor civil divisions within it.

Volume II of the 1950 Population Reports contains statistics on the general characteristics of the population. Chapter A of this volume repeats the figures on number of inhabitants as shown in Volume I; Chapter B presents demographic, economic, and social characteristics of the population; and Chapter C gives more detailed cross-classifications for States and large cities and standard metropolitan areas.

Use of data.—The tabulation of housing characteristics for areas as small as city blocks provides descriptive material of considerable value for technical studies of housing in the city. The statistics will be useful in compiling totals for special types of areas that may be defined to meet the requirements of individual investigators. Users of the data should bear in mind that in practically all cases the data for a given block represent the work of only one enumerator. Consequently, housing characteristics for blocks are subject to a wider margin of error than is to be expected in the figures for tracts or wards which represent returns made by a number of enumerators. Misinterpretation of instructions by one enumerator may cause a significant bias in the statistics for a block even though it may have a negligible effect upon the figures for larger areas. In particular, the enumeration of "condition" depended to a considerable extent upon the judgment of the individual enumerator. Also, failure to indicate the correct block number for a significant number of dwelling units may introduce errors into the block data.

Comparability with 1940 Housing Census data.—In the 1940 Census of Housing, reports entitled "Block Statistics" were issued as supplements to the first series of Housing bulletins. These supplements consisted of separate reports for each of the 191 eities which had 50,000 inhabitants or more in 1930.

In the 1950 reports, the block numbers used are different, in most cases, from those used in the 1940 reports. Therefore, to compare 1940 and 1950 data for a given block, it is necessary to locate the block on the maps to obtain the corresponding 1940 and 1950 block numbers.

The subjects in both the 1940 and 1950 reports are substantially similar. However, data on number of structures, year built, and mortgage status have been omitted from the 1950 report. Furthermore, in the 1940 reports average contract or estimated monthly rent was reported for all dwelling units while in 1950 average contract monthly rent is reported for some, and average value for other, dwelling units.

DEFINITIONS AND EXPLANATIONS

More detailed and complete definitions are presented in Volume I of the Housing Reports.

Dwelling unit.—In general, a dwelling unit is a group of rooms or a single room, occupied or intended for occupancy as separate living quarters, by a family or other group of persons living together or by a person living alone.

A group of rooms, occupied or intended for occupancy as separate living quarters, is a dwelling unit if it has separate cooking equipment or a separate entrance. A single room, occupied or intended for occupancy as separate living quarters, is a dwelling unit if it has separate cooking equipment or if it constitutes the only living quarters in the structure. Also, each apartment in a regular apartment house is a dwelling unit even though it may not have separate cooking equipment. Excluded from the dwelling unit count are large rooming houses, institutions, dormitories, and transient hotels and tourist courts.

In the 1940 Census, a dwelling unit was defined as the living quarters occupied or intended for occupancy by one household. A household consisted of a family or other group of persons living together with common housekeeping arrangements, or a person living entirely alone. However, the enumerator was not explicitly instructed to define rooms as dwelling units on the basis of cooking equipment or separate entrance.

The number of dwelling units in the 1950 Census may be regarded as comparable with the number of dwelling units in the 1940 Census. Some living quarters may have been classified as separate dwelling units in the one census and not in the other. Further, in the 1950 Census, living quarters with five or more

1

lodgers were not tabulated as dwelling units; generally, such quarters were included in the 1940 dwelling unit count. However, the net effect of these changes is probably small.

Occupancy and tenure.—Dwelling units are classified by occupancy and tenure into four groups: owner-occupied; renter-occupied; vacant nonseasonal not dilapidated, for rent or sale; and other vacant and nonresident. A dwelling unit is classified as owner-occupied if it was owned wholly or in part by the head of the household or by some related member of his family living in the dwelling unit. All other occupied units are classified as renter-occupied whether or not cash rent was actually paid for living quarters. Rent-free units and living accommodations received in payment for services performed are thus included with the renter-occupied units.

A dwelling unit is considered vacant if no persons are living in it at the time of enumeration. New units not yet occupied were enumerated as vacant dwelling units if construction had proceeded to the extent that all the exterior windows and doors were installed and final usable floors were in place. The classification "Vacant nonseasonal not dilapidated, for rent or sale" is descriptive of the vacant dwelling units reported in this classification. "Other vacant and nonresident" units include all dilapidated and seasonal vacant units as well as the not dilapidated units which were not for rent or sale.

Because of changes in enumeration procedures, the counts of total vacant units in 1940 and 1950 are not strictly comparable. In 1940, vacant units were enumerated if they were habitable; units uninhabitable and beyond repair were excluded from the enumeration. In 1950, units were included regardless of condition if they were intended for occupancy as living quarters. Therefore, no comparison should be made between the data on "vacant nonseasonal not dilapidated, for rent or sale" units from the 1950 Census and data in the 1940 Census reports.

In both censuses, dwelling units occupied entirely by nonresidents were included with vacant units not for rent or sale. Trailers, tents, houseboats, and railroad cars which were vacant were excluded from the dwelling unit inventory in both 1950 and 1940.

Condition and plumbing facilities.—Data on condition of a dwelling unit are shown in combination with data for selected plumbing facilities and are, therefore, limited to units for which both condition and plumbing facilities are reported. Plumbing facilities include water supply, toilet facilities, and bathing facilities.

The category "with private bath" includes those dwelling units reported with both a flush toilet and a bathtub or shower inside the structure for the exclusive use of the occupants of the unit. The category "no private bath" includes those dwelling units not having private flush toilet or not having private bathing facilities. The "no running water" category includes units with only piped running water outside the structure or with only other sources such as a hand pump.

A dwelling unit is "dilapidated" when it is run-down or neglected, or is of inadequate original construction, so that it does not provide adequate shelter or protection against the elements or it endangers the safety of the occupants.

Persons per room.—The number of persons per room has been computed for each occupied dwelling unit by dividing the number of persons in the dwelling unit by the number of rooms in the dwelling unit. All persons enumerated in the Population Census as members of the household (including lodgers, servants, and other nonrelated persons) are counted in determining the number of persons that occupy the dwelling unit. The number of rooms in the dwelling unit includes all rooms available for living quarters throughout the year. Not counted as rooms are bathrooms, closets, pantries, halls, screened porches, and unfinished rooms in the basement and attic.

Color of occupants.—Occupied dwelling units are classified by color of head of household according to the definition used in the 1950 Census of Population. The group designated as "nonwhite" consists of Negroes, Indians, Japanese, Chinese, and other nonwhite races. Fersons who are not definitely Indian or of other nonwhite race are classified as white.

Contract monthly rent.—Contract monthly rent is the rent, at the time of enumeration, contracted for by the renter regardless of whether it includes furniture, heating fuel, electricity, cooking fuel, water, or personal services.

Monthly rent for vacant dwelling units is the amount asked for the dwelling unit at the time of enumeration. The average monthly rent relates to renter-occupied dwelling units and vacant nonseasonal not dilapidated units for rent. Dwelling units which are occupied "rent-free" are not included with the units reporting rent.

Value of one-dwelling-unit structures.—Average value is shown for owner-occupied dwelling units and vacant nonsensonal net dilapidated units which are for sale only. Value is shown only if the unit is in a one-dwelling-unit structure without business and if it is the only dwelling unit included in the property. The value represents the amount for which the owner estimates that the property, including such land as belongs with it, would sell under ordinary conditions and not at a forced sale. For vacant units, value is the sale price asked by the owner.

Number reporting.—Occupancy and tenure are reported for all dwelling units, and color of occupants is reported for all occupied units. The corresponding distributions for these subjects in table 1 are based on all dwelling units and on occupied units, respectively. For all other subjects, the distributions are based on the units for which the specific characteristics are reported, that is, the "Number reporting."

The number of dwelling units for which the enumerator obtained no report on a particular item is shown for the city totals only; however, the number "not reported" can easily be derived for each area in tables 2 and 3 by subtracting the number reporting from the total number of dwelling units (or total occupied).

Block identification.—A map or series of maps is included in this report showing block numbers for each block, number and letter designations for wards and block areas, and the names of principal streets.

Blocks are identified by serial numbers, a separate series of numbers being used for each ward or for a group of wards. Thus, the location of each block for which data are presented in table 3 may be determined by referring to the ward and block number shown on the map. Similarly, data for a specific block may be located in the table by reference to the map for the identification numbers of the ward and block.

In some cities "block areas" have been established to facultate the numbering of blocks in groups of less than 1,000. This may cause a break in the sequence of block numbers within a ward. Where this occurs each part of the ward that is in a separate block area is distinguished on the map, and in the table the data are shown for blocks in numerical order within each block area section of the ward. When a boundary of a ward cuts through a block separating the block into segments, the statistics for each segment are tabulated in the ward in which it is physically located on the map. In such cases, to obtain the statistics for all segments.

If no dwelling units are reported for a block, the block number is not listed in table 3, although it is shown on the map. Dwelling units for which the block number was not reported are indicated in the table by the symbol "NR." Detailed data are not shown for such dwelling units, nor for blocks containing fewer than three dwelling units. Average monthly rent is not shown when the monthly rent was reported for fewer than three dwelling units. Average value is not shown when the value of one-dwelling units. All dwelling units are included, however, in the statistics for the city and for each ward.

Table 1.—CHARACTERISTICS OF HOUSING FOR THE CITY: 1950

Subject	Number	Percent	Subject	Number	Percent
OCCUPANCY AND TENURE			PERSONS PER ROOM		
All dwelling units	33,259	100.0	Occupied dwelling units	32,658	
Owner occupied Renter occupied Vacant nonscasonal not dilapidated, for rent or sale Other vacant and nonresident	8,620 24,038 307 294	25,9 72,3 0,9 0,9	Number reporting	939	100.0 97.1 2.9
CONDITION AND PLUMBING FACILITIES			CONTRACT MONTHLY RENT		
All dwelling units Number reporting With private bath, not dilapidated No private bath, with running water, not dilapidated No running water or dilapidated Condition or plumbing facilities not reported	33,259 32,686 24,130 7,314 1,242 573	100.0 '73.8 22.4 3.8	Renter-occupied, and vacant nonseasonal not dilap- idated units, for rent-Number reporting Total contract monthly rent	23,489 543,714 23,14	
No private bath or dilapidated	8,556	26.2	VALUE OF ONE-DWELLING-UNIT STRUCTURES		
COLOR OF OCCUPANTS Occupied dwelling units	32,658	100.0	Owner-occupied, ¹ and vacant nonseasonal not dilap- idated units, for sale only—Number reporting	3,547	
WhiteNonwhite	32,594	99.8 0.2	Total value or sale pricedollarsdollarsdollarsdollarsdollarsdollars	31,765,200 8,956	

'Restricted to 1-dwelling-unit properties.

Table 2.—CHARACTERISTICS OF HOUSING BY WARDS: 1950

	A	ill dwelling a	units by c nd tenure	ecupancy		by co	velling unit ndition and ing facilitio		Occ	upied dwel	ling uni	ts		ct monthly rent ¹	Value [*] of o unit s	ne—d welling — tructures
Ward				Vacant non-	Other		No	No run-		Persons room		Occu-		Average		Average
	Total	Owner occupied	Renter occupied	dilap., for rent or salu	vacant and non- resident	Number reporting	private bath or dilap.	ning water or dilap.	Total	Number reporting	1.51 or more	pied by non- white	Number reporting	monthly rent (dollars)	Number reporting	value (dollars)
TOTAL	33259	8620	24038	307	294	32686	8556	1242	32658	32418	939	64	23489	2 3,1 4	3547	8,956
123456789	2487 3154 2461 4518 1632 3913	2019 1202 257 383 1075 272 1762 1311	4573 3252 2208 2712 2095 3396 1340 2085 2377	138 52 30 135 125 21 28 8	5694 1294 128 43 43	6720 4476 2452 3115 2406 4438 15999 3699	1424 812 995 1212 967 1274 268 568 1036	156 66 181 177 129 73 243 159	6592 4454 2465 3095 2434 4471 1612 3847 3688	6561 44251 3082 2452 2402 4446 15810 3658	178 103 120 93 113 133 42 65 93	7 8 5 6 13 9	4437 3205 2194 2690 23316 1310 13994 2289	2 4.07 2 3.91 1 7.85 2 0.24 1 7.60 2 21.5 3 4.67 3 1.07 2 1.65	810 439 21 40 321 40 321 48 1096 692	6444 6711 6595 7205 6716 10331 10557 12024

¹For renter - occupied dwelling units and vacant nonsessonal not dilapidated units, for rent. ¹For owner - occupied dwelling units and vacant nonsessonal not dilapidated units, for sale only.

Table 3.-CHARACTERISTICS OF HOUSING FOR WARDS, BY BLOCKS: 1950

ø

	-	[Detailet			กธามก		ACTEJ cks monta cupancy		dan at	welling un ndition a ping (acili	nd	(Occupi		T	3		Contract ro	monthi nt'		Value ^s of unit	struct		
ard	BI	lock	Total	Own occur	er	Renter	Vacant non- seasonal not dilap., for rent or sale	non-	Number	No	No running water or dilap.	Tots	al N	Persons room		Decupies by non- white	-	umber porting	Avert mont ren (dolla	հโy ւt	Number	•	verago value dollare)	nguyan n
1	14 10 10 10 10 10 10 10 10 10 10 10 10 10	333 340 242 244 244 244 244 244 244 244 247	149 10 30 56 42 113 45 16		8471986350	13639 2797 344 970 11		.2	1.48 10 30 90 56 42 1.12 41 41 1.6	2.1 8 3		1	49 1300 5433 413 1306 7 1306 1306 1306 13767	149 100 50 51 113 40 57 113 157	4 4 1		1	1 3 6 5 9 9 7 4 5 9 8 9 0 3 8 2 7 4 5 9 8 9 0 3 8	นั้นชุมชุมชุมช	8.93 0.73 5.00 3.31 9.55 5.10 7.72 7.27		L 1	. 8 .64	6-6
		248 249 250 278 279 280 281 282 283 284	67 18 3 11 6 8 11 6 8 4	7 383946156	22 418528252 11252	3	5 7 1 1 8 8 0		2 5 1 1 1 6 2 4	X 8 4 8 7 9 4 2 9 4 5 0 5	5 11 5	- ' - ' - 1	23 18 39 113 60 25 48 58	23 183 89 113 66 58 54 58		6 7 2 2	1	187 125 194 194 194 194 194 194 194 194 194 194		2 0.54 2 1.37 2 3.60 2 6.4 2 9.5 2 9.5 2 9.5 2 9.5 3 4.7 3 0.2 3 4.7 3 4.7 3 4.7	7 7 5 5 5 5 5 5 5 5 5 5 5 5 5 5 5 5 5 5	2422 214 1	101 102	
		285 286 287 288 289 290 290 291 292 292 293 300	5	8 551 80 16 15 26 22	16	4 35 4 5 7 5 7 5 7 5 7 5 7 5 7 5 7 5 7 5 7	8		4	4 55 15 15 16 15 16 15 16 15 16 15 16 15 16 15 16 16 16 16 16 16 16 16 16 16 16 16 16	7	1 19	46150 6450 1561 222 222	6 4 2 1 1 2 2 2 2 2 2 2 2 2 2	6 1 5 0	12		1 1 1	95376798	22.0 24.2 25.7 25.7 25.7 25.7 25.7 25.7 25.7 25	3 3 1 1 0 1 3 0 3 1 6 1	1144344 1	5 10 7	375 750 166 875 875
		374 375 376 376 377 378 379 380 381 381		22 29 39 29 39 15 42 39 15 42 39 15 42 39 15 42 39 15 42 39 15 42 39 15 42 39 15 42 39 15 42 39 15 42 39 15 42 15 42 15 42 15 42 15 42 15 15 15 15 15 15 15 15 15 15 15 15 15	1	6 3 9 0	L 8 2 3 1 9 1 1 1 1 1 1 2 8 8	2		2 B 3 9 2 1 1 5 4	21 10 4 22 23 19	12	2 2 2 2 2 2 2 2 2 2 2 2 2 2 2 2 2 2 2	3 8 1 5 2 2	39 38 21 14 58 42 13	11 11		3 1 4 2	3 7 1 40 27 8	21	85 14 81 .47 .55 .00	NUB 121 2	4	
		38 38 38 38 38 38 38 39 39 39 39 39 39	4 5689012304	2 427248155 11655	ll.	11 11 11 11 11 10 8 10 8	34361200871 112100871	3	11	8471371436 8283116626	29 3 2 8 13 15 12	1731 131	2231	4 7 7 7 7 7 7 7 7 7 7 7 7 7 7 7 7 7 7 7	45 227 148 5625 68 68	2 1 11 3 2 1			7258207871 07858207871 0	21712 1212 2222 12 2 2 12 2 2 12 2 2 12 2 2 12 2 2 2 2 2 2 2 2 2 2 2 2 2 2 2 2 2 2 2	L.59 L.58 7.60 1.27 2.00 0.20 1.44 2.68 7.82 2.90 5.26	4 4 1 3 2 2 2 3	2	7,500 6,750 4,666
		39 39 39 39 39 39 4 4 4 4 4		68 43 53 47 18 41 37 57 41		27 129 199 199 193 101	30 432 1253 601 531	1 1 1	2 1 2	4541437615 4541437645	1 4 7 11 15 14 5 3	1. 3 4		43 68 98 94 15 64 5 45	4226 8929415 8929415	1 1 1 3 4 1			432635004 431222572	88888	6.29 4.65 6.41 34.73 31.69 19.40 21.90 22.29 2.6.71		1 1 4 4 8 3 3 3 6	7,50 10,12 6,00 6,00 7,00
		4	05 105 107 108 120 421 422 422 423 423	3 52 9 6 9 8 4 4	5 38089988	11 6 10 14 9 10 12 3	24 4770208659 74597 4359	1	1.1.1.1	58978987 8978987 89897 8987 8987 8987 89	9 14 8 33 13 28 7 19 42		1	53 28 969 87 47 63 3	528 905 988 477 37 37		12214216	1	465699766667 487766667		2 2.0 0 2 9.5 9 1 8.8 3 2 2.5 7 2 0.3 7 2 1.6 3 1 7.3 3 1 8.5 8 2 2.4 4		1 2 1	
			425 426 427 428 429 430 431 432 433	3	23 374 1518 8193	6 10 5 5 8 19 80 80 80	27 33 27 9 12 49 50 35		1	4 3 374 1 5 8 0 5 1 8 0	5 1 5 1 7 5 17 8 8 2	9772	1 131	43644080830 112680830 5230	1 2	6 4 0 8	8 1 1		14631	7 7 3 8 0 1	2 2.8 4 4 3.0 0 4 0.1 4 4 7.3 0 1 9.9 2 2 5.3 0 2 5.3 0 2 8 0.9 2 4.1 4	7		9.3 84 103 55 65 85
			434 435 436 437 438 439 441 441 44	5	323 3665 1156 851 21	12 9 14 6	2	3	1 1	31111	2 6 6 5 6 7	6 8 1 6 4	1	30 16 15 16 24 11		56 15 16 7 24 11	1 2		21	2097752	2 6.1 2 8.4 2 6.8 2 9.4 2 6.0 2 8.0 2 8.0	0 8 8 0	8232247 147	4 7 6 5

.....

Table 3.--CHARACTERISTICS OF HOUSING FOR WARDS, BY BLOCKS: 1950-Con.

		Al	l dwelling i an	units by oc d tenure	eupancy		by co	velling ur ndition a ing facili	nd	Occ	upied dwel	ling uni	ts		et monthly ent ¹		ne-dwelling tructures
Ward	Block	Total	Owner occupied	Renter occupied	Vacant non- seasonal not dilap., for rent or sale	Other vacant and non- resident	Number	No	No running wator or dilap,	Total	Persons room Number reporting		Occupied by non- white	Number reporting	Average monthly rent (dollars)	Number reporting	Average value (dollars)
1	444 445 446 447	9 19 5 3	1 3 2	8 14 5 1		2	9 19 5 3	2		9 17 5 3	9 16 5 3	1		8 11 5	2050 21.45 21.60	1 1 2	
	448 449 450 451 452 453	37 30 3 4 13 24	14 4 1 6 9	82 25 2 7 15	1	1	36 30 3 4 13 84	26 17 1 2 5	2 1 1	36 29 3 4 1 2 4 2 4	35 29 3 13 24	4		21 25 2 7 15	1657 1812 2200 2153	7 1 4 2 4	5,42 5,00 5,25
	455 456 457 458	19 17 13 5	8 10	10	1	1	19 17 13 5		-	18 15 13 5	18 15 13 5	1		10 5 8 2	22.60 19.80 26.00	1 6 1 2	7.33
	459 460 461 463 463 463	11 14 29 42 36 30	5 3 6 7 16 13 9 8	2563 13872 222		1	11 13 29 42 36 30	6 5 13 10 1	1	113 139 436 30	11 13 29 41 36 30	111		4 5 138 237 21	1925 1560 2038 1767 1825 2142	4 8 6 3 3	6.00 6.50 6.25 4.33 6.83
	465 4667 468 4690 471 472 473 473	11 19 42 1107 81 25 59 27	79 17 40 13 36 7 89 7	4 1025 67 44 43 15 29 18	2	3	119 192 109 107 813 259 27	2 9 4 14 5	1	1192 1407 15792 552 525	119 422 107 579 225 58 25 25	12111		4 10 25 64 43 45 15 17 29 18	25.50 211169 244,3836 244,3836 244,3836 244,94 23,36 29,37 29,37 25,94	5 4 5 10 4 16 6 20 3	7,90 7,37 8,50 6,08 8,00 9,09 1,2,00 10,33 5,12 7,16
	475 477 477 4778 479 4801 582 582 582 582	2947782622 45228622 5228622 2	8584626883	14 25 425 25 24 25 25 24 25 24 25 24 25 24 25 24 25 24 25 24 25 24 25 24 25 24 25 24 25 24 25 24 25 24 25 24 25 25 25 26 26 26 26 26 26 26 26 26 26 26 26 26	21	1 1 1 5 1	1983 45277 6683 2015 2016 2018 2016 2018 2018 2018 2018 2018 2018 2018 2018	4 269363935	3	2072001112 224522051112 225220522	2931661 22931661 52661 5272 20172	1 1 1 4 3 1		1435 358 233 223 420 233 420 522 429	25.35 26.26 20.77 23.29 23.40 17.39 16.84 19.16 20.50 18.05	3 1 1 1	6.33
	525 5225 5225 5227 5229 5230 5320 5331 532	57 57 46 48 10 48 38	9 12 10 25 8 5 5	48 44 36 32 134 234 28 28	3	1	57 56 46 48 18 42 32 26	23 43 34 3 8 8 7 28 27 28 23	20 20 2	57 56 46 5 4 18 42 31 28	57 5565 45 1482 148 328	3 1 1 2 4 3		28 44 56 23 14 28 28 23	22.14 15.61 18.94 32.50 14.61 15.17 17.39 14.21	1	4,66
	533 535 535 537 537 537 5537 5537 5544 5544	14 76 19 37 11 24 108 824 18	6 7 3 4 6 7	8 5 6 4 9 54 50 9	16 25 44 24	2	14 76 19 37 11 24 102	4 14 2 5	1	14 7639 121124 585624 18	14 76 39 12 11 24 556 24	2	1	8 69 16 5 31 3	17.87 44.15 42.81 20.60 39,96 31.66 86.02 46.80 222.85 23.00	2 3 6 3 6 7	650 616 84 400 458 735 8.80
	545 546 547 548 549 550 551 552 553 554	12 27 3 6	6 5 8 2 2 2 3	1 3 4 18 1 1 3	1		18 36 88 127 37 6 4	2 1 4 5 2 4	1	18 3 6 18 26 3 3 6	3 6 12 26 3 3 6		L	5 1 3 4 19 1 1 1 5	1 8.8 0 2 4.6 6 1 7.2 5 2 3.2 1 1 6.8 0	6 4 5 3 1 1 2	1
	555 556 557 558 559 560 561 562	15 14 9 1 4 12 23 11	1 0 9 5 4 5 1 5 8	· 5 5 4 7 7 7			15 14 9 4 12 23 11 27	6 3 1 7 8	1	15 14 9 42 22 12 21 87	15 14 9 12 12 22 11		3 1 1 1	454	2750 2200 21.50 15.57 18.85 29.33		5.0 4.6 3.9 5.9 7.5 4.6
	563 564 565 566 567 569 570 571 572	2 C 3 E 3 1 2 3 1 2 1 2 1 2 1 5			1	1	2 C 3 E 3 1 2 2 1 2 1 2 1 2	10 10 10 10			20 37 30 30 30 30 30 30 30 30 30 30 30 30 30		1 1 3 8	11	3 4.1 6 2 1.8 6 2 9.8 5 1 7.0 0 1 6.3 1 1 6.4 0	5 5 10 17 5 20 6	6.0 6.1 7.6 5.3 5.6

Por renter - occupied dwelling units and vacant nonseasonal not dilapidated units, for rent. Por owner - occupied dwelling units and vacant nonseasonal not dilapidated units, for sale only.

Table 3.-CHARACTERISTICS OF HOUSING FOR WARDS, BY BLOCKS: 1950-Con.

		A	ll dwelling an	units by ou d tenure	scupancy		by co	welling un ndition <i>t</i> ing facil	ınd	Oc	cupied dwe	ling un	its		et monthly rent ⁱ		ne–dwelling tructures
Ward	Block	Total	Owner occupied	Renter occupied	Vacant non- seasonal not dilap., for rent or sale	Other vacant and non- resident	Number	No private bath or dilap.	No running water or dilap,	Total	Persons room Number reporting	per 1.51 or more	Occupied by non- white	Number reporting	Average monthly rent (dollars)	Number reporting	Average value (dollars)
1	5776 5776 57789 55882 58825 5655	9 11 10 8 3 10 12 12 1	8895 8447 8	731 31 64 51			9 110 108 108 108 123	734412451		9 11 10 3 10 12 3	9 11 10 8 3 10 8 12 3	1		731716451	1 3.00 1 7.3 3 1 7.3 3 1 5.00 2 5.7 5 1 7.6 0	56311255 1	5,20(5,33) 5,66(4,60(
	6667 668 669 670 671 677 677 677 677	3 22 18 25 20 18 10 4	3 14 9 15 14 10 6 3	8 8 1.6 9 6 8 4 1		4	3 21 18 24 23 20 18 10 4	3	2	3 22 12 22 12 22 20 10 10 10 4	3 22 14 25 23 20 18 10 4	2 1 1 1		7 16 9 6 8 4	20.00 30.85 19.00 77.88 24.66 19.50 21.25	3 8 7 6 12 5 5	2.66 7.31 6.78 9.23 5.77 4.80 6.26
	679 681 682 683 683 685 685 685 685 687 688	9 5 20 5 13 1 23 39 9 2	6 5 6 2 8 12 19 4	3 14 3 5 11 19 5		1	9 5 20 12 28 38 9	1 6 4	1.	9 5 20 5 1.3 23 38 9	9 5 20 5 13 22 35 9	1		3 14 3 5 8 19 5	3 3.3 3 2 7.7 1 2 4.00 2 0.20 3 4.1 2 2 1.3 1 1 6.20	4 5 1 6 8 11 1	5,9 2 5,9 4 6,8 3 5,3 7 6,0 0
	6890 6991 6992 6993 6993 6995 6956 696	5 26 10 35 38 10 36 7 4	2 14 6 21 18 24 18 14 5 2	3 1 2 4 1 4 2 0 8 2 2 2 2 2 2 2			5 26 105 38 105 38 106 7 4	4 5 2 1 2	1 3	5 26 10 3 4 8 0 6 7 4	5 26 10 35 4 38 10 36 7 4	1		3 11 14 20 28 22 22 22	1 2.33 2 4.00 1 6.75 2 0.71 2 9.00 1 7.25 2 3.40	1 10 15 15 8 9 2 1	7.30 7.86 7.66 7.35 9,11
	699 700 702 703 704 706 708 708 709	2 3 29 44 5 17 2 42 42 42 1	22029 22029 220 220	1 17 24 3 7 18 2	1	1	3 29 43 5 16 42 4	2 1 6 7	1	3 29 44 5 16 41 4	399 435 16 414	3	1	17 23 3 7 17 2	19.64 23.04 19.33 21.42 23.70	1 4 5 1 5 1 3 1	4,00 10,30 5,30 6,11
	7102 7113 7115 7115 7117 7117 7119 7190	1 3 1 4 1 1 1 1 7 8 18	3 8 5 6 9	5	1		3 14 7 8 11	3 12 1 5 6	1	3 13 7 12	3 13 7 8 12	1		5 2 2 3	9.60 34.65	3 7 3 4 7	3,50 3,95 8,16 2,55 3,98
	72234 72234 72234 72267 801 731	4 8 9 7 120 10 1 1 1 4	426477	6 3 5 3 8			4 8 9 7 12 9	1 4 5 2	1	4 8 9 7 1 2 1 0 4	4 8 9 7 12 9	4 1 1		6 3 2	2 4.50 1 5.66	NQ4NN4 Q	5,33 5,00 5,00 4,00 5,37
	73356 73356 7337 73312 7443 7445 7445	112111224	4				4			4	4					4	9 ،5 2
	746 7472 7523 754 7555 7556	22 4 1 1 5 9	4 2 5	34			4 5 7	2 3		4 5 9	4 5 7	1				4 2 1	6 ₁ 0 0

¹For renter – occupied dwelling units and vacant nonseasonal not dilapidated units for rent. ²For owner – occupied dwelling units and vacant nonseasonal not dilapidated units for sale only.

Table 3.--CHARACTERISTICS OF HOUSING FOR WARDS, BY BLOCKS: 1950-Con.

		A	ll dwelling an	units by oo d tenure	eupancy		by co	velling w ndition a ing facili	und	Oce	cupied dwe	lling uni	ts		et monthly rent ⁱ		ne-dwelling tructures
ard	Block				Vacant non-	Other		No	No	<u></u>	Persons				Average		
		Total	Owner occupied	Renter occupied	seasonal not dilap.,	vacant and non- resident	Number reporting	private bath or dilap,	running water or dilap.	Total	Number reporting	1.51 or more	Occupied by non- white	Number reporting	monthly rent (dollars)	Number reporting	Average value (dollars)
1	757 758 7667 768 768 769 7769 7771 772	1 2 2 6 4 7 4 9 2	43,4715	2 1 3 11 3		1	6 4 7 14 9	8 3 7 1	2	6 4 7 14 8	6 4 7 14 8	1		3	81.33	४ २२ २२ २	5.00 6.1 2
2	2 5 5 5 5 5 5 5 5 5 5 5 5 5 5 5 5 5 5 5	9 111 106 52 739 43 61 70 39	1813397558 2213397558 121558	879 7970 866 866 87 87	4 1	222122	9 108 104 52 72 69 42 61 70 38	3 3 2 4 3 2	3	99 1000 700 773 641 699 39	9 107 99 50 73 67 67 61 69 39	2 1 1		853797 883797 483547 587	4 3 4 5 6 0 9 6 4 3 5 7 2 8 9 6 0 3 8 7 0 4 4 5 8 8 7 0 9 6 0 3 8 4 5 8 8 8 4 5 8 8 8 4 5 8 8 8 4 5 8	13473756	1300 737 1366 1166 705 1050 5,16
	2634 2657 2657 2668 2668 271 272 272	13 23 36 25 27 10 22 22	5 8 10 11 4 15 6 7	8 152 8 14 22 3 5 3 15	1	1 18	1233 125 25 109 28	6 5 4 13 2	4	133 185 26 109 28	133 33 18 25 30 10 22 20 22	1	•	8 152 6 14 2 2 5 3 15	1912 1613 2033 1928 1714 18.80 28.56 28.53	4 5 5 3 4	5,25 1,0,20 3,32 7,60 6,33 7,37
	273 274 275 276 409 410 411 412 413 414	45 140 955 464 15 246 15 243	12 6 27 23 6 11 8 5 6	33 891 728 195 55 56 18 2	2	1	45 14 115 94 25 46 64 14 24 3	12 1 1 7 13 1	1.	454 1155 11555 4644 123	452 123 1135 255 464 124 23	2		31 90 70 35 59 17 2	2 3.7 7 2 7.3 7 3 5.6 3 3 0.5 4 3 1.8 9 2 6.2 5 2 6.3 9 2 4.2 2 3 3.3 5	1 1 2 2 1	
	417 418 419 482 483 484 485 485 485 485 485 485 485 485	648619 148619 2495 4495 5295	1 8 5 5 6 8 1 3	6 11 40 53 34 34 32 32 38 39	2 2 1 1	2	6 128 4 5 6 4 1 2 5 4 2 9 5 2 5 2	4272773405 122405	11 8 2	628 1886 3993 449 85 85	62 18599 2599 2399 3899 58	211321 641		6 119 535 235 235 354 380 30 68 39	1 3.3 3 1 1.6 9 1 5.8 9 1 5.1 3 1 9.5 4 1 8.3 7 1 6.0 2 1 6.7 5 2 2.2 0	1 3 8 8 8	9,00 6,60 5,50
	489 490 491 493 493 495 495 495 496 497 498	471 227 421 384 23 18 18	20 10 14 12 12 10 11 10	270 113 315 262 127 7	1	1	47 21 27 41 117 32 23 18 18	6 4 22 10 8 1		47 207 427 118 34 22 18 18 128 127	47 207 41 118 33 22 18 17	1 1 1		26 13 35 26 21 12 7 6	20.19 21.53 21.53 17.00 20.92 23.95 25.58 25.28 19.83	7572358355 5	5.8 1 5.2 (7.4 (5.0 (7.1) 4.1 (5.2 (7.6 (
	499 501 502 502 503 503 506 506 507 508	29 28 5 15 15 4 24 10 10	473	14 17 22 12 4 17 7 5 4	1	1.	29 25 15 15 15 24 10 10	5 3 8 1 1 1 2		29 28 15 15 4 24 10 9 7	29 28 15 15 15 4 24 10 9 7	1		12 17 12 12 4 17 7 5 4	21.58 22.05 21.91 19.00 20.64 24.00 21.20 24.00 24.00	12 32 36 4 12 1	6.7 9.8 7.0 4.7 8.2
	509 511 5112 513 514 515 516 517 518	6 14 123 212 322 221 31 41 75	9 3 4 1 2	4 10 93 17 12 19 17 30 38 64	1	1	6 1431 221 221 221 311 41 74	4 34 22 11 4 5 6 19	6 1 5	6 14 123 20 22 21 31 40 74	6 14 123 230 22 22 22 21 31 40 73	1 2 4 2		4 102 926 208 120 14 29 58 62	2 1.7 5 1 7.6 0 2 2.3 3 2 1.2 5 1 9.1 0 2 4.6 1 2 1.7 1 2 0.5 1 1 9.9 7 1 6.8 2	1 10 2 4 2 1	9,2 : 5,6 :
	519 520 585 586 588 588 589	29 48 35 48 33 48	9 3 3	21 43 26 45 30 41	1		29 48 35 47 32 48	14 22 42 13 13	2	29 48 35 48 33 47	48	834		19 40 25 45 30 42	1 6.3 1 1 7.1 7 1 8.2 4 1 2.3 5 2 0.8 6 2 3.4 5	4	8,1

¹For renter - occupied dwelling units and vacant nonseasonal not dilapidated units, for rent. ²For owner - occupied dwelling units and vacant nonseasonal not dilapidated units, for sale only. のない

Table 3.-CHARACTERISTICS OF HOUSING FOR WARDS, BY BLOCKS: 1950-Con.

		A	ll dwelling an	units by o 1d tenure	ccupancy		by co	velling u ndition r ing facil	ind	Oc	cupied dwe	lling un	its		ct monthly rent ¹		ne-dwelling- tructures
Ward	Block				Vacant	Other		No	No		Persons						
		Total	Owner occupied	Renter occupied	seasonal not dilap., for rent or sale	vacant and non- resident	Number reporting	private	running water or dilap.	Total	Number reporting	1.51 or more	Occupied by non- white	Number reporting	Average monthly rent (dollars)	Number reporting	Average value (dollars)
2	59912 59993 59995 5995 5995 5995 5996 5900 5000	379 64 95 142 114 25 114 25 12	13 7 17 23 21 11 9 7 4	23 30 46 72 130 13 6 351	1 1 8 1	1 1 2 1	35 38 56 93 139 25 11 14 354	5 15 4 2 3 3	1	36 37 95 132 11 13 355	36 37 63 95 131 24 11 13 353	1 1 12		23 31 45 69 133 13 26 355	21.69 22.03 17.93 25.34 26.59 23.23 24.56 30.07	7 # 7 5 # 4 8 5	5,233 5,400 10,000 6,125 5,125 7,333
	603 604 605 606 607 608 609 610 611 612	32 34 28 30 192 42 35 42 35 14 9	14 6 129 17 16 12 8 2	18 27 27 19 15 23 6 6	1	1	397 297 192 192 192 192 192 19	1 1 3 1 1 8 1	1	23 23 29 29 29 29 20 20 20 20 20 20 20 20 20 20 20 20 20	31 30 28 29 18 29 182 42 35 14 8	1 1 1		1761 2216954 18256	2482 2250 21.76 27.88 27.86 25.91 25.90 25.90 25.90 28.00	아 ㅋㅋ아 郎 ~ 아ㅋ 아ㅋ	4.900 6.500 7.060 8.000 10.000 7.900
	613 614 615 616 617 618 619 620 621	22 106 235 262 156 262 17	5 6 3 9 6 16	17 4 3 11 3 9	25	1	22 10 23 15 26 7	51321	1	22 10 20 20 25	22 10 20 9 25	3		16 4 3 11 4 8	2 6.1 8 2 4.0 0 1 4.3 3 1 7.4 5 2 7.5 0 3 1.0 0	8485M9	6.875 6,500 8,000 7,111
	6 2 2 5 6 2 2 5 6 6 2 2 6 6 2 2 6 7 8 9 0 1 2 3 7 6 6 3 3 3 5 6 6 5 3 3 3 5 6 6 5 3 3 5 6 6 5 3 5 6 6 5 3 5 6 5 5 5 6 6 5 5 5 6 6 5 5 5 6 6 5 5 5 6 5 5 5 6 5 5 5 6 5 5 5 6 5	32 6 7 11 23 8 6 14 7 19	6 23 24 3 11 6 11 5 6 9	1 8 4 6 9 2 2 2 2 1 10	1	388	7 32 6 11 23 8 6 14 7 19	1 1 2 2 1 1 1 4		7 31 6 4 9 20 8 6 13 7 19	7 31 6 4 9 20 8 6 137 7 19	1		1 7 4 10 2 2 10	1942 21.75 22.66 24.90 20.90	4 18 14 3 4 6 9 15 5	6,250 5,294 4,750 4,333 4,750 4,875 8,916 7,500 8,900 7,333
	635 636 637 638 639 640 641 642 643 644	10 60 96335 11 222 14 9	3 1 1 16 16 3 7 7 5	7 4 39 3 46 17 7 15 7 4	21	1	10 37 93 25 11 22 13 9	1 10 24 10 3 4 5 2	4	1050 4020 2020 1020 1024 1024 1024 1024	10 5 40 623 10 220 122 13 9	1 3 2 1		10 74 28 34 19 14 14 14 14 14	1871 4250 8021 23,951 23,951 19,52 19,50 23,64 19,50 23,650 24,255	1 48458	7.375 5.625 8.000 7.600 4.250
	6447 66447 664490 6655 66553 66553 66554	33 15 251 10 10 15 16	1 2 8 12 16 6 3 11	2 1 6 12 4 1 3 6 4	1	1 3 1 6 1	3 3 1 5 4 9 8 1 5 1 1 5	2 2 2 2 5 1 2 2 5 1 2 2 4	1115	3 3 14 24 20 7 9 9	3 2 14 20 7 8 9 15	а	1	2 1 113 13 5 4	2 4.3 3 2 2.7 2 2 2.0 0 4 7.0 0 3 8.5 0 1 6.7 5	1 9 14 2 4 16	5,875 5,111 5,214 4,950 6,000
	655 657 6558 659 661 662 662 663 6653 664	8 2774 32 105 312 25	3 24 3 3 9 4 1 4	5 53 53 53 83 6 24 27			8 75 8 31 10 25 31	7 30 1 15 7 23 19		8 77 4 8 32 10 25 31	8 77 4 8 29 10 25 31	3		5 53 1 5 23 6 19 27	1 8.6 0 1 8.5 6 2 1.2 0 2 1.4 7 1 8.16 1 8.0 0 2 0.4 0	10 2 1 1 1	4,350
3	424 429	145 11		144 11			145	1 6		145 11	143 11	4	. : 	144	32.03 17.81		
3	P 34 356 38 43 44 45 45 45 45 45 45 45 45 49	ART IN I 2 1 4 93 79 113 3 4 7	BLOCK AR 2 8 7 5 5 1	UEA B 4 16 83 71 104 29 6	1	2 1 3	4 16 89 78 106 34 7	4 10 57 46 70 2 4 6	4 28 18 3 15	4 18 91 78 109 2 34 7	4 18 91 78 109 2 34 7	2 4 4 6 1	4	4 16 83 70 103 28 6	17.00 15.50 13.87 15.07 13.92 9.33 17.14 10.16	1	
	50	8	1	7			8	7	6	β	8	1		7	1 4.0 0		

¹For renter - occupied dwelling units and vacant nonseasonal not dilapidated units,for rent. ²For owner - occupied dwelling units and vacant nonseasonal not dilapidated units,for sale only.

Table 3.--CHARACTERISTICS OF HOUSING FOR WARDS, BY BLOCKS: 1950-Con.

		Al	l dwelling an	units by oc id tenure	eupancy		by co	velling u ndition a ing facili	nd	Occ	upied dwel	ling uni	ts		et monthly ent ⁱ	Value [*] of o unit s	ne-dwelling tructures
Ward	Block				Vacant non-	Other		No	No		Persons roon				Averago		Average
		Total	Owner occupied	Renter occupied	seasonal not dilap.,	vacant and non- resident	Number reporting	private	running water or dilap.	Total	Number reporting	1.51 or more	Occupied by non- white	Number reporting	monthly, rent (dollars)	Number roporting	(dollars)
3	512 553 554 556 557 583 188	54 34 100 635 54 54 339	10 4 5 7 15 8 3 3	44 33 65 53 49 85 85 85 85 85 85 85 85 85 85 85 85 85	1	1	54 398 635 56 354 319	29 16 381 27 25 26 25 26 20	17 3 11 4 4 3	54 398 634 554 39 359	5449 5839 68344 5629 33	624 1 1 3	2:	40000010400 40000010400	21.47 1530 1732 1717 1978 31585 31585 3150 1585 1585 3150	2 1. 1. 1	
	185 186 187 188 189 190 191 192 196 197	75 51 367 55 50 550 69	5 4 9 1 5 2 7 8 11 11	697353697 362692 4692 58		2 2 2	7401 161 167 867 867 867 860 869	5.5 38 8 27 34 31 32 11 30	13 7 15 2	7'4 61 136 67 48 56 70 60 69	740 167 67 66 69 60 60	951 45411 11	11	6725 5725 764 480 47 57	13.00 15.08 22.51 16.48 14.78 13.95 15.88 23.73 17.96	й н н п	8 12 3
	198 199 200 201 205 205 205 205 205 205	49 69 49 43 43 55 55	5 10 4 10 13 7 6 10 10	4 4 5 9 4 5 3 4 3 0 3 5 4 9 5 0 4 4 7			498 687 433 423 54 55 55	82 10 57 32 12 19	3 1 1 5 1 2	49 69 443 432 55 55	4994 4394 443 4595 555 555	23 11 28 7 1		437 545 304 499 4 37	18.41 19.66 19.51 2020 16.10 16.64 15.61 15.30 14.00 14.51	23	6-0 0
с 3 1 1 л. с	208 209 210 211 212 215 216 217 218	55 57 49 61 59 25 52 60	3 5 4 5 3 5 5 3 8 10	50 52 455 53 54 22 43 43	2	1	55 57 49 36 36 59 25 59	13 31 37 40 20 20 1 20	1 2 19	537 579 611 599 251 58	53 57 49 56 36 59 25 51 58	3 1 5 4 1 3 2 4		5515523513 523523524 52452252 52452 52452 52452 52452 52452 52452 52452 52452 52452 52452 5245552 5245552 5245555555 52455555555	17.13 15.84 1606 15.49 16.37 14.96 23.19 20.90 25.25	1	
4	148 148 149 150 151 152 153 155 155	459 198 44 28 74 21 71 54	9 3 12 5	19 96 42 25 64 17 58 48	1 1 1	1	54	28 42 30 47 14 27 28 11	13 32 5 6	45 19 97 43 28 73 20 53 63	45 197 438 73 200 753 63	3 1 1 5 1 3 2		49 962 4962 455 152 457 47	1552 1910 1265 1576 1866 1698 1200 1715 1700 1912	1 1 2	
	157	85 10	1			1	85	2 B 9	1	84 9	84 9	3		7 2 9	17.76 10.88		
	159 160 161 162 163 164 165 166	18	1	43 29 18 37 22		1 2	18	35 24 9 19 18	1		44 33 18 38 23	1	1	18	1 3.6 4 1 4.1 8 1 7.3 4 1 7.7 7 1 4.2 1 1 4.9 0 1 7.8 3		
	167 168 169 170 171 173 174 175 176	4 1 2 2 7 7 2 8 1 2 0 3 7 5 9		3 5 3 5 5 7 1 0 6 7 1 0 1 0 1 0 1 0			54 39 19 75	49 20 64 20 78 12	ร 25	28 115 37 59	53 39 22 77 28 114 37 59	1	4	48 50 35 14 73 22 108 28 57 64	1 4.9 7 1 4.5 6 1 8.0 0 1 8.5 0 1 2.4 5 1 5.4 5 2 2.4 2 2 1.0 7 2 8.7 6 2 8.7 6	1 5 1 2	6 .4 (8 .0)
	177 1779 180 181 182 195 219 219	6 4 3 4 7 5 1		2 5 5 3 4 3 4 3 5 6 7 4 1 3 5 6 1 3	L 1 775555	1	4 (7 1			36 39 71 55 15 42	4 2 2 1 3 6 3 9 7 1 5 5 5 5 5 5 5 5 5 5 5 5 5 5 5 5 5 5 5		4		2 4.4 7 2 4.7 4 2 5.2 0 1 9.9 2 2 1.0 6 2 3.6 4 2 7.8 0		
		L 6 3 11 4 10 5 8	4 2 5 1 9	5 3 2 8 3 8 6 8	B 4 3	2 (L 6 5 11 1 10 8 10	4			5 106 7 9 9 89	5	1 2 4	5 1 3 5 8 3 8 4 8 2 9 0	30.90 30.5 28.1	$ \begin{array}{c} 1 \\ 5 \\ 1 \\ 3 \\ 1 \\ 1 \end{array} $	

For renter - occupied dwelling units and vacant nonseasonal not dilapidated units for rent. For owner - occupied dwelling units and vacant nonseasonal not dilapidated units, for sale only. 9

Table 3.--CHARACTERISTICS OF HOUSING FOR WARDS, BY BLOCKS: 1950-Con.

		Al		units by o id tenure	ccupancy		by co	velling us ndition a ing facili	nd	Oc	supled dwel	lling un	its		ct monthly rent ¹		one-dwelling tructures
Ward	Block	Total	Owner occupied	Renter occupied	Vacant non- seasonal not dilap., for rent	Other vacant and non- resident	Number	No private bath or dilap.	No running water or dilap.	Total	Persons roor Number reporting	n 1.51 or	Occupied by non- white	Number reporting	Average monthly rent (dollars)	Number reporting	Average value (dolfars)
4	227 228 229	94 55	5 1 2 8	8 > 5 4	or sale		93 55 18	3 2 3 8 7	unap.	94 55	94 55	more 1 3	-	89 54	15.88		
	230 231 234 235 236 237 238	19 82 80 13 100 15 36 43	2 895 28 89 89 89	1731 771 7952 32	1 1 2 1	1	100 100 15 35 43	47 38 56 4 26 28	1 9 16	191039531 191531	19 81 80 13 99 15 31 41	154 54 55 116		16 72 71 78 86 32	1 6.37 1 6.69 1 6.45 1 9.1 4 1 7.4 4 1 6.62 1 4.07 1 5.4 6	1 1 1	
	239 294 295 296 297 298	26 22 15 37 15 67	4 4 6 9 6 3	22 18 27 9 64		1	225 156 154 6	16 4 2 7 81	1 4	262 25 1365 157	262 225 135 146	2		22 17 27 63	16.68 20.88 24.22 19.33 20.66 17.53	1 2 2	
5	1	1	LOCK AR	1													
	448 449 450 452 452 455 455 455 455 455 455	420 484 544 69 489 47 79 109 89	8 3 5 3 6 5 9 7 8	34 17 43 51 34 63 38 62 100 80	21	1	40 18 47 53 68 41 71 109 87	17 8704423559	8	420 428 544 534 653 71 710 88	41 19 48 54 69 40 71 106 88	1 1 3 6 4 6 4 5 3	1 1 2	325 1530 354 350 362 1051 1051	16.62 24.46 17.08 19.32 15.79 19.02 16.452 15.52 15.53	1 1 1 2 1 3	4.83
	458 459 460 461 464	103 121 29 8	11 12 7 1	90 109 22 7		8	99 115 28 8	43 56 7	30 1	101 121 29 8	95 121 29 8	6 14 1	1	85 108 22 7	15.44 14.62 19.86 24.00	4 2 3 1	5,75 5,96
	464 465 466 468 469 470	2 41 28 9 28 17	19 14 3 12 5	2 8 1 4 6 1 6 1 2			41 27 9 28 17	1 1 5		41 28 9 28 17	41 28 5 28 17			20 13 6 16 18	2 4.4 0 2 5.0 7 1 8.0 0 2 6.6 2 2 4.7 5	11 3 2 6 1	5.00 7,16 4,41
5	471 473 474 P	2 9 16 ART IN F	6 4 BLOCK AF	3 1.2 REA B			9 16	1 3		9 16	9 16	1		3 1 8	2 5.3 3 2 0.0 0	3	10,33
	6 7 8 9 10 11 12 13 14 15	29 107 50 16 41 44 49 .6 27	7 21 9 13 3 1 7 9 3 6	22 81 441 444 130 36 40 31	5	5 3	29 105 50 16 41 44 49 6 27	523 536 22 8 8 8	11 2 5	29 102 507 141 439 49 27	29 102 507 16 39 43 49 49 27	2 8 6 1 6 1		220 403 1396 368 30	2 0.5 4 1 6.8 1 2 1.1 7 1 6.3 0 2 0.7 6 1 4.4 3 2 0.8 3 1 7.9 2 2 6.0 0 2 0.4 5	1 6 2 7 1 2	7,25 3,64
	16 17	22	5	16	1	<u> </u> .	22	.		21	21		1	14	26.78		
	20 21 23 23 24 25 79 81	9 11 21 42 43 24 42 42	2 4 5 4 6	9 9 17 57 42 28 20 35	1		9 19 19 19 19 19 19 19 19 19 19 19 19 19	15 34 19 10	29 14 8	9 11 21 4 33 4 4 4	9 11 21 53 42 24 24 24 41	1 2 1	, , , , ,	9 9 12 50 41 23 20 35	1 4.3 3 1 7.00 1 3.3 3 1 6.5 8 1 4.4 3 1 4.8 2 2 3.8 0 2 6.6 8		
	82 83 84 85 86 87 138 133 134 135	42 16 10 30 82 144 76 29 87 46	722 190 305 55	353 189 734 689 223 39	1 3 1	1	41 16 10 30 82 141 76 29 27 46	3 22 22 22 4 10 12	5 15 2	42 150 100 824 739 27 44	4 2 15 10 30 82 144 73 29 27 44	1 1 7 3 1		35 14 8 29 72 121 69 29 22 40	23.62 21.00 17.12 19.65 16.41 19.08 21.03 19.50 20.75	1 3 5	7.66 6.54
	136 137 138 139 140	80 47 68 53 23	5 7 4 2 4	74 38 63 51 19	21	1	79 47 68 51 23	48 41 58 31 10	1 2	79 45 67 53 23	79 45 67 52 23	3 3 7 2 1		74 40 64 50 19	1 5.79 1 6.47 1 5.96 1 6.54 1 6.26	1	
6		1	BLOCK A	1												1	
	475 476 477 481 482 482	27 20 7 2 3	6 7 3 5 1	21 13 4 2	1		25 17 6 7 2			27 20 7 7	27 20 7 7 2			21 13 4 2	51.47 45.61 25.75	1. 4 1	10.00

¹For renter - occupied dwelling units and vacant nonseasonal not dilapidated units, for rent. ²For owner - occupied dwelling units and vacant nonseasonal not dilapidated units, for sale only.

Table 3.—CHARACTERISTICS OF HOUSING FOR WARDS, BY BLUCKS: 1950—Con.

		Al	l dwelling u an	units by oc d tenure	cupancy		by co	velling ur ndition a ing facili	nd	Occ	upied dwel	ling uni	ts		et monthly rent ¹	Value [*] of o unit s	no-dwelling tructures
Ward	Block				Vacant non-	Other		No	No		Persons roon		Occupied		Average		Average
		Total	Owner occupied	Renter occupied	seasonal not dilap., for rent or sale	vacant and non- resident	Number reporting	private bath or dil a p,	water or dilap.	Total	Number reporting	1.51 or more	bu non-	Number reporting	monthly rent (dollars)	Number reporting	(dollars)
6	485 486 PA	2 2 ART IN E	LOCK AR	EA B									-				
•	1 2 3 4 5 8 8 9 0 1 2 9 2 9 2	2985160950 8355260950 850	20 11 9 6 14 11 13 18 19	9 27 26 45 70 19 16 67 31	1	1	89 38 50 85 85 85 85 85 85	8 1 28 4 3 16 4	1 4 1	29 35 51 84 30 85 50	298 551 509 850 850	1 4 1 2		4 22 4 5 5 9 9 4 6 1 2 22 4 6 9 1 1 6 5 1 1 6 5	4 4.7 5 3 9.8 1 3 1.5 8 2 7.6 8 2 9.1 4 2 3.8 9 2 6.5 4	134 1 384 30 3	919 1225 5,33 7.87 5,50 9.00
	93 94 95 96 1007 108 1112 112	40 84 74 18 40 45 88 19	18 8 36 15 2 4 15 7 2 5	22 16 38 2 6 30 21 14			40 24 73 18 3 10 44 28 3 19	1 8 1		40 24 74 18 40 45 28 3 19	39 24 73 18 10 43 23 19	1 1 1		22667268114 22672268114	2 6.4 0 2 5.8 7 2 8.3 8 3 2.6 6 2 5.1 6 2 7.0 3 3 5.6 1 2 6.0 7	0442211111	6,25 7,25 7,60 10,37
	1115 1115 1115 1117 11189 1221 1221	10 27 62 23 62 23 7 68 82 82 126	31 10 17 11 26 15 17	7 16 425 12 38 73 108	1		10 27 62 42 23 7 64 88 119	5	1	107 672 672 672 672 674 88 88 125	10 27 62 42 23 63 88 125	1	1	7 14 41 25 11 32 73 103	3 3.0 0 2 5.6 4 2 4.3 4 3 1.0 8 2 7.8 1 2 5.2 1 2 3.1 2 2 3.1 2 2 4.8 3	3 4 10 3 10 5 4	9,00 6,00 7,430 7,50 6,33 7,80 8,66 6,75
	12256 12256 12256 12256 1225 1225 1225 1	1 2 9 8 6 1 5 1 8 4 1 6 3 1 3 1 5 1 3 4 5 7 4 7 4	18 14 10 9 13 13 11 9	110 70 141 73 53 149 106 55	2	12 2312	127 86 150 63 163 163 128 45 73	31 44 182 83 26 132 43 10 34	1 14 9 3 1 1	128 84 151 82 162 127 45 74	1 27 84 1 51 58 162 1 27 45 7 4	1 4 12 7 10 8 1 8	2	107 68 139 72 43 146 103 33 62	21.26 21.17 16.20 19.52 19.62 16.39 23.26 19.81 17.35	2 2 2 1	
	302 303 304 305 306 307 308 309 310 311	1 35 71 68 903 98 93 91 32 50	7 6 7 11 7 7	28 64 61 82 82 80 24 40	1 1 3 1	1	33 70 67 90 92 95 31 50	12 13 36 53 64 28 11		35 70 67 89 93 95 31	35 70 66 99 93 31 50	3 4 5 1 2		27 639 81 82 89 82 89 24	2 4.5 5 2 0.6 3 2 4.6 9 1 8.7 8 1 9.9 6 2 2.3 7 2 3.9 0	8 1 1 2 4	6.50
	312 313 313 314 315 316 318 319 318 3180 321	76 62 89 65 60 65 90 19 34 6	6 9 14 17 8 13 24 14 14	7 0 5 2 7 4 4 5 5 3 6 1 5 2 0 2	1 1 3		762 629 64 606 89 64 606 88 19 34 6	47 47 56 38 13 2 4 1	8	76 61 88 62 60 66 90 19 34 6	76 61 88 62 60 60 88 19 34 6	2 4 3 1 1		69 53 75 462 51 63 14 19 2	2 0.4 9 1 7.5 8 1 5.7 8 2 0.7 8 2 2.0 5 2 4.0 5 2 5.2 8 8 4.2 8 2 3.4 7	4 5 3 1 4 6 3	6,75 4,92 9,00 8,02 7,10 6,10
	3 2 4 5 3 2 2 5 3 3 2 2 2 5 3 3 2 2 2 5 3 3 3 3 3 3 3 3 3 3 3 3 3 3 3 3 3 3 3	34 22 120 305 49 27 45 5	11 8 33 10 23 15 25 5 3	11		1	33 22 119 29 15 48 27 48 27 65	1 19 1 6 1	1	34 22 119 29 15 49 26 45 5	34 22 119 29 15 48 26 45 5	1	5	22 144 80 25 11 2 2	2931 2328 2884 2625 24.66 28.66 28.29 24.90	10 6 1 4 2	5,5 (5,6 ; 8,4 (4,9) 5,0 (6,9)
	3334 3355 3356 3356 3356 3389 349 341 342	54 63 79 400 36 14 10 28 13	15 5 10 10 6 5 11	26 8 5 16	1	2	51 66 49	1		530 78 47 56 14 10 27 13	538 576 47 69 36 14 10 27 13		3	27 45 40 56 8 56 16 16	20.65 20.10 20.10 20.82 19.72 20.83 19.72 20.85 20.85 20.85 20.85 20.13 21.33	7 1 121 26 2	4,3 6,2 4,5
	343 344	2 2 7		3			8 2 7	3		2 2 7	22 7			9 3	2 0.1 1 2 2.0 0	6 3	2.7 8.0

¹For renter - occupied dwelling units and vacant nonseasonal not dilapidated units for rent. ²For owner - occupied dwelling units and vacant nonseasonal not dilapidated units, for sale only. 市市市市

Table 3.--CHARACTERISTICS OF HOUSING FOR WARDS, BY BLOCKS: 1950-Con.

		A	l dwelling an	units by or d tenure	cupancy		by co	velling un ndition a ing facili	nd	Oto	upied dwel	ling uni	ts		et monthly ent ⁱ		ne-dwelling tructures
Ward.	Block	Total	Owner occupied	Renter occupied	Vacant non- seasonal not dilap,, for rent or sale	Other vacant and non- resident	Number reporting	No private bath.or dilap.	No running water or dilap.	Tot 1	Fersons room Number reporting		Occupied by non- white	Number reporting	Average monthly rent (dollars)	Number reporting	Average value (dollars)
6 ;	345 346 347 349 351 351 352 352 353 353	1898 280 143 280 143 289 1 289 1	8 40 3 7 118 7 8 4 6	1056 167 333 114 15 15	а	2	1898 100 1629 1229 20	1 1 8 5 10	7	189 260 106 419 29 21	19 260 116 19 29 21	1 3 1		10 5 16 7 9 84 12 14 5 15	26.70 25.80 32.88 23.45 23.45 27.91 26.60 17.53	5 293521	6.22 7.83 6.66 6.40
	355 357 357 358 363 363 3663 3663 3665 3665 367	8 29 97 13 10 8 12 4 7	2 8 7 18 7 8 2 6 2 3	6129526623	1	1	8 28 92 13 10 8 12 4 7	6 15 17 66	5	8 29 97 12 10 12 4 6	8 29 29 97 12 10 8 12 4 6	114		6 21 22 7 5 26 6 23 5 26 6 23 5	1 6.0 0 1 7.8 0 1 6.3 3 1 5.7 3 3 3.0 0 2 5.3 3 2 8.6 6 2 3.6 6	%7%6 1%11	6,35 6,83
7	368 369 764	5 13 76 ART IN 1	2 5 6	3 8 70			5 13 76	45		5 13 76	5 13 76	4		3 8 70	22.56 34.87 17.00	3	8.0 0
	333 334 337 338 339 341 342 346 347 406	45 34 22 18 19 8 17 17 37 57	11 5 6 4 9 2 2 3 11 11	34 28 16 14 95 14 16 26 46	1 1 1 1		45 34 22 19 19 179 375	2 2 1 2 2 5 8	1 4	45 322 18 19 37 57	45 322 17 18 76 19 37 57	1 1 1 2		349 149 149 146 146 1465 45	2997 47.48 56.81 60.788 55.83 59.42 53.87 46.05 46.05	א דידא א דידא א א א א	6,33 10,66
	407 408 409 413 413 414 415 417 418	23 625 294 34 31 48 41 26	3 12 11 8 8 11 12 2 8	200 504 250 321 2200 30 20	1 6		2059 4059 324 4 4	12 12 1 8	1	23 62 45 33 31 42 4	23 60 45 26 33 4 4 2 4 2 4 2 4	2 1 1 1		20 48 30 26 30 21 30 2 2 30 2	5195 5106 4418 4455 4726 4731 5003	ณ ภ ภ ณ ศ ณ ณ	11.73 11.56
	4 10 4 10 4 20 4 30 4 30	20 3353 534 768 1160 3 3 3	5 5 5 8 1 6 1 5 1	18 3207 555 255 223 1202 22		1 5	26 375 352 64 77 27 36 44 77 169 3	6 6 2 10 12 5 4 6	3 2 3 2 1	2 3 7 5 2 4 6 8 7 5 2 4 6 8 7 5 2 4 6 8 7 5 2 4 6 8 7 5 2 4 6 8 7 5 2 5 2 5 2 5 2 5 2 5 2 5 2 5 5 5 5 5 5 5 5 5 5 5 5 5	26 375 351 74 77 136 23 164 3	312		18 320 307 56 74 21 15 19 2	2 8.7 7 2 0.3 1 2 1.9 3 1 8.1 1 2 0.5 3 3 1.7 2 1 7.6 6 2 0.0 7 3 6.3 3 5 1.1 0	1 1 2 2	
	436 439 440 4441 4442 4443 4445 445 446 447 708	111 117 222 126 701 526 21 48	1 37 33 4 11 10 3 4	10 8 19 22 59 45 16 18 44	. 1		90 1252 115 201 201 201 201 201 201 201 201 201 201	8 2 1 27 1 1	1	11162 222 1260 5162 281 280 5161 281 48	10 10 222 11 26 70 51 26 21 26 21 48	1 2 1 2 1 2 1	11111	97 179 81 219 455 18 18 43	4655 3214 38111 4231 3042 3042 33245 33245 33251 3187 8611 8418	2 1 1 4	9 ,5 (
7		1 ART IN 1 38 12	BLOCK A	REA B			35 10	23	83	38 12	36 12	1	4	34 12	3 2.4 1 3 6.1 6		
	61 62 63 64 65 66 67 68	10 11 30 40 20 8 1 34	1 3 6 1 1 9	9 11 27 34 19 7 25			10 28 40 20 7 32	8 22 12 3 2	3 1 3	10 11 30 40 20 8 34	10 11 27 40 20 8 34	3 1 2 1	1	1.9 11 26 33 18 6 24	34.88 29.63 62.80 29.75 30.22 27.83 25.00		
	70 71 72 73	59 50 48 31	9 5 4 1	48 45 44 30		ິສ	56 49 46 30	21 27 26 12	10 4 11	57 50 48 31	57 50 47 31	322		4 6 4 5 4 4 2 9	30.73 16.55 19.54 15.65	2 1 1	
8	1.6	150	124	26			146	9	2	150	147	2		21	3 9.0 0	104	9.5

¹For renter - occupied dwelling units and vacant nonseasonal not dilapidated units, for rent. ²For owner - occupied dwelling units and vacant nonseasonal not dilapidated units, for sale only.

Table 3.--CHARACTERISTICS OF HOUSING FOR WARDS, BY BLOCKS: 1950-Con.

Ward		μ.	A.	l dwolling an	units by or d-tenure	cupancy		by co	velling u ndition a ing facili	nd	Oc	eupied dwe	lling un	ita		et monthly rent ¹	Value ⁴ of one-dwelling- unit structures	
Ward	1	Block				Vacant	Other		No	No		Persons				Average		
() and	5		Total	Owner occupied	Renter occupied	seasonal not dilap., for rent or sale	and non-	Number reporting	private	running water or dilap.	'Total	Number reporting	1.51 or more	Occupied by non- white	Number reporting	monthly rent (dollars)	Number reporting	Average value (dollars)
·8		201450012214	112 126 76 52 194 6	5954 4510 1946	521 12 2		1 2	11 12 6 7 52 19 4 6	6 3 1 4 1	4 1 3 1	11 11 5 65 12 19 4 6	11 11 5 6 4 12 19 4 5	1	1	4 2 1 1 1	9.25	4 75 34 5 10 18 45 6	7.500 6.142 5.000 5.160 1.7.600 1.2.720 1.2.7250 1.0.750 1.5.016
		85 86 87	8 6 .2	8 6				-8 -6	-1	1	8 '6	8 6					8 6	11.187 14.583
		889 90 92 92 93 94	4733793	4753788 88	1	1		46337 793			4733798	4 6 3 3 7 9 2			1		4633783	$\begin{array}{c} 1 \ 1 \ 7 \ 5 \ 0 \\ 1 \ 3 \ 8 \ 3 \ 3 \\ 1 \ 5 \ 0 \ 0 \ 0 \\ 1 \ 6 \ 0 \ 0 \ 0 \\ 1 \ 1 \ 2 \ 8 \ 5 \\ 1 \ 6 \ 1 \ 8 \ 7 \\ 1 \ 8 \ 6 \ 6 \ 6 \end{array}$
		101 102 103 104 105 106 107	9 4 5 9 7 7 1	7 4 5 9 7 7	1	. 1		7 4 5 9 7 7			8 4 5 7 7	6 4 5 9 7 7 7	-				6 4 5 9 7 7	14333 19250 13200 12828 12928 15785
		108 109 112	6 4 5	6 4 .5				6 4 5	2 2 3	885	6 4 5	6 4 5					4 4 5	14,250 16,000 14,600
		$113 \\ 114 \\ 115$	7 9 4	.7 .9 .4	-			7 9 4	8	8	.7 9 4	7 9 4				· .	5 7 1	14.200 15,357
		116 140 141 142	13 11 8	10 9 7	2 2 2 1	1	1	12 10 8			12 11 8	12 10 8			1		1 7 7 7	14857 18571 14571
		145 149 150	1 9 9 6	8 .4 .5	3		1 2	8 9 5			8 7 6	8 7 6			2		8 4 4	8,187 6,500 9,125
		1533 1553 1554 2005 2007 2009 2009	11 5 8 16 9 11 10 4 2 3	8 5 7 13 7 8 8 8 4 4	.3 1 3 2 3 3 3 2 3		8	11 5 8 16 9 11 10 4 3			115 8169 118 4 3	11 5 8 16 8 10 7 4 3			3 1 2 2 3 3	54,33 56.66	6 57 11 64 63 1	11,833 8,103 15,142 13,545 21,333 1,2,756 9,066 1,5,666
		210 211 214	1 2 3	2			1	3	1	1	2	.2					1	
		216 219 220 221 225 225 248	2 5 9 17 8 2 8	4 8 15 7	1 1 1 1 5		1	5 7 16 8		- - - - -	5 9 16 8	5 7 15 8			.1.	3 2 3 3	3 7 15 7 8	7.333 9.357 7.666 7.714
· ,		249 251 2552 2553 2555 2555 2556 2558 2558	1 13 28 14 7 9 12 30 28 6	9 16 13 7 12 15 15 17 6	4 6 1 3 14 11		1	132 14 92 128 28 28 28 28 26	1		132 132 14 92 129 28 6	132 22 14 79 129 28 38 36			3 6 2 12 11	4 2:0 0 4 4.6 6 3 6:7:5 2 9:0:0	2] 1] 1] 7 6 1 0 2 2 5	9.084 8.615 7.928 9.500 10.250 10.083 8.250 7.700
		250 261 265 265 265 265 265 265 265 265 265 265	18 19 21 10 15 23 5 14 39	12 15 16 10 11 12 4 11 19	6 4 4 9 1 7 1 3 20		1	189 191 105 25 114 38			18 19 200 10 15 21 5 11 24 39	17 19 20 10 15 215 11 24 39			5 4 4 8 1 7 2 2 0	33.00 47.25 50.50 46.75 41.25 43.42 31.25 30.05	10 13 15 8 8 5 4 2 5 11	7.550 10.692 9.366 8.812 8.937 11.200 12.000 9.400 10.454
		269 270 271 272 275 275 275	22 33 51 48 25 25	11 19 31 20 17 1 16	11 14 29 27 8 3 9	•	T T T	21 32 50 48 25 4 24	1		22 33 50 47 25 47 25	22 33 50 45 25 4 25	. 1		11 14 27 24 7 8	4 417 2 4 0.9 2 3 6 4 8 4 6.8 7 5 0.7 1 5 4.0 0	7 9 11 10 11	12,714 $12,111$ $13,000$ $14,545$ $16,450$ $15,000$

Por renter - occupied dwelling units and vacant nonseasonal not dilapidated units for rent. Por owner - occupied dwelling units and vacant nonseasonal not dilapidated units for sale only. 13

100 S 70 D X

Table 3.--CHARACTERISTICS OF HOUSING FOR WARDS, BY BLOCKS: 1950-Con.

		A	l dwelling ar	units by oo d tonure	cupancy		by co	velling u ndition s ing facili	nd	Occ	upied dwe	lling uni	its		et monthly ent ¹		ne-dwelling- tructures
Ward	Block				Vacant non-	Other		No	No	· · · · ·	Persons				Average		A
		Total	Owner occupied	Renter occupied	seasonal not dilap.,	vacant and non- resident	Number reporting	private bath or dilap.	running water or dilap.	Total	Number reporting	1.51 or more	Occupied by non- white	Number reporting	monthly rent (dollars)	Number reporting	Average value (dollars)
8	279 280 283 284 287 289	19 24 16 33 16	12 14 17 5 3	7 10 8 46 27 13	2	1 1	194 124 17 32 16	8 8 9	88	19 24 13 32 16	19 23 14 51 32 16	8	1	5 9 8 45 27 13	4 0.0 0 6 3.5 5 5 6.1 2 4 0.0 4 2 5.7 7 2 1.7 6	9 11 5 1 3	13.166 11.909 14.100 7.100 6.666
•	291 293 294 295	1 24 47 16	8 17 3	16 28 13	2		24 46 16	8 3 3		24 45 16	23 44 16	2	1	16 30 13	2 9.1 2 3 8.7 0 3 3.1 5	0 0 0 0 0	
	296 2998 2998 3001 3001 3003 3004 3005	30 44 10 25 14 18 21 21 21 44	7 13 12 12 10 15 12 15 12 17	2 3 2 9 4 2 4 2 6 5 4 8 8 6	1	2	308 300 244 180 25 24 3	2 5		30204 1044 112 204 204 203	302 420 244 124 125 203	1.		23 24 12 46 53 97	3 0.69 4 4.50 5 5.65 5 8.85 6 4.60 2 4.66 2 5.44 3 5.43 3 4.33	16 39 59 10 64	11,500 15,000 12,655 13,840 12,966 13,900 4,800 9,750
•	306 307 308 309 310 311 312 313 314 315	44 23 11 53 5 6 8 5 106	1419535629 79	2012 2012 2021 202 202 202 202 202 202 2	2 1	1	42 23 11 55 68 5 106	1		42 22 11 5 5 5 6 8 4 10 5	42 22 11 53 6 8 4 105	1		8220721224 20122	3 2.7 8 3 1.5 8 3 5.0 0 3 9.4 5	4 35 15 2 4 6 2 6 8	9,500 8,833 8,600 5,840 9,375 9,566 9,352
	318	44	37	7 24			44	3		44 41	44	1		6 23	42.66 31.26	32	7,921 9,333
	319 321 322 322 322 322 325 325 325 327	44 27 55 3 3 17 27	14 7 12 15 11 3 13 8 11	30 17 44 41 24 4 4 15		1	446355 555 1625 1125	2 1 6 1	1	446657786 48557 118	44 84 553 353 16 12 85	1	1	29 16 44 38 24 5 14	29.79 35.56 30.20 34.18 51.08 53.50 83.33 52.42	1 35 55 311 76	11.000 12.200 9.400 12.000 20.727 14.428 13.916
	328 329 330 331 332 335 335 336 340 343	509534 90934 1725	1 18 13 6 2 1 3 5	4 61 46 16 10 6 14	3	8 1 2	54 58 23 17 17 5	731	8	599 599 1 2 1 7 1 7 5	5 78 59 22 12 7 16 5	4 2		4 59 45 16 10 6 14	5 3.5 0 4 3.4 2 4 9.9 5 2 8.9 3 2 6.4 0 3 5.5 0 5 4.7 8	712	7.928
	345 348	19	5 13	14		1. 1 1	18			19 29	18			12	49.66	4	15.125 9.66 <i>6</i>
	349 350 351 352 353 354 355 356	40 33 65 54 45 52 49 1	14 16 14 14 15 10	16 26 28 48 40 31 36 39	1	1	29 40 32 53 53 49 48 28	2 3 1 5 2 9 2 9	2 9 27	40 32 64 54 55 45 51 49	29 40 32 63 54 45 50 49 28	1	г	156680 880 80 30 30 50 50 50 50 50 50 50 50 50 50 50 50 50	4 5.46 3 0.53 3 1.84 3 4.27 2 8.30 2 5.83 2 7.30 2 1.53	3211313	9.000 7.166 6.666
	357 358 359 361 363 365 365 3665 3665 3667	28 26 47 13 11 3 8 21 24 23	10 59 11 10 3 4 13 2 17 17	18 21 38 2 1 4 8 2 5 3	3	1	20 267 113 113 814 24 23	1 1 6 1 1 8 3	1	28 267 13 11 21 21 21 20	28 26 47 13 11 38 20 20 20	2		18 21 37 2 4 82 6 3	35,22 21,80 24,83 24,83 31,75 21,83 18,66	2 9 10 3 4 5 12 15	7,944 6,800 8,000 7,000 8,200 5,871 7,03
	375 384 385 386 386 387 392 393	1 7 12 19 3 14 72	3 4 67 17 3 3 2 3	4 23 6 23 11 69 25		1	7 5 12 19 2 14 71	848	1	7 6 12 19 3 14 71	7 6 12 19 19 14 70	1	. 1	3 2 5 2 11 68	27.55 31.80 15.90 12.52	3 4 3 16 1	7.000 9.500 7.000 8.187
	394 395 396 397 398 399 400 401 402	29 34 57 24 27 49 17 58 61	3 6 4 4 7 2 7 11	26 28 53 20 23 415 50 49		1 1 1	294 36369 269 158 58	21 5 407 176 432 48 8	2 24 24 34 34 35	294 54 247 247 4177 60	29 34 57 24 27 48 17 56 58	2 1 1 5 4		26 28 51 19 22 41 1,39 49 44	13.50 18,35 16.86 15.21 20.81 17.87 2200 15.81 2.1,34	1 1 3	6,833

For renter - occupied dwelling units and vacant nonseasonal not dilapidated units for rent. *For owner - occupied dwelling units and vacant nonseasonal not dilapidated units for sale only.

Table 3.--CHARACTERISTICS OF HOUSING FOR WARDS, BY BLOCKS: 1950-Con.

		A	ll dwelling an	units by or d tenure	ccupancy		by co	velling u ndition s ing facili	ınd İ	Occ	cupied dwe	ling un	its		et monthly ent ¹		ne-dwelling tructures
Ward	Block				Vacant non-	Other vacant		No	No		Persons				Average		A
		Total	Owner occupied	Renter occupied	seasonal not dilap., for rent or sale	and non- resident	Number reporting	private bath or dilap.	running water or dilap.	Total	Number reporting	1.51 or more	Occupied by non- white	Number reporting	montlily rent (dollars)	Number reporting	Average Value (dollars)
8	403 404 405 459 454 455 455 455 455	19 30 35 17 4 37 1	4 9 13 6 1 2 5	15 81 82 11 25 35 41 30	1		19 30 35 17 4 36 44	4 5 2 31 32	31	19 30 35 17 37 46	19 30 35 17 37 46	1 2 1 3		15 19 22 8 32 32 41	22.73 34.94 37.13 31.62 28.00 28.96 16.43	1 1 3	9.66
	458 459 460	34 40	4 5	30 35			34 40	27 36	8	34 40	34 40	4		29 35	1 1.8 2 1 0.7 7		
	471 471 479 487 488 489 490 491 492	2 20 10 12 12 33 8 1	5 12 10 1 1 1 1	5 6 4 2 2 1 1 4		1	10 7 16 12 3 23 8	1		10 16 13 22 8	10 7 16 12 22 8	1		5 5 4 2 2 1 0 4	20.00 21.60 35.00 32.20 40.50	1 9 9 5 1	8.61: 8.66; 5.33:
	493 494 495 496	15 6 17 12	7 4 14 11	8 2 3 1			15 6 16 12			15 6 17 12	15 6 17 12			8 2 3 1	3 3.3 7 4 4.6 6	3 4 10 10	9.66 8.25 8.75 7.10
9	37	117 4 1	83 3	87		7	114	30	8	110	109	1		23 1	2 4 2 6	65 2	6.43
	9 10 11 12 13 14 15	6 1 12 10 8 12	1 3 7 7 10	5 10 9 3 1 8			6 11 12 10 8 12	2 2 1	1	6 11 13 10 8 12	6 11 10 8 12	1	÷.	4 9 3 1 2	28,25 27,11 40,88 15,33	1 6 7 10	6.66 7.57 9.55
	16 19 28 29 31 32 35 36	226 479 257 115	13 12 40 11 16 5	8 3 7 8 9 2		12	21 15 46 18 24 7	1 3 1 1	1	21 14 47 25 7	21 14 47 19 25 7			7 2 7 9 2	1, 9,7 1 2 0,8 5 3 0,3 7 2 0,8 8	18 11 37 5 13 4	8,25 5,15 5,81 6,80 6,73 7,15
	46 ,49 ,50	8	4	1	-		5 8	2	1	`5 8	58	1				4 8	7.00 18.50
	51 52 53 54 55 56	1 1 3 4 5 2 1	2 2 4	1 2 1			3 4 5			3 4 5	3 4 5			1 1 1		1 3	9,20
	57 58 59	10 10 8	8 4 4	2 6 4			10 9 8	1		10 10 8	10 10 . 8			2 6 4	32.50 21.00	7 1 1	5.92
	60 61 62 63 64	10 8 5 3 4	45423	6 3 1 1			10 8 5 3 4	6		10 8 5 3 4	10 8 5 3 4 7			6 3 1 1	1 4.00 1 9.3 3	1 3 4 2 2 5	7.00 7.62
	65 66 67 68 69	7 11 15 29 11	6 9 14 22 8	1 2 1 4 3		3	7 11 15 28 11	•		7 11 15 26 11	11 15 26 11			1 2 1 4 2	5 8.7 5	5 5 14 21 6	10,60 8,50 7,82 14,85 12,75
	70 71 72	24 10 69	12 2 6	12 8 63			24 10 67	2 7 39	1 1 1	24 10 69	24 10 69	3	1.1	6 6 59	1 3.3 3 1 1.0 0 1 5.0 1	8	10.62
	73 74 75 76 77 78 79	53 7 9 10 14 33 13	13 6 9 10 7 17 13	40 1 6 15		1 1	53 7 9 10 14 32 13	39 1 8	12	53 7 10 132 132 132	53 9 10 12 32 13	4		40 1 5 15	1 1.9 5 2 7.8 0 2 3.5 3	3 4 9 10 5 9 11	5.66 22.00 17.11 16.10 13.60 19.44 17.18
	95 96 97 999 1007 118 119 120	21187 227 227 237 244 286 6	133 113 112 8 4 4 7 8 6	7 8 17 15		1	211 226 268 4 48 8 6	29	1	20 21 27 84 4 8 8 6	20 21 267 84 4 88 6	2		5 8 14 15	37.60 40.87 23.21 35.00	1227 58446 86	1625 1335 11605 2605 2807 2807 2807 2807 207 207 207 207 207 207 207 207 207 2
	121	5	. 5				5			5	5					5	26,00

¹For renter - occupied dwelling units and vacant nonseasonal not dilapidated units, for rent. ¹For owner - occupied dwelling units and vacant nonseasonal not dilapidated units, for sale only, 15

Table 3.-CHARACTERISTICS OF HOUSING FOR WARDS, BY BLOCKS: 1950-Con.

		A	ll dwelling ar	units by or od tenure	cupancy		by co	velling u ndition <i>t</i> ing facili	ind	Oc	cupied dwe	lling un	its		ct monthly rent ⁱ		ne-dwelling tructures
Ward	Block	Total	Owner occupied	Renter	Vacant non- seasonal not dilap., for rent or sale	Other vacant and non- resident	Number reporting	No private bath or dilap.	No running water or dilap.	Total	Persons roor Number reporting		Occupied by non- white	Number reporting	Average monthly rent (dollars)	Number reporting	Awerage walue (dollars)
9	122 123 124 125 126 127 128	52 16 17 12 38 1	21 8 6 1 7	31 8 30 16 9 31			526 367 172 38	33 6 12 10 3 10	1	526 36 37 17 38 38	526 366 128 38	1 1 1 1		31 77 29 16 8 29	17.58 15.71 17.44 16.68 18.75 17.62	12 3 4 1 2	9.62 7.33 7.37
	129 130 131	28 44 30	8 7 6	20 37 23		1	27 44 30	11 18 18	7	28 44 29	28 43 29	4		19 36 22	17.63 19.47 9.04	3 ,2	10.33
	132 133 134 135 136 137	21 46 29 38 14 4	3 13 9 7 7 3	18 33 20 31 6	1	1	21 45 29 35 14 4	18 10 14 27 2	5 6	21 46 29 38 13 3	215 459 38 13 3	1		18 31 20 31 6	7.83 7.200 7.10 4.00 1.4.16	1100014	4.66
	138 139 155 156	5 21 10 12	5 17 8 10	3 1		1 1 2	5 20 10 11	1	1	3 20 9 10	3 5 20 9 10		2 a.	2 1		5 15 8 9	26.60 14.15 15.81 19.44
	157 159 160	12 5 3	12 3 2	2		1	1.2 5 3	1		12 5 2	12			2		12 2 2	25.66
	161 162 163 164 165 166 167	10 21 11 89 28 28 86	4 6 7 20 4 4 19	6 15 68 24 24 66	1	1	10 21 16 28 28 85	13 32 20 15	3	10 21 18 88 28 85	10 21 11 28 28 80	1 4 3 3 6		6 15 4 68 24 24 65	2133 1500 1450 2019 1325 1670 1920	239123	5.83 6.77 8.50
	168 169 170 171 172 173 173 175 176 178	85 50 42 38 36 68 15	14 69 75 61 11 11 5	7014625580 1014625580	1	1	85692 443 3563 5 5 5 15	3745671088	1 15 2	85 50 41 38 56 8 5 6 8 5	85 56 51 31 38 56 8 56 8 15	***************************************	1	71913772538 413772538 10	17.09 14.63 16.43 18.44 18.87 16.12 17.30 17.30 13.87 21.00	1 2 2	
	179 180 181 182 184 185 185 187 188 189	33 179 116 27 318 460	8 15 22 7 5 8	24 16 54 10 24 34 34 51		1	3770 1610 871 859 459	12 48 7 10 29 37 49	2 1.8 2.7	32 17 69 11 56 27 38 46 59	32 169 116 27 38 46 58	1 2 1 2 2 6 4		24 154 94 34 34 31 49	2004 1934 2934 2024 2245 2216 226 226 226 226 226 226 226 226 246 226 246 226 246 24	1 2 11 2 1 1	5.86
	1901 1923 1923 1994 1996 1997 1999 1999	29 444 55 1250 290 507	5 8 15 5 5 5 9 1 2	6767885413 277885413		1	29 42 44 56 123 29 50 67	18 37 17 12 14 2 18	13	292 441 553 1359 509 505	29 38 44 31 55 122 30 29 50 65	1512		0042104000 2012402000	14876 14794 17994 17988 2087 2087 2217 26148 2138 2213 2213 2213 2213 2213 2213 221	1 2 5 4 1 4	6,70 6,87 7,87
	200 201 202 222 205 222 222 222 222 223 223 223 1	23 29 5 16 20 15 31 10 9	8 17 4 12 3 10 14 7 9	15 12 4 5 13 5 17 3	3	1	295 295 180 190 190 100	13	1	23 29 4 16 15 10 10	239 294 16 16 15 29 10	1	-	14 11 4 5 16 5 16 3	2 2 6 4 3 6,6 3 5 9,8 5 5 4,6 0 4 1.7 5 4 9,4 0 5 3,9 3 5 0,0 0	2 2 2 2 2 9 1 0 0 5 1	9.54 11.60 11.75 12.66 17.00
	232	7	2	5			9	: : :		9	9			4	2 9,5 0	9	18.77
	223333901223456 222223339901223456 222222233399012234556	54 135 187 390 446 597 16	B 25 55 79 136 195 10 15 70	461 113 29 307 333 14 92	1	1	4358790637796 11334452216	764 291 3	6 9 1 1	4758690689796 5111334452 1	51586990628795 111334628795	2	•	45 110 139 307 233 14 9	20.44 19.54 15.56 22.58 29.296 37.96 35.92 57.66	2 21 22 24 24 24 24 24 24 24 24 24 24 24 24	1400 1266 2116 1350 1700
an a	2 4 7 2 7 4 2 7 7 2 7 8 r renter - 0	15 5 21 39	13 3 10 19	1 2 10 19	1	1 1	15 5 21 38			14 5 20 38	14 4 19 37			1 2 10 19	4 8.7 0 3 7.4 7	12 2 5 11	12.50 12.00 13.09

¹For renter - occupied dwelling units and vacant nonseasonal not dilapidated units for rent. ²For owner - occupied dwelling units and vacant nonseasonal not dilapidated units for sale only.

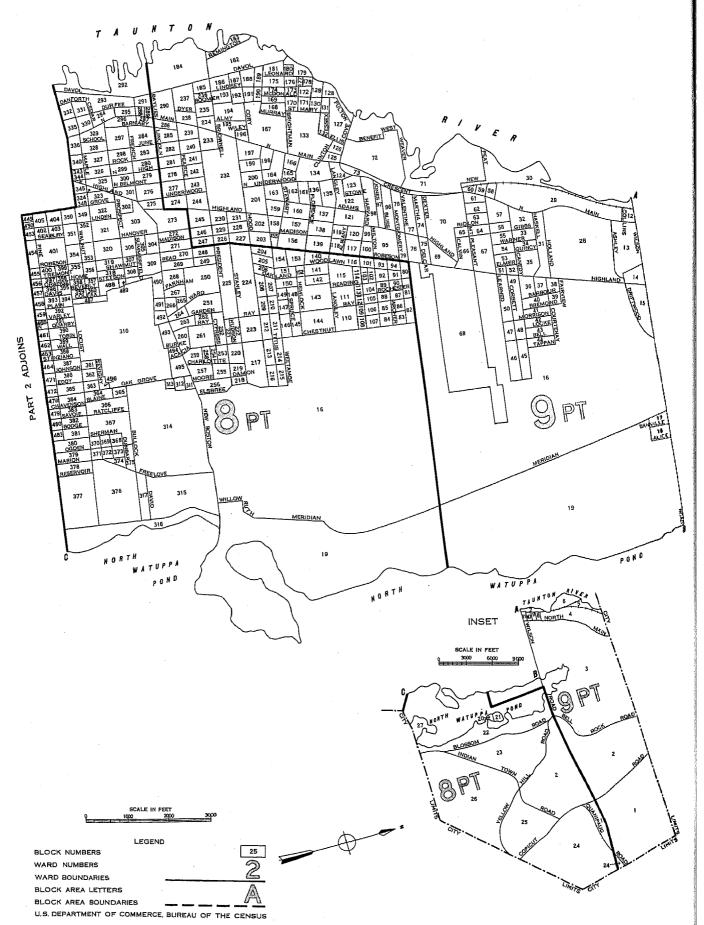
Table 3.-CHARACTERISTICS OF HOUSING FOR WARDS, BY BLOCKS: 1950-Con.

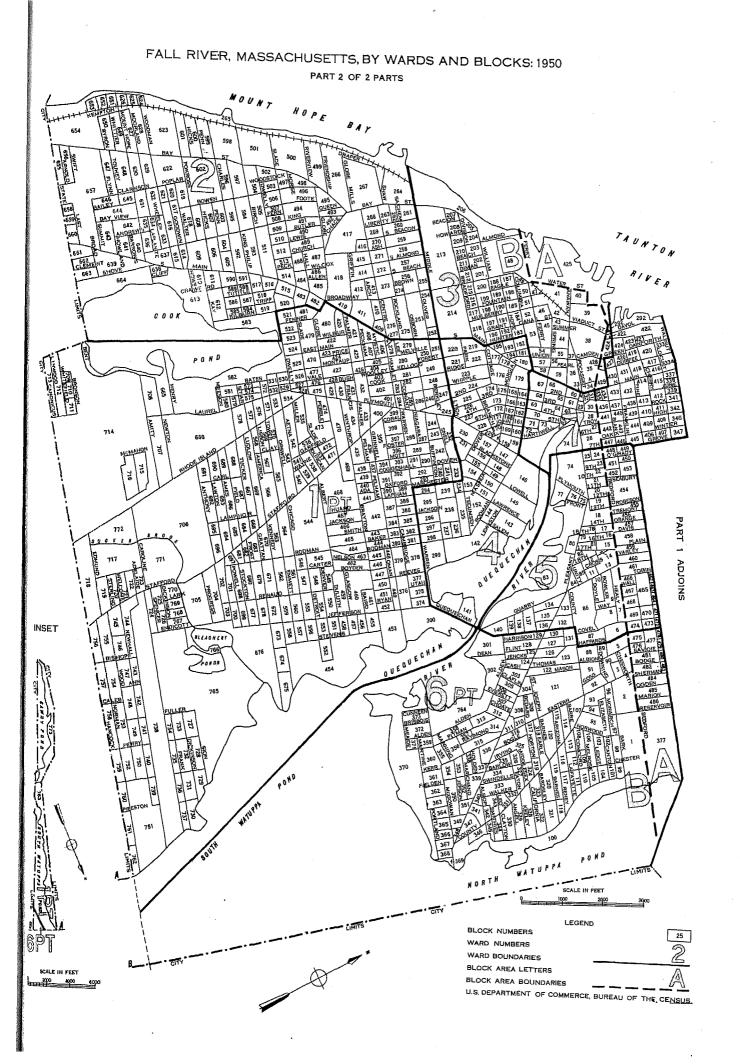
		Al	by co	velling u ndition a ing facili	ınd	Occ	cupied dwe	ling un	its		ct monthly rent ⁱ		one-dwelling- tructures				
Ward	Block	Total	Owner occupied	occupied	Vacant non- seasonal not dilap., for rent or sale	and non-	reporting	No private bath or dilap,	No running water or dílap.	Total	Persons roor Number reporting	n 1.51	Occupied by non- white	Number reporting	Average monthly rent (dollars)	Number reporting	Àverage value (dollars)
9	281 282 285 285 286 290	27 32 40 39 15	13 15 13 10 2	14 17 26 29 13		1	27 32 40 39 15	4	4	27 32 39 39 15	27 32 38 39 15			14 16 26 29 13	3 9.5 0 3 5.0 0 3 6.8 8 3 2.7 2 1 6.7 6	8 8 1 1	14,125 11,375

¹For renter - occupied dwelling units and vacant nonseasonal not dilapidated units, for rent. ¹For owner - occupied dwelling units and vacant nonseasonal not dilapidated units, for sale only.

FALL RIVER, MASSACHUSETTS, BY WARDS AND BLOCKS: 1950


PART 1 OF 2 PARTS





1950 UNITED STATES CENSUS OF HOUSING

U.S. DEPARTMENT OF COMMERCE . BUREAU OF THE CENSUS





U. S. CENSUS OF HOUSING: 1950

Volume

- I General Characteristics
- **II** Nonfarm Housing Characteristics
- III Farm Housing Characteristics
- IV Residential Financing
- V Block Statistics
 - Housing statistics for census tracts are to be included in the Population reports on census tracts.

U. S. CENSUS OF POPULATION: 1950

Volume

- I Number of Inhabitants
- II Characteristics of the Population
 - Succeeding volumes will cover the following subjects:

Census Tracts, Nativity and Parentage, Nonwhite Population by Race, Persons of Spanish Surname, Institutional Population, Differential Fertility, Labor Force Characteristics, Occupation, Industry, Income, Internal Migration, Education, Characteristics of Families and Households.

n

UNITED STATES CENSUS of HOUSING : 1950

U.S. DEPARTMENT OF COMMERCE CHARLES SAWYER, Secretary BUREAU OF THE CENSUS ROY V. PEEL, Director



BLOCK STATISTICS

FLINT MICHIGAN

Prepared under the supervision of

Howard G. Brunsman, Chief

Population and Housing Division

1950 HOUSING CENSUS REPORT VOLUME V, PART 64

UNITED STATES GOVERNMENT PRINTING OFFICE 1952

BLOCKS · CENSUS TRACTS



BUREAU OF THE CENSUS

ROY V. PEEL, Director

A. Ross Eckler, Deputy Director Howard C. GRIEVES, Assistant Director Conrad Taeuber, Assistant Director Morris H. Hansen, Assistant Director for Statistical Standards Robert Y. Phillips, Assistant Director for Operations Calvert L. Dedrick, Coordinator, International Statistics FRANK R. Wilson, Information Assistant to the Director

Population and Housing Division-

HOWARD G. BRUNSMAN, Chief WAYNE F. DAUGHERTY, Assistant Chief for Housing ROBERT B. VOIGHT, Assistant Chief for Operations HENRY S. SHRYOCK, Jr., Assistant Chief for Population EDWIN D. GOLDFIELD, Program Coordinator

Quality and Equipment Statistics—Robert C. Hamer, Chief Inventory Statistics—Carl A. S. Coan, Chief Developmental Programs—J. Hugh Rose, Chief Residential Financing—Junia H. Honnold, Chief Territories and Possessions—Joel Williams, Chief Statistical Sampling—Joseph Steinberg, Chief Statistical Procedure—Morton A. Meyer, Chief Processing Operations—Milton D. Lieberman, Chief

Administrative Service Division—WALTER L. KEHRES, Chief Agriculture Division—RAY HURLEY, Chief Budget Officer—CHARLES H. ALEXANDER Business Division—HARVEY KAILIN, Acting Chief Field Division—Lowell T. GALT, Chief Foreign Trade Division—J. EDWARD ELY, Chief Geography Division—CLARENCE E. BATSCHELET, Chief Governments Division—CLARENCE E. BATSCHELET, Chief Industry Division—MAXWELL R. CONKLIN, Chief Machine Tabulation Division—C. F. VAN AKEN, Chief Personnel Division—HELEN D. ALMON, Chief

SUGGESTED IDENTIFICATION

U. S. Bureau of the Census. U. S. Census of Housing: 1950. Vol. V, Block Statistics, Part 64. U. S. Government Printing Office, Washington, D. C., 1952.

For sale by the Superintendent of Documents, U. S. Government Printing Office, Washington 25, D. C., or any of the Field Offices of the Department of Commerce - Price 25 cents

IV

PREFACE

This report presents statistics on characteristics of dwelling units by blocks for the city. The tabulations are based on data from the 1950 Census of Housing, taken as of April 1, 1950. Authorization for the 1950 Census of Housing as part of the Seventeenth Decennial Census was provided by the Housing Act of 1949, approved July 15, 1949.

The major portion of the information compiled from the 1950 Census of Housing appears in Volume I, General Characteristics; Volume II, Nonfarm Housing Characteristics; Volume III, Farm Housing Characteristics; Volume IV, Residential Financing; and Volume V, Block Statistics. Volume V consists of separate reports, issued as bulletins for each of the 209 cities which in 1940 or in a subsequent census had a population of 50,000 or more. These reports will not be bound into a single publication.

The subjects covered in both the 1950 and 1940 reports or characteristics of dwelling units by blocks are substantially similar.

This report was prepared under the direction of Howard G. Brunsman, Chief, Population and Housing Division, and Wayne F. Daugherty, Assistant Chief for Housing. Robert C. Hamer, Chief, Quality and Equipment Statistics Section, was in charge of coordinating the content and the format of the report with assistance from Carl A. S. Coan, Chief, Inventory Statistics Section; Floyd D. McNaughton, Chief, Equipment and Facilities Unit; Beulah Washabaugh, Chief, Tenure and Vacancy Unit; and Walter A. Hines. The compilation of the statistics was under the supervision of Robert B. Voight, Assistant Chief for Operations.

The collection of the information on which these statistics are based was under the supervision of Lowell T. Galt, Chief, Field Division. The geographic work, including the assignment of all block numbers and the preparation of maps, was under the supervision of Clarence E. Batschelet, Chief, Geography Division. The data were tabulated under the supervision of C. F. Van Aken, Chief, Machine Tabulation Division.

v

May 1952.

CONTENTS

INTRODUCTION

	Page	1	Pair
General		Definitions and explanations—Continued	
Related reports	. 1	Condition and plumbing facilities	. 2
Census tracts			
Use of data	- 1	Color of occupants	. 2
Comparability with 1940 Housing Census data	1	Contract monthly rent	. 2
Definitions and explanations			. 2
Dwelling unit	- 1		
Occupancy and tenure	. 2	Block identification	. 2

TABLES

	Page	ş
Table 1.—Characteristics of housing for the city: 1950	-)	i.
Table 2.—Characteristics of housing by census tracts: 1950		ŧ
Table 3.—Characteristics of housing for census tracts, by blocks: 1950	. 6	1

Map of city, by blocks, appears following last page of tables.

VI

ø

BLOCK STATISTICS

INTRODUCTION

GENERAL

Volume V of the Reports on Housing consists of a separate report for each of the 209 cities which in 1940, or in a subsequent census prior to 1950, had a population of 50,000 or more. Each report presents for the city, by blocks, tabulations for a limited number of subjects obtained in the Census of Housing. The subjects in these reports are similar to those in the block statistics supplements to Volume I of the reports of the 1940 Cens.; of Housing. The subjects in this report present the number of dwelling units classified by occupancy and tenure, condition and plumbing facilities, persons per room, color of occupants, average contract monthly rent of renter-occupied and selected vacant units, and the average value of one-dwelling-unit owner-occupied and selected vacant structures. In table 1, the statistics for these subjects are summarized for the city. Table 2 contains the statistics for census tracts. In table 3, the data are presented by blocks within census tracts. Maps identifying the location of each block and the census tract boundaries are a part of this report.

Related reports.—Related statistics for this city are contained in the Reports on Housing, Volume I, General Characteristics; and in the Reports on Population, Volume I, Number of Inhabitants, and Volume II, Characteristics of the Population.

The Reports on Housing for each State in Volume I present data on the characteristics of dwelling units for the State by residence (urban, rural nonfarm, and rural farm), for standard metropolitan areas, urbanized areas, counties, for urban places, places of 1,000 to 2,500 inhabitants, and rural-nonfarm and ruralfarm dwelling units for each county. Each report includes the following subjects: occupancy, tenure, race of occupants, type of structure, year built, condition and plumbing facilities, water supply, toilet and bathing facilities, number of rooms, number of persons, persons per room, electric lighting, heating equipment, heating and cooking fuels, refrigeration equipment, kitchen sink, radio, television, and, for nonfarm units, the contract monthly rent, gross monthly rent, and value of one-dwelling-unit structures.

Volume I of the Reports on Population shows the 1950 population of each county and of each minor civil division within the county. It also contains figures for each incorporated place, for each unincorporated place with 1,000 or more inhabitants, and for incorporated places of 5,000 or more by wards. A special series of tables presents data for each urbanized area giving the incorporated places and portions of minor civil divisions within it.

Volume II of the 1950 Population Reports contains statistics on the general characteristics of the population. Chapter A of this volume repeats the figures on number of inhabitants as shown in Volume I; Chapter B presents demographic, economic, and social characteristics of the population; and Chapter C gives more detailed cross-classifications for States and large cities and standard metropolitan areas.

Census tracts.—Census tracts are small areas into which certain large cities have been subdivided for statistical and local administrative purposes. In most cases the tracts are permanently established, so that comparison may be made from census to census. The boundaries of tracts are established so as to include approximately equal numbers of inhabitants or equal areas; and each tract is designed to represent an area that is fairly homogeneous in population characteristics. Although the tracted 'areas of some cities extend into the suburbs, the data shown in this report are restricted to the tracts within the corporate limits of the city.

Use of data.-The tabulation of housing characteristics for areas as small as city blocks provides descriptive material of considerable value for technical studies of housing in the city. The statistics will be useful in compiling totals for special types of areas that may be defined to meet the requirements of individual investigators. Users of the data should bear in mind that in practically all cases the data for a given block represent the work of only one enumerator. Consequently, housing characteristics for blocks are subject to a wider margin of error than is to be expected in the figures for tracts or wards which represent returns made by a number of enumerators. Misinterpretation of instructions by one enumerator may cause a significant bias in the statistics for a block even though it may have a negligible effect upon the figures for larger areas. In particular, the enumeration of "condition" depended to a considerable extent upon the judgment of the individual enumerator. Also, failure to indicate the correct block number for a significant number of dwelling units may introduce errors into the block data.

Comparability with 1940 Housing Census data.—In the 1940 Census of Housing, reports entitled "Block Statistics" were issued as supplements to the first series of Housing bulletins. These supplements consisted of separate reports for each of the 191 cities which had 50,000 inhabitants or more in 1930.

In the 1950 reports, the block numbers used are different, in most cases, from those used in the 1940 reports. Therefore, to compare 1940 and 1950 data for a given block, it is necessary to locate the block on the maps to obtain the corresponding 1940 and 1950 block numbers.

The subjects in both the 1940 and 1950 reports are substantially similar. However, data on number of structures, year built, and mortgage status have been omitted from the 1950 report. Furthermore, in the 1940 reports average contract or estimated monthly rent was reported for all dwelling units while in 1950 average contract monthly rent is reported for some, and average value for other, dwelling units.

DEFINITIONS AND EXPLANATIONS

More detailed and complete definitions are presented in Volume I of the Housing Reports.

Dwelling unit.—In general, a dwelling unit is a group of rooms or a single room, occupied or intended for occupancy as separate living quarters, by a family or other group of persons living together or by a person living alone.

A group of rooms, occupied or intended for occupancy as separate living quarters, is a dwelling unit if it has separate cooking equipment or a separate entrance. A single room, occupied or intended for occupancy as separate living quarters, is a dwelling unit if it has separate cooking equipment or if it constitutes the only living quarters in the structure. Also, each apartment in a regular apartment house is a dwelling unit even though it may not have separate cooking equipment. Excluded from the dwelling unit count are large rooming houses, institutions, domitories, and transient hotels and tourists courts.

In the 1940 Census, a dwelling unit was defined as the living quarters occupied or intended for occupancy by one household.

1

A household consisted of a family or other group of persons living together with common housekeeping arrangements, or a person living entirely alone. However, the enumerator was not explicitly instructed to define rooms as dwelling units on the basis of cooking equipment or separate entrance.

The number of dwelling units in the 1950 Census may be regarded as comparable with the number of dwelling units in the 1940 Census. Some living quarters may have been classified as separate dwelling units in the one census and not in the other. Further, in the 1950 Census, living quarters with five or more lodgers were not tabulated as dwelling units; generally, such quarters were included in the 1940 dwelling unit cent. However, the net effect of these changes is probably small.

Occupancy and tenure.—Dwelling units are classified by occupancy and tenure into four groups: owner-occupied; renteroccupied; vacant nonseasonal not dilapidated, for rent or sale; and other vacant and nonresident. A dwelling unit is classified as owner-occupied if it was owned wholly or in part by the head of the household or by some related member of his family living in the dwelling unit. All other occupied units are classified as renter-occupied whether or not cash rent was actually paid for living quarters. Rent-free units and living accommodations received in payment for services performed are thus included with the renter-occupied units.

A dwelling unit is considered vacant if no persons are living in it at the time of enumeration. New units not yet occupied were enumerated as vacant dwelling units if construction had proceeded to the extent that all the exterior windows and doors were installed and final usable floors were in place. The classification "Vacant nonseasonal not dilapidated, for rent or sale" is descriptive of the vacant dwelling units reported in this classification. "Other vacant and nonresident" units include all dilapidated and seasonal vacant units as well as the not dilapidated units which were not for rent or sale.

Because of changes in enumeration procedures, the counts of total vacant units in 1940 and 1950 are not strictly comparable. In 1940, vacant units were enumerated if they were habitable; units uninhabitable and beyond repair were excluded from the enumeration. In 1950, units were included regardless of condition if they were intended for occupancy as living quarters. Therefore, no comparison should be made between the data on "vacant nonseasonal not dilapidated, for rent or sale" units from the 1950 Census and data in the 1940 Census reports.

In both censuses, dwelling units occupied entirely by nonresidents were included with vacant units not for rent or sale. Trailers, tents, houseboats, and railroad cars which were vacant were excluded from the dwelling unit inventory in both 1950 and 1940.

Condition and plumbing facilities.—Data on condition of a dwelling unit are shown in combination with data for selected plumbing facilities and are, therefore, limited to units for which both condition and plumbing facilities are reported. Plumbing facilities include water supply, toilet facilities, and bathing facilities.

The category "with private bath" includes those dwelling units reported with both a flush toilet and a bathtub or shower inside the structure for the exclusive use of the occupants of the unit. The category "no private bath" includes those dwelling units not having private flush toilet or not having private bathing facilities. The "no running water" category includes units with only piped running water outside the structure or with only other sources such as a hand pump.

A dwelling unit is "dilapidated" when it is run-down or neglected, or is of inadequate original construction, so that it does not provide adequate shelter or protection against the elements or it endangers the safety of the occupants.

Persons per room.—The number of persons per room has been computed for each occupied dwelling unit by dividing the number of persons in the dwelling unit by the number of rooms in the dwelling unit. All persons enumerated in the Population Census as members of the household (including lodgers, servants, and other nonrelated persons) are counted in determining the number of persons that occupy the dwelling unit. The number of rooms in the dwelling unit includes all rooms available for living quarters throughout the year. Not counted as rooms are bathrooms, closets, pantries, halls, screened porches, and unfinished rooms in the basement and attic.

Color of occupants.—Occupied dwelling units are classified by color of head of household according to the definition used in the 1950 Census of Population. The group designated as "nonwhite" consists of Negroes, Indians, Japanese, Chinese, and other nonwhite races. Persons who are not definitely Indian or of other nonwhite race are classified as white.

Contract monthly rent.—Contract monthly rent is the rent, at the time of enumeration, contracted for by the renter regardless of whether it includes furniture, heating fuel, electricity, cooking fuel, water, or personal services.

Monthly rent for vacant dwelling units is the amount asked for the dwelling unit at the time of enumeration. The average monthly rent relates to renter-occupied dwelling units and vacant nonseasonal not dilapidated units for rent. Dwelling units which are occupied "rent-free" are not included with the units reporting rent.

Value of one-dwelling-unit structures.—Average value is shown for owner-occupied dwelling units and vacant nonseasonal not dilapidated units which are for sale only: Value is shown only if the unit is in a one-dwelling-unit structure without business and if it is the only dwelling unit included in the property. The value represents the amount for which the owner estimates that the property, including such land as belongs with it, would sell under ordinary conditions and not at a forced sale. For vacant units, value is the sale price asked by the owner.

Number reporting.—Occupancy and tenure are reported for all dwelling units, and color of occupants is reported for all occupied units. The corresponding distributions for these subjects in table 1 are based on all dwelling units and on occupied units, respectively. For all other subjects, the distributions are based on the units for which the specific characteristics are reported, that is, the "Number reporting."

The number of dwelling units for which the enumerator obtained no report on a particular item is shown for the city totals only; however, the number "not reported" can easily be derived for each area in tables 2 and 3 by subtracting the number reporting from the total number of dwelling units (or total occupied).

Block identification.—A map or series of maps is included in this report showing block numbers for each block, number and letter designations for tracts, and the names of principal streets.

Blocks are identified by serial numbers, a separate series of numbers being used for each tract. Thus, the location of each block for which data are presented in table 3 may be determined by referring to the tract and block number shown on the map. Similarly, data for a specific block may be located in the table by reference to the map for identification numbers of the tract and block.

If no dwelling units are reported for a block, the block number is not listed in table 3, although it is shown on the map. Livelling units for which the block number was not reported are indicated in the table by the symbol "NR." Detailed data are not shown for such dwelling units, nor for blocks containing fewer than three dwelling units. Average monthly rent is not shown when the monthly rent was reported for fewer than three dwelling units. Average value is not shown when the value of onedwelling-unit properties was reported for fewer than three dwelling units. All dwelling units are included, however, in the statistics for the city and for each tract.

Table 1.--CHARACTERISTICS OF HOUSING FOR THE CITY: 1950

Subject	Number	Percent	Subject	Number	Percent
OCCUPANCY AND TENURE			PERSONS PER ROOM		
All dwelling units	49,258	100.0	Occupied dwelling units	48,377	
Owner occupied Renter occupied Vacant nonseasonal not dilapidated, for rent or sale Other vacant and nonresident	32,876 15,501 456 425	66.7 31.5 0.9 0.9	Number reporting 1.50 or less 1.51 or noro Not reported	48,074 46,957 1,117	100.0 97.7 2.3
CONDITION AND FLUMBING FACILITIES	49,258		CONTRACT MONTHLY RENT		
Number reporting With private bath, not dilapidated.	47,992	100.0 81.8	Renter-occupied, and vacant nonsensonal not dilap- idated units, for rent—Number reporting	14,941	· .
Number reporting. With private bath, not dilapidated. No private bath, with running water, not dilapidated No running water or dilapidated. Condition or plumbing facilities not reported	6,224 2,532 1,266	13.0 5.3	Total contract monthly rentdollars Average monthly rentdollars	707,834 47,38	•••
No private bath or dilapidated	8,756	18.2	VALUE OF ONE-DWELLING-UNIT STRUCTURES		
COLOR OF OCCUPANTS			Owner-occupied, and vacant nonseasonal not dilap-		
Occupied dweiling units	48,377	100.0	idated units, for sale only-Number reporting	27,370	•••
White Nonwhite	44,812 3,565	92.6 7.4	Total value or sale pricedollarsdollarsdollarsdollars	206,443,400 7,543	

¹Restricted to 1-dwelling-unit properties.

Table 2.- CHARACTERISTICS OF HOUSING BY CENSUS TRACTS: 1950

	1	All dwelling	units by o und tenure	ccupancy	**************************************	by ca	welling unit ndition and sing faciliti	1	Oci	supied dwe	lling un	its	Contra	et monthly rent ¹		one-dwelling- structures
Census tract				Vacant non- seasonal	Other vacant		No	No run-		Persons roon		Occu-		Average		Average
	Total	Owner occupied	Renter occupied	not dilap., for rent or sale	and non- resident	Number reporting	private bath or dilap,	ning water or dilap.	Total	Number reporting	1.51 or more	pied by non- white	Number reporting	monthly rent (dollars)	Number reporting	value (dollars)
TOTAL	49258	32876	15501	456	425	47992	8756	2532	48377	48074	1117	3565	14941	47.38	27 370	7,5 4 3
1 3 4 5 6 7 8 9 10	1 3 9 1 1 2 5 1 1 1 4 2 1 3 9 1 1 3 6 5 1 5 0 5 1 5 0 5 9 4 6 1 1 2 4 1 8 1 6	1 1 0 9 9 9 2 7 7 0 7 3 9 8 1 7 5 6 0 4 3 3 2 7 7 7 1 8 1 3 2 8	253 2364 625 534 915 803 640 385 444	9 7 8 2 16 14 17 6 25	20 16 7 19 12 14 9 12 15 19	1352 1204 1132 1348 1323 1441 1241 898 1107 1734	374 335 354 499 509 628 422 233 210 359	90 71 120 309 166 28 99 37 92 102	1362 1228 1134 1364 1351 1475 1236 917 1103 1772	1353 1213 1134 1353 1343 1468 1229 898 1095 1764	60 38 57 101 60 33 13 39 46	1 445 659 1162 240 71 883 6	233 220 341 608 512 903 782 628 371 422	39.22 41.16 38.95 37.41 34.86 45.04 45.49 52.48 38.63 45.11	1035 893 640 501 639 296 240 155 603 979	4.942 5.057 5.128 5.504 5.388 5.906 7.972 5.408 6.923
11 12 13 14 15 16 17 18 19 20	$ \begin{array}{r} 1713 \\ 1485 \\ 1076 \\ 909 \\ 1342 \\ 1222 \\ 1102 \\ 1205 \\ 1552 \\ 1352 \\ \end{array} $	1280 929 673 460 664 1143 878 910 1240 988	368 538 390 432 655 68 211 287 270 349	41 16 9 8 19 7 7 4 19 10	2 4 2 4 9 4 4 6 4 3 5	1667 1454 1059 877 1326 1202 1089 1195 1520 1340	508 227 138 235 179 314 127 59 158	1 8 3 4 7 5 0 8 5 2 5 3 0 3 0 1 3 3 2	$1648 \\ 1467 \\ 1063 \\ 892 \\ 1319 \\ 1211 \\ 1089 \\ 1197 \\ 1510 \\ 1337 \\$	163H 1456 1060 881 1314 1190 1086 1193 1503 1328	71 29 21 36 17 84 24 15 10	9 1 6 2 1 3	350 5196 415 807 275 275 249 329	3879 45.98 47.55 60.24 82.41 41.33 49.31 48.86 49.12	1135 701 516 329 448 10998 807 1103 796	$\begin{array}{c} 5.1 \\ 5.8 \\ 0.4 \\ 5.8 \\ 0.4 \\ 6.4 \\ 4.8 \\ 6.1 \\ 5.0 \\ 2.5 \\ 7.5 \\ 2.5 \\ 5.6 \\ 6.0 \\ 2.5 \\ 7.5 \\ 2.5 \\ 9.3 \\ 5.9 \\ 7.5 \\ 2.2 \end{array}$
21 22 24 56 78 90 28 20 28 90	1297 929 871 915 831 988 175 663 1181 805	955 683 570 460 429 653 217 377 459	325 243 296 319 350 536 498 442 774 335	7 22 10 10 12 10 14 4	10 1 3 14 11 11 14 4 16 7	1 2 4 9 9 0 5 8 5 5 9 0 2 8 0 8 9 7 4 1 3 9 6 3 9 1 1 4 0 7 9 2	62 36 103 118 108 264 133 190 323 131	18 7 15 4 76 80 77 30	1280 9266 891 910 965 1151 659 1151 794	1276 917 861 886 964 1147 652 1136 794	4 5 5 3 7 9 2 1 3 1 3 1 3 1 5 5 3 1 5 5 5 7 9 2 1 5 5 5 5 7 9 2 1 5 5 5 5 7 7 9 2 1 5 5 5 7 7 9 2 1 5 5 5 7 7 9 2 1 5 5 5 7 7 9 2 1 5 5 5 5 7 7 9 2 5 5 5 7 7 9 2 1 5 5 5 7 7 9 2 5 5 5 7 7 9 2 1 5 5 5 7 7 9 2 5 5 5 7 7 9 2 5 5 5 7 7 9 2 5 5 5 7 7 9 2 5 5 5 7 7 9 2 5 5 5 7 7 9 2 5 5 5 7 7 9 2 5 5 7 7 9 2 5 5 5 7 7 9 2 5 5 7 9 2 5 5 5 7 7 9 2 5 5 5 7 9 2 5 5 5 7 7 9 2 5 5 5 5 5 5 5 5 5 5 5 5 5 5 5 5 5 5	1 1 1 3	301 279 315 529 420 429 750 326	5 3.9 0 5 8.7 6 5 5.6 5 5 1.9 3 5 3.3 1 4 7.4 4 5 3.0 4 4 5.4 4 4 9.4 8 4 6.7 9	745 571 430 455 3287 490 490 187 343	9.032 9.659 7.598 7.981 6.833 7.1791 8.177 7.291 8.197 7.297
31 32 34 35 36 37 38 39 40	1264104415661271125911791179511595145957940	688 808 816 1054 1071 1094 1488 1043 874 775	560 225 194 162 71 71 71 71 112	7 5 14 11 19 5 84 7 1 39	9 8 12 7 4 22 12 12 11 14	1225 1005 1493 1227 1227 1550 1584 942 892	3445 27592 157 773 157	183 62 50 42 16 35 23 13 75	$1248 \\ 1031 \\ 1531 \\ 1248 \\ 1333 \\ 1165 \\ 1559 \\ 11559 \\ 1136 \\ 945 \\ 887 \\$	12361024152312431225811581555115551127941885	38 14 40 316 14 18 18	4 1 3	5462 2912 1897 1579 897 595	47.87 45.63 45.67 44.81 47.39 52.76 63.78 59.18 48.15 41.41	510 730 988 10553 1446 852 767	8.950 6.0159 6.1856 10.3549 9.547 9.9213 8.647 8.613 8.613
41	1240	882	344	8	6	1214	120	19	1226	1220	25		335	57.97	794	7876

1

¹For renter - occupied dwelling units and vacant nonseasonal not dilapidated units for rent. ¹For owner - occupied dwelling units and vacant nonseasonal not dilapidated units for sale only.

3

Table 3.--CHARACTERISTICS OF HOUSING FOR CENSUS TRACTS, BY BLOCKS: 1950

[Detailed statistics not shown for blocks containing fewer than 3 dwelling units, nor for dwelling units not allocated by blocks (designated by NR)]

		Al	l dwelling an	units by oo Id tenure	cupancy		by co	velling un ndition a ing facili	nd	Occ	upied dwe	lling uni	its	Contra	ct monthly rent ¹	Value ¹ of or unit st	no-dwelling ructures
Census tract	Block	Total	Owner occupied	Renter occupied	Vacant non- seasonal not dilap., for rent or sale	Other vacant and non- resident	Number reporting	No private bath or dilap.	No running water or dilap.	Total	Persons room Number reporting	per n 1,51 or more	Occupied by non- white	Number reporting	Average monthly rent (dollars)	Number reporting	Average value (dollars)
1	1 2 3 4 5 6 7 8 9 10	102 129 165 25 165 164	7 11 8 13 11 18 18 13 6 3	3 1 4 3 7 5 2 1		2	92 1 1 1 1 1 2 5 5 5 4	4517467431	2 3 4 1	1029745 19745356 164	9 1 & 1 7 4 2 5 2 3 1 5 4	1 3 2		21 42542 1	34.25 40.40 54.50	6 11 8 13 11 15 18 18 18 2	448 401 428 371 439 531 531 531 538
	11 14 15 16 17 18 20 21 22	104 17 136 360 60 6	605 215 87 85 5	4 4 2 3 3 1 2 8 1		2	102 137 134 59 66	5 3 4 1 6 3 3	2 4 1 1 1 1	104 247 116 36 105 6	10 24 17 11 5 3 6 10 5 6	1 1 1 1		4 4 2 1 2 1 2 1	5 0.0 0 5 0.0 0	6 18 15 8 3 1 6 8 4 5	4.85 5.61 5.55 6.01 3.56 4.41 4.25
	234 25 25 26 27 29 31 32 32	16 203 14 10 2 4 2 2	14 17 25 11 13 7 8	23 82 1 1	1	2	16 20 33 13 14 10 4	5 6 4 2 2 4	3	16 20 33 13 14 8 3	16 20 33 13 14 8 3	1 1 1		2 1 6 2 1 1 1	49.66	14 15 80 13 7 3	5.0) 4.9 4.6 4.7 5.7 5.7 5.8 5.8
	34 35 36 37 38 39 40 41 42 43	24 6 16 15 17 27 22	3 5 5 12 14 13 10 17 16	1 1 2 2 4 3 10 6		1 2 1	4 6 7 6 1 5 1 5 1 5 7 8 2 8 2 8	* 5 3 6 5 1 6	1 2 1 1 2	4674 117 117 22 2	4 6 7 14 14 17 13 27 22	2 1 3 1		1 1 2 2 4 3 10 5	4 6.50 3 1.66 3 4.50 4 3.00	3 5 11 14 18 8 14 16	85 34 35 57 45 54 45 54 45 54
	445 46 47 489 50 52 53	23 54 79 8 14 24 24 18	2 1 4 3 7 3 8 1 9 2 2 3 1 9 2 2 3	1 1 6 8 4 2 5	1	1	223 3698 134 237 17	7222654222	4 4 1 1 1	22 54 79 84 23 24 18	21 5 4 9 8 14 23 24 18	3 1 2 1 1		1 1 6 1 4 1 5	32,50 52,50 58.00	20 4 5 37 11 19 21 12	533 38 38 40 45 73
	54 556 57 58 59 60 62 63 64	16 138 5 4 3 4 5 7 5	16 9 16 3 2 3 5 5 4	42123	1		16 13 18 5 3 3 4 5 7 5	3 1 2 2 3 1 3 4 6 4	1 1 2 1	16 13 18 4 4 5 6 5	16 13 18 4 3 4 5 5 5	1		4 2 2 1 1	4 2,50	16 8 16 3 3 5 7 3	5 4 4 ,9 5 9 4 2 5 0 4 2 4 2 4 2 4 2 4 3 8
	65 66 67 68 69 71 72 74 75	13 21 16 19 26 19 1 14	10 19 13 16 22 13 18	3 2 3 3 5 1 4 3 2 2	2	1	13 20 16 19 7 25 19 14	4 6 4 2 4 5 7	2 1 1 1	13 21 16 7 26 16 14	13 21 16 19 7 26 16	1		3 22 3 1 4 3 2	39.00 55.66 40.25 30.00	10 19 13 16 81 15 11	53 44 55 55 45 54 54 54 54 54
	76 77. 78 80 81, 82 83 845 85 85	1 8498299 11988 129 1287 16	10 1722 105 14 17 11 10 10 10 10 10 10 10 10 10 10 10 10	3 6724 5511 2	1		173 2262 128 1222 1222 1225	4 96232882402 102	2 1 2 6	13 29 12 19 19 22 19 22 19 22 22 19 22 22 19 22 22 19 22 22 19 22 22 19 22 22 22 22 22 22 22 22 22 22 22 22 22	13 22 28 12 19 22 28 19 22 27	2		6784551128	37.33 28.66 39.85 37.50 57.00 39.80	10 16 21 10 14 14	122 4455 4455 602 707 83 5 607 83 83
	88 89 90 91 92 93 93	2 2 12 11 11 15 18	12 9 11 11 12	2 4 4		2	11 11 10 15 16	11 9 2 1	7	1 2 11 11 15 16		2		23 4 4	4 1.2 5 3 7.5 0	9 8 9 10	2.5 3.9 5.0 5.7

.

 1 For renter - occupied dwelling units and vacant nonseasonal not dilapidated units for rent. 1 For owner - occupied dwelling units and vacant nonseasonal not dilapidated units, for sale only.

Table 3.-CHARACTERISTICS OF HOUSING FOR CENSUS TRACTS, BY BLOCKS: 1950-Con.

		A	l dwelling an	units by oo id tenure	cupancy		by co	velling u ndition a ing facili	nd	Oct	cupied dwe	lling un	its		ct monthly rent ¹		no-dwelling- tructures
Census tract	Block				Vacant non-	Other		No	No		Persons roor	s per n			Average		Average
		Total	Owner occupied	Renter occupied	seasonal not dilap., for rent or sale	vacant and non- resident	Number reporting	privato bath or dilap.	running water or dilap.	Total	Number reporting	1.51 or more	Occupied by non- white	Number reporting	monthly rent (dollars)	Number reporting	Average value (dollars)
1	95 96 97 98 99 100 101 102 103 104	271 339 1130 123 223 23	17 27 156 109 7 8 155	8342312 458	1	2	24 30 18 130 12 22 23	265144227B	4 1	250 98 113 109 203	25 30 19 13 10 9 20 20 23	2111111111	1	777428712457	47.71 39.00 41.25 38.33 38.75 40.20 35.28	14 23 15 16 9 7 5 11 14	4,94 & 5,64 7 5,1 4 0 5,0 8 6 5 4,5 5 5 7 5,0 6 4 5,3 6 4 5,3 6 4 5,3 6 4 5,3 6 4 5,3 6 4 5 4,4 9 2
	105 106 107 108 109 110 111 112 113	28 21 16 12 9 10 6 . 1	25 18 19 14 10 7 6	3 2 4 2 2 2 2 2	1	1	28 20 23 16 12 9 10 5	2 2 1 8 9 5	32	2036 2036 1996	28 193 16 12 9 5	1		n	25.00 31.25	24 16 19 12 8 7 8 4	5,687 4,825 5,121 5,391 4,075 4,042 3,437 3,200
, 2	1 23 4 56 7 8 9 10	7 7 35 70 10 20 17 22	6 4 31 7 10 15 15 17 15	1 3 4 2 1 4 5	1	1	7 35 70 105 105 105 20	1 1 2 3 1 3 3 7 15 16	1 1 1 4 2	7 359 70 16 19 17 20	7 7 35 9 7 10 16 19 16 20	1 3 1 1		1 3 4 1 3 6	2 8.33 3 0.7 5 3 7.3 3 3 8.0 0	5 4 27 70 14 12 16 15	5.400 4.258 5.285 5.214 5.450 4.221 4.450 4.4193 4.226
	11 12 13 14 15 16 18 19 20	26 14 15 23 27 21 5 27	17 13 15 17 18 17 4	7 1 3 9 3 1 1	8	3	24 12 14 18 23 20 5 7	24 8 6 1 2 2	1 1 1 2	24 14 15 207 20 5 7	24 15 27 20 7	1		7 1 3 9 3	37.48 30.66 54.44 51.33	17 13 14 15 18 14 4 4	3 4 0 5 4 2 0 7 4 8 5 0 4 5 5 3 5 7 3 8 5 9 6 4 4 2 5 0 4 6 2 5
	21 223 24 25 26 27 28 30 31	10 345 20 112 127 21 20 20 20 20 20 20 20 20 20 20 20 20 20	10 236 266 16 11 14 22 22 22	1 1 1.8 3 4 3 1 2 1 5		1	10 3426 311 125 1125 121 226	13 611628 88 6211	1 5 6 4 1 2 1	10 34490 113 191 20 121 20	10 3438 20 112 169 21 21 224			11 17 8 4 3 8 1 4	4 4.7 2 4 9 2 9 4 1.7 5 4 1.0 0 3 1.0 0	8 223 236 10 11 113 139 21	4 8 7 5 5 4 0 4 1 5 3 8 9 3 4 1 5 0 8 3 4 1 5 5 0 3 5 3 5 5 5 4 4 5 2 8 0 0 5 2 8 0 0
	32 33 34 35 36 37 38 39 40 41	24 10 13 10 24 22 24 23 18	16 90 10 6 17 21 21 18 14	8 1 3 8 7 1 3 3 4		З	24 103 107 224 205 1	1642254112	1 1. 5	24 10 13 10 24 24 24 21 18	23 10 13 10 7 24 22 24 19 18	1 3 2 1		8 3 25 1 3 3 4	4 1.62 3 7.3 3 5 7.60 3 6.66 3 3.66 3 4.25	12 9 9 5 16 18 21 12 12	3 3 3 4 5 5 5 5 5 5 5 5 5 5 5 5 5
	42 43 44 45 46 47 48 51 51 53	6 2 11 20 14 15 7 3 12 5	4 9 17 12 11 5 3 6 10	2 1 3 2 4 2 3 4 3 4	1	1	6 90 145 15 115	6 1 2 1 7 3 4 7	3 4 1 4	6 10 20 14 15 7 3 11 14	6 10 20 14 15 7 3 11 14	1111		2 13 14 1 5	3 4.0 0 2 5.0 0 4 5.0 0 2 7.0 0	4 9 13 11 10 4 3 8 9	2,825 4,744 5,1118 6,400 4,250 5,833 4,687 4,155
	54 55 56 57 59 60 62 63	821 22 12 5 7 4 18 20	5 14 10 4 5 1 16 17	3 7 2 1 1 2 2 2 2		1	8 20 12 5 7 3 18 20	3 2 2 1 5 4	1	8 2.1 1.2 5 7 3 1.8 1.9	7 21 12 5 7 2 18 19	1		2 7 2 1 1 2 2	65,71	4 13 8 3 6 1 14 16	4.625 5.461 5.150 4.833 4.816 5.571 5.481
	64 65 66 67 68 69	25 10 6 10 19 1	16 8 5 8 16	8 2 1 2 3	1		24 10 6 10 19	10 2 2 9	1	24 10 6 10 19	23 10 6 10 19	2		8 2 1 2 3	3 9.8 7 3 4.3 3	13 7 5 8 16	5.107 7.214 4.405 5.125 3.700

¹For renter - occupied dwelling units and vacant nonseasonal not dilapidated units, for rent. ¹For owner - occupied dwelling units and vacant nonseasonal not dilapidated units, for sale only.

Table 3.-CHARACTERISTICS OF HOUSING FOR CENSUS TRACTS, BY BLOCKS: 1950-Con.

			l dwelling	units by oc d tenure			All dw by col	velling un ndition a	its nd	<u>at yake ya</u> kili na B	upied dwel			Contra	et monthly ent ¹		ne-dwelling- ructures
Census tract	Block	Total	Owner occupied	Renter occupied	Vacant non- seasonal not dilap., for rent or sale	Other vacant and non- resident	Number reporting	No private bath or dilap.	No running water or dilap.	Total	Persons room Number reporting		Occupied by non- white	Number reporting	Average monthly rent (dollars)	Number reporting	Average value (dollars)
8	70 71 78	12 15 6 2	9 13 5	32			12 15 6	10 1	. 3	1 2 1 5 6	12 15 6	2	1	3 2 1	26.66	9 13 5	4.344 3.907 4.560
	73 75 76 77 78 79 80	2 12 13 14 20 14 20	10 9 13 16 9 15	2 4 1 4 5 5			12 13 14 19 14 20	1 2 3 2 2	1	12 13 14 20 14 20	12 13 14 19 14 19	8		1 4 1 3 4 5	38.75 51.66 37.50 47.00	9 8 11 14 7 12	6.055 5.812 5.463 5.978 5.642 8.958
	81 82 83 84 85 85 85 85 89 90 91	23 15 20 16 15 13 11 18	13 13 19 14 14 12 10 10	10 1 22 1 1 1 8		1	23 15 15 15 15 15 13 11 18	7 3 5 7 6 8 1 2	2 3 1 1	23 14 19 16 15 13 11 18	83 14 19 15 6 15 13 11 18	1		10 1 2 2 1 1 1 8	5030 391 a	10 12 19 12 14 12 8 9	5410 4758 5448 45000 3535 3716 4937 6.500
3	1 3 4 5 6 7 8 9 10 11	1 17 13 20 23 23 29 26 16	16 17 23 21 21	5			17 13 20 20 23 28 29 26 16	4337 4388 887	3 22 1 3 4 3	17 130 20 23 28 28 28 26 16	13 20 23 28 29 26		9 5 1 5 1 1 1 1 3	2 7 3 5 5 7 5	4 0.00 4 0.4 2 4 1.0 0 3 2.2 0 5 0.8 0 4 9.4 2 4 0.0 0 4 0.0 0	10 12 15 15 21 18 17	4.546 4.180 4.575 4.240 5.353 6.171 4.983 3.994 3.638
	12 15 16 17 18 19 20 21 22 23	1 5 5 1 2 3	3 8 2 2 2 4 2 4 2 4 2 9 2 2 2 1	2 4 11 7 8 5 8 6		1	15 12 33 31 32 34 29 27 19		4 622112 5	1 55 1 23 3 1 3 2 3 4 3 0 7 8 0	5 12 33 31 32 34 30 27		4	2 3 9 6 8 5 7 6	4 3.3 3 4 6.5 0 4 5.0 0 4 2.2 6	17 19 22 25 20 19	4.600 5.333 3.171 4.970 4.942 5.059 6.316 4.150 4.968 3.700
	24 27 28 39 30 31 32 33 34 35	3534				3	391 177 354 26 84 24 13	9 82 11 3 6 9	20 9 1 10 1 3 1 4				2 2 6 1 4 2 1 2 5 2 1 1 2	5 5 14	3128 30.00 3344 39.85 50.33 54.66 4222	9 11 21 7 12 12	3.977 3.411 3.018 5.300 4.528 5.425 5.544 5.544 5.471
	367 378 390 41 47 47 47					1	1 39 1 51 2 11 2 11 2 11 2 11 2 11 2 11 2 11	2 4 5 10 8 6	1	1	25 15 1 21 1 21 2 22	2 5 2 2 1		1 3 7 5	5 3.3 3 3 0.0 5 3 5.0 5 3 3.6 5 3 8.6	3 5 13 0 14 0 11	7.280 4.669 5.057 4.245 4.558 3.400
	4 5 4 5 5 7 5 5 5 5 5 5 5 5 5 5 5 5 5 5 5 5 5	2	3 10 9 1 1 1 9 1 9 1	3 6 7 6 8 1 6 1				5 4 3 5 7 1 L 4 1 2 9 1 5 8 2	42144	2 1 1	9 3 2 9 1 1 1 4 2 8 1	3 9 3 9 1 4 9 8	1 2 1	7 5 6 1	2 2 6 0 7 3 9 4 5 3 9 1 4 2 9 5 7 3 3 2 7 3 3 2 9 3 7 6	a 12 5 10 0 4 9 11 16 16	5.666 7.600 4.958 6.020 3.825 5.318 4.937
•	61 66 66 66 66 67 67		5 1 7 1 8 1 3 1 8 1	7 8 1 5 7	2 5 5 5 5 3	1	2000	3 1 0 5 8 3 3 8 6 8 6		1	6 2 72 2 3 2 8 2	6 7 3 3 8	8 5 8	1 1	5 4 1.4 0 4 2.4 7 4 2.0 6 5 0.1 3 4 0.6	$\begin{array}{c ccccccccccccccccccccccccccccccccccc$	5.607 4.833 18.523 5.131 6.231 5.072
4		1 3 2 2 3 3 4 6 5 1 6 3	9 1 8 2 8 3 0 2	4 1 1 1 8 2 3 3	5 7 7 7	1		8 1 6 2 0 0	L 2 5 3 4	8 2 3 6 1 3	9 2 8 3 6 6	9 7 6 0	3 2 1 1	7 1 1 2	5 39.4 3 41.4	6 1 3 2 8 2	5.714

¹For renter - occupied dwelling units and vacant nonseasonal not dilapidated units for rent. ¹For owner - occupied dwelling units and vacant nonseasonal not dilapidated units, for sale only.

Table 3.-CHARACTERISTICS OF HOUSING FOR CENSUS TRACTS, BY BLOCKS: 1950-Con.

		A	l dwelling an	units by or id tenure	cupancy		by co	velling un ndition a ing facili	.nd	Occ	upied dwel	ling un	its		et monthly ent ¹		ne-dwelling. tructures
nsus act	Block	Total	Owner	Renter	Vacant non- seasonal not	Other vacant and	Number	No private	No running water	Total	Persons roon	1 	Occupied by non-	Number	Average monthly rent	Number	Average value
			occupied	occupied	dilap., for rent or sale	non- resident	reporting	bath or dilap,	or dilap,		Number reporting	1.51 or more	white	reporting	(dollars)	reporting	(dollarș)
4	7 8 9	42 43 38	19 17 21	23 26 17			39 41 37	30 20 6	29 17 1	4 2 4 3 3 8	4 2 4 2 3 8	45	37 33	23 26 17	32,95 32,42 38,11	11 9 12	5,98 5,54 6,00
	10 11 12 13 14	31 35 50 35 13 41	24 24 37 17 5	23 18 7	1 2	8	30 29 50 33 12	6 2 1 5 8 8	1 2 1 2 2 6 2 6	381 313 50 350 352 37	31 32 50 35 12 37	71		7 9 23 18 7	45.71 47.22 38.34 32.44 43.85	12 22 18 12 11 2	586 528 622 481
	15 16 17	44	25 25 23	18 17 31		8	41 40 43	8 2 5	22 5 1	48	37 41 43 50	8	3	13 14 20	37.61 41.78 39.40	17 20 14	6.55 5.67 4.60
	18 19 20 21 23 24 25 26	52 20 24 37 44 39 58 41 23	30 10 97 27 31 26 17 17	20 10 15 10 17 32 24 6	2	1	52 20 24 37 43 58 58 40 21	17 11 17 10 25 39	1 1 9 10 22 9	50047 237488 513 513	50 20 24 37 44 38 58 40 23	1 3 1 8 6 1	13 15 8 53	20 10 13 17 32 22 6	44.70 31.10 40.15 36.75 41.00 51.28 27.84 37.90 48.33	16 7 83 23 23 24 23 24 23 10 13	4,60 5,65 5,37 5,20 5,27 5,28 5,27 4,46 4,45 4,17
	28 29 30 31 32 33 34 35	43 41 71 455 58 73 39	29 23 28 30 25 29 28	14 15 40 19 84 33 54 11	8	1 8 1	41 41 70 45 54 55 59 38	8 15 48 16 19 42 53 5	2 7 35 9 9 34 46 1	43 38 57 58 79 39	43 383 463 58 58 72 37	4 6 4 2 5 5 7 1	4 2 3 8 6 0 3 7 4 7 5 5 6 3 8 4	14 17 38 19 24 33 54 11	32,85 45,17 30,57 37,78 36,08 44,36 29,63 49,00	25 14 13 20 22 16 11 20	4.82 5.42 4.67 4.80 5.00 5.00 5.00 5.01
5	1234 567 89	7 12 11 45 38 38 29 18	7 11 17 16 27 23 14	1 3 28 22 11 5 3	1	1.	7 12 11 44 38 37 89 17	1 22 32 17 6 1 6	1 12 7 1	7 11 15 38 38 27	7 12 11 45 38 38 28 17	1 1 3 4 1 2	7 4 2 3 7 3 2	1 37 32 11 5 3	5 2,3 3 3 3,7 7 3 3,6 8 4 1,2 7 4 1,2 0 3 5,3 3	6 10 9 14 24 22 14	4,800 7,755 4,325 5,605 4,685 4,685 4,525
	10 11 12	2 17 23 20	11	5 3 2		1	16 83 80	6 6 3		16 23 20	15 23 20	1	17	5 3 2	27.60 31.66	10 19	4.47
	13 14 16	21 13 13 30	18 21 12	2		1	21 12			21 12	21 12	1 1	12			17 21 12	6,23 5,49 6,45
	17 18 19 20 22	30 23 26 13 22	26 13 20 11 18	4 10 6 2 4			30 23 25 13 22	9 11 7 5 11	6 5 1 2	30 23 26 13 22	30 23 26 13 22	4 2 1 2	25 20 21 8 17	4 9 6 8 3	3275 3344 2983 2733	25 11 18 11 18	4,40 4,21 4,45 4,11 4,33
	23 24 25 26 27 28 29 30 31 32	16 331 22 25 84 28 10 10 58	121 213 18 19 201 21 8 5 44	3 11 8 4 6 59 7 2 5 24		1 1 5	157 271 222 256 20 10 67	7 8 8 8 11 64 10 5 4 30	5 3 3 5 4 2 1 8	13212 3212 2598 100 168	15 301 225 78 27 10 68	1 4 2 1 9 3 1 1 3	18 16	3864696858 56858	38.33 35.62 31.66 36.00 35.00 29.66 28.33 30.00 35.81	11 15 13 18 17 13 16 8 30	4,00 5,89 4,20 4,25 4,25 4,25 3,56 3,56 4,26 3,56
`+	33 34 35 36 37 38 39 40 41 42	11 70 45 129 63 63 10 222 37	3 41 31 47 33 89 59 16	8 29 14 7 30 34 5 12 21	1	1	11 66 45 12 9 62 61 10 20 37	6 21 18 7 3 24 26 27 12	5 1 3 4 3 3	11 705 19 660 127 37	11 705 119 633 10 21 37	1 7 4 5 7	11 8 58 56 10	8 28 14 29 35 12 21	47.50 32.60 52.71 39.16 32.06 31.27 45.80 28.16 38.95	1 29 20 4 4 24 24 5 5 6	56772 561251 563900 45390 663900 6536
	43 44 45 46 47 48 50 51	14 45 37 315 50 49 17 19	10 29 18 17 222 21 8 16	4 16 19 14 3 8 27 9 3		1	144 341 328 47 17 17	1 8 15 14 23 9 22 5 4	7 4 4 3 14 1	1457 371 550 48 179	144 371 529 48 19	1 4 2 5 2 3 3	16	4 13 19 14 31 8 27 8 3	36253 42053 340537 37253 31253 31052 32655 2655 2655	9 23 10 8 13 17 16 4 14	7.655 5.35 5.41 5.28 5.48 5.48 5.53 5.4 5.53 5.4 5.53 5.4 5.53 5.4 5.53 5.4 5.53 5.53
6	23 4 56 7	33 71 52 72 61 48	12 25 24 25 24 25 24 16	21 46 28 47 35 29	8	1	21 69 50 62 53 45	12 30 15 36 21 12	4 3 3	33 71 52 78 59 45	31 71 51 70 59 45	3 5 4 2	55	20 465 466 366 28	3 4.0 5 3 9.3 9 4 0.4 8 3 3.4 1 3 9.4 4 4 9.4 6	6 13 17 12 16 6	5.60 6.10 5.75 4.70 5.59 6.86

For renter - occupied dwelling units and vacant nonseasonal not dilapidated units for rent. For owner - occupied dwelling units and vacant nonseasonal not dilapidated units for sale only. 7

Table 3.-CHARACTERISTICS OF HOUSING FOR CENSUS TRACTS, BY BLOCKS: 1950-Con.

•		Al	l dwelling an	units by oc d tenure	cupancy		by co	velling un ndition a ing facili	nd	Occ	upied dwel	ling uni	ts		ent ¹	Value ² of or unit st	ne-dwelling ructures
Census tract	Block	Total	Owner occupied	Renter occupied	Vacant non- seasonal not dilap., for rent or sale	and non-	1	No private bath or dilap.	No running water or dilap.	Total	Persons room Number reporting		Occupied by non- white	Number reporting	Average monthly rent (dollars)	Number reporting	Average value (dollars)
6	8 9 112 13 14 167 18 19	670507 5504 7688 7688 7688	12 22 55 52 52 52 52 52 52 52 52 52 52 52	36 48 25 38 58 58 58 39 35	3	1	667 5540 745 793 68 70	+ 25 186 433 89	1 22 3 2 3 2 3 1	67050357 560357 7687 667	679 569 735 778 68 67	1 3 1 2 1 7 1 2 3	23 5 7 4 4	345 455 338 579 398 38	54.82 39.77 53.88 48.74 45.76 31.66 48.00 44.71 47.48 50.71	25 13 19 11 20 10 10 13 13 10	6.81 7.18 7.95 6.21 5.30 5.31 6.08 6.78
	201 222 2356 256 28 28 28 28 28 28 28	62 36 98 103 73 53	25 20 17 19 27 23 21 24	35 17 35 74 45 25 25	1 1 2 2 2 2	1 2 3 4	62 38 55 96 102 69 72 51	24 13 17 63 65 32 38 18	1 2 1	60 372 93 108 73 49	60 37 52 93 101 68 73 49	1 2 3 2 8 5 4		367 376 75 75 461 25	39.55 50.41 53.44 46.85 47.24 36.52 47.25 51.44	12 9 7 9 14 9 14	5.7 6.5 6.1 6.2 6.0 6.2 6.0 6.2
7	1 4 5 6 7 8 9 10 11 12	1 37 37 108 859 332 32 49 81	14 19 21 31 2 18 18 18 18 32	2 1 17 85 53 15 14 31 49	1 2	1 1 2	37 36 108 82 7 33 32 49 81	24 17 48 26 5 7 8 18 29	10 2 30 2 15	35 36 106 84 7 33 32 49 81	35 36 106 82 7 33 32 49 81	111111111111111111111111111111111111111		22 17 83 50 15 15 14 29 49	4 5.5 4 4 8.7 6 4 7.4 9 5 1.6 6 3 3.0 0 4 8.1 3 4 8.8 5 5 0.1 7 4 4.5 5	9 9 15 12 12 14 9 19	6 8 6 9 6 7 6 5 5 4 5 4 5 8
	134 1567 190 212 22	70 71 13 17 61 64 95 8 116	23 30 9 12 8 22 17 30 5 32	47 41 4 8 39 47 65 3 81	1	3	69 71 17 16 60 95 111	35 82 4 4 25 23 27 41	1 8 10 1	70 71 13 16 61 64 95 8 113	70 71 13 16 61 63 95 8 112		1	46 38 5 7 37 46 62 76	4 0.56 4 2.57 5 0.00 4 1.4 2 5 0.78 4 8.00 4 8.00 4 4.80 3 8.00 4 4.35	5 12 9	51 49 67 51 51 51 60 60 65 63
	23 26 27 28 27 28 29 31 23 3 33 33 33	102 16 49 23 25 19 14 5 2 1	22 4 15 6 7 11 4 2	10	2	1	15 49 23	15	27233142	99 16 45 23 22 18 14 5	45 22 22 18	1		77 11 33 16 16 8 10 3	4 6 1 4 3 7.0 9 3 7.8 1 4 2.4 3 5 0.3 7 4 1.5 0 3 9.1 0 2 4.3 3	3 37	6.2 4.3 5.6 6.6 5.8 5.8
8	1 2 4 5 7 8 9 10 12 12 13	20 16 1 3 22 3 4 1 38 55	2 6 5 1 2 8 7	10 3 16 2 2 36		1	3 2 38	5 3 4 8	· 1	19 16 31 3 4 38 49	16 20 3 2 3 8 3 8	1		17 10 3 15 2 1 36 42	3 8.3 3 6 4.2 6 5 8.3 6	1	4.5
	14 16 17 19 20 21 22 23 24 25	42 73 18 20 7 16 25 13 10		62 3 16 15 2 6 15 7	1	2	65 3 17 20 6 16 25	37	5	40 70 317 20 715 25 125 120	40 67 317 20 74 25 22		1	30 61 3 15 15 1 5 1 6 14 7 6	51.23 50.50 60.00 41.60 47.20 66.50 63.57 65.42	5 2 4 5 6 5 3	10.5 9.3 16.7 14.3 9.6 12.1
	26 27 28 29 30 31 32 33 34 35	10 1 65 28 37 47 30 27 23 20	7 18 20 18 2 6	62 19 18 27 12 25 17	2		9 58 27 35 45 27 27 23 20	4 6 5 8 7 1 4	1	9 65 26 36 36 36 36 36 36 36 37 23 20 20 20	59 25 36 46 37 27		1	8 57 18 17 27 12 25 17 17	4 9.9 4 5 6.1 1 4 3.8 5 5 4.3 3 3 6.5 6		8.0 11.1 6.2 5.7 6.5 7 4
	36 37 38 39 40	11 29 62 14 25	17 27 9	10 34 5	1			19	1	10 27 61 14 24	27 51 14		1 17	7 9 34 5 17	4 6.4 % 5 1.3 % 4 6.3 % 5 1.8 0 4 7 2 9	5 13 3 18) 6	5-

¹For renter - occupied dwelling units and vacant nonseasonal not dilapidated units, for rent, ³For owner - occupied dwelling units and vacant nonseasonal not dilapidated units, for sale only.

Table 3.-CHARACTERISTICS OF HOUSING FOR CENSUS TRACTS, BY BLOCKS: 1950-Con.

		Å	l dwelling an	units by oo d tenure	cupancy		by co	velling u ndition a ing facil	ınd	Occ	upied dwe	ling un	its		et monthly rent ¹		ne–dwelling- tructures
Census tract	Block	Total	Owner occupied	Renter occupied	Vacant non- seasonal not dilap., for rent or sale	Other vacant and non- resident	Number reporting	No	No running wate" or dilap.	Total	Persons room Number reporting		Occupied by non- white	Number reporting	Average monthly rent (dollars)	Number reporting	Average value (dollars)
8	41 42 43 44	33 31 33 30	10 14 13 13	21 16 19 17	2 1 1		31 31 33 29	3 12 12 12	1 2	31 30 32 30	31 30 32 30	4	7 16 17 10	226 19 17	4 3.9 5 4 4.4 3 4 8.8 4 4 9.1 1	6 7 9 9	5333 8000 6500 7055
9	1 2 3 4 5 6 7 8 9 10	23 4 6 27 34 19 21 21	5 2 4 6 4 6 2 2 1 4 6 1 1 6	172 23 120 25 75	1	1	22 46 96 366 19 20 21	1 2 1 2 2	1	2469664 2469664 21 22 122	22 4 99 366 34 181 21 21	5 1 1	5 9	182 23 128 25 75	32.00 53.33 55.16 48.37 56.00 54.42 34.00	3 2 4 8 21 1 1 0 9 16	8.500 4.1.29 6.562 7.285 7.430 7.055 5.268
	112 123 14 15 16 18 20 21	20 16 26 32 21 14 36 23 7 5	143 122 100 123 154 3	63 14 15 11 7 23 8 3 2	1.	1	205621 205621 2021 2021 205 205 5	1 3 1 2 7 5 9 7	1 25 3 4 5 7	206 21 21 21 21 21 23 1 4 5 2 7 5	20561 261 212 21 25 27 5	1 1 2	13 18 21 14 14 33	6236 116 117 227 32	4 3.66 4 9.68 5 0.7 2 2 7.00 3 2.54 3 3.00 3 6.00	10 12 8 10 7 5 11 13 2 8	6,70 4,70 4,63 6,30 7,21 6,29 6,47 5,50
	223 234 225 225 225 225 225 225 225 225 225 22	76 39 14 20 15 19 66	6 7 19 4 9 10 6 9 4 31	1 9 10 1 5 10 9 10 2 33	1	1	76 29 63 19 15 18 76 64	4 22 14 35 5 37	1 1 2 1 28	7 16 29 14 20 15 19 64	7 16 29 5 14 20 15 19 63	1 3 2 3	5 11 20 15 17 6	19 10 15 10 9 10 23 33	41.00 42.40 35.00 31.00 37.77 38.30 35.84	6 5 18 3 6 7 4 7 3 86	501 442 523 731 492 687 492 454 450
	34 356 37 38 39 41 42 42 42	20 153 18 7 6 26 8 5	10 10 17 17 6 4 8 4	936 1128 1845		12	20 14 23 18 7 6 25 8 5	964 124 1122	542 23 23 23	19 13 23 18 7 6 26 8 5	193 133 18 7 6 86 85	1	9 16 16 6 2	9 3 6 1 1 1 1 8 3 5	30.44 27.00 36.83 26.88 39.00 42.20	8 13 17 6 3 . 6 3	431 576 502 326 408 550
	4 67 4 489 4 489 5 512 5 53 5 54 5 55 5 55	5 16 7 29 41 39 36 38 38 24 14	9 4 23 27 28 31 21 21 20 11	5 7 8 14 11 5 11 4		3	5 157 29 40 39 35 328 24 14	2 2 37 37 37 33 37		1 6 8 9 4 1 3 9 3 8 2 4 1 1	5 16 29 41 39 59 41 35 9 18 21 84 11	1 23 11 1	33 29 13 19	6 2 5 14 9 4 11 4	4 2 3 0 3 5.0 0 3 5.4 2 4 1.5 5 3 3.2 5 4 5.1 8 4 6.7 5	741 21229 225 189 191	477 522 520 5520 550 550 550 550 550 550 55
	56 57 59 60 61 62 63 64 65	20 10 4 24 22 10 11 15 8 19	15 9 20 15 9 10 11 5 15	3 1 2 4 7 1 1 4 2 3		8	20 10 4 24 22 10 11 15 8 18	22 4 6 22 21	1 1 2 1	18 10 4 24 22 10 11 15 7 18	17 10 4 24 22 10 11 15 7 18	1 2 1	1 22 14	2124 71 323 3	33.00 28.57 47.00 41.33	15 8 20 14 9 10 9 5 13	527 388 356 370 542 487 542 456
	66 57 68 59 70	3 2 10 9 2	3 10 8		1		3 10 9	1	1	3 10 8	3 10 8		2 5 3			2 10 8	4,92 4,73
10	1 4 5 10 16 17 18 19 20 21	1 1 2 1 2 2 1 2 2 3 9 1 2	5	7			12 1 8 11	3		1 2 3 9 1 2	39			5	0 S. O 3 3 S. C 3	4 3 9 9	7,75 7,50 6,85 6,07
	24 25 26	19 15 9	17 14 6	2 1 3			1 8 1 5 8	3	1	19 15 9	19 15 9	:	L	2 1 3	39.33	17 14 5	4,55 4,55 4,12

¹For renter - occupied dwelling units and vacant nonseasonal not dilapidated units, for rent. ¹For owner - occupied dwelling units and vacant nonseasonal not dilapidated units, for sale only.

Table 3.-CHARACTERISTICS OF HOUSING FOR CENSUS TRACTS, BY BLOCKS: 1950-Con.

		LV VI		units by oo d tenure	cupancy		by co	velling us ndition s ing facili	ind	Occ	upied dwel	lling uni	ita		ct monthly rent ¹	Value ¹ of o unit s	ne-dwelling tructures
nsus act	Block				Vacant non-	Other	Francis	No	No		Persons				A 1/0*0 00		
		Total	Owner occupied	Renter occupied	seasonal not dilap., for rent or sale	vacant and non- resident	Number reporting	private bath or dilap.	running water or dilap.	Total	Number reporting	1.51 or more	Occupied by non- white	Number reporting	Average monthly rent (dollars)	Number reporting	Average value (dollars)
10	270 231 232 235 235 235 237 44 4	2543622112	3 4 1 5	2 2 1			5 4 3 6	2 4 2 2 2	1 3 2	5 4 3 6	5 4 3 6	1		5		3 4 4	293 297 613
	51 53 54	2 1 3	1	2			3			3	3			2		1	
	55 57 58 59 60 61 63	1 71 3 15 23 18 3	11 19 15 2	70 3 4 3 1	, 1		71 3 15 22 15 3	1 6 3 1	3 22 1	70 315 23 18 3	70 3 15 23 18 3	6 1 1	8	69 3 4 3 1	29.36 30.00 40.00 43.75 42.66	9 18 - 14 2	411 3 412 5 511 3
	64 65 66 67	10 27 19 1	7 17 10	1 0 8	1		10 27 17	4 5 5	1	10 27 18	10 27 17			3 9 9	36.00 47.55 5333	5 15 5	4.80 5.88 17.00
	68 72	69 1	56	1.2		1	68	63	58	68	65	9		10	29.80	8	5.07
	75 76 77 78	33 48 37 47	23 31 27 28	10 15 10 18	8 1		32 45 37 47	2 3 4 4	1	33 46 37 46	33 46 37 46	1		8 14 8 19	41.87 47.14 46.50 47.84	19 23 25 21	6.13 6.65 6.88 6.81
	79 80 81 83 87	53 24 42 166 5	26 14 30 161 2	27 10 12 5 3			53 24 39 165 5 6	16 1 3 140 4	7	53 24 42 166 5	53 24 42 165 5	3 12		25 10 10 4 2	47.80 43.90 4310 49.50	19 10 26 3	6.1 6 7.3 3 7.1 0 3.3 6
	88 89 90	5 6 19 3 87	17	2	1	1	19	38	1	6 17 3 87	17 3			2 1 5		4 18 1	3,95 4.57
	91 92	32	22	5 8			32	5 2	4	32	27 32	3		5 8	49,80 4212	17 19	5.37 5.84
	93 94 95 96 97 98 99 100 100	22 28 27 28 27 28 20 22 50 50 52	19 23 17 18 16 31 2	3 4 10 9 6 5 17 3	1	1 1 1 2	21 28 27 28 18 20 46 20	8 5 2 6		22 27 28 18 21 48 5	22 27 28 18 28 18 21 48 48 4	1		3 4 8 9 7 4 1 5 2	111.66 52.50 55.50 38.88 43.71 38.75 45.60	19 20 14 16 11 15 24 1	5,93 5,90 5,17 5,32 6,29 4,99 5,42
	102	9 45	9 33	8	4		9 39			9	9			. 7	50.14	9 33	9.58
	105 107 108 109 110	37 15 14 32 2	25 12 14 29	10 3 3	4	1	34 15 14 32	4 1 1		41 35 15 14 32	35 15 14 32			10 3 3	4 8.3 0 5 3.3 3 6 0.0 0	20 11 13 27	8,04 10,36 10,38 8,92
	114 115 116 117	3 45 29 21	1 40 20 14	2 5 8 2	1 5		3 45 24 20	4		3 45 28 16	3 45 28 16			2 5 8 3	61.00 50.50 38.33	1 38 15 12	9,34 9,65 7,77
	118 119 120 122 1227 1227 1289 129 130 131	7 7 22 3 8 3 8 3 9 3 4 0 1	235 594 132 307 3 27 3	4 2 4 3 5 5 6 9 4 7	1	1 1	6 8 81 39 18 36 38 27 9	1 1 1 2 1 1	1 1 1	6 59 22 39 18 38 39 31 10	5 9 22 38 18 38 39 31 10	1		4 1 4 3 5 5 7 9 4 7	3 1.2 5 5 8.5 0 6 9.0 0 3 3.2 0 5 7.1 4 4 4.5 5 5 5.2 5 3 9.2 8	2 19 128 28 28 28 29 128 28 20 20 20 20 20 20 20 20 20 20 20 20 20	5,33 8,65 8,94 7,73 7,73 6,67 5
	132 133 134 135 136	20 9 17 6	5 9 16 6	11	1	3	1.6 9 1.6 6	5		16 9 17 6	16 9 17 6	1		11	51.18	1 9 16	7.67 8.35 9.16
	130 143 144 145 146 147	4 32 14 11 5 4	4 29 12 11 5 2	33	1		4 32 14 11 5 3	1		4 32 14 11 5 3	4 32 14 11 5 3			12		4 25 10 11 5	1040 644 653 746 724
	148	83	5	3		1	82			8 8	82	1.		3	46.66	4	7.00
	150 153 154 155 156	28 17 10 5 17	27 11 9 5 15	1 3 1	1 1	2	25 13 9 5 16			28 14 9 5 16	28 14 9 5 16		1	1 3 1	4 3.3 3	26 9 7 5 14	552 708 700 634 750

¹For renter - occupied dwelling units and vacant nonseasonal not dilapidated units, for rent, ²For owner - occupied dwelling units and vacant nonseasonal not dilapidated units, for sale only,

Table 3.-CHARACTERISTICS OF HOUSING FOR CENSUS TRACTS, BY BLOCKS: 1950-Con.

		A	l dwelling an	units by oo id tenure	cupancy		by co	velling un ndition a lug facili	nd	Occ	upied dwe	lling un	its		ct monthly rent ¹		one-dwelling- tructures
Census tract	Block				Vacant non-	Other		No	No		Persons roon				Average		[
<u></u>		Total	Owner occupied	Renter occupied	seasonal not dilap., for rent or sale	vacant and non- resident	Number reporting	private bath or dilap.	running water or dilap.	Total	Number reporting	1.51 or more	Occupied by non- white	Number reporting	monthly rent (dollars)	Number reporting	 Average value (dollars)
11	1 2 3 4 5 7 8 0	270 1165 127 6 6	20 5 130 5 7 6 6 6	5 5 3 4 1 5 4		2	26 7 14 18 6 10 61	4 7 6 12 6 59 6	1628 43 1533 3	25 16 20 18 4 6 7 6 6	200 100 120 120 120 100	1 1 6 4 1	1 1	4 3 1 3 1 4 3	33.75 24.33 21.66 27.50 39.33	19 18 18 12 5 47 6	6.868 4.075 5.166 3.892 3.74(1.491 4.166
	11 13	47	2 7 8	2			45	33	3	47	7	1	6	3		16	3,50
	16 17 18 19 20 12 25 26 27	9 2 37 19 17 17 17 18 13 1	14 18 12 11 6 11	1 3 1 4 1 1 1	11	1	9 17 18 17 18 8 13	12 9 10 2	7 2 6 . 2	9 17 19 16 11 7 12	9 17 19 16 11 7 12	2	1.	1 3 1 4 1 2	31.66 33.25	7 13 18 11 11 5 10	9.04 4.60 4.91 3.67 4.51 4.51 6 4.90 5.11
	28 29 30 31 33 34 35 37 37	534 17 159 408 89	48 26 16 11 54 37 28 24	4 2 1 2 4 3 8 2 6 5	1	1	53 47 177 159 408 689	50 4 59 8 6 19 14 25 19	15 3 1 5 10 1 4 11	5475558294 1118294 36294	51 4 17 155 82 39 4 29	1 1 1 1 1 1 1 1 1 1 1 1		5 2 1 3 4 3 7 2 6 4	26.20 30.00 39.25 29.00 33.85 32.50 40.00	9 15216 116 36 52 52	3,05 6,20 4,95 4,43 5,98 6,58 5,48 5,48 5,48 5,48 5,48 5,48 5,48 5
	399 401 423 4456 47	2 301 2211 3223 3322 3426	2 0 10 10 22 10 22 20 10 20 20 20 20 20 20 20 20 20 2	3 4 1 6 3 6 1 1 2 8 1	3	1	2 2911162 322 3212 3212 3212 46	3 5 6 2 4 1 8 1 1 5 6 1 1 0 6	1 2 2 2 2 2 2 2 5 5 5 5 5 5 1 2 2 2	2 2 2 3 0 1 7 5 2 1 2 2 2 3 1 2 2 3 4 2 3 4 2 5 4 5 5 1 2 2 2 3 4 5 2 1 2 2 2 3 4 5 2 1 2 2 2 3 4 5 2 1 2 2 2 3 4 2 2 3 4 2 2 3 4 2 2 3 4 2 2 3 4 2 2 3 4 2 2 3 4 2 2 3 4 2 2 3 4 2 2 3 4 2 2 3 4 2 2 3 4 2 2 3 4 2 2 3 4 2 2 3 4 2 2 3 4 2 3 4 2 3 4 2 3 4 2 3 4 2 3 4 2 3 4 2 3 4 2 3 4 2 3 4 2 3 4 2 3 4 2 3 4 2 3 4 2 3 4 2 3 4 2 3 4 2 3 3 4 2 3 3 4 3 4 2 3 3 4 2 3 4 3 4 2 3 4 3 4 3 4 3 4 3 4 3 4 3 4 5 4 5 4 5 4 5 5 5 5 5 5 5 5 5 5 5 5 5	2 301742122 31223 3122 31225	1212222		7 34 1 8 360 10 8 8	4 4.0 0 3 9.8 5 3 0.3 7 2 3.3 3 4 4.3 3 4 1.4 0 4 3.6 2	19 15 10 20 14 19 21 21	4 5 2 3,76 5,250 4 20 4 46 4 89 4 84 5,398 4 46 4 87
	455 590 661 667 667 667	100 24 23 35 34 21 20 20 10 20 9	2 182 224 224 224 224 224 224 224 224 224 2	96 1 11 11 9 3 2 1 2	13	12	973 235 354 21 160 20 9	1 1 3 5 1 2 8	1	98 19 25 35 21 20 80 9	98 17 23 35 38 21 16 20 9	3		96 2 10 92 2 2 1 2	32.51 51.30 51.82	1 18 21 19 20 18 12 18 5	5.76 5.00 5.91 5.20 5.76 5.70 5.50 4.90
	68 69 70 712 72 73 74 76 77	9 13 31 29 8 8 8 8 2 11	6 11 28 8 8 8 5 5 6	3	8 1 1	1	7 13 30 29 7 8 6 11	4 4 4 5 4 3	3 1 1 1 1 3	8 13 23 28 7 8 8 8	7 13 23 28 7 8 8	1		2 2 1 3 4	21,66 28.75	5 11 28 28 7 7 5 5	3,24 5,70 5,00 4,93 3,80 3,85 4,18 4,18 4,30
	78 79 80 81 82 83 84 87 88 87 89 90	225 3633 18 25 10 33 10 3 6 17	15 185 26 13 26 32 63 13	6 5 11 5 5 4 4 4 2	1 1 1 2	1	21 255 353 185 29 35 17	6 1 1 2 3 3 2 1 5	1 1 1 2 3	21 2361 351 25 10 20 20 20 20 20 20 20 20 20 20 20 20 20	21 23 31 18 25 10 2 6 15	1		6 59 4 5 4 3 1	4 9 3 3 4 4 0 0 4 6 5 6 5 6 5 0 4 6 6 0 4 4 0 0 6 0 6 6	10 18 22 23 10 17 3 3 6 15	5.91 6.08 6.36 5.71 6.27 8.50 5.06 5.06 5.1 8
	91 92 93 94 95 95 95 97 98 99 100	1 5 6 7 14 236 311 35 33 4 3	85 56 10 22 22 22 23 23 31	1 1 4 5 9 11 11 12	7 1 1 1	2 1 *	14 56 1236 236 35 33 42	135533744	1131	8 5 7 12 25 31 35 33 43	8 5 7 11 22 25 31 35 33 43	1		1 4 5 9 10 10 12	4225 5200 4977 4000 4590 39,91	14 6 8 15 17 20 21 17 29	5.17 4.16 3.68 5.37 7.00 5.08 6.31 6.02 5.54
	101 102	25 17	19 13	6 3	1		25 17	4	1	25 16	25 16	6		63	45.33 51.66	19 9	6.03 5.21
12	1 2	2 18	17	1			18	1 1		18	1.8			1	- -	16	6.39

¹For renter - occupied dwelling units and vacant nonseasonal not dilapidated units, for rent. ³For owner - occupied dwelling units and vacant nonseasonal not dilapidated units, for sale only.

Table 3.-CHARACTERISTICS OF HOUSING FOR CENSUS TRACTS, BY BLOCKS: 1950-Con.

		Al		units by oc d tenure	cupancy		by co	velling ur ndition a ing facili	nd	Oce	upied dwe	ling uni	ts		et monthly ent ¹	Value ¹ of or unit st	ie-dwelling- ructures
Census tract	Block	Total	Owner occupied	Renter occupied	Vacant non- seasonal not dilap., for rent	and non-	Number	No private bath or dilap.	No running water or dilap.	Total	Persons roor Number reporting		Occupied by non- white	Number reporting	Average monthly rent (dollars)	Number reporting	Average value (dollars)
12	3 4 5 6 7 8 10 11 12 13	12 22 22 25 55 55 12 76 5	17 17 17 20 17 22 22 22 21	34 84 82 35 54 14	or sale	1	20 21 24 24 24 5 10 27 5 35	4 3 1 3 6 1 3 1 6	1111111111	20 221 225 235 25 107 276 35	20 21 25 25 25 10 27 26 35	1		2 5 5 8 2 3 4 4 14	2 6.6 6 3 9.4 0 3 7.7 5 4 3.0 0 3 3.3 3 4 7.0 0 4 2.2 5 4 4.2 8	16 14 16 18 12 2 6 19 19 19 13	4,555 5,928 5,800 5,361 5,833 6,333 6,333 6,194 5,789 6,092
	14 15 17 18 19 20 212 22 22 24	21 12 29 34 351 37 29 28	16 7 221 20 19 23 22	5 9 12 5 10 18 6	2 2 1	11 X X	20 12 21 28 33 24 30 37 29 28	23 55 46 54 122 2	1 1 2 3 1	21 12 29 32 30 30 37 29 28	21 12 21 29 32 4 30 37 28 28	1		4 5 9 8 1 2 5 10 17 6 6	4 8.7 5 4 1.40 4 1.44 3 6.7 5 4 3.5 8 4 6.0 5 1.1 0 5 1.9 4 4 5.8 3 4 6.1 6	13 7 19 14 16 14 11 18 14	6,384 5,714 6,900 5,410 4,985 5,906 6,100 6,090 5,894 5,378
	2678901233 22233333 33334	35 33 22 20 21 32 34 34 36 30	32 20 18 10 19 22 24 26 23 19	3 13 4 10 2 10 10 10 8 13			32 33 22 20 20 30 34 34 36 30	1 2 3 3 5 6 1 2 3	2 2 2 1 6 3	35 32 201 32 34 34 34 30	20 21 32 34 34 36	1		3 13 4 10 20 10 8 12 10	3833 4661 5075 5400 4840 4180 4387 4766 4330	21	5,358 5,137 5,700 5,071 4,650 5,856 5,856 5,866 5,758 4,113
	35 377 39 40 412 423 44 444	35 35 35 35 44 29 45 45 45 31	21 21 26 14 9	14 18 10 19	1		333 35 439 429 429 421 31	6 8 1 9 4 9	2 2 1 4 1 2	35 31 35 44 24 28 43	35 31 34 44 23 28 43 43	1	2	1 1 7 8 14 17 109 109 23 13	4 0.00 4 41.4 4 5.25 5 3.28 4 8.94 3 7.60 3 8.94 4 2.00 3 8.94 4 7.73 4 7.30	20 20 19 14 10 6 23 9	5487 6170 6840 5947 5250 4500 5450 5188 6314
	45 467 478 499 51 52	37 38 57 52 34 32 39 38	7 13 16	16 28 30	1 3 1		37 36 51 33 31 38 37	13 23 6 5	5	37 37 56 49 33 38 39 38	35 54 49 32 32		9	10 157 327 327 19 23 14	5 5.20 4 6.80 4 8.29 4 4.4 6 4 2.7 4 5 8.50 8 4 7.3 5	15 17 12 5 2 10	6.525 5.986 5.458 8.458 6.000 5.480 7.305
13	1 2 3 4 5 6 7 8 9 10	38 32 39 37 48 39 48 39 47 33	27 32 27 30 26 28	5 12 7 10 16 9 10	8		38 39 39 39 37 49 39 47 35 47 35 347 35	1 5 7 12 8 6	1 2 2 1	3 2 3 9 3 9 3 7 4 9 3 9 3 7 4 9 3	3 2 3 9 3 9 3 9 3 9 3 9 3 9 3 9 3 9 3 9			8 5 12 6 10 16 8 10 16 8	5 2.1 2 4 2.0 0 3 8.0 0 4 3.6 6 4 1.6 0 4 3.6 8 5 1.2 5 5 8.8 7 5 1.2 5	24 229 23 17 22 27 22 22 21	6.46(6.41(6.172 6.29 6.43(5.43(5.55) 6.37 5.561 6.37 5.91
	11 12 13 14 15 16 19 20 21	51 40 38 395 46 56 56 20 20 20 20 20 20 20 20 20 20 20 20 20	28 25 24 18 19 22 15 21	11 12 15 14 6 24 36	1	1	35	6 5 1 2 8 8	1 1 2 2 4	3 9 3 2 2 5 4 6 5 1	35 37 31 31 31 31 31 31 31 31 31 31 31 31 31		1 1 1 2 2	18 103 14 12 22 33	5 8.3 3 5 0.8 3 4 9.1 5 5 9 2 8 4 2.9 1 5 0.1 6 4 8.5 9 4 1.8 0 4 8.3 2	20 22 16 14 15 10 9	5.604 6.250 6.250 6.207 7.300 6.207 7.300 6.130 6.130 6.500
	23 24 25 27 28 27 28 30 31 32	5 85 39 31 32 36 32 36 32 36 32 36 32 36 32 36 32 36 32 36 32 36 32 36 32 36 32 36 32 36 32 36 32 36 36 37 37 37 36 37 37 37 37 37 37 37 37 37 37 37 37 37	19 16 25 28 1 10	44 20 15 7 8 2 11		1	5377 312 355 355 355 355 355 355 355 355 355 35	24 8 2	12 5	8 3 3 3 3 3 3 6			3	41 20 15 8 1 11	5 5.6 6 5 1.1 4 5 6.2 5 5 7.9 () 14 11 23 5 25 1 9 9	6.231 7.044 6.044 6.000
14	33 2 4 5	10	9	1			18			1 9	0 10)	1	4		8	

¹For renter - occupied dwelling units and vacant nonseasonal not dilapidated units,for rent. ²For owner - occupied dwelling units and vacant nonseasonal not dilapidated units, for sale only.

Table 3.-CHARACTERISTICS OF HOUSING FOR CENSUS TRACTS, BY BLOCKS: 1950-Con.

		A	l dwelling an	units by oc d tenure	cupancy			velling w ndition a ing facili		Occ	upied dwe	ling un	its .		et monthly cent ¹		ne-dwelling- tructures
Census	Block				Vacant non-	Other		No	No		Persons		_		Average		
tract		Total	Owner occupied	Renter occupied	seasonal not dilap., for rent or sale	vacant and non- resident	Number reporting	private	running water or dilap.	Total	Number reporting	1.51 or more	Occupied by non- white	Number reporting	monthly rent (dollars)	Number reporting	Average value (dollars)
14	6 7 8 9 10 11 12 13 14 15	30 35 74 27 21 28 41 28	8 24 54 15 14 12 9 15 15	22 10 20 12 18 26 12	1 1 1	1	26 34 743 25 21 25 21 26 41 27	16 59 56 18 11 9	15 1 1 14 1	30. 34 236 221 221 227 417 27	28 34 74 23 25 25 21 27 41 27	8 2 1 1 6 1		21 9 19 13 9 16 23 10	2 3.0 9 5 0.3 3 5 2.6 8 4 6.8 7 5 1.2 3 6 0.1 1 3 9.4 3 4 2.2 1 4 9.3 0	3 17 38 15 10 <i>9</i> 6 7 10	2,400 5,58 6,115 4,76 5,87 6,477 4,666 5,642 6,370
	16 17 18 19 20	24 28 23 44 2	21 19 12 27	3 9 11 17			24 28 23 44	2 2 7 6		24 28 23 44	24 28 23 44	1		3 9 10 16	45,00 622 790 46.18	19 15 7 18	6,068 6,000 6,542 5,488
	21 22 23 24 25	17 30 20 4 7	10 14 13 5	16 7 2			15 30 19 4 7	11 11	2	17 30 20 4 7	17 30 19 4	13		7 16 7 8	3928 4625 45.00	6 10 10 4 4	5.68 7.37(5.43(5.00(5.00(
	27 28 29 30 31 35	10 34 36 7 17	5 17 10 4 6 2	17 25 3 9	1	1	10 34 35 6 15 3	1 12 17 6 5	11 16 6 2 1	10 34 35 7 15	10 34 73 6 15 3			5 16 25 39	6 2.8 0 4 6.7 5 3 3.4 8 3 6.0 0 4 2.7 7	4 14 7 3 6	6.12 6.70 4.64 4.83 5.41
	35 36 37 38 39	3 5 39 22 15	2 23 13 10	1 5 15 9 5		1	36 36 81 15	1 7 3 2	1	15 5 38 22 15	3 38 22 15	1		1 1 5 5 5	1 2.3 3 3 4.66 5 0.1 1 5 7.0 0	22 10 9	6,76 7,95 6,16
	⁹ 40 41	30	13 5	17		-	30	3	8	30 12 4	30 12 1	1		17 5	55.29 52.20	9 1 1	6,80
	4 2 4 3 4 4 4 5 4 7	4 39 7 50 47	12 5 15 7	1 26 1 31 38	1 1 8	8	1 39 7 47 43	8 20 24	1 1 3	38 6 46 45	38 6 46 42	1	1	27 1 33 38	45.55 53.06 43.60	7473	5.64 6.87 7.07 8.83
15	23	4	1	3			4			4	4			1			
	4 5 6 7 8 9 10 11	1 45 45 44 24 20 33 46 24	24 20 23 6 8 6 14	21 24 21 18 12 27 32 13	1		4 4 4 4 2 3 2 0 3 3 4 6 2 4	3 8 4 8 8 7 2	1	45 44 44 20 33 46 24	45 44 43 23 20 33 46 24		5	21 24 20 18 10 26 32 13	5557 5641 5635 6211 5940 5142 5212 5607	11 10 16 5 3 4 7	11.58 11.35 14.85 12.33 13.38 12.00 9.87 7.71
	12 134 15 16 17 18 20 21	35 205 57 48 526 466 15 79	9 19 14 21 15 7	8 1 6 1 3 4 5 2 9 3 5 2 9 8 2 9 8 4 1	2	1	34 18 25 56 48 58 44 46 15 76	3 3 15 6 7 4 2	22	34 19 25 54 49 45 45 45 45 78	54 48 49 43 44		L	22 6 126 428 37 24 27 8 41	53.54 56.66 52.00 143.54 54.00 52.97 59.16 63.66 45.75 58.19	65	11,33 9,50 7,00 10,62 11,00 10,54 12,41 7,60 9,08
	83 83 85 85 85 85 89 1 31	47 6925 48 25 37 30 15 25	14 10 12 16 27 25 12		1	1	47 69 25 48 24 37 30 15 20 15	6 9 6 7 1 2 2		45 695 285 285 389 253 295 295 295 295 295 295 295 295 295 295	29			19 5 4 3	$\begin{array}{c} 6 \ 1.8 \ 1 \\ 5 \ 0.5 \ 0 \\ 5 \ 9.8 \ 1 \\ 4 \ 1.6 \ 0 \\ 4 \ 0.9 \ 1 \\ 5 \ 1.6 \ 3 \\ 6 \ 6.0 \ 0 \\ 5 \ 3.7 \ 5 \\ 3 \ 9.6 \ 6 \\ 3 \ 8.4 \ 4 \end{array}$	9 7 8 11 26 23 9	1 5,57 7,24 6,28 5,50 7,45 9,01 9,73 6,67
	32 33 34 35 36 37 38 39 41	21 21 27 16 24 20 10 20	12 9 21 14 19 17 16 7 17	9 1 2 6 2 5 4 4 3 3 3			21 31 37 15 24 21 20 20 10 20	5 3 2 3		2 1 2 1 2 2 1 6 2 1 2 0 0 2 0 1 0 2 0 1 5 1 0 0 1 5	21 27 16 24 21 20 10 20		15 7 1	8 1 2 5 2 5 4 4 3 3 9		7 19 11 14 11 14 5 15	5.98 5.90 10.42 13.04 10.00 9.91 9.03 8.30 8.35 7.62
	4 2 4 3 4 4 4 5 4 8 4 9	8 12 16 5 8 15	7 7 7 4 8 9	1 5 7	1	1	12	2	1	8 1 2 1 4 4	8 12 14 4 8			5 8 1 6		6 4 8	7,84 7,91 7,66 6,32 4,93 4,81
	51 52	2					12			18	12		.	2		9	6.13

"For renter - occupied dwelling units and vacant nonseasonal not diapidated units, for rent." "For owner - occupied dwelling units and vacant nonseasonal not diapidated units, for sale only,

Table 3.-CHARACTERISTICS OF HOUSING FOR CENSUS TRACTS, BY BLOCKS: 1950-Con.

		A	l dwelling ar	units by o d tenure	ccupancy	•	by co	velling u ndition s ing facili	nd	Occ	upied dwe	ling uni	its		et monthly ent ¹		1e-dwelling- ructures
Census tract	Block				Vacant	Other		No	No		Persons roor				Average		
		Total	Owner occupied	Renter occupied	scasonal not dilap., for rent or sale	and non-	Number reporting	private bath or dilap.	running water or dilap.	Total	Number reporting	1.51 or more	Occupied by non- white	Number reporting	monthly rent (dollars)	Number reporting	Average value (dollars)
1.5	53	8	5	3			8	1		8	8			3	4 6.66	5	8000
16	3 4 5 6 7 8 9 10 11 12	8 15 15 14 16 12 17 18 8	6 133 13 14 16 16 16 8	1	1	1	8 13 15 14 16 12 17 18 8	1	1	74 13 15 14 16 21 78 8	7 14 13 15 13 16 12 15 18 8	1	1	1 1 2 1 2		7 12 12 13 15 15 11 8	8000 9.541 14085 18250 12576 9.187 10.958 10.820 10.818 31.125
	13 14 15	23 9 .8	23 8 8	1		1	23 9 8			23 9 8	23 9 8					23 8 8	$10.891 \\ 11.312 \\ 9.562$
	16 17 18 19 20 21 22	2 21 10 9 8 6 15	18 10 9 7 5 15	1	3		21 9 9 8 6 15	1	1	18 10 9 8 6 15	18 9 9 8 6 15		1	1	• •	21 8 9 7 5 15	10,380 10,875 13,666 18,285 17,600 14,353
•	234 245 2267 2290 2390 352	10 18 18 16 14 11 12 18 20 20	10 16 17 14 11 11 18 19 20	2		1	10 17 17 14 11 18 20 20			10 18 17 16 14 11 18 20 20	10 17 17 15 14 11 18 20 19			1		10 15 17 15 14 11 * 10 19 20	12450 21733 162200 13071 13716 13.000 12.666 12.666 12.666 12.780
	33 34 35 37	89 20 13	87 19 13	2	1		29 20 13			29 19 13	27 19 13			2		27 20 13	10.907 10.575 10.130
	37 38 39 40 41 42 43	2 18 22 10 16 23 20	17 21 10 13 20 17	1 1 3 3 3			17 21 10 16 23 20			18 22 10 16 23 20	14 21 10 16 23 20			1 1 3 2 1	9 0.3 3	16 20 10 12 18 16	9.506 11.275 14.500 14.041 14.722 15.687
• •	4 4 5 4 4 5 4 4 7 9 0 5 5 5 5 5 5 5 5 5 5	12 24 18 20 29 21 21 26 28	112 179 129 128 129 128 129 128 129 128 129 128 129 129 129 129 129 129 129 129 129 129	12 1 1 1 7 3 2 2 4			123 183 200 209 21 25 28	1	1	12 84 18 20 29 21 21 26 28	12 23 18 18 29 21 29 21 26 28			11168884	81.66 96.00	10 20 16 18 18 18 15 18 21 23	$\begin{array}{c} 17.650\\ 14.7518\\ 9.277\\ 10.277\\ 10.273\\ 10.273\\ 15.5071\\ 15.071\\ 15.434\end{array}$
	55 56 57 58 59 60	24 23 19 9 17	23 21 18 8 17	121			22 23 19 9 16			24 23 19 8 17	24 23 19 8 16	1		1 1		23 21 18 9 16	17.326 20.666 20.666 21.833 29.000
	61 62 63 64	25 26 16 28	23 27 16 25	2 1 2		1	25 28 15 28			25 28 16 27	25 28 15 27	2	s	2 1 2		23 26 14 24	13717 10550 9800 11312
	657 67 69 70 71 72 73 74 75	14 18 18 12 24 30 25 36 9 19	14 17 16 12 28 28 25 36 9 18	1 2 1 1 2	1	1	13 18 18 12 24 28 25 37 9 18			14 18 18 12 24 25 38 9 18	24 28 25 38 9 18	1		1 2 1 1 2		14 165 1228569 28 29 18	9,428 13,468 14,366 13,166 17,431 17,431 19,464 22,800 30,222 22,333 24,000
	76 77 78	11 2 16	11				11			11	11 15	1	L			11 13	23,909 18,846
17	1 2 3 4 5	14 11 18 13	13 10 8 12	1 1 4 1	1		14 11 12 13	2 6 8 5	5 3	14 11 12 13	12			1 1 4 1	2 4.00	12 10 8 12	5,700 4,650 4,687 4,687
	6 7 8	1 18 28	14 20	3		1	17 28	36		17 28	17 28			38	5 5.0 0 4 3.3 7		5771

¹For renter - occupied dwelling units and vacant nonseasonal not dilapidated units for rent. ²For owner - occupied dwelling units and vacant nonseasonal not dilapidated units, for sale only.

ø

Table 3.-CHARACTERISTICS OF HOUSING FOR CENSUS TRACTS, BY BLOCKS: 1950-Con.

		AJ	l dwelling an	units by oo id tenure	cupancy		by co	welling u ndition s ing facili	und I	Qcc	upied dwe	lling un	ita		ct monthly rent ¹		ne-dwelling- tructures
Census tract	Block	Total	Owner occupied	Renter	Vacant non- seasonal not dilap.,	Other vacant and non-	Number	No private bath or	No running water	Total	Persons roor Number	per 1.51	Occupied by non-	Number	Average monthly rent	Number	Average value
					for rent or sale	resident		dilap.	or dilap.		reporting	or more	white		(dollars)		(dollars)
17	9 10 12 13 14	23 17 10 18 9	20 13 10 16 8	3 4 1 1	1		23 17 9 18 9	4 22 1 1 2	1	23 17 10 17 9	23 17 10 17 9			- 3 - 4 - 2 1	4 0.0 0 3 5.7 5	18 11 10 12 7	5.411 6.661 5.330 4.808 5.351
	15 16 17 18 19	1 44 42 29 22	18 30 26 14	23 12 3 7	3		43 42 89 82	9 23 3	4	41 42 29 21	41 42 29 21	1		24 12 3 7	4 4.66 4 8.00 3 7.00 6 5.1 4	9 29 23 15	5,83 6,67 6,30 5,80
	20 21 22 23 24 25 24 256 27 28 29	174 144 114 15 120	12 11 10 7 9 13 7 11 8	5347252612			174 144 144 15 132 10	3 1 5 8 7 6 3 7 8 2	4 5 8	1744 1144 114 15 12 10	17 14 14 14 14 15 13 12 10	1		5347252612	61.00 31.66 29.00 22.57 31.40 33.16	12 11 9 7 9 13 6 11 8	5,75 5,96 4,30 4,52 4,55 4,55 4,55 6,26 5,26 5,26
	30 31 32 33 34 35 36 37 38 40	162 1204 2317 115 1173	14 115 174 16 124 131	2 1 5 6 5 1 3 4 3 1	1	2	16 12 20 17 17 15 18 16 23	3 1 2 3 1 3 6 4 1	1	162 2039 115 166 22	16 12 20 23 18 17 15 18 22	2		21 574 1343 1	51.60 4428 37.75 56.66 37.50 53.00	14 10 13 17 15 6 12 20	4,955 5,855 5,84 5,568 5,556 9,44 9,02
	41 42 43 44 45 47 48	14 12 18 13 22 26	10 11 17 6 11	4 1 2 2 6			13 12 17 13 13	2 4 2 9 14	2 2 1 7 7	14 12 18 8 13 25	13 12 18 8 13	1		31112	4 6.3 3 3 8.3 3	9 11 15 5 10	5,68 6,07 7,02 5,10 4,72
	49 50 51	999	19 7 8 5	23 1 4		1	99	3444	4	999	25 9 9	8		6 2 1 4	4 6 .2 5	17 7 7 4	5.01 4.54 4.97 4.70
·	52 53 54 55 57 58 59 60	7 4 20 18 7 24 13 14 21	4 16 17 65 153 12 12 17	3 4 1 8 8 2 4		1.	7 4 20 18 7 64 13 14 24	4 1 5 2 4 2 6	3	7 4 20 18 7 23 13 14 21	7 4 20 18 7 7 33 14 21	1		3 4 1 8 2 4	2 5.66 3 2.50 4 0.7 5 5 1.25	4 16 17 7 13 13 10 15	4 3 7 7 7 8 9 7 8 9 7 8 9 9 9 9 9 9 9 9 9 9 9 9 9
	6 2 6 3 6 4	18 15 2	15 10	3 5			18 15			18 15	18 15			3 4	5 3.3 3 4 2.0 0	14 8	7.23 6.16
	66 67 68 69 70 71 72	1256537	5 5 5 3 7	1			5 6 5 3 7	1 1 1 3 2	1 1 1 1 2	5 6 5 7	5 6 5 7			1		5 4 4 3 7	4.90 6.02 5.12 3.93 4.55
	73 74 756 775 778 78 81 81 82	9 8 3 5 6 5 5 4 3 3	8 7 3 5 5 5 4 6 4 2 3	111			9 8 3 5 6 5 5 4 3 3	5 5 5 5 5 5 5 5 5 5 5 5 5 5 5 5 5 5 5	3 5 3 1 3 8 8 8 8 8 8 8 8	9 8 3 5 5 5 6 4 3 3	9 8 3 5 6 5 5 4 3 3	t t		1 1 1 1		8733145 45423	4.38 3.28 2.03 3.50 4.45 5.04 4.20 6.33
	83 84 85 86 87 91 92 925 97 98	6 6 4 2 8 12 2 2 2 1 1	4 6 3 7 11	2 1 1 1			6 6 4 8 12	3 4 2 7 11	3 4 2 6 10	6 6 4 8 1 2	6 6 4 8			3 1 1 1		4 6 3 7 11	2.95 5.51 18.20 2.52 3.89
	100	4	4	1			45	8	8	4 5	45			1		4	6,42 5,25
18	1 2	5	4	1		1	5	15	5	5 10				1 4	60.00	4	6.00 7,36

¹For renter - occupied dwelling units and vacant nonseasonal not dilapidated units,for rent. ¹For owner - occupied dwelling units and vacant nonseasonal not dilapidated units,for sale only.

Table 3.-CHARACTERISTICS OF HOUSING FOR CENSUS TRACTS, BY BLOCKS: 1950-Con.

		A	ll dwelling ar	units by o nd tenure	ccupancy		All dy by co plumb	welling u ndition s ing facil	nits and ities	Oci	supied dwe	lling un	its		ct monthly rent ⁱ		ne-dwelling tructures
Census tract	Block				Vacant non-	Other		No	No		Persons roor				Average		
		. Total	Owner occupied	Renter occupied	seasonal not dilap., for rent or sale	vacant and non- resident	Number reporting	private	running water or dilap.	Total	Number reporting	1.51 or more	Occupied by non- white	Number reporting	Average monthly rent (dollars)	Number reporting	Average value (dollars)
18	3 4 5 6 7 8 9 10 11 12	9 16 10 16 23 11 20 39	799 129 119 114 114 113 121	23 7 4 5 6 7 18		1	95 106331 2312 129 38	1 4 2 1 3 5 8	1.	96963310 123310 229	9696331 2231 209			26 445 67 17	4 8.3 3 5 7.25 5 4.75 4 7.60 6 31.6 3 9.28 4 8.11	6 9 11 19 16 11 10 12	6.301 7.381 6.584 6.203 6.203 6.211 5.375 6.201 6.207 6.207 6.207
	134 15 167 189 201 22	434 343 277 222 425 15	26 16 24 16 19 25 14 13	17 9 13 11 8 7 17 2	1	1	433337 33337 227 222 44 115	5 2 6 3 2 1 5	1 6 1	42337779245 2222445	4237779245 2222245	1 3 1		15 7 8 13 11 8 7 15 2	50.80 44.85 43.50 43.84 47.63 56.12 48.71 40.53	18 14 21 92 12 17 20 18 15 11	5.62 6.60 6.83 6.78 5.44 5.48 6.63 6.63 6.16 6.97
	35678901235 22222235 3555 3555	12 15 21 16 27 28 29 19	122 122 152 152 152 152 152 152 14 14 14	3 5 4 7 7 4 1 5 5			122 125 125 127 225 299 1	2 5 3 8 3	1	1225 1225 1225 1222 2259 1222 229 1	1224 124 1267 8599 19	1		3 5 5 5 5 5 7 4 4 5	51.66 64.40 46.66 45.00 57.85 52.00 42.71 56.20	11 12 12 15 12 19 17 17 10 12	7.09 7.45 7.97 5.90 5.87 6.63 7.68 6.24 5.83 5.03
	34 36 37 38 39	22 17 18 11 1 6	18 11 11 10	4 5 6 1	1 1		21 17 18 11	2 1 2 1	1	22 16 17 11	22 16 17 11	а		4 5 5 1	59.00 46.40 70.60	15 10 10 10	5,93 7,98 6,20 4,92
	40 41 42 43 43	6 13 17 22 42	6 12 15 15 33	1279	1		6 13 17 22 41	6	1	6 13 17 22 42	6 13 17 22 41			1 2 7 9	49.71 55.66	6 12 14 13 27	8.83 6,92 6,75 6,23 8,08
	456 47 49 512 53 55 55 55 55 55 55	32 32 19 11 8 10 14 20 38 30	27 317 17 18 9 14 20 31 24	512 1 76			322 329 118 104 37 30	1 4 1 1 1	8	322 19 11 10 10 10 20 30	322 339 11 80 104 207 30	. 1		5 1 2 1 7 6	51.30 51.14 49.00	25 30 15 11 8 9 14 20 28 20	6.36 5.94 5.78 8.03 7.05 7.13 8.35 7.05 7.13 8.35 7.06 8.76
	57 58 59 61 62 65 66	7 35 39 8 5 3 1	6 26 29 8 8 4 2	1 9 10 1 1 1			7 399 8 53	6 6 1	2	7 35 39 8 5 3	7 34 39 8 5 3	1.		1 9 10 1 1	50.77 45.60	5 25 25 8 8 3	6.20 6.09 6.22 7.91 8.25 6.16
	67 68 69	11 17 1	6 13	5 3	1		11 16	1 3	1	11 16	11 16			4	45.75 64.50	4 1 1	5,250 6,400
19	1 2 3 4 5 6 7 8 9 10	48 34 17 56 30 49 72 73 2	329 1356 3567 3583 37383 483	8 5 1 2 5 5 5	1 1 1	5 1 1 4	45 34 175 166 49 60 30	ม 5		43 34 16 15 39 49 71 8	434 346 156 399 4716	1 3 1		8 5 1 2 5 2 4 4	60,25 62.00 61.60 53.37 65.00	31 85 17 16 36 36 38 31 88	8.709 8.840 10.541 8.291 8.291 8.866 8.750 8.4788 8.47888 8.47888 8.4788 8.47888 8.47888 8.47888 8.47888 8.47888 8.47888 8.47888 8
	11 12 13 14 15 16 17 18 19 20	5 5 5 5 5 5 5 5 5 5 5 5 5 5 5 5 5 5 5	3435 23 23 23 25 3 29 20 20 20 20 20 20 20 20 20 20 20 20 20	1 2 1 9 15 4	5 6	2 1	36 43 28 38 56 88 56 88 38	1 1 8 1	1 3 1	36 43 27 22 34 58 70 39	36 43 22 22 37 570 39	2 1		1 2 1 1 9 1 3 3	57.00 54.30 56.66	32 29 29 20 20 20 20 20 20 20 20 20 20 20 20 20	8,43 7,73 7,55 7,48 8,26 8,27 7,64 7,64
	20 21 22 23	36 23 11 22	29 13 10 20	7 10 1 2			36 23 11 22	2 1 1		36 23 11 22	36 83 11 22	1		7 10 2	46.00 40.50	26 13 9 20	6.76 6.16 6.42

\$

"For owner - occupied dwelling units and vacant nonseasonal not diapidated units, for rent.

Table 3.-CHARACTERISTICS OF HOUSING FOR CENSUS TRACTS, BY BLOCKS: 1950-Con.

		A	ll dwelling an	units by or d tenure	cupancy		by co	welling us ndition a sing facili	nd	. Oc	cupied dwe	lling uñ	its	Contra	ct monthly rent ¹		ne-dwelling tructures
Census tract	Block				Vacant	Other		No	No		Persons				Average		
		Total	Owner occupied	Renter occupied	seasonal not dilap., for rent or sale	and non-	Number reporting	private bath or dilap.	running water or dilap.	Total	Number reporting	1.51 or more	Occupied by non- white	Number reporting	monthly rent (dollars)	Number reporting	Average value (dollars)
19	25 25 27 29 30 31 32 33 33	276 255 117 300 316 20	22735 22735 21092 210 225 225 225 225 224	3 7 2 8 1 8 6 5 1 1 2	1	22	275 255 113 30 31 20 316	21	1	254 257 117 201 201 201 201	254 254 257 117 280 127 280 256			3 5 2 2 1 8 7 5 1 1 2	2 5.3 3 4 8.0 0 4 5.8 7 4 1.5 7 4 2.2 0 4 9.8 1	205 25 25 25 25 26 115 27 115 23	586 6638 6633 7672 1 663 764 1 666 666 666 7666 7666 7666 7666 7
	34 35 36 37 38 39 40 41 42 43	265 31096 2897 332 332 332	207 279 222 29 201 201 201 201 204	6 8 1 3 4 9 7 10 12 8	1	4	859659711 8289711 837 8289711 837 837	3 4 1 1 2 2 2 4	1	8505687 1288 23128 2887 188 358	855 105 858 87 338 338 338	8		6 5 1 3 9 7 9 1 1 6	3 8.8 3 4 5.0 0 4 7.6 6 5 3.3 3 5 3.8 8 3 4.2 8 5 7.7 7 5 0.0 0 4 6.6 6	18 29 20 15 15 19 19	6.65 5.40 5.11 5.620 7.80 7.80 7.80 7.80 7.80 7.47 6.55
1	44 45 46 47 48 49 50 51	26 33 30 27 23 41 27 21	17 25 25 19 30 17 19	9 8 2 4 1 1 8 2	2		26 30 27 29 25 21	111222	- 1 1 2	26 33 27 23 41 25 21	863 397 8730 80 80 80	1 1 1		8 6 1 4 10 7 1	56.25 60.00 33.33 32.50 40.00 41.00	12 20 16 17 25 12 12 12	65335 663735 66955 6957 6957 697 697 697 697 697 697 697 697 697 69
80	1 2 3 4 5 6 7 8 9 10	38 24 16 180 284 180 284 14 25	2002 102 105 100 100 100 100	16 4 4 13 2 4 4 6	11	1	37 24 14 26 189 21 84 24 14 24	9 6 1 3 1 2 2 1	4 3 1 9	384 188 188 188 188 188 14 8 14 8 5	3734 284 186 187 804 197 824 204 204 204 204 204 204 204 204 204 2	2		13 3 4 32 10 3 4 4 6	50.30 40.33 53.75 50.66 54.20 42.00 42.00 33.25 45.00 47.33	12 179 199 155 307 179 16	620 614 634 568 1044 6598 437 543
	11 12 13 14 15 16 17 18 19 20	26 24 13 15 15 13 14 20	20 16 10 10 10 12 11 21 21	5 8 103 5 5 1 333		1	26 24 27 15 15 15 13 24 20	5691 11 13 1	1 4 5	254 261 155 155 14 20	254 263 154 154 154 143 143 144 29		-	5 8 10 3 5 5 5 3 2 2	55.00 37.75 52.60 50.66 60.00 61.80 50.00 50.00 35.00	16 11 12 6 2 10 7 16 17	5.47 5.76 5.25 5.37 5.8 5.8 5.3 7.5 6.45 7.29 7.50
	212 223 234 255 257 289 30	24 28 24 28 24 29 38 38 40 25 33	23 17 25 25 28 27 18 22 27 18 22 27 18 22 28	1 9 6 4 1 1 1 2 2 1 3 1 0	8 1 1	1	24 27 24 29 34 30 30 32 30 32	2 1 2 8 9 8 4 6	1	263 279 294 380 282 346 28 32 38	24 26 27 29 34 38 40 26 32	1		1 86 4 11 11 21 10	4925 5216 38.75 42.50 46.36 43.72 45.66 43.72 45.76 48.18 47.70	82155 115 211 14 10 18	620 627 627 627 627 627 62 65 726 65 726 65 75 65 75 65 75 65 75 65 75 65 75 65 75 65 75 75 75 75 75 75 75 75 75 75 75 75 75
	31 32 34 35 35 35 37 38 39 40	34 18 224 224 20 27 14 17 23	17 13 16 16 16 17 15 15	16 11 5 6 4 10 32 6		1	52 24 12 224 224 224 227 147 21	2 8 4 1 3 1 3	1	33 24 18 224 224 224 227 14 227 147 22	32 24 28 224 20 27 117 22	1.	. 1	1614 584 893 805	4725 4972 4600 4400 4012 3325 4425 4333 4933	1 1 8 13 10 15 9 15 15 14	7 4 1 7 6 5 8 7 3 8 5 6 6 0 7 3 9 6 7 0 7 7 1 7
	412 423 445 445 457 489 501	222 226 28 4 4 16 320	17 213 24 23 11 19	5 13 4 2 5 11	8		22 22 26 28 4 3 16 32 9	7		22 26 28 4 3 16 30 9	22 22 26 24 43 16 39			3 1 2 4 2 4 1 1	65.00 62.75 52.50 50.72	15 20 23 4 23 4 25 13 7	8,38 10,02 11,11 9,95 5,95 5,55 7,56 7,56 7,35
	51 52 53 54 55 56 57 58	9 17 44 51 14 5 3 35	8 14 30 39 11 4 1 25	1 3 14 11 3 2 9	1		9 17 44 50 14 5 3 35	1 8 5 1 2	1	9 17 44 50 14 5 3 34	9 17 44 49 14 5 3 3 3	1	. 1.	1 3 14 11 3 1 2 10	6 6.66 5 0.9 2 5 6.0 0 6 5.0 0 5 6.3 0	12 20 32 8 4 20	7,35 6,52 7,54 7,90 6,06 9,62 12,90

For renter - occupied dwelling units and vacant nonseasonal not dilapidated units, for rent. For owner - occupied dwelling units and vacant nonseasonal not dilapidated units, for sale only.

Table 3.-CHARACTERISTICS OF HOUSING FOR CENSUS TRACTS, BY BLOCKS: 1950-Con.

		A		units by o d tenure	ccupancy		by co	velling u ndition <i>i</i> ing facil	ind	Oc	cupied dwe	lling uni	its		ent ¹	Value [*] of o unit s	ne-dwelling- tructures
Census tract	Block				Vacant non-	Other	• • • • •	No	No	· · ·	Persons				A 1/010 00		
		Total	Owner occupied	Renter occupied	seasonal not dilap., for rent or sale	vacant and non- resident	Number reporting	private bath or dilap.	running water or dilap,	Total	Number reporting	1.51 or more	Occupied by non- white	Number reporting	Average monthly rent (dollars)	Number reporting	Average- value (dollars)
80	59 60	28 17	21 17	7			28 17			28 17	28 17			7	5 6.1 4	18 17	12,361 11,441
21	1 23 4 5 6 7 8 9 10	2312273786 2443273786	17 280 302 38 160 315	8 15 9 3 3 15 1	1 1. 1	2 1 1	25 40 39 42 31 17 13 26 47 6	1 1 2 4	1 1 2	25 43 439 411 136 406 46	25 43 38 41 16 13 26 46 6			7 15 10 9 3 3 15 1	56.85 46.85 51.50 55.22 46.66 82.66 56.66 68.13	199 199 233 25 28 28 28 28 28 28 28 28 28 28 28 28 28	7,384 8,342 9,352 1,2,739 10,804 13,533 11,363 11,363 8,400
	11 12 13 14 15 16 17 18 20	138 426 3313 43 43 43	19 27 45 31 21 33 21 33	8 21 25 22 5 11 10 10 4	1	11	19 35 48 65 54 32 31 39 30	14 44 3 15 5	1 1 1	195 405 138 75 138 138 43 43	19 35 47 70 55 13 32 31 43 32	1	. 1	8 193 230 50 10 9 4	6712 53.10 55.91 55.920 56.90 572.85 72.85	19 24 126 19 4 15 17 28 35	$\begin{array}{c} 9.773\\ 9.500\\ 10.142\\ 8.576\\ 7.105\\ 5.875\\ 6.700\\ 6.158\\ 9.050\\ 9.456\end{array}$
	21 22 23	35 31 2	33 21	2 9		1	35 30	1 4	1 1	35 30	35 30			2 8	5 5.0 0	29 13	9,155 9,353
	24 25 26 27 28 29 30	7 39 38 44 14 23 9	7 24 29 31 11 17 6	14 9 13 3 6 3		1	7 39 34 43 13 23 9	22 H H 22	1 1 1	7 38 38 44 23 9	7 38 37 44 14 23 9	1		13 9 11 2 5 4	52.61 51.00 55.54 40.60 48.25	7 17 22 24 8 15 4	9.000 10.229 10.122 8.304 8.162 6.586 6.500
• • •	312 3334 567 899 40	283 222 29 14 55 19 12 21 21	185 156 106 164 292 124 13	10 8 6 12 3 6 5 3 4 8	1	1	273229 2229 401 1591 21	4 1 2 4 1	1 2 1	83229 2229 1455 115 12	28 22 22 22 22 22 22 22 24 0 55 15 15 21	1		6 8 6 1 1 3 8 5 3 4 8	34.83 47.50 33.33 51.09 45.00 53.83 71.66 31.85 60.12	11 12 13 15 28 21 11 13 8	6436 7208 6025 6044 7380 7342 7171 9818 9318 9318 11312
·	41 42 43 44 45	29 34 43 14 14	29 31 37 12 7	2 6 2 7	1		29 28 38 14 14	а	1	89 33 43 14 14	29 33 42 14 14			1 5 3 7	57.60 56.42	29 30 31 12 1	11251 7520 7419 9083
33	1 2 3 4 5 6 7 8 9 10	36 86 190 140 140 186 24 28 24	28 11 15 33 35 10 18	10 52 4 17 14 6			38 16 19 10 38 48 17 26 24	2 3 1 8 1 2	1	36 16 190 100 409 126 24 26 24	38 15 8 19 10 40 49 18 26 24	1		9 5 2 4 1 6 1 2 4 6 6	62.55 59.80 50.75 55.00 52.41 56.25 60.25 60.00	22 8 5 14 8 29 28 13 16 15	7.822 10425 8.600 10.321 9.600 7.624 7.807 8.807 9.908 12.653
	112 123 14 15 16 17 18 19 20	2979273096 333313096	1631 331 3357 1081 838 838	11 6 16 9 3 12 18 8 8			24 36 38 32 17 31 49 36	1 1 2 3 1	1	279 379 379 377 377 377 377 377 377 377 3	27 36 37 32 17 31 40 49 36	1		11 54 16 8 21 17 6	53.45 57.65 55.50 55.12 58.45 61.17 66.83	11 31 37 18 18 18 28 28 25 21	9.954 9267 92077 12027 122411 112727 9.320 11.357
	22234567 22234567 222322 2257 2290	12356075107 2356075107 2357	17852 3232 21978 1128	1 5 9 14 13 4 13 28	1	1	1.835 354 400 364 200 54 54	2 1 2 5	1 2	1834 234 4035 220 55 56	18 23 34 46 40 36 25 20 30 54	2		1 5 10 14 5 12 3 22 27 27	6 5.0 0 6 6.8 0 5 5.6 4 5 9.8 0 6 0.5 8 5 6.6 6 6 1.4 1 5 2.1 4	17 122 200 18 17 115	10717 10227 8592 9180 9585 9333 9517 10409 8380
23	1 2 3	30 30 34	17 19 81	13 11 13			26 29 33 t dilapidat	1 2 6		30 30 34	29 30 34			10 11 13	52.70 53.63 49.07	14 15 15	7,092 6,466 6,573

٠

¹For renter - occupied dwelling units and vacant nonseasonal not dilapidated units for rent. ²For owner - occupied dwelling units and vacant nonseasonal not dilapidated units for sale only.

Table 3.-CHARACTERISTICS OF HOUSING FOR CENSUS TRACTS, BY BLOCKS: 1950-Con.

.

		A1	l dwelling an	units by oc d tenure	cupancy		All dy by co plumb	velling u ndition s ing facili	nits and ities	Oco	upied dwe	lling un	its	Contra	ct monthly rent ¹		ne-dwelling- tructures
lensus tract	Block				Vacant non-	Other		No	No		Persons				Average		
		Total	Owner occupied	Renter occupied	seasonal not dilap., for rent or sale	vacant and non- resident	Number reporting	private bath or dilap,	running water or dilap.	Total	Number reporting	1.51 or more	Occupied by non- white	Number reporting	monthly rent (dollars)	Number reporting	Average value (dollars)
33	4 56 7 8 9 10 11 12 13	52 42 41 36 29 44 36 30 21 31	3359 3259 187 1257	21 96 74 218 126 136 4	1	1	50 42 41 35 29 43 34 30 20 31	24 13 57 14 10 4	1 1	121694501 44694501 324501 33	52 41 329 44 30 21 31	1		218 57 13 18 12 18 12 5 3	8 1.5 7 5 7.8 0 5 7.7 3 7 5 7 .2 3 5 1.2 3 5 5 .5 0 5 5 .5 0 5 5 .3 3	7914897014 885897014 118	5,52 7,74 8,47 7,03 7,41 5,87 5,87 5,87 5,18 5,71 5,718 7,18 7,07 0 7,18 1 7,07 0
	14 15 16 17 18 19 20 21 22 23	3079 195 225 226 326 326 5	24 6 17 18 16 20 17 24 7 19	6 1 2 7 7 6 15 1 9 6		1	30 19 24 226 326 36 25	2 2 2 3 3 3	1	30795362 1253625 3565	3 1 2 2 2 2 2 2 2 2 2 2 2 5 6 5 1 2 5 6 5			6126665 126665 15186	4 5.66 5 2.8 3 4 7.5 0 5 9.3 3 6 3.4 6 5 5.3 6 6 8.7 5 5 5.0 0	20 5 15 14 13 16 9 16 4 17	830 800 745 8571 855 9555 9555 837 699
	24 25 26	11 87 41	7 18 17	3 3	1	1	11 27 41	4	1	10 27 .40	10 27 40			4 9 22	68.25 46.77 52.63	6 11 6	7.75 6.07 7.25
	27 29 31 32 33 34	28 9 21 18 20	12 7 17 16 15	16 3 4 2 5			28 8 21 18 20	10		28 9 21 18 30	28 9 21 18 20			16 1 4 2 5	50.12 56.25 57.00	5 5 16 14 14	9,600 8,520 9,000 7,895 9,53
24	13 4 5 6 7 8 9	38 25 18 27 28 33 36	23 22 17 26 26 30 34	9 3 1 8 3 1	1		5 2 2 2 2 2 3 2 3 3 3 5 5 5 5 5 5 5 5 5	22	3	32 25 19 29 29 35 35	32 25 18 27 27 27 28 32 35	1		831 121 11	49.25 59.00	2 1 9 6 2 4 9 4 1 1 2 2 4 9 4 2 2 2 3 4	13,00 14,73 10,78 11,84 10,30 13,46 12,70
	10 11	2 4 8 5 0	36 28	8 S 8	1	2	4 8 5 0	2 5		45 50	45 50			8 20	54.62 45.30	32 21	1145 8,30
	1 % 1 3 1 5 1 6 1 7 8 1 9 20 8 21 8 8	47 18 19 53 13 25 27 26 32	21 15 133 10 17 30 14 14 14	18 36 21 36 21 10 11 18	1 1	8	47893119315556	5 10 16 5 1 4	5 1 3 1	39 18 19 15 23 12 31 25 14 25 2 25 2 25 2 25 2 25 2 25 20 25 20 25 20 25 20 25 20 25 20 20 20 20 20 20 20 20 20 20 20 20 20	398931 19931 2511 2513 252 3252	1		18 6 21 22 5 22 11 12 18	5 4.61 6 1.66 6 0.00 5 0.80 5 4.80 4 7.86 4 6.09 4 5.33 5 3.50	13 14 13 29 13 29 13 22 10 8	863 672 653 8197 11250 7500 1009 740 693
	23 245 255 27 289 301 32 32	28 27 256 36 35 41 21 33	11 15 17 18 19 14 16 13 13	16 12 8 15 10 84 9 30 19	11111	1	877 875 86 34 85 84 84 84 84 82 43	4 3 2 3 4 2 7 6 1 4 1 8	1	27 25 26 34 40 21 43 33	27 25 25 26 34 40 24 40 243 32	111	1	16 12 8 14 10 25 9 30 19	5 3.8 1 5 7.5 0 6 2.5 0 5 5.1 2 4 9.8 5 4 5.6 0 5 0.0 4 5 1.4 4 4 9.7 6 5 7.0 0	13 14 13	731 12658 742 645 600 7333 764 927
25	1 2 3 4 5 7 8 9 10 11	8 331 34 88 35 42 42 45	3 19 19 20 12 21 25 21 25	4 11 12 14 10 7 9 9 21 24	8	1	7 31 32 28 34 34 40 45	2 5 5 5 10 4	1	7 30 31 34 22 28 35 34 42 45	7 29 31 34 22 34 25 34 41 45	1		4 11 12 12 9 9 9 80 23	4 4.7 5 5 5.6 3 5 6.9 1 4 8.0 0 5 8.8 8 5 8.0 0 5 8.3 3 5 1.8 8 4 5.5 5 5 8.0 0	11 14 15 9 19 22 19 12	9,30 1 4,25 7,16 6,83 7,36 8,24 7,83 5,76
	12 13 14 15 16 17 18 19 20 21	18 125 476 279 34 31 34 31	1 10 9 23 18 10	17 8 15 24 8 13 2 11 8 5	1	1.	172 257 226 133 16	1 5 10 2 8 4 5	1	18 12 247 476 23 192 305	84 47 26 22 19 32 30	1	3	17 15 24 7 14 29 11 8 6	5 0.5 2 6 0.5 3 5 1.5 8 4 8.5 7 6 3.7 8 5 9.1 8 6 4.1 2 5 8.5 0	8 4 14 13 7 15 16 17	9,92 8,20 6,82 7,10 6,53 9,12 6,82 6,82 6,82 6,82 6,40
	22 23 24 25	39 21 22 21	9	19 5 13 18		111	17	9		8 C 2 S 2 S 2 S 2 S			1	19 4 13 18	4 3.1 0 6 4.5 0 5 1.0 0 4 9.1 6	12	7,05 8,39 11,16

¹For renter - occupied dwelling units and vacant nonseasonal not dilapidated units,for rent.
²For owner - occupied dwelling units and vacant nonseasonal not dilapidated units, for sale only.

Table 3.-CHARACTERISTICS OF HOUSING FOR CENSUS TRACTS, BY BLOCKS: 1950-Con.

		A	l dwelling an	units by oc d tenure	cupancy		by co	velling u ndition a ing facil	und	Occ	upied dwel	ling uni	its		et monthly ent ¹		ne-dwelling- ructures
Census tract	Block				Vacant non-	Other		No	No		Persons roon				Average		
		Total	Owner occupied	Renter occupied	seasonal not dilap., for rent or sale	vacant and non- resident	Number reporting	private bath or dilap.	running water or dilap,	Total	Number reporting	1.51 or more	Occupied by non- white	Number reporting	monthly rent (dollars)	Number reporting	Average value (dollars)
25	26 27 28 29 30 31	22 14 18 41 32 33	6 8 11 20 19 23	16 6 7 19 12 9	1	111	2 2 1 4 1 7 4 0 3 8 3 3	3 1 4 1 2 5 1	1	22 14 19 31 32 32	82 14 18 39 31 38			15 5 7 20 12 9	50,93 47,00 50,85 50,35 4 2,83 59,22 59,22	2 4 8 11 13 17	9.525 11.437 8.545 6.500 7.594
26	1 23 4 5 6 7 8 9 10	234 40 384 536 24 17 84 71	9 16 16 421 16 122 35	14 18 202 15 52 52 54	1	1	23 34 40 36 54 17 84 68	8 10 14 18 6 7 1 2 16 15	5 4 11 3 1	23 34 40 36 54 56 17 84 17 89	234 340 364 354 17 89 69	1 1 1 1		1274 2124 2124 124 52 526	4 9.4 1 4 3.80 4 9.00 3 7.4 7 5 3.50 4 7.85 5 6.5 7 4 8.80 5 0.80 4 5 27	8 9 14 39 13 10 7 17 21	6.575 6.585 6.164 6.166 8.009 7.285 7.488 6.509
	11 12 13 14 15 16 17 18	60 29 33 4 42 51 48 30	31 11 5 5 19 81 8	27 17 26 1 34 30 23 22	212 121	2 3	58 29 33 42 51 48 28	18 12 11 11 19 21 8	1 7 2 12 10	58 28 31 49 49 49 30	58 28 31 4 39 49 49 44 30	2 1 1 2 1	1	26 17 27 1 33 31 23 21	47.96 49.47 50.59 39.27 50.45 50.86 46.52	22 6 2 4 12 15 3	5.786 7.083 6.625 5.875 6.206 4.656
•	19 20 21 22 24 25 25 30	57 53 77 42 99 29 21	27 27 29 4 3 19	30 26 45 36 6 10		3	56 53 74 42 9 29	19 13 22 7 3 2	1 1 6 2 1	57 53 74 40 9 29	57 53 74 40 9 29	3		28 26 45 35 5 10	47.17 47.80 50.51 42.91 35.40 49.00	17 18 20 2 1 16	5.882 7.588 6.855 9.187
27	1234 56890 111	20 16 15 6 8 19 45 10	15 14 13 5 7 6 13 319 8	5 2 2 1 1 2 6 0 6 1 0 6 1	1	3	19 15 136 6 8 18 48 25 9	3 1 3 3 1	1.	20 16 15 6 8 19 41 25 9	20 16 15 8 19 40 25 9	1		5 2 2 1 2 5 0 6	4 0.2 0 4 7.2 0 4 8.7 0 5 0.8 3	13 14 12 5 6 12 23 18 6	5,315 7,964 7,960 8,200 7,756 7,016 7,041 7,141 7,143 5,416
	12 14 15 17 19 20 21 23	9 10 22 13 28 29 52 52 41	699 192 230 230 292 122 122 122 122 122 122	313 12 12 5 19 32 29	1	2	9 10 22 13 27 27 53 50 41	1 4 15 3		9 10 22 13 48 29 54 51 41	9 10 22 13 48 29 54 51 41	1		3121259228 199288	57.56 35.80 50.89 61.68 54.31 50.10	4 8 19 11 20 8 9 6 9	6.375 6.6873 5.990 6.925 7.437 7.833 6.283 6.322
	222222 22222 22222 2222 2222 2222 2222 2222	33 22 19 19 23 13 24 9 29	19 20 10 8 11 9 16 9 18 6	14 9 11 11 4 8 11 2		1	32 22 19 13 13 23 23 29 29	4 5 3 1 1 3		33 22 19 19 23 13 24 9 29 29	33 22 19 19 22 13 24 9 29 8	1		14 29 11 11 4 8 10 2	5 4 2 1 4 9.0 0 3 4.9 0 5 0.3 6 4 6.5 0 5 3 2 5 4 8.5 0	13 18 6 9 7 12 9 16 5	$\begin{array}{c} 1 \ 1007\\ 6.300\\ 6.350\\ 7.000\\ 7.500\\ 6.357\\ 5.708\\ 7.111\\ 5.831\\ 7.140\end{array}$
	34 35 36 37 38 37 41 42 43 44	9 16 9 32 44 41 35 31 61 76	7 95 15 28 28 28 17 16 21 15	2 7 16 16 13 15 12 37 61	1	5	9 16 9 31 43 40 33 28 57 74	5 4 2 15 14 15	1	9 16 9 31 44 41 32 28 58 58 76	44	1		16 4 15 137 136 50	3 8.1 6 4 2.5 0 5 7.8 0 4 9.9 3 5 2.5 3 4 7.8 2 5 8.7 6 5 3.7 5 5 7 2 5	7 9 13 17 22 12 9 6 5	7.357 7.368 6.500 6.193 7.941 8.081 6.444 6.350 9.900
	456 467 499 512 52	270836 22836 228 226 224 224	13 12 17 20 8 5 15	12 18 10 3 16 1 7 13	3	1	27 30 28 23 26 6 20 24	7 5 1 2 3 2 1	1	2 5 3 0 2 7 2 3 8 4 6 2 2 2 4	2 4 6 2 2			14 17 10 2 16 1 7 13	5 9.8 5 5 1.3 5 5 6.1 0 6 %.8 1 4 1.4 2 6 3.8 4		9,500 7,285 7,333 7,137 7,166 7,375 7,250 8,300
28	1 pr renter – o	12	8	4			11			1 2	12			4	5 8,0 0	. 4	11250

 $\mathbf{20}$

Table 3.-CHARACTERISTICS OF HOUSING FOR CENSUS TRACTS, BY BLOCKS: 1950-Con.

		AI	l dwelling an	units by oc d tenure	ceupancy		by co	velling u ndition r ing facili	nd	Oce	upied dwe	lling un	its		ct monthly rent ⁱ		ne-dwelling tructures
Census tract	Block	Total	Owner occupied	Renter occupied	Vacant non- seasonal not dilap., for rent	Other vacant and non- resident	Number	No	No running water or dilap.	Total	Persons roor Number reporting		Occupied by non- white	Number reporting	Averago monthly <i>rent</i> (dollars)	Number reporting	Average value (dollars)
28	2 3 4 5 6 7 8 9 10 11	46 311 320 336 49 6	15 6 90 10 9 11 19 19 4 1	31 22 21 10 23 26 5 26 5 5	or sale	1	455 2890 3265 4595	1 28 12 4 8 28 6 3 3	ୟ 4 ମ ହ	466 31 30 30 36 5 96	45 31 320 32 16 459 6	1		8 8 8 1 8 2 9 2 5 5 5 5 4	4 8.7 5 4 7.3 8 4 8.1 5 5 1.2 2 4 2.0 0 5 1.1 5 6 5.4 0 4 8.5 0	9484 62582 1	8,77 10,50 7,06 8,37 7,58 7,58 9,00
	1234 14 156 17 189 20 21	163 222 244 393 351 17 14	7 11 12 9 10 8 10 13 10 2	9 12 10 15 24 21 23 38 7 12		1	15 22 24 34 34 29 32 49 32 49 17 13	2 7 14 16 15 14 1	3 5 7 3 7 1	10324 2244 2324 1222 174 14	16 202 224 349 329 329 17 14	1111		9104492 1104492 12392 12392 12392 12392	6 1.1 1 5 7.27 4 7.80 4 8.07 4 8.4 1 3 6.36 4 3.18 4 6.42 4 4.4 4 1.50	ឧ 5 6 ឌ ឆ អ 5 ក 4	8,80 10,00 4,63 3,72 5,83 10,00
	22 23 24 25 26 27	5 1 21 27 50 40	3 4 6 9	5 18 23 43 31		1	5 20 26 47 40	4 8 6 34 28	4 27 13	5 21 27 49 40	5 21 27 49 40	1 3		5 18 23 43 31	3 4.20 2 5.77 5 4.00 3 6.4 1 4 1.16	1 1 2 3	5 ,9 3
39	3789	1 4 87 2	1	3 21		15	32	_3. 2 2	3 21	2 8 8	322	æ		3 21	17.00 30.76		
	11 12 13 14 15 16	1 64 46 12 87	4 10 8 11	58 34 4 16		3	60 43 12 27	23 14 3 12	12	62 44 12 27	59 43 18 27	E	5	53 33 4 15	5 6.00 5 7.96 4 3.00 4 7.1 3	1 1 5 5	4.0 4 3.6 6
	17 19 20 21 25 27 27 27 27 27 27 27 27 27 27 27 27 27	35 1 30 21 12 8 5 13 14 33	12 11 10 4 3 4 8 8 2 14	21 15 11 8 5 1 11 10		1.	34 30 81 12 7 8 13 13 31	10 11 1 1 1	7	33 26 21 12 5 13 13 32	33 26 21 12 8 13 13 32			20 17 11 8 5 1 4 9 17	4 2,65 4 4,52 4 6,45 5 6,87 5 5,40 6 7,00 6 3,88 5 5,8 2	7 363 221 7 30	7,71 6,70 10,95 18,00 15,71 8,00 13,13
	29 30 31 32 34 35 36 37	57 42 70 26 20 26	13 12 21 7 8 9	44 29 48 15	1 1 3	1	56 42 68 25 20	13 16 15 7	4 1 2	57 41 69	55	s s t	2 2 2	43 29 48 17 10 16	56.20 46.37 44.41 48.88 37.30 48.31	4 5 10 3 6 6	9,8 10,00 8,49 7,00 4,8 4,38
	37 38 39	8 65 22	3	46			8 65 81	26 26 2	4	8 65 82	8 65 21	1 4	1 1	5 45 14	59.60 39.48 58.71	10	4.31
	40 41 42 43 44	23 51 64 14 1	15 14 2	50 12		2	20 47 62 14	14	1 10 7	2 2 4 9 6 4 1 4	48 63 14	t t	L	14 33 49 8	5821 4627 57.61 5625	4 4 1	7,45 7,81
	45 46 47 48 49	18 30 47 41 15	8 19 17	22	2		18 30 47 37 15	6	3	18 30 45 41 15	41			14 21 26 24 10	4 5.1 4 4 3.66 4 7.96 5 0.3 3 4 1.2 0	12 11	7.20 9.20 9.20 6.51
	50 51 52 53 54 55 56 57	14 22 31 19	13 13 9 9 10	13 14 5 13 81 13			27 26 27 14 22 30 18 18	4 5 9		27 26 27 14 22 31 19 18	26 27 14 22 31		1 1 2	11 13 12 13 13 21 13 12	5 5.0 0 5 0.69 4 7.25 4 7.0 0 4 7.7 6 4 8.8 5 6 0.2 3 4 6.2 5	7 10 5 3	7,4 5,28 6,0 5,0 7,8 5,0 1,0,9
30	1 2 3 4 5 6 7 8 9	16	8 45 33 25 8 13	2 4 9 1 3 7 1 1 1 1	1	1	15	2		499 10 49 42 36 15 42 15 41 11	10 49 42 38 15 24 16		1	32 2 4 13 6 10 7 8	4 4,8 7 6 4.5 0 6 0.3 7 4 3.6 9 3 0.8 2 5 0.0 C 4 3.0 0 5 3.6 2	7 43 28 28 28 10 9	6.4 6.5 9.1 10.3 6.6 6.1 6.6 6.8

*For renter - occupied dwelling units and vacant nonseasonal not dilapidated units,for rent. *For owner - occupied dwelling units and vacant nonseasonal not dilapidated units,for sale only.

Table 3.-CHARACTERISTICS OF HOUSING FOR CENSUS TRACTS, BY BLOCKS: 1950-Con.

		A	ll dwelling ar	units by o 1d tenure	ccupancy		by co	welling u ndition s ing facil	and	Oce	upied dwe	lling un	its		ct monthly rent ¹	Value ^t of o unit s	ne-dwelling- tructures
Census tract	Block				Vacant	Other		No	No	. <u></u>	Persons				A 17010		
		Total	Owner occupied	Renter occupied	seasonal not dilap., for rent or sale	vacant and non- resident	Number	NO private bath or dilap.	running water or dilap.	Total	Number reporting	1,51 or more	Occupied by non- white	Number reporting	Average monthly rent (dollars)	Number reporting	Average value (dollars)
30	10 11 12 13 14 15 16 17 18 19	0628098562 557371362	22 339 239 25 4 5 80 4 22 4 7	28 22 22 15 14 310 15 20 25	1.	1 1 1	50 556 388 788 788 175 44 72	14 12 12 12 12 12 12 16 16	2 4 1 3 1 5 1	55518988542 71347	50 555 58 29 78 35 44 72	2 3 1 2 1 2		7 1 2 4 4 2 0 4 0 4 2 2 2 2 4 4 2 0 4 0 4 0 4	42292 5090 472890 472851 46820 5092 5092 644.41	12 20 196 115 35 15 15 35 15 34	8.225 7.450 6.136 6.136 5.268 6.166 6.163 9.147 6.082
	20 21 23 23 24	35 4 5 16 11	13 1 4 8 5	21 3 1 8 5		1	34 4 5 13 11	3 2 10 7	7	34 4 5 16 11	34 4 5 16 11	4		21 3 1 8 5	41.90 48.33 27.00 38.60	9 1 4 5 2	7.00(4.90(3.416
31	123 45 67 89 10	5 68 37 65 11 44 43 51	14 17 34 7 2 10 13	53 18 30 4 24 34 30 39	1	1 1 1	3 66 33 62 11 41 41 51	50 12 19 33 36 44	49 3 27 30 41	575 675 611 463 51	5 66 31 64 11 4 3 43 51	9 3 1 1		5 53 15 28 4 34 34 60 39	22.60 39.15 42.13 48.28 43.75 49.08 48.83 49.83 45.30 59.28	7 8 28 4 15 5 6 6	5.500 5.562 5.435 6.125 6.300 5.850 7.500
	123 145 1567 1890	39 343 530 867 867 513 613	13 74 38 35 16 19 43 9	25 27 392 13 14 16 4	1 1 2	1 1 2	35 33 53 746 29 60 32 60 11	17 16 15 22 3 1 8 4 3	14 7 1	84 55779 62 59 59 51	38 331 737 69 39 59 13	า วาา าชช		25 27 372 13 13 15 4	4 9.68 5 1.28 5 3.98 5 3.68 4 6.40 4 8.8 5 3.69 5 3.60 4 7.50	9 4 11 133 23 6 11 36 4	5,777 6,000 1,7,136 6,661 7,882 6,215 6,916 7,072 14,644 12,000
	1274507890 22222	278794 28794 12795 12795	11 16 19 22 3 7 14 8	6 12 8 7 1 5 13 1 4		1	17 28 27 29 4 12 27 4 27 4	2 3 7 2		122794 12294 1294	187948794 887948794 18794	1 1 1		6 12 8 7 5 12 1 4	5 3,8 3 5 6,5 0 4 5,8 7 5 2,1 4 5 5,6 0 4 5,3 3 4 0,0 0	7 11 14 20 36 9 7	6,928 6,618 6,698 7,030 6,333 6,333 6,303 6,305 24,285
	32334567890 37373737890 374567890 3757890 3757890 3757800 3757800 3757800 3757800 3757800 3757800000000000000000000000000000000000	12 8202 H4 16 12 45 2 5 10	5 11 7 10 15 29 33 20 29	7 13 1 2 4 13 18 4 7	1	1	124 7 129 41 504 36	13 13 115 3	1 7 1	1 2 4 2 4 1 2 1 9 4 9 5 1 2 4 5 1 3 6	128 128 128 128 128 128 148 148 148 148 148 148 148 148 148 14	1		6 13 2 5 13 18 4 6	51.66 36.61 49.60 48.15 52.38 59.50 53.16	2 87 95 25 25 16 25	5.375 32.857 7.111 5.353 6.451 7.084 6.861 6.768
	4 1 4 2 4 3 4 4 5 4 5 4 6	21 25 17 23 23 15	20 20 16 19 19 19	1 4 1 4 1	1		21 25 17 23 25 15	1		214 247 237 235 15	214 247 225 15	1		5 1 4 1 1	64.20 63.75 81.25	18 18 16 18 16 18 16	7.444 11.694 13.187 11.666 13.687 12.321
32	1 3	41	27	14		-	40	в	1	41	40	. 4		11	4 9.0 0	19	6.563
	4 5 6 7 8 9 10	2 8 23 11 5 8 14 24	4 21 10 3 4 8	4 2 1 4 6 1		ន	8 22 10 3 8 14	2 5 5 1 7	2 2 4	8 23 11 3 8 14	8 23 11 3 8 14	1		4 2 1 4 5	29.00 51.25 42.66	6 80 80 80 80 80 80 80 80 80 80 80 80 80	6.833 5.195 3.566 3.566 3.666
	11 12 14 15 16 17 18 19 20 21 22	24 12 18 3 6 18 27 20 18 21 33	13 10 14 3 4 14 22 17 17 17 27	10 1 4 2 4 5 3 1 7 6	1	1	24 11 18 36 18 29 19 19 19 33	2 2 2 1 1 3 1	2 1 1	23 183 687 208 127 211 23	23 11 18 68 29 19 19 20 33	l		10 1 4 2 2 5 3 1 6	4 2,3 0 5 2,5 0 4 3,3 3 4 2,0 0 5 1,5 0	11 9 10 3 4 13 80 16 14 14 86	6.318 6.444 7.620 5.666 5.000 5.392 5.765 5.143 5.143 5.243 7.019
	24	25	16	9			25	1		25	25	, 1		8	29.00	15	8,073

*For owner - occupied dwelling units and vacant nonseasonal not dilapidated units, for sale only.

DUALWAY W

Table 3.-CHARACTERISTICS OF HOUSING FOR CENSUS TRACTS, BY BLOCKS: 1950-Con.

		Al	l dwolling i an	units by oc d tonure	cupancy		by co	velling ur ndition a ing facili	nd	Occ	upied dwel	ling uni	ts		t monthly ent ¹		ne-dwelling- ructures
Census tract	Block	Total	Owner	Renter	Vacant non- seasonal not	Other vacant and	Number	No	No running water	Total	Persona roon	n 	Occupied by non-	Number	Average monthly	Number	Average value
. .			occupied	occupied	dilap.,	non-	reporting	bath or dilap.	or dilap,		Number reporting	1.51 or more	white	reporting	rent (dollars)	reporting	(dollars)
38	8568901834 888901834 895333333 85	21 168 177 229 13 13	171 96 167 268 199 13	4 9 4 10 7 4	1	1	21 15 18 17 27 21 27 21 29 12	2 3 1 2 3	3	215 215 2067 329 10 10 10 10 10 10 10 10 10 10 10 10 10	215 15 19 16 72 29 13	1.		3 4 8 4 1 10 7 4	4 2.66 5 3.25 4 3.00 - 3 2.50 4 2.30 5 1.85 5 0.75	16 7 15 15 15 25 19 13	56214 56214 65746 57786 6002 6002 53042 5302 53348 53348
	36 37 38 39 40 41 42 43 45	8271263 12263 1215 125	19 19 18 19 20 19 20 19 21 3	4 3 13 8 6 6 4 2	1	1	22131 22131 2206 222 121 226 222 1215	4 2 6 2 1 1 7	8	2231 2231 226 231 226 231 25	23 22 13 21 22 22 22 22 23 22 23 21 25	1.		ны 18664 8	5 5.0 0 3 6.0 0 6 6.6 6 5 7.5 0 5 3.0 0 4 3.7 5	18 18 11 17 18 19 10 8 21 12	5,094 4,994 5,772 7,547 7,178 5,050 5,050 6,609 5,041
	46 47 48 49 50 51 52 53 53 55	17 23 14 14 19 18 25 15 6	14 18 13 16 18 14 16 12 5	3 5 1 3 1 4 9 1		8	14 82 14 14 14 17 18 83 15 6	558423463344	2 5 5 1 3 5 3 2 3 2	17 23 14 14 19 18 25 13 6	17 224 14 19 18 25 13 6	1		35 13 1 4 9 11	1 8.3 3 3 7.4 0 5 1.0 0 3 8.5 0 4 7.6 6	12 14 13 9 6 18 12 15 12 5	5.675 5.735 4.1377 5.050 5.466 5.333 5.746 5.041 2.780
	56 57 58 59 60 61 62	14 15 28 32 15 17 23	10 13 17 16 13 16 20	4 20 10 16 1 2		1	13 15 23 31 15 17 22	14	1 11 2 2 2 2	14 15 27 32 14 17 22	15 27 32 14 17		•	4 2 10 16 1 1 2	39,50 49,50 49,75	8 13 16 13 11 15 20	6,187 5,330 5,512 7,192 5,854 5,980 6,945
33	1 2 3 4 5 6 7 8 9 9	38 26 45 55 32 28 24 24 24 6	17 25 14 15 5 8 18	17 27 30 18 6 16	1	1	53	3 17 1 4 5 7	1 1 1 2	3 85 2 5 4 5 5 3 2 1 1 2 1 4 2 6	25 44 55 32 21 21 4 22		2 L 2 3	26 14 27 28 19 16 16 4 2	5 3.5 3 6 4.5 3 4 4.7 4 4 3.4 6 4 6.8 4 4 1.8 3 4 4.1 2 3 6.3 3 3 5.0 0	16 8 10 3	10166 6385 7692 6706 6050 5460 6700 6700 6100 4,960
	11 12 13 14 15 16 17 18 20	47 24 36 50 22 30 22	21 21 10 14 28 15 19 17	25 14 22 19 6	1		4 5 2 4 3 5 4 6 1 2 1 3 2 6	10 7 7 9 14 5 6	11	21	59 46 84 5 47 47 21 7 21 21		1	13 37 24 12 21 19 5 8 4 3	57.76 56.40 49.37 43.85 53.26 49.00 50.00 45.25 41.75 38.35	$ \begin{array}{c ccccccccccccccccccccccccccccccccccc$	6,90(7,704 9,03(9,60(1,1,10(6,24) 4,76 4,88 5,19 3,51
	21 223 234 256 287 280 280					t t	10		5			7 5 5 9 0	12	16 52 2 2 2 1 6 19	4 0.3 4 4.7 5 3.5	0 10 8 4 3 10 3 5 3 10	5,84 6,18
	29 30 31 32 33 34 35 37 35 37 35 37 36 37 36 37 36 37 36 37 36 37 36 37 36 37 36 37 36 37 36 37 36 37 37 36 37 37 37 37 37 37 37 37 37 37 37 37 37				1 3 3 3	1				3:	1 3: 4 1. 5 1. 5 1. 6 1. 6 1. 6 1. 5 1.	L 40 45 55 55 55 55 55 55	1	24 8 10 33 9 3 3 4	5 7.04 5 0.8 5 2.9 4 5.0 4 3.3 3 5.0 5 2.5 5 2.5 3 3.3	3 4 7 3 0 6 0 1 0 2 3 1 0 5 0 12 3 1 1 1	5,80 4,74 6,25 5,75 4,94
	414444444444444444444444444444444444444			2 0 4 3 1 5 2 0 1	1353348		1 3	3 3 9 1 7 6 1		1 1 3	3 1 9 1 9 3 9 3 9 6 2 3	9 1 9 6 2	1	2 2 1 1 1 1 1 1	4 0.0 4 8.7 3 4.3 5 8.5 4 3.6	0 13 5 15 3 4 0 1 3 16	4,21 4,15 4,30 3,75 4,60

¹For renter - occupied dwelling units and vacant nonseasonal not dilapidated units for rent. ¹For owner - occupied dwelling units and vacant nonseasonal not dilapidated units for sale only.

Table 3.-CHARACTERISTICS OF HOUSING FOR CENSUS TRACTS, BY BLOCKS: 1950-Con.

		Al	l dwelling an	units by oc d tenure	cupancy		by co	velling u ndition a ing facili	nd	Occ	eupied dwe	ling uni	ts		t monthly ent ¹	Value ¹ of o unit st	ne-dwelling- ructures
Census	Block				Vacant non-	Other	Province	No	No		Persons				Average		A
tract		Total	Owner occupied	Renter occupied	seasonal not dilap.,	vacant and non- resident	Number reporting	private bath or dilap.	running water or dilap.	Total	Number reporting	1.51 or more	Occupied by non- white	Number reporting	monthly rent (dollars)	Number reporting	Average value (dollars)
33	49 50 51 52	12 9 19 6	7 5 13 1	5 4 5 5		1	11 9 18 6	5 6 10 2	1	12 9 18 6	12 9 17 6 4	1	-	4 4 5 5 1	30.75 28.75 41.00 43.40	6 4 11 1 2	5433 2675 3418
	53 54 55 56 57 58	4 45 33 55 34 2	3 20 23 40 19	1 25 10 15 15			4 45 33 54 33	14 14 3 9	1 3	4 5 33 55 34	45 33 55 34	1	-	24 10 14 13	46.66 45.70 41.92 47.92	12 19 35 17	6.583 5.736 5.657 6.152
	590 661 663 663 667 667 68	7 22 11 8 31 21 22 17 22 16 18	7 15 5 16 11 11 19 12 17	7 4 15 9 5 2 1	112	1 1	7 22 10 29 15 29 15 22 15 17	1 13 5 3 1 3	1 3 1 3	7 32 10 7 31 20 16 21 13	7 23 10 7 30 20 16 21 13 18	1		7 5 17 9 5 2 1 1	4 6.4 2 3 9.0 0 4 3.3 5 4 9.6 6 3 6.4 0	7 13 4 5 12 8 8 19 14 16	5,785 6,953 6,750 7,440 5,260 5,550 6,510 6,735 6,450
	69 70 71 72	16 25 26 27	15 2 1 1	25 25 25		1	16 24 25 25	1	1	16 25 26 26	16 25 25 26	, 3 1 3	1	1 23 24 25	2 9.3 0 3 0.5 0 2 9.7 6	14 2 1 1	6,900
34	1 2 3 4 5 6 7 10 11 12	171 20 25 29 20 496 19 18	13 19 19 21 19 16 40 14 15 13	2 2 2 1 4 8 4 8 2 4 5	1	- 1	17 20 19 25 29 19 495 19 19	13 2467 12	2 2 3	15 31 20 25 27 20 48 19 19	19 25 27 20 47 16 19	1		22 H4 8 M 6 2 M 4	53,75 4812 63,33 43,00 38,33 49,50	15 19 18 16 15 37 12 15	7.600 6.358 5.278 5.656 5.980 4.845 4.023 4.023 5.000
	134 145 167 189 201 22	15 16 21 9 19 22 19 19 19	12 15 18 8 19 16 7 11 5	3 1 2 1 1 3 3 3 1 6 8	1	1	15 16 20 7 18 21 17 9 19	1 3 1 7 1 4 8 8	1	15 16 20 9 18 22 19 8 19 8 17 7	16 20 9 18 22 19	t a		3 12 10 3 3 1 6 2	4 8.3 3 4 8.0 0 4 8.3 3 4 1.6 6 4 4.6 6	11 14 17 7 163 7 12 5	5,181 5,985 7,435 7,200 7,914 7,606 4,285 6,400 4,940
	2345 2567 2267 290 332 352	6 83 17 20 14 17 18 24 14 20	15	4 3 3 8 9 1	1	1	6 81 17 24 17 17 24 13 20	164726		6 83 17 18 13 16 17 24 14 20	83171813	2		2 14 3 2 3 3 8 1	4 1.1 4 3 8 2 5 4 6.6 6 4 1.0 0 4 0.3 3 4 8.3 7	13 11 11 12	4 & 10 5,300 5,523 5,590 3,863 9,033 7,766 8,430 8,270
	33 34 35 35 36 37 38 390 41 42	21 15 26 17 15 21 15 15 15 17 17 20	18 15 13 17 14 13	2 2 3 1 4	1	1	21 15 26 15 215 215 15 16 16	4 72 1 4 1 3	3	21 15 25 17 10 15 20 17 17 17	15 25 17 15 20 15 17	:	5	717222 2222 23413	4 0,4 2 4 4.0 0 6 3.7 5 3 1.0 0	13 17 15 13 17 13 17	4,461 4,730 5,241 4,993 4,530 5,753 5,753 5,345 7,740 8,335
	43 445 45 46 47 489 50 51 52	24 21 16 14 20 24 23 14 21	15 12 11 16 20 20	1 22 4 4 3 3 4	1	1	23 21 15 14 10 23 22 23 21 29	2 3 2 1	1	231 164 150 2354 120 2354 121 2354	21 16 14 15 20 23 23 23		L . L .	1 2 3 4 3 3 3 1	4 9.3 3 4 3.5 0 5 0.0 0 3 6.6 6 3 7.6 6	16 18 19	7 661 7 780 8 485 5 9 66 6 200 4 300 5 7 11 5 6 7 3 5 7 3 3 8 4 8 9
	53 55 55 56 57 59 60 61 62	2032 2232 114 222 220 220 220 220	22 22 9 12 19 11 7 22	2 2 5 1	1	1.	18 18 22 11 14 23 12 78 18 19	1 3 5 1 1	1 3 5	1424			E L	1 2 1 5 1 2	47.80	19 22 21 8 12 18 18 11 22 15	5,125 5,500 5,383 6,945 4,750 7,509
	64	19	15	4			19	2		1 5				4		14	5.607

Table 3.-CHARACTERISTICS OF HOUSING FOR CENSUS TRACTS, BY BLOCKS: 1950-Con.

		A	ll dwelling ar	units by o d tenure	eupancy		Dy co	welling u ndition a ing facil	und	Oc	cupied dwe	lling un	its		ct monthly rent ⁱ	Value [*] of c unit s	me-dwelling tructures
Census tract	Block				Vacant non-	Other		No	No		Persons		<u> </u>		Average		
		Total .	Owner occupied	Renter occupied	seasonal not dilap., for rent or sale	vacant and non- resident	Number reporting	private bath or dilap.	running water or dilap.	Total	Number reporting	1.51 or more	Occupied by non- white	Number reporting	monthly rent (dollars)	Number reporting	Average value (dollars)
34	65 66 67 68 69 70	12 3 18 10 15 19	9 2 14 9 14 16	3 1 4 1		1	12 3 17 9 14 19	1 1 4 1 8	1 1 7	1 23 1 83 1 00 1 4 1 9	12 3 17 10 14 19	1		3 1 4 1 1	5 1.3 3 3 4.7 5	8 2 12 9 13 16	5.1 2 5 1 1.2 8 5 5.5 6 6 5.6 8 4 4.6 2 5
35	2 3 4 5 6 7 8 9 10 11	335 141 237 237 128 128 128	19 10 13 16 14 16 14 12 7	14 5 1 5 3 6 9 3 4	1		3 1 5 3 1 5 1 1 5 1 2 1 7 1 2 3 7 1 2 3 7 1 2 3 1 7 1 2 3 7 1 2 1 7 1 2 1 7 1 2 1 7 1 2 1 7 1 2 1 7 1 2 1 2	5 4 1 4 4 1 3		33 154 272 122 122 122 121	3 1 5 3 1 3 5 3 1 2 3 5 3 1 2 1 2 3 7 2 3 7 2 1 2 1 2 3 5 3 1 7 2 5 1 5 3 1 7 2 5 1 1 7 2 5 1 1 7 2 5 1 1 7 2 5 1 1 7 2 5 1 1 7 2 5 1 1 7 2 5 1 1 7 2 5 1 1 7 2 5 1 1 7 2 5 1 1 2 2 5 1 1 2 2 5 1 2 2 5 1 2 1 2	1		14 5 15 36 7 3 4	5 4.5 0 4 6.0 0 4 8.2 0 3 9.0 0 4 3.8 3 4 9.1 4 4 3.0 0 5 5.0 0	11 10 12 12 13 14 10 14 12 7	7450 68530 55576 60642 56966 56706 5670 5670 5670 500 500 500 500 500 500 500 500 500 5
	12 13 14 15 16 17 18 19 20 21	9 6 11 22 23 23 18 19	836 9915 2018 1617 16	1 1 3 5 3 4 7 1 3	2		96 66 11 18 19 21 21 21 18 18	1 3 4 1 3 1 1	2 1 1	9461 1032 238 19	9461 1932 222 19 19	1 2 3	1	8 . 25 33 7 1 3	4 6.0 C 6 2.3 3 4 3.3 3 4 5.5 7 5 1.6 6	7 36 9 127 176 14 16 15	57757 50450 48150 67768 67768 6314 63450 63450
	8 8 8 8 8 8 7 8 8 9 0 1 8 9 0 1	16 194 30 37 24 21 16 13 11	13 16 28 31 17 17 15 10 11	7254504 2	1 1 1 1 1 1 1 1 1 1 1 1 1 1 1 1 1 1 1 1	1	16 17 30 37 84 21 16 13 1	1 2 4 4 6 4 2	1	16830631 330631 2221 111	16 18 30 30 23 23 15 12 12	1		รา ณ 5 5 5 5 6 4 5 7 5 6 4 7	4 2.3 3 3 5.4 0 5 8.3 3 4 7.0 0 3 7.5 0 4 0.5 0 4 5.0 0	13 158 22 26 17 16 19 11	7 2 5 5 5 2 8 6 5 7 4 5 6 7 2 0 0 5 4 8 5 5 2 9 7 5 5 9 7
·	32 334 35 36 37 38 39 40 41	85 10 18 12 15 10 7 5 11	6 5 10 14 12 11 10 7 4 11	2 4 4 1			8 50 18 12 14 10 7 5 11	1 2 1 1 1 1 1 1 1	1	8508850751 1110751	8 5 10 18 12 14 10 5 11			.2 4 4 1	37.50 35.00	6 5 14 12 7 10 7 4 11	5250 6140 6508 5441 5740 484 40 40 40 570 40 50 580 580 580
	4 2 4 3 4 4 4 5 4 6	14 15 13 8 1	14 15 10 8	. 3		1	14 15 13 8	4	8	14 15 128 8	14 15 12 8	1		1		14 15 10 8	6,243 6,526 6,970 5,463
	47 48 49 50 51	1 3 3 5	3 3 3 4	1			3 2 3 5	1		3 3 5	3 3 3 5		-	1		3 3 3 4	4,666 8,931 10,000 9,000
	52 53 54 55 56 57 58 59 61	11 13 24 23 18 11 9 5 8 7	9 13 22 16 13 10 8 5 6	2 1 7 4 1 1	1 1 2		10 12 23 22 16 10 9 4 7 7	1		11333 233 1719 567	11 13 23 16 10 9 5 6 7			8 1 7 4 1 1	59.85 66.75	8 13 22 16 13 9 7 4 8 6	10.187 7.338 6.427 9.056 11.436 10.666 11.785 14.500 9.687 7.250
	62 63 64 65 66 67 68 69 70	15 18 4 14 16 9 5 3	14 18 13 17 9 5 3	1	1		15 18 14 14 18 9 5 3	3 1 1 2 1	1	15 18 14 17 53	15 18 14 14 17 9 5 3			1 1 1		14 17 4 12 17 9 5 3	6,250 6,064 5,925 6,237 6,337 6,111 5,020 4,900
	701 71 73 74 75 76 778 79 80	10 6 16 7 12 9 13 7 4 1	7 6 15 7 10 5 12 6 4	2 4 1 1	3		9 6 14 6 12 8 13 7 4	1. 4 1 2	1 1 1	7 15 12 9 13 7 4	7 15 7 12 9 13 7 4	1 2		3 1 2 4 1 1	4 5.00 5 3.50	7 6 14 7 9 4 12 6 4	6,78 6,566 5,88 5,32 4,15 6,05 4,05 5,35 6,05 5,36 6,05 5,40 5,40

¹For renter - occupied dwelling units and vacant nonseasonal not dilapidated units,for rent. ¹For owner - occupied dwelling units and vacant nonseasonal not dilapidated units,for sale only.

Table 3.-CHARACTERISTICS OF HOUSING FOR CENSUS TRACTS, BY BLOCKS: 1950-Con.

		Al	l dwelling an	units by o d tenure	ccupancy		by co	velling un ndition a ing facili	nd	Oco	upied dwe	ling un	lts		t monthly ent ¹	Value ¹ of o unit s	ne-dwelling- tructures
Census tract	Block	Total	Owner occupied	Renter occupied	Vacant non- seasonal not dilap., for rent or sale	Other vacant and non- resident	Number reporting	No private bath or dilap.	No running water or dilap.	Total	Persons room Number reporting		Occupied by non- white	Number reporting	Average monthly rent (dollars)	Number reporting	Average value (dollars)
35	81 82 83 85 85 86 86 86 922 923	3 6 8 10 9 6 3 1 3 5 8	36495 5335 1358	418		3	3 5 7 10 8 6 3 13 5 8	1 3	1	3 6 8 10 7 6 3 13 5 8	3 6 7 10 7 6 3 13 5 8			4 1 2 1	5 6.2 5	3 5 2 7 4 5 3 1 5 8	9.266 11.760 5.571 6.450 8.100 31.666 24.000 28.600 38.125
	94 95 96 97 98	7 17 5 10 1	7 16 5 9	1		1	17 17 5 9			7 17 5 9	7 17 5 9					7 16 5 9	40714 18437 20500 24555
	99 100 101 102 103	12 8 9 8 10	12 8 9 8 9			1	12 8 9 8 9			12 8 9 8 9	12 8 9 8 9					12 8 9 8 9	19541 22125 40555 20125 23111
	104 105 106 107 108 109 110 111	7 6 9 9 10 3 15	7 6 8 9 7 8 3 1 4	22 23		1	7 6 9 9 10 3 14		-	7 8 9 10 3 14	7 6 8 9 9 10 3 14			1		7 6 9 7 6 3 14	35,428 34,666 37,000 37,857 45,000 19,333 19,542
36	1 2 3 4 5 5 7 8 9 10	894 835 4477 854 854 854 85	2824 274 4267 1270 1273 33	1 2 1 2 1 5 1 3 4	1	1	94 35 55 45 80 80 80 80 80 80 80 80 80 80 80 80 80	3		9455378435 835488833	8455 35537 447 8235 35			1818115134	38.40 65.66 58.75	280 52 425 16 425 16 429 31	9360 8413 8452 8458 8458 8412 8412 8968 8968 8968 8968 8968 8968 8968
	11 12 13 14 15 17 18 19 20 81	30 317 359 20 41 45 17 15	2895 357 357 39 13 13 17 13	2 2 2 2 2 2 1 1 4 2		1	30 317 35 29 20 39 44 17 14			301 337 339 200 405 15	30 317 35 20 40 45 17 15			22 23 14 23	5 8.7 5	28 28 35 34 27 17 39 38 17 12	7.714 7.822 7.9226 7.9276 7.912 8.263 9.039 6.458
	2346789012 22222239012	34 18 38 18 27 22 30 21 23 40	337 137 137 239 29 21 36	1 1 2 1 2 3	1		32 18 38 18 22 30 21 23 40	1	1	34 18 318 127 230 230 239 239	33 18 38 18 27 22 30 21 23 39			1 1 1 2 1 2 1 2 1 4	63.75	31 16 35 14 27 21 28 19 19 34	6732 7.031 9.714 7.107 6.296 9.376 7.000 13.447 8.476
	34 35 36 37 38 39 40 41	35 46 20 35 61 51 24	33 40 19 35 59 50 11	1 4 2 1 1 3	12	1	35 46 18 33 60 51 21	1	1	34 44 19 35 61 51 24	34 44 19 35 61 50 21	1		1 4 2 1 1 2	5 5.0 0 3 8.8 3	34 38 19 34 55 50 7	7.635 8.139 9.673 8.544 9.078 13.200 7.285
37	1 2 3 4 5	27 25 24 26 2	27 24 23 26	1			27 24 24 26			27 25 24 26	27 25 24 26			1		27 23 23 25	6.940 9.130 10.991 10.000
	8 12 13 14 15	2 1 5 2 7 2 6	5 27 27 25	1			4 2 8 2 7 2 6			5 28 27 26	5 28 27 26			1		5 26 27 25	11.600 10.230 9.407 10.052
	16 17 18 19 20 21 24	31 27 25 27 9 2	27 26 26 24 26 8	4 1 1 1 1			31 26 25 27 9			31 27 26 25 27 9	31 27 26 25 26 9	1		4 1 1 1 1	6625	26 25 26 23 26 8	9,546 11,492 9,442 9,530 10,442 13,125

¹For renter – occupied dwelling units and vacant nonseasonal not dilapidated units, for rent. ²For owner – occupied dwelling units and vacant nonseasonal not dilapidated units, for sale only.

purset "

Table 3.-CHARACTERISTICS OF HOUSING FOR CENSUS TRACTS, BY BLOCKS: 1950-Con.

		A1	l dwelling an	units by oc d tenure	cupancy	· .	by co	velling un ndition a ing facili	nd l	Occ	upied dwel	lling un	ita	Contra	et monthly rent ¹	Value ² of o unit s	ne-dwelling ructures
ensus ract	Block	Total	Owner occupied	Renter occupied	Vacant non- seasonal not dilap., for rent	Other vacant and non- resident	Number	No private bath or dilap.	No running water or dilap.	Total	Persons room Number reporting		Occupied by non- white	Number reporting	Average monthly rent (dollars)	Number reporting	Average value (dollars)
37	25	3	3		or sale		а	1	1	3	3	more			- 	2	<u></u>
	257 28 29 30 31 31 31 31 35 35	3 9 27 27 29 23 18 31 27	8 27 27 27 27 27 30 27	2 1 1		1 1	9 27 29 23 17 31 27			8 26 27 29 28 18 31 27	8 26 27 29 23 18 31 27	1		2 1 1		8 25 27 25 23 17 30 27	1 1 8 1 8 9 0 9 5 9 9 0 4 9 3 4 8 3 5 8 2 6 8 2 7
	36 37 39	29 6 1	ມອ 6				, 39 , 39	8		89 6	29 6					29 4	11.34 12.25
	40 42 43 44 45 45 46 47	1 2 16 9 11 13 2.5	16 8 10 12 25	1		1	16 9 10 13 25	1	1	16 9 11 12 25	16 9 11 12 25			1		16 8 10 12 25	8,1 1 7,6 8 9,8 5 8,7 9 9,2 0
	49 50 51 53 54	22 7 4 6 1 2	16 4 4 6	6 3		1	22 7 4 6	2 3 1 2	3	2 2 6 4 6	22 6 4 6	1		5 2	6 2.0 0	12 4 3 6	741 612 700 550
	61 62 63 64 66	2 17 17 4 1	15 16 3	1		1	16 17 4	1	1	16 17 3	16 17 3		-	1		13 13 3	8.06 7.35 7.33
	67 71 72 73 75	3 3 5 4 2	3 2 5 3	1		1	3 3 5 4	2 4 4	1 3 3	3 3 5 3	3 3 5 3	1		,		3 2 5 3	5.0 0 5.1 0 2.3 3
	76 77 78 79 80	15 20 19 17 11	15 17 18 17 11	3			15 20 18 17 11	2	8	15 20 19 17 11	15 20 19 17 11	1		3	55.66	15 16 17 17 11	8.60 8.00 8.35 8.08 7.50
	81 82 83 84	2 2 2 2 5 C	65	8			ย 5	7	21	85	8 5			3		5 5	3
	86 87 88 89 90 91	8 5 9 9 11 7 1	9 7 9 6	1 1	1	1	9 9 11 7	3 7 4 5	2 1 2	9 8 10 7	9 8 10 7	1	Ļ	1		8 7 10 6	5,1 2 4,4 5 4,6 0 3,8 3
•	92 93 95 95 96 97 98 100 101	1 4 15 17 15 35 67 41 42	14 14 33 46 26	1 3 1 2 6 1 1	14		4 15 17 15 5 6 6 6 6 4 0 4 2	1	1	4 14 17 15 352 26 40 36	16 15 35	1		1 3 1 2 20 1	59.66 76.10	4 12 14 13 32 43 24 40 40	627 7.15 7.75 7.75 13.7 15.0 13.4 13.4
	103 105 106 107 108 109 110 111 112	32 40 33 34 16 18 18 8 26 17	34 15 18 15 5	3 1 1 3 4			31 40 33 16 18 18 5 26 16		1	31 40 33 44 18 18 18 5 26 17	16 18 18 5 26			3 1 1 3 3	4 8.3 3 4 4.3 3 5 0.6 6	32 33 14 18 14 5	849 920 910 819 118 75 72 940 800 850
	115 116 117 118 119 130 121 132	31 30 20 29 12 31 32	30 29 20 28 12 30 31	1		1.	31 30 28 120 32 326	1	2	31 30 29 120 32 30 32 32 32 32	30 20 29 12 30 32		2	1 1 1		29 28 20 24 12 29 30 23	8.6 10,1 10,2 10,4 10,4 10,4 10,4 10,4 10,0 12,2 15,3
38	1 2 3 4 5 6 7	30 28 38 43	29 30 25 33 36	2 4 5	1		35 32 28 28 28 37 41 25	1		36 30 30 27 37 41 85	30 30 27 37 41			9 1 1 3 6	4 8.3 3 5 1.3 3 4 6.8 3	28 28 26 33	9.4 10.5 8.0 8.4 7.4 7.4 7.3

¹For renter - occupied dwelling units and vacant nonseasonal not dilapidated units for rent. ²For owner - occupied dwelling units and vacant nonseasonal not dilapidated units, for sale only.

Table 3.-CHARACTERISTICS OF HOUSING FOR CENSUS TRACTS, BY BLOCKS: 1950-Con.

		Al	l dwelling an	units by oc d tenure	cupancy	•	by co	velling u ndition a ing facili	nd	Oed	upled dwe	lling uni	its .		et monthly rent ¹		ne-dwelling ructures
ensus	Block				Vacant	Other		No	No		Persons			•	iverage		
tract		Total	Owner occupied	Renter occupied	seasonal not dilap., for rent or sale	vacant and non- resident	Number reporting	private bath or dilap.	running water or dilap.	Total	Number reporting	1.51 or more	Occupied by non- white	Number reporting	(dollars)	Number reporting	Average value (dollare)
38	9 10 11 12 13 14 15 16	28 35 40 36 18 7 31	26 323 40 38 38 38 72 2	2 2	1		27 30 11 40 36 18 7 3			28 34 13 40 36 18 7 3	28 34 12 40 36 18 7 3			ຊ. ຊ. 1		26 31 10 32 16 8 2	10,29 8,10 12,59 11,53 11,16 10,45 12,41
	17 18	25	81 84	1			21 24			21 25	21 24			1		21 20	10.68 10.25
	190 212 234 25 26 28	20 24 26 29 30 38 40 20 20 20	2034 224 235 229 365 355 28 18	1 2 1 6 1 2 5 2 2			203 255 255 250 300 300 20 20 20			20 24 26 29 30 30 30 40 25 20	203 235 24 27 30 38 40 20 20	1		1 1 5 8 5 8	50,40 54.00	20 22 24 23 28 35 32 32 32 32 32 32 32 32 32 32 32 32 32	11.50 18.04 7.53 8.99 8.48 8.96 8.75 8.88
	290 312 333 34 356 356 357 4	254 24 18 18 18 16 21 17 14	22 17 16 16 17 16 21 17 14	3 7 2 2 1			25 24 18 18 18 16 21 17 14		- F 	25 24 18 18 18 18 16 21 17 14	25 24 18 18 18 18 16 21 16 14	. 1		3 7 2 2 2 1	55.00 61.14	20 15 15 16 17 16 20 15 14	9.10 8.43 10.60 9.87 10.05 11.405 11.75 11.06 11.35
	445 456 47 490 551 553	1 27 25 24 20 14 17 30 26 25	26 25 28 181 111 254 23	1 12 3 6 4 22 2	1		27 25 24 20 14 17 30 26 25	1 2	1,	275 233 204 179 25 25	27 23 204 204 17 206 26 26			2 2 2 3 6 5 2 1	75.00 70.83 65.00	25 25 21 18 9 11 21 23 23	10.18 11.49 12.61 10.88 11.40 9.92 10.13 9.83
	54	30	84	6			30			30	30			6	6 3.8 3	23	971
39	1 2	4	43	1 2			4			4	4			1.2		4	10,12
	1 2 3 4 7 8 9 10 11 12	14 1 8 7 3 4 8 14	12 5 3 4 12	32		2 2	14 8 7 3 4 8 12	4 6	13	14 8 7 3 4 6 12	14 8 7 3 4 6 12	2		3	3 4,3 3	11 5 3 4 12	8.72 4.10 3.60 10.83 9.85 9.36 10.33
	13 14 15 16 18 190 21 22 23	12 10 6 4 11 18 19 14 8 6	10 10 5 39 11 17 13 7 5	1 2 7 2 1 1 1		1	9 10 6 3 11 18 19 14 8 6	3 12 4 3 1	1 1 4	10 10 6 11 18 19 14 8 6	10 10 6 11 18 19 14 8 6	1		2 5 1 1 1	3 3.0 0	10 10 4 9 10 16 13 6 4	7.86 4.92 5.37 7.52 4.26 5.75 6.0 5.23 7.45
	267 229 301 333 34 35	4 15 16 18 12 13 23 28 14	1 15 16 16 11 12 20 23 14	3 2 2 4		1111	4 156 182 122 8 14	1	1	4 15 16 18 11 12 22 27 14	4 15 16 18 11 12 22 27 14			3 2 2 4	5 5.0 0	1 4 15 16 11 12 20 19 14	$\begin{array}{c} 1 \ 0.37 \\ 1 \ 0.12 \\ 1 \ 0.60 \\ 9.05 \\ 1 \ 0.80 \\ 1 \ 0.89 \\ 1 \ 0.87 \\ 9.97 \\ 6.59 \end{array}$
	367 399 401 443 445	4 17 18 14 14 16 12 12 12 9 29	4 15 17 13 6 14 12 10 7 29	2 1 1 8 2 2 2			4 17 18 12 16 12 12 29	1	1	4 17 18 14 14 16 12 12 9 29	4 17 18 14 16 12 12 8 8 8	. 1		2 1 1 7 2 2	6 5.0 0	4 15 17 13 13 12 10 7 29	10.37 7.21 8.04 10.23 7.43 6.45 7.40 6.78 10.65
	46 47 48	27 33 35	25 32 33	2 1 2	1		87 33 35			27 33 35	27 33 35			8		21 32 32	9.32 7.27 7.46

*For owner - occupied dweining units and vacant non-seasonal not dilapidated units, for sale only.

Table 3. - CHARACTERISTICS OF HOUSING FOR CENSUS TRACTS, BY BLOCKS: 1950-Con.

		A	ll dwelling an	units by ou id tenure	cupancy		by co	velling u ndition <i>e</i> ing facili	ind	Oc	cupied dwe	lling un	its	Contra	et monthly rent ¹	Value [*] of c unit s	ne-dwelling tructures
čensus tract	Block	Total	Owner conupled	Renter occupied	Vacant non- seasonal not dilap., for rent or sale	Other vacant and non- resident	Number reporting	No	No running water or dilap.	Total	Persons roor Number reporting	1.51 or more	Occupied by non- white	Number reporting	Average monthly <i>rent</i> (dollars)	Number reporting	Average value (dollars)
39	4 9 5 0 5 1 5 2 5 3 5 4 5 5 5 6 5 7 5 8	4 28 19 17 17 25 24 18 19 22	4 27 18 14 16 23 24 18 18 21	11372			4 28 19 17 25 25 28 19 21			4 8 197 175 4 198 198	4 27 19 17 17 25 24 18 19 22	1 1 2	1	1 1 2 1 2 1 2 1		4 26 18 14 23 23 18 18 23 18 23	7,50(7,34; 9,681 7,96 8,24 7,39 8,34 8,34 8,34 8,38 7,881 6,83
	59 62 63 64 65 66 67 68 69	20 17 20 15 30 32 5 8 5 8	19 17 19 15 30 32 35 8 4 8	1	1		197 20 1592 35 3 4 8			207 120 15 30 35 8 4 8	20 16 20 15 30 32 8 4 8			1		18 15 19 15 30 35 8 4 8	7,30 7,52 9,89 8,83 10,86 12,93 10,05 11,12 10,05 11,125 9,25
	70 71	8	83	1			8 4			8 4	8 4	1				8 3	7.87 6.33
40	1 2 3 4 5 6 7 8 9 10	259 202 127 209 33 3	16 22 19 17 7 4 16 24 24 24	7 7 4 3 5 3 3 5 9 8	1	1	25930269833 1269833	9 10 9 6 4 2 4 9 13 2	443641235	2393 227 127 1233 3	23 29 202 12 129 29 29 33	1 1 1 1	3	4 5 4 3 5 1 3 5 8	5125 4260 4275 5300 4860 2866 3540 3625	16 18 15 13 3 16 23 24	7.18 5.88 6.10 5.14 6.26 4.66 4.66 3.76 4.85
	112 13 14 15 16 17 80	36 12 10 18 22 19 20 16 17 9	30 10 16 21 18 18 18 14 10 8	52 8112271		1	34 19 10 18 29 20 16 19 20 16 79	18 1 3 1 2 4 1 2	4 1 3 1 3 1 1	35 12 10 12 29 20 16 17 9	35 12 10 18 29 10 17 9	4		5 2 1 1 1 2 7 1	3 0 .6 0 4 4 .0 0	30 9 14 18 17 17 12 10 .6	3,75 5,58 6,25 7,43 5,38 5,38 5,38 5,38 5,08
	1234589 2234589 233 233 333	72215111221	7	1			5	1	1	7	7	1		1		6 4	3,50 2,50
	34 35 36 45 45 45 47 48 49 50	2 2 6 7 10 7 37 16 20 28	5 6 7 4 15 2 9 8 6	1 1 3 3 3 1	1H 15	1	6 7 10 19 3 20 28	2 4 2 5		6 7 10 7 18 3 19 87	6 70 10 18 19 25	1		1 1 3 3 2 1	56.66 38,33	5 6 1 33 17 19 25	7.24 3.83 4.35 6.81 7.72 9.33 8.52
	51 52 53 54 56 57 58 59 60 61	23 12 6 7 6 3 8 17 15 10	20 12 5 15 14 10	1 1 2 1 2 1 2 3	1	2	23 122 75 36 175 10	3 1 5 1 1	2 2 1 5 1 1	212 12 7 5 3 6 7 5 3 6 7 14 10	21 22 12 5 5 5 5 5 5 5 5 5 14 10	1. 1 3		1 1 2 1 2		20 12 5 6 3 25 15 15 14 9	6,93 6,93 4,76 6,08 2,23 7,40 7,02 8,05 7,43
	63 64 65 66 67	23 3 1 1	3 3				3 3			33	33				ir.	33	6.66 4.83
	67 68 69 70 71 72	1 1 6 8 4 1	6 6 4	2			6 8 3	1 1		6 8 4	6 8 4			8		6 6 4	605 600 475
	73 74	15	15 21	1			15 22	, 1		15 22	15 22					15 31	7.00 6.99

For renter - occupied dwelling units and vacant nonseasonal not dilapidated units for rent. For owner - occupied dwelling units and vacant nonseasonal not dilapidated units for sale only.

Table 3.-CHARACTERISTICS OF HOUSING FOR CENSUS TRACTS, BY BLOCKS: 1950-Con.

		A	ll dwelling an	units by or id tenure	cupancy		by co	velling u ndition a ing facili	nd	Oc	cupied dwe	lling un	its		et monthly rent ⁱ		ne-dwelling tructures
ensus tract	Block				Vacant non-	Other		No	No		Persona				Average		
		Total	Owner occupied	Renter occupied	seasonal not dilap., for rent or sale	vacant and non- resident	Number reporting	private bath or dilap.	running water or dilap.	Total	Number reporting	1.51 or more	Occupied by non- white	Number reporting	nverage monthly rent (dollars)	Number reporting	Average value (dollars)
40	75 778 778 801 82 83 83	276 285 281 184 140 8 7	22222 2222 2222 222 225 25 5 5 6 7	1 3 2 1 2	1.	2	2251 2251 2251 140 140 87	111318851	1 1712	276 224 211 147 47 87	276 226 21 18 147 8 7	1		1. 3 1 2	51.66	27 263 230 14 63 5 7	7.08 6.84 7.265 5.46 5.365 5.365 3.852 2.52 5.14
	85 86 87 88	10 10 23 23	10 8 23 20	2		3	10 10 23 23	1	1	10 10 23 20	10 10 23 20			5	· · ·	10 7 83 19	8.15 8.25 8.90 8.85
41	3 4 5 6 7 8 9 11 12 1	167 23 5 13 9 6 20 13 5	2 5 5 1 8 8 6 1 8 1 3 4	165 18 1 1 2	1		167 22 13 9 6 20 13 5	6		167 23 12 9 9 80 13 4	164 22 5 12 9 9 6 20 13 4	1		161 18 1 1 1 2	6610 8877	2 5 12 7 8 6 16 13 5	1332 1412 1378 1443 1683 1683 1371 1305 1140
	145 1167 1180 223 24	10 2 1 3 1 1 1 2 6 19	10 3 5 6 16	4	2	1	10 3 9 6 17	6	1	10 3 9 6 18	10 3 9 17			5	4 6.0 0	10 3 3 6 13	12.55 10.00 3.53 11.16 13.46
	25 2689 331 332 355 355 357	9 454 1334 134 294 289 283	9 1548352823 1232823	1 2 1 1 2			9 4540342942 12322 1222	2		9 1540342943 1732943	9 14 15 130 134 28 194 28 194 28	1		1 2 1 3		- 9 1344 147 1332 182 182 182 182 182 182 182 182 182 18	13.77 12.58 4.15 8.93 10.25 10.25 12.00 11.42 9.61 9.05 6.79
	39 40 41	7 11 2	7 9	2			7 11	6	3 1	7 11	7 11	1		8		777	3 /0 (4 /6 2
	4345678	2 8 4 13 8 1	7 2 6 7	1 2 4 1	1	3	8 4 10 8	4	8	8 4 10 8	8 4 10 8	2		1 2 4 1	4 2.5 0	7 1 5 4	4 .7 4 4 .7 5 6 .3 5
	49 50 531 534 556 556 558 559	5 19 14 5 14 15 18 18 19 20	4 15 12 5 3 7 13 14 18 14	1 4 1 2 4 1 6	1	1	5 19 10 5 14 7 15 18 19 20	2 1 4 5 1	1	5 19 13 14 75 18 19 20	5 19 12 5 14 7 15 18 19 20	2 2 1		1.73 2.415	47.66 31.50 41.00) 11 12 5 12 7 13 13 18 18 18	4,56 5,28 6,41 5,80 8,10 7,92 7,81 5,55 4,87
	60 612 63 65 65 67 69 69	13 15 19 6 4 7 5 14 29 11	12 11 17 3 3 4 11 21 4	1423 141 287	•	1	135 158 47 529 129 1	3 4 1 2 2 2	1	135 196 47 539 129 129	13 15 19 6 47 5 13 29 11	1		1323 14128 7	2 6.66 4 6.66 2 7.00 5 0.1 2 2 8.7 1	11 10 16 3 2 4 9 15 4	548 548 548 533 733 733 742 641 745 6470
	70 71 73 73 74	16 7 24 17 1	9 4 19 16	6 3 5 1		1	15 7 23 17	4		15 7 24 17	15 7 24 17	1		6 3 5 1	3 4.1 6 3 4.3 3 5 3.0 0	7 4 17 16	6.1 4 4.9 9 6.1 4 5.3 0
	75 76 77 78 79	8 10 7 12 8	6 8 12 8	1 2 1	1		10 7 12 7	พอลาม	1	10 12 12 8	7 10 7 12 8	1		2 2 1		5 6 5 10 8	4.91 4.81 5.21 5.91 4.31
	80 renter - oc	4	3	1			1			4	4			1		2	

^aFor owner – occupied dwelling units and vacant nonseasonal not dilapidated units, for sale only,

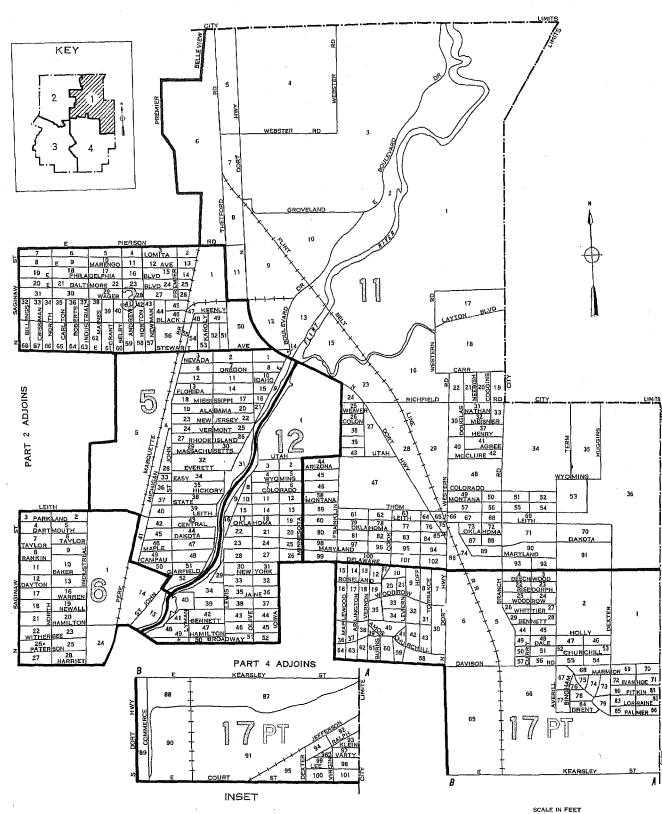
Table 3.-CHARACTERISTICS OF HOUSING FOR CENSUS TRACTS, BY BLOCKS: 1950-Con.

		A	l dwelling	units by oc d tenure	cupancy		All dy by co plumb	velling u ndition a ing facili	nits Ind Ities	Oce	cupied dwe	ling un	ita	Contra	et monthly rent ¹	Value ² of c unit s	me-dwelling- tructures
Census tract	Block				Vacant non- seasonal	Other vacant		No	No		Persons roor				Average		Average
		Total	Owner occupied	Renter occupied	not dilap.,	and non- resident	Number reporting	private bath or dilap,	water or dilap.	Total	Number reporting	1.51 or more	Occupied by non- white	Number reporting	monthly rent (dollars)	Number reporting	valuo (dollars)
,																	
41	81 83 84 85 86	29 6 8 2	8 5 8	1			9 5 7	1 2 1	1	9 6 8	9 6 8	1		1		7 4 8	5,871 4,675 4,525
	87 88 89 90 91	94 74 2	8 4 5 4	1			9 4 7 4	1 1 3	1	9 4 7 4	9 4 7 4	. 1		1	e e	8 3 5 3	5,387 3,266 3,800 5,333
	96 97 98 99	5 5 5 2	4 4 5	1	. 1		5 5 5	1 1	1	5 4 5	5 4 5	1		1		2 3 5	4,166 5,400
	100 101 102 103 104 105	11 28 10 15 22	9 12 25 9 10 13	2 9 3 1 5 9			11 28 10 15 22	5 2 2		11 21 28 10 15 22	11 26 10 15 22	. 1		2 9 3 1 5 9	4 8.3 3 5 0.0 0 4 3.0 0 4 7.2 2	8 22 6 8 10	6.162 8,812 7,295 6.833 5.500 6.000
	106 107 108 109 110 111 112	21 25 5 6 9 7 5	18 18 4 5 7 6 3	3 7 1 2 1 2 1			21 25 5 6 9 7	2 3 4 1		21 25 5 9 7	21 25 5 6 97	1		3 7 1 1 2 1	4 4.66 5 7.8 5	17 15 4 2 6	6.335 6.440 5.575 4.350 4.916 5.000
	113 113 114 115	5 7 8 2	564	2 1 4			5 7 7	1	1	5 7 8	5 7 8	2		2 4	34.75	3 5 3	5,000 6,000 5,833
	117 118	5 1	3	8			5	3		5	5			2		3	2,533

¹For ronter - occupied dwelling units and vacant nonseasonal not dilapidated units, for rent. ³For owner - occupied dwelling units and vacant nonseasonal not dilapidated units, for sale only. PO 199

FLINT, MICHIGAN, BY CENSUS TRACTS AND BLOCKS: 1950

PART 1 OF 4 PARTS




「「

0 1000 2000

BLOCK NUMBERS

TRACT NUMBERS

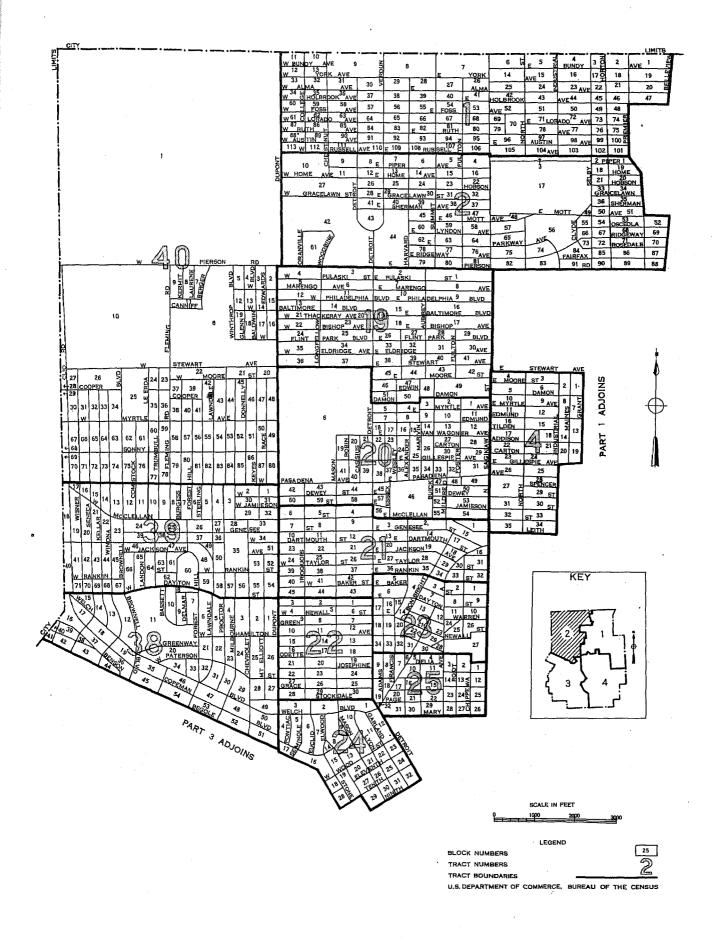


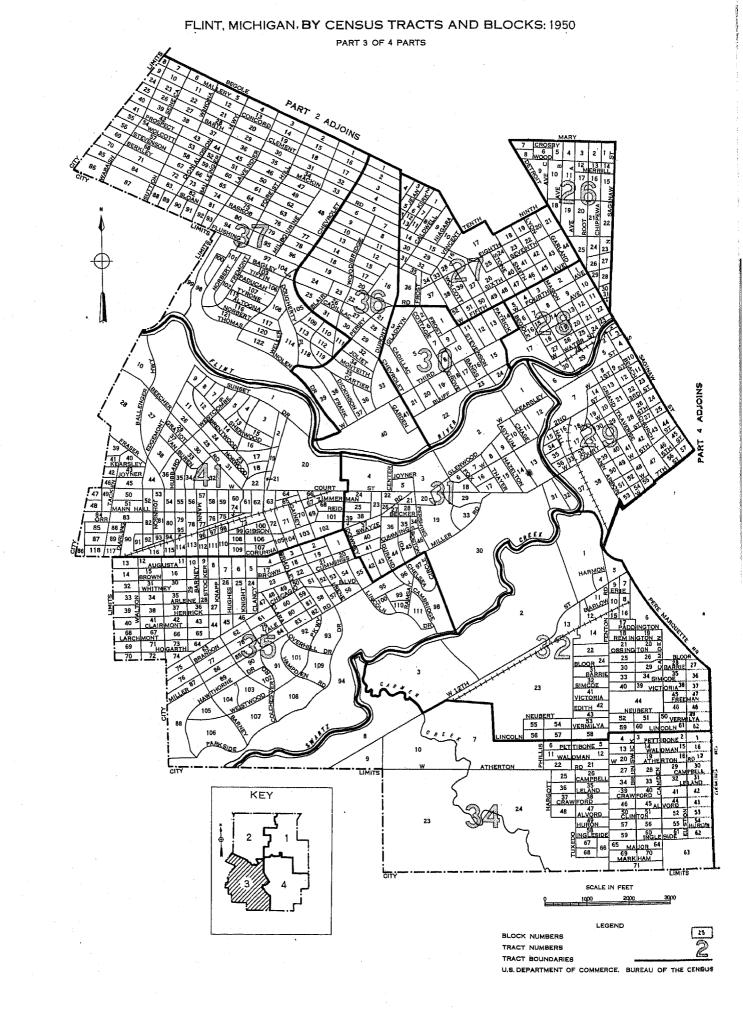
LEGENU Z5

U.S. DEPARTMENT OF COMMERCE. BUREAU OF THE CENSUS

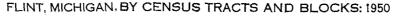
FLINT, MICHIGAN, BY CENSUS TRACTS AND BLOCKS: 1950

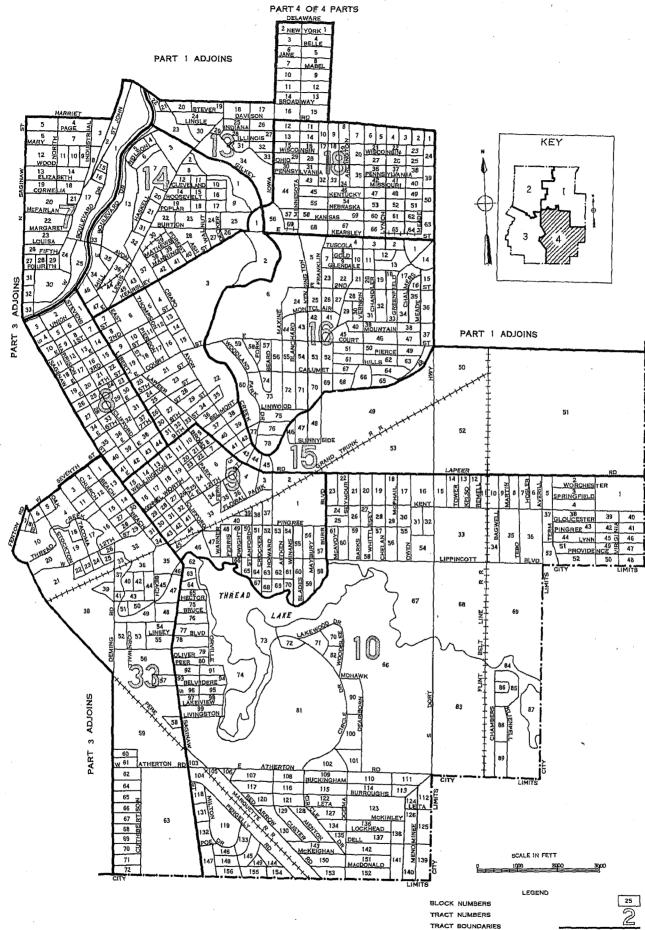
PART 2 OF 4 PARTS





Del koniek





U.S. DEPARTMENT OF COMMERCE. BUREAU OF THE CENSUS