Table 3.—CHARACTERISTICS OF HOUSING FOR CENSUS TRACTS, BY BLOCKS: 1950—Con.

			l dwelling u				All dv by co	relling ur ndition a ing facili	its nd		upied dwel			Contrac	et monthly	Value of or	re-dwelling
Census tract	Block	Total	Owner	Renter occupied	Vacant non- seasonal not dilap., for rent or sale	Other vacant and non- resident	Number reporting	No private bath or dilap,	No running water or dilap.	Total	Persons room Number reporting	1	Occupied by non- white	Number reporting	Average monthly rent (dollars)	Number reporting	Average value (dollars)
L 9 2	79 81123 834 86 889	3918 6689 23125 1251	15425554	27 539 17 226 109 136	1 1 1	1 1 2 1	124 347 127 227 325 125 41	1 95 35 55 53	1 3 4 3	2865396115 5512311240	28 5439 5519 2315 40	1	1	27 5597 2600 2600 2600 36	3 4.4 2 3 0.0 1 3 4.0 6 3 0.0 5 3 9.3 5 3 2.4 6 7 0.8 0 6 9.8 0 3 4.3 8	. 23	7.16
	91 92 93 94 95 96	78 34 10 63 49 8 35	28 6 6 25 16	47 25 4 37 30 5	2 3 1 2	1 3	78 34 10 61 48 6	3 1 3 1	1 3	75 31 10 62 46 5	75 31 10 61 45 35	1	1	45 27 4 37 29 5 27	37.22 69.85 40.00 36.27 36.51 55.80 36.48	14 2 12 9	5.8 2 6.2 0 4.5 4 5.8 7
193	1234567	267 560 782 620	20 28 31 31 37	5 39 82 6 7 22	1 2 2 1	1 1 2	25 64 54 38 5 62 18	2 2 3 1 6	2 2 3 1 5 1	25 67 53 37 59 20	23 66 51 37 57	2 1. 4	1	5 39 19 8 7 21	3 2.8 0 4 2.3 8 4 6.5 2 5 3.3 7 4 5.4 2 5 5.3 8 3 5.9 1	23 24 24 28	9.01 8.00 7.31 7.20 7.41
	8 9 10.	37 17	8	12 14 17	13	3	17	-		17	17	a		19	6 0.5 7 5 8.3 1 4 1.0 8	7	9.2
	11 12 13 14 15 17	32 11 27 27 32 18 17	7 7 16 21 15 11	25 10 6 17 7	3 1	1	32 11 27 27 32 18 17	3		3 2 9 2 6 7 2 2 2 3 8 1 3 4	32 9 26 27 31 18 13	1	1	24 3 9 6 17 6 11	4 6.0 0 3 9.8 3 4 8.7 6 4 1.3 3 5 8.9 0	7 14 20 13 10	10.5 6.6 7.0 8.6 9.0
	19 20 21	3 3 3 0	14 17	19 13	1		33	а	2	33 30	33 30			1 9 1 1	3 7.1 0 4 3.5 4	16	8.7 8.4
	23 23 25 26 27 28 29	27 53 42 30 54 21 33	13 25 17 26 21 20	14 29 11 12 17	5 7 1	1 1 1 4	1 30	1 4	3	27 52 36 29 43 21 32	36 29 43 20	1 1	L I	13 27 13 11 21	4 4.2.3 4 6.4.8 4 0.3.8 4 8.9.0 6 5.9.0	22 20 12 17 20 19	8.1 7.7 8.3 6.7 10.0 9.4 9.8
	30 31	30	20	117	s	1	19			31 18	17		1	11 6	4 2.7 2 6 0.8 3 5 0.4 3	6	8.0 10.3
	32 33 34 35	4 4 2 1 1 2 2	30 12 3	1 4 9 8			43 21 10	2	1	11	20			8	5 5.0 0 4 3.2 5	B 3	8 & 6 3
	36 37 38 39 40 41	29	26	6 3			33 28	1	1	29 34 29	3 4	.	2	5 3	61.8	28	8.7
	423 444 45 46 48 50 57	6 3 10 5 26 4 2	2 2 6 1 8 1	16	2	1	26	1		8 8 8 4	24		2	3 1 3 4 1 6	5 6.6 5 8.5 4 5.5 5 1.6	5 5	7 i
	6 0 6 1 6 3 6 5 6 6 6 7 6 8 7 0	4 4 2 2 2 4 4 6 2 7	3 4 6 4 11	1 1 6 1 9 2 7 2 0	2 2	3	22 24 4 6 2 2 4 6 7 2 8 8 8 8 8 8 8 8 8 8 8 8 8 8 8 8 8 8	1	1	223	22 23 36 36	3	2	1 15 1 20 3 1 1 5 2 2	5 51.0 4 1.0 5 3.0 6 9.4	3 4 6 5 5 8 4	9,6 6,9 7.
	7 1 7 2 7 3 7 4 7 7 5 7 7 7 9	. 5	11	1 2 2 2 2 1 4			2 4 4 4 1 1 2 2 3 3	5 0 7 4	2	2 3 2 4	5 2 2 3 5 7 3 1 5 1 1	5 1 9 5 9 7 7	1 1 1		4 7.0 2 9.0 4 2 7.8 4 3 3.2 5 3 2.3	0 10 0 8 3 1 9 11 7 18 0 3	7, 7, 7, 7, 4, 4, 4, 7, 7, 7, 7, 7, 7, 7, 7, 7, 7, 7, 7, 7,

Table 3.—CHARACTERISTICS OF HOUSING FOR CENSUS TRACTS, BY BLOCKS: 1950—Con.

		Al	l dwelling an	units by oc d tenure	cupancy		All dy	velling ur ndition a ing facili	nits nd		upied dwel	a lled s porter		Contrac	t monthly	Value ² of or	re-dwelling- ructures
Census tract	Block	Total	Owner occupied	Renter occupied	Vacant non- seasonal not dilap., for rent or sale	Other vacant and non- resident	Number reporting	No private bath or dilap.	No running water or dilap.	Total	Persons room Number reporting		Occupied by non- white	Number reporting	Average menthly rent (dollars)	Number reporting	Average value (dollars)
193	B01 812 833 845 856 87 889	420 117 867 24 221 291	21 48 87 31 14 13 10	19 143 9 46 12 11 9	1 1 8 1	1 1	429 11153 86 231 229 11	3 3 1 8	13	408 1167 204 118 118 118 118 118	39 18 34 776 24 19 28 11	21 25 3	1 1	19 14 26 53 13 10 10 18 10	3 4.1 0 3 3.2 1 4 1.1 6 5 4.7 9 2 9.0 0 3 3.0 0 5 5.1 6 3 3.8 0	1637 2519 113 1119	50936 51885 7660 7342 45790 5166 4166
	90 91 92	15 4 60	2 1 15	1 1 3 4 2	2	23	1 5 4 5 8	18	1	13 4 57	13 4 55	3		1 3 3 4 0	21.84 45.00 31.20	11	5.681
	93 94 95 96 97 98	1 40 38 18 17 15 37	1 4 5 3 8 10	28 33 12 9 5	9 4 1	2 1 1 2 13	39 38 18 17 15	12 3	1 2 1 10	29 37 17 12 13 23	29 36 16 12 13 20	1 2		36 33 12 13 5	4 3.5 5 31.4 2 3 3.0 0 4 0.4 6 4 0.0 0 4 6.5 8	3 1 1 5 4	8.666 9.900 7.000
	100 101 102 103 104 105 106 107 108	6443 528 583 333 437	15 10 75 15 8 73	2 27 8 40 30 14 1 12	3 3 2 2 2 2 1 1	22253	6 444 23 50 556 33 23 13	9 2 5 7 7 5 1 2 2	9 24 66 55 1	4 42 18 47 51 28 21 21	2 B 2 1 4	1 1 2 2 2 2 2 2 2 2 2 2 2 2 2 2 2 2 2 2		26 10 41 33 19 16 1 13	40.46 43.40 47.00 36.87 34.36 35.87 41.84 38.13	1	7.291 7.100 7.166 9.375 7.500
	110 111 112	3 13 15	1 2 3	10	1 2	2	1 3 1 5	2 1 5	1 5	1 12 12	12	1 :	L	10	3910 5118		12.666
	113 114 115	10	1	8		1	10	10	10	9	9			8	3612	1	
	116 117 118 119	1 7 22 23	20	3 2 1	3	ļ	2 2 2 0	1		22	52			6 2 1		20 18	9,760 9,027
1 4 1 1 2 4 4 1 4 1 4 1 4 1 4 1 4 1 4 1	120 121 122 123 124	15 42 23 11	13 27 21 10	11	1		14 36 20 11	1	1	1 1	21		2	11 14 8	38.75	21 9	7.869 9.084 6.528 7,788
	125	14	6				14		-	1 -2						4	6.375
194	1 2 3 4 5	6	5	10		2	. 6	1 4		1 1	14	3 4 5	1 3	1 13 3 10	38.56	7 2 1 2	5.571
	6 8	19 23	77 73	15	;	1	23	1	. 1	2	5 1 2 2 2 5 5 5 5 5 5 5 5 5 5 5 5 5 5 5	ខ		1 4	26.8	5 6 2	l
	11	9	.	. 3 . 6	5		9	,		1		9			5 58.0	l	
	1	2 3 4	1 1	2 2 2	7 0 1 3	- 1	2	2 1	2 2	2	8 1 2 4 5	в	1	2	7 3 5.8 4 0.0 3 4 9.6 2	6 2	
	21 22 2	:	' 4	()	3	:	•	4			4	9			6 70.0	0 4	
	25 27 28	3 2	3	3	5		1 1	7			5	5			3 4 3.3	3 3	
	3 (3 1 3 4 3 5	12	3	2 1	5 0 3	- 1	1	2 6	- 1	1	5 2 5	5 5	2	1	5 61.6 0 39.3 3 36.6	0	1
	37	1	3	1 1			1	2		1	2 1	2 8		1	7 442	8 8	1
2	5 : 5 :	D / 1	7	8	3		2	5	1	1	5	4	1		3 56.6	1	1
. ,	5 9	ő	5	- 1	2		3 not dilapi	4 dated ur	its.for re	nt.	2	2			5		1

Table 2 CHARACTERISTICS OF HOUSING FOR CENSUS TRACTS, BY BLOCKS: 1950-Con.

			dwelling u				All dy	velling ur ndition a ing facili	nits and		upied dwel		,	Contra	t monthly	Value ² of or	ie-dwelling- ructures
Census tract	Block	Total	Owner	Renter occupied	Vacant non- seasonal not dilap., for rent or sale	and non-	Number reporting	No private bath or dilap.	No running water or dilap.	Total	Persons room Number reporting	1.51 or more	Occupied by non- white	Number reporting	Average monthly rent (dollars)	Number reporting	Average value (dollars)
194	66678578456	4425713132	2 3 2 1	1 1 3	1	2 1 2 2	2 3 5 7	and the state of t		13 45 3	1 3 4 5			3 2	51.00	1	
	87 88 95 96 97 90 1005 106	1 4 1 1 2 3 1 6	1 1	1 4		1 1	2 5			2 5	2 5			1 3	5 3.3 3 2 9.6 6	1	
195	1456789013 467034	21259 18251 1721 17361	11 2 2 1 2 2 1	9 33 3 1.5 1 2 1.4	1 3 2 1	1 1 1 1 1	21 59 17 5 4 17	3 1 6 2 1 2	3 1 6 2 1 2	20 5 5 16 3 4 15	20 5 5 16 3 4 15	1 1 1 2 2 2		9 26 16 1 2 15	53.00	1 2 1	7.88
	25 27 28 29 32 35 36 37	1 3 29 1 4 2 12 4	13 3 12 3	1 5 1 1			3 29 4 12 4			3 2 B 4 1 2 4	4			3 15 1	4 2.8 0	8 3 9 3 11	178 203 201 216 198
	38 39 411 423 443 445 445 447 489 501	17 18 11 1 4 8 8 10 11 10 10 8	14 7 14 10 2 6 8 5 7 10 9 8 6	1 2 5 1 1 2 2 1 1	1 1 1 1	1	159 171 11 4 8 8 9 11 100			17 8 16 10 3 8 10 10 10 10 7	16 10 2 8 8 10 8 10			1 21 3 2 2 2 1 1 1 1 2 1	5 6.60	7 11 10 1 5 7 7 9 9 8 8	168 130 145 109 80 110 92 133 180 197 220
	553 4556 555 5579 66634	9 5 11 5 12 19 6 7	4 4 8 5 8 15 4 7 8 3	4 2 4 3 1 2 5 6	1 1 1 1 1 1 1 1 1 1 1 1 1 1 1 1 1 1 1 1	1	1 1 1 1 1 9 6 7	1	1	10	1 0 1 0 1 2 1 2 1 2 1 2 1 2 1 2 1 2 1 2		1	1 1 2	8 1 2 5 .0 0 8 8 8 7 5 6 5 .0 0	5 3 4 8 5 8 5 8 7 12 4 7	22.3 14.8 11.3 12.4 10.3 10.5 22.9 5.5 15.5 2.5 15.5
	65 668 69 70 71 72 73 74	6 7 3 4 1 1 9	3 3 7 8 6	1 1 4	1	,	11	5 7 3		111	5 5 5 5 5 5 5 5 5 5 5 5 5 5 5 5 5 5 5	5 5 6 1	1		7 2 2 1	2	136 126 188 193
	7 6 7 7 7 8 7 9 H 0 H 1	6 3 2 7 2	63		3	;		7			5	5 5 5			3 78.3	3 7	214

Table 3.-CHARACTERISTICS OF HOUSING FOR CENSUS TRACTS, BY BLOCKS: 1950-Con.

		Al	l dwelling ar	units by od	cupancy	-	by co	velling ur ndition a ing facili	nd l	Oce	upied dwe	lling un	its		et monthly rent ¹		ne-dwelling- ructures
Census tract	Block	Total	Owner occupied	Renter occupied	Vacant non- seasonal not dilap.,	and	Number reporting	No private bath or	No running water	Total	Persons	per n 1.51	Occupied by non-	Number reporting	Average monthly rent	Number	Average value
					for rent or sale	non- resident		dilap.	or dilap.		Number reporting	or more	white	reporting	(dollars)	reporting	(dollars)
195	834 88567 89999999	7 7 4 2 2 1 1 3	7 5 4	3	1		7 7 4			7774	7 7 4 2			2	58.33	7 4 4	13.571 15.375 19.875
	95 96 97 98 99 100 101 103 104 105	1 9653635833	7252634333	3 1 5		2 1	9653635833			7552635833	7552635833			2 1 5	107.60	7152634223	14571 23000 13666 16333 16625
	110 1112 113 114 116 117 118	2 1 4 3 1 4 22	4 3 3 18	2		1 2	4 3 4 20			4 3 20	4 3 3 18			s		4 3 3 15	16000 13000 16666 16066
196	1 2 3 4 5 0 10 11 12 13	7 22 5 4 8 2 10 21 20	11 32 4 9 20 20	2 9 1 1 4	2	1	7 22 5 4 8 10 21 20			6 20 4 3 8 10 21 20	6 20 4 3 8 10 21		1	29 12 4 1	4711 5875	27224 900	6.857 10.000 11.277 11.1.00 10.350
	14 167 189 201 223 24	9 8 3 4 19 10 4 5 3	8 8 3 4 17 7 4 5 2	2 1 1 1	s	1	9 8 3 4 19 10 4 5 3	1	1	8 3 4 19 7 4 5 3 1 2	8 3 4 19 7 4 5 3		1	2 1 1		1 7 6 3 4 5 2 9 5	9.700 11.166 9.873 12.690 8.725 9.020 8.973
	25 2678901223345 33345	5 46 14 20 5 11 10 7 7 121	5 4 4 1 2 1 8 1 5 8 9 6 2 2 1 9	1 2 1 2 1 1 1 2	1	1	5 4 6 14 20 5 11 10 7 13			1 4 5 1 0 1 0 7 1 2 1 2 1	4 5 14 19 10 10 10		13	1		4 4 9 18 5 8 9 6 12 17	9.37 9.50 11.24 10.34 10.56 11.88 19.20 10.29 8.71
	36 37 38 40 41 42 43 445	8 74 59 65 20 15 33 18 9	50 37 3 13 23	3 24 16 1 7 1	2 2 1 1	4 3 3 1 1 1 6	5 9 6 4 1 7 1 5 3 3	3 1 3 1 5 2	1 15 1	53 61 19 14 30 21	67 67 67 67 67 67 67 67 67 67 67 67 67 6	7 3 1 5 4 1 0 7	•	11 21 3 4 1 1 1 1 1 1 1 1	51.06 61.19 48.29 57.29	34 34 5 1 11 8 20 18	8.78 8.01 8.19 8.06 10.595 9.22 7.82 8.42
	47 48 49 5513 556	5 1 5 2 2 0 1 6 9 3 1 1 8	33 9 13 20 9 8 1	17 4 33 4 1 1	1 1 1 5 1	1 1 2	15 62 20 16 9	5		1 2 2 2 2 2 2 2 2 2 2 2 2 2 2 2 2 2 2 2	7 1	7	1 2 1		5 6 2 6 4.7 4 3 2.5	5 9 9 11 20	10.26 8.54 7.87 8.18
	57 58 59 60 61 623 64	27 26 477 13 12 20	2 2 2 4 3 8 1 3 1 2 2 0	1 7	1 1		2 5 4 7 1 3 1 3 2 0	1	. 1	2 4	5 2 5 4 3 1 2 1 0 2	4 5 3 2 0	1 1 1 1 1	1 4 1 1	7 62.1	23	9.06 11.16 8.16 8.91 8.76

Table 3.-CHARACTERISTICS OF HOUSING FOR CENSUS TRACTS, BY BLOCKS: 1950-Con.

		A	ll dwelling an	units by o	ccupancy		by co	welling u indition a ing facil	ınd	Oce	cupied dwe	lling un	its	Contra	et monthly rent ¹	Value of o	ne-dwelling tructures
Census tract	Block	Total	Owner occupied	Renter occupied	Vacant non- seasonal not dilap., for rent or sale	Other vacant and non- resident	Number reporting	No private	No running water or dilap.	Total	Persons roor Number reporting		Occupied by non- white	Number reporting	Average monthly rent (dollars)	Number reporting	Average value (dollars)
196	65 667 667 669 701 7724 75	1145 1145 1211 2206 226	1433 1169 1144 12	1 1 1 1 1 1 4 2 6 3	312233	1	15 14 15 21 21 20 20 6	1	1	154 144 177 200 166 18	15 14 17 20 18 18	1 1 1	1 1 8 1 1	1 1 1 4 2 7	51.25 58.28 38.16	13 13 13 16 19 14 4 12	9 6 0 8 9 0 8 9 0 9 7 2 8 9 9 0 8 8 7
	77 78 HO H 3 H 5 H 6 H 7 H 8 91	4111242237	2 2 4	1 1 1	e e	1	3 7	1	1	3 3 5	3 3 5	1	1	1 1	42.50	2 2 4	6 7 7
	93 94 95 96 97 98	10 19 2 11 28 9 25	7 2 8 16 6 16	3 3 2 1 1 1	14	1 1 1	10 19 11 28 9 25 37	1 1 2 5	1 1 2 3	10 5 10 27 25	10 5 10 27 7 25	1 3 1 4	-	3 3 2 11 2 9	6 5.0 0 4 2.3 3 3 4.5 4 4 9.2 2	7 3 7 11 4 10	6.37 6.43 8.66 9.07 10.63 6.95 8.50
	100 101 102 103 104 105 106 107	37 25 26 35 31 22	3 20 16 19 20 26 20	23 10 15 13 4	1 1	1 2	37 25 26 35 31 22	2 1 3 4 2 1	2 1 2 1	26 25 26 34 33 30 20	26 25 26 34 33 30 20	1 3 1 2 1	3 1 1	29 4 9 16 11	5 1.20 5 7.25 5 1.66 5 6.8 7 5 0.8 1 5 8.3 3	1 19 14 18 18 21 20	8.93 7.48 7.53 8.58 8.68
	108 109 110 111 112 113	14 10 6 13 7	12 10 1 10 7	3 2 3	2 1	3	14 10 5 13 7	2 1	2 1 2	14 10 4 10 7	14 10 4 9 7	1 1 · 1	3	1 5 2 4	5 5.0 0 4 5.0 0	11 8 10 6	7.5 8.5 9.2 8.5 8.5 8.1
	115 116 117 119 120 121 122	4 7 1 4 13 13 4 15	12 8 2 9	3 1 5 2 4	1	1	7 3 13 13 4 15	1 1 1	1 1 1	13 13 13	13 13 13 4	1 1 2 2 1 2 2 1	1 3 3	2 1 4 2 4	6 2.5 0 4 5.0 0	11 7 2	6.87 7.92 6.34 5.85
	112228901231 1111111111111111111111111111111111	13 9 5 4 10 10 12 12 9	2734728853	2 2 2 8 3 2 1	2	9 1 1 1 3 5	13 9 5 4 10 10 11 12 8 9	1 2 1 3	2 3 1	4 9 5 4 7 10 11 10 6	4 7 4 4 6 9 10 9 5 4	11 2 1	2 141221	2 2 8 3 3 1 1	67.25. 50.00 5.5.00	2724626853	8.3 0 6.1 2 7.2 8 9.3 3 7.0 0 6.8 0 5.6 6
	136 137 138 139 140 141 142 143 144 145	1966485039	85 11 17 46 36	1 1 2 1 2	1	4 1 2 3	96 16 14 5 10 39	1 1	2 1	96 123 138 483 7	9 6 12 11 8 4 8 3	1 2 3 1	1 16514 1	1 1 2 1		8 5 11 11 7 4 6 3	7.12 7.90 7.27 8.92 8.50 9.33 6.70 8.61
	146 147 148 149 150 151 152	15 8 3 14 40 39	10 5 3 14 29 29	10 10	1	1	15 8 3 14 40 37	3 2 3	3 1 3	14 7 3 14 39	14 7 3 14 38 37	3	1 2 1	10 9	3125 4810 41.56	10 6 3 13	7.85 8.41 8.66 8.07 7.26 6.54
· !	153 154 155 156 157 158 159 160 161	1795 4 504585	15 36 11 260 17 22	2 1 9 4 3 3 5 4 3 4 3 4 3 4 3 4 3 4 3 4 3 4 3	1	1	17 44 15 30 84 83 27	1 1	1	1785 45 1293 237	1 4 5 5 9 5 5 6 8 5 8 8 8 8 8 8 8 8 8 8 8 8 8 8 8	2	1	1 1 8 4 3 1 4 5 3	6 0.6 2 6 8.7 5 6 0.0 0 3 3.1 4 7 5.0 0 4 6.6 6	14 6 31 10 24 5 15	8.45 8.41 7.40 8.55 8.97 10.00 9.42

For renter - occupied dwelling units and vacant nonseasonal not dilapidated units, for rent.
For owner - occupied dwelling units and vacant nonseasonal not dilapidated units, for sale only.

Maria Maria

Table 3.—CHARACTERISTICS OF HOUSING FOR CENSUS TRACTS, BY BLOCKS: 1950—Con.

		Al	l dwelling i	units by oc d tenure	cupancy		by co	velling un ndition a ing facili	ind	Occ	upied dwel	ling uni	ts		t monthly		ne-dwelling- ructures
Census tract	Block				Vacant non- seasonal	Other vacant		No	No		Persons room				Average		
		Total	Owner occupied	Renter occupied	not dilap., for rent or sale	and non- resident	Number reporting	private bath or dilap.	running water or dilap.	Total	Number reporting	1.51 or more	Occupied by non- white	Number reporting	monthly rent (dollars)	Number reporting	Average value (dollars)
196	1665 1665 1667 1667 1777 1177	28 28 27 1192 337 2183	25 26 24 11 11 11 11 11 11 11 11 11 11 11 11 11	3231164111	1	3 2	28 28 27 13 18 317 20 18	2 2	1 1	2274927041 11332111	27874913370411	12	2 2	3 31 163 122 1	6 0.0 0 5 8.3 3 4 0.5 0 7 1.6 6	24 24 23 14 23 18 10	9625 9208 9895 10153 91754 9175 8238 8307 8800
	173 174 1775 1776 1778 1779 1883	10 8 15 17 22 13 15 18 60 20	8 8 13 14 13 112 13 54 16	1 2 6 2 3 5 2	1 1 1 1	1 2 1 1	10 14 16 22 13 15 18 60	1 2 2	1 2	9856934693 11093 11095 11098	9 8 15 16 18 13 14 16 59	1 1 1 3 1	5 5	1 22612322	62.50 53.33	8 13 14 12 11 13 15 17	7.3300 7.208 7.208 7.506 8.463 8.463 8.78 8.78
	1845 1856 187 188 189 190 191 192 193	22 59 46 19 29 17 27 18 21 24	1532 433 216 25 18 17	4 3 4 5 7 1	1 2 1	1 1 1	21 59 44 19 27 17 27 18 21	1		15468875893 12123	1665 458 1887 258 193		1 1	4 4 6 7 1 1 2	4 0.2 5 5 4.0 0 8 2.2 5 5 7.5 0 4 7.8 5	15391065889 121212119	7.600 9.001 8.5381 9.3810 9.843 9.160 9.4155 9.226
	194 195 196 197 198 199 200 201 202	27 163 20 18 13 13 78	23 1460 1160 117 117 117 117 117 117	4 6 15 5 6 30	2 1	2	27 16 23 20 18 50 13 12 77	22 1 52	3 1 18	27 14 22 20 15 23 10 75	27 14 22 19 18 50 13 10 74	1 1 4	5	3 7 4 9 5 5 25	59.00 55.00 77.50 68.77 60.00 44.80 30.72	20 14 20 14 20 14 10	9.235 8.142 8.464 9.3214 10.128 10.128 5.575 6.25
197-A	1 2 3 4 6 7 8 9 10	431 446 47 559 26610	1615 225 120 78 2162	260 292 355 357 1383 637	1 2 1 2 2 1	1 1 1	415 477 599 2650 660	1 1 2 3 2 2	1 3 1	42 41 44 47 56 57 20 67 9	42 413 477 566 57 20 678 59	1 1 1	5	17 19 32 34 38 13	39.68 36.82 40.42 35.53 411.15 37.61 341.1 343.1 35.32	9 15 17 5 12 8 3 16 9	9,055 8,0852 7,850 7,791 8,187 8,281 10,333
	12 13 14 15 16 17 18 19 20	327 28 18 34 134 24 19	19 18 13 4 18 15 96 26 16	139 151 124 135 274	2 2	: 3	32 27 27 18 330 131 28 24	4 2 2 3	1	3 2 2 7 2 8 1 6 3 2 3 2 3 0 1 3 1 2 8 2 3	131 28 23		1 2 2 3	9 14 15 15 32	47.50 48.44 50.21 58.85 43.06 37.40 43.71 57.85	15 4 12 8 82 85 16	7,928 8,733 7,400 10,000 8,916 8,000 7,820 11,744 11,362 8,500
	223 234 256 267 289 331	8 9 4 9 5 3 8 3 8 4 9 6 8 1 1	7 85 81 31 31 40 8	15 12 14 17 26 55 25	2 1 2 3	1 1 1 1 1 1 1	9 52 38 37 49 66	3 1		8 9 8 5 2 3 7 3 5 4 6 6 1 0 3 3	90 8 52 37 35 48 65		2 2 2 1 1 1 1	15 12 12 15 24 56	3 7.7 8 5 4.5 3 4 5.0 0 3 6.5 0	8 49 33 15 24 30	7.916 10.166 10.062 10.083 9.909 8433 7.812 6483 5.666 7.900
	32 33 34 35 36 37 38 39 40	64 151 65 59 190 842 27 38 45	38 98 36 39 41 20 12 16	24 47 27 11 35 22 15 22 30	1 2 2	2	147 65 59	2 3 7 2	2 2 2	1 4 5 6 3 5 6 6 7 6 6 4 2 7 3 5	145 63 56 18 76 42 26		1 1 1 1	2 44 28 16 12 37 21 13 22 31	3 9.0 0 4 1.9 0	74 30 34 34 27 17 17 10 10 8	1
	42 43 44 45 46 47	3 1 5 1 5 6 3 2 2 8 4 2	12 23 24 11 9	19 25 31 21 17 28	1	2	31 51 56 32 28 42	2		3 1 4 8 5 9 2 6 4	3 4 6 5 4 6 3 3 8	3	8	19 27 32 20 17 28	4 0.8 4 0.8 5 8.6	0 15 4 14 5 6	7.306 8.464 8.250 7.000

Table 3.—CHARACTERISTICS OF HOUSING FOR CENSUS TRACTS, BY BLOCKS: 1950—Con.

		A	l dwelling	units by o	cupancy		All d by ec plumb	welling u indition a bing facil	nits ind ities	Oce	cupied dwe	lling un	its		et monthly rent ¹	Value ² of c	one-dwelling- tructures
Census tract	Block	Total	Owner occupied	Renter occupied	Vacant non- seasonal not dilap., for rent or sale	and non-	Number reporting	No private bath or dilap.	No running water or dilap.	Total	Persons root Number reporting		Occupied by non- white	Number reporting	Average monthly rent (dollars)	Number reporting	Average value (dollars)
197-1	4490123478 555555555555555555555555555555555555	343 422 423 437 350 3735	17322 1221 1221 1221 1222 15	16 19 19 23 14 10 13	1 1 2	1 1 1 2	333 412 442 350 437 55	111	1 1 1	332 419 3397 337 15	322 411 335 337 15	1	1 1	150 199 24 149 12	37.33 48.89 50.00 43.01 38.08	145 193 1197 15	6.066 8.586 8.590 7.3830 7.076 9.80
197-8	1 2 3 4 5 6 7 8 9	690 333 290 512 744 2539 118	20 30 31 29 41 132 32	2 2 2 7 202 81 111	15 7	35 4 1	690 333 290 512 622 2539 118	1	1	230 333 250 512 359 234 111	22 30 33 29 50 12 27 234 81 110	1 1		48 2 2 201 81 110	79.13 77.60 78.40	20 31 28 47 12 26 30	145683 145683 14598 16398 164958 16753
	13 14 15 16 17	16 7 12 21 625	12 6 12 19 3	8 609	8	3 1 5	16 7 12 21 624	1	1	12 12 21 512	12 6 12 21 605			1 608	71.25	12 12 19 2	16,70 H 15,500 15,833 15,394
198	1 2 3 4 5 6 7 8 9	81 50 48 33 639 337 337 333	42953744 223311222	40 21 20 10 25 24 11 13 8	3 1	1 1	81 49 48 33 62 33 33 33 33	1 1 1 1	1	81 55 45 38 38 31 37 31 33	81 55 45 33 62 38 33 37 33	1	3 2 1 3 10 6 4	3220422628 12212 1221 1288	45.09 41.63 44.09 39.22 42.68 36.25 41.87	283 230 155 125 155 1621	11.046 11.326 10.440 7.900 8.028 8.000 8.000 9.333 9.637
	11234567890 1190	4 0 1 4 8 5 4 2 1 3 5 5 6	26 234 255 28 28 130 10	13 11 23 28 14 12 9 14 15	1 2 1 1	1 1 1 1	40 348 441 413 355 25	1 13 22	1	39 347 539 422 34 25	38 31 47 53 39 40 21 34 25	1	11 8 4 5 9 4 1 3	1 8 8 3 8 4 1 1 9 5 5 1 5 5 1 5 5 6 6 6 6 6 6 6 6 6 6 6 6	6 7.0 8 4 3.4 7 4 3.4 2 4 3.4 7 4 3.4 2 4 0.2 2 4 0.4 6 4 6.8 6	21 21 19 11 20 15 15	10095 9523 10010 7272 8323 9000 6100 7300
	21234 2234 225 2270	60 39 30 11 17 10 12	35 26 16 17 7 5	22 12 12 26	1 1	1 1 1	60 39 30 11 17 10	1 2 2	1	57 38 28 10 17 9	57 38 28 10 17 9	2	6 5 4 8 4	22 12 12 1 2 7	37.54 49.16 44.75	250 14 15 15 3	7.660 7.805 8.035 8.337 10.21 13.333
199	1 2 3 4 5 7 8 9 10	255 455 327 327 387 368 377 35	4693117 10125 21	2164 334 2465 5774 24	2 1 1	1 1	25 443 387 688 836 836 35	1 1 2 4	1 4	2423772 2443772 683 35	52237717575 24452683 3	1 2 2	2 3 11 6 1 3	19 354 216 3764 12	37.89 43.28 51.97 43.79 43.79 42.64 34.95 45.75	1 1 1 3 4 6 4 5 17	14.566 12.000 9.666 8.250 9.100 10.441
	11 12 13 14 15 16 17 18 20	57773432 11053442330 442330	21516041139	28 105 89 31 22 17 12 10	1	2 1 1 1	526 1105 1105 1105 1105 1105 1105 1105 110	132	1 3	46 110 105 332 413 339	486 1100 100 100 100 100 100 100 100 100 1	2 1 1	4 1 1 3 9 1 0 1 5 5 5	29 102 85 28 70 20 112 9	42.72 4001 39203 4000 48.45 51.33 44.38 52.77	15 6 15 19 11 14 16 11 23	10,900 11,833 10,756 11,166 10,342 11,454 11,142 11,000 10,272 10,869
	21 22 24 25 26 27 28 29	45567035598 533423	297557662 21222222222	19 16 30 4 16 37	1 1 2 3	ಬಬ	4755570 35570 3492	2	1	45555912999 455523422	45535911198 435831198	1	6 7 5 8 8 5 8 7 1	17 13 6 26 4 11 3	4 2.4 7 4 1.3 6 4 0.1 9 3 8 62.3 5 4 6 2.3 3 5 6 2.3 3 3 9 0 0	21 17 23 19 24 27 20 24 20	11142 10147 10043 10347 10312 9888 11700 9866 10315



Table 3.—CHARACTERISTICS OF HOUSING FOR CENSUS TRACTS, BY BLOCKS: 1950—Con.

a gale in the		Al	l dwelling an	units by or d tenure	сирапсу		by co	velling us ndition a ing facili	nd [Occ	upied dwell	ling uni	a service de la composition della composition de		t monthly		ne-dwelling- ructures
Census tract	Block	Total	Owner occupied	Renter occupied	Vacant non- seasonal not dilap., for rent or sale	Other vacant and non- resident	Number reporting	No private bath or dilap.	No running water or dilap.	Total	Persons room Number reporting		Occupied by non- white	Number reporting	Average monthly rent (dollars)	Number	Average value (dollars)
199 199 24 14 1	12374567890 3333533333334	34770989336 440889336	2444937373734	7 16 22 20 24 1 4 60 2	1	1 1 1 2	3450 4450 4498 2833 2836	1	1	310 69978873356	31 40 44 39 47 28 27 23 26	5	1 4 8 5 1 2 7 4 6 6 3	8 14 20 22 11 4 5 2 2	47.87 43.71 53.10 46.55 55.48 47.00 37.00 78.00 48.35	20 114 112 116 215 215 215 215	10,990 10,525 10,785 12,2850 10,340 10,366 9,750
	1234567890 444567890	144 323 166 312 426 327 30	66 13 8 30 22 16 15 11	8 18 7 8 12 7 24 22 18	1 13 1 2 1	2 1 1	144 343 164 304 304 367 30	1	1	144062 1429 1429 1379	14 34 20 16 41 29 40 35 27	1	207177 547	88 186 737 263 22 21 29	7 0.0 0 4 7.0 5 4 8.3 3 6 0.8 5 6 2.0 4 4 3.1 4 6 0.0 0 4 4.0 8 7 6 2.5 6 6.1 5	470422952315239	9.5025 9.6425 9.6425 9.7866 9.5523 110.538 10.538
	1234567890 5555555556	134 640 225 221 228 1165	9 28 26 24 20 22 18 16	3 60 11 2 1	1 1	1 1	134095 2951 228 1165			163984128665	12 64 39 28 20 22 18 15		5	60 11 2	7 5.0 0 5 7.5 0 6 8.0 9	83264028 1264028 11364028 1137	9187 11000 11375 11865 12041 13950 14533 16237 15269
	61 65 67 68 69 70 71 72 73	29 77 41 41 39 49 42 41 45	94 40 40 38 49 40 40 40 40 40 40	177 53 1 1 1 1 1 4	3 1	1	2771 4199 411453 4453	3	2	267 40 411 39 49 411 454	265 740 411 388 481 415 42		1	19 52 1 1 1 1 1 2	90.89 92.51	677400 40037994059	17.583 14.852 16.5425 16.425 16.4943 14.965 12.31 12.31
200	1 2 3 4 5 6 7 8 9	6994595745331	1589345554 222154	381 414 735 114 486 87	2	1 2	6772449555473091	3 2 1	3 2 1	597 428 535 463 31	42 81 53 53 47 60	1 1 1 1 1 1 1 1 1 1 1 1 1 1 1 1 1 1 1 1	17 31 20 12	39 24 69 33 10 21 43	4721 4328 5033 4636 466 5520 5423 4936 4039	12 12 16 13	12730 10954 10791 9741 10437 11230 13300
	11 12 13 14 15 16 17 18 19 20	437161 2261 331763723 53783	1200 200 226 226 235	3 0 8 11 1 6 9 15 3 3 4 7 8 8	3 3	1	477 221 361 370 870 82	1 2 10	1	4201 231 337 337 359 683	20 21 36 31 34 59 36 77	1	17	7 10 15 9 13 31 7 47	445770 45770 45770 45770 45770 56645 55645 55645	8 4 20 17 15 15 19 15	11.333 10.825 10.825 10.425 11.125 11.125 8.266 9.266 10.055
. •	21 22 23 24 25	5 3 5 9 5 2 2 9	27 20 15 4	25 39 35 25	1	1	5 3 5 9 5 2 2 9	1	1	5 2 5 9 5 0 2 9	50	} :	1 1 1 1 1 1 1 1 1 1 1 1 1 1 1 1 1 1 1 1	7 37	37.75	5 9	11.289 10.107 9.333 10.666
201-A	1 2 3 4 5 6 7 8 9	5850151 85012255 2255 148	137 370 200 21 19 111 139	456 559 11 33 91 125 35	1 1	1	60 30 22 22 23 25 15			585538888146	5 8 3 5 8 3 3 0 2 4 2 1 2 0 2 5 1 4 4 1 4 1 4 1 4 1 4 1 4 1 4 1 4 1 4		1	22 4 57 26 10 1 1 1 1 1 1 1 1 1 1 1 1 1 1 1 1 1 1	4 519 4 3.1 5 1.9 4 4.8 3 5.0 5 4.2	6 16 16 12 20 19 8 7 0 13 0 9	14.846 17.000 37.83
	11 12 13 14 15 16 17 18	4 8 3 1 2 2 0 0 5 7 3 7 4 9 4 9 5 1	80 73	225 121 6 5 6	1	3 2 1	308 196 57 35	2		30 ! 19 ! 5 ! 4 ! 4 !	302 189 56 7 35 1 41 9 45		3	220	51.6 98.8 70.0 65.0	9 61 3 49 0 30	12.95 16.34 9.31 10.20 17.97 17.67

Table 3.—CHARACTERISTICS OF HOUSING FOR CENSUS TRACTS, BY BLOCKS: 1950—Con.

		A	l dwelling an	units by oo d tenure	eupancy		bv co	velling u ndition s ing facili	nd	Occ	upied dwe	lling un	its		et monthly rent!	Value' of c	ne-dwelling- tructures
Census tract	Block	Total	Owner occupied	Renter occupied	Vacant non- seasonal not dilap., for rent or sale	Other vacant and non- resident	Number reporting	No private bath or dilap.	No running water or dilap.	Total	Persons roor Number reporting		Occupied by non- white	Number reporting	Average monthly rent (dollars)	Number reporting	Average value (dollars)
201-4	19 20	195 53	20 18	170	6 1	1	194 53	1	-	188 52	188 51	1 1	25 10	169 32	4 5.7 5 4 0.5 6	12	9.72
201-8	1234567890	541 760 437 454 534 335	12 11 10 10 20 13 14 19 21	41 69 61 48 23 29 36 19 13	1 1 1 2 1 1	4 3 3	58120 64141 53445 335	6 3 6 2 1	2 2	580183285 58420325 53325	539 711 582 418 332 35	1	2 1 16 15 4	419 622 470 227 226 112 14	4 5.8 8 3 5.8 5 4 3 4.3 0 5 0 3 7 3 3 0 0 4 1 0 0 0 4 3 9 2	6 2 4 11 7 5 6 9	10.833 14.375 10.681 11.648 16.600 10.386 9.666
	112 123 145 166 17 189 20	34 705 485 451 2260 45	18 18 19 27 19 5 9	166 146 148 287 313 118 113	1 1 1 2 2	1 8	34 601 444 503 25 25 45	2 1 2 5	ਖ਼	3 4 4 4 5 3 8 4 4 4 0 2 2 3 2 3 2 4 3	3 4 4 6 4 2 8 4 4 4 4 4 5 5 2 2 3 2 2 3 2 4 3	1	2 5 8 1 8 6 1 10 6	15 48 14 28 28 27 13 20 10	4 2.308 4 4.028 5 0.325 4 6.44 5 5 0.80 4 7.9 4 7.9	12 3 14 12 12 5 2 7	10.250 14.833 13.285 13.535 14.456 15.000
	21 223 224 225 227 228 230 230	659 2213 224 228 227 222 222	140 207 118 221 223 69 15	47 19 4 5 3 1 5 19 13 5	1	4 3 1	65613342285220	1 2	1	619 2313 2224 228 222 222 220	617 2707 224 228 228 220	1	7466264264	46 163 53 14 18 115	47.26 54.43 71.66 76.00 115.00 56.50 62,33 53.36 56.40	6 14 16 17 20 21 20 6 8	12.416 12.426 13.566 15.356 14.17 13.435 18.666 17.066 18.92
	312 333 344 355 367 38 39	30 36 34 82 49 31 16 116 184 80	10 19 8 14 14 5 1 31 24	20 16 24 60 34 22 14 80 155	3 1 3 3	1251223	29 34 31 88 48 29 16 115 184 7	1 2 1 4 1	1 4	30 332 74 48 27 15 111 179 75	29 34 30 74 48 27 15 111 172 71	2 2 1 1	79 11377 272 367 19	20 15 21 634 22 174 150	50.55 52.73 47.61 42.36 47.54 42.92 58.40 45.17	7 16 1 5 4 1 1 16 6	12.85 13.18 15.80 10.25 9.31 31.33 17.16
	41 42 43 44	59 40 46 97	27 8 22 55	30 30 23 40	1 1	1 1 1	5 8 4 0 4 5 9 7	4		57 38 45 95	57 38 45 95	1 2 2	29 14 14 50	25 28 22 38	47.56 52.28 41.00 44.84	14 3 15 41	8.21 9.16 7.83 8.83
202	1 2 3 4 5 6 7 8 9	55228 5528 55454 5545 556	24 39 111 228 325 257 29	28 13 10 14 21 15 28 19 33	1 2 2	1 2 1	49 49 19 38 54 54 38 49 61	1 2 5 1 4 2	1 1 1 1 1 2	552 553 554 554 554 5560	49 51 21 35 49 44 53 46 57	2 1 2 1 3 1	32 34 10 27 43 34 31 41 30	2198212153 12153 1253 1253	4 3.822 4 62.121 4 78.42 5 8.93 4 7.39 4 27.40 4 74.06	15 30 8 14 15 20 14 11	9.466 9.570 8.750 7.785 9.060 8.550 7.771 1.0045
	112 13 14 15 16 17 18 20	37400 500 4443 2337	28 317 8 31 33 16 19 21	99 392 11 110 154 46	1	2 1 2 2	37 647 18 42 43 30 23 36	2 1 1	1	37 70 49 19 42 43 31 23 30 17	36 679 18 411 433 292 2017	1 1 1 3	28 332 317 27 16 1236	990 320 110 110 14 35	66,69 48,85 35,72 70,30 59,00 41,66 71,20	23 16 17 4 15 24 17 22 9	8.87 H 7.354 1 8.52 5 9.54 6 10.08 1 10.61 1 8.79 0 19.38 H
	2234 2234 2567 223 230 230	67 663 558 663 77 663 770 673 7706	336 366 40 33 355 30 311	320 355 189 336 444 353	1 1132	2 1 2 1 2	65 65 73 58 61 69 62 75 124	1141 2429	2 2	656 718 552 661 745 124	62 64 70 58 62 66 61 74 65 122	22 22 14	6010510145294453994412	33 4 3 8 1 5 4 5 5 1	5 2.68 4 4 5.9 8 4 4 5.9 8 4 4 4.8 2 4 9 2.6 0 4 0 3.9 2 4 3 8.2 7	17 27 17 27 21 17 24 12 14 45	9.26 4 9.01 8 9.52 9 9.30 7 8.65 2 9.89 5 9.20 8 1 0.78 9 7.39 3
	31 32 33 34 35 36	41 462 306 14 15 54	25 41 188 8 11 40	16 21 108 6 4 14	8	2	41 62 285 14 15 54	1 1 3 1	5	41 62 296 14 15 4	40 62 291 14 15 53	6	10 7 198 4 10 46	15 20 104 4 14	4 5.4 6 5 4 5.5 4 5.6 6 6 3 7 5 5 2 6 4	21 36 121 7 7	6,995 7,452 9,18 H 7,214 8,357 8,396

Table 3.—CHARACTERISTICS OF HOUSING FOR CENSUS TRACTS, BY BLOCKS: 1950—Con.

		A	ll dwelling an	units by o	cupancy		by co	welling us ndition s ing facili	nits and		upied dwel		Transcoon	Contrac	ot monthly ent'	Value of o	ne-dwelling- tructures
Census tract	Block	Total	Owner occupied	Renter occupied	Vacant non- seasonal not dilap.,	Other vacant and non-	Number reporting	No private bath or	No running water	Total	Persons room Number		Occupied by non-		Average monthly rent	Number reporting	Average value
F.Kilbr					for rent or sale	resident		dilap.	or dilap.		reporting	or more	white		(dollars)		(dollars)
202	37 38 39	52 , 29 1	36 18	16 11			5 2 2 9			5 2 2 9	51 29		43 19	15 10	5226 3900	27 14	8.592 7.571
203 203 203 203 203 203 203 203 203 203	1 2 3 4 5 6 7 8 9	30995 3995 3438 443 449	15 7 9 18 21 24 11 19	13 29 20 73 14 17 14 20	3 4 1 2	2 1 2	29 38 38 93 12 12 34 43 9	1 6 4 5 4 3 7	1 3 2 3	28 369 991 412 337 39	28 369 885 412 337 39	1 3 2 2 1	1 2 3 5 9 19	13 32 20 72 12 17 1 12 21	4 4 2 3 3 6 2 2 0 4 7 3 7 5 0 1 6 5 1 1 7 4 4 0 8 4 8 3 8 6 0 9 5	13 4 5 8 14 20 11 14 12 13	14.153 16.250 10.320 11.100 11.892 15.950 17.045 10.821 8.875 13.769
(1) (1) (1) (1) (1) (1) (1) (1) (1) (1)	11 12 13 14 15 16 17 18 19 20	19 111 211 43 455 457	15 11 9 18 23 17 15 4 6	20 27 10 28	1	1	19 13 10 20 38 42 25 47	1 1 3 1 3	1 1 1	1921 1203 445 445 17	18 12 11 20 38 42 25 4 6	2	7 8 7 6	1 2 19 25 10	57.00 50.15 44.08 54.10 38.75	14 66 16 112 123 4 38	14107 19375 19833 15500 11709 14500 18750 19000 12166 14562
1000円 1000 1	21 22 24 25 26 27 28	12 9 45 38 56 120 93	9 8 12 9 16 27 3	3 0 2 8 3 4 9 0 8 9	1 1	1 3 1 3 3	12 8 36 35 50 107 90	1		18 42 37 52 117 92	12 8 39 37 51 115 88	1 1 1 1 1		27 28 32 83 86	5 3.5 5 6 6.4 2 4 7.0 3 5 2.9 3 4 6.3 B	7 8 5 7 9 18	28.571 18.375 23.400 19.285 8.944 19.488
204: 204: 304: 304: 304: 304: 304: 304: 304: 3	1 2 3 4 5 6 7 8 9	4702 48548 540077	27 28 24 192 330 327 24	20 517 29 19 12 8 9 1	1 1	1 1	47 74 61 44 50 41 48 40 33 36	1 1 1 1 1 1 1	1 1 1	47 79 61 48 51 49 40 37	45 72 61 48 50 41 48 40 34	1 3 2 1 2 2 1 2	42 41 46 35 30	19 49 35 27 18 20 7 8	4 6.1 5 4 1.1 8 4 5.7 8 3 6.0 0 5 9.1 1 4 2.7 0 3 9 6.8 7 5 7.8 4	2854151638 1122222218	9.600 8.916 8.846 10.023 10.020 10.928 9.9413 8.916
を できます (大学) (大学	11 12 13 14 15 16 17 18	49 39 52 54 30 33 45	347 328 3384 122 25	15 12 20 16 10 31 10	1 2	1 2	49 36 52 54 33 49 31	4 4	3	499 554 5349 341	49 37 52 54 32 46 31 41	1 1 1 1	51 52 27 28 29	15 10 20 16 8 30 6 17	5140 5090 4530 4687 4225 4290 4816 3911	289 124 297 113 119	9,350 7,473 9,708 8,758 8,823 9,115 11,300
205	1 2 3 4 5 6 7 8 9 1 0	49 58 46 23 43 43 43 23 43 23 43 43 43 43 43 43 43 43 43 43 43 43 43	18 17 18 8 9 11 15 18 20 22	30 386 128 35 21 45 6	22	1 1 2 1 2 1	95554856558 4548545858	3 3 1 6 6 8 1 3	1 3 6 6 1 1 2	485444 5444 346 235 28	47 543 244 31 46 36 22 25 28	3 4 2 1 1 1	53 36 19 29 44	13 2:1 35 19	3 6 2 5 3 6 8 8 3 4 9 6 4 4 0 7 5 3 4 7 4 9 7 4 9 7 7 4 5 1 6 8 4 2 6 0 5 0 6 0	10 16 7 4 7 12 16 15 17	10.250 8.857 8.3157 9.6355 7.1375 11.1866 7.017
A Property of the Control of the Con	112 133 145 156 17 18 19	277 295 257 265 760 3847 48	211 181 116 235 235 237 234	54 10 141 26 28 15 23	2 1	1 2 1 3	267723709 508468	1 3 4 3 1 5	1 3 3 1 2	25585793668 2653668	25 23 7 9 2 6 5 8 5 23 6 5 5 4 4	1 1 1 2 2 2 2 2 2 2 2 2 2 2 2 2 2 2 2 2	5 1 2 8 2 8 3 4 5 5 5 8 3 4	3 3 8 1 2 4 0 2 6 2 8 1 5 2 2	4 8.60 4 0.06 5 0.37 3 5 1 6 4 1 1.50 4 4 4.57 4 4 4.63 4 5.42	26 25 16 10	9.687 7.976 9.428 9.166 6.241 4.988 6.740 4.425 7.705
	1234567890	258 40 44 359 20 368	22 19 18 18 32 15 21	39 21 166 5 140 303	1	1	237 40 337 257 20 348 68	1 2 1 2 2 2 2	3 1 2 1 1	25 28 39 4 34 58 20 34 67	248 39 327 135 48 67	1	2 3 2 1 3 4 4 1 9 3 1 3 2 1 6 1	14 26 4 14 30	5 0.0 0 5 1.6 2 5 0.0 4 4 9.8 5 4 2.8 0 6 2 0.0 0 4 9.9 3 5 6.1 6	13 11 2 13 27 13 15	10.700 11.423 10.545 9.807 8.500 8.269 8.033 6.192 7.333
	30	74	26	3 3 4 7	1	1	74	1		73	72	1	1 65	1	4 3.1 %	l	6476

Table 3.—CHARACTERISTICS OF HOUSING FOR CENSUS TRACTS, BY BLOCKS: 1950—Con.

		Al	l dwelling i	unita by oo d tenure	cupancy		by co	velling un ndition a ing facili	nd	Occ	upied dwel	ling uni	ts		ct monthly cent ¹	Value* of o unit s	ne-dwelling tructures
Census tract	Block	Total	Owner occupied	Renter accupied	Vacant non- seasonal not dilap., for rent or sale	Other vacant and non- resident	Number reporting	No private bath or dilap.	No running water or dilap.	Total	Persons room Number reporting		Occupied by non- white	Number reporting	Average monthly rent (dollars)	Number reporting	Average value (dollars)
206	1234567890 10	37746363201 5443558755	172997009 297009 297322 2973	344457 1539 227	1 1 1 1 1 1	1 1 2 3 1	517446 446255555555555555555555555555555555	17 11 1 26 27 14 1	17 11 1 126 27 14	1646239190 5443557745	54446138 5577480	1 5	9660115198 1115198	344 257 157 257 257 422 16	39.75 40.740 551.7469 550.415 424.95 41.18	1235 235 231 114 116 28	1 4.3.2 8.7.4 8.7.4.8 6.4.8 6.5.3 9.7.2 8.8.3 9.7.2 8.8.3 9.7.2 8.8.3 9.7.2 8.8.3
	112 113 114 115 116 118 119 120	465 36 553 445 57 482	22 337 20 16 25 17 17 16 13	24 20 11 33 17 25 33 27	1 3 2 1 1 4	1 1 1	4557 557 554 447 447 442	3 2 1	1	4538111228 5544228 4	4638 351 552 422 422 440	1	84721.39 21	221011685985	47.80 58.30 640.16 452.16 452.16 49.55 40.7	135 254 140 156 883	8.12 8.80 8.12 8.46 7.67 8.67 8.37 10.06 8.33
	223 223 225 225 227 227 227 227 227 227 227 227	4447 280 4423 7725	28 17 18 17 16 12 10 26	16 16 27 15 31 25 29 61 48	1 1 1	1212	40 316 87 50 410 611 80	1	1	443 435 441 411 7705	443 433 467 411 365 692	1	1	118551448959 1388541	43.90 43.90 43.90 43.90 43.90 43.90 45.53 46.23 46.23	233 164 421 23	8.38 7.88 11.66 9.62 9.87
207-A	1 2 3 4 5 6 7 8 9 10	8 0 7 8 8 7 5 8 5 3 3 2 3 3 2 6 0 5 8	422 529 502 300 555	3 7 3 6 3 0 9 3 2 2	1 1 1 1 1	1	79778589 13220 58	1 2 2	2 1	798883222 55133355	78 78 88 50 13 33 57	1	2 3 2	38 34 33 9 2	4 2.9 4 4 6 2.9 5 1.7 2 4 5.3 3	30 27 38 44 47 128 30 59	9.33 9.56 9.37 10.91 15.16 13.09 15.49 15.49
	1123 1145 1167 1191	515211511551 55120582	50311748142164114	1 2 1 3 1 4 1 7	1 2	1	5052 1121 511 4958 221		The second of th	515209 11509 25057 2057	4952 1120 1150 1150 1150 1150 1150 1150 11	1		2 1 3 4 1 18 7	1 0 5.0 0 8 7.5 0 6 1.2 7 5 5.4 2	48 12 11 42 46 21 42 24 1	15.60 124.22 14.84 15.10 13.81 15.65 13.37
	2345 2256 2789 2333	197331 331 50425 933	197 331 485 445 228 355	3 2 3 1 67	3	1	19 37 329 508 25 930 53			197 371 350 445 950 35	197 331 350 485 350 353	1	st t	2 2 2 2 1 68	5 4.8 5	197 311 27 47 44 25 30 52	14.44 13.67 13.67 13.31 14.34 15.04 13.97 15.77 17.03 17.08
	345 356 378 390 401 442 43	2013 5518 445 4457	189 5507 459 484 46	11 1 1 3	1	1 1 1 1 1	1913 5517 47 564 47	1	1	23033 5517 465 4844 46	235205 5525 452 444 445	1	1	11 1 1 1 3	48.18 165.00	18 18 50 50 45 47 46 43 44	17.66 17.36 16.81 16.93 17.78 16.86 17.74 19.55 23.597
	4 4 4 5 4 6 4 7 4 8 4 9	44 34 52 76 52 125	42 31 44 54 57 50	2 3 8 21 23 71	1 2 2	2	44 34 52 75 52 125	1		4 4 3 4 5 2 7 5 5 0 1 2 1	43 33 50 70 49 121	2	1	2 3 7 20 23 72	7 3.0 0 4 1.1 4 3 7.6 0 3 8.3 9 3 9.8 4	42 30 40 36 16 28	1720 1538 1128 825 925 975
207-8	1 2 3 4 5 6 7	28 32 17 86 61 68 180	19 18 16 43 38 38 25	9 12 13 23 26 153	22	2	27 29 17 86 61 68 180	1		28 30 17 86 61 64 178	23 29 13 85 61 64 178	1	3	9 12 43 22 23 151	4 1.3 3 4 3.5 8 5 1.1 6 6 1.1 3 5 0.9 5 5 8.9 6	14 11 15 34 33 28	9,07 10,04 9,70 11,25 14,45 13,00

Table 3.—CHARACTERISTICS OF HOUSING FOR CENSUS TRACTS, BY BLOCKS: 1950—Con.

		Al		inits by oc d tenure			All dy by co	velling un ndition a ing facili	ita nd	ACCURACY DOWN	upied dwel	-		Contrac	t monthly	Value of or	ne-dwelling- ructures
Census tract	Block	Total	Owner occupied	occupied	Vacant non- seasonal not dilap., for rent or sale	Other vacant and non- resident	Number reporting	No private bath or dilap,	No running water or dilap.	Total	Persons room Number reporting		Occupied by non- white	Number reporting	Average monthly rent (dollars)	Number reporting	Average value (dollars)
207-B	89012314561718	16349 449 3312 448 4834	29 111 28 30 127 118 14	130 33 41 1 32 26 14 17	1	3 7 2	163 429 530 311 124 444 28			1 54428 5281294483 149483	157 444 528 31 122 484 2833	1 1 2		127 29 40 1 31 26 14 18	6 4.23 6 2.75 5 2.4 2 4 9.5 4 5 4.6 1 5 8 5.4 4	28 30 12 17 17 14	16.785 16.200 16.583 16.735 16.000 21.9.958
Section Sectio	9012345678	3 6 8 2 4 2 5 5 4 5 5 3 2 9 4	17 18 1 2 12 18 24 20 24 22	130 221 222 597 104 4412	1	1	3054524 22427553594	1 1	1	30 48 22 24 75 53 44 28 34	30 48 22 24 75 28 20 28 34		1	13 30 21 21 59 36 9 4 3	5 9.30 4 9.66 6 2.19 5 9.23 5 9.13 3 21.66 3 7.45	15 17 22 120 121 18	1 6.2 6 6 1 4.1 4 7 1 4.7 5 0 8.8 0 0 9.4 5 8 9.3 8 0 9.2 5 0
	29 30 31 32 33 34 35 36 37 38	358 244 328 977 321	222190558631 252221	1452525288098	1 1 1 2	1	3383 234 234 376 976 19	1 1 1	1 1 1	347 233 24 327 976 329	96 76		1	14 14 2 15 11 32 66 49 9	4828 4100 6773 5381 6103 5568 5634 6166 6522	1340 208 144 166 18	9.500 9.450 11.445 13.378 14.178 13.250 15.431 16.843 17.375
	39 40 41 42 43 44 45 46 47 48	205 178 41 366 463 96 48 19	21 22 13 22 17 20 27 15 12	1812 3412 235 75 214 17	2 5 1 1 1	3 2 1 1 1	199 171 386 363 81 95 47 199	1 3		202 174 354 458 9548 1939	170 34 34 42 80 94	1	•	176 1537 37 22 21 65 75 21 4	52.329 52.63.51 55.50 55.59.5 55.44.59 44.00 70.00	10 19 12 13 26	15.650 17.36 H 15.941 14.230 15.78 H 18.178
	49 55 55 57 55 50 61 63	7 2 1 0 1 1 5 3 4 3 5 4 3 9 2 4	3 21 220 16 8 21 17	7 6 4 1 2 2 7 4 1 9 6	2	3	53 52 23 8	1	1 1 5 1	5 2 2 3 2 5 3 6	97 53 51 23 8 25		1	75 40 32 5	61.40 45.00 39.76	4 3 6 13 7 16 13	20000 27.665 15.916 14.561 16.375 8.692 10.000
	64	41	18	\$ 3	1		40	4	3	40	40	'	1	21	3 2.9 5	16	14.875
208	1234567890	257 677 434 509 3941 276	77 260 20 11 31 5 9	24 21 18 29 24 18	1	1	3 4 5 0	1 3 1 3 7	1	25 44 31 42 31	4 2 3 3 3 3 3 5 4 6 7 2 3 7 2 3 7		2 1	6 0 2 0 2 2 1	7 9 6 6 1 6 6 1 6 6 1 6 6 1 6 6 1 6 6 1 6 6 1 6 6 1 6 6 1 6 6 1 6 6 1 6 6 1 6	7 7 7 6 3 1 8 5 5 6 1 1 1 7	11.750 10.500 10.406 16.888 26.166 20.000 16.818
	10 11 12 13 14 15 16 17 18 19	36 43 28 43 7 117 89 67 111 38	20 28 19	19 30 12 4 86 55 49 17	1	4	2 2 5 3 2 5 4 1 1 2 6 4 1 0 6 6 4 1 0 6 6 4 1 0 6 6 4 1 0 6 6 4 1 0 6 6 4 1 0 6 6 4 1 0 6 6 4 1 0 6 6 4 1 0 6 6 4 1 0 6 6 4 1 0 6 6 4 1 0 6 6 4 1 0 6 6 4 1 0 6 6 4 1 0 6 6 6 6 1 0 6 6 6 6 6 6 6 6 6 6 6 6	5 2 2 5 7 7		2 4 2	4 2 4 7 5 5 6 7 10 6 3	3 3 7 3 3 4 4 4	3 1 2 1 2 1		4 4.0 8 2.0 3 3 2.6 4 0.1 4 0.0 4 1.3 8 4 2.6	0 9 8 6 3 8 0 16 5 14 1 13	15.312 8.375 10.500 9.666 9.115
	21 22 23 24 25	91 70 78 79 160	22 20 10 21	662	8 3		9 1	1 1 1 2 7 2 7 2 7		7 8 6 7 7 1 7 1 5	1 6 2 7 7 7	1 6		7 6 4 5 5 5 1 4	6 382 2 35.6 6 521	8 6	11.055 8.750 10.900
809	1 2 3 4 5 6	120	27 29 32	97		3	1 1 3 4 1 1 3 4 1 1 3 4 1 3 5 6 6	7 2	4 3 3	4 13 1 11 2 12 8	4 13 3 11 9 11 6 8	3	1 8 3	8 9	5 56.5 3 5.0 3 5.0 3 4 0.8 3 4 1.7 4 8.4	6 2 6 1 9 1	9.390

Table 3.—CHARACTERISTICS OF HOUSING FOR CENSUS TRACTS, BY BLOCKS: 1950—Con.

	Ta	able 3	-CHAR	ACTER	ISTIC	SOF	HOUS	ING :	FOR (CENSU	STRA	C19, .	DI DI	JOCKO:		11.	
		Al	l dwelling i	inits by oc	cupancy		by co	velling ur ndition a ing facili	nd i	Occ	upied dwel	ling uni	ts		ct monthly rent ¹	Value of c unit s	ne-dwelling- tructures
Census tract	Block	Total	Owner occupied	Renter occupied	Vacant non- seasonal not dilap., for rent or sale	Other vacant and non- resident	Number reporting	No private bath or dilsp.	No running water or dilap.	Total	Persons room Number reporting		Occupied by non- white	Number reporting	Average monthly rent (dollars)	Number reporting	Average value (dollars)
209	7 8 9 10 11 12 13 14 15 16	29684497567519747	1863520657	26 32 32 33 33 63 33 19	12111222	1 2 1 4 5 1	868 5344 586 685 685 47	1 4 23 4 7	3 1	27 536 339 561 682 497 46	27 536 338 561 848 445 46	1 3 1 2	i	24 33 21 230 38 63 33 31 18	3650 4406 4571 4711 3410 3989 3612 3996 4006	9 6 17 9 6 12 10 19	8.44.7.46.6.81.6.9.02.9.7.7.2.14.0.0.11.4.1.1.1.2.2.5.6.8.4.2.9.9.9.9.9.9.9.9.9.9.9.9.9.9.9.9.9.9
·	17 18 19 20 21 22 23 24 25	37 478 68 601 82 600 72	155 20 16 16 11 18 17 15	21 425 559 69 409 53	1 2 1 5 1 2 2	1312122	36 47 66 60 81 60 45 60	4 14 7 20 12 3	1 2 2 1 3	36 47 65 56 75 80 58 46 8	36 47 63 55 74 80 51 61	3 2 1 7 1	1 1 11 3 9	3 B 2 6	34.09 37.75 40.69 44.31 40.29 37.46 41.42 37.38 46.48	9 8	8.12 8.71 11.44 15.20 10.68 11.06 9.57
210	1 2 3 4 5 6 7 8 9	41 90 75 42 75 33 126 92 45	20 20 13	292 722 634 604 107 722 84	32 11 11 22 22	1 2 1	90 71 41 71 32	1 11 13 25 13	4 9	123 90 45	40 70 28 120 90 45	3	3	70 62 33 58 24 100 67	3 0.21 3 0.27 2 8.0 0 3 6.4 3 3 8.5 9 3 4.6 7	5 5 5 3 2 8 7 11	8.50 9.01 8.78
	11 12 13 14 15 16 17 18 20	8 9 1 1 1 2 9 4 1 6 6 6 9 7 1 6 9 8	19 23 7 9 124 14 18	5 3 4 2 6 7	1 2 2	3	107 29 41 62 67 57	2 2 3 4 5 5 1 1 1 7 6 6 7 7 2 5	1 1 2 1 2 1 2 1 2 1 2 1 2 1 2 1 2 1 2 1	26 41 63 68 67	105 26 39 56 66 67		1 3 6 3 4 4 4 5 6 6 6 6 6 6 6 6 6 6 6 6 6 6 6 6	8 8 8 2 0 3 2 4 4 4	29.60 36.80 441.6 30.50 31.86 34.39 370.28	10 5 3 5 6 6 7 9 10 9	7.1 11.7 7.8 6.7 7.9 7.8 7.1 8.4
	21 22 23 24 25 26	5 2 6 4 5 3 6 6	1 1 1 1 1 1 1 1 1 1 1 1 1 1 1 1 1 1 1	5 0 4 3 2 8		L 1	5 1 6 1 5 3 6 3 6 4	1 1 5 7 5 5 5 5 5 5 5 5 5 5 5 5 5 5 5 5	7 3 3 1 3	3 6	5 5	7	2 1 1	5 3 9 5 5 5 5 5 5 5 5 5 5 5 5 5 5 5 5 5	7 3419 37.89 3 41.69 7 35.89	9 6	7.5
211		5 5 5 5 6 5 7 6 6 7 6 7 6 7 6 7 6 7 6 7	1 1 1 1 1 1 1 1 1 1 1 1 1 1 1 1 1 1 1	2 4 4 5 6 6 6 6 6 6 6 6 6 6 6 6 6 6 6 6 6	3 3 3 3 5 6 4		1 70 11 3: 11 5: 3: 6 6 6 6 4 7 5	1 6 2 7 1 1 1 8 0 2	3 6 6 4 3	7 5 5 5 5 5 5 5 5 5 5 6 5 6 5 5 6 5 6 5	2 3 7 5 3 3 6 8 5 8 6 9 3	2 7 3 8 8 8 9	1 1 1 1 6 1 2 2	7 3 6 5 1 4 5 5 5 6 5	7 582 7 427 1 351 5 37.7 5 38.6 2 47.0 3 38.9 5 44.7	9 0 9 0 0 9 5 8	3 13.8
	111111111111111111111111111111111111111	1 1 3 3 5 4 5 5 4 5 6 6 9 4	0 1 5 2 3 3 8 1 4 2 3 2 4 1	1 3 3 3 3 3 3 3 3 3 3 3 3 3 3 3 3 3 3 3	7 4 3 5 2 3 1 7	1 2 4 2	4	0 5 3 8 1 4 3 3 2	4 1 0 6 2 1	1 1 3 5 4 1 4 5 5 4 4 1 4 4	0 5 5 4 4 4 5 3 9 5 4	4 1 8 3	1 2 3 1 1 1 2 1 1 7 3 1	0 1 6 3 7 1 5 3 3 3 7 2 6 4 7 2	4 4 8.1	3 7 1 4 2 3 4 1 6 1	9 13, 0 11, 2 11, 8 12, 10, 4 12, 7 12, 7 12,
	5 5					5	2 5 1 9		6		9 4 5 9	9 5	4 4		7 41.3 1 39.1	9	7 14
212		2 6 3 13 4 12 5 11 6 7 7 17 8 17 9 14	8 9 1 1 2 1 6 1 9 3 8 2 2 2	0 9 2 9 3 5 3 13 6 15 5 11	2 5 5 5 9 9 2	3 4 6 1 4 7 6 1	6 1 12 5 12 3 10 5 17 16 12	2 3 4 2 12 3 19 2 19 1 6 3 12 5	7 2 5 2 0 3 6 6 1 5 1	7 6 13 5 11 4 10	8 6 4 13 3 11 7 9 2 6 2 17 8 17	6 6 1 3	222329121611	2 11 6 9 5 6 1 13 1 14	3 41.5 39.3 2 48.1 6 43.5 9 46.1	3 4 5 7 5 2 5 9 1 1 9 8 1 1 1 1	1
	1		0 1	0 5 5 5	5	5 0 1	1 10	0 1	4	6	5 6	55	2	2 5	3 7.3 5 5 3 8.3 5 8 4 0 .3	56 1	7 10 7 10 5 10
		•		•		•	•						1	l l	1	1	•

Table 3.—CHARACTERISTICS OF HOUSING FOR CENSUS TRACTS, BY BLOCKS: 1950—Con.

		Al	l dwelling an	inits by oc d tenure	cupancy	•	All dy by co	velling ur ndition a ing facili	nits nd		upied dwel		-	Contrac	t monthly	Value ² of or	e-dwellin g- uctures
Census tract	Block	Total	Owner occupied	Renter occupied	Vacant non- seasonal not	Other vacant and	Number reporting	No private bath or	No running water	Total	Persons roon	1	Decupied by non-	Number	Average monthly	Number	Average value
legi ^r is ⁿ					dilap., for rent or sale	non- resident	reporting	dilap.	or dilap.		Number reporting	1.51 or more	white	reporting	rent (dollars)	reporting	(dollars)
212	14	114	31	79	3	1	114	7		110	109	1.	1 4	,79	3 3.7 7	13	8,538
第13 (4)	1 2 3 4 5 6 7 8 9 0	173 1033 333 617 518 707	342 157 195 124 128 127	134 64 146 400 25 755 755	2 5 1 1 1 5	3 8 2 2 2 2 3	156 96 30 32 61 46 51 86 71 98	23 30 3 6 4 3	222	168 999 339 45 49 85 71	163 889 328 558 449 844 699	7 6 4 2 1 1 3	25 107 166 1232 86	137 14 168 288 27 20 75 75	39.36 348.4 48.43 44.89 36.92 44.37 47.74 50.80	8 1 i 7 9 4 1 8 1 1 4 6	12.37 5 10.000 8.36 3 7.71 4 8.000 10.91 6 10.12 5 14.33 3
	1234567890 11234567890	26735473365473654	6 18 21 20 19 29 18 7 15	182 1215 1147 1159 1191	2 6 1 1 1 3	1	232 6425 334 450 2339 49	1 9 1 2 1 1 1 4 4	3 1 1 1	240 64353 64353 64353 6435 6445 50	28 24 1 1 5 2 3 3 3 9 4 3 3 4 3 5 4 3 5 4 5 2 3 3 5 9	2 2 1 1	132 199 230 200 220 225	20 40 20 14 18 14 17 19 29	4 9.7 4 7 7 7 4 4.9 5 7 5 8 .8 3 5 7 3 9 .0 4 5 5 7 5 5 5 5 5 5 5 5 5 5 5 5 5 5 5 5	33 93 133 133 153 152 141	15000 12666 10888 101146 11652 11566 10625 11636
を作成 の数では の数では のは のは のは のは のは のは のは のは のは の	2234567890	44 37 105 33 75 57 63 78 50 41	17 122 11 135 14 115 14	263721 603847 61346	1 1 9 1 2 3 1 2 1	1 1 1 2	36 35 103 33 74 56 63 76 49 40	2 7 6 3 4 2 1	3 1	436 952 733 511 749 40	42 344 94 32 66 51 66 48 40	4 1 13 2 1 2 2 2 2 2	26	231128 828 547 4655 7	45.91 54.61 47.39 40.63 43.10 42.97 40.06 40.04 41.82 35.92	66581561227	9,250 10,250 9,700 9,812 9,800 8,916 8,208 9,071
・ 1 日本の日本の日本の日本の日本の日本の日本の日本の日本の日本の日本の日本の日本の日	31 32 33 34 35 36 37 38	10 20 73 102 170 139 20 37	4 6 20 20 31 23 23	6 14 51 78 131 110 16 26	12632	1 2 2 3	10 19 73 94 169 139 20	1 4 16 9 47 15	1 4 3 6 2	10 20 71 98 162 133 18 36	10 19 70 94 161 133 18 36	1 1 1 7 2	6 6 4	136 666 130 109 17 26	3 8.3 3 4 5.0 7 3 7.1 6 4 0.0 3 3 6.2 4 4 5.1 0 3 7.0 0 3 9.0 7	5 7 4 12 4 6	8.700 6142 9.750 10100 9.250 5.833
214 A A A A A A A A A A A A A A A A A A A	1 2 3 4 5 6 7 8 9	117 555 71 101 101 75 74 91 65 126	33 338 338 338 334 334 329 446	801 319 5620 37 640 75	1 1 2 2	3 11 1 1 1 3	113 558 6897 98 74 66 81 62	11 7 7 36 4 1 19 10 7	6 1 6 3 3 4 18 9 7	113 54 71 97 90 74 71 90 64 121	95 87 71 68 88 63	10	69 96 88 71 68 61	3695 5587 5587 5587	3 8.9 6 4 2.9 6 4 4.0 0 4 1.3 3 3 8.8 1 3 3.8 9 3 5.3 6 3 5.3 6 3 3.1 9	17 17 15 15 22 19 17	13698 100866 50963 95563 955630 93896 749
・ 大きない ・ 一 を	11 12 13 14 15 16 17	128 66 43 37 39 30 32	47 29 18 22 16 24 21	816 25 142 25 10	1	1 1 1 1	127 66 42 37 38 30	1 3 10	13 6 1 8	29	65 43 36 38 29	1	29	35 33 14 21	4 5.6 8 5 3.5 8 3 8.0 7 5 1.4 8 3 5.8 0	16 10 17 7 2 7	7.740 8.812 10.830 7.947 8.928 10.600 8.866
215	1 2 3 4 5 6 7 8 9	9 4 2 8 4 2 3 8 3 9 6 3 3 0 8 8 2 1 0 2 4 3	19 16 24 17 14 16 37 20	7 3 9 2 6 1 4 2 2 4 6 6 1 4 4 5 7 2 1	3 1 2 2		88 88 48 39 63 30 81 84 1	2 4 3 7 1	1 5 1 7	2 8 4 8 3 9 6 0 3 0 8 1	2 8 4 2 3 8 3 9 5 9 5 9 5 9 1 0 0 0 0 0 0 0 0 0 0 0 0 0 0 0 0 0 0		3 4 5 3 5 5 5 6 5 5 6 5 5 6 5 5 6 5 5 6 5 6	17 26 7 12 12 14 13 14 15 15 15 15 15 15 15 15 15 15 15 15 15	4 8.4 1 5 1.7 6 4 4.0 8 4 8.5 2 2 9.7 4 6.5 5 5 0.4 4 3.7	7 9 1 8 9 7 2 4 1 2 3 3 2 4	8.000 12.000 10.222 9.444 10.111 9.783 7.673 7.083 9.909
3. N. 13.	11 12 13 14 15 16 17 18 190	77112648225623	20 17 13 18 16 17 22 21 21 17	5 0 5 1 4 0 4 3 1 0 2 4 3 0 4 0 3 0 7 0	2 7 1	1 1 2 2 1 4	7 0 6 5 6 0 5 5 2 7 4 1 5 1	8 7 6 1 2 4 6 7	3 2 6 1 2 4	56 62 4 5 63 5 6	5 5 5 5 5 5 5 5 5 5 5 5 5 5 5 5 5 5 5	3 3 3 3 3 3 3 3 3 3 3 3 3 3 3 3 3 3 3 3		5 43 4 32 6 40 6 10 20 30	3 2.5 4 3.4 4 4.4 4 0.8 4 2.8 5 3 9.9 5 2.3	7 4 5 10 13 10 10 10 11 14 15 15 15 15 15 15 15 15 15 15 15 15 15	
	21 22 23	6 1 5 0 3 3	27 25 14	3 2 2 5 1 7		1	30	1	1) 50)	1 1	5 3 3 3 4 2 6 1 6	4 41.7	5 14	8,964

Table 3.—CHARACTERISTICS OF HOUSING FOR CENSUS TRACTS, BY BLOCKS: 1950—Con.

		Al	l dwelling	units by or d tenure	cupancy		by co	velling undition sing facil	ınd	Occ	cupied dwe	ling uni	its		ct monthly rent ¹	Value ² of o unit s	ne-dwelling- tructures
Census tract	Block	Total	Owner occupied	Renter	Vacant non- seasonal not	and	Number	No private bath or	No running water	Total	Persons		Occupied by non-	Number reporting	Average monthly rent	Number reporting	Average value
			occupied	occupied	dilap., for rent or sale	non- resident	reporting	dilap.	or dilap.		Number reporting	or more	white	, op 0	(dollars)	reporting	(dollars)
215	24 25	6 4 5 3	20 14	4 4 3 8	1		6 3 5 3	1 3	1	6 4 5 8	64 50	6	2° 3	4 2 3 9	3 6.7 3 3 7.4 6	16 6	8.1 5 6 7.3 3 3
216	1 2 3	78 38 58	11 6 8	61 28 47	5	1 4 1	7 B -3 6 5 7	1 5 6	1 2	7 2 3 4 5 5	7 2 3 2 5 4	8	· ·	63 23 38	47.42 33.17 29.34	9	9,444
	2 3 4 5 6 7 8	28 80 100 49	13 29 24 18	15 50 71 30	3	1 2 1	26 78 99 49	15 13	3	2 H 7 9 5 4 H	27 79 94 48	3 5 1	5	14 47 65 28	3 8.7 1 3 3.9 3 3 8.8 4 3 8.7 5	1 2 1 5 7	10,375 8,866 7,875 7,526
	8 9 10	3 39 30	7 8	31 21	1 1	2	3 H 3 O	4		1 3 ក 2 9	27 29		3 1	19 21	3 3.4 7 3 3.4 7	3 4	7,071 8,333 8,125
	11 13 14 15	3 5 1	1	34			34			3 5	34			31	4 3.9 3		
	1 5 1 6 1 7 1 9	15 36 34	5 8 4	10 27 30	1		15 36 33			1 5 3 5 3 4	15 34 34	1		10 26 27	27.40 35.19 43.37	3 8	12.333
	21 22 23	20 6 47	1 9	1.6 6 3.7	3	1	19 6 46	6	3	17 6 46	1.6 6 4.5		2	1 8 4 3 4	2 8.7 7 3 5.0 0 3 5.3 2	5	7.20(
	2 4 2 5 2 6 2 7	61 36 10	13 15 2 3 9	4 5 2 1 8	×	1	61 35 10	B 3	8	5 H 3 6 1 0	56 35 10	2 1	1 4	46 19 8	5 4.6 3 4 0.4 7 3 6.3 7	10	7.421 7.200
	2 8 2 9 3 0	1 A 46 19 7 1	3 9 3 7	14 36 16 64		1	18 46 19 71	1 1	1 5 1 1	17 45 19 71	17 45 19 71		1 3 5	13 33 16 62	28.38 34.12 35.93 35.22	5 1 6	5.68 (7.50 (
217	1 2 3	99 91 40	3 4 4 0 2 4 2 5	6 3 4 7 1 5	2 2 1	3	9 B B B 4 O	1 1	1 1	97 87 39	96 86 32	3	9 3 4	62 48 16	4 0.3 2 3 8.6 2 3 9.1 8	17	6.017 9.008
	123455678	3 6 4 0 2 8 2 9	25 27 12 12	1 0 1 3 1 5 1 7	1 1		36 40 27 29	5	1	35 40 27 29	3 4 3 8 2 7 2 9		5 8	9 12 14	37.88 38.08 46.71	19 23 21 12	8.55 8.23 8.73 9.22
	8 9 10	3 5 3 3 5 2	26 26 23	11 7 27	1 2		35 33 50			3 4 3 3 5 0	34 33 50	1	2 4	17 10 7 27	3 9.8 8 5 1.0 0 4 0.0 0 3 5.5 9	10 23 20 15	7.900 9.152 8.473 8.540
	11 12 13	121 118 96	4 4 2 8 3 5	71 86 59	4 2 1	2 1 2	119 118 96	1	1	115 114 94	114 114 93	2 1 1	1 1	73 85 58	4 3.3 8 4 8.5 2 3 7.0 6	19 14 23	8.08 4 9.00 0 8.93 4
	14 15 16 17	97 92 84 50	36 36 18 26	5.8 5.5 6.5 2.3	1 1 1	1	96 92 79 49	3 4	1 4	94 91 83 49	87 89 79 49	1 1 2	3	57 56 59	3910 4294 3740	17 23 11	8.823 9.153 7.836
	18 19 20	5 3 4 5 2	2 5 9	36	1		53 45	s	s	5 2 4 5	52	1 3	1 1	23 27 35	3 2.6 5 3 6.5 5 4 2.0 5	19 17 6	9.05°2 9.176 9.583
	21 22 23	9 0 5 8 4 4	14 28 14	7 4 3 0 2 9	1	1	8 9 5 8 4 2	5		88 58 43	86 58 43	s	1	73 30 29	3 8.7 5 3 9.8 0 4 4.6 2	6 1 6 9	8,916 9,000 10,555
	24 25 26 27	34 27 18 30	6 9 4 13	16 13 15	1	1 1	34 27 18 30			3 4 2 5 1 7 2 8	34 23 17 27	1		28 14 13 15	3 8.3 9 4 2.4 2 4 2.0 7 4 8.2 6	4 6 2 5	11,750 9,583 8,800
218	1 2 3	152 43 99	2 4	138	112	1	152	8 12	12	140	139	1 1	1	142	4 5.3 5 3 3.3 3	1 3	18833
	5 6 7	99 64 88	17 21 17	77 74 46 79	1 1 1 1	3	94 99 64 85	27 23 1 2 2 2	27 8	9 4 9 5 6 3 8 6	8 0 9 5 6 3 8 2	2 1 1 2	8	74 71 45	37.52 38.43 43.77	5 9	8,30 C 9,33 3 8,111
	10	127 83 136	37 38 45	85 41 90	3	1	117 81 136	1 2	1 2	122 79 135	112 75 135	1	10	79 84 38 86	3211 4139 3968 4036	17 19 28	5,441 8,015 8,160
	1 1 1 2 1 3	218 1 40	38 15	174	5	1	215	5	1	212	210	1		171	38.70	18	7.361
	14 15 16 19 21 22	79 18 14 39 30	19 6 6 5	57 11 7 34 30 71	1	1 1	79 18 14 39 30	1 4 5	1 4 2	40 76 17 13 39 30	40 76 15 12 38 30	1 2 2	1 1	22 56 11 6 33	3845 2935 3936 4266 3754 4120	16 4 3 2	7,388 8,281 9,125 6,000
	23	94	39 43	41	1 2	1 1 4	102	3		105 80 89	102 80	2	2	6 B 4 1	36.88 41.95	18 22	9,777 9,068 10,433
	25 26 27	243 139 122	32 19 32	202 119 85	1 1	5	199 137 118	110	11111	234 138 117	230 136 117	1 3	4	197 117 84	4 8.4 5 4 1.3 1 3 6.9 4 4 2.0 2	15 4 8 16	18750 11500 11812

Table 3.—CHARACTERISTICS OF HOUSING FOR CENSUS TRACTS, BY BLOCKS: 1950—Con.

		Al	l dwelling	units.by oo			All de	velling u	-14-		·····	****		T. C.	1950—Co		
and the second			411	- есниге	Vacant		plumb	ing facili	ties	Oc.	Persons		its -		et monthly rent ¹	value of o	ne-dwelling- ructures
Census tract	Block	Total	Owner occupied	Renter occupied	non- seasonal not dilap., for rent or sale	Other vacant and non- resident	Number reporting	No private bath or dilap.	No running water or dilap.	Total	Number reporting		Occupied by non- white	Number reporting	Average monthly rent (dollars)	Number reporting	Average value (dollars)
218	28 29 30	176 64 150	3 15 5	164 47 141	3 3 3	2	176 64 150	4	1	167 62 146	167 62 146	1 1 1		171 48 140	40.24 48.33 41.65		
219	123 456 789 10	4851159187 12759187 1277 127	5450604452 111452	42 103 153 125 21 50 96 149	8 3 10 3 3 3	1 6	44 1145 1550 304 668 1176	28 54 47 52 93 34 32	6 2 1 19 8	477 117 168 1456 31 64 121 161	460 110 166 113 450 644 118 161	H 9 14 13 6 18 13 6	1. 3 5 6	1151239 151339 1905 154	2008 9454 94536 2445 3445 3449 3724 3724 3446	1 3 5 12 7 8 6 11	12333 12666 85683 73557 97550 118334 10333
	112 123 145 167 1189 120	410 8666 406 1063 441	3 18 18 21 8 1 11 15	36 537 344 328 104 52 364	2 8 1 1 2	1	39865588 337644 81	20 60 27 14 20 2 15 19 18 35	2 2 1 2 2 5	39 71 655 409 1043 447	39 71 655 407 103 439	63 4 1 2 13 4 3	2 4 4 1 1	37 54 35 33 37 104 49 360	355285 356285 3005 401359 401359 3044 35740	1 5 8 1 2 8 2 2	8.200 10.000 7.983
	2123 223 225 226 229 231	34832711290 14842882490	295 871 9617	29 136 77 31 18 69 105 129	3 3 1	1 1 2 11	31 144 80 42 27 80 79 120 48 19	33 29 79 11 19	23 1 8 78 3	31 145 82 39 25 70 121 40	30 141 82 39 25 61 78 121 46 19	6 9 1 4 4 4	2 1 3	28 132 74 31 13 41 66 98 32	425987398735635505432575	1 4 7 1 7	12000 13000 29285 13071 10625
	334 335 336 337 338 40 412	7820066923 6312459456	105565923114	5373573 12472487	1 2 1 3 1	1	666099556917557	3 4 2 3 2 2 1 3 4 5 2	1 1	66 38 12 19 40 59 47 49 61	657 119 40 55 94 47 49 61	1 1 1 2	1	5684 12221 459243 4046	32.60 32.75 57.75 60.52 41.60 45.84 61.32 41.63	2 1 1 9 4 2 4 7	16000 24.500 7.000 9.357
	4 3 4 4 4 5 4 6 4 7 4 8	63 118 30 19 17 40	17 14 6 3 4 5	46 100 24 15 12 35	1	1	60 113 30 19 17 38	7 1 1 14	1 1 1	63 114 30 18 16 40	61 109 30 18 16 38	2	104	46 99 24 15 12 3	40.82 45.01 39.54 41.73 30.50 27.60	4 8 3 3 2 3	11.250 10.375 23.333 6.333
220	12356790112	5629434356 7573127923	6 1 3 1 2	6 4 8 8 7 3 1 8 6 8 4 8 2 3 2	1 2 1 4 5 3	1 1 1 2 1	72 550 739 1439 256 9256	60 166 307 133 233 589 203	1 28 21 5	655 777 1141 6802 8823	65 54 71 37 130 67 86 22 32	19 6 2 10 3 1 15 17 4	9	61 65 65 11 12 68 23	3140 2743 2695 2695 2854 2855 2855 2857 2455 2455 2455 2455 2455	1	
	14568923456	81 938 77 128 14 19 121	2111111	77 91 36 67 116 13 17	9 1	2 1 9 2	78 95 36 37 126 14 19 119	1 40 26 1 51 70 13	1 40 26 1 47 5 1	77 93 37 36 117 13 4 18 119	74 93 36 3 68 115 13 4 18	3 1 5 1 6	2 1 7	78 89 35 115 115 17 116	4 4.0 3 3 5.4 0 4 3.4 0 2 7.8 1 3 4.2 8 2 9.1 5 3 5.0 0 4 3.6 4 3 7.2 8	1	
	27 28 29 30 31 33 33 33 35 36	8 52 1552 8 52 1552	1 2 422	8 4 5 8 3 9 3 5 5 9 5 5 9	3 1 1	3	8 5 5 2 6 7 4 6 2 2 4 5 2 2	2 2 2 6 3 1 7 2 9 1 9 9	1 2 1 4 1	8 8 5 5 5 1 8 5 1 9 7 5 7 1 2 1	8 A S S S S S S S S S S S S S S S S S S	1 6 1 1 6 3 3	3 2 2	5 2	2 2 3 0 4 2 2 5 2 8 6 1 2 7 8 5 2 1 0 0 3 3 5 4 5 2 8 2 6 2 2 9 8 9	2 2	-
	37 38 39	21 5 6	1	16 5 5	3	1	20 5 6	1 H 2 6		1 7 5 5	1 5 5 5	1		1 6 4 5	2 6.3 7 1 3.7 5	1	- And the state of

Table 3.—CHARACTERISTICS OF HOUSING FOR CENSUS TRACTS, BY BLOCKS: 1950—Con.

		A	ll dwelling ar	unita by o	ecupancy	· · · · · ·	by ec	welling u indition of ing facil	and	Oc	cupied dwe	lling un	its		et monthly rent!	Value of unit	one-dwelling structures
Census tract	Block	Total	Owner occupied	Renter occupied	Vacant non- seasonal not dilap., for rent or sale	Other vacant and non- resident	Number reporting	No private bath or dilap.	No running water or dilap.	Total	Persons roos Number reporting		Occupied by non- white	Number reporting	Average monthly rent (dollars)	Number reporting	Average value (dollars)
880	1234567890 44444567890	18 18 37 28 11 4	1 2 1 3	3 16 8 32 5	2221	3	38 182 36 2	15 5 35 1	1 3 29 1	4 16 10 33 8	16 10 33 3	2	1	3 17 10 31 3	38,33 21,88 36,70 25,16 40,33		
	5 1245678903 45	112 112 16 15 15 16 15 15	2 4 2	4 385 108 105 132 673 45	4 1 2 1 2 1	1 1 5 1	8 29156558904 1116658904 48	1 8663 2 158 121 17	1 6 4 3 1 4	4 2 8 4 1 8 4 1 8 1 1 5 6 3 2 8 6 1 5 6 3 5 4 5	8 428 108 108 108 108 108 108 108 108 108 10	1 1 1 1 2	10	3 6 8 1 1 1 6 6 4 2 7 9 3 1 3 4 2 1 4 1 4	27.00 30.80 33.88 33.88 33.83 27.80 33.98 24.46 28.16	2 2	9,33
221	65 123457 890 111	19 57621 10 18 773953	1 2 3 4	16 5336 2513612 251322	2 3 4 1 5 3 3	1 12 2	1 8 7552 B73943	17 14 38 16 57 19	9 24 13 22 11	1 45 6 75 3 6 2 5 1 3 2 3	16 5445 27536132	5 6 4 11 3	ī	1 7 5327 55285 261323	3.5.8 3.5.7.8 3.5.7.8 3.5.7.8 3.5.9.9 3.6.0.5.8 3.6.0.8 3.0.0.8 3.0.0.8 3.0.0.8 3.0.0.8 3.0.0.8 3.0.0.8 3.0.0.8 3.0.0.8 3.0.0.8 3.0.0.8 3.0.0.8 3.0.0.8 3.0.0.8 3.0.0.8 3.0.0.8 3.	1	
	12345678901 111221	1767755255 857755255 23	111361128	1 1 65 51 37 130 23	1 8 9 1 3	æ	1 3 7 8 5 5 4 1 5 5 3 5 3 2 5 3 2	5 47 14 30 26 12	8 7 1 1	1 27 7 8 7 5 7 8 1 4 2 2 4 6	1 755842 46	8 1 0 8 4	108	1 12619632 44033 240	36.58 28.33 33.32 31.20 30.52 34.23 30.31 28.04	3 4 1 1	7.1.6 ; 8.00 (
	3456789618	440 606 1033 1031 171 147 8	57 24 18 19 1	32256175343 76175343	3 1 2 7 2	12 3 1 2 2	44 5522 1022 811 737 14 7	23 48 14 34 33 11 10 34	256924213	2720965458 10761158	357299553458	75 15 19 15 15	1 2 3 0 1 0 3 9 2 3 3 2	28 075191624275516242	51.60 37.03 37.72 32.12 30.18 31.35 37.94 24.87 30.58 33.00	4 3 7 7 7 7	6.756 9.833 7.773 6.781 9.714
	334 35 36 37 38 39 40	356 511 147 865 175 117	2 5638225	32 5 42 137 74 149 72 12 95	1 1 3 6 1 7 1 1 3	1 1 3 4	35 49 139 136 173 81 15	19 10 64 61 126 20 8	5 5 3 1	3 4 57 1 4 3 777 1 5 7 7 4 1 4 1 0 0	3 4 5 4 6 1 4 2 7 7 1 5 6 7 4 1 0 0	313686419	5 . 1	31 5 44 127 73 142 76 13 98	27.96 23.00 31.02 29.51 27.93 35.07 46.03 33.61 37.43	2 1 1 1 1 1 5	3 5 4 0 0
2 2 2	13 4 56 7 8 9 10 11	1 0 1 8 6 4 6 0 1 1 1 1 0 2 4 4 3 3 2 3	7216222512	76 4 79 36 89 76 39 20	7232	2 2 1 1	101 84 42 9 11 100 44 22 23	151333 224499	2 2 2 2 2 2 2 2 2 2 2 2 2 2 2 2 2 2 2 2	9 5 6 0 2 6 2 1 1 1 1 1 1 1 1 1 1 1 1 1 1 1 1 1	936 791 110 115 441 22	6 10 1 13 2	29	78 66 78 35 4 9 71 39 119	367.4.28 67.4.28 46.2.04 40.2.9.9.8 311.9.8 469.4.2	311311311	20.333
	123 147 189 120 123 223	116 117 73 59 43 27 24	1745532754 2	988863117928 98863517928	6444111314	1 1 1 1	111734B3644 542644	320 39 35 15 17 18	7 2 6 1 8 6 1	108 108 119 169 169 169 169 169 169 169 169 169	106 105 113 69 33 58 423 22 29	8 12 11 6 1 3	404447955	98669176912	3.50.4.4.4.4.4.4.4.4.4.4.4.4.5.0.6.4.4.4.4.4.5.5.5.5.5.5.5.5.5.5.5.5.5.5	7 7 12 1 1 2 1	6.500 6.342 7.041

LOS ANGELES, CALIF.

Table 3.-CHARACTERISTICS OF HOUSING FOR CENSUS TRACTS, BY BLOCKS: 1950-Con.

alpha et		Al		inits by occ d tenure	npancy	1	by con	velling un adition as	its nd	000	upied dw		nits	T	Contrac	t monthly		ne-dwelling- ructures
Census tract	Block	Total	Owner occupied	Renter occupied	Vacant non- seasonal not dilap., for rent or sale	Other vacant and non- resident	Number reporting	No private bath or dilap.	No running water or dilap,	Total	Person roo Number reportin	0m 1.51	wn	on-	Number eporting	Average monthly rent (dollars)	Number reporting	Average value (dollars)
322	25 26 27	8 2 5 9 1 8 2 3	16 6 . 3	65 47 13	4 1	1 2 1	81 59 18	3 4 4 3 1 0	10	81 53 16	80 53 16		5 4	1 6 2	61 47 13	3 4.7 0 3 9.5 7 3 6.1 5	5 22	11.083
	28 29 30 31 32 33	114 94 58 16 31 116	26 24 2 25 15	19 77 66 58 13 24 93	1 7 2 4 1 1 6	1 2	23 114 81 52 15 28 116	19 41 39 36 49	36 17	103 103 54 159 108	103 84 53 15 26	1	2 5	9 5 1 2 2 1	19 81 64 54 13 24	41.94 32.46 35.17 36.77 29.30 35.12 29.98	1 12 6 2 2	8.041 5.483
	356 378 339 40 41 423 444	295 744 241 244 386 331	21 11 35 53 2	27 57 20 36 21 34 228 25	4 1 2 4 2	s	2 9 7 3 1 4 0 2 4 3 7 2 4 2 9	25 8 10 16 8 4 2	5 2	955 63114 83219 23232	2 5 7 8 4 1 4 8 5 3 3 5 9 5 9 5 9 5 9 5 9 5 9 5 9 5 9 5		1 1 1 2 1 3 8 4 6 1	6 3 1 8 1	2 499614275 2 51323222	37.81 416.38 26.221 33.44 31.70 28.45 32.48 35.24	2 4 2 2 1 2 1	13.000
223	1233456789 10	45216491660 14660	7 8 8 7 7 12 17 3	37222 222 219 2156 801 410 49	1 1 2	6 3 6	411 311 26 346 1005 459 50	14 15 21 6 18 10 24 10 46 36	10 18 18 16 16 4	4 4 3 0 3 0 2 6 2 8 6 9 7 4 4 6 0 5 0	2 6 9 4	9 0 6 1 6 1 5 4 1 1	3 4 2 1 3	3221 120 37 14 5	321 217 1184 157 157 159 459	3 8 1 8 4 0 9 5 2 4 .8 0 2 9 .7 8 2 8 .5 5 2 8 .4 6 3 3 2 2 3 2 0 .6 9	23 6 12 8 133 1	8.333 7.583 9.587 10.461 10.000
	112345 1156 1168 1190 21	19 376 137 451 1663 29	5 15 3 7 9 3	17 31 74 10 37 12 13 6 8	1 4	3 1	19 37 96 13 45 21 15	1 4 5 5 1 3 1 1 0 5 1 4	1 3 8 5	176 893 441 166 139	1 4 2 1	6 9 3 3 1 6 6 3	2 1 4 2 3 1	3 3 3 2 2 2 2 2 3 2 3 1 5 6 1 1 8	7250712685 25	26.70 25.43 36.40 38.70 23.13 53.26 22.00 70.00 35.56	7 2 4 6 2 2 2	8.333 9.114 5.500 7.500
	2345678901	47 22 56 40 58 27 5 9 9 8		1 4 1 5 0 6 5	1 1 4 5	15	40 56 28 175 93	1 10 26	2	16:	2 2 4 4 7 5 7 2 3 1 6 9 8	0 5 7 3	2 3 1 1 1 6 5 1 4 9 1 4	20 130 22 36 65 18	42 16 34 33 14 156 667	30.60 30.14 37.86	3 3 5 17 11 6 8	8.666 6.833 4.000 7.1147 8.2766 6.412 9.250
	3 2 3 3 3 4 3 5 3 6 3 7 3 8 3 9	8 6 9 3 3 9 4 4 4 6 2 9 7 7 8 8	11 20 12 17	59 30 31 25 17 59	1	1	3 6 4 4 4 5 2 9 7 1	10 5 13 10 7 20	13	9 3 4 4 2 7	092596	14 17 189 14 189 170	65712276	17727026326326719	28 27 24 16 52	26.1 31.60 30.53 36.16 40.00 4 21	7 17 5 9 5 14 6 7	8.055 8.535 9.000 12.333
224	1 2 3 4 6 7 8 9	2 3 6 2 1 2 5 6 2 1 2 5 6 1 2 1 2 1 2 1 2 1 2 1 2 1 2 1 2 1 2 1		5 7 1 7 1 2 4	1 1		1 2 3 4 3 5 5 5 5 5 5 5 5 5 5 5 5 5 5 5 5 5	3 2		2 1 2 3 3 5	1 5 5	4 5 7 23 11 23 33 8 21	1 3 2 2 5 5 1 6 3	24 12 10 23 33	1 2 2 3 4 6	1 8.6 2 1.3 7 4 0.0 8 2 5.6 4 2 1.0 8 3 8.3 5 3 0.8	3 0 2 8 8 2 4	7.500 8.000
	11 12 12 12 12 12 12 12 12 12 12 12 12 1	3 10 1 1 1 1 1 1 1 1 1 1 1 1 1 1 1 1 1 1	7 1 2 3 3 3 3 3 3 3 3 3 3 3 3 3 3 3 3 3 3	7 7 7 3	3 2 7 9 9 7	3		0 4 6 7 4 1 1 1 2 3 3 3 3 3 3 3 3 3 3 3 3 3 3 3 3	6 2	1 1 1 1 1 1 1 1 1 1 1 1 1 1 1 1 1 1 1	0 7 9 4 4 19 1	46 98 7 8 14 14 09 14	67222162	3 2 6 6 1 1 1 1 1 1 1 1 1 1 1 1 1 1 1 1 1	7 7 7 7 4 7	0 32.2 3 48.6 7 38.5 7 43.7 8 46.6	7 1 1 2 1 2 1 1 1	5.000 1 4 7.185
	8 8 8 8	3 4 3 5 2 7 1	2 0 3		1 3 9 1		2 2 1	2 2	o I a	ō s	30	29 22 29 29	3 3 1 1	2	7 1	1 175 8 194 8 431		1 3 8.333 2 1

Table 3.—CHARACTERISTICS OF HOUSING FOR CENSUS TRACTS, BY BLOCKS: 1950—Con.

hiproteschiaeurichtea			enementario di Santo		STANSFORM STANSFORM		ALTERNATION OF THE PARTY.	relling un	r		•••				t monthly		ne-dwelling-
		Al	l dwelling t	inits by oc d tenure	cupancy		by co	ndition a ing facili	nd	Occ	upied dwel		ts		ent ¹	unit st	ructures
Census tract	Block	Total	Owner occupied	Renter occupied	Vacant non- seasonal not dilap., for rent or sale	Other vacant and non- resident	Number reporting	No private bath or dilap.	No running water or dilap.	Total	Persons roon Number reporting		Occupied by non- white	Number reporting	Average monthly rent (dollars)	Number reporting	Average value (dollars)
224	29 30 31 32 33 33 35 35 37 38	386 179 856 3895 15	111 123 123 133 168 169 169	260 353 654 336 3169	1 1 2	1 1	36 41 179 71 48 53 88 15	23 26 39 22 28	21 23 38 21 21	345 1793 541 638 15	34579012243 553243	8 11 1 8 3 2 4 1	351 179 783 565 385	2283226013369 33319	4 1.50 37.4.26 3 4.6.6 3 6.2.0 3 5 6.7.3 3 7.5.4 3 2.4.20 4 5.6.6	5 4 11 4 7 6 13 2 7 2	3,200 9,250 6,270 6,270 6,000 9,330 9,300 4,480
	39 40 41 42 43 44	1 5 11 21	4 3 13	1 8 7		1	5 11 21	4 9 16	4 9 16	5 11 20	5 11 20	1	4 1 3	1 8 7	28.12 24.71	10	5.50 6.20
225	1 2 3 4 5 6 7 8 9	74 550 38 24 46 17 35 90 59	27 22 6 11 6 4 133 9	459 165 134 130 743 29	1 2 3 3	1 1 1 6	71 50 37 24 43 17 29 75 41	17 10 37 8 3 18 19 15	10 33 33 126 4	700 38 215 417 384 538	71 48 38 20 437 31 83 55 37	8 4 4 4 3 3 1 1 2 7 6	48 24 10 23 8 25 17	40 29 14 17 32 11 30 69 43	4 1.9 2 4 4 4.9 3 3 5.4 7 4 22.1 5 2 6 7 0.6 2 3 0.5 8 3 4.5 6		8.1.0 7.96 7.81 7.66 7.1.2 7.00 7.90 8.58
	112 113 114 115 1167 118 119	568 672 953 557 777 91	12 20 22 20 18 16 18 16 15	437 427 427 337 47 558 70	1 1 2 1 1 4 2	3 3 1 1	545724 6955 567799 7799	12 17 51 19 4 18 16 7	12 4 20 5	5 7 4 6 7 5 5 5 5 5 5 5 5 5 5 5 5 5 5 5 5 5 5	5 4 6 2 8 7 3 5 5 4 4 7 2 2 8 6	6 1 8 2 4 4 7 1 3 6	4 2 5 7 8 0 5 2 4 5 4 1 4 6 4 5	438 446 3346 557 4665 70	38.58 57.96 39.75 40.65 39.56 31.47 30.78 40.40 40.32	7 6 5 8 11 9 4	7.88 7.42 6.83 6.12 6.87 13.36 9.55 7.62 15.71
	21 22 22 24 25 26 27 28 29 20 20 20 20 20 20 20 20 20 20 20 20 20	627 647 647 648 548 574 75	20 13 117 118 120 12 113 19	444 5289 50 460 50	1 1 1 5 1 1	1 1 1 1 2 5	614 647 647 450 37 54 75	5 16 7 9 15 7 8 11	1 16 6 9 8 14 2 3	617 622 45 47 55 42 57 69	59615454545595729	5 2 1 5 2 3 1	37 48 38 35 29	390 497 2265 3237 551	3 3.3 0 4 5.3 0 3 64.5 5 4 8.5 0 4 7 2.9 5 3 8.9 7 2 8.8 4 3 9.6 8	5 5 5 14 9 8 3	7.41 8.10 7.76 8.64 8.11 9.12 9.66 8.92 6.37
	31 32 33 34	59 64 51 19	21 15 6	48 40 33 13	8	2 1 3	5 7 6 1 5 1 1 9	10 15 18 8	13 17 8	57 61 48 19	57 59 48 19	1	4 5	37	3 5.1 5 3 5.0 5 3 5.6 7 4 6.5 3	12	8.4.1 7.5 6.6
226	1 2 3 4 5 6 7 8 9	1637 477 2623 87618	67 19 317 327 223 12	10 26 27 18 36 54 65 73	1 1	3	75 90	33 12 9 16 30 18 9 16 18	3 12 18 13 29 17 56 5	163 466 271 692 768 85	1 6 5 2 4 6 2 7 6 9 2 7 9 7 6 8 7 8 4		1 2 1 2 3 1 5 2 2 5 4 6 0 0 2 9 1 7 9 7 3 8 8 8 3 4 8 3	262 189 651 552	23.33 247.00 333.66 40.55 351.47 47.38 41.38 40.30	19 15 3 19 16 7 6 10 7	6.50 5.86 5.66 3.10 6.44 7.3 7.60 7.70 7.8
	112 113 1145 1157 1189 221	91 860 60 13 32 29 54 90 83	11 13 18 20 27	16 35 68 55	1 1 1	1	83 60 60 12 31 28 54	11 22 5 24 19 12 36	3.8	894 856 6013 331 882	5 6 6 0 1 3 3 0 2 9 5 3 8 7		9 8 42 13 5 6 7 5 3 1 2 9 4 4 8 5 7 9	54 30 36 4 19 16 34 68	2 9.2 5 3 3.5 7 2 9.4	11 13 12 7 7 7 8 10 7	7.2
	2334 234 234 2367 2367 2390 331	6 H 7 6 1 0 B 1 1 9 5 7 5 7	24 22 19 50 25 19	4 3 5 4 8 8 6 6 3 0 3 5 3 4 4 7	1 1 2 2 3	1 2 1 2 1 2 1 2 1 2 1 2 1 2 1 2 1 2 1 2	65 75 106 116 56	19 26 33 47 6 9	2.7 4.5 5 9 3 7		66 76 107 118 55 56	1	7 8 6 6 7 5 1 1 5 4 1 5	4 0 5 3 8 6 6 6 3 1 3 4 3 2 4 7	38.6 32.7 36.8 45.9 39.3 39.0 37.4	0 14 2 10 7 9 9 22 0 16 8 14 0 8	5,3 5,9 8,0 7,1 8,5 7,7 6,4
	3 2	4 9 2 H				1	49	37			49		3 4 9	35	2 9.8 4 0.0	5 4 0 10	4.9

LOS ANGELES, CALIF.

 T_2 ble 3.—CHARACTERISTICS OF HOUSING FOR CENSUS TRACTS, BY BLOCKS: 1950—Con.

		Al		units by oce d tenure	cupancy		by co	welling us ndition a ing facili	nd	Oc	cupied	dwelling	unit		Contrac	et monthly		one-dwelling- structures
Census	Block				Vacant non-	Other		No	No		Pe	rsons per	l.			Average		
tract		Total	Owner occupied	Renter occupied	seasonal not dilap., for rent or sale	vacant and non- residen:	Number reporting	private	running water or dilap.	Total	Num	mer ~	51 r	Decupied by non- white	Number reporting	monthly rent (dollars)	Number reporting	Average value (dollars)
226	34	59	19	39	1		5 H	7	3	58		57	5	5 8	39	3 6.7 6	12	5.716
227	1 2 3 4 5 6 7 8 9	41 407 57 47 71 75 67 36	118799120990	260 355 357 454 466 254	1 1 4	1 1 2 1	40 40 57 45 47 69 73 64 36 6	11 13 3 17 18 12 12	1 3 1 2 9 6	378 528 446 666 745 54		368 352 446 534 465 763 446 536 446 536 446 536 544	1 3 5 2 5 7 6 8 9 5	3 6 3 7 5 2 3 8 4 0 2 7 4 2 2 7 5 4	29 28 35 37 47 51 42 42	39.75 36.85 43.02 44.93 46.75 36.02 31.06 42.45 44.30	4 2 6 2 7 1 2 2 1 2 2 9 4 7 7	5.750 9.333 7.928 7.166 6.416 6.944 7.125 7.000
	1123145116118190	51559944537 537	12 10 8 13 6 5 22 12	57 27 37 37 37 41 17	1	1 3 2 2 1 1	5 40 34 44 43 35 14 64 32	10 2 16 14 9 3 9	59 4551465	59 39 34 44 37 46 31 36		59 342 427 145 165 163	4 2534563	41 28 6 34 12	24 36 28 30 9 43	5020 3029 5516 42132 3253 3011 3373 3552	6 2 4 6 2 1 3 9	7.615 6.777
	22334455678990	78741553 66741553 445	17 23 20 13 12 21 11 18 16	2 1 1 4 4 9 6 4 4 4 8 8 4 4 8 8 4 4 8 8 4 4 8 8 4 4 8 8 4 4 8 8 4 4 8 8 4 4 8 8 4 8 4 8 8 8 4 8 8 8 4 8 8 8 4 8	4 3 2 3	3	5 5 5 4 4 3 4 2	7 9 12	3 5 2 5 4 6	3 5 5 5 5 4 6 4 6 4 6 6 6 6 6 6 6 6 6 6 6	55	37 64 652 554 555 40 41	4 6 2 5 6 5 1 4 2 3	62 63 53 53 53 49 32 31	45 45 38 25 33 44 24 23	36.75	1 1 1 2 4 5 5 5 5 5 5 5 5 5 5 5 5 5 5 5 5 5 5	6.812 8.322 5.750 5.614 7.7500 6.808 6.125
	31 32 33 34	65 72 43 150	18 13 21	39 51 21	5 8	. 3	64	32	1 2	5 6	7 4 2	56 61 42 148	6 4 1 t	5 3	5 4 20	30.98 43.35	5 4	6.875
228	1 2 3 4 5 6 7 8	5 8 4 7 4 2 2 9 2 7 3 5	191 22 22 22 21	37 38 26 18 7 5 1 13	1 1	1	406	5 4 4 4 4	5 1 3 1 3	5 4 2 2 3 3	2 7 7 2 9 7 5	927928 35534287405			234	381 360 3926 420 480 606 572 504	1 1 2 2 2 2 2 2 2	7,950 7,250 7,800 7,617 7,055 2,10,954 0,10,400 0,11,300
	1123115	3 9 2 6 1 1 1 2 2 2 1 1 1 2 2 2 1 1 1 2 2 2 1 1 1 2 2 2 1 1 1 1 2 2 2 2 1 1 1 1 2	17 16 16 18 19 19 19 19 19	2016	1	1	1 2 2 2	8 1 9 4 2 7 7		2 1 2 2 2 1 1 2	7 6 1 8 4 2 7 7 3 2	35 11 18 22 16 16 21				4 3.9 3 46.7 3 8 3.3 1 4 8.5 5 0.3 2 6 0.0 4 5 5.7	6 1 0 1 3 1 0 1 5 1	8 15375 7 10071 120559 13000 11308 5 11483 110545 7 11323 9 10058
	2 2 2 2 2 2 2 2 2 2 2 2 2 2 2 2 2 2 2 2	1 1 1 1 1 1 1 1 1 1 1 1 1 1 1 1 1 1 1	2 1 1 1 1 1 2 2 3 3 3 3 3 4 3 5 1 1 2 3 5 1 1 2 3 5 1 1 1 1 1 1 1 1 1 1 1 1 1 1 1 1 1 1	3 1 9 1 1 2 2 3 3 4 5 6 6 6 6 6 6 6 6 6 6 6 6 6 6 6 6 6 6	1 2 4 8	3	1 3 2 2 3	9 1 4 0 9	- }	1 1 1	9 9 1 4 5 0 0 5 0 5 0 5 0 5 0 5 0 5 0 5 0 5 0	19 11 14 30 30 26 31 168		1		1 2 2 1 2 3 7 37,3	1 2 2 2 2 2 2 2 2 2 2 2 2 2 2 2 2 2 2 2	7 11.470 9 12.111 9.875 2 9.333 88 10.035 88 10.821 10.821 12.714 13.333 10 13.200
	3 3 3 3 3 3 3	1 2 3 3 5 5 5 4 5 5 6 6 7 8 9 7	762 23 23 25 35 35 25 25 25 25 25 25 25 25 25 25 25 25 25	0 1 1 1 1 1 1 1 1 1 1 1 1 1 1 1 1 1 1 1	7 4 9 6 5 9 1	1 2 1	3 4 5 3 4 5 4 4 7 7	0 6 0 6 1 1 0 0 3	1 4 1 5 1 6	1 4 1 5	37 35 46 30 30 34 40 41 41	36 35 45 35 39 51 40 38 70			1 1 1 1 1 1 1 1 1 1 1 1 1 1 1 1 1 1 1 1	5 1.1 5 6 6 1.1 6 6 1.2 6 6 1.3 6 7 3 6 1.3 6 8 4 2.3 6 8 2 8.3 7 3 7 3 8 3 7 3 7	66 62 64 64 62 64 64 64 64 64 64 64 64 64 64 64 64 64	28 1135° 22 10401 25 10481 25 10481 25 979 30 806 30 843 769 807
	1 4	1 3 2 3 3 4 4 3 5 2	9 2 1 2 1 2 4 2 7 2 5	4 1 2 8 1	3 9		2 3 3 4 3 3 4 3 4 3 4 3 4 3 4 3 4 3 4 3	9 0 0 12 15 15	1	1	37 31 40 34 27 25 25	35 31 40 34 26 25 24		1		12 43. 7 48. 12 73. 8 54. 3 47. 3 59.	.75 .66	16 9.50 17 8.41 8.73 8.73 8.73 9.02 10.22

Table 3.—CHARACTERISTICS OF HOUSING FOR CENSUS TRACTS, BY BLOCKS: 1950—Con.

	T	able 3	-CHAR	ACTER	RISTIC	S OF	HOUS	ING :	FOR (CENSU	S TRA	CTS,	BA RI	JOCKS:	1950 — Co	n.	
TO AT STATE OF THE COLUMN SERVICE SERV		Al	l dwelling (units by oc d tenure	cupancy		by co	velling ur ndition a ing facili	nd	Occ	upied dwel	ling uni	ts		ct monthly rent ¹	Value ² of or unit st	ne-dwelling- ructures
Census tract	Block	Total	Owner occupied	Renter occupied	Vacant non- seasonal not dilap., for rent or sale	Other vacant and non- resident	Number reporting	No private bath or dilap.	No running water or dilap.	Total	Persons roon Number reporting		Occupied by non- white	Number reporting	Average monthly rent (dollars)	Number reporting	Average value (dollars)
228	4490123455 5555555555	307525810 3311225810	21 10 11 18 24 19 10	11 9 7 4 4 1		2	330 17 14 22 25 18 21			30775225 11225 1210	300 155 225 171 20			11 8 4 4 1	4 6.3 6 5 3.6 2 4 3.6 0 4 4 .2 5 3 7 .5 0	18 16 7 10 15 24 18 10	10,722 10,656 13,571 10,350 11,479 11,822 11,825 13,150
229	1 2 3 4 5 6 7 8 9	34 356 266 278 285 281 208	19 17 17 19 20 25 23 23 23	15 34 18 7 63 25 10 204	1 1	1 1 1	34 55 35 26 27 26 27 28 31 198	3	3	3 4 5 1 3 5 2 6 2 8 2 8 3 1 2 0	341 355 266 27 28 31 20	1		15 35 19 7 5 3 2 5 10 4	37.86 34.87 45.14 39.40 56.00 125.20 54.10 54.98	13 9 18 18 21 22 18 2	7.807 8.888 9.666 9.388 9.4309 8.561 8.577
	112 13 14 15 16 17 18 19 20	25 153 190 40 122 29 16	14 7 16 16 23 12 25 24 12	10 7 6 3 10 26 4 5	1	1 1	25 13 23 19 30 40 12 28 28 16	1	1	2 4 4 2 9 0 9 9 2 9 9 6	24422 190 33129 286	1		7 7 6 3 10 24 24 3	47.57 27.00 38.83 31.66 44.50 58.16	1 6 0 4 5 5 2 2 3 1 2 3 1 2 3 1 2 3 1 4 5 5 2 3 1 4 5 5 2 3 1 4 5 5 6 6 6 6 6 6 6 6 6 6 6 6 6 6 6 6 6	9.500 10.333 10.630 9.642 10.500 11.625 11.105 9.013 8.336
	1234567890 22222222222	17 26 29 24 14 37 32 10	152 262 2133 1133 239 25	2 4 2 16 10 3 9	1 1	1	17688824 114 137 106			1768833373306	17688 2833 137 206			1 4 3 17 10 3 9	8 0.0 0 5 0.0 0 8 5.0 0 5 8.7 0 6 0.0 0 6 7.4 4	1900244895 113131	11.708 10.289 11.100 10.300 12.333 11.5205 13.194 12.888 12.740
	3123 333 335 335 337 339 40	691 110 243 47 49 333	58 108 221 431 4312	1112225521	1 3	1 1	69103227 11032247 4993	1.		69 110 23 46 45 33 33	6911043 11043 452 4533			11121233321	7 0.00 8 5.6 6	580 1082 202 442 259	14.400 12.750 12.750 14.253 12.2916 15.476 10.99
	443 445 445 445 445 445 445 445 445	267 277 284 244 239 421 27	222222222222222222222222222222222222222	3 3 2 1 2 12 17 2 6	1 1 1	1 1	26477722448217	1 1	1 1	257 277 227 223 234 342 196	257 2553 2553 257 26 26		1	4 3 2 1 2 1 1 5 1 6	5 6.25 4 4.33 5 6.23 5 6.40 4 8.33	25 25 21 21 21 18	9.712 10.473 9.140 9.532 12.08 5 11.366 11.166 10.000 9.97
	1234567890 555555556	221079 22337 229 3374 3333	141 220 200 244 28 24 28 27	8 9 9 7 5 1 1 9 1 0 6 8	3 1	1 2	22 31 307 26 38 37 34 34	1.	1	220 297 255 37 344 35	22987 22987 2274 3574 355	1 1 1		7 10 9 7 6 10 9 8 6 8	4 9.28 4 91.0 3 9.4 4 4 5.1 4 3 7.5 0 4 1.5.0 3 5.2 5 3 7.1 6 4 9.3 7	11 17 16 19 24 28 21	11291 10773 9082 10216 8.236 8.600 8.952 9.200 9.858
	654 665 666 667 669 71	301 314 423 639 667 603	2707422552011 55011	3 11 18 10 4 7 5 8	3	1 2 1	30 31 33 40 65 67 60 23	1	1	30 31 34 42 657 59 69 23	30 31 34 42 627 59 659 22	1		3 1 7 18 9 3 9 6 7 2	4 0.0 0 4 0.57 4 5.38 4 3.88 4 6.6 5 0.1 1 4 4 7.4 2	28 22 18 53 53 60	9.185 9.051 9.305 9.305 9.371 9.386 9.745 11.549
	72 73 74 75 76 77	24 26 22 27 28	21 23 21 27 28 7	3 2 1	1		23622789			2 4 2 5 2 2 2 7 2 8 9	23			3 1 1 2	5 0.0 0	20 24 17 27 27	13,025 13,525 12,605 13,705 14,705 14,835

Table 3.—CHARACTERISTICS OF HOUSING FOR CENSUS TRACTS, BY BLOCKS: 1950—Con.

Control of	:	Al	l dwelling an	-			All dy	velling u ndition s ing facili	nits nd	The second	upied dwel			Contra	1950 — Co	Value ² of o	ne-dwelling - ructures
Census tract	Block	Total	Owner occupied	Renter occupied	Vacant non- seasonal not dilap., for rent or sale	Other vacant and non- resident	Number reporting	No private bath or dilap.	No running water or dilap,	Total	Persons roon Number reporting	1.51 or more	Occupied by non- white	Number reporting	Average monthly rent (dollars)	Number reporting	Average value (dollars)
229 50 83 83 83 83 83 84 84 84 84 84 84 84 84 84 84 84 84 84	77901234567 88888888	1'43 310 18 117 186 335	1496981158398	3 4 1 2 3 2 17		1 1	1433 199 187 186 305			142 330 28 118 231 335	141 330 18 17 186 29 35			3 4 1 1 2 1	78.33 84.50 59.00	12769758297 1118297	12.8375 13.315 13.278 12.2883 12.3333 12.5364
	8902345697	29 21 12 10 4 27 2	27 15 11 2 3 4	2 6 1 4 8			28 21 12 6 10 4			29 21 18 10 4	28 21 11 6 10 4	1		3 6 1 4 8	81.16 59.25 80.62 61.33	19 13 9 1 4	12.763 13.615 14.611 14.250
230-A	1 2 4 5 6 7 8 9 10	822 119 129 159 550	588 122 115 137 545 49	7 7 9 2 3 1	70 3 2	15	83 420 12 11 28 15 57 56 50			827 337 125 125 17 57 550	825 3 12 115 125 77 555 50			7 8 9 1 3	7130 8988 10833	3912 111 282 129 546 48	37.875 120.37 10.966 14.909 17.925 16.277 11.220 11.987
	123 1145 115 117 118 1190 21	38 23 20 12 8 17 6 25 4	37 22 19 11 2 7 4 22 3	1 1	1 6 10 1 1	1 1 2	38 20 12 8 17 25			38 23 19 11 27 42 3	38 23 19 11 2 7 4 22 3			1		37 22 19 11 3 10 4 22	12.356 13.163 14.263 15109 18.500 175.500 175.506 14.250
	23 4 5 6 7 8 8 3 3 3 3 3 3 3 3 3 3 3 3 3 3 3 3 3	5 3 6 2 3 2 5 2 6 3 8 2 4 2 7 2 2	34 116 228 155 322 241	15 1 1 3 2 3	8	1	5852568472 31222322222222			3963 2129 1258 2472 222	3962957472 21237472	1 1		1 19 2 2 3 1	75.00	54528555841 148185888	1 4.833 1 4.821 1 0.366 1 7.068 1 7.661 1 6.339 1 1 1.827 1 1 6.23 1 2.13
	33 34 35 36 37 38 39 40 41 42	49 542 42 34 17 31 42 38 39	46 50 40 39 34 17 30 41 35 38	1 3 1 3 1	1	2	493 42 41 34 17 30 42 38			473 442 34 17 31 411 38	47 53 41 42 34 17 30 41 38			1 3 1 3	81.56 93.33 84.00	450 450 450 450 450 450 450 450 450 450	11023 11170 11921 11846 12247 118503 10437 11108
	4456445644905555	42 32 26 42 31 37 50 42 36	422 234 335 117 44 38 34	23 4 23 6 4 23			42 32 26 41 37 137 42 42 36			42 32 26 42 37 11 37 50 42 36	42 32 26 41 31 37 49 42 36			1 3 2 6 4		422 338 334 117 438 34	10126 10571 10095 12710 10358 110013 10623 10376 11829
	5555555556666	39 45 45 32 4 14 5 23 60 42	35 44 43 31 12 12 8	2 1 1 1 15 14	2 1 1 5	1	95442445592 1 2542	2	2	37 45 44 32 12 23 59	37 45 43 32 4 12 23 59	:	1.	1 1 14 14 1	8 5.3 5 8 2.1 4	37 43 43 31 135 8 36	11.848 10.306 11.016 11.825 11.861 12.580 10.797 10.997
	63 64 65 66 67 68	4 4 4 6 4 3 1 9 2 0 3 1	41 44 46 39 19 16 28	3 4 1	1	2	44 46 43 19 18 30	1 1	1 1	4 4 4 2 4 2 9 2 9 2 9	4 4 4 4 2 1 9 2 0 2 9			3 4 1	100.00	19	11434 11791 12333 11884 11187

Table 3.—CHARACTERISTICS OF HOUSING FOR CENSUS TRACTS, BY BLOCKS: 1950—Con.

		Al	l dwelling an	units by or d tenure	cupancy		l by co	velling u ndition s ing facili	nd	Occ	upied dwel	lling un	its		et monthly ent ¹	Value ^s of o unit at	ne-dwelling cructures
Census tract	Block	Total	Owner occupied	Renter occupied	Vacant non- seasonal not dilap., for rent or sale	Other vacant and non- resident	Number reporting	No private bath or dilap.	No running water or dilap.	Total	Persons room Number reporting		Occupied by non- white	Number reporting	Average monthly rent (dollars)	Number reporting	Average value (dollars)
230-A	690 7712 773 7745 7777 778	4337028988 3328988 331	4356265829 435222 529	1 1 2 3 4 2	2	1 3 1 2	390 335 330 288 331			403 377 272 288 288 361	39 337 27 28 28 28 36 31	1		1 1 2 2 3	91.66	40 334 26 30 26 30 28 32 32 32	1146 1157 1286 1285 1486 1286 1128 1128 1128
	80 81 82 83 84	18 26 19 8 18	12 25 17 8 17	2		6	18 26 19 8	1	1	12 25 19 8 18	12 25 19 8 18			1		12 25 17 8 17	13.54 13.60 11.88 13.40 11.88
	85 87 88 89	1 8 10 11 12	5 9 9 12	1 2		2	7 10 11 12	:		6 9 11 12	6 9 11 12			. 2		5 9 12	10.60 9.98 10.48 10.45
	90 992 993 995 996 998 999	19 20 11 25 14 16 14 21 26 18	188 1122 122 169 150	1 2 2 2 5 10 8	1	And the second s	19 20 11 23 14 16 14 21 26 18			190 114 14 14 14 21 25 18	19 20 11 24 13 16 14 25 18			2 2 2 4 11 8	8 3.2 5 7 7.6 3 7 2.5 0	18 11 12 11 11 11 11 11 11 11 11 11 11 11	10.92 110.7 13.55 12.46 11.51 10.42 11.38 9.53
	118 123 124 126	9 2 2 3	5	1	2	1	9	1		6	6	1		2	•	5	9.80
• •	128 130	1															
230-B	1 2 3 4 5 6 7 1 1 1 2 3	87 6 92 10 7 614 294 132	5 7 6 8 12 9 6 33 4	1 39 243 114	79 1 535 38 4	7 9 4	87769210761432132	1	1	7 7 6 8 12 10 6 72 247 124	57 68 120 72 246 124	1.		79 1 48 278 116	7 3.6 8 8 3.5 6 7 6.5 6 8 4.9 7	5 7 6 9 12 9 7 5 5 2	17.00 19.64 20.16 20.00 18.85 16.88 17.78
	14 157 18 190 21 22 23	18 30 12 39 93 46 397 20 14 24	49 11 35 88 45 337 18 13	13 19 2 1	1 1 25	1 2 4 1 3 1	180 129 393 46 397 20 14 24	1.	ם	178 117 389 45 359 144 24	17 28 11 379 45 359 19			14 20 1 1 28 1	7 6.5 7 7 8.1 0	11 34 87 45 343 18 13	1486 1135 135 122 138 98
	256789 2789 3312335	2 H 2 9 7 5 5 0 2 4 0 6 3 1 1	27 19 55 47 41 40 24 12	1 1 3 1 2		1	2 8 1 9 5 5 0 4 2 8 3 8 1 2			28 19 56 50 42 40 26 12	28 19 550 42 40 25 12	1 1 1		1 3 1 2	7 7.3 3	27 19 555 47 41 40 24 12	9.5° 9.8° 9.7° 9.5° 10.9° 8.3° 8.4°
	367 378 378 401 443 443 445	25 40 39 36 30 81 42 40	24 37 35 32 20 8 102 16	1 3 4 4 4 1 0 8 2 6 3 0	1 1	3	25 40 39 30 20 8 21 42 39	1	1	25 40 39 36 20 810 42 39	25 40 39 36 20 89 20 439	3 2		1 3 4 4 108 26 31	8 4.3 3 1 0 2.5 0 7 4.7 5 7 0.3 1 5 7.5 3 5 7.0 9	237 35 32 20 8	11.2 11.9 11.0 10.0 10.1 10.4 10.2
	4 6 4 7 4 8 4 9 5 0 5 1 5 2 5 3 5 4	28 64 17 14 12 8 11 17	11 88 17 14 10 8 11 16	16 36 2	1	1	28 64 16 14 12 8 11 17			27 64 17 14 12 8 11 17 8	27 64 17 14 12 8 11	1		17 36 2	5 4 .9 4 5 8 .0 8	17 14 10 8 11 15	10:1 11:1 11:5 11:6 14:3 14:4 13:7

Table 3.-CHARACTERISTICS OF HOUSING FOR CENSUS TRACTS, BY BLOCKS: 1950-Con.

		. A	ll dwelling an				All di	velling u ndition s ing facili	nits and		rupied dwel			Contra	1950 — Co	Value' of o	ne-dwelling- tructures
Census tract	Block	Total	Owner occupied	Renter occupied	Vacant non- seasonal not dilap., for rent or sale	Other vacant and non- resident	Number reporting	No private bath or dilap.	No running water or dilap.	Total	Persons roon Number reporting		Occupied by non- white	Number reporting	Average monthly rent (dollars)	Number reporting	Average value (dollars)
230-B	55689012345	24 33 33 35 30 31 20 31 10 9	241 3324 3136 200 18	1 1 2 1			241355 3355 1201 109			2413353 13353 12311 2311 19	24 33 33 33 33 23 23 21 20 21		1	1 1 3 2	8 5.O O	24 31 31 334 13 159 20 10 8	1 4 4 5 0 1 3 7 8 2 1 2 5 2 2 1 2 8 2 9 2 1 1 5 8 3 1 2 1 2 2 3 0 1 1 2 2 3 0 1 1 3 8 2 5
	667890123 7723 7777	42975534055 3333333333	31 38 334 332 333 333 335 335	1 1 2 2	1	1.	529 377 353 344 355 355	Provided Without the country of the		429 533 333 333 333 335 335 335 335 335 33	42965333055 5333333333		5	1 1 2 2		3185588803558833535	11466 10684 11088 110677 11381 12266 122530 12300
	76 778 79 81 82 83 84 85	359 30 14 14 31 335 3	3389 123 134 301 331 312	1 1 1 3 2	1 1	1	359 379 14 22 33 35 35 35		-	359 329 124 231 335 335	359822 282 134 134 355 33			1 1 1 3 2	110.00	389 1389 124 332 331 31	13030 13328 133393 132076 11800 11958 12083 123438 123638 12903
e v	8 6 8 7	21 17	20 16	1 1			21			2 1 1 7	21 17			1 1		20 16	13325
230 ÷ C	1	. 3		s		1	3	s	2	2	s		***************************************	1			
230-D	1234567890	152 612 40 548 417 3433 3135	8 140 24 28 329 3312 2120	3 3 0 1 6 2 6 1 6 1 2 1 1 1 1 0	1 139 2 1 1	3	15 612 40 53 48 41 341 341 35	1	3	14 470 40 54 48 41 341 341 34	14 470 40 54 48 41 37 340 12	1 1 1	1	459 16 26 16 12 11 111	73.16 79.50 73.56 70.48 75.16 71.54 71.50	7 62 10 15 15 36 132 13	10485 10733 11340 9.680 12220 10175 9.697 10200
	1234567890	5458397018 2839418	5 3 7 4 17 21 27 36 38 27	1 3 1 2 2 2	1	1	56 14 57 23 23 37 40 8	1	1	54 10 17 23 23 36 39 28	54 10 4 15 23 27 36 39			2 7 1 2 2 1	8 0.7 1	5 4 7 4 17 27 36 39 27	10440 10285 10375 10482 10995 10859 11272 11415
	1254567890	11663445229 1145343229 11	8333100290 1453100290 2230	23 33 5	1 1 1	1 2	11 16 46 54 34 22 29 31			10443343552291	10 14 422 544 335 22 29 30		1	3 3 5 1	108.33 94.33 82.60	9 14 44 51 419 12 29 20 30	11422 11453 11445 11568 110345 10046 10049
	33334567890 3333333333340	2176510927 23422452227	0076579815 2552252222	2 1 10 4	1 1		22 31 47 26 25 41 29 22 27			217 47651 2317 2317 2319 2327	22 31 47 26 25 41 29 28 22 27	1		2 1 9 4 1 1	68.55 80.00	2096570915 20096570915	11220 10723 11740 11740 11218 10220 10833 10980
	412 443 445 445 447 449	310 224 161 331 2973	2842 2240 3308 222	3 6 1 2 1 1	1	1	31 30 24 151 331 29 27 23		Control of the Contro	303 60 23 130 23 29 73	31 30 23 16 30 31 29 27			3 6 1 2 1 1	8 6.6 6 6 6.6 6	26 24 21 15 15 28 27 22	9.907 9.587 10.5792 10.822 10.8150 9.925 9.545

Table 3.—CHARACTERISTICS OF HOUSING FOR CENSUS TRACTS, BY BLOCKS: 1950—Con.

			dwelling t		TO STATE OF THE PARTY OF THE PA		All dv by co	velling ur ndition a ing facili	nits nd		upied dwel			Contrac	1950 — Co	Value ² of o	ne-dwelling ructures
Census tract	Block	Total	Owner occupied	Renter occupied	Vacant non- seasonal not dilap., for rent or sale	Other vacant and non- resident	Number reporting	No private bath or dilap.	No running water or dilap.	Total	Persons room Number reporting		Occupied by non- white	Number reporting	Average monthly rent (dollars)	Number reporting	Average value (dollars)
230-0	012345690 555555556	22 30 177 40 40 126 1	28 28 136 339 131	1251 515 15	15	1	22 30 17 37 40 40 14 26			22 30 16 37 39 34 186	22 30 16 37 39 34 14 26			1 2 2 1 6	9 %.5 0 6 8.1 3	21 28 11 36 40 27 13	10.38 11.03 110.86 10.85 11.88
	62	31	30	1			31			31	31	1		1 1 1 4	69.28	29	11.74
	67 68 69 71 72 73 74 75	42 33 49 23 51 23 20 37 27	24 15 31 15 49 21 20 31 27	1 4 1 7 1 5 7 1 1	3 1 1	1 1 2	42 33 47 23 51 22 20 37 27	1 1 1 1	1 1 1	3 4 6 20 0 20 5 7 2 7	3 8 8 6 2 0 2 0 2 0 5 5 5 2 2 0 5 5 5	1		17 14 7 1 1	7 0.41 6 6.85 7 8.57	16 8 50 21 20 31 26	10.1 10.0 10.2 10.3 10.3 10.1 10.2
	777890181234888888	24 33 33 17 47 49 40 25	218 3317 97 44572	3 21 5 9 5 3 3 3 3 3	2 1	1 1	205338 2166698 44094405	1 3	3	24 333 28 146 90 40 25	20 38 33 28 146 90 48 40 25			2 2 1 4 8 1 3 1 3 2 3 3 3	65.00 77.10 81.70 93.33 86.56	186 137 168 245 24 32	10.3 10.4 10.5 10.4 10.2 11.7 11.4 11.9
	86 87 88	36 51 40	34 50 38	2 1 2			3 6 5 0 4 0			36 51 40	36 51 40	1 2		1 1 2		34 50 38	10,5 12,2 10,6
	89 93 94 95 96 97 98	160 160 21 81 22 45	137 6 21 7 20 43	23			159 6 21 8 22 45	2	3	160 21 8 22 45	160 6 21 8 22 45	2		1 9 1 2 1	5 9.5 7	127 6 21 7 20 43	9.2 9.0 9.0 8.0 8.4
	99 100 101 102 103	49 75 28 31	46 28 19 24 4	45 7 7 1	3 3		49 75 28 31 5	3	. 2	49 73 26 31 5	49 73 26 31 5	3	1	3 48 9 7 1	6 6.3 3 4 8.4 3 3 8.8 8 5 0.0 0	46 23 19 23	7.7 8.3 6.6 7.5 7.6
	105 106 107 108	3 5 6 5 12	2 1 1 5	1 2 2 3 3 5	1 1 2		5 6 5 7	1 2	1	4 4 10	4 4 4 7	1	1	1 3 4 4 3	3 8.6 6 4 7.7 5 4 5.2 5 3 0.6 6	1 1 3	14.1
231	1 2 3 4 5 6 7 8 9	758 74 966 765 5648 60	45 41 37 46 30 21 12 23	8461846867 223742846867	1 1 1 1 3	1 2 3 1 1 2 2	756 736 855 766 506 438	1 1	1 1	73 65 73 87 64 74 47 43 860	73 64 73 85 64 74 47 48 58		1	284 339 336 407 2823	4 0.2 5 4 1.0 9 3 8.8 4 5 4.3 8.5 5 2.4 4 3 9.4 2 4 1.2 2 4 5.7 8	30 20 31 27 15 10 7	7 A 8 8 8 8 9 3 1 0 6 9 3 1 0 4 9 1
·	112 123 14 15 16 17 18	49 38 47 37 29 44 25 15	21 19 20 14 16 15 12	24 18 27 157 27 3	1 1 7	1	48 38 46 36 29 445 15	1	1	45 37 46 36 29 43 185	46 35 29 43 17			27 17 28 16 15 28	5 1.0 3 4 0.8 8 4 9.4 3 6 0.4 8 7 4.8 0 4 5.0 0	8 11 8 9 12 12	9 r 8 i 11 i 11 i 12 i 12 i 12 i
	20	15	1 3 3	14	1		15			15	7			14	4 0.0 7		28.
	22 23 24 25 26 27 28 29	35 22 47 31 36 38 26 27	178350311 23503114	7 3 3 5 6 4 5 3	1	1 1 1	21 47 31 36	1		3 2 4 2 1 4 6 3 0 3 6 3 7 2 6	23 20 45 30 36 37	:	1	7 1 2 2 4 5 1 3 2	4 1.4 8 6 0.6 3 5 7.7 5 5 9.8 0 4 3.3 3	16 19 24 30 32	26: 12: 14: 12: 10: 10:
	31 32 33 34 35	39 33 37 36 48	3.6 2.6 3.0 4.6	3 6 1 0 6 2	1	1.	3 8 3 3 3 7 3 6 4 6			39 32 36 36 48	3 9 3 2 3 6 3 6			2 6 10 6 2	5 9.1 6 3 7.8 0 6 1.1 6	3 4 2 6 2 1 2 6 4 3	9,

Table 3.—CHARACTERISTICS OF HOUSING FOR CENSUS TRACTS, BY BLOCKS: 1950—Con.

	<u> </u>		ll dwelling				All d	welling u	nite						1950 – Co		
e garante de la companya de la comp La companya de la companya de			an	d tenure	· ·	· ·	by co	ndition z ing facili	ınd	Occ	upied dwel		ts		et monthly rent ¹	Value ² of our unit st	ne-dwelling- ructures
Census tract	Block	Total	Owner occupied	Renter occupied	Vacant non- seasonal not dilap., for rent or sale	Other vacant and non- resident	Number reporting	No private bath or dilap.	No running water or dilap,	Total	Persons room Number reporting		Occupied by non- white	Number reporting	Average monthly rent (dollars)	Number reporting	Average value (dollars)
231	36 37 38 39 40 41	84 58 111 94 94 116	68 38 60 65 70	15 20 49 32 84 45	1	1 1 2 1	82 56 108 93 91 110	1 5	5	83 58 109 92 93 115	83 58 108 90 91	1		15 18 45 28 27 41	4 5 2 0 3 9 1 6 3 9 8 4 5 1 6 0 4 5 1 8 4 0 8 2	61 35 43 53 47 58	8,978 9,148 8,797 8,877 8,772 8,082
232 	1 2 3 4 5 6 7 8 9	28 28 30 31 33 33 37 57	21567 2277 2287 2272 23743	7 3 4 9 4 6 5 7 1 4 3 7	1 3	2	28 28 30 361 311 334 39 75	1 1	1	28 28 30 36 31 33 34 38 70	27 27 30 36 31 31 33 38 68	1		63394556 1438	37.66 56.66 31.66 40.75 57.40 57.40 593.33 45.5	12255656685 22656685	9.694 9.522 8.972 9.200 9.200 9.519 8.811 7.748
	112 112 114 115 116 117 118 119 20	863 440 553 499 561	24 23 10 26 21 31 32 315 14	60 47 33 38 33 2 8 17 20 46	1 6 1 1 4 1	1 1	85 70 44 70 54 33 42 49 59	1 1 1	3	84 703 464 53 408 560	849 434 544 533 485 560	1 2	1	61 48 32 42 32 18 18 23 45	3959 4035 5631 4926 4368 7375 9338 6934 3953	17 10 4 15 11 22 28 25 34	8,39 4 12,430 12,750 8,406 9,345 13,627 15,167 15,120 14,764 8,114
	2234567890 2234567890	85 445 72 72 19 27 30 22 12	22 12 19 30 31 16 25 27 17	60 214 38 403 23 52	1 1 3 1	1 1 1	853 453 72 71 19 86 30 82 12	1		8333 438 71 197 30 22 12	82 32 458 70 18 27 30 22	1 1	1	61 224 3.9 4 0 3 2 2 5 2	49.39 56.04 58.41 45.89 48.65 65.00	12 6 9 21 25 16 24 27 17	7.208 8.333 7.333 7.666 7.612 7.5366 8.229 7.511 7.430
	31 324 35 38 39 40 41 42 43	30 38 19 81 45 31 37 39 33	237 226 133 225 246 29	7 32 4 46 22 63 11	3 2 1	1	30 38 19 80 44 31 37 38	2	2	30 30 28 16 79 44 31 37 37	29 30 21 17 43 23 37 33 33	2		62 27 48 22 53 134	34.00 61.42 50.22 63.27 52.20 30.00 30.41 37.25	21758624457 212322	8.23H 9.44H 9.120 8.750 10.791 9.345 9.245 10.080 9.351
	44564456445555555555555555555555555555	30 22 25 30 52 41 31 18 39	2627304385 4327367	6 6 1 1 5 2 3 1 2	2 1 1	1 1	30 22 25 30 52 40 31 18 38	3 3 1 1	2 2 1 1	30239 2239 540 318 37	302 2239 251 400 1837	1 1 1		4 7 7 11 5 2 3 11	31.25 58.14 39.71 50.72 59.00 53.33 35.45	2252838383838117	9.830 9.204 8.6730 8.7547 7.644 7.8030 8.7000 7142
	5 4 5 5 5 6 5 7 5 8 5 9	25 17 7 97 70 77	12 12 6 15 24 18	12 5 1 82 46 59	1		25 17 7 96 69 75	6 22 3	1	24 17 7 97 70 77	24 17 7 97 70 77	2 2 2		13 5 1 81 46 57	37.00 31.80 38.37 41.80 52.08	11 12 5 9 10 10	8,227 8,70H 7,100 8,388 8,050 9,000
233	12345678910	46 30 31 330 366 363 260	21 26 27 21 29 30 316 17	254 4 10 168 78	1	1	460 311 330 335 335 336 234 20	1 1 1		30 31 31 30 36 36 23 20	45930 331 336 233 230	1 1		2 5 4 4 4 9 1 6 7 7 7 8 4	4 6.0 0 4 5.0 0 3 7.7 5 5 0.0 0 4 2.6 6 5 2.8 5 4 9.2 8 3 3.2 5 4 8.7 5	126799751144	10.791 12.884 8.870 8.300 8.424 8.800 11.096 8.727 8.607 7.714
	112345567199 1100	26328631900 100	14 30 13 7 26 13 7 5	77 379 111 200 196 462 511	1 5		21 68 31 18 432 61 10 20	1 4	1 1	21 67 32 18 46 32 46 10	44		3	7 37 19 9 19 18 59 2 51	5 2.3 3 6 5.4 5 6 3.2 0	22 12 4 22 7	8.000 7.895 11.083 7.250 8.472 8.142 10.714 13.375 14.142
	21	21	15	5	1		21	1	1	20	80			. 5	5 0.8 0	11	6,772

Table 3.—CHARACTERISTICS OF HOUSING FOR CENSUS TRACTS, BY BLOCKS: 1950—Con.

		Al	l dwelling i	inits by oc	cupancy		by co	velling ur ndition a ing facili	nd	Occ	upied dwel	ling uni	its		et monthly rent ¹	Value ^t of or unit st	ne-dwelling ructures
Census tract	Block	Total	Owner occupied	Renter occupied	Vacant non- seasonal not dilap., for rent or sale	Other vacant and non- resident	Number reporting	No private	No running water or dilap,	Total	Persons room Number reporting		Occupied by non- white	Number reporting	Average monthly rent (dollars)	Number reporting	Average value (dollars)
233	2345678901	1215280545	1462 1462 1462 1469 1498 1498 1498 1498 1498 1498 1498 149	489749256			12152805 12352805 2232 233	2	2	8415880543 1838888888	84158A0533 183888888	1		478649256	4 5 7 0 0 6 5 8 2 5 4 2 6 0 0 0 0 0 0 0 0 0 0 0 0 0 0 0 0 0 0	11 14 18 16 17 15 16 17	7.9(10.44) 94.1 92.8 8.86 9.66 11.60 12.63
	3334 335 336 337 339 441	19 180 204 234 103 103 235	103 130 139 221 101 108 3	83 17 9 88 52	2 2 13	1 1	198 204 125 123 1010 235	1 2	1	11214619035 12381225	18 160 14 26 39 103 25	1 1		10 100 100 5	4 0.1 2 4 5.2 5 5 4.1 6 4 6.1 0 7 0.1 2 6 8.0 0	7 15 12 18 21 10 15	10.35 10.75 10.36 10.35 12.75 13.75
	423 443 445 446 447 449 551	23 824 297 284 227 284 223 244	17 121 214 192 223 221 24	6 53 3 4 8 5 2	17	1	23 81 24 29 27 28 23 23 23 24	1 1	1	354887782743224	255 248 287 272 243 224			5 5 9 2 4 8 4 2	7 2.4 0 7 2.3 3 3 1.5 0 5 1.2 5 5 3.2 5	15 11 23 17 19 22 23 21 24	130 150 100 100 110 115 102 120 107
	2345678901 5555566	221 277 277 277 273 2873	190522349 2222222 19639	3 1 1 5 4 3 4 2 3	1	1	221 277 226 226 226 226 226 226 226	1	1	22167 2277 2277 2273 2263	21 265 265 265 265 265 265 265		1	3 1 1 3 3 3 4 2 3 4	51.66 48.33 65.00 71.33 56.25 66.66 82.50	1806223377589	10.0 11.5 10.7 10.2 12.3 13.8 15.2 11.0 11.6
	623 645 667 667 689 71	23035 235 237 235 235 235 235 235 235 235 235 235 235	1591 2365 2365 1825 14	5 8 61 2 2 2 1 4 21	11	1	200 335 25 266 183 235 35	1 2	1	20 27 82 24 28 27 18 23 35	24 28 26 18 23 29 35		L	5 8 6 1 2 2 2 4 21	5 0.0 0 5 8.7 5 8 1.2 5 4 9.0 0 4 2.8 0	22 25 24 18 22 24 13	108 1249 1349 1349 1159 156 154
	72	22	80			2	52			80	20					\$0	14.0
234	1 2 3 4 5 6 7 8 9	19 34 31 45 42 31	24 25 25 15 14 26 28 37 28	18 31 16 4 19 5 15 4 3	1.	1 2	37 17 33 26	4		4 2 5 6 4 5 1 9 3 3 3 1 4 3 4 1 3 1 2 8	55 44 19 33 31 43 41 30	•	1	17 31 15 4 19 5 12 4 3	4 5.58 4 0.67 4 0.3 3 3 3.2 5 3 1.8 4 5 8.60 6 0.9 1 4 4.00 2 8.1 2	11 18 15 12 24 26 37 25	9.4 9.7 9.4 9.2 10.9 10.1 11.3 9.0 9.2 9.1
	1123 1145 11567 1189	25 31 42 42 32 27 33 43 41 45	39 29	10	1	3	20 23 35 39 30 27 33 40	1 1 1 1 1	Î	2 4 3 1 4 1 4 2 3 1 2 7 3 0 4 3 4 1 4 4	31 40 42 31 27 30 43 41		1 4	3 5 5 3 3 6 6 9 1 9	3 6.6 6 5 1.8 3 4 1.8 3	23 36 39 27 24 17 30 23	1 0 A 9 5 9 5 8 8 9 A 9 7 9 0 8 7 9 1 8 4
	223 223 223 225 226 228 230	5 9 4 9 2 6 3 2 4 2 4 3 2 8	27 37 24 22 27 39 37 25	2 1 2 5 3 3 3 6	1		4 8 5 8 4 9 2 4	2		476950R3488	5 7 4 9 2 5 3 0 4 2 4 2 8 4 2 8 2 8		1 2		4 6.4 7 3 8.3 6 4 3.0 8 4 3.3 3 4 1.8 3	20 27 14 21 27 37	9.5 10.0 9.2 9.9 10.5 9.3 10.1 9.5 9.5
	31 32 33 34	4 4 2 4 4 0 4 8	18 34	6			4 0 21 3 5 3 6			4 1 2 4 4 0 4 6	. 41 84 40		2	18 6 5	37.66	18	107 107 107 107

Table 3.—CHARACTERISTICS OF HOUSING FOR CENSUS TRACTS, BY BLOCKS: 1950—Con.

		. A	ll dwelling ar	units by o	ccupancy	,	by ec	welling undition :	end	Oc	cupied dwe	lling un	its		et monthly		one-dwelling-
Census tract	Block	Total	Owner occupied	Renter occupied	Vacant non- seasonal not dilap., for rent or sale	Other vacant and non- resident	Number reporting	No private bath or dilap.	No running	Total	Persons roor Number reporting	1.51 or more	Occupied by non- white		Average monthly rent (dollars)	Number	Average value (dollars)
234	35 36	4 6 5 9	16 14	3 0 4 5			35 53	1		4 6 5 9	45 57	2 6	3	29 43	3 6.5 8 3 5.3 7	15	10866
235	1 2 3 4 5 6 7 8 9	371 322 226 267 640 32	1 14 14 15 11 10 13 17	31 27 78 74 150 15	1 1 1 1	1.	37112577392 39222633	5		3 7 1 3 2 2 3 5 6 5 5 3 3 2	37 311 225 262 31	1	1	3165 25763 1364 1514	5323038133 5323038133 532335558133 44559 4469 4469	49195912 112	8.500 10.000 10.954 11.611 11.400 10.577 9.865
	112 113 115 116 117 119 120	9.06 @ 5.600 Q Q	16506409392	12450931718 35718	1 1 2 2 1	1 1	287662660011 66650555	1 3 5 2 5 3	3 1	2495 3363 633 630 800 500	24555330090 24535655845	2	1 2 3	9550 2120 4405518 2528	4 5.7 6 3 7 7.6 9 4 5.9 3 3 3 8 2 5 3 4 7 3 6 6 4 4 5 7	10 16 13 7 5 11 14 12 14	11470 8593 9484 11071 8800 12863 10500 8665 10335
	21234567890 222222222	5154063987 5454676413	2798555688 22225 188 1 21	2617919 13194096 161791	1 2 1 1 1 1	8	550 553 553 553 553 553 553 553 553 553	1 2	1	505 455 466 575 487 764 177	53545764876	1 2	2 3 1 3	220383004886 133044886	4 5530 4 67.86 4 1.00 4 3.54 3 9.25 4 3.54 3 9.25 4 7.68	16 235 17 15 11 14 10 8	10343 10563 10563 9416 8772 9521 8850 9466
	31234567890 3335333340	38 45 45 38 57 38 1145 119	12002444506	25444588 24588 3 9050 110	1 1 3	1 2 1	38 45 45 23 57 23 11 45 11 16	1 1 2 1 7 1	1	37 44 37 22 53 11 45 11	373477222 532355 11416	1		25 20 24 15 38 37 87 25 105	5 2 9 2 4 6 2 0 5 3 3 3 7 3 6 2 6 4 0 8 5 4 0 8 5 4 0 8 5 3 3 2 6 3 3 8 9	4 14 17 13 7 17 17 2	13000 10750 8535 10441 10076 10428 8970 9166 7363
	41 42	75 119	1 1 7	61 109	2	1 3	72 115	6	1	72 116	71	4	1	60 104	36.80 36.26	7	7.214
236	1 3 4 5 6 7 8 9	39 115 39 125 106 172 111 863	14 9 13 19 35 88 19 7	24 103 24 26 105 70 80 91 75 48	2	3 2 1 4 1 8	37 1125 384 1044 1519 853	3 6 3 2	1 3 1	31259 1259 1259 1258 1258 1258 1258 1258 1258 1258 1258	37 1125 382 123 160 110 110 55	2 1 4 3 1	2 5	2312 2022 2499 677 670 7646	4 3.52 3 8.91 4 3.27 3 9.79 3 6.58 3 7.0 4 4 0.1 4 3 8.7 3 3 3.3 0	2 2 5 8 13 2	15000 12000 9015
	12 13 14 15 16 17 18 19 20 21	30 137 98 62 56 167 102 110	5 337 7 6 21 42 47 44	24 119 90 78 54 48 140 58 53 66	2 3 1 1 6 1	1 2 1 1	29 148 126 97 61 56 145 100 101	1 5 1 13 3 15	12 2 13	290 1523 15295 161 1600 1100	29 147 122 91 54 159 100 100	1 1 2 1 3 3	11 8 2 4 27 13 5	2489655665704	36.78 36.796 39.84 39.84 36.89 36.89 39.50 38.50 39.50	2201158767 2767	8.241 8.400 8.090 6.600 8.551 9.323 12.251
	22 23 24 25 26	108 31 30 88 79	16 9 5 19 32	8 6 2 1 1 7 6 8 4 6	3 1	3 8 1	108 30 28 87 78	2		102 30 22 87 78	102 29 22 86 77	3 1	6 1 3	8 6 2 2 1 7 6 6 4 1	35.87 2813 33.76 3219 43.92	3 3 6 83	9,500 9,333 8,833 6,656
237	1 2 3 4 5 6 7 8 9 10	36 41 45 894 937 47 46 40	17393592109 44109 11	19 119 29 21 29 48 48 166 27 19	3 1 1 1 1 1 1	2000	321 4592 977 46 39	1 2 4 1 2 1 3 2 1 2	1 2 1 2 1	3248 447 9907 44 40	363 384 477 9877 446 40	1 1 1 1	1	1111231044566 B	39.72 39.27 37.70 39.90 40.83 45.80 40.73 40.96 47.61	130 15 14 31 28 28 13 11 16	8.650 11.4002 9.6777 9.5533 9.0764 7.968

* Table 3.—CHARACTERISTICS OF HOUSING FOR CENSUS TRACTS, BY BLOCKS: 1950—Con.

		Al	l dwelling t	units by oc d tenure	eupancy		by co	velling un ndition a ing facili	nd	Occ	upied dwel	lling uni	ts		et monthly ent ¹	Value ² of o unit s	ne-dwelling tructures
Census tract	Block	Total	Owner occupied	Renter occupied	Vacant non- seasonal not dilap, for rent or sale	Other vacant and non- resident	Number reporting	No private bath or dilap.	No running water or dilap.	Total	Persons roon Number reporting		Occupied by non- white	Number reporting	Average monthly rent (dollars)	Number reporting	Average value (dollars)
237	12 13 14 15 17 18 19 20	3947644865 3254356223	31131985398 3113111311	103 382 17 37 45 22	1 1	1 2 1	3747642864 38543562864	3 1 1	1	3937612865 56223	3837 537 5511 562 235	2	1	82 310 177 394 44,72	35.08 31.78 31.78 39.95 39.95 39.80 39.80 44.40 37.66	19 147 16 12 6 12 19 15 12	921 853 864 853 1022 875 1017 1170 1173
	23 23 23 25 26 27 28 29 31	660 416 5347 6825 40	21 23 29 17 18 19 18 29	39 25 18 37 19 33 60 7	1 2 1	1	601 5360 5360 830	11 7 3	1 2 1	691645379959 7239	60 41 56 33 56 74 25 39	1 1		4 4 2 6 1 7 3 7 1 7 1 9 3 2 6 1 1 6	3 9.5 0 4 3.8 8 4 3.5 8 4 7.7 2 4 2.3 5 4 3.4 6 3 8.0 9 4 1.4 2 4 6.2 5	6 1333 10111 12 8 15 16	9.9.1 12.6.5 10.3.5 9.5.9 8.6.8 7.8.0 8.0.9
	32 33 34 35 36 37 38	117 94 94 92 82 74 93	54 64 59 53 36 47 46	63 29 34 37 45 26	1 1	1 1 1 1 1	117 92 92 90 80 72 92	5	1 2	117 93 93 90 81 73 92	117 93 93 88 81 73 92	2 1 1	,1	62 27 33 43 43 46	3 6.9 0 4 4.5 1 3 8.2 5 4 5.2 9 4 3.3 7 3 9.8 0 3 7.5 0	46533355 2333	8.68 9.23 8.73 8.13 8.16 10.33
238	1 2 3 4 5 6 7 8 9	33 44 31 33 55 29 73 29	11 16 16 15 10 20 11 17 22	21 28 17 14 23 31 37 54 7	1 1 2	8	3232 322 322 325 525 629	3		3443 2355 355 572 29	32 44 32 29 29 51 70 29	1 1 1	1 2	216 113 22 3 3 3 5 6	39.00 49.56 48.15 43.00 41.69 38.18 39.83	5 9 10 7 5 16 17 11 10	99.8 99.8 7.5 8.8 8.4 8.5 10.8
	123 113 115 116 118 119 119 119	4627453 4453 4453 4453 4453 4453 4453 4453	20 18 18 18 17 20 17 16	24 221 167 216 126 135 110	113	8	44 40 27 44 34 41 36 49 28 36	7 1 8 1 2 2	1 1	4 4 4 4 4 4 4 7 4 4 5 3 4 3 9 5 5 8 8 5 8 5 8 6	4407 4437 4433 433 433 433 433 433 433 433	1	1	22146667500 1213120	4 2.840 4 5.99 2 4 0.95 4 1.96 3 8.36 3 8.36 4 1.96 3 8.39 4 2.95	14 14 13 13 14 11 11 12	10.3 8.8 9.0 11.6 10.4 9.5 9.7 8.8 16.2 8.6
	224456789901	38 40 34 51 30 31 32 25 31 27	20 15 14 13 16 24 25 19 15 22	182 197 137 137 765 154	3	1 1 1	37 40 34 51 29 30 31 25 31 27	11333111	1 1 1	33730912 50912 5006	367330 330 330 330 330 330 335	22		163 177 373 645 164	38.25 46.34 47.29 31.67 23.00 41.16 37.50 42.06 68.75	17676 128 181 153 222	8.7 11.3 10.7 8.9 9.7 8.9 8.6 8.4 9.5
	33345 33535 3353 3353 3441	34 337 337 338 24 21 30 28 31	25 21 23 25 14 23 27 29	8 116 167 1265 57 50	3 2 2	1 1	31379 3379 3382 3383 3383	1 1 6 1	1 1	33270 3370 3370 3370 330 330 330 330 330 33	32797027029329	2		9 13 7 11 85 7 5	5 0.1 1 3 3.7 0 4 8.3 0 4 3.4 2 4 5.2 7 4 0.0 0 3 5.0 0 5 1.4 0 3 9.6 3	198 14 21 103 155 17	1 0 4 8.7 9 0 8 9 9 1 9 8 9 9 8 9 8 0 8 0
	23455678901 4445551	40 331 30 46 46 67 78 88	1585450 1150	24 166 166 120 24 17 339 30	1 1 1 1	1 1 1 1	3953994667883	1 2 1	1	39 34 31 345 444 65 78 87	384331 3344 339 4444 658 81	1		2555384 11384 1388 29	3 8.0 0 3 5.6 6 4 3.2 6 3 9.6 9 4 6.3 8 4 0.3 3 4 3.8 6 3 7.7 5 4 0.7 9	13 10 14 8 41 37	90 91 140 74 90 88 88 91 85
	5 2 5 3	40	21 18	17 27	2		4 0 4 4	1		3 H 4 5	3 R 4 4			1 9 2 5	4 5.21 4 8.88	13 10	8.2 9.1
239	1 2 3	129 128 145	31 34 33	97 89 107	1 3 2	2 3	187 183 143	1 3 7 27	3 1	128 123 140	128 121 138	24 4 3	1 1 1	97 84 106	35.94 39.07 45.97	1 4 1 4 1 2	8.5 9.8 9.2

LOS ANGELES, CALIF.

 $Table \ 3.-CHARACTERISTICS \ OF \ HOUSING \ FOR \ CENSUS \ TRACTS, BY \ BLOCKS: \ 1950-Con.$

		AI	dwelling	inits.hv oo	ninenav		All d	welling ur	iits						Continue	monthly	Values of	ne-dwelling-
- fr		. AI		d tenure		ı	by co	ndition a ing facili	nd l	Oc	cupied dwe		its			monthly	unit s	tructures
Census tract	Block	m. 1-1	Owner	Rønter	Vacant non- seasonal	Other vacant	Number	No private	No running		Person		Occur		Vumber	Average monthly	Number	Average value
		Total	occupied	occupied	not dilap., for rent or sale	and non- residen	reporting		water or dilap.	Total	Number reporting	1.51 or more	by no	3D-	eporting	rent (dollars)	reporting	(dollars)
239	45678901123 1123	79 117 58 736 69 143 143	105 204 112 115 203 302 44	64 78 36 58 23 44 64 115 90	3221111411	2 3	7178 1178 716 518 949 11238	2 1 1 5 1 9 4 5 3 2 0	1 1 4 14 4 2 20	743 11362 3759 359 1422 1228	7435 7435 725 7357 8452 1424	1 3	3 3 4 L	633	67 79 34 54 22 40 61 117 86 40	3514222 35146222 351423 359455 4465960 4466960 36663 3663	52 177 77 55 18 8	9.416 8.188 10.057 7.288 9.570 9.486 8.5675 8.042
	14 15 16 17 18 19 20 21 22	74 64 54 100 56 111 60 44 32	34 29 40 47 23 33 38 17	36 333 50 77 21 22 9	2 1 2 1 1 1 4 2	1 2 1 2	74 64 54 100 56 111 59 44 32	16 1 1 4 2 3 2	16	70 62 53 97 53 110 59 39	66 623 53 53 110 59 39 26		3	5 6 0 8 9 1 1 7 2 4	243906150 7221	37.87 4.2.53 33.93 38.90 36.99 54.24 34.70	23 18 33 27 20 25 29 15	7.652 9.166 8.003 9.3350 9.053 9.054 8.36 8.307
240	123455678910	85487899255 55447899255	37 29 11 22 15 20 25 21 21	47 34 21 24 31 28 14 15 32	1 1 2	3 2 2 1 1 1	65 34 48 47 48 39	1		8 4 5 5 5 5 5 5 5 5 5 5 5 5 5 5 5 5 5 5	6 3 4 4 4 4 4 4 4 4 4 4 4 4 4 4 4 4 4 4	5	2 1 2 2 2		45302208328311683	39.08 36.75 42.95 53.96 39.17 45.68 36.00 37.36	9 18 16 16	8.386 7.133 8.700 8.538 7.866 9.431 8.8163 8.250
	112 123 144 155 166 177 189 20	5 5 5 6 2 3 2 6 4 4 8 4 2 2 7 2 9 1 1 0 2	26 30 17 31 30 16 40 43 45	29 29 14 32 17 25 31	3 1		5 4 6 2 3 2	1 1 3 5 5 5 7 6 6 6 6 6 6 6 6 6 6 6 6 6 6 6 6	5 9	7 7 8	5 5 5 5 5 5 5 5 5 5 5 5 5 5 5 5 5 5 5	9 1 3 6 9 1 7	1 13 13	1 1	29 3120 307 40 334 350	4 0.8 6 4 4 6.0 9 4 3.9 6 4 3.9 6 3 8.5 2 4 0.5 8 3 6 8	17 10 15 17 17 17 17 17 17 17 17 17 17 17 17 17	8.823 8.100 8.850 6.488 7.696
	2 11 2 2 3 4 5 6 2 7 2 8	1 1 2 1 4 4 3 6 4 7 3 4	5 11 21 24 18 22	2 2 2 2 2 2 2 2 2 2 2 2 2 2 2 2 2 2 2			1 2 4 3 3 3 3 3 3	1 2 2 2 2 2 2 2 2 2 2 2 2 2 2 2 2 2 2 2	2	1 2 4 3 4 3 4 3 3	1 1 2 3 4 4 3 3 3 3 3	0 3 6	1111	1	60 10 22 11 29 12 20 12	4 5.1 3 6.0 3 8.9 3 8.6 3 7.9 4 5.3 4 6.2 3 7.5	3 1 1 5 5 5 5 5 5 5 5 5 5 5 5 5 5 5 5 5	8.200 9.000 7.900 8.307 8.916
241	122 44 5 6 7 8 9	1 1 2 6 8 6 1 1 0 6 8 6 7 1 0 6 8 6 7 1 0 6 8 6 7 1 0 6 8 6 7 1 0 6 8 6 7 1 0 6 8 6 8 6 8 6 8 6 8 6 8 6 8 6 8 6 8 6	1 1 1 1 1 1 1 1 1 1 1 1 1 1 1 1 1 1 1	3 2 3 1 8 3 5 5 5 3 3 3 3 3 3 3	2 8 0 7 1	1 1 3 1 3 1	1 8 4 4 4 2 1221 8 100 1 7 100 100 100 100 100 100 100 100	2 7 5 3 4 4 8		1 10 9	0 7 4 1 1 2 6 1 6	3 3 3 5 5 5 5 5 5 5 5 5 5 5 5 5 5 5 5 5	1 2 1 2 1 3	1 2	45028904055534	4 21 3 7.9 3 8.6 3 8.6 3 7.9 3 6.1 3 7.7 3 9.5	6 4 7 9 1 3 2 4 2 3	8.362 9.000 9.111 8.614 8.784 9.876 8.766 8.040 9.206
	101111111111111111111111111111111111111	7 7 3 8 9 7 7 7 1 1 1 2 4 4	55 4 55 4 9 4 4 55 4 9 5 4 9 5 5 9 6	6 2 2 2 1 3 3 2 5 2 2 4 1 6 6 0 9 7	7 0 9 3 3 9 7 9	1 2 1 1 4 1 2	1 8 9 7 2 7 1 1 0 1 2 4	5 3 1 6 3		1 7 8 8 9 9 9 9 9 9 9 9 9 9 9 9 9 9 9 9 9	3 2 10 5 12 7 3 17 1 16	73 72 93 72 72 72 72 75 75 75 75 75 75 75 75 75 75 75 75 75	1 2	1	1 1 1 1 1 1 1 1 1 1 1 1 1 1 1 1 1 1 1 1	36.3 37.8 41.5 49.6 35.3 39.4 49.6 35.3 49.6 49.6 35.3	6 3 2 2 2 4 4 6 6 6 7 1 1 7 2 1 1 7 4 2	9 9.423 8.686 6 10.123 9.1347 7.620 1 9.136 9.216 3 9.972
	3	- {	_ [0		1 3	1		. :	30	29		1	1	9 32.	1 1	7 12.000
242	·	3 15 4 8 5 11 6 10 7 10 8 6 9 10	2 3 4 4 5 4 4 3 6 3 5 3 1 4 2 4	9 3 0 11 4 6 7 3 6 8 8 6 8	6 9 2 7	2 4 1 2 1 3 4 6 1	2 15 3 15 3 16 3 16 1 16 2 1	33 31 35 35 35 35 35 35 35 35 35 35 35 35 35	12832372	2 1 1 1 1 1 1 1 1 1	76 50 180 12 1 02 1 00 1 75	80 70 49 80 11 02 05 97	3211413	1	2 3 8 7 3 6 8 6 8 8	5 41. 7 36.	75 75 64 33 43 43	7.850 10.025 8.7984 7.984 6.6 7.71 15 7.62 15 7.62 15 7.72 17 7.72
	1 1	1 6	9 4	1 2	3 24 20	4 1		5 9 5 0			6 5 5 H	6 5 5 H					.7 4 .8 0	8.900 3.4 8.775

Table 3.—CHARACTERISTICS OF HOUSING FOR CENSUS TRACTS, BY BLOCKS: 1950—Con.

			l dwelling				All dv	velling un ndition a ing facili	nits .nd	- Proposition of the Control	upied dwel	,upV		Contra	et monthly	Value ² of o	ne-dwelling- tructures
Census tract	Block	Total	Owner occupied	Renter occupied	Vacant non- seasonal not dilap., for rent or sale	Other vacant and non- resident	Number reporting	No private bath or dilap.	No running water or dilap.	Total	Persons room Number reporting		Occupied by non- white	Number reporting	Average monthly rent (dollars)	Number reporting	Average value (dollars)
242	1 3 1 4 1 5	109 23 22	3 9 6 1 2	68 16 9		2 1 1	109 23 21	3	1	107 22 21	107 22 21	3	3	64 15 9	38.92 33.00 40.11	19 5 8	8331 7500 9687
243	4 5 6 7 8 9	107 123 135 155 153 223	1 2 9 2	9 9 19 26 12		1	10 12 21 34 15	6 2 7 6 9 3	2 7 2 9 3	10 13 21 35 14 3	9 13 21 34 14	1 1 2	3 1 2	9 19 25 12	2 6.8 8 3 0.3 3 3 6.6 3 3 8.2 4 2 6.8 3 2 3.6 6	2 4 2	10.500
	1 1 1 2 1 3	4 3 3 0	10 12	3 2 1 7	1 1		42 30	4		4 2 2 9	4 0 2 9		1 1	32 18	3 9.7 5 3 1.5 5	6 8	10.166 8.437
	14 15 16 17 18	12 36 32 27 61	12 8 7	9 26 20 18 54		1	12 36 32 25 60	3 5 14 7	2 5 1 4 6	12 35 32 26 61	12 35 32 25 59	1 3 3	4 1 1 3	25 20 17 51	5 4.6 6 4 6.6 4 3 4.3 5 3 3.3 5 4 8.6 4	1 3 5 3 2	20.666 11.100 10.000
	20 22 23 24	19 58 19 33	5 6 11	1 0 4 3 1 3 2 0	15 2	1.	19 57 17 33	2 3 2 2	1:	15 43 19 31	15 43 19 31		1 3	10 53 13 21	37.00 71.00 30.84 40.95	3 1 4 .5	7.166 9.125 8.500
	25 26 27 28	46 2 12 24	7 2 3	39 10 21			11 24	:2 4	4	46 12 24	12 20			36 10 20	35.75 35.50 26.25	1 2	8.666
	29 30 31 32 33	7 17 18 32 89 71	3 3 5 8 2	7 14 13 26 78 65	2 1 3 4		24 7 17 18 31 86 71	2 8 22 2	1	7 17 16 31 86 67	7 17 16 31 84 67	1 1 4 5	1 3 1 22 3	6 14 14 26 76 65	24.83 31.07 43.64 40.46 35.34 37.36	1 2 2 2	
	3567 378 379 411	75 93 55 39 94 95 41 105	16 8 15 5 11 9 8	57 84 39 34 78 83 29	2 2 4 7	1 3 1	74 86 55 39 90 92 41 103	3 3 5	1	73 92 54 39 89 92 37 98	71 90 54 39 89 91 37	2 2 2	5 1 10	58337842E	43.71 41.71 44.54 49.39 41.82 40.86 39.84	1	12.750 15.800
	4 3	82	10 6	5 1 1 5		1	61 21			61 21	8 1 8 1	1	5 1	87 48 15	45.29 38.41 42.73	3 3	10222 15000 17666
	45	62	1.5	44	3		62	4		59	59	1	13	4.5	37.02	6	12.333
244	1234567890	1402 1010 148 148 123 115 142 111	23 355 410 448 289 37	113 65 84 101 113 73 83 112 70	1 3 3 4 1 1	1 6 3 2 1 3	140 99 120 147 127 119 112 122 110	1 1 4 1 5 1 3 1 3	5 1 3 1 3 9	136 95 119 142 143 118 111 141 107	134 93 119 141 138 110 109 136 107	5 2 3 6 2 2 2 3 5	3 4 1 0 0 3 1	114 62 80 101 110 70 80 106 67	31.85 43.21 33.17 46.21 41.975 36.53 37.23	14 127 169 25 123	8.607 11.458 10.941 9.218 6.400 10.720 13.333 6.506 8.861
	1123 1145 11567 1190	65 31 101 71 78 36 66 8 66 156	17022 1122 1123 1123 156	4 8 0 8 7 8 6 5 5 5 5 5 5 9 5	1 11 2 1 1 1 1	1 2	629 101 68 78 66 66 145	4 3 3 4 21 10 9 29	12 11 8268	6500 9686658658 651	6589555236536448	2 3 2 1 5 7	8 5 2 1 5 4 1 7	478521139359 47852139359	35.57 45.55 31.29 37.47 42.77 36.12 35.00 34.47 40.76	8 2 4 4 7 4 1	7.187 8.250 10.750 8.000 9.428 12.000
	21	157	35	113	7	s	154	40	5.5	148	148	7		105	37.83	11	9,263
245	123 456 7 8 9 10	187 153 111 130 101 118 103 86 107	366 38 414 40 342 342 342	1542 1331 1564 764 764 65	53 123 1 13 43	52123511	168 140 109 125 101 111 113 102 84 99	3 12 3 16 6 5 2 3 4	3 1 13 20 1 3	1778 109 1200 1005 1105 1198 104	171 146 107 123 98 104 116 99 82	1 1 3 5 3 2 1 1 1 3	36 207 55 34 22 23 45	150 123 664 759 788 444	3 6.8 2 3 0.2 4 3 3.9 3 4 1.0 8 4 2.0 8 3 8.5 5 3 7.3 7 3 3.5 1 4 7.0 4	15 14 21 22 11 19 19 13 20	11200 11450 92527 9.729 9.542 9.368 102336 8.00
•	11 12 13 14	131 106 77 116	33 44 42 31	9 7 6 0 3 3 8 3	1 1 1 1	1 1 1	127 103 74 115	18 27 16 13	4 21 16 1	130 104 75 114	128 103 75 113	5 5 3	5 3 7 8 6 3	96 57 32 81	3 5.1 7 4 4.4 9 4 4.5 3 4 1.5 8	22 18 23 12	9,954 8,833 8,765 9,916

Table 3.—CHARACTERISTICS OF HOUSING FOR CENSUS TRACTS, BY BLOCKS: 1950—Con.

		Al	l dwelling an	units by or d tenure	cupancy		All dy by co	velling u ndition a ing facili	nita nd	The street of	upied dwel			Contrac	1950 — Co	Value ² of o	ne-dwelling- ructures
Census tract	Block	Total	Owner occupied	Renter occupied	Vacant non- seasonal not dilap., for rent or sale	Other vacant and non- resident	Number reporting	No private bath or dilap.	No running water or dilap.	Total	Persons room Number reporting		Occupied by non- white	Number reporting	Average monthly rent (dollars)	Number reporting	Average value (dollars)
245	15 16 17 18	1 1.3 8 5 9 6 9 4	2 4 4 0 4 0 3 7	88 43 55 55	1 1 1	1 1 1	112 75 87 92	12 9 11 1	37 6	112 83 95 92	110 81 91 87	6552	27 67 70 29	85 40 51 52	4 3.4 3 5 4.5 2 4 6.7 4 4 6.0 9	13 18 18 18	9.884 11.1.27 7.261 9.460
246	1 2 3 4 5 6 7 8 9 10	127 105 96 239 86 128 129	61 35 34 34 35 55 54 40	6669 1455 1455 4654 5	1 8 2 2	1 1 3 1 2 2	1106 2206 2206 88 12104	627 183 2953	6 2 1 4 9 2 6 3	127 103 229 690 983 1117 2	1 2 4 9 8 9 3 2 1 6 7 8 6 8 1 1 1 1 3 9 0	4 2 3 7 2 1 4 3 1	822942246346 11752	5213315614 66613546614	4 2.4 1 4 3.7 2 4 6.4 9 3 9.7 6 3 6.2 9 3 9.5 7 4 1.5 4 4 7.5 3	4039 1965 1564 229 20	9.0652 9.0652 9.35536 9.3665 8.3746 8.3746 8.3746 8.3746 8.3746
	11 12 13 14 15 16	101 110 84 84 24 25	45 41 24 34 10 16	54 59 54 47 13	1 6 3 1 1	1 4 3 2	99 102 76 83 24 24	7 9 9 8	3 4 7 1	99 100 78 81 23 23	99 98 74 81 23 23	3 5 2 1	11 47 32 28 5	5428 4627 17	3 9.0 9 3 6.5 3 4 0.1 0 4 2.0 4 3 9.0 0 3 0.1 4	26 21 11 21 6 10	8.403 7.942 9.363 8.095 6.916 8.800
247	1 2 3 4 5 6 7 8 9	68341 805 1159 2243 386	16 17 12 18 22 14 20 17 29	49 45 28 60 91 25 26 21 67	1 1 4	2 2	68 63 41 79 110 383 93 38	17058632554	7 3 2 3 1 1 1 3	652 40 78 113 24 89 396	652 40 777 110 38 24 88 38	8623841727	527 279 71 879 25 196 34	54566754303 54258217263	3 2 3 4 4 2 2 8 8 4 4 3 4 5 4 5 2 8 8 3 5 5 6 5 4 5 1 5 8 8 5 1 5 1 5 1 5 1 5 1 5 1 5 1 5	77668466910	8.714 5.442 6.250 4.583 4.580 7.166 7.911 7.87
2	11 12 13 14 15 16 17 18 19 20	39 79 36 90 70 45 68 63 59	16 31 10 29 34 17 19 23 15	20 40 25 59 34 28 46 36 43 18	2 8 1 1 2 1 1	1 2 1 3 1	39 776 90 68 45 67 63 57 32	8 10 10 3 5 7 6 9 6	1 5 2 2 4 2 9 4	3 6 7 1 5 8 6 8 6 5 5 5 5 5 8 3 1	360705888645586655831	3 4 5 9 2 2 4 5 6 2	27 666 555 50 49 27	248463387619 47619	4 6.3 1 4 6.3 1 4 9.3 3 3 0.8 0 3 9.2 7 4 6 0.3 1 4 1.0 8 3 7.1 4 3 6 4 7	7 13 4 18 20 10 8 9 4 8	7.1.7.1 7.2.3.7.5 7.5.3.3.5 6.5.1.5 7.2.3.6.6 6.9.6.6 8.7.5.0
	2234567890 2232223	422 586 126 129 857 631 77	12 17 21 34 44 22 24 19 18	305 666 82 57 53 44 39	1 2 3 4	1 4 2 3	412 57 125 126 81 76 629 77	68 29 25 10 20 20 20 20	10 5 1 2	422 536 120 1269 777 637 76	40 47 85 120 124 77 62 576	3 2 1 8 6 2 3 2	29 60 93 106 73 59 53 47 44	68	3 4.88 3 4.32 4 1.46 3 9.47 4 4.75 4 6.91 4 0.26 4 6.47 4 8.71 3 8.16	7 7 6 9 2 2 6 7 9 6 3	8.214 10.071 7.333 8.444 8.018 8.214 6.777 9.666 10.000
	31	16	7	9			16	•		10	16		7		38.11	3	3,333
248	1 3 4 5 6 7 8 9 0 1 1	9 5 7 5 4 5 8 6 4 9	1 17 2 5 20 29 26 22 28	73558995553121		1 1 5	9 51 7 55 35 8 85 65 42 49	5 1 9 10 25 6 26	3 9 10 24 2 1	5075358 558 558 613 49	84 48 75 43 587 60 43 49	1 1 1 1 1 1	7 5 40 58 83 57	31 5 37 36 56 34 20	34.67 63.00 24.20 34.27 33.97 37.67.9 44.25	10 1 3 123 14 10 18	9,400 7,333 7,775 8,013 8,714 7,600 7,638
	123 144 155 167 189 2021	47 68 57 68 23 45 32 45 29 18	14 26 17 24 7 11 18 10 13	27 41 37 44 55 257 27 10	1 2 1	6 1 2	464 566 127 433 399	26 24 5 26 66 91 3	23 15 22 25 55 81 2	41 67 54 68 12 36 45 37 29	39 64 53 68 126 34 37 29	1 1 7	5 5 0 5 2 6 4 1 1 3 4 3 3 6 2 9	39 34 45 25 22 26 15	4 25.5.8 4 3 5.5.8 4 4 0.0.0 6 4 4 3.6.0 2 3 7.4.9 3.6 2 9.3.6	12 16 7 6 10 6	6.200 8.0503 7.3311 8.000 71.460 7.4063 8.900
	2344567890	9 8 1 1 2 6 7 9 9 5 9 6 9 5 9 5 9 5 9	5 37 38 39 30 24 18 18	444 844 555 473 50 378	1 1	2 2 2 1 3	90 1251 979 556 49	1 3 11 6 7 4 15 8	1 3 8 5 6 2 1 2 6 2	9 81 122 97 57 68 55 55	77 57 67 52		5 7 2 1 0 6 6 6 6 6 6 6 6 6 6 6 6 6 6 6 6 6 6	42 82 54 45 30 49	31.63 37.83	24 21 18 12 19 12 13	4.666 7.695 7.495 7.450 5.1491 6.4659

Table 3.—CHARACTERISTICS OF HOUSING FOR CENSUS TRACTS, BY BLOCKS: 1950—Con.

200-200-200-200-200-200-200-200-200-200	T:	able 3	-CHAR	ACTER	RISTIC	S OF	CHARLES THE PARTY NAMED IN	ING 1		LENSU	SIKA	C13,	DI DI		1950 – Co		
		Al	l dwelling : an	nits by oc d tenure	cupancy		by co	ndition a ing facilit	nd	Occ	upied dwel		ts		ct monthly rent ¹	Value ² of or unit at	ne-dwellin ructures
Census tract	Block	Total	Owner occupied	Renter occupied	Vacant non- seasonal not dilap., for rent or sale	Other vacant and non- resident	Number reporting	No private bath or dilap.	No running water or dilap.	Total	Persons roon Number reporting-		Occupied by non- white	Number reporting	Average monthly rent (dollars)	Number reporting	Averag value (dollari
248	31 32 33 34 35 36	66 72 123 38 13 29	3502 52 52 68	42 33 73 16 7 21	1	1	63 71 117 34 13 26	3 1 9 1 1 2	2 1 1 1	65 71 123 38 13 29	65 71 120 35 13 28	2 5 2	62 70 114 34 13 27	40 33 70 15 7	3 6.6 5 3 5.1 2 3 9.6 6 4 8.4 2 4 1 .9 5	17 22 20 12 3	7.2 8.1 7.4 8.2 7.0 8.7
249	1 2 3 4 5 6 7 8 9	496 466 1036 325 558 445	162 499 38 14 159 239 17	334 442 127 1163 1317	2	31	49 45 96 101 26 314 58 89 45	1 1 1 1 2 4 7 5 2	1 1 3 2 5 2	49 463 100 200 325 590 44	4 6 3 9 9 8 8 8 8 5 5 6 R 8	1 1 1 7 3 1 1 4 2	47565129249144	3339 3396 1166 1166 3484	41.15 36.73 40.41 47.33 43.25 35.31 38.12 43.90 38.25 43.16	11 18 37 18 10 13 4 6 22	9.4 8.1 7.6 8.7 7.2 8.7 8.0 7.7
	1123 1134 115 1167 1189 21	47 315 144 51 64 31 14 31	138 168 285 226 4 16	34 218 111 23 14 40 25 8	1 1 2 2 1	1 5 2 2	40 29 30 141 49 64 31 14 30	5 10 13 8 5 1 23	27 14 14 5 1	47 29 439 481 621 130	47 28 32 138 48 21 62 31 12 30	2 3 1 10 3 1 4 3 2	130 45 16 59	30 22 16 104 23 40 25 8	43.80 4118 49.93 42.95 53.23 58.10 34.12 32.37 36.85	8 4 9 10 14 12 1 1 8	7.5 8.1 8.7 7.5 1.3.5 6.2 8.3
	2345678901 2222333	3272655 6350 7716991	12 9 17 19 27 22 28 21 38	2 0 17 44 15 23 47 43 73 19	2 1 1	1 1 1 1 2	30722 6355 46766 920	1 7 4 12 3 4 24 3 16	5 4 10 3 2 2 2 3 16	3261409 630971488	32 26 61 34 49 68 71 92 87	33 23 55 25 55	59 31 46 58 65	20 163 153 44 39 740 49	3 6 9 5 4 1 9 3 3 4 8 6 4 2 6 9 3 7 4 7 4 4 4 1 3 2 3 3 3 8 4 5 4 0 2 0	6 4 6 1 3 1 1 2 1 1 8 3 1 9	7.1 6.3 1.4.4 8.4 8.4 6.8 7.4 7.4
	32 33 34 356 37 38 39 40	898 1299 549 548 5045 1045	25 42 103 167 243 18	614095 1495 331495 252	1 1 1	1 2 1	87 14 10 57 47 51 41 59 41	23 12 8 13 1	6 5 11 1	86 18 19 48 54 54 54 54 54 54 54 54 54 54 54 54 54	85 14 111 59 48 517 42 101 43	1 2 2 2 1 1 2 1	18 12 54 46 50 47 51 98	61 7 10 47 35 36 25 58 26	3 6.4 4 3 4.00 3 7.20 3 7.3 8 4 3.1 7 3 6.3 6 4 0.0 8 3 6.1 1	1 2 5 3 11 11 23	114 74 8, 9,
250	1234567890	7 B 125 121 47 55 39 421 110 43	258 413 177 191 235 19	50 78 733 34 16 241 71 20	2 3 1 5	2222111	115 44 51 38	15 2 3	3	75 116 114 46 51 35 416 109	7 4 11 4 11 4 46 51 35 450 109		1 1 1 1 1 1 0 3 5 4 4 4 5 2 5 3 8 5 1 0 4 4 6 9 5	22 36 18 23 78 67	4 2.3 6 3 8.4 5 4 4.3 0 4 6.8 8 4 1.4 7 4 6.5 3 3 7 2 6	21 19 16 9 12 16	6, 10, 7, 9, 9, 8, 7, 6,
	112 113 114 115 1167 118 1191	3 0 3 8 4 4 4 7 4 6 4 5 6 4 6 4 9 4 6 1 0 2	13 26 14 22 22 12 13 18 3	17 11 27 49 37 33 33 33 27 66	2 1 1	4	30 39 71 63 56 46 49	1 3	1 5 2	30 37 413 759 545 45 45 99	30 37 41 71 59 54 45 99			29 48 36 31 34 32	41.51 39.35 48.11 42.58 46.91 32.34 42.40	12 7 9 11 7 7	6, 4, 3, 10, 7, 9, 10, 8, 10, 9,
	223456782201 22345678201	29 29 51 54 45 101 112 67	38 24 14	1 3 4 2 3 3 2 1 3 1 6 0 8 8 5 3	3 2 2	2 3	5 4 4 3	6 2 8 6 7 10	5 3 5 4 H	250 299 499 439 11267	96 110		2 5 3 3 3 3 3 3 3 3 3 3 3 3 3 3 3 3 3 3	25 22 21 32 21 61	3 2.4 5 3 6.0 9 3 8.0 6 4 8.2 3 3 0.1 4 3 5.1 6	1 21 11 11 20 12 12 12 12 12 12 12 12 12 12 12 12 12	5 7 3 6 7 7 7 7 1 3
	32 33 34 35 36	7 1 4 6 4 8 4 6 5 4	12 11	3 3	1	2	4 6	14	9	6 6 4 6 4 6 4 4 4 7	4 6		1 4 3 4 4 8 3 3 8	3 9 3 9 3 3 4	4 0.5 3 3 8.5 4 3 3.6 1	3 4 4 6 L 5	

Table 3.—CHARACTERISTICS OF HOUSING FOR CENSUS TRACTS, BY BLOCKS: 1950—Con.

ingeriter Telephone		Al	l dwelling an	units by oc d tenure	cupancy		by co	velling un ndition s ing facili	nite und	Occ	upied dwel		With the state of	Contra	et monthly	Value ² of o	ne-dwelling-
Census tract	Block		0		Vacant non- seasonal	Other vacant		No	No		Persons roon				Average		
		Total	Owner occupied	Renter occupied	not dilap.,	and non- resident	Number reporting	private bath or dilap.	running water or dilap.	Total	Number reporting	1.51 or more	Occupied by non- white	Number reporting	monthly rent (dollars)	Number reporting	Average value (dollars)
25.1	1 2 3 4 5 6 7 8 9	27 354 62 77 103 57 100 78	126 272 238 350 184 166	1964818226 33537626	1 3	3 1 2 1 4	265 542 6782 1051 973 33	267 175 257 257 261	6 2 6 4 2 1 5 1 4 7 1	275 353 556 701 596 732	275355555555555555555555555555555555555	MH55MMENS	234760644108	11444808797 5555527	4 6.8 3 3 9.5 0 3 7.5 5 3 5.0 5 3 6.1 5 3 7.5 2 5 3 7.5 2 5 3 7.5 2 5 3 3 4.6 2	7 8 14 30 37 6 12 7 5	82342 5.948 7.848 8.433 6.839 6.621 6.224 0
海 (1)	113 145 1168 1190 222	108 133 103 85 80 123 101 75 597	36 39 40 40 37 41 36 49 39	69 93 61 40 80 61 50 31	1 2 1 3 1 1	3 1 2 1 1 1	98 130 92 82 79 117 91 74 51	21 35 14 10 47 15 25 10	17 6 10 9 35 13 1 5	105 132 101 83 77 121 97 74 50	98 132 100 83 76 113 93 74 50	10 69 67 66 33 2	8859 879 8779 8779 8779 8779 8779	6889 5477 5512 54	4 0.0 0 3 4.1 5 3 5.7 2 4 5.2 7 4 7.2 3 3 9.2 9 3 1 2 9 4 3 9 8	15 18 28 26 13 20 15 12	57.475 57.475 57.275 67.275
	23 25 28 29 23 33 35 35 35	945 525 365 259 61 780	32 29 27 16 12 13 35 34	61 364 19 10 35 45	1 2 1 1	1 1	91 652 35 24 19 57 75	18 12 4 7 5 3 1 2 3	5 3 2 3	935 551 532 19 607 9	78 50 49 35 22 19 58 74	12 1 3 3 3	8 9 7 4 8 1 1 8 6 7 2 4 3	60 362 20 12 35 45 5	41.75 42.36 40.36 39.00 36.58 40.863 376.26 50	3 3 1 6 2 2 3 1 6 2 2 3 1 8 2 3 1 8 2 1 8	8.09 4 7.75 0 7.20 0 8.87 5 7.13 0 7.12 5 8.52 6
252.	1 2 3 4 5 6 7 8 9	613 652 4652 403 477	1964 127 190 2197 1174 22	433 443 1463 25 1313 25	1 1 2 2	2 1 3	555 40 50 43 434 445 47	322 100 112 209 8	31 30 9 18 7 10 5 18 8	69923 65925	619 422 631 448 446 47	5124732611	68130 47834435	441 177 431 240 222 223	32.33 33.36 42.88 42.30 45.30 40.33 40.33 41.34	11 6 18 12 6 14 16 15 10	4.4533 7.6333 7.6333 5.050 6.375 6.525 6.825
	11 12 13 14 15 16 17 18 19 20	51 177 651 551 559 552 62	91 26 26 153 16 17 129	36 126 49 37 35 29 17 37 20 32	6 5 1 2 3	6 1 2 1 4 3 1	51 175 763 550 558 39 531 62	27608719555 1119555	1390 2016 1179 2	457 1675 65023 5533 421	447 743 650 552 552 552 552 61	7 11 5 3 3 2 15 3	31	38 113 463 331 26 20 360 29	49.63 37.23 34.97 36.21 36.00 43.73 46.82 48.40 39.20	3 30 18 17 13 8 4 5	565884200 63884200 65884000 66100200 8620 7562
	2123 224 226 228 228 228 228	61 50 111 109 40 56 53 56 96	298 288 286 286 23119	3 0 2 1 5 9 7 9 1 4 2 7 3 9 4 3 6 6	1 1	1 1 1 1	61 50 1107 40 55 50 95	8 8 1 5 7 5 1 4 1 7 7	77625 1355	59 49 107 108 40 552 554 95	57 49 105 108 40 55 51 53 94	4 5 8 5 1 3 4 4	105 104 39 53 49	26 20 57 79 14 27 34 41 61	36.00 41.90 38.87 37.46 38.00 42.22 37.94 40.34 35.39	227 244 181 184 31	7.3222 5.8522 7.5666 6.5155 7.235 7.90 7.939
253	1 2 3 4 5 6 7 8 9	104 31 77 19 48 67 312 112 97	12 456288 12 1346	104 185 53 311 411 208 47	1 2 1 1 2	2114421	99 29 68 19 46 536 112 96	99 21 35 18 26 63 4	97 21 34 12 33 25 59	104 30 73 17 46 67 32 106 95	102 30 70 17 45 67 32 100 95	3 5 2 5 5 1 6 5 5 5 5 5 5 5 5 5 5 5 5 5 5 5 5	25 58 17 35 61 29 105	101 18 52 14 27 41 20 70 47	2 6.8 6 3 5.3 6 3 1.3 4 4 2.2 5 3 4.4 7 3 6.1 2 4 4.6 5 3 4.2 8	70 29 13 69 26 13	5.26 5.26 5.26 5.28 5.28 6.28 6.28 6.28 6.55
	11 12 13 14 15 16 17 18 19 20	126 75 53 47 87 88 117 47 115	40 33 15 15 33 31 42 47 31	842711165 5573688	1 1	2 1 2 1 1	126 72 51 39 83 117 46 115	5361 335 335 415 435 49	85 257 338 335 355 452	124 75 52 46 87 117 46 115	1 2 4 7 4 5 1 4 5 0 8 5 1 1 7 4 6 1 1 5	2 1 5 1 1 1 5 1 3 1 2 1 1	56 31 9 52 80 108 111	34 28 50 55 72 36 64	3 3.7 40 3 3.7 20 2 0.7 9 2 0.2 5 4 1.2 8 3 2 8.9 3 3 8.1 7	20	8.1.000 5.2.8827 5.2.89755 6.3.8687 6.3.8687
	21 22 23 24 25	87 52 50 52 43	23 17 19 14 9	59 35 30 38 31	5	1 1	8 6 5 2 5 0 4 9 4 2	9 6 17 9 20	4 5 7 4 6	8 2 5 2 4 9 5 2 4 0	82 52 49 51 40			35 29 36	32.79 29.66	11 9 11	6,950 6,909 6,355 6,636 9,250

Table 3.—CHARACTERISTICS OF HOUSING FOR CENSUS TRACTS, BY BLOCKS: 1950—Con.

·		Al	l dwelling i	units by oc d tenure	cupancy		by co	velling ur ndition a ing facili	nd	Occ	upied dwel	ling uni	its		et monthly rent ¹	Value of or unit st	ne-dwelling ructures
Census tract	Block	Total	Owner occupied	Renter occupied	Vacant non- seasonal not dilap. for rent or sale	Other vacant and non- resident	Number reporting	No private bath or dilap.	No running water or dilap.	Total	Persons roon Number reporting		Occupied by non- white	Number reporting	Average monthly rent (dollars)	Number reporting	Average value (dollars)
254	23 45 56 78 90 11	47 99 127 53 50 41 164 90	133862099967 2367	33 71 91 40 31 29 21 85 27	1 2 1	1461	446 966 1260 528 488 1162 83	167 276 2164 116 1144 68	14694 243 142 123 56	46 94 119 665 539 400 1143 88	4629 116539 5540381 1158	46 142 422 342 34	46 913 653 409 1068 7	368980916648 38848	49983 49983 497316 412443 412423 45825 45825	6 9 11 14 10 13 29 22	6.91 7.33 7.43 6.78 7.41 6.19 48.07 7.33
	123 145 1167 1189 221	63 559 461 102 41 51 423	31672 120 4465 235 127	31 30 41 23 49 51 15 26 28	1 1 2	1 1 3 1 1 1	550 555 411 941 449 46	12 11 2 1 6 13 5 7	90 12 15 12 13 8	86859701112 65548945112	621 557 459 950 400 501 48	1 5 1 1 3 2 1 3	6349394994412	300 41 24 450 155 251	4 2 2 3 4 0.1 3 3 9.8 7 4 5.0 8 4 2.3 5 2 3 8.3 3 3 9.0 0 3 7.8 8 4 8.0 0	18 15 8 12 20 27 19 13 8	7.1.6 7.3.6 9.4.7 9.3.1 7.2.0 6.6.1 8.7.3 6.5.9 5.9.2
	234567890 22222223	90 84 37 69 81 69 34 22 117	485 218 228 227 15 14 31	36 56 19 40 50 40 16 8	6 1 1 1	2 2 2 2	89 81 35 63 78 68 33 22 116	2 1 25 1 8 2 7 2 4 1 4 1 1	1943 1363 1361 11	84 81 37 64 78 67 32 115	84 81 37 62 78 67 31 22 115	3 1 1 6 7 4 2 3 8	60 75 65 31 19	395 197 499 157 83	40.12 32.07 41.21 39.16 51.40 36.50 36.57 37.48	29 11 12 10 14 17 5 8 19	7.75 8.62 4.40 7.41 5.84 5.85 6.81
255	1 2 3 4 5 6 7 8 9	40 776 25 30 878 743 80	11 23 1 10 10 40 37 28 36 12	29 54 15 20 41 45 16 68		1 2 1 1	40 73 6 22 30 80 76 73 47	3 2 3 3 3 1 2 7 7 3 47	3 21 2 1 2 1 1 1 3 2 4	40 77 55 25 301 73 52 80	40 755 24 309 78 73 49	59 11 4 4 7 1 3	66 24 27 75 75 71	25 4 5 5 2 3 4 0 3 4 0 3 4 6 4	3 2.1 7 3 8.6 8 3 7.5 0 3 2.2 5 4 1.0 5 3 9.5 0 4 2.1 0 3 1.8 7	53 54 15 118 116 28 4	5.4 (5.7 (5.7 (5.7 (5.7 (5.7 (5.7 (5.7 (5.7
	114 15 16 17 18 19 20 21 22	23 112 85 51 51 25 110 83 113	7 49 49 11 23 16 47	164 104 339 14 28 65 64	2	3 1	23 111 73 49 14 24 48 10 80 113	3 1 0 6 9 1 2 3 2 9 1 2 4	29 4 21 15 16	23 108 83 55 25 51 10 81 111	23 86 753 15 24 49 10 76 109	6 1 9 3 6 3 2 2 2	100 77 45 13 24 51 72	103968 103968 1475560	3 9.3 1 27.9 4 3 7.8 9 4 3.3 0 2 9.1 2 4 5.7 1 3 4.4 0 4 3.6 0 3 2.7 8 3 6.6 5	4 38 13 5 42 13 135	3.8 6.2 6.6 3.9 3.7 5.8 4.6 5.6
	2 3 2 4 2 5	37 76 85	17 2 40	20 74 41	2	8	35 74 85	25	25	37 76 81	36 74 81	13	75	19 73 38	3 3.3 1 3 2.1 0 3 6.8 9	13 25	6.81 8.1
256	1 2 3 4 5 6 7 8 9	935819088550 93583550	1 3 24 26 20 22 22 23	982 88 88 27 32 32 33 15	1	2 3	93 84 81 55 49 55 30	15 16 10 16 5	15 13 7 8 3	983581906557 557	982 884 880 570 455 27	8 6 1 1 1 1 3 2 4	80 82 87 47 52 36 52 49	98198300232 3335	31.94 33.04 30.89 37.436 41.26 281.0 45.00 49.62 37.93 47.93	9 12 13 12 9 6	6.88 6.79 5.65 6.16 6.58
	11 12 13 14 15 16 17 18 19 20	98 114 856 262 46 45 44 48 42	4569499 129922291	512 662 312 132 16 21 21 21 21	1 1	1 4 2	962 1123 259 400 444 449 39	20 15 5 1 6 4 5 9	12 9 5 1 4 3 10	9083615 88615 44534484 4484	966 1063 260 645 443 447 40	24 4 5 22 1	105 79 25 60 43 40 41 46	490 32 113 134 20 21 20	3 9.4 0 4 3.4 6 3 9.1 5 3 9.0 0 4 9.4 8 4 3.1 4 5 3.4 0 4 7.6 1 4 0.0 5 3 4.0 0	26 24 30 10 119 18 13 15	7.51 7.72 12.00 6.03 6.03 6.03 6.03 6.03 6.03 6.03 6
	2123 223 224 225 227 229 331	459 355 433 317 228 12	187 14 19 13 177 136 8	252 177 166 277 219 9114 5	1 1 1	1 2	409 322 333 422 387 120 228 12	16731453681	13 14 13 20 24 25 23 21 3	43 49 335 40 36 28 27 12	409 31 35 400 38 16 21 11	214 2150 22	4 6 2 4 2 2 2 8 1 1 1 5 5 6	2218156 1561999 114455	38,903 33,50,573 33,72,573 33,72,573 33,68,33 33,68,00 32,80	16 8 9 4 10 2 10 14 8	7.06 6.38 6.06 6.29 6.40 4.59 5.00 4.80

Table 3.—CHARACTERISTICS OF HOUSING FOR CENSUS TRACTS, BY BLOCKS: 1950—Con.

1867		Al	l dwelling an	units by oc d tenure	cupancy		by co	elling un ndition a ing facili	nd	Occ	upied dwell	ling uni	ts	Contra	et monthly ent ¹	Value ² of or unit st	se-dwelling- ructures
Census tract	Block	Total	Owner occupied	Renter occupied	Vacant non- seasonal not dilap., for rent or sale	Other vacant and non-resident	Number reporting	No private path or dilap.	No running water or dilap.	Total	Persons room Number reporting		Occupied by non- white	Number reporting	Average monthly rent (dollars)	Number reporting	Average value (dollars)
256	334 336 337 38 39 41 42	3 4 0 2 3 1 2 1 8 5 5 5 9	126 199 142 123 125	1823 1674 247 14	2 1	2 1	3301220455559	12 28 3 3 1 7 4 3	1283315533	308 332 131 440 525 9	29 38 30 120 45 525 29	3 1 4 3 3 1 3	172 331 110 448 248	17 23 13 6 7 23 27 12	34.54 35.59 32.30 39.66 52.14 42.74 37.00 40.85 41.25	6 8 12 3 10 18 12 6 3	5.966 5.505 H 6.1666 7.0506 6.422 5.123 3.833 5.166
257	1 2 3 4 5 6 7 8 9	236 337 178 486 465 3144 33	1275 254 113 28 127 25	1 0 8 8 3 16 25 16 18 16 8	1 1 1	1 1 1	236 336 337 278 466 31 443	1 1 4 2	1 1 1	225 333 17 27 44 30 43 33	22 35 33 17 27 48 44 30 43 33	1 1 2 2 1	2	117 83 1456 11768	34.18 45.14 49.12 566.85 37.20 37.18 303.18 55.75	11 22 12 12 12 12 12 12 14 20 18	8,976 8,976 8,900 74,756 74,256 72,485 70,16
	112 123 114 115 116 117 118 119 20	4 0 2 5 2 9 3 5 3 1 3 2 3 3 4 9 5 1 5 3	26 122 23 24 25 20 28 27	13 12 7 11 6 7 13 19 22	1 1 1 4	1 1 1	384 295 331 333 481 50	1 2 2	1 2 1 2	39594353334709	3859 859 330 333 337 549	1 1 2 1 1 1		13 11 7 11 6 13 20 19 24	38.00 45.00 40.57 38.18 41.66 41.66 35.15 37.30 34.31 46.20	1178316461 221222	9.000 9.776 9.1766 9.136 9.138 6.1325 6.976
	2234567890	3 5 4 5 5 4 4 5 5 4 4 8 8 4 3 3 9 4 3	23 172 27 28 28 20 14 28	11638 11533 1153 1155	1	1	3545548 43548 433924	1 1	1	335538 43538 43393 43393	3 4 3 5 3 4 5 5 4 4 5 5 4 4 5 5 2 2 4 3	2 2 1		12 16 21 18 16 13 13 15 15	4 0.58 31.81 31.04 35.33 4 5 0 0 4 8.30 4 8.41 3 8.46 4 0.13 3 4.56	186 155 120 227 228 127	8.80 51 7.20 60 8.91 50 6.85 53 7.20 7.20
	32334556789340	480 4 5 5 3 1 2 8 5 3 5 8 0 8 2 8	285 142 132 198 198 162	194 102 129 129 126 46	1 1 2	1	480 231 231 246 326 1727	1 2 2	1 2 2	47 49 24 723 48 32 58 20 28	47 49 23 74 23 48 32 57 20 27	2	1	19 24 10 43 11 30 14 25 4	4 2.25 4 3.5.60 3 6.4.1 4 7.27 4 0.7.9 4 0.7.9 5 2.5.0 5 4.4.0	10 16 9 12 11 19	7.416 7.444 7.800 9.156 7.627 9.162 8.810 7.176 10.361
	42 43 44 48 49 551 53	21 22 121 16 34 17 37 5	11 14 10 13 21 14	10 7 97 3 10 2 3 3	1 13 3	1	21 21 119 134 17 37 5	1 2 3	1 3 1	2 1 2 1 1 0 7 1 6 3 1 1 6 3 7 5	16 31 16 3		1	107 2 107 2 3	4 0.1 2 7 3.2 4 6 0.4 0 6 8.66 5 1.66	11 4 12 18 13	9.250 8.636 9.775 8.916 8.938 9.807
258	1 2 3 4 5 6 7 8 9	917890246 90246 39569	200 502 525 118 221 221 24	71728 278 278 278 278 278 278 278 278 278	4 2 2 4	2 2	90752 852444 3559 5198	51 11 11 1 5 12	50 10 11 1	91 57 80 84 44 43 83 19	57 79 84 39 44 37 52		2 1 2 1 1 1 1 1	2 63 8 27	41.54 39.03 40.73 32.66 37.83 34.13 35.00 39.23	4 23 45 1 18 6 7 8 11 17 0 8	9.300 8.287 8.55 8.04 8.10 6.550 9.87 8.79
	12 13 14 15 16 17 18 190 21	10 10 37 50 37 22 23 33 46 44 111	. 150 16 111 5 18 24 47	5 17 29 20 10 15 14	4 1 1 1 1		10 37 50 37 22 23 34 44 108	1 6 3 1 2 4	2	3 5 3 5 3 5 4 6 4 6 6 6 6 6 6 6 6 6 6 6 6 6 6 6 6	47 36 20 20 32 45		2 1	11 11 12 33 6	4 2.6 3 4.9 3 7.0 5 1.1 5 40.5 4 3 6.5 1 4 2.9	8 7 6 11 0 13 8 8 6 2 7 14 0 15 0 9	8.04 8.42 8.06 12.32 8.20 8.94 7.87
	22 23 24 25 26	111 114 94 37 42 6	37 40 18 18	7 6 5 2 1 6 2 4	1 3	-	1 1 1 9 3 3 7 4 2 6	53	5 2	11 9 3	111	L 4 3	2 1	5 7 1 5 1 2	1 35.5 9 37.0	2 28	7.30

Table 3.-CHARACTERISTICS OF HOUSING FOR CENSUS TRACTS, BY BLOCKS: 1950-Con.

	T	able 3	-CHAR	ACTE	RISTIC	S OF	-			CENSU	12 IKV	C15,	DI DI	1	1950 — Co		
		A	ll dwelling an	units by od d tenure	eppancy	•	by co	velling u ndition s ing facili	ınd	Oct	cupied dwe	lling un	its		et monthly rent ⁱ	Value of o	ne-dwelling tructures
Census tract	Block	Total	Owner occupied	Renter occupied	Vacant non- seasonal not dilap., for rent or sale	Other vacant and non-resident	Number reporting	No private bath or dilap.	No running water or dilap.	Total	Persons roor Number reporting		Occupied by non- white	Number reporting	Average monthly rent (dollars)	Number reporting	Average value (dollars)
258	27890 2890 332 332 334 355 37	483 483 483 792 481 1003 77	251246373422 251246373422 251246373422 251246373422 251246373422 251246373422 251246373422 251246373422 251246373422 251246373442 25124637342 25124637342 25124637342 25124637342 25124637342 25124637342 25124637342 25124637342 25124637342 25124637342 25124637342 25124637342 2512463742 2512463742 2512463742 2512463742 2512463742 2512463742 2512463742 2512463742 2512463742 2512463742 2512463742 2512463742 2512463742 2512463742 2512463742 2512463742 2512463 2512466 2512463 2512466 2512466 2512466 2512466 2512466 2512466 251246 25124	27 10244 441 250 5443 45	2 2 4 3 1 2 2	1 1 1 3 1	482 412 92 47 1001 77	3 3 12 1 1 6 1	3 3 1 1	480 1609 689 898 497 1085 45	477 1598 6878 487 487 1068 45	4 3 2 2 1	4 6	257 257 248 349 240 657 445 441	4 2.5.5.6 4 2.5.5.6 4 2.5.6.7.9 4 2.7.7.3 3 2.0.2.9 3 2.9.2.9 3 3.9.6.1 3 4.7.3 3 4.7.3	95 25 35 31 22 14 22 21 22	7332 7330 7330 7333 8785 8805 740 740
259			24	11		1	36	1		3 5 5 2	35 52			9	3 5.0 0	19	8.30
	1 2 4 5 6 7 8 9	36 52 29 27 25 35 39	21 19 20 11 18 25	3 1 5 6 5 2 2 2 0	2	8	5 2 9 26 5 5 3 8			5 9 9 5 5 3 3 8 0 3 5 5 3 8 0	5 2 9 2 5 2 5 3 3 3 6 4 0	1		29 585215	4 2.0 0 3 5.6 0 4 4.7 5 6 3.9 0 5 1.0 4 4 9.4 0	16 3 16 19 8 13	8.78 8.33 9.78 9.67 8.83 9.65
	11 12 13 14 15 16 17 18 20 21	40 17 18 129 48 31 30 230 34	125 112 114 114 113 112 112 112 112 112 112 112 112 112	15 53 655 25 93 72		1	17 17 12 77 47 31 30 24 30	3	1	178 118 798 310 229 34	17 17 12 78 48 31 30 29 34	1		63 63 24 58 27 2	47.00 68.33 39.68 35.25 51.20 40.37 53.57	12 11 10 5 13 23 17 22 31	10.47 10.47 10.47 8.915.28 9.59 9.59 9.70
	2345678901 2222222333	350 245 251 306 27 308	300 217 27 224 223 275	5 37 46 55 433	1		35 30 24 25 31 26 27 30 37	1	1	350 4 4 4 3 3 0 6 7 3 3 8	350433106608 2333333333333333333333333333333333333		1	5 35355 55332 1	4 3.6 0 5 0.3 3 4 7.0 0 3 6.6 6 3 4 2 0 4 7.0 3 4 1.6 6 4 8.9 1	298 203 203 204 1165 203 203 203 203 203 203 203 203 203 203	8.53 9.14 8.59 8.18 8.18 9.33
	3334567899041	3840553 330233 3353 3353 3354	30066904502 212222222222222222222222222222222222	3 1 8 8 4 4 3 7 7 5 2	1	1	3383 3304 242 131 222 9	1 2	2	384 3384 3333 233 233 234	384 334 323 223 332 244 244			3 8 7 4 5 22 7 7 5 2	3 0.3 3 4 9.7 2 3 9.2 8 4 0.7 5 4 8.8 0 3 9.4 2 3 5.2 8 4 2.0 0	2775 2480 202 2771	1 0 2 5 0 7 9 9 7 7 9 9 8 7 7 9 9 8 9 9 9 9 9 9 9
	423 445 445 467 489 551	30 32 35 33 30 30 32 37 25	296 307 20 17 183 16	1 6 6 6 1 0 8 1 2 9	1		33535568 3353568 2375 2375			308 336 330 330 230 237 25	292 363 335 325 327 25	2		1 5 5 6 1 0 8 1 1 9 1 1 7	5.5.00 6.5.00 4.0.8.3 5.0.1.0 4.5.3.7 3.8.0.9 3.3.3.3 5.8.1.4	295 296 241 1101 112	847 103 110 101 87 79 94 95
	53 555 556 557 559 601 612	362 381 423 321 257 26	27647125871222 217225877522	9 6 14 20 2 7 12 7	3	1 2 2	332813321578 3323323333333333333333333333333333333	1	1	3387328 3387328 3383338	318 338 3732 330 448	2		964432 123262 1696	36.66 32.66 50.28 65.82 54.00 43.16 44.50 39.33 42.16	27 26 19 10 23 11 15 21 17	10.7 10.0 10.9 9.5 10.0 10.9 10.4 8.8 8.6 7.0
	63 64 65 66	18 23 19 18	11 7 11 18	1.6 8			18 23 19 18	1		18 23 19 18	18 23 19 17	1		1 5 7	4 5.8 3 4 4.2 0 4 3.5 7	8 4 9 15	8.9 10.5 9.0 10.9
260	1 2 3 4 5 6 7	92 41 34 45 46 59	533015 22340 2340	37 18 13 24 21 13	3	1	941 445 445 459 34	1 1 1 1	1 1	8 1 1 3 3 5 4 6 9 3 4 6 9 3 4	88 41 33 45 43 57 34	1		38 18 13 24 21 11	37.50 36.00 33.00 39.00 41.04 47.00 39.46	37 12 18 15 17 40	9.01 7.3 7.1 7.3 6.9 8.3 7.81

 $T_able 3.-$ CHARACTERISTICS OF HOUSING FOR CENSUS TRACTS, BY BLOCKS: 1950-Con.

-1		Al	l dwelling t				All dw	velling un adition a ung facili	uits nd		upied d				anamana Marana		monthly	Value ² of o	ne-dwelling- ructures
Census tract	Block	Total	Owner occupied	Renter occupied	Vacant non- seasonal not dilap., for rent or sale	Other vacant and non- resident	Number reporting	No private bath or dilap,	No running water or dilap.	Total		00 0	c	ccupies by non- white	Num		Average monthly rent (dollars)	Number reporting	Average value (dollars)
260	89 10 111 12 13 14 15 16	348 4960 4180 3350 134	177 128 166 284 220 27	138 47 43 150 13	3 2 1	1 3 3	347 473 600 411 380 335 33	s	1	30 45 89 59 411 380 330 103	3 4 8 5 4 3 3 3 3 1 3	4 7 9 1 8 0 3 0	1 2 1 2 1			158 128 144 15 106 13 6	4 4.6 6 3 8.4 2 4 0.2 7 4 0.9 3 3 6 5.5 3 5 3.7 0 3 8 1 6 4 3 5 3 4 4.6 6	11159652880 2221106	8.975 7.8140 10.3111 10.5660 8.990 8.470 8.570 7.973
	18901233 223223 22567	31 34 41 30 48 35 37 32 28	20 22 26 28 17 20 24 28 19 25	10 12 14 29 14 12 4 9	1 1 1	1 1 1	28 34 41 30 48 35 37 328 30	3 1	3 1	30 34 40 29 46 34 36 32 88 30	3 4 2 4 3 3 3	9 4 0 9 6 4 6 2 8 6	2			8 1 4 2 2 7 5 1 1 3 8 5	57.75 37.72 46.64 33.00 351.3 42.72 40.00 50.37 43.00	9828685453 1122112212	8.852591 6.852595 6.652595 6.664 7.45700 6.2004
	289 300 312 333 335 336 337	29 25 29 39 47 42 34 34 37	263728889373 228889373	32 1169 1193 1151 156	1	1 1 1 1	9298 3411 434 330	1		295	2 2 2 4 4 2 2 2 2 2 2 2 2 2 2 2 2 2 2 2	9 15 18 17 10 14 14 12 12 13 13 13 14 14 14 14 14 14 14 14 14 14 14 14 14	2 1 2 1		L	32 1157 1157 11156	3 5.3 3 4 5.9 0 5 2.7 3 3 2.9 4 3 1.2 3 4 2.0 9 3 7.0 0 4 6.6 6	221509351 1221162	7.515 6.360 7.300 6.3782 4.966 7.890 6.372
	399 40 41 423 445 445 47	31195 34295 3301998 118	01226737573 22673722573	110784734473425	1 1	1	311 495 338 338 319 218			3 4 2 9 3 4 3 5 3 6 3 6 1 9 1 1 1 1 1 1 1 1 1 1 1 1 1 1 1 1 1		31 41 29 34 31 30 30 29				100 77 73 62 32 4	4 4 3 0 3 4 9 5 4 5 8 5 4 6 4 2 3 0 0 0 3 8 8 3 4 3 6 6	25 23 26 25 17	7.688 6.7568 7.0236 7.2236 7.8334 7.6835 7.8235 9.75
	4 9 9 5 5 5 5 5 5 5 5 5 5 5 5 5 5 5 5 5	30 29 32 33 27 32 326 328	21 25	6 9 6 2 5 4 5	1	1	31 33 27 31 32 26	2		3 3 3 3 3 3 3	32 S 5 1 2 5 0	3888386188508	1			3359634451	35.00 56.66 44.20 51.55 391.6 438.5 30.50 42.00	25 25 28 28 28 20	8.021 8.021 8.281 8.281 6.7375 5.8840 7.744
	58 59 60 61 62 63 64	17 21 27 33 23	13 10 17 26 14	3 1 1 8 4 8	1 2	1 1 1 1	21	1		1223322	1 5 0 2 3	16 21 24 30 22 22 26	1		The second secon	1 0 6 5 7 8 9	4 4 4 4 4 1 7 4 5 1 1	0 14 0 15 2 12 5 11	8.383 8.924 7.966 8.441 6.272
261	1 3 4 5 6 7 8 9	1 2 0 9 6 1 2 2 1 1 1 5	67 28 49 25 32 11 35	4 9 3 4 5 5 5 8 5 8 5 8 5 8 5 8 5 8 5 8 5 8 5		3 3	8 8 8 8 1 1 1 6 6 6 9 8 4 9 8 8 1 1 1 2 2 2 1 1 1 5 5 3	3	2 L 5	1 1 5 9 4 3 1 1 2 1 4 1 0 2 4	6 4 7 6 1	81 1593 47 16 197 49		1 2 1 2 2 3 2	1 1 1	41 52 367 473 857 779 8	3 3.4	7 57 2 11 9 30 8 16 0 20 4 10	6.754 7.018 7.520 7.550 7.000 7.000 6.526 7.333
	112121111111111111111111111111111111111	29 30 6 8 20 20 20 4	20 15 7 41 3 6 1 1 1 1 1 1	55 15 12 26 23 45 37 16 37 18	7 8 1 7 2	1	5 8 8 2 3 3 1 1 2 4 4	9065567998	9	5 3 5 5 5 5 5 5 5 5	907755590860	28 29 67 25 25 28 38 125		1 1 1 2	6 4	9 15 26 46 16 8 10 80 29	393 412 401 397 318 304 366 373	3 3 5 5 7 1 0 1 1 9 5 3	8.000 7.480 8.390 3. 6.803 4. 6.323
	8 88888888	5 6 2 3 3 5 7 2	9 1 3 1 4 2 9 1 4 1 4 1 3 1	4 3: 7 3 4 2 1 1 5 3 1 1 1	5 3 1 7 9 1	2 1 1 1 1 1	1 5 6 2 3 2 2 8	93494442	1 1 2 6 1	1	4 9 5 0 6 3 8 9 3 4 2 4 2 0 8 8	47 502 83 4 20 8		1 1 2	4	345 46 16 16	30.5 37.6 43.3 31.3 44.3 47.0	7 1 12 1 15 1 17 1 18 3	

For renter - occupied dwelling units and vacant nonseasonal not dilapidated units for rent.
For owner - occupied dwelling units and vacant nonseasonal not dilapidated units for sale only.

Table 3.—CHARACTERISTICS OF HOUSING FOR CENSUS TRACTS, BY BLOCKS: 1950—Con.

			l dwelling	units by or	anixasadani		All dv	velling un	nits	- A	cupied dwel				ct monthly	Value of or	ne-dwelling-
Census	Block		(f.e.	d tenure	Vacant	Other		ing facili No	ties No		Persons roon		Ossunlad		Average	diffe se	
tract		Total	Owner occupied	Renter occupied	seasonal not dilap.,	vacant and non- resident	Number reporting	private	running water or dilap.	Total	Number reporting	1.51 or more	Occupied by non- white	Number reporting	monthly rent (dollars)	Number reporting	Average value (dollars)
261	29 30 31 33	78 95 21 25	4 4 4 2 8 1 0	31 50 13 15	<u>ن</u> 1	1 2	76 94 21 25 29	11	9 5	75 92 21 25	73 92 21 25	2		31 47 13 14	3 5.9 3 3 7.7 6 4 3.5 3 3 2.8 5	33 26 5	6.860 7.230 8.680 6.712
	3 4 3 5 3 6 3 7 3 8 3 9	29 64 47 50 38 38	10 20 14 16 14	19 43 31 32 23 25	2 2 1 2	1	29 63 47 50 38 38	3 3 4	3	29 63 45 48 37 36	29 62 45 48 37 36	1 1 2		19 41 30 34 23 27	4136 3395 3686 3917 4230 3314	1 9 7 11 9 7	7,222 7,214 8,954 9,944 8,142
	40 41 42 43 44 45 46 47 48	64 24 32 94 100 77 15 35 19 25	27 9 8 36 39 37 6 14 3	35 14 22 58 58 32 8 20 16	1	1 2 3 7 1 1	64 24 32 93 97 76 14 35 19 24	3 2 3 8 8	3 2 1 1	623 304 977 694 344 195	6030 9459 959 144 195	2 1 2 5 2	1 2	55317818067 2117 2117	37.74 34.15 39.11 37.43 34.83 29.00 31.62 34.94	1 3 4 27 24 26 10	8,3 4 6 6,1 2 5 6,7 5 0 7,3 1 4 10,2 2 5 8,9 8 0 6,3 0 0 6,7 5 0
	50 51 52 53	28 1 15 30	11 3 7	17 12 23			15 30	1	1	2 H 1 5 3 0	2 B 1 5 3 0	2		17 10 22	4 2.6 4 4 9.5 0 4 6.3 6	7 2 5	10.00
262	12345567890	2251 1459 2318 2318 2328 2328	1219524222 1112221	1 3 8 5 1 0 7 7 9 6	2		22514592182 125222	1 2 2	1 1 2	2594591182	259459018 2129018 232323			395878960	4 3.3 3 5 2.2 2 5 9.4 0 4 0.7 5 5 0.0 0 4 0.5 0 5 2.7 7 6 4.8 3 6 0.4 0	18 19 17 8 11 3 16 18 7	10.655 10.366 11.576 9.506 11.816 11.066 11.065 10.69
	124 156 178 189 21	2164 2264 22554 2264 1172	10303122 10303122 11676	6 5 1 5 2 3 2 1	1 1 1	1	21644654487224172			205 245 255 244 277 177 21	204455544 222222222222222222222222222222			7 5 1 3 2 3 2 3 2 1 6	5 4.7 1 5 9.2 0 5 4.0 0 4 0.3 3	9827218673 12218673	8.78 11.52 12.35 12.36 10.38 11.26 10.50 10.70 11.30
	23 23 24 25 267 289 230 31	31 333 332 319 214 23	2808998 289828 2155 11591	3 5 3 3 3 6 5 2	1		3103 311 309 211 223	1 1		31 333 331 330 181 224 23	30 333 31 30 18 21 24 23	1.		3 53 32 4 6 52	37.33 46.60 56.66 35.00 63.75 60.33 57.20	28 14 13	9,98 10,20 10,92 10,63 9,78 11,32 10,50 10,50 12,77 11,50
	3 2 3 3 3 4 3 5 3 6 3 7 3 8 3 9 4 0 4 1	3 2 2 3 5 4 5 2 2 4 4 2 2 2 2 2 2 2 2 2 2 2 2 2	21322133 22133 233 2431 221	311441223		1	22222222222222222222222222222222222222	1	1	24435442	2 4 4 2 4 4 2 2 4 4 2 2 2 2 2 2 2 2 2 2			3 1 3 1 2 3	4 9.3 3 5 8.3 3 5 6.6 6	21 20 23 23	11.46 12.47 12.45 13.37 11.49 11.26 11.85 12.06 12.00
	4 23 4 34 4 4 5 4 6 4 7 4 8	29 24 24 19 26 28 29	21 17 18 17 25 23 27	8562152	1	1	2348 22126 222 23	11		22249 21222 29	29248689 212689	1		8662 152	4 3.50 4 1.1 6 5 8.0 0 7 2.0 0	14 14 24	12.88 11.76 11.71 11.85 9.80 10.58 10.73
263	1 23 4 5 6 7 8 9 10	60 537 407 327 477 247 235 24 32	36 393 18 21 21 23 23 23 23 23 23 23 23 23 23 23 23 23	20 14 3 20 14 6 28 3 11	1 2 1 1 5	1 1	537 407 337 447 235 4	6 1 1	1 1 1	56 53 26 38 351 41 84 34 24	3 H 3 4 3 1 4 1 2 4 3 4 2 4			18 13 21 15 63 32 12 4	1	344 135 153 100 220	12.395 17.72 8.11 7.66 11.10,850 10.45 10.45

For renter - occupied dwelling units and vacant nonseasonal not dilapidated units for rent.
For owner - occupied dwelling units and vacant nonseasonal not dilapidated units for sale only.

Table 3.—CHARACTERISTICS OF HOUSING FOR CENSUS TRACTS, BY BLOCKS: 1950—Con.

		A	l dwelling	units by o	cupancy		by co	welling u ndition s ing facil	nits und	Oc.	upied dwe			Contra	ct monthly	Value of o	ne-dwelling- tructures
Census tract	Block	Total	Owner occupied	Renter occupied	Vacant non- seasonal not dilap., for rent	Other vacant and non- resident	Number reporting	No private bath or dilap.	No running water or	Total	Persons room Number	per n 1.51 or	Occupied by non- white		Average monthly rent	Number reporting	Average value (dollars)
	12	32	27	4	or sale	resident			dilap.		reporting	more			(dollars)		(donally)
263	13 14 15 17 18 19 20 22	31 24 29 19 526 30	27 18 24 18 465 214	4 4 6 5 1 6 1 9 6	1 4		321489992620 22920	3	3	31 31 47 22 15 26 80 28	31 31 27 29 19 52 88 19	2		52665 16126	57.40 63.66 40.00 37.00 35.83 64.41 50.00	25 22 21 21 22 21 23 21 23 21 23 23 23 24 23 24 23 24 23 24 24 25 25 25 25 25 25 25 25 25 25 25 25 25	11.644 10.403 9.514 7.952 8.022 7.444 8.859 8.436 8.923
	2345678990 27299 312	2336053893	162111041349	1 2 4 1 2 5 4 4	1	1	17935053893 222325			20335 225 225 235 25 25	20 22 22 22 22 22 23 23 25 21	1		4 1 2 5 1 2 15 4 3	48.25 36.80 50.66 62.50 59.33	1510 200 200 200 200 200 200 200 200 200 2	9.1 0 0 7.571 7.775 0 7.975 5 8.587 6 7.375 1 10.55 6 3 11.56 2
	33 34 35 36 37 38	26 27 26 39 137	9 24 23 21 26 41	2 4 4 12 96		1	9 26 27 26 38 114	1	1	9 26 27 25 3 H 1 3 7	9 26 27 25 38 136	1 1 4	1	1 3 4 12 91	7 0.0 0 5 8.0 0 4 5.3 3 3 2.1 6	923 233 230 235 35	10.777 10.863 11.043 10.625 10.947 11.585
264	1 2 3 4 5 6 7 8 9	558528 8028 103840062 1292	22365961333442	32 44 44 501 501 56 81 48	3 2 4 1	1 2 3 4 1 1 2	55 68 84 102 1394 76 89 1237	1 56 3 5 1 2 4	5 6 2 1 2 3	53 67 80 97 1392 80 89 124	53 66 80 97 1292 79 89 123	1 1 1 3 3	2 1	31 41 41 52 99 55 47 81 46	37.35 41.34 41.14 37.69 37.59 37.55 37.55 41.58	15 10 25 31 22 22 19 26 19	9.1 0 0 6.95 0 7.46 8 8.0 18 3 8.1 9 0 8.5 0 0 11.38 5 7.36 3
	11 12 13 14 15 16 17 18 19 20	119 90 83 94 108 83 122 109 84	30 37 31 44 33 33 33 33 33	85 59 43 60 62 37 84 61 45	3 3 1 3 2 5 1	3 1 2 2 5	113 83 94 108 83 121 100 84	1 1 0 1 1 4 3 1 1 2 2	2 2 1 2	115 80 91 104 82 117 96 104 78	113 88 75 91 104 82 117 96 102	3 2 2 3 2	1	8 3 5 4 2 6 0 6 1 3 3 8 6 6 1 7 4 5	4 2.50 3 5.48 3 9.07 3 9.91 3 9.78 3 4.25 3 7.04 3 9.36 3 0.93	14 19 20 17 19 34 14 13 10	8.821 8.631 8.170 7.294 6.315 7.520 8.964 7.300 7.343
	21	92	32	5 6	1	3	92	2	2	88	88		1	5 2	39.26	23	7.104
265	1 2 3 4 5 6 7 8 9	48396 48396 887878 287878	2268 11865 2362 2362 2467	25 6 1 3 2 5 4 1	1	1	48 23 19 26 28 28 28 28 28 28 28 28 28	1	1	472 129 26 28 28 27 28 27 28	4629 1268 288 268 278 18			2 4 6 1 2 2 5 4 1 1	4 8.0 0 4 3.5 6 5 7.5 0 6 9.7 5	15 117 26 24 24 119 236 17	11.300 9.663 9.764 11.769 12.270 12.875 11.868 12.000 12.088 12.329
	11 12 13 14 15 16 17 18 19	2182177079 2277079	161855 1185 1285 2222 2223	7 19 18 5 2 1 4 2 6	1	2 2 1 1	23 41 38 22 21 27 26 30 27 29	1	1	23 40 36 20 20 27 26 30 27 29	23 40 36 20 27 26 30 27 26 30 27	1		7 19 17 5 2 2 4 2 6	4 3.8 5 4 4.7 8 4 1.7 6 3 5.2 0 6 8.7 5 5 1.1 6	16 16 15 13 16 25 26 20	8.843 9.362 8.5137 10.406 12.140 11.019 11.732 12.060
	12345678990 22222222222222222222222222222222222	0936189540 143521223	27 18 17 25 26 18 25 21 27	3 24 11 25 11 1	1	1 2	30 19 43 36 50 28 18 23 24	1 1	1 1	30 141 351 251 252 20	30 140 351 255 29 244 30	1		3 24 11 25 12	68,33 46,41 50,45 50,40 41,75	24 18 10 19 16 11 16 24 21	10.750 12.972 12.430 10.605 9.750 13.227 11.750 11.750 11.980 12.203
	31 32 33 34 35	3 3 2 4 2 6 1 9 2 6	23 23 24 16 12	1 0 1 2 3 1 3		1	33 24 26 19 26	1	1	33 24 26 19 25	33 24 25 19 25			9 1 1 2 12	5 1.8 8 4 5.3 3	23 24 16	12.100 12.956 11.854 9.425 12.666

¹For renter - occupied dwelling units and vacant nonseasonal not dilapidated units for rent.

The owner - occupied dwelling units and vacant nonseasonal not dilapidated units for sale only.

Table 3.—CHARACTERISTICS OF HOUSING FOR CENSUS TRACTS, BY BLOCKS: 1950—Con.

		Al	ll dwelling	units by oo d tenure	cupancy		by co	velling us ndition a ing facili	.nd	Occ	cupied dwe	lling un	its		et monthly ent!	Value of o	ne-dwelling- ructures
Census tract	Block	Total	Owner occupied	Renter occupied	Vacant non- seasonal not dilap., for rent or sale	Other vacant and non-resident	Number reporting	No private bath or dilap.	No running water or dilap.	Total	Persons roor Number reporting	1.51 or more	Occupied by non- white	Number reporting	Average monthly rent (dollars)	Number reporting	Average value (dollars)
265	33330012344 4444	37 366 218 288 288 218 218 219 210	192 198 198 285 116	164112 2223	1 1 1 1	1	356 366 21 287 27 1150	1	1	35651888227759	33650 200 200 200 200 200 200 200 200 200 2	1		16 13 12 2 12 23	4 0.1 8 3 9.2 3 4 0.9 1 5 4.3 3	13 162 129 225 25 112 14	8.730 8.437 10.333 10.17 11.620 12.220 12.766 10.035
	46 47 48	10 11 18	8 6 11	2 5 6	1		10 10 16	1	1	10 11 17	10 11 16			1 5 5	4 1.0 0 3 0.4 0	8 5 7	11375 11800 10857
266	1 2 3 4 5 6 7 8 9	559 413 443 444 334 40	27 376 333 44 373 220	502 554 44 103 21	1	1	529 41 438 48 482 334 40	order order to the control of the co		5391 437 4437 441334	52 39 41 43 37 48 41 332 39	8		50 25 4 4 4 10 13 20	4 5.8 4 5 3.0 0 5 5.0 0 5 4.5 0 6 5.2 0 4 6.2 3 4 4.7 5	37 35 37 33 42 38 20 13	12891 12717 13581 14318 12821 13815 13815 19192 10876
	1 1 2 3 4 4 1 5 6 1 7 8 1 9 0	46 345 355 359 41 86 44 46 40	2422229 22229 2422245 4458	19 10 13 11 10 17 1	1 1 1 1 1	1	46 34 34 329 41 26 43 46	1	3	433533 33533 2405 446 440	4215338952869 23528469	1 1 1	1	2001399917	48.75 47.00 55.84 41.22 59.77 35.88	3564872158 11112458	8.630 9.866 7.937 10.535 10.388 9.235 13.914 13.211
	1234567890 222222223	3 5 7 2 7 2 7 2 6 3 6 6 2 8 8 2 2 4 4 4	355 1236 126 126 127 125 24	4 2 1 2 1 2 1 0 5 7 7 7 2 0	3 1	1.	357 2566 3566 328 3413	6		357 4256 2368 227 224 234 44	357 425 236 236 234 334	2		41 8 13 10 47 7 7	4521 4987 4953 4550 3250 6242 5171 4957 3961	35 10 11 26 20 16 16 24 18	13000 7900 12000 9473 7750 12293 10256 9687 7722
	323 333 334 336 337 339 40	39955641 3333 341 333	122212121259	22 148 1107 97 98 4		1	339955549833 31133	3	1	399 335 335 331 1333	399 384 336 331 331 333	2 1		21 14 18 10 17 8 6 9 17 3	41.38 38.00 46.94 40.29 42.55 42.55 47.22 47.88 78.33	18 10 19 14 20 9 4 7 25	9.7503 10.8500 9.500 7.857 8.4255 9.875 8.857 9.19
	412 43 44 45 46 47	30 28 30 45 15 10 65	21 8 18 18 6	8 20 11 27 9 10 56	1	1	29 28 30 45 15 10 63	1 1	1	29 28 29 45 15 10 65	29 29 29 45 15 10 63	1		7 19 11 27 7 10 55	5 9.0 0 5 7.78 5 5.0 9 3 9.6 2 5 7.1 4 4 7.5 0 3 9.0 1	18 4 13 8 4	10.027 10.250 9.461 9.687 16.375
267	1234567890 10	1233 102 1315 135 72 1311 1611 85	373 339 334 533 531 19	839 622 1054 744 39 127	2 1 1 5 1 2 2	12112	121 733 102 138 115 70 129 160 85	243485	1323 384 522	120 72 101 136 108 98 72 118 158	118 72 101 136 108 97 1155 83	1 1 1 1 1 1		78 37 59 103 74 41 392 125 62	4 6.28 4 3.70 3 7.74 3 8.4 8 4 1.9 4 4 1.24 4 0.9 1 3 7 4.8 0	21 25 12 14 34 24 17	9.211 7.880 7.040 6.625 8.821 7.079 7.720 9.041 8.727 8.386
	11 12 13 14 15 16 17 18	93 475 85 161 104 86 81 78	38 186 409 29 40 25 18	52 278 430 744 54 56	1 2 3	2 3 1 2 1 1	93 473 85 158 1016 80 78	2 14 5 1 2 3	5	90 464 84 159 103 84 79	89 460 83 157 103 84 78	1 1 2		51 277 41 125 69 43 54	4 1.7 4 3 6.1 2 3 5.8 5 3 4.1 0 4 2.4 6 4 0.5 8 4 2.3 1 3 2 2 9	11 11 21 16	7.152 7.773 8.383 9.183 7.721 7.404 7.218
268	1 2	1 5 R	27	29		s	5 6	9	. 7	5 6	5 6	1	3 8	28	3 5.1 7	80	6.525

For renter - occupied dwelling units and vacant nonsessonal not dilapidated units for rent.
For owner - occupied dwelling units and vacant nonsessonal not dilapidated units, for sale only.

Table 3.—CHARACTERISTICS OF HOUSING FOR CENSUS TRACTS, BY BLOCKS: 1950—Con.

		A	l dwelling an	units by od d tenure	cupancy		by co	velling us ndition a ing facili	ind	Oce	upied dwel	ling uni	ts	Contrac	t monthly enti		ne-dwelling- tructures
Census tract	Block			7	Vacant non- seasonal	Other vacant		No	No		Persons room				Average		
шал		Total	Owner occupied	Renter occupied	not dilap., for rent or sale	and non- resident	Number reporting	private bath or dilap.	running water or dilap.	Total	Number reporting	1.51 or more	Occupied by non- white	Number reporting	monthly rent (dollars)	Number reporting	Average value (dollars)
268	34567890112	27214696167	146 360 100 205 1579 16	855 1467 1471 1456 1	1 2 1	2	22314 27214 3696 48157	85 153 7 38 2	7 14 3 2 3 1	21114076957 27213647957	2701 145 646 794 37	2 1 1 1 1	59 43 11 18 36 10	7 34 15 16 31 46 31 45 51 7	41.0.0 41.0.0 33.6.6 48.8.6 41.8.6 41.8.9.2 45.2.7 45.2.7 45.2.7 45.2.7	5259 259 158 228	6,9860 6,3860 7,6611 8,7660 7,000 6,800 7,000
	1345 115 117 118 119 20 21	936238740 5465465	25 24 23 26 28 21 21 27 25	24 122 265 255 459 265 255	1	1	4 9 4 2 2 3 5 5 1 4 4 8 5 7 4 4 8	3 8 5 2 2 2 3 4 12	2 3 5 1 2 1 3 7	49252352354557450	492 352 477 554 5730	1 5 1 4 3 1 3 5	2 2 6 1 4 1 0 5 1 7 8 7 8	23 182 225 223 477 223 223	4 226 4 31.7 2 4 39.2 4 3 92.6 3 91.1 3 21.7 3 21.7 3 21.7 3 21.7 3 21.7 3 21.7	16 13 2 12 11 10 10 12	6.681 6.923 8.125 7.300 7.250 9.540 7.100 6.641
269	23 44 55 69 10 11	50 54 63 53 64 100 55 60	12 32 33 24 40 47 21	35 19 27 28 24 50 34 40	3 3 3 1 2 2	1 1	443339749 555955	1 1 6 1 9	5 1 7	471 652 654 955 557	451 502 51 655 556	2 4 2 2 2 1 3	15 21 25 23 38 20	35 22 28 29 21 50 34 38	38.05 38.09 34.92 41.75 41.00 38.00 39.70 36.52	66 21 18 11 31 25 8 12	7,250 6,295 6,227 7,596 7,257 6,45 6,45
270	1 2 3 4 5 6 7 8 9	5 4 26 61 25 152 115 605 210 87	21208633592 213134	27 127 137 153 637 163 42	1 1 3 7 2	1 1 3 1 1 1	536 605 1510 525 1109 1106	7 1 9 7 2 10 4	4 1 5 3 2 6 1	53695 5295 1519 6252 1090 1084	36951705514 100514	1 1 1 1 1 7 7	5 10 6 13	2727519952 526962	2 6.7 0 4 0.5 0 3 5.2 1 3 8.3 7 3 1.4 9 4 0.1 5 4 4.7 7 4 1.8 8	12	8.450 7.356 10265 8.474
	112 113 14 15 16 17 18 19	71 85 96 77 851 77 118 68 41	2560187857 44337857 41 25	40 386 41 417 355 79 172 72	21 43 3132 5	142 62 3	704 907 739 757 1176 41	6 18 2 1 10 3 4 7	6 23214334	683212527729 71639 97971639	69 82 901 777 95 72 114 628 97	11 22 4 4 2 2 2 2 2 2 2 2 2 2 2 2 2 2 2	2 2 3 3 3 3 3 3 3 3 3 3 3 3 3 3 3 3 3 3	45 45 39 57 28 77 14	4 0.0 5 3 8 6.4 6.2 3 7 6.8 2 3 6.8 2 3 6.8 2 3 8 6.7 4 9 2 1 8 3 8 6.7 8 3 3 4 2	990948425 22222171	67824 770405 770405 771563 775953 775 775
271	1 3 5 6 7 8 9 10 11 12	104 144 464 82 110 993 595 79	1318 2318 4001 386	224558853	1 1 2 1 1 2 1	1 3 4 3 1	444 444 1107 9532 70	11226735	1 1 4 2 4	446 428 805 1058 499 933 79	46 42 80 1037 477 73		19	21 41 64 59 28 56 41	2 5 3 3 3 4 4 5 3 1 3 1 3 1 3 1 3 1 3 1 3 1 3 1 3 1 3	12 18 23 27 28 10 23 29	7.3750 7.0855 7.4559 8.0869 7.286
	13 14 15	76 66 38	41 45 26	31 19 8	1 1 3	3 1 1	67 63 38	1	1	72 64 34	6 5 6 2 3 4		1 1 2	29 19 10	3 9.51 4 8.26 3 2.90	5 3 4	6.708
272	1 2 3 4 5 6 7 8 9	69 91 113 94 79 71 45 92 891	8277553828 3443823823435	41348683 748683 333 558	2 2 2	1 1 2 2	690 1134 78 705 451 91	1 17 5 1 10 4 3 2	1 1 1 1 2 1 9 2 1 4	67 90 111 93 79 70 45 78 87	7 8 7 0 4 5 8 9 7 8		1 1 1 1 1 1 1 1 1 1 1 1 1 1 1 1 1 1 1 1	63 74 42 34 31 22 47 36	3 4.1 3 3.0 3 6.6 3 7.2 3 9.2 3 4.4 3 5.0	9 1 3 3 6 3 6 5 6 5 6 6 6 6 6 6 6 6 6 6 6 6	7.13 H 8.51 1 10.12 1 8.48 1 7.18 6 8.57 1 7.18 6 7.42 2
	11 12 13 14 15	73 117 95 88 85	36 41 44 37 38	37 68 50 49 46	4 1 1	1 1	72 116 95 88 82		3 8 7	9 4	107	5	2	5 3 5 7 1 4 8 5 0 4 4	3 8.3 3 2.3 3 6.9	0 15 7 30 4 21	7.63 6.79 (

For renter - occupied dwelling units and vacant nonseasonal not dilapidated units for rent. For owner - occupied dwelling units and vacant nonseasonal not dilapidated units for sale only.

Table 3.—CHARACTERISTICS OF HOUSING FOR CENSUS TRACTS, BY BLOCKS: 1950—Con.

			dwelling i				All dv	velling ur ndition a ing facili	iits nd	_,	upied dwel			Contra	ct monthly	Values of or	ne-dwelling ructures
Census tract	Block	Total	Owner occupied	Renter occupied	Vacant non- seasonal not dilap., for rent or sale	Other vacant and non- resident	Number	No private bath or dilap.	No running water or dilap.	Total	Persons room Number reporting		Occupied by non- white	Number reporting	Average monthly rent (dollars)	Number reporting	Average value (dollars)
273	1234567890	293 223 18 24 124 40 244 44	14 115 110 100 211 122 30	257557321712212	2 2	1 2	26 22 21 18 24 120 45 44 44	1 6 3	1 2	29108328 22123285 1325442	29108328 221385 1385442	1 1 1 1 1 1 1	572 3 224 1	24 76 612 217 111 22	38.25 52.85 45.80 32.00 52.00 57.36 41.90	3 11 11 9 9 8 16 10 14 24	5.60 8.69 10.03 10.00 9.03 7.640 8.13 8.42 7.92
	123 123 115 115 1189 120	453 443 483 483 2248 29	21 18 18 23 19 17 17 16 17	21 25 11 23 4 4 6 12 7	2 1	2	42 42 48 46 21 23 28 28 28	1 2		423 429 423 221 228 228 28	413846313638 2213638	1 3	847 5135	21 24 12 23 4 4 6 12 7	30.19 32.95 42.50 30.81 36.25 37.33 40.93 37.42 39.80	15 13 18 16 11 15 12	8.06 7.66 7.20 7.80 8.60 8.49 7.48 7.30
	22345 22345 22322 22322 2232 2232	37 29 38 37 67 41 38 30 32	16 26 25 15 23 23 14 24	21 3 8 14 49 17 15 15	1 2 2 1 1	3 1 1 1 2	369 377 641 330 333	2 2	1 1 2	37 294 37 638 387 229 3	37 29 34 37 64 38 38 27 29	1 1	1 2 7 7 3 5	18 38 14 51 17 15 4	3 6.0 0 2 6.5 6 3 4.6 2 4 5.6 4 3 6.2 9 4 0.0 5 4 4.4 6 4 1.2 5 4 0.0 7 4 6.4 4	10220180098	7.8: 7.1: 9.0: 7.6: 9.0: 8.1: 7.6: 8.9: 8.9:
	31 32 33 34 35 36 37 38 40	51 60 29 48 530 338 10 35	39 2H 157 27 23 21 4 13	12 30 13 29 23 14 21	1 3 2 1	1 1 1 1	51 609 47 508 38 10 35	1 1 2 1 4 2 7	1 1 3	588 246 500 358 349	51 58 46 58 45 58 53 84 39	2 2 1 1	2 5 2 1	122 132 123 223 164 217	3 6.33 31.59 3 7.53 3 1.34 4 1.95 5 0.60 3 0.43 5 7.00 3 3.66 4 2.76	32 17 14 14 17 22 16 10	7.7 7.6 7.5 7.4 7.4 7.2 7.9 8.2 7.7 6.8
	41 42 43 44	4 4 3 1 1 5 5 5	16 18 9 12	28 13 5 42	1 1		42 31 14 55	4 2	1	4 4 3 1 1 4 5 4	4 4 3 1 1 3 5 4	1	ı	26 13 6 43	37.84 47.69 33.16 43.23	14 16 4 6	9,3 7,9 7,3 8.0
274	12334556789	733 777 728 88 724 464 44	40 36 29 47 46 37 35 20 20	35681917 423917 2239	2 2 4 1 1 1 1	2 1 1 3	70	32 53 8 10 2	32414 391	71 92 77 68 85 68 42 43	76 67 85 68 81 42		3 1 1 1 5 2 1 2 1 2	47 20 35 35 47 18 23	4 0.0 2 4 2.8 8 3 3.1 0 4 0.8 3 4 0.6 9	16 15 37 34 29 22 12	6.6 11.5 7.4 6.8 6.4 7.0 6.9 5.9 6.6
	11 12 13 14 15 16 17 18 19 20	36 84 77 45 33 45 41 80 71	23 40 40 19 22 21 26 38 33	13 43 34 26 11 22 15 38 35		2	77 45 33 45 41 78 66	4 2 3 1 4 4 3	1 1	4 5 3 3 4 3	8 3 7 3 4 5 3 3 4 3 4 1 7 6		1 1 1 1 1 1 1 1 1 1 1 1 1 1 1 1 1 1 1 1	41 33	3 8.7 3 3 6.0 9 4 3.0 0 4 3.5 0 4 9.5 4 3 7.5 3 4 2.4 1 4 0.2 1	23 28 16 17 15 23 23 17	6.5 7.2 6.5 6.8 6.5 7.7 6.8 6.8 7.7
	21 22 23 24	35 17 11 46	25 13 8 16	8 2 3 2 7	1	ĺ	17	1 1		3 3 1 5 1 1 4 3	15		3	8 3 3 2 5	48.3) 5	7,2 6,6 6,7 6,2
275	1 2 3 4 5 6 7 8 9	38 55 26 53 36 38 38	25 14 23 14 28 18	29 11 29 21 9 20	1 1 1 1 1	1	5 2 3 6 3 8 3 8	3 8 2 1 2 2	1 2 1	37 55 25 37 37 37	5 4 5 2 5 3 5 4 5 5 5 5 5 5 5 5 5 5 5 5 5 5 5 5		1	L 30	4 0.66 3 8.86 3 7.11 3 6.5 2 3 6.9 4 1.7 6 4 4.20 4 0.5	5 20 14 3 10 3 19 5 9	8.1 7.2 7.2 6.2 6.4 7.4 7.4
	1 1 1 2 1 3 1 4	3 A 3 6 2 6	82	18		1	1 37 36 26 48	1	1 1	37	7 37	7	1 1 1	2 1 5 3 2 5 5 2 5	4 2.2 3 3 9.1 5 6.2	5 24 6 11 5 21	7.

For renter - occupied dwelling units and vacant nonseasonal not dilapidated units, for rent.

For owner - occupied dwelling units and vacant nonseasonal not dilapidated units, for eale only.

Table 3.—CHARACTERISTICS OF HOUSING FOR CENSUS TRACTS, BY BLOCKS: 1950—Con.

		A	ll dwelling				All do	velling u	nits ind		upied dwe		unional inch	Contra	1950 — Co	Value ² of o	ne-dwelling-
Census tract	Block		Owner	D	Vacant non- seasonal	Other vacant		ing facili No	No		Persons	per			reni ¹ Average	unit s	ructures
		Total	occupied	Renter occupied	not dilap., for rent or sale	and non- resident	Number reporting	private bath or dilap,	running water or dilap.	Total	Number reporting	1.51 or more	Occupied by non- white	Number reporting	monthly rent (dollars)	Number reporting	Average value (dollars)
275	1567 1189 1190 1223 2234	333 492 43667 4462 432	238 286 220 220 220 230 230 27	1 0 4 4 2 3 0 1 5 1 4 1 8 1 6 1 5 1 4	1 2 1 1	1 2	3339 4436672662 443	1 1 3 2	1 1	3329 429 425 3367 335 451	332 48 41 35 267 37 451	3 3 2 2 2 2	4 3 2 4 3	1 0 5 2 2 0 1 4 4 1 1 7 1 1 6 6 1 5	43.70 44.00 40.86 36.00 40.14 39.71 39.47 51.27 540.26	195 177 177 100 156 244	8.347 8.006 6.911 7.0342 7.300 7.913 7.312 8.764
	2567899012334 27893334	9 2 4 3 2 3 2 3 5 4 3 4 4 4 3 3 3 5 5	250613555714 221714	13 11 18 18 16 17 14 12 9	1 1 1 1	1	392 444 311 410 411 335	2 3 13 13 12	1 3 1 2 1	381 444 33 411 422 3133 33	38 31 43 33 41 41 42 31 33 33	1 1 2 3 1	1 5	14 116 118 118 115 113 119	43.64 39.27 37.18 34.63 30.35 36.80 35.38 28.33 43.11	20 18 22 16 10 17 19 13	92618 92668 92643 104557 655538 68085 8085
	3567 339 411 423 45	419 39 407 311 335 19	24 22 27 26 18 22 14 18	17 16 13 11 13 8 20 17	1 1 1 1		41 29 38 40 37 31 35 36 17	1 1	1	41 29 340 37 31 30 34 35 19	41 29 38 40 31 33 34 35 19	1 1 2 2 2	1	17 8 17 12 11 13 8 15 17	4 0.8 2 4 7.3 7 5 3.1 7 4 0.0 0 3 2.0 0 4 5.6 9 2 6.8 6 4 6.9 4 3 9.1 2	21 17 17 23 14 16 16 19	9,2415 7,9415 7,930 7,800 9,942 7,060 5,560 1520
	4 6 4 7 4 8	36 16 12	18 5 8	16 11 3		2	36 16 12	1		34 16 11	33 15 11	2		16 11 3	4781 4363 4400	1 1 3 8	8.318 9.000 8.500
276-A	1234567890	18 19 16 35 34 29 40 16	20 155 204 246 338 37 12	15 8 1 14 8 3 3 4 7	1	1 1 1 1	18 16 35 34 29 34 46 18	8 3	8 3	178 16 34 32 29 340 16	177 1642 332 340 416 18	1		15 8 1 14 8 3	48.80 39.62 47.85 53.50 45.00 40.00 107.00 39.57	25 119 233 238 336 118	6.9845 9.3643 9.3643 9.2562 11.2643 11.3625
	11 12 13 14 15 16 17 18 19 20	36 17 42 10 12 39 14 25	31 14 35 10 10 24 14 23 25	5 3 7 2 15			36 17 37 10 12 38 14 24			36 17 42 100 12 39 14 24	35 16 41 10 12 138 14 25			4 3 7 2 15	43.00 41.00 40.00	31 114 109 103 123 123 25	12.580 11.690 11.690 11.500 11.5750 12.776 12.776 12.776 12.776 12.776
	223455678990	363 283 263 216 244 28	255 262 233 114 244 28	11 2 1 3 2			3538234 224 116 224 228	1	1	363 283 283 263 164 248	36 23 28 23 26 13 16 23 24 28	1		10 2 2	4790	226 226 223 133 228 228	12062 11272 11423 12738 11695 10805 10815 13854 14062 13678
	312 323 334 335 337 339 40	28 28 30 25 22 17 26 23 27 25	28 4 4 6 9 2 2 2 2 2 2 2 3 5 4	4 4 5 5 2		1	288 300 241 126 237 25	2		28 28 30 22 27 26 27 27 24	28 28 30 24 21 17 25 23 27	1 1	.	4 3 4 5	62.50 62.00 72.75 61.60	28 236 19 19 126 23 24 22	12.328 110.711 10.773 10.052 10.750 10.750 10.750 10.751 10.752 10.791 13.013
	4123445 445467 445 450	37 88 88 38 88 38 88 88 88 88 88 88 88 88	3 3 2 2 2 3 5 3 4 4 4 4 6 8 2 8	3 4 5 6 3 11 4	1	1 1	37888858 288358478			336 27 28 28 34 28 24 27 28	33 26 27 28 28 34 27 27 28	Ì		3 4 5 5 3 11 3		23 22 21 25	12589 10813 9422 9547 10680 96181 13739 10230 10444
	51	26	25	1			26			26	86	1		1		2 5	10440

For renter - occupied dwelling units and vacant nonseasonal not dilapidated units for rent. For owner - occupied dwelling units and vacant nonseasonal not dilapidated units for sale only.

Table 3.—CHARACTERISTICS OF HOUSING FOR CENSUS TRACTS, BY BLOCKS: 1950—Con.

	T					S OF	All div	relling ur	nits						t monthly		ne-dwelling-
		Al	l dwelling t	nits by oc d tenure	cupancy		hy co	ndition a ing facili	nd I	Occ	upied dwel		LES	1	rent ^I	unit st	ructures
Census tract	Block	Total	Owner occupied	Renter occupied	Vacant non- seasonal not dilap., for rent or sale	Other vacant and non- resident	Number reporting	No private bath or dilap.	No running water or dilap.	Total	Number reporting		Occupied by non- white	Number reporting	Average monthly rent (dollars)	Number reporting	Average value (dollars)
276-A	55555555555555555555555555555555555555	147 377 377 253 224	1 7 7 5 3 4 4 2 2 3 4 2 2 3 4	39 22 3 1 1	1	American de la companya de la compa	147 377 253 224	1 1	1	1467 337 232 244	146 377 375 223 244	1 1 1 1	1	1 39 22 1 1	51.51	13 34 34 22 22 23 24	9.769 13.514 13.450 13.680 13.683 13.630 13.833
276-B	1 2 3 4 5 6 7 8 9	218 28 28 24 23 24 21 20	17 16 20 8 24 22 20 24 18	4 2 8 1 1 4 3			21 18 28 7 23 23 24 21 29	The state of the s		21H 21H 29 23 23 24 21 20	21789323400 223400	1		3 2 7 3 2	5 0.3 3 2 7.4 2 6 3.0 0	15 15 20 7 23 22 20 23 18	14166 13966 12940 12214 137545 142675 13078
	1123 1145 115 1167 1189 20	19 16 61 35 23 10 33 37 37	19 10 4 35 23 10 38 36 36	7 54	1 2	1	19 18 61 33 20 336 37 36	3 1 1 1	1 1 3	197855 35302 3377	197 58 35 23 10 38 37 37	1	. 1	8 56	52.50 47.98	180 343028 1385 355	12.916 11.10 13.261 13.652 15.246 12.793 12.963 13.500 11.969
	21 223 224 226 226 229 230	12 339 336 337 325 226 141	1165 335 334 332 216 4	2 4 2 3 2 2 6 7	1 2 1 21 6	1 4 2	1388 3367 3364 125 140	1 2	1 2	11 38 39 36 37 34 25 16 131	9 38 39 36 37 31 24 130	1 1 1 1		24 23 4 21 21 74	8 0.5 0 1 0 3.3 3 1 2 2.5 0 5 6.6 6 5 2.6 8	1155532 3323556 152	11.772 10.417 10.68 9.954 10.287 13.320 12.760 13.425
	3123 334 335 336 338 340	182 29 344 27 257 2116	151 339 333 253 26 26 15	3 1 1 2 2 5	2 2	1	18294 3294 232 275 22116	1		18 329 34 237 255 258	13294255555 322225555 16	1		3 1 1 1 1 5	6 3.3 3 5 2.8 0	15 15 15 15 15 25 22 22 21 18 15	8,766 8,85 10,18 13,63 13,84 12,15 12,34 11,00
	41243 444 45 467 478 49	23 22 15 11 21 22 31 30	20 22 15 11 20 11 16 135 18	1 11 15 5			23 22 15 11 21 22 30 29	1		2 2 2 2 2 3 1 5 1 1 2 2 2 8 3 1 3 0 1 9	22 14 11 21 22 8 31	1	L 3	10	6 5.7 0 6 4.8 6 4 9.0 0	11	8.60 9.59 11.66 12.36 7.77 8.75 11.27 11.27 11.21 11.00
	512 553 554 556 57	3 9 1 8 1 8 1 0 8 3	20 8 17 18 9	181118811			3 8 9 1 8 1 0 8 3	4	4	3 8 9 1 8 1 8 1 0 8	9 18 18 10 8	1		19 1 1 1 8	7 2 2 6	17 18 9	11.80 13.37 11.58 11.63 11.55
277	1 24 5 67 8 9	50 36 69 28 49 28 48 65	36 36	248 387 306 115 128 145	1 1	1 1	49 36 62 47 28 45 59	3	3	3 4 9 6 1 9 6 7 4 8 7 4 6 5 4 8 8 8 8 8 8 8 8 8 8 8 8 8 8 8 8 8 8	4 9 3 6 6 1 4 5 2 7 4 5 6 4		1 2 2 1 1 1 1 1 1 1 1 1 1 1 1 1 1 1 1 1	237 37 17 31 25 15 15 21 46	5 6.5 4 3 3.3 5 4 3.9 6 4 4.6 6 4 4.0 6 4 2.4 6	8 17 20 19 10 26 30 29	97160 77602 7602 5772 6572 6532 7725
	12 13 14 15 16 17 18	23 18 28 7 18 37	14 10 19	9 8 9 3 1 1 1 4	1		8 0 2 3 1 8 2 7 7 1 7 3 4	1	2	179 75 28 28 18	2 3 1 6 3 6 7 3 1 6 6 7 1 6 6 7 1 6 6 7 1 6 6 7 1 6 6 7 1 6 6 7 1 6 6 7 1 6 6 7 1 6 6 7 1		6 1 3	8 9 3 0 9 8 8 3 1 1 1 2	3916 3816 43.66 35.63 30.3 31.66	10 9 7 13 5 4 5 5	8.13 7.81 6.80 7.80 7.80 6.50 11.00 7.68

¹For renter - occupied dwelling units and vacant nonseasonal not dilapidated units, for rent.

¹For owner - occupied dwelling units and vacant nonseasonal not dilapidated units, for sale only.

Table 3.—CHARACTERISTICS OF HOUSING FOR CENSUS TRACTS, BY BLOCKS: 1950—Con.

		Λ	ll dwelling ar	units by or d tenure	cupancy		All de by co plumb	velling u ndition s ing facil	nits and ities	Oo	cupied dwe	lling un	its	Contra	et monthly	Value of c	ne-dwelling tructures
Census tract	Block	Total	Owner occupied	Renter occupied	Vacant non- seasonal not dilap., for rent or sale	Other vacant and non- resident	Number reporting	No private bath or dilap.	No running water or dilap.	Total	Persons roor Number reporting		Occupied by non- white	Number reporting	Average monthly rent (dollars)	Number reporting	Average value (dollars)
277	01123456789 222222222222222222222222222222222222	34 432 92 118 88 289 567	19 17 22 61 15 11 11 14 5	144 611 513 156 413 1423	1 8 8 2	1	31 490 116 37 28 29 56	1 1 6 4 4 2 4 3	3 3	33 413 118 388 287 266	33 41 115 38 287 266	1 2 2 2 1 2 1	1 1 1	1458651 23655 21360 444	42.71 53.7.9 42.0 57.7.9 42.0 57.1.2 42.18 42.18 50.05	14 12 10 43 76 95 746	8.2991 6.8930 6.8930 10.883 7.4057 8.585 8.58
	30 31 32 33 34 35 36 37 38 39	47 44 35 110 62 74 59 231 56	307 1637 499 52247	13 11 18 66 13 27 17 9	4 3 9 1 3	3 1 2 1 1	46 444 35 110 62 74 58 23 31 56	1 2 5 1	1 1	4334900 752316	438 338 348 960 755 2230 55	2 1 1		16. 17 64 14 26 169	4818 4040 5347 4915 4328 4533 3833 2950 4822	287 103 437 482 224 5	8.489 6.346 8.468 8.468 8.55 8.55 8.55 8.55
	40 41 42 43 44 45 46 47 48	53883722083333	32239 120000 22000 22000 22000	14 15 5 4 5 7 6 7 7 5	1	2 4 4 1	55882729855	1 3 1 1 1	1 3	5783576733	537 283 226 227 233	1 1		135 155 4 47 66 75	5 6 8 8 0 0 5 5 6 8 9 9 2 2 5 5 8 4 9 9 2 2 5 8 4 6 3 3 8 4 5 3 5 2 5 2 5 2 5 2 5 2 5 2 5 2 5 2 5 2	361 217 118 118 1165 28	8.457 8.257 8.257 7.633 7.844 8.055 8.156 8.178
	55123455678 55555555	359987063 37063	2034601551 22322	122 155 396 512	1	а	38 359 389 387 306 33	1		359 359 299 270 263	32 35 39 29 27 27 30 26 32	1 22 2		12 12 53 9 6 5 1	47.91 44.58 66.50 51.00 41.22 42.66 52.00 45.41	9225114 223222222222222222222222222222222222	9.39 4 9.61 9 8.86 9 8.54 1 8.14 8 9.88 9 9.83 1
278	1 2 3 4 5 6 7 8 9	51667925544 33822223544	221412249550 22221222 23223	39255532214		. 1	4066792433 3322222223	4912117536	49 1 1 7 5 3 6	25066792544 233222222222344	250 366 279 291 224 33	1 1 3		19924432213	37.00 41.33 48.75 46.25 46.00	177 129 199 206 201 228	7.615 9.55 8.99 9.43 8.47 9.10 8.23 10.44 9.86
	1123 1134 1156 1178 11890	1259065316 33283283316	5555605690 22222222222	5722242516		1 2	332580655306 2325323332	3 10	3 10	33257 23253 23253 3353 36	392560 392560 392520 3936	3	1	47 22 22 4 25 16	\$8.75 54.28 60.00 48.20 52.50	222222589 222222222222222222222222222222	8,97 8,82 8,45 8,69 8,47 8,69 9,37 9,55
	1234567890 222222223	1882 1833 1744 1124	1643 122 120 25 174 112	2 4 8 12 3 5 1	1 2	. 1	1882 330 350 1124	1	1	18 28 31 30 50 30 21 17 14 24	18 28 31 30 50 30 21 17 14	3		2 3 8 12 29 5	46&6 3950 4891 3634 60&0	1028 14 14 124 17 14 27 14 27	1271 1433 1537 786 958 1385 1447 1357
	31 32 33 35 35 36 37 38 40 41	3 4 6 7 5 4 5 5 2 2 9 1 5 5 2 2 9	2222145750 222214212	9 3 0 4 4 1 9 5 9 9	2	1	35222 35222 15322 9	1 6	3	312675 2275 221442 2349	312675 2275 153228 153228	1 3 3		9 31 2 4 1 8 55 9	9 0.3 3 4 5.1 6 5 2.0 0 4 2.6 2 4 0.2 0 5 1.0 0 3 5.2 2	2187224 117224 14224 1424 1421	9.64 9.77 8.75 92.61 15.95 19.97 8.87 9.18
	42 43 44 45 46 47	25 28 30 32 57 28	21 24 21 26 22	3 4 9 6 27 4	1	·	25 28 30 31 57 28	1 1	1 1	24 28 30 32 49 28	24 28 29 31 49 27	1 1	2	3 4 8 6 31 4	60.66 50.75 43.75 20.33 51.77 66.25	22 24 20 23 18 21	9.69 10.23 10.90 11.03 11.16 8.27

¹For renter - occupied dwelling units and vacant nonseasonal not dilapidated units, for rent, ¹For owner - occupied dwelling units and vacant nonseasonal not dilapidated units, for sale only.

Table 3.—CHARACTERISTICS OF HOUSING FOR CENSUS TRACTS, BY BLOCKS: 1950—Con.

	T	able 3.–	-CHAR	ACTER	ISTIC	SOF				FN20	O TKV	C19'	O T DI		1950 - Co		
		Al	l dwelling u	nits by oc I tenure	сирапсу		by co	velling un ndition a ing facili	nd }	Occ	upied dwel		ts		et monthly rent ¹	Value ² of or unit st	ructures
Census tract	Block	Total	Owner occupied	Renter occupied	Vacant non- seasonal not dilap., for rent or sale	Other vacant and non- resident	Number reporting	No private bath or dilap.	No running water or dilap.	Total	Persons room Number reporting		Occupied by non- white	Number reporting	Average monthly rent (dollars)	Number reporting	Average value (dollars)
278	8901234567 445555555555	12222251540 22222222222	11485634131 2121221	32 79 91 71 119	1 1 50	1 2	1275 225 225 225 227	1 1 1 3	1 1 1	1225412240 22222222	12234541240 12232222222			3 11 8 9 9 1 7 1 1 57	4 0.0 0 5 3.3 6 5 0.0 0 4 3.5 5 5 1.2 2 3 5 1 4 5 3.8 4	11 13 16 11 22 12 23 10	9.86 9.86 19.45 9.45 9.30 8.81 10.66 9.60 12.45 11.60
	559012345666666666666666666666666666666666666	195 1632 471 383 255	1516 1555 3332 114	1 5 1 2 5 3 1 6 1	2 1 3	1	18 24 16 347 40 38 25 15	11	3	195 100 130 140 133 215	19461304739532245	1		16 11 5 3 1 6	4 5.25 4 4.7 5 4 6.6 8 7 1.8 1 7 0.0 0 6 9.0 0 5 5.0 0	13 20 16 14 33 34 35 22 16 14	1138 1232 1166 1139 1125 1151 1196 1096 1150
,	68 69 70	8 8 3 2 2 5	77 24 20	8 3 2	1 2	2 5 1	87 31 25	1		85 27 22	85 26 22		1	7 3 4	5 8.5 7 6 6.6 6 6 1.5 0	72 21 16	1152 1083 1165
279	1 2 3 4 5 6 7 8 9	19315 33645 55886 551	1301 321 329 123 235 235 235	176644 1534 1535 225	1 1 3 1 2 5 1	2 3 1	1 8 8 0 3 0 0 8 4 9 5 5 8 8 5 5 0	1 2 1 2 2 6	1 2 2 1 5	30 357 393 500 707 551	9568376558 23539472558	3 1 1 3	1	1828 1835 1533 567 165	35.44 30.50 41.46 35.80 34.41 32.03 32.28 42.71 34.18 34.68	52096299126211991319	6.50 6.87 7.23 6.82 1.00 8.33 8.33 8.33
	1123 1145 1156 1178 1190	411 335 7735 6581 30	249 199 338 339 349 346 18	21157226423664236642	1 2	1 1 1	431 334 74 59 657 77 88	7 4 7 1 6 5	6 4 7 5 4 1	444 30 34 76 65 58 71 80	4 4 4 3 0 3 4 7 2 5 5 6 5 8 7 1 8 1 2 9	1 1 2 1 2 1 2 1 2 1 2 1 2 1 2 1 2 1 2 1		180 114 222 226 2314 334	3 4.8 3 3 9.6 0 3 5.5 7 3 8.1 0 4 3 8.3 0 3 4.4 5 3 8.4 6 4 0.5 8 3 8.1 6	31	6.23 6.23 6.89 8.8 7.4 8.8 7.4 8.3
	1233456789 2232222222222222222222222222222222222	29 83 65 61 75 28 61 55	37	2 38 20 11 31 14 21	2 3	1 1	65 61 74 31 28	9 1 1	5 1 3	29 78 65 673 31 28 55	31 28 58	1 1	1 1 1 3 4 1	18 11 29 6	5 6.3 3 4 1.6 4 4 1.6 3	39 49 25 21 12 31	9.1 7.1 6.9 7.2 6.2 8.4 4.9 7.6
280-A	1 2 3 4 5 6 7 8		16 10 16 26	19 11 9 5	4		34 22 26 31			35 21 25 31	20 25		1 2 4 1 1	11	32.54	1 11	8.4 8.5 8.3 7.6
	10	5 5 6 5	24	31 41	3	1	5 2 8 4	4		8 2	82		3 4 3		3 9.7 5	32	4.9 6.0
	11 12 13 14 15 16 17 18	8 9 2 9 3 7 5 7 4 4 2 3	10 20 24 24	17 32 17	1 2	1	29 37 55	1 4 1 2 2 2	1 1	2 H 3 7 5 6 4 1	8 9 9 28 37 5 4 3 39		2 1 2	1 9 3 8 1 7 1 5 3 0 1 7 1 1 0	38.33 30.68 36.11 35.80 37.36 35.87	1 1 1 1 1 1 1 1 1 1 8	8.2 5.6 5.4 5.2 5.5
	21 22 23 24 25 26	2 0 5 3 5 3 6 3 6	19 24 22 20 20	9 8 11 9	1 7	. 1	30	5 2 5 5	2 2	20 2 3 3 3 3 3 3 2 9	3 3 3 3 3 3 3 3 3 3 3 3 3 3 3 3 3 3 3 3		2 1	7 1 11 3 13	41.5° 43.0° 38.0° 57.3°	7 20 19 9 19 0 21	9.0 7.9 6.9
	30	27	19 17	8 7	}		2 d 2 d 3 d] 1	L	2 7 2 7 3 5	7 27	7	1 7	2 2 3 8 5 7	4 3.6	7 16	8.0

¹For renter - occupied dwelling units and vacant nonseasonal not dilapidated units for rent. ²For owner - occupied dwelling units and vacant nonseasonal not dilapidated units for sale only.

Table 3.—CHARACTERISTICS OF HOUSING FOR CENSUS TRACTS, BY BLOCKS: 1950—Con.

		A	ll awelling ar	units.by o	ccupancy		All d	welling us ondition a bing facil	nits and		cupied dwe			Contra	1950 — Co	Value ² of o	ne-dwelling-
Census tract	Block	Total	Owner occupied	Renter occupied	Vacant non- seasonal not dilap., for rent or sale	Other vacant and non-resident	Number reporting	No private	No running water or dilap.	Total	Persons roon Number reporting	1.51 or more	Occupied by non- white		Average monthly rent (dollars)	Number reporting	Average value (dollars)
280-A	33 35 35 36 37 38 39 40 41 43	306 339 224 27 115 214	260 255 102 28 125 142	26 14 13 5 8 3 4 7	1 1 1	1	30 33 33 23 27 11 15 21 54	8 1 1 2 6	` 1	2869337 237659 1159 252	266937 23722 1659 252	2	87 4 23 2	26411593359	5 9.1 6 2 9.7 1 4 8.4 6 4 2.2 6 3 4 6.6 0 4 8.6 5 5	22 28 28 18 15 15 12	7.472 7.898 7.488 7.4334 6.307 6.307 6.403 8.403 6.433
	445 447 449 5512 554	28 25 424 45 31 23 31	21 29 23 16 23 11 16	7 6 12 26 6 8 9	3	2	285 41 243 434 331 29	1 3 3 2	1	25 41 24 42 34 31 20	2 H 2 5 4 1 2 4 4 2 3 4 3 1 2 0	1 2 1	1 1 5 11 10	6 11 1 27 6 8	5 3.0 0 4 0.0 0 3 9.4 5 5 3.2 9 3 3.6 6 6 2.5 0 3 9.0 0	20 17 23 21 135 22 10	6.408 8.705 6.813 8.342 7.884 7.376 8.440 6.740
	55678990 5590 6634	192757722853 123322	7684596601 22211222	22274752 11232	2 3 1 1 1	1	925547628442 13251253522	1 1 1 1	1	26 98 24 17 6 18 3 3 3 3 3 3 3 3 3 3 3 3 3 3 3 3 3 3	26 198 284 31 261 338 333	2 1 1 1 4	10 3 10 4	11 22 27 27 27 15 11 22	4 0.5 4 5 1.4 2 4 9.2 8 3 1.5 3 3 9.7 5	11 1721429 12429 1241221	9.77 8.9261 7.9666 7.465 8.15166 8.1166 6.166 7.128
	65 66 67	30 29 24	28 28 16	2 1 7	1		30 29 24	8	1	30 29 23	30 29 23	1	1 8 6	2 1 7	4042	26 28 16	8.584 8.432 7.493
280 - B	1 2 3 4 5 6 7 8 9	7940066725 243322523	1615732439 23222219	5 3 4 3 1 2 2 2 9 5	1 2 1	1	5709066725 233332333	1 1 1 2	1 1 1	69 29 33 33 33 23 33 24	59 168 02 33 23 23 23 24	1 2 2 4 1 2	1 5 7 7 2 2 1	63333114396	5 0.0 6 4 7.6 6 6 1.6 6 3 4 8.0 0 3 6 8.4 2 3 4 1.3 3 4 1.3 3	148463030307	7,5505 8,3505 8,3505 8,3407 6,98 5,626 6,626
	1234567123	2022 232 323 151 260	15 16 13 11 13 13 13 14 13 14	5163592454	1 1 1	22	2223695 223695 1260	1	1	20 22 24 34 35 15 24 34 34	20 22 23 34 23 15 18 24 26	1 2	20 10 7 33 1	5163492355	4 0.6 0 5 3.8 3 3 8.6 6 5 9.5 0 4 7.2 2 2 5.0 0 3 7.2 0 3 8.0 0	14 21 10 21 20 12 10 17 21	5.942 8.490 8.3006 8.357 13.495 7.1661 6.935 7.028
	45678990123 222223333	5755582762 222212224	2262817718044 22824	2 1 4 8 1 3 7 4 1 8	1	2 1	47553581681 222221228 12224	1		2473225 2222127 22224	22 27 23 22 24 17 21 27 28 42	1 1 1 1 3	4 8 4 1 1	2 1 1 4 8 4 7 4 16	27.00 53.87 52.50 91.28 34.25 44.75	23 23 18 14 17 18 18 18 18	8.5459 7.519 7.216 6.378 7.853 6.535 12.727 5.931
	34563369 33641 447	29927219765 22372239765	137 20 16 19 26 18 13 16	150 100 1135 1829	1 1 1 1 1	1	9906209765 22322332125	1 2 3	1 1 1	28707 2272 2332 2352 2352	287 297 298 298 255 124	1 1 3 2	1 2 4 6 1 2 1 2	14 10 11 23 10 29	4 4.21 50.30 3 5.66 3 7.00 6 9.3 3 3 8.5 7 5 5.66	945 1137 1137 224 1104	62443 74555 74555 7455 7478 6478 6478 6476 6476 6476
	4490 55555555555555555555555555555555555	8274641756	18 30 8 19 18 13 23 28 22	184707816	1 1 1	1 1 1 1 1	1374549644 1372222344	4 1 5	1 1 5	181 133 133 133 133 133 135 135 135 135 13	18 31 36 23 23 21 29 36 43	3 4 1 1 3 1	1	19 46 97 80 20 6	5 6.5 1 7 7.5 0 4 7.6 6 4 9.4 4 4 1.0 0 4 1.8 7 3 7.1 0 3 8.0 0	179 77 174 149 1195 117	8.744 8.714 8.235 6.728 6.726 6.541 5.29
	58	33	23	10		-	3 2	1	1	3 3	32	1		10	4 3.7 0	50	7.805

For renter - occupied dwelling units and vacant nonseasonal not dilapidated units, for rent.
For owner - occupied dwelling units and vacant nonseasonal not dilapidated units, for sale only.

Table 3 - CHARACTERISTICS OF HOUSING FOR CENSUS TRACTS, BY BLOCKS: 1950 - Con.

	T	ıble 3. –	-CHAR	ACTER	ISTIC	SOF	HOUS	ING I	FOR (CENSU	S TRA	CTS,	BA BI	JOCKS:	1950 – Co		
		All	dwelling t	inits by oc d tenure	cupancy		by co	velling ur ndition a ing facili	nd i	Occ	upied dwel	ling uni	ts		et monthly ent ¹	Value ² of or unit st	e-dwelling- ructures
Census tract	Block	Total	Owner occupied	Renter occupied	Vacant non- seasonal not dilap., for rent or sale	Other vacant and non- resident	Number reporting	No private bath or dilap.	No running water or dilap.	Total	Persons roon Number reporting		Occupied by non- white	Number reporting	Average monthly rent (dollars)	Number reporting	Average value (dollars)
280-8	550 661 663 665 667 667 668	6225837542 23333413242	22591597139 121313140	552 11133 1233 442	2 1 1	1 2 1	25957 22357 3754 1754 42	4 1 3 5	1	23012827533475324	240 23 23 33 41 11 32 42	1 2 2 2 2 1	322 29 38 7 15	477 110 223 442	20.50 42.36 47.36 45.40 58.96 62.50 78.75	18 21 16 18 14 39 17 26 19	6.5666 7.080 7.2200 7.2335 7.7929 8.978 9.464
	690123775776778	22 3 3 0 0 2 2 5 4 2 4 2 4 2 4 2 4 2 4 2 4 2 4 2 4	15 16 13 10 15 39 49 38	5323647244	1 1 1 1 1	2	21 33 30 18 15 24 42 42 42	1 1 4 1 1 1 1	1 1 2 1	2 3 3 9 9 4 2 1 1 2 4 1 3 2	2 0 3 2 18 14 22 41 3 3 4 2	1 1 4 3 1 3 2	8 3 4 12 18	5323746244	5 3.0 0 2 4.66 2 8.3 3 4 8.8 5 4 2.5 0 2 3.3 3 6 5.0 0 5 4.0 0	16 17 12 11 14 40 49 36	6.711 8.033 6.409 5.9645 8.297 8.477
	79 60 81 823 84 85 86 87 88	16 17 37 19 29 26 28 33 27 3	155 155 158 119 116 119 1205	1 2 2 1 9 8 1 1,7	1	1 1 3 1	166699 12968 22971	2 1 2 2	1 1 1	1677 1379 2857 287 307 322	167 176 199 277 284 878 283 283	6 1 1 2	4	1 2 1 9 8 8 1 0 7	38.00 33.12 40.12 41.40 35.83 35.71	155486 116560 111120	7.466 8.033 7.829 8.094 6.768 5.772 11.233 11.218 5.850
281	1 2 3 4 5 6 7 8 9	36588 6563 99181 321	195 428 337 2453 22315	166300 220 224 166 487 1765	6	14	354 554 550 550 3430 430	71 21 52 88 34	71 1 5 32 88 1	351 862 863 863 9437 20	35 80 59 58 61 34 93 36 20	1 3 1 4 2 3	1 1	155 224 18 21 154 177 175	3 4.20 3 4.31 5 1.66 4 6.05 3 9.9 5 3 7.20 4 3.41 4 3.40 4 9.60	26 34 34 28 10 38 15	6.834 6.834 6.637 6.837 6.837 5.553 6.630 5.603
	112345 11567 1167 11890	7701 7701 6792 3240 550	43 34 18 43 22 19 19 36	27 220 22 7 115 217	2 2 1 1		71 70 40 66 89 31 24 60 55	4 1 2 4 8	67822	7068865903495530	7 0 6 6 3 7 6 4 2 3 0 3 3 5 8 5 2 0	1	23	25 339 22 7 11 49 17 3	3 6.6 4 5 1.6 3 5 1.0 0 4 3.7 2 5 1.4 7 4 5 0.5 0 4 6.4 7 3 7 .6	30 13 30 15 17 29 30	6.315 7.085 6.583 7.166 6.570 6.042 7.423 7.160 7.876
	223455 22345 22322 230 230	3 4 3 9 2 4 3 2 2 3 8 2 8 9 2 7 3 3 1 5	31 32 18 12 13 22 18 21 81	3 7 5 20 10 7 15 8	1 1		3 2 2 3 2 8	1 4 3 2 5	1 1 2	3 4 3 9 2 3 3 2 2 3 3 7 2 6 3 7 2 6 3 3	3 9 2 3 2 3 2 6 3 7 2 6 3 7		1 1 2 2 2 1	3 5 19 10 7 16 9	4 2.7 8 3 5.6 0 4 3.1 4 5 0.3 5 6 1.6 6 4 3.5 0	27 14 9 10 17 17 17 17	8.506 8.562 6.714 7.500 7.200 7.71 6.82 7.61 6.000 7.100
	312 333 344 355 367 378 399	225455 225455 2354256 2354256 2354256 2354256	li	1 2 3 1 3 1 3 1 3 1 3 1 3 1 3 1 3 1 3 1	1 1 1	1	3 4 4 2 2 4 3 6 2 8 8 8 8 8 8 8 8 8 8 8 8 8 8 8 8 8 8	2 2 2 3 3	1 1 2	2 4 3 4 2 7	2 4 3 4 4 4 4 4 4 4 4 4 4 4 4 4 4 4 4 4	2 4 3 4 4 7	2 1 2 1 1 1	52 52 53 16 16 13 13 10	37.40 49.3 50.00 63.80 38.8 43.51 44.5 49.2	16 16 16 15 16 23 16 23 23 63 18 10	1
282	1 4 2 1 2 2 3 4 5 5 6 6 7 7 8 9 1 0 1 1 1	2957820843308431	190 4 169 119 119 119 119 119 119 119	17	3 3 3 3 3 3 3 3 3 3 3 3 3 3 3 3 3 3 3 3	ı 1	3 2 3 2 3 3 3 3 3 3 3 3 3 3 3 3 3 3 3 3	255555555555555555555555555555555555555	3 3	3 2 2 2 2 2 2 2 2 2 2 2 2 2 2 2 2 2 2 2	77 A 1 2 3 3 3 3 3 3 3 3 3 3 3 3 3 3 3 3 3 3	7 5 5 6 9 9 8 4 4 3	3		4 4 5 4 0 .8 3 1 5 6 2 1 5 6 3 5 6 1 6 1 6 1 6 1 6 1 6 1 6 1 6 1 6 1 6	39 1761 39 161 2133 1179 1179 1179 1179 1179 1179 1179 1	5.76 4.81 8.519 8.41 7.28 8.16 7.28

For renter - occupied dwelling units and vacant nonseasonal not dilapidated units, for rent.
For owner - occupied dwelling units and vacant nonseasonal not dilapidated units, for sale only.

Table 3.—CHARACTERISTICS OF HOUSING FOR CENSUS TRACTS, BY BLOCKS: 1950—Con.

		A	ll dwelling an	units.by o	ccupancy		All de by co plumb	welling u ndition s ing facil	nita ind ities	Occ	cupied dwel	lling uni	ts		t monthly		ne-dwelling-
Census tract	Block		Owner	n .	Vacant non- seasonal	Other vacant		No	No		Persons	per n			Average		
		Total	occupied	Renter occupied	not dilap., for rent or sale	and non-	Number reporting	private	running water or dilap.	Total	Number reporting	1.51 or more	Occupied by non- white	Number reporting	monthly rent (dollars)	Number reporting	Average value (dollars)
262	123 1145 1167 1189 1190 21	297399048526 23223233332	197 127 1254 131 141 150	9 10 4 3 15 20 18 14 13	1 1 1 3 1 1	2 1	97350485524 232323232323	1 5 1 2 1	1 3 1 2	870894#295 8588885588	2570 2570 2649 2649 2649 2649 2649 2649 2649 2649	1 2 1 3	1	10 10 55 14 13 197 114 13	4 0.4 0 4 1.6 0 6 3.0 0 3 4.4 2 5 0.0 0 3 2.6 8 4 8.4 1 4 2.5 7 4 0.6 1	162411 12411 117411 110	6.33 5.5714 5.5714 7.456 8.2544 8.2544 8.456
	22345 22345 226789901	33445 3365 3365 3284 328	17 13 22 40 16 10 18 14 17	15 17 11 24 18 12 10 17	1 1 2 2	2	33 34 54 56 19 25 23 28	3 11 6 9 2 4	8 6 6 1 2	320 333 644 180 249 26	32 30 33 64 33 18 30 24 29 26	5 1 3 1	1	15 16 10 24 18 19 13 10	3 8.1 3 2 3 8.8 8 0 3 5.4 5 3 5.0 5 3 6.2 2 4 5 0.2 0 4 7 0.0 0 5 7.1 1	14 12 23 31 8 15 11 12	7107 62982 6740 61833 61833 6083 7061
	33345 356 3738 3940 41	348861882277 33334277	201 442 201 211 221 228	10 15 17 13 11 19 11 21 15	1 1 1 3	2	30 458 556 338 31 417 37	3 5 9 2 1 3	2 3 5 2	30 45 55 33 33 42 30 30	30 43 55 55 33 32 37 30	1 1 3 1 2 1 2 3	1	10 14 17 10 11 17 11 19 15	41.40 41.782 46.665 38.439 5284 42.843 43.843 43.843	20 24 35 18 19 10 17 14	6.385 6.437 6.304 7.134 5.6722 6.603 7.128 6.633
,	423 445 445 478 490 51	28 459 663 660 669 669 15	15 248 442 342 355 47	121 220 135 222 4637	1 1 2 3 1	2	27 43 69 60 63 68 60 82 68	2 H 10 7 6 3	1 3 10 7	273869376593768184	27 43 68 59 637 58 81 68	1 4 1 6 3 2 3	3	129 197 162 222 421 7	35.410 35.90.76 48.553 35.90.33 42.13 37.138 37.138	10 19 41 37 24 33 26 21 3	64519 64519 65815 75815 75811 67747 6783
	5 2 5 3 5 4 5 5 5 6	77 57 50 72 61	38 33 26 31 29	3 6 2 2 3 3 3 8 2 8	3 1 2 3	1 1 1	77 57 50 72 61	2 6 1 5 4	1	7 4 5 5 4 9 6 9 5 7	74 55 49 68 57	3 6	1	31 18 23 35 28	37.00 38.72 40.34 46.74 39.96	25 25 25 25 125	6.803 7.880 6.695 6.750 7.080
283	1 2 3 4 5 6 7 8 9	25 40 35 41 22 23 33 33 17	162 247 127 127 232 221 222	15 8 13 10 6 7 10 4	1 1 1	1 3 1	24 39 34 41 22 231 337 16	25662555	4562332	2 4 3 7 3 2 4 0 2 2 3 3 3 3 3 8 1 6	236 336 40 222 230 338 16	2 5 1 5 1 1	1 8 1 5 2	7 16 8 13 10 47 96	4 6.4 2 4 1.56 4 1.25 3 8.55 3 8.75 5 8.75 3 7.85 4 7.85 3 1.25	16 19 23 19 116 20 22 21	7.0622 6.7530 6.4321 7.7637 7.5213 7.214 6.958
	11 12 13 14 15 16 17 18 19 20	30 330 27 38 300 37 36	244 2244 224 221 2159	157 137 615 1518	1 1 3	. 2	30 33 30 26 38 30 30 37 30	3 5 1 1 7 7 3	1 1 5 6 3	301 307 307 307 300 333 334	30 319 233 37 29 36 33	2 1 3 3 2 1 3 2 2	8 11 17 21 5 1 4	157 2 116 5 13 19	4 5.1 6 4 0.0 6 4 1.0 0 6 6.7 2 3 1.5 0 4 8.0 0 2 8.9 2 3 1.3 6 3 4.9 2	21225102157	5,818 7,068 8,365 6,265 7,284 6,476 6,476 5,994
	21 22 23 24 25 26 27 28 29 30	32 30 35 25 17 14 33 16 24	20 20 21 10 12 7 7 10 14	11 12 14 5 6 17 2	1 1 1 6 2	1 2 1	319 345 257 1143 1132 124	1 1 3 2 1 9	1 5 6 2	31 233 247 1123 270 22	31 28 33 24 17 12 13 26 14 22	2 2 4	1 2 2 3 1 8	6	3 4.62 3 5.25 3 4.69 3 1.9 2 3 3.50 3 9.60 5 3.8 3 3 7.1 4	16 7 12 7 7 9	5.1.3 H 5.7.6 3 5.89 5 5.7.50 0 8.35 6 7.18 5 7.85 7
	31 32 33 35	5 1 5 4 2 3 2 6	35 48 13 22	16 4 10 4		3	50 52 23 26	3 4	3	51 23 26	25	1	1 0	9	32.61 20.00 39.55 58.75	43 12 20	6.585 6.032 7.216 6.695
	36 37 38 39 40 41	31 41 35 19	24 24 25 11 12	1 7 1 7 8 8 7	2		31 38 34 19 18	.1	1	31 41 33 19 19	18	1	4 3	15 9 7	2 6.6 6 4 6.9 3 3 6.6 6 4 0.0 0 4 5.3 3	12 22 11	5.555 5.641 5.527 7.136 7.027

¹For renter - occupied dwelling units and vacant nonseasonal not dilapidated units for rent.

For owner - occupied dwelling units and vacant nonseasonal not dilapidated units for sale only.

Table 3.—CHARACTERISTICS OF HOUSING FOR CENSUS TRACTS, BY BLOCKS: 1950—Con.

		Al	l dwelling	units by oc	cupancy		by co:	relling ur ndition a ing facili	nd	Occ	upied dwel	ling uni	ts		et monthly	Value ² of or unit st	ne-dwelling ructures
Census			an	- white	Vacant	Other	piumb		lo		Persons				Average		
tract	Block	Total	Owner occupied	Renter occupied	non- seasonal not dilap., for rent or sale	vacant and non- resident	Number reporting	No private bath or dilap.	running water or dilap.	Total	Number reporting	1.51 or more	Occupied by non- white	Number reporting	monthly rent (dollars)	Number reporting	Average value (dollars)
883	423 444 456 47 489 551	299341 563333 33699113	1920216591119	377 127 1177 1155 1157 84	1	2 1 2 1	24 567 333 235 3257 113	12421 5232	2 1 1 1 3 2 2	229 677 333 330 489 113	22 57 53 33 23 23 4 27 13	1 4 4 3 3 2 1	24 88 74 44 2	46707113674	4 0.7 5 3 7.0 0 6 6.7 4 4 1.7 0 3 4 3.7 1 3 9.9 2 4 2.1 4 4 5.0 0	152 32 318 138 138 121 107	6.62 7.10 6.22 6.23 6.57 7.30 6.57
	53455678901	124 196 155 466 516	52 131 112 446 333 28	4 25 5 5 3 13 9 3 18 16	1 1	3 1 2 2	12 19 16 15 15 43 48 44	5 3 3	2 5 2 1 2	9 4 8 1 1 1 1 1 1 1 1 1 1 1 1 1 1 1 1 1 1	9 4 8 1 1 1 5 5 5 5 4 9 4 9 4 8	1 2 1 2 6 8	29	4 2 5 5 3 1 8 3 1 5 1 5 5 1 6 1 1 5	2 8.7 5 5 5.0 0 6 2.0 0 6 3.3 3 4 4.7 5 4 9.1 2 4 3.3 3 3 1.2 5 4 2.6 6	4 11 11 12 41 35 30 23	4.0 7 8.25 7.26 8.54 6.64 5.74 5.00 5.02
	62 63 64 65	4 3 4 0 2 2 3 1	27 20 14 20	1 3 1 7 7 7	3	3 3 1 1	42 39 22 30	16 4 1	12 4	10 37 21 27	40 37 21 27	6 7 3	24	13 16 6 10	4 9.0 0 4 2.4 3 4 8.3 3 8 7.4 0	23 16 14 20	6.00 6.20 5.42 6.01
284	1 2 3 4 5 6 7 8 9	18 17 21 42 30 40 37 5	5355237465 1115222 2	24 56 85 150 11 13	1 2	1 1 1 1	1 1 7 0 4 2 2 3 0 0 4 0 7 5 9 4 0	2 1 1 2 1	1 1 1 1 1 1	177 170 410 333 355 38	17 17 20 40 30 38 37 9	1 2 1 4 2	20 41 29 25 23	1 4 5 6 7 14 10 1 1 15	4 3.25 6 0.20 4 3.0 0 6 3.1 4 4 6.28 4 8.8 0	1328922194 222194 23	9.8 11.5 10.3 10.3 6.6 6.7 5.6 7.2
	112 112 115 115 117 119 120	47 38 24 3 11 67 32 18	325 182 843115 8	11151213022	1 1 1 1 1	1 1 1	47 38 24 3 1 166 32 10	1 1	1	43 36 23 10 56 31 17	43 36 23 10 5 6 31 15	2 1	1	12 11 5 13 13 20 3	47.91 38.63 40.40 93.00 60.00 50.05 50.05	29 22 16 28 4 4 7 136	7.0 6.5 6.7 5.9 10,2 7.4 8.2 7.4 8.2 6.5
	2234567891	246 315 5134 354 9	115 11311 3115 23 5	13 10 20 31 7 8 24 4	1	111	2453 4633 2549 2549	1 1 3 2 1	1 1 2 1	24531122 56223 549	62 21 32 5	1		13 12 20 31 87 23 4	4 6.9 2 4 2.3 6 3 6.2 0 5 5.3 5 6 4.8 7 3 5.1 4 3 0.3 3 2 5.2 5	26 26 13 22 3	8.1 7.3 5.9 6.7 7.9 9.0 6.8
	3334 335 336 37 339 40	157 633 633 433 236 235	97 343 439 35 22 199	60 28 18 14 66 14 3,8	1 1 2 2 1		157333333333333333333333333333333333333	3 1 4 1 1 2 6	1 1 2 2 1 1	15 27 62 61 33 41 21 25 27	27 62 61 33 39 21 25		1 1 1 6	17 4 6 16 3 8	2 8.4 0 3 6.0 0 3 2.1 5 3 0.2 5 3 7.5 8 1 0.5 0 4 6.0 0	2 30 39 28 37 20	5.5 6.7 6.7 6.9 7.2 8.5 7.7 8.7
	42 43 445 45 47 48 49 50	32 17 14 19 25 24 7 3	21 15 14 124 23 4 23 33	4	5	1 1 1 1	17 14 19 25 24	1 1	1	26 16 14 19 22 46 27 7	1 6 1 4 1 8 2 3 2 4		2 2 3 3 4 4 4 4 4 4 4 4 4 4 4 4 4 4 4 4	1 2	6 0 .5 0	1 4 1 4 1 9 2 3 2 2 3 2	1 0.0 8 .6 8 .9 8 .0 8 .5
	534555555555556612	48 9 1 H 3 7 3 2 4 8 5 3 7 4 2	34 16 41 43 19	7 6 9 18	1	1	4 8 9 1 8 3 7 2 3 8 5 3 7 4 2	1 1 1 1 1	10	4 8 9 1 8 7 3 7 3 7 3 7 4 7 4 7 4 7 4 7 4 7 4 7 4	1 8 9 1 8 3 6 3 7 5 2 3 7 5 3 7 5 3 7 5 3 7 5 7 5 7 5 7 5 7 5		2 1 5 1 2 2 2 3 3 2 2	1 3 2 3 3 3 7	61.66 41.14 40.00 39.20 30.00	1 2 37 40 12 12 12 12 12 12 12 12 12 12 12 12 12	1 0 8 9 0 9 5 6 8 6 8 5 4

For renter - occupied dwelling units and vacant nonseasonal not dilapidated units, for rent.
For owner - occupied dwelling units and vacant nonseasonal not dilapidated units, for sale only.

Table 3.—CHARACTERISTICS OF HOUSING FOR CENSUS TRACTS, BY BLOCKS: 1950—Con.

		A	ll dwelling an	units-by o	ccupancy		All de	welling u ndition a ing facil	nits und		upied dwel			Contra	1950—Co	Value of o	one-dwelling-
Census tract	Block		Owner	Renter	Vacant non- seasonal	Other vacant		No	No running		Persons				Average	Mile E	,
		Total	occupied	occupied	not dilap	and non- resident	Number reporting	private bath or dilap.	water or dilap.	Total	Number reporting	1.51 or more	Occupied by non- white	Number reporting	monthly rent (dollars)	Number reporting	Average value (dollars)
284	6567890123 677777	270554951560 336333	22185810138 2125232	4 8 7 9 1 4 1 0 1 1 2 2 2	1 1 1 1	1	27054 \$51460 3136335	5 4 22 4	ัทมม	7954850250 136333	695450250 2225156350	1 1 5 3 2	1 21 29 32 29	49777 1491122	5 8 2 5 6 7 7 7 3 9 7 1 3 5 8 5 4 4 5 0 4 4 0 0 5 6 8 1	20 40 80 120 42 42 42 42 42 42 42 42 42 42 42 42 42	9,9555 7,2655 7,265 6,444 6,7751 6,2614 6,891 11,092
	74567890123	31332826662 313363221	342 203 50133 233 10	4 3 1 8 1 9 2 2 5 2	1 2 1 1 1	1 2 1	35015265551 2653265551	5 2 2 3 4	3 2	31321405532 632221	3H 151 514 640 255 225 211	2 1 3 1	37 15 22 16 5	431B492262	7 6.2 5 5 5.0 0 3 5.9 0 4 6.7 5 5 0.5 0 3 6.0 0	34252392558 144522592558	9.7566 9.7669 8.9692 7.726 7.990 8.923 8.423
	845678990123 88999123	3 9 3 8 6 6 7 8 6 6 2 1 1 5 3 1	2 4 18 18 19 32 10 13 22	7 4 13 7 6 14 7 2 16 8	1 2 1 1	1 1 1 2 1 2 1	39286677 286477 1531	1 4 2 4 1 3 5	2 1	3 9 1 5 5 5 6 7 5 5 0 0 1 5 3 0 0 0 0 0 0 0 0 0 0 0 0 0 0 0 0 0 0	3 9 0 5 5 5 6 7 1 5 5 0 0	1 1 2 1	1 3 1 13 26	7 4 12 5 14 7 2 16 8	4 0.8 5 6 5.0 0 7 3.1 6 5 5.0 0 3 0.2 0 3 6.7 8 4 4.5 7 3 7.6 2 4 1.5 0	19 15 16 29 12 130 19	7,289 9,166 8,833 7,906 7,900 6,357 6,108 7,446 8,305
	94 95 96 97	37 55 36 37	23 44 27 35	1 3 9 6 2	1	1 1 3	37 54 36 37	2 4 2	2 4 2	36 53 33 37	36 53 33 37,	2 1 3 1	36 51 27 37	13 6 2	6 0.23 4 6.5 0 5 1.3 3	42 25 34	9.661 8.760 10.005
285 - A	1 2 3 4 5 6 7 8 9	18044 1052 1052 1052 1052 1052 1052 1052 1052	13502 527 188 11122 21	4 10 20 38 2 13 15 22 24	1 3 9 2 1 1	15 1 5 1 1	12218092757 132757 147	14 17 12 8 4 3 6	12 15 4 33 35	175400 440 201 201 2445	17598889131645	3 9 8 7 1 2 1 6 4	16 89 85 447 225 39 42	54 217 2147 2134 1142 22	32.759 40.759 40.209 45.000 26.928 432.04	8 4 14 29 17 17 14 9 16	53757 93344 10,0329 480311 94656
	1234567 11311801	5375452873 112442873	261 1132 1147 2207 8	2 9 4 2 9 5 8 8 8 4	2 3 1 1 1 2 1	4 1 1 2 9	4937 1243 448 113 113	15 1 1 10 8 4 3	1321115421	460 174 232 41 241 251 261	46 20 17 123 41 27 15 12	23 1 13 4 H 15	32 11 12 10 22 28 29 19 11	19 11 32 9 13 16 9	3 0.8 9 3 3.6 3 3 3 3.3 3 3 8.0 0 3 2.4 6 2 6.6 8 3 4 0.0 0 4 7.5 0	135 100 122 122 103 5	5.876 4.100 6.500 7.856 5.750 5.075 6.653 4.600
	23 4 5 6 7 2 2 3 2 2 2 2 2 2 2 2 2 2 2 2 2 2 2 2 2	28 30 8 37 23	13 16 3 23 10	15 12 4 11 13	S 5	1 1	27 26 7 35 23	3 11 1 5 4	1 5 1 4 1	2 B 2 B 7 3 4 2 3	28 28 7 34 23 4	4 7 1 4 3	23 23 7 26 11	13 13 4 13 13	4 2.61 3 5.53 5 6.25 4 2.1 5 4 5.0 7	9 10 1 16 5 2	6.777 4.710 5.912 7.600
285-8	123 456 789 10	50457079035808	450981MMR7	103 144 89 124 123 50	1 1 1 2 1	1 1 1	339 322 352 126 377 798	11 5 7 18 6 7 9 6 17	10, 4 10 4 7 9 6 15	348 435 5133 5787 100 100 100 100 100 100 100 100 100 10	327 327 322 50 166 296 357 777	4 1 2 3 1 4 6 8 8 8	42 16 17 26 39 72	10 14 20 67 11 25 37	43.00 39.78 47.50 43.65 48.63 447.75 42.54	181 177 205 139 133 244 30	5.930 6.264 7.250 6.553 6.353 6.353 6.137 5.666
	1123456 11231111111111111111111111111111111111	96640968365 9664642533	7329977895 1221225	38889940458	1 1 2	4 3 1 3 1 4 1	9620 6607 4647 5334	12 31 10 14 17 11 6 4 11	8 28 7 10 17 8 6 23	901 607 637 641 272 533 33	87068896243 5333	7 9 4 9 1 3 1 0 2 9 7 8	34 37 24 42 27 17 24	3535949357 257	39.19 28.77 37.65 42.80 34.02 31.92 36.11 38.40 41.00	377 177 126 119 118 27 20	5.417 5.417 8.621 5.620 5.920 5.746 6.025
	21 22	3 B 3 O	13 17	7 11			2 B 2 O	6 5	6 5	8 R 8 O	8 H 8 O	3		7 9	3 8.7 1 4 8.2 2	11	5.562 4.090

For renter - occupied dwelling units and vacant nonseasonal not dilapidated units, for rent. For owner - occupied dwelling units and vacant nonseasonal not dilapidated units, for sale only.

Table 3.—CHARACTERISTICS OF HOUSING FOR CENSUS TRACTS, BY BLOCKS: 1950—Con.

		1	l dwelling			**********	All di	velling us ndition s ing facili	nits and		cupied dwe			Contra	ct monthly	Value ² of o	ne-dwelling- tructures
Census tract	Block	Total	Owner occupied	Renter occupied	Vacant non- seasonal not dilap., for rent or sale	Other vacant and non- resident	Number reporting	No private bath or dilap.	No running water or dilap.	Total	Persons room Number reporting		Occupied by non- white	Number reporting	Average monthly rent (dollars)	Number reporting	Average value (dollars)
285-8	2345567 22222 22222 35	25 44 32 34 5 37 32	16 28 17 11 12 15	8 16 12 19 3 20 32	1 2 4 2	1	25 43 33 35 32 33	1 6 4 3 1	1 5 3 1 1 4	244 449 355 352	2 4 4 4 2 9 3 0 5 5 3 2	2 1 3 2 1 5 5	15 33 18 11 26 27	9 14 120 23 23 3	47.88 44.35 43.64 33.93 38.85 36.93	13 23 10 7	6.323 4.321 5.750 5.500 9.750
286-A	1 2 3 4 5 6 7 8 9	7 3 1 7 7 7 8 5 1 2 6 6 5 1 8 2 0 0 8 2 9	8 26 46 54 38 40 11 28	63 149 38 69 13 18 129 513	1 2 2 2	1 1 2	71 174 82 123 497 57 20 19	37 14 51 63 43 51	2 25 10 20 1 4	71 175 84 123 55 220 79	70 175 81 122 508 20 18 78	6 22 9 21 1 4 2 1 17	64 140 77 116 49 53 20 68 7	63 147 38 71 10 18 12 51 3	35.5.5 34.6.5 35.7.7 35.7.7 43.0.1 43.0.1 52.9.6 6.6	7 11 35 41 32 37 10 25	7.285 4.818 6.571 6.0.291 6.120 4.380 4.380 5.750
	11 12 13 14 15 16 17 18 19	1 4 3 3 2 5 5 1 8 8 2 2 3 2 6	11 27 29 14 17 11 25 14 125	3 5 3 10 13 4 23 6 16 9	1 2 2 1	1 1 2	142 3315 337 442 286	23 12 13 10 55 69	3 12 9 10 1 1 5	1422 324 30 15 40 225	142 331 24 30 15 46 20 28 3	1 1 1 4 3 2 3 7 5	1196 2214 2214 11522 1	162 103 155 20 187	4 3.8 3 4 8.2 0 3 6.2 3 3 5.4 0 4 1.3 7 3 5.2 7 2 2.8 5	9 27 27 14 16 11 22 12 13	9.2.24 7.9.44 4.2.81 3.7.85 4.7.95 4.7.95 4.7.95 4.7.95
	21 22 23 24 25	22 21 19 18	11 12 11 8	9 7 8 9	1	8	22 21 19 18	9 7 6 6	8 7 5 3	20 19 19 17	20 19 19 16	2 3 5 7	17 7 9 8	9 7 7 8	37.77 26.85 32.57 33.25	10 10 7	6.88 H 5.600 5.820 5.214
286-8	1234556789 10	23 4 1 7 5 5 6 H 9 9 9 5 5 5 4 3 9 9 5 5 5 6 H 9 9 9 5 5 6 H 9 9 9 5 5 6 H 9 9 9 5 5 6 H 9 9 9 5 5 6 H 9 9 9 5 5 6 H 9 9 9 5 5 6 H 9 9 9 5 5 6 H 9 9 9 5 5 6 H 9 9 9 5 5 6 H 9 9 9 5 5 6 H 9 9 9 5 5 6 H 9 9 9 5 5 6 H 9 9 9 5 5 6 H 9 9 9 5 5 6 H 9 9 9 5 5 6 H 9 9 9 5 5 6 H 9 9 9 5 5 6 H 9 9 9 5 6 6 6 H 9 9 9 5 6 6 6 H 9 9 9 5 6 6 6 6 6 6 6 6 6 6 6 6 6 6 6 6	9611237225792 1237225797	1 4 1 2 1 7 3 2 8 5 5 2 1 9 0 2 6	6	3 2 2 3 3 3 3 3	22365567999 5547990	4550117787878	34 127 177 135 284 2	3884576693 2236544343	277 237 377 466 349 51	1 2 1 0 B 1 B 7 9 B	3 3 4 8 3 5 3 5 2 0 1 9 2 2	110605097187	46.00 36.18 37.90 347.31 370.55 20.55 40.55	45 144 160 115 127	5.260 7.0716 5.4053 6.4570 6.4572 5.358
	112 113 114 115 116 117 118 120	207 462 423 433 611 226 451	10 24 23 41 21 28 14 29	9 3 1 1 1 3 5 2 8 1 2 0 2 0 2	1 4 3 1	1 1 3 3 3 2 2	1 9 7 4 6 4 1 1 7 5 4 0 6 0 2 4 4 4 4 4	7 27 31 11 5 9 6 9	151714669	197 45 41 76 41 56 44 39	1 97 4 5 4 1 7 4 1 5 5 4 4 3 8	5 1 6 4 7 3 1 1 7 4 2	7 23 28 66 21 46 25 38	93 143 138 14 25 117 179	22.664 32.514 32.5136 32.26 34.78 56.90 39.05	53 163 183 183 159 123	3,200 5,343 4,684 6,361 4,776 6,885 4,850 5,869
	21 22 23 24 25 26 27 28 29 20	7 53 17 63 30 22 19 20	35 12 30 2 9 16 6 9	24 24 32 120 20 111 116	3	1 1 1 3 2	737 517 613 27 19 19	5 22 5 14 13 6 14 10	5 18 5 9 13 5 14 10 1	7 49 16 62 3 29 19 17 20	7 48 16 62 3 28 18 17 20	4 2 11 3 1 4 2	15 53 24 17 17	33 24 30 17 30 100 15	50.00 45.73 40.75 43.33 39.94 11.66 35.20 36.40	3 21 10 20 20 4 14 5 9	3.366 5.500 4.750 5.950 6.500 9.571 8.800 5.444 7.500
	31 32 33 34 35	32 51 30 26 33	19 32 22 20 17	1 2 1 7 6 6 1 6	1	1 1 2	30 49 29 26 33	1 1 6 2 1 5	8 4 2 1 3	31 49 28 26 33	31 48 28 26 33	3 5 2 6	4 8 2 8 2 5	1 2 1 8 4 4 1 3	3 6.7 5 4 1.4 4 4 0.5 0 4 6.7 5 5 0.2 3	12 24 19 20 12	9.20 H 8.000 8.07 H 7.67 5 7.66 6
287	1 2 3 4 5 6 7 8 9 10	35007 451 1653 42	24435453872 2135453872 227	122 106 106 205 266 12	1	1 1 3	348 220 470 398 192 41	12H 40 20 20 11 6 4 5 3 9 2 1 7	125 154 159 134 57 178	34 b 9 5 5 4 B 7 3 4 C	36994477 447744 1533	5 5 5 5 6 11 3 8 5	17 11 33 32 31 6 10 25 22	11969 15121 23111	4 5.3 6 3 8.1 1 3 5.8 .8 5 3 8.8 5 3 5.5 6 3 5.5 6 3 5.5 6 3 5.5 6	189 111 243 237 134 16	6.66 4.877 5.590 6.659 6.047 7.333 4.562 5.825
	12	50	26	24		2	* 50 * 51	17 27 14	13 21 8	4 0 5 0 5 2	4 0 5 0 5 2	117	32	11 23 30	28.09 39.30 34.66	20 16 12	5,825 5,050 5,566

¹For renter - occupied dwelling units and vacant nonseasonal not dilapidated units for rent.

¹For owner - occupied dwelling units and vacant nonseasonal not dilapidated units, for sale only.

Table 3.—CHARACTERISTICS OF HOUSING FOR CENSUS TRACTS, BY BLOCKS: 1950—Con.

		A	ll dwelling an				All do	velling u ndition s ing facili	nits ind	- Probaggion	upied dwel	or onescue		Contra	1950 — Co	Value ² of o	ne-dwelling- ructures
Census tract	Block	Total	Owner	Renter	Vacant non- seasonal not		Number	No private	No running		Persons room		Occupied		Average		Average
		TOLAL	occupied	occupied	dilap., for rent or sale	and non- resident	reporting	bath or dilap,	water or dilap.	Total	Number reporting	1.51 or more	by non- white	Number reporting	monthly rent (dollars)	Number reporting	value (dollars)
287	145 167 189 120 223	4716250952 445532952 4	285911180211 110234	18 10 21 12 30 17 10 17 10	1	2 2 1 3	44 35 39 43 51 31 77 23 41	30757928336 11836	9735682525 11525	4650 4431 550 250 250 250 250 250	45505159832 4551384	10037025585 15	256 355 26 37 26 112 15	119 18129 159 100	31409 91409 312020 312020 312020 313020 3100 310	17 19 11 22 13 14 15 10 17	5,347,536 5,346,636 5,368,75 5,368,75 54,155,5 4,957 4,957
	24 25 26 27 28 29 30 31 32 33	641 422 331 472 356	26 26 11 18 22 12 24 19 24	36 14 13 14 15 21 11 10	1 1 1	1 1 4 1	61 39 24 32 31 46 29 34 23	4029 18429 552	37 16 12 19 2	62 40 24 33 36 27 45 35 35 26	63932 3367 440 4336	22 7 5 9 12 12 7 5 11 7	17 12 17 12 15 17 18 17 18 16	24 11 10 12 11 14 16 8	7205 5.7.65 5.7.65 5.7.23 5.5.23 5.5.28 5.5.26 5.26 5.28 5.28 5.28 5.28 5.28 5.28 5.28 5.28	1.5 1.6 1.5 1.4 1.5 1.1 1.5 1.2	4,400 7,000 4,712 5,325 5,255 6,286 3,933 4,708
	3567 357 359 411 443	36 166 37 92 38 53 53 5	17 12 14 15 5 9 17 12 29 3	19 10 22 39 13 16 45 7	5 3	2 1 3 1 2	28 14 24 30 75 17 30 55 35	1 4 4 1 0 1 1 2 3 1 0 1 3 4 H 4	12 10 19 10 13 36	366479823763 563	35 164 37 88 20 31 31 36 3	10 29 10 75 126 1	19 26 52 31	16 40 10 21 38 10 14 44 6	37.68 41.85 33.30 4.04 33.73 39.60 42.35 30.59	1.2 1.0 9 3.5 3.6 7 2.5 3	4.225 6.990 6.066 4.111 5.7466 6.000 7.350 4.500
	4456 4478 4490 5555	8 6 5 2 3 3 4 6 8 5 5 5 9	48 19 16 16 12 5 27 18 16	3 3 5 1 4 3 5 2 8 6 1 3 3 1 7 1 2	1 1	2 1 2 2 4 1	7 5 4 3 1 4 3 6 6 5 5 6 1 3 5 9	38 13 4 16 2 H 5	3 8 4 4 1 5 5 4	8 1 4 4 4 3 0 5 1 4 0 6 6 3 5 8	7 4 4 3 0 5 1 4 0 5 6 0 3 5 8	12 1 7 9 7 6 1 2	3 0 4 3 3 4 6 4 5 5 3 4	293 145 145 162 162	3 4 1 0 4 4 2 6 5 1 .0 0 3 7 .7 4 2 6 .5 9 3 6 .5 0 4 4 .0 6 4 0 .6 2 4 8 .8 3	34 11357 1157 1172	558 5469 5526 6485 5985 5423 5423
288	123456789	102 255 155 192 420	6 19 10 5 9 6	4 3 3 2 1	2	2 1	10 22 14 5 11 9			10 22 13 5 11 7	10 22 13 5 10 7	1 1 1 3		4 3 3 2 1 5	5 2.50 7 6.66 6 5.66 5 8.00	6 17 9 5 8 6	12250 15547 12422 7500 10325 12500
	10 11 12 13 15 16 17 18 19 20	2 4 4 3 1 0 1 1 2 2 1 1 6	19 7	5 2 3		1	10		,	24 9	22 9	1		1 .3	4 3.0 0	6	1 2 .9 4 1 9 .6 8 3 8 .8 5 4
	23 25	1 9	2	5	1	1	. 8			7	7			6	4 6.6 6	1	
	26 28 29 30 39 40 44 45	1 6 6 28 6 3	. 25 25 26 28	4 1 4		1	6 6 28 6 1	2 1 3	1	6 27 6 23	6 6 27 6 2 3			1 3		2 1 6 2	8,500 8,285 5,466
	4 6 4 7 4 8	1 0 3 1 1	1 3 8	5	4		10 3 11	6		5 3 11	5 3 10			3	4 8.22 5 3.66	3	8.666 8.642
	49 50 51 52 54 55 56	2 2 15 4 20 19 24	9 3 19 19 24	4	2	1	15 4 20 19 24			13 3 19 19	19 19	-	1	5	4 8.0 (7 3 20 19 24	7,871 8,900 8,650 8,552 8,708
	57 58 59 60 61 62	15 42 68 18 27	13 40 38 17 27 18	2 2 2 B		2 1	15 42 67 18 27 18			15 42 66 17 27	42 65 17 27			1 2 7	3]	7 13 40 33 17 27 18	9,000 8,51 2 8,43 9 8,50 0 8,50 0 9,63 8

For renter - occupied dwelling units and vacant nonseasonal not dilapidated units for rent. For owner - occupied dwelling units and vacant nonseasonal not dilapidated units, for sale only.

Table 3.—CHARACTERISTICS OF HOUSING FOR CENSUS TRACTS, BY BLOCKS: 1950—Con.

		Al	l dwelling an	units by oo d tenure	cupancy		by co	velling ur ndition a ing facili	nd	Occ	upied dwe	lling un	its		ct monthly rent ¹	Value ² of or unit st	ne-dwelling tructures
Census tract	Block	Total	Owner occupied	Renter occupied	Vacant non- seasonal not dilap., for rent or sale	and non-	Number reporting	No private	No running water or dilap.	Total	Persons room Number reporting		Occupied by non- white	Number reporting	Average monthly rent (dollars)	Number reporting	Average value (dollars)
888	634 665 660 712 734 775	3272554 22544 3255 1255 1668	2723337926 3222217926	28 18 72 42 11	1 4	2 2 1	3272 225 225 341 3254 1264 18	1 5 6 1	9 5 1	372251 2251 242241 542241 167	327 227 2251 2251 2241 12157	1 5 2 1	2 1 2 7	26556211 4211	7 2.0 6 3 8.6 0 3 4.3 3 4 9.1 9 3 6.5 2 4 0.7 2	32 27 22 317 20 104 33	8.66 9.59 8.68 9.59 8.58 12.7.1 10.58 7.168
	76 77 78 79 81 81 84	4 0 8 1 6 3 0 7 5 6 6	28 4 20 4 21	1 2 4 1 4 1 0 3 3 5 6		1	4 0 8 1 5 5 3 0 7 5 5 6 6 6 2 0	1 2 3	1 1 2 3	40 8 150 75 66 66 20	39 8 14 30 65 66 66 80	1 1 1		12449335627	42.91 39.25 40.28 33.00 53.33 27.20 33.16	20 1 16 4 1	8.5.5 8.1.2 8.2.5
	8 5 8 6	80	12	5			9	_	1	9 19	9			5 8	3 8.60 2 7.1 2	3 8	7.3 3 8.0 0
	87890123556	192 16 21 17 23 23 27	11 13 15 14 14 40 10 35	8 3 6 3 7 22 9 1.8	1	133	19 16 21 17 22 61 20 54	1 3 1 15 9 20	1 1 3 7 6	1 6 1 7 1 2 2 9 3 5 3	161 2161 229 53	3 2 6	1 5	1 5 7 17 8 16	41.20 60.00 29.28 32.35 42.00 40.18	12 13 13 26 5	9.50 7.75 6.65 8.38 7.91 9.75 6.00 7.95
	97 98 99 100 101 102	21 18 18 19 45 49	18 15 15 16 18 15	3 3 2 2 2 4 9	z	1 1 25	21 18 17 19 45 44	2 4 1 1 6	2 3 1 1 6	21 18 17 18 42 24	21 17 17 18 42 24	2 2		22 22 24 6	3 9.8 3 3 7.5 0	14 15 10 16 8	7.1 (11.2 (6.4 (5.8 (15.3 (8.1 (
289	1 23 4 5 6 7 9 2 3 1 3 3	569 461 4133 2323 2323 232	174 1205 1205 1205 1205 1205 1205 1205 1205	37 31 36 14 5	24 3 1	22 1 1 1 1	55 48 60 42 13 22 3	1	1	545 456 531122 223	54569 1122 3	25 22	Ì	37 32 39 16 6	47.40 46.96 48.84 73.37 46.50 52.07	4 1 1 1 7 1	9.4 9.5 9.1 9.0
	14 16 17 18 26 28 29 31 33	30 33 19 22 23 18 37 5	27 2 14 17 6 14 37 5	2 5 3 1	1	1 3 3	30 39 19 22 9 183 75	1	1	29 29 29 20 65 153 75	28 19 20 6 15 37 5	1 1		2 5 3	71.00 71.66	27 23 13 16 6 13 7	9.65 9.5 7.9 7.7 7.60 8.60
	3 4 3 5	13	9 8	1		4	13			9	9			1		9 7	7.2
	36 41 42 43 44 45 46 47	4 2 8 2 4 4 3 3 3 5	5 35 35 36 26	1 3 4 5 7 6	1 1 1	3	8 27 41 37 33 35	1	1	1 8 27 40 37 32 34	8 27 40 37 32 34	1 22		1 3 4 7 7 7	4 1.00 4 5.25 5 0.0 0 5 6.42 5 3.8 5 5 1.28	5 21 34 28 24 27	7.9 8.0 8.0 7.6 7.7
	4 9 9 5 5 2 3 5 5 5 5 5 5 5 5 5 5 5 5 5 5 5 5	339 29 840 28 328 126 126	275 237 79 113 80 10	6 4 6 1 2 3 1 4 7 4 2	1	2 1 2 2	395 395 349 349 2156 212	15 5 3 7	15 5 3 7 1	399 882 197 125 126	339 299 329 3187 2154 212	1 1 2 1 1 2 1		636128814742	27.50 53.33 46.83 33.00 52.25 37.28 36.14 30.00	27 24 22 6 8 11 12 5	7,2 7,8 8,1 7,4 6,9 7,4 5,8 6,9 5,6
	59 60 61 63 64 65 66 67	1 H 3 6 6 1 3 4 3 7 2 6 6 2 6	11 13 15 24 17 26 16 21	7 22 45 8 6 20 8 53	1 2 2	1 1 2	1 8 3 6 1 3 3 4 6 6 2 6 8 6	4 2 3 4 8	3 2 3 4 8	1 8 3 5 5 6 0 0 3 2 3 3 4 6 4 6 2 4 4 2 6 4 2 4	1 8 5 9 2 3 3 4 4 4 6 4 8 6 4	1 2 2 3		2 624769943	4 1.3 3 4 3.6 3 4 0.4 0 4 7.2 8 3 5.0 0 3 4.3 1 4 7.7 7 5 0.0 0 4 6.0 0	7 13 13 25 15 21, 15	5 28 5 5 6 2 5 6 6 2 5 6 6 2 7 7 2 7 2 7 2 7 2 7 2 7 2 7 2 7 2

¹For renter - occupied dwelling units and vacant nonseasonal not dilapidated units for rent. ²For owner - occupied dwelling units and vacant nonseasonal not dilapidated units for sale only.

Table 3.—CHARACTERISTICS OF HOUSING FOR CENSUS TRACTS, BY BLOCKS: 1950—Con.

		A	ll dwelling an	units by od d tenure	cupancy		All dy by co plumb	velling u ndition a ing facili	nits nd ties	Occ	upied dwel	ling uni	ts	Contrac	et monthly	Value of or unit st	ne-dwelling- ructures
Census tract	Block	Total	Owner occupied	Renter occupied	Vacant non- seasonal not dilap., for rent or sale	Other vacant and non- resident	Number reporting	No private bath or dilap.	No running water or dilap.	Total	Persons roon Number reporting		Occupied by non- white	Number reporting	Average monthly rent (dollars)	Number reporting	Average value (dollars)
289	6690 712 773 775 776	18 30 17 28 13 12 16 14 20	12 16 15 17 12 11 14 11 13	5 5 3 2 5 3 8 8 5 5 8	1 1 1	1 1 1	180 177 238 131 116 144 20	1		179 127 227 221 1165 1165 1165	17 29 17 20 8 121 115 13	1		50263 225	3 5.0 0 4 3.2 0 2 8.5 0 4 0.6 6	10 15 15 13 13 10 10 11 10	7.700 5.466 6.366 6.3750 5.750 7.200 5.200 7.200 7.607
	78 79 81 83 83 85 87	9 132 16 10 4 8 4 26	9 11 14 15 4 33	4 3 1		121 2	9 122 215 103 84	1 2 2	1 1	9 13 21 14 9 4 6	9 12 21 14 9 4 6	1 2 1 1 1 1		4 2 1	48.75	9 120 1 5 4 2 2 5	6.08 H 5.79 1 6.34 0 5.88 4 6.40 0 4.37 5
	889 90 912 934 995 997	159 122 126 7 45 10	136 10 11 126 55 92	3 1 1 1 1 1 2	1	1 3	149 122 1126 450 114	6 4 7 1 1 2 5	3 2 1	139 1123 133 73 50	13 9 11 12 13 7 3 5 10	3 2 2		3 1 1 1 1 1 1	41.33	9571044588	3.52407 5.0407 5.0572 4.7002 4.7002 4.7002 4.7002
	98 99 104 105 106 107 108	8 8 47 9 5 2	6 4 9 7 3	1 4 36 2 2		1 2	8 8 47 9 5	4 1 3 4	\$3 8	7 8 45 9 5	7 8 45 9 5 1 H	1 1 5	20	3 30 2 2	18.33 21.90 53.25	3 4 7 6 2 13	2.433 11.000 3.371 7.916
	1 0 9 1 1 0 1 1 1	7 1 25	22	3		1	25	1	1	2 4	24		1	3 2	23.66	3 2 2	7.30 D 6.931
	1113 1114 1115 1116 1117 1118 1120 121	16 11 19 14 14 14 31 10 30	12 7 6 11 11 20 8 3	3 3 3 1 8 3 2 1 1 2	1	1 1 2 1	16	1 1 4 2 2 2 4 1 1 1	1	15 10 7 14 13 31 10 3	15 10 7 14 14 13		2	3 3 1 7 3 2 1 0 1	36.30	10 16 5 3	7.611 6.0760 7.4600 8.4580 7.550 6.7166 7.196
	123 123 123 125 125 127 128 129	13 10 22 12 11 7 37 4 3	10 6 22 5 8 6 16 3	2 3 14 6 2 1 16 5	1 6	1 1 1 3 3	13 10 21 12 11 7	1 3 1 3 2 1 1	1 1	1 2 9 1 6 1 1 1 1 0 0 7 3 2 1 1 3 2 9	16 11 10 7 32 11		1 3 2 1	2 4 4 1 9 6 2 2 1 1 8 5 5 5 5 5	5 2.5 0 4 2.4 7 2 5.0 0 3 6.8 8	1 7 5 14 3	7.144 7.750 6.885 7.560 6.892 8166 6.857
	131 132 133 134 135 136 137 138 139	3 0 17 16 6 11 7 37 4 7	15 12 5 7 86 4 3	4	1		1 7 1 6 1 0 6 3 4	4	1	15	17 16 6 6 7 7 3 7 4 7 7 15	7	1 1 1 1 1 1	1 1 4	3 3.50 3 7.50 4 4.99 4 5.23 3 7.0	5 4 6 1 9 5 2 2 0 1 4	8.62
	1 4 1 1 4 2 1 4 3 1 4 4 4 1 4 4 6 1 4 7 1 4 8 1 5 0 1 5 1	1 3 1 1 4 1 6 7 3 5	3 1 9 11 2 23 16	2 2 4 4 5 1 0	1	1 2 1	1 4 1 6 7 3 3 3 3 3	1 1 2 3 3 3 3 3 3 3 3 3 3 3 3 3 3 3 3 3	1 2 2 1 1 1 5 2	1 1 3	3 1 5 1 7 3 3	5 7 2	1 1 1 3	1 1 1	2 3 9.5 4 4 8.0 5 4 8.0 0 3 2.7 3 4 6.3 6 3 4.1	5 9 0 1 0 1 3 13	6.91 7.47 6.30 6.44
	157 158 159 162 164 165 166	1 0 2 1 1 7 1 8 1 5	15 11 16 15 15	5 6 1		1	2 1 1 5 1 1 1 8	7 4 5 5 5 5	2	2 2 1	0 2 7 1 7 5 8 1	0 7 7 5 H 6	1	1	5 4 1.6 4 3.3 1	3 1	6.28 6.38 10.57 13.22 12.90

¹For renter - occupied dwelling units and vacant nonseasonal not dilapidated units for rent.

¹Por owner - occupied dwelling units and vacant nonseasonal not dilapidated units for sale only.

Table 3.—CHARACTERISTICS OF HOUSING FOR CENSUS TRACTS, BY BLOCKS: 1950—Con.

		A	ll dwelling	units by o	cupancy		by co	welling u ndition s ing facili	.nd	Oce	cupied dwe	lling un	its		ct monthly rent ¹	Value ^t of a	one-dwelling- structures
Census tract	Block	Total	Owner occupied	Renter occupied	Vacant non- seasonal not dilap., for rent or sale	Other vacant and non- resident	Number reporting	No private bath or dilap.	No running water or dilap.	Total	Persons roos Number reporting		Occupied by non- white	Number reporting	Average monthly rent (dollars)	Number reporting	Average Value (dollars)
289	168 169 170 171	10 1 13	9 10 7	5		1	9 10 13	В	7	9 10 12	12	1		5	41.40	9 9	9,833 11,000 9,666
290-A	12349	5 2 5 1 1 2	4 5	1			5 5			5 5	5			1		3 5	5,750 7.300
	10 11 12 13 14	10 15 7 18	9 6 5 15	1 9 3		1	10 15 7 18	8	1	10 15 6 18	10 15 6 18	1		1 9 3	3 5.8 8 3 8.3 3	9 5 5 15	7.055 7.800 7.500 7.033
	15678901223	8 12 5 15 11 13 20 10	7 8 4 7 8 12 11 5	4 1 6 3 1 8 4	1 1	1	12 15 11 13 20 10	1 1 4	1	7 1 2 5 1 3 1 1 1 3 1 9	7 12 5 13 11 13 19	1. 4	1	4 1 7 3 1 9 5	4 0.5 0 2 5.4 2 3 3.3 3 4 3.6 6 3 0.4 0	7 8 3 5 6 11 8 4	6.92 H 6.937 7.333 6.400 5.666 6.118 7.250 6.875
	24 256 27 28 29 30 31 33 34	20 176 21 310 195 228 187	14 0270306955	5 6340698521	1 1 1 1 1 1 1		19 1760 310 195 284 187	1 2 3 1 2	2	19 165 210 19 114 24 176	19 1651 230 199 144 217 6	1 1 1 1 2	1 2	6 5340698522	3 4.3 3 3 5.6 0 5 4.3 5 2 8 4.6 0 4 4 1.2 2 4 5 0.0 0 4 8 .0	12 9 116 16 13 5 6 18 15 4	6.708 6.444 7.181 7.362 5.930 6.950 6.777 5.240
•	356 37 389 401 412 43 44	96 125 157 86 53 17	68735BB488	37 55 22 55 3 10 11	14	1	9 16 12 15 7 8 5 5 13 17	3 1 2 1	1	952 1578 1578 133	9 15 12 15 7 8 6 5 12 13	3 1 1 2	1 1 2 1 1	37522553115	4 6.6 6 23.8 5 4 5.0 0 2 3.0 0 2 3.0 0 3 6.9 0 4 5.2 0	6 7 12 5 3 4	3.600 7.257 6.142 5.000 6.666 8.500 6.875
	45 46 47 48 50 58	9 12 14 11 1 1 6	7 7 11	2 5 3 4		7	9 12 14 11	6	6	9 12 14 4	9 12 14 4	1		2 5 3 4	3920 5100 2875	5 6 9	6.560 5.300 10.144
	6 0 6 1 6 2	397	3	396		1	396	1	1	396	394	1 17	17	394	36.79	1	
	634565666666666666666666666666666666666	1 1 7 2 6 5 3 1 8	8 5 3 2 2	3 2 3 2 2 1	z		9 7 6 53 3	1 1 4 2	3	1 1 7 6 5 1 3	9 6 50 3	1 1 2		2 1 3 2 3 1	5 0.0 0 4 2.7 3	6 4 3 20 1	5,833 6,375 6,833 6,155
	71 72 73 74 76 79	20 59 11 52 12	4 23 6 1 50	1:4 3:4 5 3:2		1 1 2	8 20 55 11 4 52	6 19 7 1 47	2 14 5 1 3	7 19 57 11 4 52	7 19 57 11 4 52	2 2 14 1 1	2	1 13 30 2 2	34.76 25.93	3 3 14 3 1	6.666 4.000 4.100 1.766
	H 3	3 1		3			3	3	ន	3	3	1	1	1			
290 - B	12 35 66 78 99 10 11	7 25 39 47 11 148 39 23 197 15	6 32 1 9 4 9 1 7 7 3 1 9 1 1 8 3 6	738 167 855 134 1	9 6 5 1	2002	7258846891399137	1 1 1	3 16	7 0 5 7 7 3 6 3 4 8 4 3 2 9 7 1 5	705 366 3642 138 383 197	1 0 1 3 3 1 0	6 2 9 6 1	52684 1584 488 1541	61.00 27.93 31.48 50.86 66.56 61.75	63 15 46 16 36 19 17 36	8.68 5 5.70 0 10.1565 9.625 9.291 9.647 9.30 5 9.84 6

³For renter - occupied dwelling units and vacant nonseasonal not dilapidated units for rent.
²For owner - occupied dwelling units and vacant nonseasonal not dilapidated units for sale only.

Table 3.—CHARACTERISTICS OF HOUSING FOR CENSUS TRACTS, BY BLOCKS: 1950—Con.

		A	ll dwelling	units by o	ссирапсу	-	All de	welling u	nits		- CHECKER		- Treatment		1950 Co	ON THE PROPERTY OF THE PARTY OF	
	}		an	d tenure	Vacant		plumb	ndition a	ind ities	00	cupied dwe		its	Contra	ct monthly rent ¹	Value of o	ne-dwelling- tructures
Census tract	Block	Total	Owner occupied	Renter occupied	non- seasonal not dilap., for rent or sale	Other vacant and non- resident	Number reporting	No private bath or dilap.	No running water or dilap.	Total	Persons roor Number reporting		Occupied by non- white	Number reporting	Average monthly rent (dollars)	Number reporting	Average value (doliars)
290-B	1156789012 222	202 502 3585 199 1824 124 13	12	777165444 99711703	101 67 139 2 1	141115117	298419909 41889909 112242	1 1 4	1	197 1655 445 98 1170 136	19 395 1642 98 1117 673 6	245 111 294 50 68 12	1 4 2 5 4 1 6 8 3 1 4 3 1 4 3 1 4 1	7 484 232 570 1797 1797 13	54,00 27,80 27,83 29,80 28,80 26,80 30,04 31,00	10	8.950
	23 24 25	45 50 725	6	18 13 217	1 4	26 37 498	45 50 719	1. 4	1 2	18 13 223	18 13 221	3 3 114	5 4 8 6	19 13 213	3215 3038 3208	ı	
290-C	123 456 789 10	353 428 630 117 247 24	51 1560 133 13892	30227 5599 336 31681	3	1	332 433 460 1144 127 2174	1 1 1 1	1 1 1	332459 469144273	332 4559 114473	1 1 1 3		291 2277 277 1 74 1 68 22	312427 3395.341 335228 33128 33128 33185 33640	3 8 8 6 1 8 7 6 1	14.666 8.312 5.933 7.625 5.928 4.666
	11234567890	16 13 14 20 41 14 10 12 12 12 12 12 12 12 13 14 14 14 14 14 14 14 14 14 14 14 14 14	10 8 7 10 12 13 5 10 10 12 13 10 10 10 10 10 10 10 10 10 10 10 10 10	515092 1092 1092 1092 7	3 3	1 1 1	13140184025	3 1 3 4 2 1	3 4	12120151925 1212151925	148 220 415 119 125	1 2 2	2	23 60 10 28 15 9 4 27	4 5.5 0 4 0.1 7 3 3.8 3 2 5.8 9 3 8.8 0 5 1.6 2 5 4 6 2 8	63489114107 107	7.050 4.333 7.500 5.800 6.222 6.481 6.500 8.600 8.735
	21234567890	8 1 1 2 7 5 4 9 7 1 1	574438172	3 3 16 25 3 2 14	1 2 1 2	1	8 10 11 22 7 35 4 9	2 3 1 2	2 1	100 100 205 33 49 16	8 10 10 20 5 33 4 9	1	1 1 1	2 3 6 18 25 3 1	37.66 20.33 39.77 32.80 22.00	5 6 1 2 7 1 3 7	7.100 19.333 8.000 6.928
	31 33 34 35	13 11 39 2	1 4	12 10 33	1 2	·	13 11 39			12 11 37	12 11 37			11 8 32	4 0.1 8 2.7.7 5 3 4.2 8	1 3	გ.900
	36 37 38 40 41 42	5 22 28 20 3	1 14 3 10 3 7	8 24 10	-	1	5 2 3 5 5 5 5 5 5 5 5 5 5 5 5 5 5 5 5 5	1	1	5 22 27 20 3	5 21 27 20 3	z	5	4 8 24 10	15.00 39.37 23.79 37.50	10 3 7 3 6	4.500 7.666 7.357 10.666 8.250
	4456789012 445552	1417398131	10 12 9 16 13 1 9	1 2 2 1 8 3		1	141739213	1	1	11 11 11 17 13 12 11 2	11 14 11 17 13 18 11 2	1 1 1		122 28 3	3950 6500	10 12 9 16 13 9	6.590 8.750 8.777 9.437 9.561 8.822 8.727
	3567803456 5555566666	181 184 144 141 125 4	8 2 555411	9164966733 133	1	2	17 81 18 44 14 19 35	1022522	1 4 1 2	17 81 18 14 141 121 234	151 18 44 141 21 34	3 4 1		10 81 16 49 35 16 33	3510 36220 47450 47557 33162 33269 300	7 4 3 4 4	7.257 6.000 8.666 9.875 7.000
	578 773 775 779 81	132288005555 1	1 1 5 1 2 1	1111 87	1 2	1	1228600555	1 1 1	1 1 1	13127 1127 8085 555	130 127 6085 55 5	1 3 1	1	1 2 9 1 2 3 5 8 0 8 0 3 4 4	22.77 42.00 39.40 39.40 36.58 36.00 37.00 37.00	1 4 1	6.000

For renter - occupied dwelling units and vacant nonseasonal not dilapidated units, for rent.
For owner - occupied dwelling units and vacant nonseasonal not dilapidated units, for sale only.

Table 3.—CHARACTERISTICS OF HOUSING FOR CENSUS TRACTS, BY BLOCKS: 1950—Con.

		Al	dwelling 1	inits by oc	cupancy		by cor	relling ur ndition a ng facili	nd l	Occ	upied dwel	ling uni	ts '		et monthly ent ¹	Value ² of or unit st	ne-dwelling- ructures
Census tract	Block	Total	Owner occupied	Renter occupied	Vacant non- seasonal not dilap., for rent or sale	Other vacant and non- resident	Number	No private bath or dilap.	No running water or dilap.	Total	Persons room Number reporting		Occupied by non- white	Number reporting	Average monthly rent (dollars)	Number reporting	Average value (doliars)
290 - C	844 867 992 997	70 72 72 15 16	8 5 1	68 70 7 11	3		70 71 15 16 4	2	1	68 70 15 16 4	68 70 15 16 4	8 2 3 1	4 3 2 1	70 71 71 11	41.5 4 37.0 7 32.4 2 31.3 6 10.0 0 24.1 6	6 5 1	5.33 5.52
	99 101 102 103 104 105 115 117	7 1 4 7 6 3 2 16	1 1 1	5 3 6 6 3 16			4 7 6 3	1 6 3	3 15	4 7 6 3 16	4 7 6 3 16	4	1 3 15	3 6 6 3 1 5	35.0 0 34.8 3 13.8 3 17.0 0	1 1	
291	1 2 3 4 5 6 7 8 9	14 1332 221 152 231 2231 8	42 128 135 10 6 115 5	9 1 5 9 6 5 6 6 6 3	1		1433 222 231 152 269	63	1	1333221522318	1133 2215 2215 226 8	1 2 1 1	1	1 0 15 9 65 10 53	4 4.9 0 4 3.2 0 4 1.5 5 3 6.8 0 4 1.2 5 3 1.7 0 4 0.0 0	3 11 16 12 13 10 4 9 3	9.46 9.45 9.55 8.53 8.15 7.53 8.15 12.63 4.90
	11 12 13 14 15 17 18	17 17 17 11 2 5 17	14 12 12 6 3 11	25 4 4 1 65 1	1 1 1	1	16 17 17 11 5 17	1 2	1	16 17 16 10 4 17 17	16 17 16 10 4 17 17	1		25 4 4 2 6 6 1	3 8.6 0 4 2.0 0 3 8.7 5 3 9.8 3 3 8.5 0	13 11 9 4 2 9	6.68 6.98 8.16 11.50 7.77 8.35 8.77
	201 2345678901 222222222333	108 279 2217 1150 1183 3374	91 175749903699	9 3 3 3 1 0 4 1 6 1 1 5	1 1 1	1	108 28817508312354	1 1 1	1 1	17 68075 22275 1372 2374	107	1	4	10 115 105	5 0.1 6 3 4.5 0 3 2.3 3 3 9.0 0 4 3.0 0 8 0.7 0 5 0.7 5 3 0.7 3 3 1.3 7 5 2.0 0	10 15 24 16 14 16 12 5	6.99 8.03 8.07 8.07 8.07 8.67 9.77 8.97 8.97 10.44
	323 334 336 336 337 38 39 40	1 H 111 125 220 1 H 1 H	14 8 6 14 10 14 11 11 10	325 111 158 7786		1 2	171 111 255 220 188 16	4	2 1 2 1 1	177 100 111 225 222 181 181 16	25 22 18 18	1	1	15 9 15 8 7 6 8	4 0.7 5 4 0.0 0 2 6.6 0 4 3.5 5 3 7.2 0 4 4.8 5 3 6.1 6 3 0.7 5 3 7.5 0	13 7 5 12 6 11 7 9	8.98 9.28 7.30 8.15 5.5 6.23 7.80 8.73
	42 43 44 45 46 47 49 55 1	18 602 139 26 31 21 26 33	7 12 13 19 10 13 19	1 1 4 5 5 2 4 1 3 1 2 1 1 1 1 3 9	2	1	18 612 39 26 31 21 26 32	1 1 1 1	1 2	18 572 136 26 31 21 24 32	56 12 36 25 31 20 24		1 1 1 1 1 1 1 1 1 1 1 1 1 1 1 1 1 1 1 1	24	3 9.5 4 4 3.5 7 4 5.2 0 4 3 4.2 5 3 8 5.5 0 4 3 0.5 0 3 0 7.5 0 2 6 8 8	9 7 9 10 16 9 9 15	9.5 8.5 7.3 7.9 7.8 6.3 7.3 6.3 7.1 7.0
	53 54 556 57 59 60 61	19 15 30 34 12 18 18 26 16	15 11 4 8 12	8 9 6 11	1	1 1	15 30 34 12	2 2 2	. 1	16	15 29 34 12 17 18 22		1 2 1 1 1 1 1 1 1 1 1 1 1 1 1 1 1 1 1 1	98 131 88 86 128 188	3 6.1 4 3 2.8 7 2 6.8 7 3 0.1 6 3 5.5 6 3 6.8 7	5 12 6 4 7 4 7 4 7 11 13 14	7.5 6.4 8.6
	6334 6656 667 6690 7	10 31 7 18 25 33 29 30	7 5 9 16 11 12	2 0 1 7 1 7 1 4	1		10 30 7 18 25 33 89 20			1 0 3 1 1 7 1 7 2 5 3 8 8 8 9	31 7 17 25 33 26		1	4 24 29 20 16 17 14	3 4.66 3 6.70 4 0.87 3 2.35 4 2.47	5 5 7 8 7 8	7.00 4.60 6.3 7.50 7.00 6.2

¹For renter - occupied dwelling units and vacant nonseasonal not dilapidated units for rent. ²For owner - occupied dwelling units and vacant nonseasonal not dilapidated units for sale only.

Table 3.—CHARACTERISTICS OF HOUSING FOR CENSUS TRACTS, BY BLOCKS: 1950—Con.

		Al	ll dwelling				All dy	velling un ndition s ing facili	nits and		upied dwel	CELEBORIUM,		Contrac	1950 — Co	Value ² of or	e-dwelling- ructures
Census tract	Block	Total	Owner occupied	Renter occupied	Vacant non- seasonal not dilap.,	and	Number reporting	No private bath or	No running water or	Total	Persons room	per 1	Occupied by non-		Average monthly rent	Number reporting	Average value
					for rent or sale	resident		dilap.	dilap.	-	Number reporting	or more	white	- cpostang	(dollars)	.,	(dollars)
291	71 72 73 74 75 76	28 30 16 28 38 36	9 13 3 5 17 6	18 17 12 21 21 30	2	1.	28 30 16 27 38 36	1	1	27 30 15 26 38 36	26 30 15 24 38 36			1 6 1 7 1 1 2 0 2 1 2 9	31.37 29.00 34.09 382.00 30.06	9 12 2 5 14 2	7.666 7.791 8.200 8.521
	77 78 79 80	60 26 27 24	8 8 8 13	5 1 1 8 1 8 1 1		1	59 26 27 24	1		59 26 26 24	57 26 25 24			48 16 16 11	3235 3356 3125 3181	3 4 6 12	7.166 6.750 8.000 7.416
	8 1 8 2 8 3 8 4	29 19 24 30	11 2 11 10	17 17 13 17	3	-	29 19 24 30	33	1 2	28 19 24 27	2 H 2 H 2 H 2 H	1 2		18 17 11 19	3 8.7 7 2 6.0 5 3 1.7 2 3 7.7 3	9 2 10 6	6.500 7.850 7.250
292	3 4 5 6 7	2 16 1 5	4 3	10		2	1 5 5	13	13	14	13	4		a	5015	2	
	10 11 12 13	11 24 26 16	2 6 16 13 14	1 4 6 11 2	3	3	3 11 24 25 16	2 7 6 3 4	2 7 5 3 2	3 10 22 24 16	3 10 22 24 16	1 2 4 5 3	9	1 4 2 11 2	3 3.0 0 2 6.2 7	1 3 12 10 10	2.566 4.566 4.170 3.490
	15 16 17 18 19 20	21 17 9 11 10	14 15 7 6	5 2 2 5		2	20 17 9 11 10	1		19 17 9 11 10	19 17 9 11	1	3 1	5225	4 2.5 0 2 4.2 0	13 15 6 6	7,938 6,700 8,666 7,850 6,700
	21 23 23 24	2 5 19 4	18 18 4	1 1			5 19 4			5 19 4	5 19 4			1 1		1 B 4	7,950 9,166 11,250
	2567 267 289 311 32	14 3 11 5 10 17 17	12 6 4 3 15 10 5	1 1 4 1 6 2 6	1 1 1 1	-	14 3 11 5 10 17 17			13 10 5 9 17 16	13 3 10 5 9 17 16	1 2		1 1 5 1 7 2 6 3	5 5.8 0 4 2.8 5 5 6.1 6 4 5.0 0		7.076 5.400 10.375 10.000 9.090 9.722 8.375
	33	10	9.	1			10			10	10	,		1 1		9	10.333
	35 36 37 38 39 40 41 42	10 6 10 9 5 15	3 10 4 8 8 3 1	1 2 2 1 2 1 4 2			4 8 6 10 9 5 15 3	1		10 10 10 5 15 3	9 6 10 9 5 15	1		2 2 1 1 14 2	41.50	10 4 8 7 3	8.950 6.125 8.937 10.857 8.333
	44 45 46 47 48 49 50	2 51 20 11 30 21 11	20 6 9 24 19 10	28 11 2 5 2 12	1	3.	50 18 11 29 21 11	36 11	36 11	48 17 11 29 21 11 5	15 11 28 21		5 1	1	5 8.25	6 7	5.833 4.750 11.757 13.608 15.631 13.277
	5 2 5 3 5 4 5 5	5 1 2 7 9	9 6 2	4 1 1 8 7	1 3		4 9 2 7 9	z		5 ` 2 ·			1	4 2 2 0 7	4 3.6	5 4	8,916 8.625
	5578 559 5612 6634	49 21 14 86 37 9 23	12 7 1 38 15 2 3 6 4	35 14 12 46 19 3 6 14	2 1 1 3 2	1	47 31 14 86 37 59 23	3 1	1 1 2	47 21 13 84 34 59 20 21	21 13 84 34 5 9			5 4 6 2 1 3 5 5 1 6 1 6	4 6.76 4 4.4 3 5.9 3 7.6 3 0.3 3 8.8 3 2.1	5 5 1 3 2 3 2 1 3 3 3 1 1 3 3 1 1 3 8 1 2 2	8.687 10.300 7.121 5.330
	65 66 67	5 8	1	4 8			5 8	6	6	5 8			3	47	28.2 31.0		
	68 69 70	5 8 3 1	19 15	36 13	2	3	5.5 3.0	33					2	4 3 6 2 1 4	30.5	7 11	3.440 5.609
	71 72 73 74 75	117 13 2	7 6 B 4	1 46 9	3		110 13	7 4			1 114	1 4	1 2	3 4 4	26.4	8 . S	
	77	5	1	4			5				5 5	5	1	2	4 30.0	0	

¹For renter - occupied dwelling units and vacant nonseasonal not dilapidated units for rent.

¹Por owner - occupied dwelling units and vacant nonseasonal not dilapidated units for sale only.

Table 3.—CHARACTERISTICS OF HOUSING FOR CENSUS TRACTS, BY BLOCKS: 1950—Con.

- more requiremental library		Al	l dwelling an	units by od d tenure	cupancy		by co	velling us ndition a ing facili	nd	Occ	cupied dwe	lling uni	its		et monthly ent ⁱ	Value ¹ of o unit s	ne-dwellin tryctures
Census tract	Block	Total	Owner occupied	Renter occupied	Vacant non- seasonal not dilap., for rent or sale	Other vacant and non- resident	Number	No private bath or dilap.	No running water or dilap.	Total	Persons room Number reporting		Occupied by non- white	Number reporting	Average monthly rent (dollars)	Number reporting	Averag Value (dollars
292	779 812 812 814 815 817	207 207 129 149 3196 1196	3 77 13 8 17 16 12 13	20 13 · 43 8 4 29 169 25	1	1 3 1 3	20492 5 92 4639 1358	9 4 7 3 6 3 3 4 4 1 2	3 3 3 3 3 1 12	225 82 44 3 1 1 3 1 8	230 568 1462 133 137	357 148 937 2	216 22 28	17 112 839 1689 15	21.41 16.99 2 12.3.37 27.66 24.87 31.87 22.50	2 4 10 4 9 8 2 6	6.2 5.7 2.2 3.6 4.1 5.5
	889 991 991 993 995 997	4 8 7 11 2 10 8 4	3 3 2 4 3 1 4 2	1557 56217	1	5	4 8 7 11 10 8 6 4 10	3 7 6 11 5 2 1 4 6	3 7 6 11 4 1	4 8 7 11 8 7 6 1	4 8 7 11 8 7 6 1	1 2 3 1 2 1	1 3 2 2	1546 56117	31.40 28.50 14.83 20.40 23.16	3 2 2 1 2	4.1
	98 99 1001 1002 1003 1004 1005 1007	11 23 25 29 20 10 13 120	6 114 18 13 3 5 5 6	5 12 11 10 5 7 4 6 13	1 2 1 1 1 1	3	11358 285 193 101 1120	73464 7832	7 2 1 3 2 6 8	11 23 25 28 18 10 119	11 23 25 26 18 10 10 11	5 5 7 4 1 1	22154	10 11 10 4 6 4 5 13	26.25 21.10 20.39 30.30 16.50 13.33 37.50 21.00	4 3 10 14 12 2 13 23	3.5 3.8 3.4 4.0 3.3
,	1089 1100 1112 1113 1114 1115 1116 1117	22 8 16 14 22 30 50 22 9	65 87 88 110 112 15	143 88 73 132 38 98 12	1	1 1 1 1 1	20 8 15 14 22 30 49 21 9	133	1 2 1 3 2 2	20 16 14 21 30 481 21 7	20 8 16 14 21 30 48 21 9	3 1 1 5 4 1 7 2	2	152 4 7 118 35 8	3 1.6 6 18.28 25.45 23.80 377.15 372.81	5 3 3 7 10 4 9	5.6 7.0 3.8 5.0 5.4 4.2 5.3 4.8
	119 130 131 132 134 135	15 21 44 21 25	6895 2	8 12 33 16 22	1	1 2	15 21 43 17 25	1 1 2 3	1 10 2	14 20 42 21 24	14 20 42 21 24	1 1 2 1 .	2 2 1	8 12 31 14 19	25.50 27.91 26.29 28.07 26.73	1	4 .3 4 .8
293	3378339 401 4423 443 445	17 20 21 15 11 15 14	1 4 7 1 4 2	66 163 14 79 124 143	1	1	7 20 21 15 11 14 14	1 6 3 1 2 7	1	70 20 15 11 14 14	70 20 15 11 14 14	24 22 13 4 3 1		6 16 12 13 7 9 11 14	30.50 29.06 26.93 37.42 18.11 27.45 26.35	3 2 1 4	6,0 4.8
	467 448 490 551 233 555 555 555	9 18 29 79 33 15 16 41 30	2 3 6 12 1 1 6 6	7512164311403436	1 1 1 1 2	1 2	9898 2782 1355 1693 9	2 4 4 19 2 1 8	1	9.8 27 762 15 16 40 38	987 7762 315 116 337	2 2 3 1	-	73 19 61 30 13 9 33 8	1 9.28 2 9.42 2 0.43 3 3.67 2 9.43 3 3.66 3 4.09 3 4.33 2 3.12	1 1 2 7 1 1 2 2	6.9
	5790234566667	2252 2252	3 25254	3 20 22 39 4	2 7 1	1 1 3	3 3 3 2 3 2 2 4 7 2 1	1 1 2 19 18	1 2 1 9	33 33 23 24 44 8	3 3 3 8 8 8 3 4 1 8	1 6 8	1	3 19 21 41 2	4 0.0 0 3 5.2 6 2 6.4 2 3 4.0 2	2 2 3	5.5
	681723768 784 887	25 H 4 1 2 1 1 2 1 1 2 1	1	16 7 2	3	1 1	25 8 4	7	6	2273	22 7 3	4		2 1 7 2	2723 29.85	1 1	

¹For renter - occupied dwelling units and vacant nonseasonal not dilapidated units for rent. ¹For owner - occupied dwelling units and vacant nonseasonal not dilapidated units for sale only.

LOS ANGELES, CALIF.

Table 3.—CHARACTERISTICS OF HOUSING FOR CENSUS TRACTS, BY BLOCKS: 1950—Con.

		A	l dwelling ar	unita by oo d tenure	cupancy		by co	velling ur ndition a ing facili	nd	. 0	ecupied o	lwelling	g unit	ia	Co	ontract i	nonthly t ⁱ	Value ² of unit	one-di structu	welling – ires
Census tract	Block	Total	Owner occupied	Renter occupied	Vacant non- seasonal not dilap., for rent or sale	Other vacant and non- resident	reporting	No private bath or dilap.	No running water or dilap.	Total		ing	_	Occupie by non white	21444		Average monthly rent (dollars)	Number reporting	1	verage value ollars)
293	97 900 109 1111 1208 1334 1334	5-823808813 5-5521	293 22412 217	205 115 155 175 2 344	1	7 1 1 1	5 3 8 1 3 8 0 8 7 3 5 3 1 1	406419227	56 21926		7 2 55	98 377 87 2 55 11	52 1 1 2 2 1 1		1	55 115475 3 3444	19.00 19.60 23.81 29.13 17.50 38.57 11.80 46.66 31.33 23.50 24.75	2 2 2 1 1 1 2 2 3 3 3 3 3 3 3 3 3 3 3 3		4.566
294	145 146 12 36 8 18 21	1 7 3 16 11 11		1.3	5	1 1	1	1 1	2	1	7333	6 3 13 9	1		3	14	1 4.3 3 1 2 % 1 4 9 9.5 0			
295	1577 890 10113 156 178 221 222	1 4 2 5 5 5 5 5 5 5 5 5 5 5 5 5 5 5 5 5 5	26 5 2 1 1 3 3 3 1 1 3 3 3 1 1 3 3 3 1 1 3 3 3 1 1 3 3 3 1 1 3 3 3 1 1 3 3 3 1 1 3 3 3 1 1 3 3 3 1 1 3 3 3 1 1 3 3 3 1 1 3 3 3 3 1 1 3 3 3 1 1 3 3 3 1 1 3 3 3 1 1 3 3 3 1 1 3 3 3 1 1 3 3 3 3 1 1 3 3 3 1 1 3 3 3 1 1 3 3 3 1 1 3 3 3 1 1 3 3 3 1 1 3 3 3 1 1 3 3 3 1 1 3 3 3 1 1 3 3 3 1 1 3 3 3 1 1 3 3 3 1 1 3 3 3 1 1 3 3 3 1 1 3 3 3 1 1 3 3 3 1 1 3 3 3 1 1 3 3 3 1 1 3 3 3 1 1 3 3 3 3 3 1 3	5 1 8 1 8 1 8 1 8 1 8 1 8 1 8 1 8 1 8 1	2 2 2 2 2 2 2 2 2 2 2 2 2 2 2 2 2 2 2 2		1 1 2 2 3 3 3 4 1 3 3 3 4 1 3 3 3 3	3 3 3 3 3 5 5 5 5 5 5 5 5 5 5 5 5 5 5 5	3 1 1 1 1 1 1 1 1 1 1 1 1 1 1 1 1 1 1 1	3 3	421 3351 31 8783655 22515	1 4 2 1 1 3 3 5 1 1 8 7 8 3 2 5 5 5 5 1 1 2 2 3 2 2 5 5 5 1 1		1 3 7 14 3 1113112	119 8 43 2 112315	9 4 9136 17 94448 8 1246	30.86 31.2: 34.8: 24.3 27.0 28.0 37.3 34.5 33.2 27.5 24.0	5 B 36 O 3505280	127 32 1 6 62062166	3.428 4.000 4.833 7.2583 5.593 5.593 5.291 5.000 7.233 5.333
	24 2 2 2 2 2 2 2 2 2 2 2 2 2 2 2 2 2 2	1 2 3 1 3 1 3 3 1 3 3 4 5 7 8 8 9 3 3	1 1 1 1 1 1 1 1 1 2 1 2 1 2 1 2 1 2 1 2	5 2 2 1 1 2 6 9 8 4	8 2 0 4 2 4 5 3 2 3 7		1 3 1 3 1 2 2 2 3	7 7 5 3 1 6 0 3		1 2	1747 35396 113 211 221 330	17 24 5 35 13 29 6 11 31 31 31 31		H 3 4 1 B 1 2222	3 1 18 1 1 1 1 2 2	8 2 2 1 4 1 3 3 5 5 7 2 3 6 6 1 3	36.	55 59 55 56 56 50 50 50	7 4 3 1 5 18 7 9 1 4	3,75 0 3,61 4 5,92 5 3,62 3 4,94 0 7,03 4,91 5,47 4,85
	4 4	1 2 2 3 4 5 6 5 6 7 8 1 1 9 1 1	9 3 7 4 2 8 2 8 2 8 2 8 2	8 1 2 0 9 2 1 1 2	9542516	1	1 1 2 2 2 2 1	9274281826	1 8 1 2 3 3 1	16 133	8 20 27 64 127 23 17 12 6	8 19 27 64 11 27 32 17		1 1 1 2	7 2 4 3 1	9 5 4 1 1 1 6	36 62 35 35 26	60 50 00 18	8 8 25 9 2 1 1 2 5 1 2 1 3 1 3 1 3 1 3 1 3 1 3 1 3 1 3 1 3	4,75 4,81 4,45 8,12 7,70 6,46 7,132 1,641 1,20
	(5) (c) (c) (d) (d) (d)	54 55 56 57 58	88 87 84 15	5 6 8 1 1 1 1 1 1 1 1 1 1 1 1 1 1 1 1 1 1	3 2 1 1 4			682864512224			6 8 1 1 2 8 2 7 2 4 1 5 2 2 2 3 2 3 2 4 1 2 2 2 3 2 3 4 4 4 4 4 4 4 4 4 4 4 4 4 4	1 1 2 2 2 2 2 2 2 2 2 2 2 2 2 2 2 2 2 2	3 1 1 5 4 5 1 2	1	1		2 1 1	33	6 10 12 12 12 12 12 12 12 12 12 12 12 12 12	1 5.5 8 6 6 1 2 5 5 2 8 8 8 6 6 1 2 9 5 6 8 8 8 8 8 8 8 8 8 8 8 8 8 8 8 8 8 8
*.		50 122 553 565 666 677 77	2 4 2 6 2 0 3 4 1 8 1 8 1 9 1 1 1 1 1 2	23 19341128997	1 51 937 11 524 3	2 1	1	223488495112 9	1 1 1 1	1 1 1	26 20 32 7 1 1 3 9	2 2 3 1 1	6 0 2 7	1 2 1 1 3 1	7 1 1 1 1 2 1 1		0 3:33 3 7 4 1 1 5 3 2 2 4 2	1.20 3.54 3.40 5.33 5.57 0.00 2.50	18 21 3 11 6 77 7	9.58 6.08 6.34 5.36 5.36 5.36 6.33 4.8

¹For renter - occupied dwelling units and vacant nonseasonal not dilapidated units for rent.

¹For owner - occupied dwelling units and vacant nonseasonal not dilapidated units for sale only.

Table 3.—CHARACTERISTICS OF HOUSING FOR CENSUS TRACTS, BY BLOCKS: 1950—Con.

		A	ll dwelling ar	units by o	cupancy		by co	velling un ndition s ing facili	ınd	Qce	cupied dwe	lling un	its		et monthly rent ¹	Value of c	ne-dwelling- tructures
Census tract	Block	Total	Owner occupied	Renter occupied	Vacant non- seasonal not dilap., for rent or sale	Other vacant and non- resident	Number reporting	No private bath or dilap.	No running water or dilap.	Total	Persons roor Number reporting		Occupied by non- white	Number reporting	Average monthly rent (dollars)	Number reporting	Average value (dollars)
295	774 775 775 778 779 812 812	3144 56122 6528 4413	192 2018 1618 144 144 142	161 131 3360 431 139 441	3 5 3 1 1 2 3	1 232	31441028593 66528593	10 3 11 1	3 2 1	31314697383 4243	3131 554 554 273 33	7 1 2 2 4 2 1 2	1 4 7 5 1 6 2	111 321 443 29 141 22 1	29.863 30.536 31.22.13 329.71 299.709 385.3	11 12 55 8 10 13	5.80 0 6.37 5 7.400 6.100 11.187 7.300 6.653 6.950
	834 845 866 87 88 991 993	17 23 36 12 26 28 17 48 9	55 155 26 24 145 45 24	1 2 8 1 1 3 2 1 1 3 3	1	1	173 36 12 26 27 17 47 85	1 1 1	1 1 1	1736 116 27 1748 86	1736 1126 2716 2717 488 26	1	1	12 8 11 2 11 3 1	27.58 37.62 41.63 33.63 51.66	53172 21445 21445 24	7.800 8.192 10.476 11.642 9.409 7.071 6.414 9.264 7.112 9.195
	94 95 96 97 98 99 100 101 102 103	16 19 20 19 17 25 29 15	13 16 19 17 14 11 23 22 14	3 3 1 5 6 2 5		3	159 208 117 116 24 28 15	1 10 11 1	1 10 10 1	169 219 1197 1175 2175	16 19 20 17 19 17 25 27 15	1 2	1	3 1 1 5 4 2 5 1	41.66 15.00 21.50 32.60	13 16 18 17 9 22 23 21	8.63 8 1 0.93 8 9.03 8 9.10 5 5.44 4 2.35 4 5 1 3.66 6 1 3.1 1 5
	104 106 107 108 109 111 112 113 114	22 42 32 10 13 12 30 23	216 312 103 112 20	1 2 10 10 5 2	1 1		22 42 42 42 42 42 42 42 42 42 42 42 42 4			2 2 8 4 1 3 2 1 0 1 3 1 2 2 9 2 2	22 8 40 32 10 13 12 29			1 1 8 10	4 9.3 7 5 6.5 0 4 2.8 0 5 0.0 0	19 27 17 10 13 12 24 20	12473 81692 11088 12900 14807 29250 13312
	1156 1117 1118 1120 1221 1223 124	27 182 15 10 14 12 19 23 12	18 15	121 14 10 14 12 19 22 11	5 46 1	1	259 1795 10 14 12 12 12 12 12 12	1	1	21 136 14 10 14 12 12 12 12 11	21 136 14 10 13 4 12 12 12 12	1 2 1 5 4 2	1 4 7	7550441922 11121 11221	1 6 3 2 2 3 3 3 3 3 3 3 3 3 3 3 3 3 3 3 3	18 12	11.255
	125 126 127 128 139 130 131 132 133	19 18 10 28 15 30 18 28 14		18 18 10 28 15 30 18 28 14 56	1		19 18 25 15 30 18 14 56			18 10 10 15 10 18 18 16	18 10 27 15 30 18 28 14	2 4 5 1 3 1 3 2	1 22 1 3 22 10	198065507646	3.1.0 3.2.4.4.2 3.0.0.0 3.2.5.8 3.2.5.8 3.3.0.0 3.2.5.8 3.3.0.0		
	135 136 137 138 139 140 141 142	11 41 36 30 59 17 29 30		11 41 36 30 59 129 30			11 41 36 30 59 17 29			11 41 30 59 17 29 30	11 41 36 30 59 17 29	4 1 1 1 3	1197 113 64	111608790 5123	30.554 32.541 33.00 33.334 32.3.57 33.40		
296	7 8 9 10 11 13 15 16 17 18	2652 277139 6638	1 2 3 1 2 1 3 1 1 1 1 1 1 1 1 1 1 1 1 1	2439 19432 1332 455 445	1 2 1 4	2 1	245246739398 658	19 29 7 3	4 1 4 3 3 2 5	255 266 153 886 617	25526538277 26577	4 3 2	3 1 1	253 180 142 6467	20.066 27.550 24.33 29.42 34.15 28.80	1 3 8 1 1 1	3.833 5.000 6.636 4.444
	19 20 21 22 23 25 26	4 0 5 H 4 6 3 B 5 O 2 4 1 3	7 20 20 13 9 14	3 8 3 6 3 6 3 0 4 0 1 0 7	3	1 2 1 4 1	40 56 46 35 49 21 13	4 2 13 2 20 12	4 2 9 2 19 11	39 63 3 5 4 3 3 9 8 4 4 3 3	7 96338 4338 12	4 2 1 2 7 4	2 1 1 2	5 3164 236 238 389 7	20.00 26.74 32.77 31.08 29.15 49.00 11.77 18.71	5 14 18 7 1 11	5,300 4,821 5,016 6,571 ,609 ,575

¹For renter - occupied dwelling units and vacant nonseasonal not dilapidated units for rent.

*For owner - occupied dwelling units and vacant nonseasonal not dilapidated units for sale only.

Table 3.—CHARACTERISTICS OF HOUSING FOR CENSUS TRACTS, BY BLOCKS: 1950—Con.

		A	ll dwelling ar	units by or	cupancy		All dy by co	velling u	nits Ind	**************************************	upied dwel		Literatur gere	The state of the s	1950 Co		ne-dwelling-
Census	Block				Vacant	Other	plumb	ing facil	ities		Persons	per	.08		renti		tructures
tract		Total	Owner occupied	Renter occupied	seasonal not dilap., for rent or sale		Number reporting	No private bath or dilap.	No running water or dilap.	Total	Number reporting	1.51 or more	Occupied by non- white	Number reporting	Average monthly rent (dollars)	Number reporting	Average value (dollars)
296	789901233456 3333333333333333333333333333333333	1180130688 444658 45545	28213075 11075 1125	8 10 17 36 285 46 39 20 34	1 4 1 4 2	1 1 4	11880365818	12 15 18 11 13 12 12 8	12 15 11 1 9 3 8 11 4	10 18 19 7 41 35 65 42 49	10 18 19 36 41 35 62 54 48	390 1032 622 1	4 6 11	785578782247394	18.57 25.80 43.51 22.70 22.70 22.70 28.9.54	2 6 9 4 8 10 10	450 5.500 5.512 5.750 5.750
	37 38 39 40 41 42 45 45 50	38 47 107 3 9 19 24 73 107	9 12 1 1 3 1	27 33 105 2 6 16 21 72 105	1 1 2 2 3 1	1	34 45 105 3 9 19 24 73 107	10 11 11 17 1	5 2 1 1 1	36 45 106 3 7 19 22 72 105	35 45 104 37 19 22 72 105	1 6 4 1 1 3 4 6	35 26 10 16 16 26	28 34 105 8 16 22 72	25.78 21.29 33.16 32.62 22.18 26.27 52.20	5 5 1	5 & 0 0 5 & 0 0
	2345678901 55555566	8 4 4 3 7 6 6 6 9 7 1 3	10 16 8 28 5 1	7 6 4 6 2 5 3 4 1 2 4 9 2 0	1 2 3 1	22 1 3 2 6 3	8633 4652 16213 2	66 49 24 38 31 9 2	57 49 24 38 21 8 21	8521 412 1147 527 3	8521 4124 1152 2	6 1 3 4 2 4 2 3	27 2 5 16 17 6	75 43 26 34 12 50 20 5	17.69 21.86 28.96 32.00 21.72 21.60 12.20	2 3 7 5 1 1	4.566 6.014 3.760
	62 63 64 65 66 67 69 71	2 11 49 4 18 2 10 6	4 7 1 1 4 2 2	5 3 9 4 1 6 4 2 2	3	1 5	7 47 4 17 8	2 7 8	2 2	10 46 4 17 5 6	8 46 4 17 3	5	1	6 40 4 17 3	50.00 30.27 36.25 27.64 40.66	1 1	
	7 4 7 5 7 6 7 7 7 8 7 9	6 3 9 9 17 1	1 1 3	1 8 7 14	2	1	9 9 15	1 9	1 . 3	6 2 9 7 17	9 6 17	1	1 1	8 9 11	6425 3450 3022 2809		
297	1234567890	4376452623333441434	1825 125 127 127 127 115	20 25 40 15 10 12 17 23 27	1 1 2 1	1 1 1 1 3	406 552 351 351 403	1599912652	1 99 1 26 32	387554 37554 3333 341 341 334	3375 3375 3375 3373 3407 4374	2 2 1 3 1 2	1 7 1 1 3 3	19851127266 2131127266	28.95 31.05 31.94 27.20 46.81 26.33 29.82 28.31 32.23	9 1 11 15 23 10 11 10 7	5.500 4.909 6.000 5.980 6.363 5.200 5.257
	1123 1134 115 116 117 118 119 120	25543565628 5528	76 199 20 8 1 16 17 8	22 16 120 15 17 4 39 32	2 3 1 1	1 3 1 1	2312255413 2552 552	19 8 16 1 1	1 8 8 8 5 1 1 2 2	9819555596 8538555596	9219 323 323 5496	4 1 3	1 6 1 3 2 4	19 18 119 15 15 15 38 316	2 6.53 4 0.44 3 9.81 2 5.68 3 4.13 3 4.86 3 4.7.3 3 8.09 4 0.1 2	137 142 124 189 7	4,083 6,8876 7,676 5,875 6,583 4,750 8,312 8,611 8,571
	2234567812 227812	29918447 2447 3423 433	12 10 7 5 9 7 9 21 14 6	17 28 14 22 35 36 26 19 17	3 1 5	1 1 1 1	29 381 26 43 47 35 40 31	6 8 1 8 1 7 3 4	6 4 1 7 1 7 2 1	298127 274435 4435 435 338	29 38 21 26 44 43 35 40 31 38	1 2	3	178 14 18 137 25 18 155	4823 2853 3321 3600 328 3378 2976 3205 3156 3545	3 1 5 4 5 11 4	5.071 4.000 11.166 8.600 11.750 8.600 6.636 9.250
	33 34 35 36 37 38 39 40	5 1 5 2 4 4 3 0 2 9 1 7 2 4 6	10 14 17 17 17 98	37 38 30 10 127 16 56	2	3 3 1	50 51 44 30 29 17 23 61	1 2 3 4	3 4	47 52 41 27 29 16 24 62	46 52 41 27 28 16 24 61	1	1	37 37 28 9 12 14 55	3 5.1 8 3 6.8 3 3 4.4 6 3 8.5 5 4 52.5 7 3 6.0 7 3 6.2 1	7 5 16 15 6 5	22.714 11.571 9.900 9.125 10.033 9.800

For renter - occupied dwelling units and vacant nonseasonal not dilapidated units for rent. For owner - occupied dwelling units and vacant nonseasonal not dilapidated units for sale only.

Table 3.—CHARACTERISTICS OF HOUSING FOR CENSUS TRACTS, BY BLOCKS: 1950—Con.

		Al	l dwelling an	units by oc d tenure	cupancy		by co	velling ur ndition a ing facili	nd	Occ	upied dwel	ling un	its		et monthly ent!	Value of o	ne-dwellin ructures
Census tract	Block	Total	Owner occupied	Renter occupied	Vacant non- scasonal not dilap., for rent or sale	and non-	Number reporting	No private bath or dilap.	No running water or dilap.	Total	Persons room Number reporting		Occupied by non- white	Number reporting	Average monthly rent (dollars)	Number reporting	Average value (dollars)
298-A	1234557890	2795 3455 330445 347	2135 1135 1235 1135 1177 1177 24	26 28 14 16 17 28 20 22	1 1 1 2	1	27955704597 4237			293570 294576 2546	269 405 330 425 345 46		1	26683 117 1298 221	4 5.8 3 5 0.4 2 4 7.0 0 4 2.8 4 4 4.7 5 4 7.1 0 5 3.0 7 4 9.0 9	20 8 8 15 17 10 9 14 12 17	7.75 12.06 10.26 11.76 12.06 11.96 11.96 11.96
	1123 1134 1156 1178 1190	18654329 54329 3333124	11 24 18 45 21 22 23 16	7 11 16 9 22 11 17 8 14	1	1 2	1855 3554 432 339 332 14	2	2	185 334 543 339 330 14	18 35 34 43 32 38 31 30			7 11 15 21 21 17 14 2	69287 47.46 52.71 4428 4428 4426 4436 5436	8 21 13 41 16 17 17 17	110 107 100 100 99 81 113 115 167
	22345678990	27 30 30 28 27 21 40 12 16 27	175292250849 12214849	9 4 8 8 5 5 5 4 1 8		1 1 1	27 29 30 27 227 20 39 126 27	2 1 1 1 1	2 1 1	26 29 37 27 20 40 125 27	268307 26039 1257		1	9.48855 417	42.77 35.25 42.75 45.12 48.20 58.60 8 3.50 5 2.28	15197 1979 1187 1187 115	12,4 10,5 8,1 10,7 10,4 10,7 15,5 16,0 12,3
	31 32 33 34 35	22 31 26 17 23	15 23 21 17 20	6 7 4 3		1 1 1	22 29 26 17 23	2 3	3	21 30 25 17 23	21 30 25 17 23		1	6 7 3	3 6.0 0 3 0.5 7 5 3.3 3 5 1.0 0	14 20 20 17 19	7.6 8.4 9.3 16.2 12.9
298-8	123455678910	29 456 3363 557 326 44 28	20 12 14 18 7 14 16 19 11	9 32 22 18 44 23 146 30	2 1 3	1	2455 33137 3353 3448	1	1	944661705 3355705 448	836617 33557 336418	1 1 1 1		8 31 22 16 43 22 14 32 10	37.87 41.32 41.81 51.87 37.85 40.27 41.64 37.85 39.84 46.30	15 7 11 14 10 12 16 8	10.5 10.5 10.5 10.5 9.7 10.1 9.8 7.8 8.9
	1123 1145 1156 117 118 120	33 463 38 45 58 40 55 65	17 17 12 21 14 10 13 9 14	168 281 117 30 47 29 32 47	1 1 2 1	1 2 4 1	32443 4437 558 335 564	1 2	1 1 2	353845778463	322 227 442 37 444 57 37 463	2	1	12505063917 45077	3 9.3 5 3 5.4 0 4 8.0 0 3 3.5 3 4 3.6 6 3 5.8 1 4 1.5 2 3 3.3 7 3 4.4 5 3 6.5 5	14 12 74 18 66 66 48	11.5 10.0 8.0 10.2 9.3 7.6 5.6 10.5 8.3
	23455 22567 2290 23333	35115 3535 3546 355 4633	18 19 20 17 3 8 14 10 6	20 31 11 17 27 57 24 40	1 1 2 1 1 1	1 3	381 351 334 3544 6351	3 2	3 1	380 334 35 417 384 49	37 530 34 35 41 632 49	1		20 31 7 18 17 25 8 25 39	3 4.50 4 3.57 4 3.57 4 4.22 3 8.64 3 5.55 3 4.9 3 3 6.0 0 3 4.7 4	14 15 18 11 36 12 63 2	8.1 7.7 7.9 8.7 6.4 7.5 7.8 1 0.3
	334 355 367 338 39 40 412	588033883357881	188 26 21 22 15 16 12 14 15	379 233 1 6 234 534 35	1 1 3 4	1 1 1 3	587 4493 3369 465 40	1 2 3	2	557 479 330 330 566 48	547 479 330 555 479	1 1 2 3 3 3	1	3881 186 2346 355 35	3 3.1 7 3 4.67 3 8.80 4 8.41 4 5.50 3 6.23 3 0.71 3 3.52 3 5.3 2	10 10 19 20 10 67 91	5.4 7.6 7.0 8.6 7.0 8.3 6.8 7.1 9.1
	4 3 4 4 4 5 4 6 4 7 4 8 4 9	56 33 35 54 44 39 42	21 11 20 22 16 28	33 21 21 34 22 20 13	1	2 , 1	5 4 3 3 3 5 5 3 4 4 3 9 4 2	5 1	5 1	5 4 3 2 3 5 5 4 4 4 3 6 4 1	5 4 3 2 3 5 5 4 4 4 3 6 4 1	1 1		31 22 21 33 21 20	3 3.1 6 4 6.6 3 5 5.7 6 3 4.1 2 3 8.5 7 3 9.3 0 3 7.6 9	15 6 4 12 19 9	8.1 9.6 8.2 8.7 6.8 8.5
299	3	1															

¹For renter - occupied dwelling units and vacant nonseasonal not dilapidated units for rent.

²For owner - occupied dwelling units and vacant nonseasonal not dilapidated units for sale only.

Table 3.—CHARACTERISTICS OF HOUSING FOR CENSUS TRACTS, BY BLOCKS: 1950—Con.

		A	ll dwelling				All do	welling u	nita ind		upied dwei	- Miles Citizen			1950 — Co	Value of o	ne-dwelling-
Census	Block				Vacant	Other	plumb	ing facil	ities		Persons	per	146		rent1		ructures
tract	Поск	Total	Owner occupied	Renter occupied	non- seasonal not dilap., for rent or sale	vacant and non- resident	Number reporting	No private bath or dilap,	No running water or dilap.	Total	Number reporting	1.51 or more	Occupied by non- white	Number reporting	Average monthly rent (dollars)	Number reporting	Average value (dollars)
299	456 789 1011213	27364853303 863	4 2 2 3 7 12	2 3 1 4 1 1 1 0 3 3 2 7 6 3 7	2 1 6	1 4 1	5315982372 28217 76	13 49 48 38 27	12 39 23 33 165	273548 23227 756	273548 2329 2329 755	2 1 2 2 4	3 1 1	20 24 31 21 61 3 61 3 61 3	2 4.7 5 3 0.3 3 2 7.1 9 2 4.7 1 2 4.3 3 26.66 3 23.7 3	1 1 1 5	9.300 7.583 6.250
	1456 156 177 199 201 223	5855191890 3834586535	11 10 21 12 18 19 10	21239 1239 4250 2296 336	3 1 1 3 3 2 3	3 1 1	3255992189 5534	3 2 1 3 1 9 2 1 2	2 1 6 2 1	32241 4486 5519 47	31 22 34 41 48 267 570 539	1	1	22 11 14 29 49 27 41 328 37	35818 357755333 3577683339748 3575533186 357553166	5 6 14 6 10 8	7.100 8.333 6.242 6.000 7.666 6.680 9.875
	24567899012333333	554377685557 457376	1762 7919 144 1342	36 37 1 28 36 36 22 45 41	1 6	1 1 1	55437344557506	8 9 5 8 3 2 1 2 1 2	7 2 2 5 2 4 7	5533774577593	5333 77 474 735 58	1241112	-	36 37 1 27 36 61 22 50 36	33,94 28,64 27,11 31,00 29,44 32,27 38,83	14 7 1 6 14 10 7	9.821 6.285 8.333 7.571 8.300 8.171 6.457 8.206 7.777
	3567 357 339 401 423	2 4 8 1 1 5 3 3 9 7 3 3 5 7	1 1 5 15 17 20 17 27	2 5 6 7 7 5 9 1 1 4 1 9 5	1 2 4 2 3	1 1 1	22 8 11 35 42 9 31 36 39	26 31 22 23 6	2 2 2 1	236 112 322 429 243 3467	2 3 6 1 1 2 2 9 8 4 6 5 7	1 1 2 2	2 1	214 595 125 126 125 125	37.57 18.50 38.50 34.36 35.60 29.44 40.08 330.90 33.90	1 3 8 11 19 8	9.333 7.187 6.581 7.227 9.947 6.625
	44567801235 55555555555555555555555555555555555	18845 335 2288 356 49	7 22 15 9 10 10 12 6 2	768 150 177 239 39	1 1 4	1 2	188 334 228 351 49	1		133340735469	14 33 33 23 20 7 32 45 49		1 5 1	116 18 14 14 18 18 42 38	26.45 35.18 29.83 38.71 35.80 33.14 37.57 18.50 33.31	5716683623	5.6664 5.7664 8.7650 5.7500 7.3660 6.7500 5.500
	5 6 5 7 6 0 6 1	75 21 10 3	6 5 3 1	57 16 7 1	8	1	75 81 9 2	7	5	63 21 10 2	63 21 9		1	65 16 5 1	4246 4275 960	1 1	
300	123 4567 89 10	46 40 46 41 441 27 28 16 17	141 199 199 180 263 145	3 0 17 27 213 11 4 22	1 1 1	1 1 2	46 40 46 41 431 28 28 15	3 2	2	4 4 4 4 4 4 4 1 3 1 2 7 7 1 6 1 7	444 3846 4041 31 2627 1517	1 1		53	39.68 28.78 48.54	61114355333	6.750 9.636 8.636 7.142 8.192 10230 11240 10217 15110
	1123415617690	222 221 3414 337 533	21 20 19 22 17 16 23 15	139 235 166 278 47	1 2 4 2	1 1 1	212221 2221 344 355 553 5	1 1 1	1 1 1 1	21 22 31 22 31 33 35 55 12	21 22 31 40 32 31 50 50	1 1 1	1	18 26 9 46	37.00 36.95 58.17 34.38 37.73 46.11 38.80	20 14 12 11 14 19 8	13.605 11.5221 10.1157 6.1666 8.4521 10.2875 8.875
	1234567890 2222223	3 8 8 9 3 2 6 5 2 6 5 6 5 6	1242 1259552 12222 26	264 17 57 275 11	1	1	347 233 221 46 316 326 36	7 1 1	1 1	3 6 8 9 9 8 2 8 6 9 8 6 3 6 8 8 8 8 8 8 8 8 8 8 8 8 8 8 8 8	2 2 4 6 3 0 2 6 2 3		2	16	34.40 89.50 45.00 39.16 40.59 52.50	15 7 16 13 14	6157 7568 10856 9692 94177 12199 12309 9333
177.	31	8.8	26	2	1 2020	meanal no	2 8	ted unit	.for ren	28 	28			2	2	26	11.730

For renter - occupied dwelling units and vacant nonseasonal not dilapidated units, for rent, For owner - occupied dwelling units and vacant nonseasonal not dilapidated units, for sale only.

Table 3.—CHARACTERISTICS OF HOUSING FOR CENSUS TRACTS, BY BLOCKS: 1950—Con.

		Al	l dwelling an	units by oo d tenure	cupancy		bv co	velling un ndition a ing facili	nd	Occ	upied dwel	ling uni	its		et monthly ent ¹	Value ¹ of o unit st	ne-dwelling- ructures
Census tract	Block	Total	Owner occupied	Renter occupied	Vacant non- seasonal not dilap., for rent	Other vacant and non- resident	Number reporting	No private bath or dilap.	No running water or dilap.	Total	Persons room Number reporting		Occupied by non- white	Number reporting	Average monthly rent (dollars)	Number reporting	Average value (dollars)
300	334 334 356 37 390 411	347742335 112335 124356	243386 99187 116	103 145 52 1247 273 18	or sale	1 1 1 1 1 1	3477 1423 1233 4355 436	2	1.	3467 1111 1224 346 434	346731 11124346 43464	1 1 1 2 2 2	1	10 13 45 55 120 23 23 18	4 8 7 6 7 5 7 8 7 8 7 8 7 8 7 8 7 8 9 7 8 9 8 7 8 8 7	19 19 3 7 6 13 5 4	9.615 6.973 6.5000 9.916 7.561 6.200 6.59
	42 43 44 45 46 47 48 49 50	16 15 33 38 31 32 12 31 30	135 18 22 237 110 120 20	3 15 16 8 13 1 1 1 19	1	1	165 338 338 332 122 330	1 2 3	3	165 338 331 330 111 221 29	165 338 331 330 111 231 29	3 1 1	2	3 14 16 8 11 1 6	3 8.0 0 4 4.2 1 3 9.5 6 4 4.1 2 4 6.4 5 4 0.0 0 3 8.2 7 4 4.0 0	12 15 18 20 14 10 14 15 17	9.458 8.0005 6.520 6.005 10.055 10.566 7.705
	5534 5555 5555 555661	31 29 18 60 27 33 30 29 33	171 8 133 133 142 27	14 8 9 47 12 18 8 2	1 1	1	31 29 16 56 27 33 30 29 33	1 1 1 2	1 1 1	31 29 160 28 32 30 29 33	319 196 158 31 309 33	1 1 1 2		14 8 8 43 11 19 13	43.78 45.87 46.87 35.11 38.72 32.57 65.00 40.15	1965278462 12121	6.013 7.845 7.800 5.681 6.826 7.198
	8345678902 666666677	30 23 133 555 225 27 33 47	16 14 52 22 23 23 25 26	13 109 2 1 1 13 13 31	1 1 R 1	1 1 1	30 23 132 555 21 25 27 33 46	1 1 2 2	1 22	292 115 215 225 236 340	292 112 154 25 26 33 460	1 1 1 1 1 1 1 1 1 1 1 1 1 1 1 1 1 1 1 1		1366 126 21 1330 4	28.38 40.83 32.03 41.38 44.30 26.33 39.50	163520 52040 110695	6.567 5.657 16.000 9.063 10.533 9.633 4.955 6.633 4.800
	777567777777777777777	26 18 18 15 20 34 42 40 12	17 17 9 15 16 33 38 39	9 1 3 3 1 2	1	1 1	26 18 9 15 20 34 42 40	1	1	26 18 9 15 19 33 41 40 12	26 18 9 15 19 33 41 40	1 1 1 1		9 1 1 3 1 2	37.00 66.66	14 16 9 15 16 32 38 39 10	6.52: 8.93: 8.72: 9.03: 14.512: 10.96: 9.23: 9.07
	83 84	5 A 1 5	5 2 1 3	8 6			5 8 1 4			58 15	5 B 1 4			6 2	7 0.8 3	5 2 1 3	9.26 9.19
301-4	123701231141516	26 76 133 1 94 66 7	1 2 7 3 6 7 9	5 47 101 1	29 30		5 76 131 9 4 6 7	1	3	6 47 103 8 4 6 7	6 47 103 8 4 6 7			75 131 1	21.75 71.00 64.74	1 6 3 6 7 9	8,283 8,200 8,916 8,647
	17 18 19 20 23 23 24 25 28	3 4 6 11 4 9 3 10 10	2 4 6 10 4 9 3 10 8	1 2		1	3 4 6 11 4 9 3 10			2 4 6 11 4 9 3 10	2 4 6 10 4 9 3 10	1		1 2		24 69 4 9 3 10 8	10,47 10,83 14,38 17,62 12,61 10,00 11,90 12,75
	29 30 31 32 34 35 36 37 38	10 7 8 8 15 13 4 3	977 785 121 1437	1 1 1 1 3	2 1	1	10 7 8 8 5 15 12 4 3	No. of the second secon		1078885513	107 88 55 13 12 43		1	1 1 1 4	67.50	8 7 6 8 5 13 11 4 3	12.12 10.00 11.25 11.73 11.53 9.81 10.85
	4 1 4 2	1 0 1 2	10 11	1			10			10	10			1		10	13.85

¹For renter - occupied dwelling units and vacant nonseasonal not dilapidated units, for rent. ¹For owner - occupied dwelling units and vacant nonseasonal not dilapidated units, for sale only.

LOS ANGELES, CALIF.

Table 3.—CHARACTERISTICS OF HOUSING FOR CENSUS TRACTS, BY BLOCKS: 1950—Con.

		A i	l dwelling an	units by oc d tenure	cupancy		All dy by co plumb	velling ur ndition a ing facili	nite nd ties	Occ	cupied dwe	lling un	its		et monthly rent ¹	Value ² of a unit at	ne-dwelling- ructures
Census tract	Block	Total	Owner occupied	Renter occupied	Vacant non- seasonal not dilap., for rent or sale	Other vacant and non- resident	Number reporting	No private bath or dilap,	No running water or dilap.	Total	Person roo Number reporting	1.51	Occupied by non- white	Number reporting	Average monthly rent (dollars)	Number reporting	Average value (dollars)
301-A	4 3 4 4 4 5 4 6	17 11 18 29	15 11 15 23	2 3 6			17 10 18 29	1	1	17 11 18 29	16 - 11 18 29			1 3 5	6666 5660	12 11 15 21	11458 13636 10666 14761
301-8	1267899 1023114	7 4 1 29 4 7 3 5 17 9	2 7 4 3 5 11 7 9	71 82 7		1	74 28 4 7 3 5 17 16	1	1	73 294 73 57 19	72 26 3 7 3 5 17 19	3		6B 21 7 62 7	75.92 3928 49.00 30.66 42.85	4 3 3 5 8 7 8	6.000 17.333 13.833 10.100 6.187 6.857 11.062
	156 117 118 190 221 223 24	11 71 139 439 235 331	97722219318 21816	2 4 9 1 1 1 1 1 1 1 1 1 1 1 1 1	1 1 2	3	117 119 139 439 226 350 11	1 3	1	11 7 11 36 43 26 25 34 29	1 17 1 1 3 4 2 5 5 3 4 9 1		1 1 1 1 1 1 1	21	52.75 33.44 40.42 30.38 39.26 34.81 32.37 33.00	87 65 25 110 7 22 18	8.312 10.7114 7.003 5.633 8.200 5.904 5.7583 7.125
	888890123 888833333333333333333333333333333333	7 16 11 9 15 19 46 43 23	6 12 7 6 5 9 6 19 17 8	122 4399 354 13	1 1 1 1 1 1 1	1 1 1	7 16 11 15 19 46 43 23	1 1 1 1	1	7 14 11 9 14 18 9 44 41 21	14119		1 2 1 1 1 2	1 1 4 3 10 10 2 2 2 4 14	5 8.7 5 3 9.0 0 4 9.2 0 2 8.8 0 4 0.0 0 3 6.7 6 3 2.1 2	5 3 5 5 13	9,833 7,875 10,285 10,285 10,330 61,461 4,909 7,000
	367339 37839 41243 4434	3 4 3 9 4 1 1 7 1 1 4 9 2	9 26 4 4 6 9 3 2	2 4 1 3 7 1 2 1 6	1 1 1	-	34 39 4 11 7 11 4 9	3 8		3 3 3 9 4 1 1 1 1 1 1 1 4 6 6 6 6 6 6 6 6 6 6 6	1:	7	1	25 11 7 1 2 1 6	38.81	184225831	4,916 5,000 5,000 8,900 11,375 8,666
	4 5 4 4 7 4 8 9 5 5 1 5 2 5 3	4 21 26 20 18 43 43	10 16 11 6 11 15	9 8 1 2 2 6	2		26 18 18 3 43	1 1	2 1 1	1 1 1	1 2 1 1 1 3 4 1 1	5 9 8 3 1	1	1 1 1	4 0.55 4 4.05 6 8.06 7 4 4.8	1 5 1 5 9 3 1 1 1 1 0 5 5 5 5 5 5 5 5 5 5 5 5 5 5 5	9.18 H 22.000 13.050 9.300
	5 5 5 5 5 5 5 5 5 6 6 1 2 3 4 6 6 6 6 6 6 6 6 6 6 6 6 6 6 6 6 6 6	3 6 7 0 2 7 2 7 2 8	3 17 10 11 16 18	1 21 25 25 25 25 25 25 25 25 25 25 25 25 25	1 6	1	3 8 3 6	1 1		3 6 2 1 2	4 8 3 5 3 6 2 8 8 6 2 5 5 5 5 6 2 5 5 6 6 7 2 7 2 7 2 7 2 7 2 7 2 7 2 7 2 7 2	4 8 5	1	1 2 5 1	5 58.0 8 45.7 8 3.8 4 56.2 7 47.0 37.9	0 1 6 7 0 1 6 5 0 1 6 0 1 7	10.727 8.785 11.333 9.750 8.275 7.450
	6 4 6 5 6 6 7 6 6 9 7 1 2 7 7 2 7 7 2 7 7 2 7 7 2 7 7 2 7	3 8 3 4 4 5 3 3 3	1 1 2 3 5 5 6 5 6 5 6 6 6 6 6 6 6 6 6 6 6 6 6		5 4 1 3 3 3 3 3 4 4 4 4 4 4 5 6 4 7 8 7 8 8 8 8 8 8 8 8 8 8 8 8 8 8 8 8	1	37	7 9 8	L :	3 4 5 3	8 5 2 7 4 4 9 2 2 2 3 3 3	685279223	1	2 2	6 47.5 28.7 3 36.0 43.5 37.4 5 37.8 3 38.5	5 0 1 0 2 1	1 1.666 4 20.750 4 21.250 1 9.000 3 11.000
342-		2 2 3 1 1 1 1 1 1 1 1 1 1 1 1 1 1 1 1 1	9 2 2 2 2 3 7 1 1 1 1 1 1 1 1 1 1 1 1 1 1 1 1 1 1	5 7 5 6 8 7 8 5			1 2 3 1 1 1 1 1 1 2	9 7 8 6 0 9	1	1 2 3 1 1 1 1 1 1 1 2	97168799	7977168169915	1	1	5 5 2 3 5 5 9 3 5 5 9 3 1 7 8 3 1 1 1 1 1 1 1 1 1 1 1 1 1 1 1 1 1 1	53 2 50 2 1 1 1	2 12.36 7 11.50 4 11.20 6 11.98

¹For renter - occupied dwelling units and vacant nonseasonal not dilapidated units, for rent.

¹For owner - occupied dwelling units and vacant nonseasonal not dilapidated units, for sale only.

Table 3.—CHARACTERISTICS OF HOUSING FOR CENSUS TRACTS, BY BLOCKS: 1950—Con.

		Al	i dwelling	units by oo d tenure	cupancy		by co	velling un ndition a ing facili	nd	Oce	cupied dwe	lling un	its		ct monthly rent ¹	Value ² of a unit s	ne-dwelling- ructures
Census tract	Block	Total	Owner occupied	Renter occupied	Vacant non- seasonal not dilap., for rent or sale	Other vacant and non- resident	Number reporting	No private bath or dilap.	No running water or dilap.	Total	Persons room Number reporting		Occupied by non- white	Number reporting	Average monthly rent (dollars)	Number reporting	Average value (dollars)
3 4 2 - B	112 123 114 115 116	22 24 22 24 23 24 23	22 22 22 22 21 9	8 8 8	The state of the s		224 224 234 239	1	1	2 2 2 4 2 2 2 4 2 3 9	2242 2243 222 222 229	1	1	1		22 22 21 21 9	11.136 11.776 11.386 11.599 11.309
364-8	1234567890	26 37 37 29 19 11 11 27	25 74 22 26 19 11 11 27	1 2 1 3	18	1	252 763 269 111 276			252 763 239 116 117 119	24 32 76 23 26 19 16 11 27			1 1 2 2	8 8 <i>.</i> 9 4	25 30 74 22 24 19 16 11 27	14.55 14.43 14.55 14.55 14.58 14.58 14.58 14.58 14.58 14.58 14.58
	11 12 13 14 15	13 17 3 405	12 16 3 8 2	394 5	3	1	13 17 3 405 6	4 3	1 3 3	12 15 3 402 7	12 16 3 401 6	1	1	388	73.57	12 14 3 4	16.58 15.83 17.00 17.75
365-8	1 23 4 5 67 89 10	7 11 43 37 32 23 37 36 15 1207	7 1436 332 332 331 2	1 1 2 3 1 11 2 3	7 2	10	7 11 43 37 32 23 36 36 15 1167	3	3	711372 3372 33765 1125	7 113 37 323 237 35 15 1111	2	1	1 2 2 1 1175	8642	7 11 43 36 31 22 35 31	17.57 15.45 15.08 15.44 16.06 15.72 12.82 12.82
	11 12 13 14 15	20 20 23 27 14	18 19 23 26 13	2 1 1			20 20 22 27 14			20 20 23 27 14	19 20 23 27 13			2 1 1		18 19 23 26 13	15.50 13.73 13.91 15.03 14.76
367	1 2 3 4 5 6 7 8 9	19 16 19 53 35 20 31 65 81	195 195 196 299 198 2430	1 651 33 18 39	1 2	1 2 2	11693501041 55522368	22 1112	2 2 1 1 1 2	96924019 1553229 67	196 192 192 300 209 209 7			1 5 4 1 2 3 16 36	97.40 35.25 91.66 64.93 51.86	7293898455 1114232 232	13.00 12.04 13.26 13.63 12.41 11.07 12.18 11.69 12.26
	11 12 13 14 15 16	69 669 88 27 8	22 20 28 22 47 23	47 43 41 56 39 3	1 2 9	3 1 1 1	68 65 67 78 88 27 84	4 2 2 4 1	22 4	69 63 69 78 86 26 74	68 63 69 78 86 26 74	1 1 1		42 41 38 54 36 371	4 4.09 5 1.36 3 6.65 4 4.37 4 4.27 6 8.33 8 7.66	8 14 19 11 28 21	9.75 9.82 10.08 12.63 10.26 10.80 12.50
384-8	13 4 55 67 8 9 10 11	29 121 67 63 137 67 64 68 58	26	30 66 63 137 64 66 67 57	1 1 1		291 661 1663 635 665 665 57	2 1	2 1 1	29 120 673 137 664 68 58	29 118 66 62 137 63 64 66 58			1 119 662 1377 636 664 666	67.78 75.50 73.48 70.20 73.49 74.31 75.35 75.15 77.37		16.53
	125 18 19 20 32 33 34	65 68 67 407 67 93 4	1 1 5 9	65 687 400 66 80 499	5 8 1	1	64 666 566 407 65 93 4	4	4	65 68 67 401 67 85 4	64 68 66 362 66 85 4 1.08	1 2		657 666 3866 76 4	7 4.60 8 0.04 7 4.50 7 0.99 7 5.51 4 9 2.3 6 0.25 5 3.9 2		
517-8	1	512	21	491			504	9	6	512	5 O B	8 1	363	490	37.61	12	7.05
517-C	1	56	5 2	4			5 6	3	3	56	5 6		5 5 4	4	38.75	50	7,92

'For renter - occupied dwelling units and vacant nonseasonal not dilapidated units for rent.
'For owner - occupied dwelling units and vacant nonseasonal not dilapidated units for sale only.

LOS ANGELES, CALIF.

Table 3.-CHARACTERISTICS OF HOUSING FOR CENSUS TRACTS, BY BLOCKS: 1950-Con.

			All	dwelling t	inits by oc d tenure	cupancy		by con	velling un ndition a ing facili	nd	Occ	upied dwe	lling ur	nits	С	ontract rer	monthly nt1	Value* of or unit st	ne-dwelling- ructures
Census tract	Block		'otal	Owner . occupied	Renter occupied	Vacant non- seasonal not dilap., for rent or sale	and non-	Number reporting	No private bath or dilap.	No running water or dilap.	Total	Person roo Number reporting	1.51	Occupi by not white	- Lynn	nber rting	Average monthly rent (dollars)	Number reporting	Average value (dollars)
17-C	2 3 4 5 6 7	5	38 95 39 26 43 70	37395 3359 224	1 49 1 13 44	2 2	1	38 94 39 26 43 69	2	1	38 92 39 26 42 68	38 92 39 26 42 67	1.0		5	1 49 1 13 42	4 9.3 0 5 1.6 9 4 8.5 0	3689 339 252 252	8.608 8.215 8.730 7.975 7.976 8.000
5 5		7 8 9	2 2 3 1 1 7 5 9 1 1 2 7 1 2 7 4 2 7	1 4 4 5 6 3 1 4 7 111 127 31	641136	1 1 3	5 1 1 1 1 3	214 116 59 133 127 427	34 2 1 1	2321	210 97 74 17 13 11 16 36 37	207 9 7 4 17 13 11 16 35		9112221		4951136 396	4 3.1 2 4 9.60 6 3.3 3 5 6.6 6 5 9.6 6 5 2.6 6	12563471259	10,987 12,480 8,500 12,214 8,142 10,154 6,941 9,256
	111111111111111111111111111111111111111	1 2 3 4 5 6 7 8 9	8 3 2 1 3 0 4 6 1 8 2 0 1 4 1 1	491 152 238 238 1996	8 4 6 5 13 14 3 14 3		26 1 3 3 1 1	82 21 30 39 46 18 20 14	1 1 2 4 1 1 1 1	1 2 1 1 1 1 1	57 51 27 36 42 16 20 13	20	5	1 1 1 1		8 4 6 5 1 1 5 1 1 1 4 5	4 6175 4 6773 4 6773 4 6430 4 6433 4 1446 5 1463 5 1463 5 1463 5 1463	1 12 19 18 22 9	9,945 7,98 9,666 7,77 8,65 7,17 7,94 6,90
	2 2 2 2 2 2 2 2 2 2 2 2 2 2 2 2 2 2 2 2	- 1	1555 1355 1355 1497 473	10 26 39 12 10 24 28 22 14	1 8 1 6 2 0	2 1 3 3	a	34 5 10 32 14 44 48	3	2 1 3 2 3	15	1 2 1 4 4	5 5 5 7 8 4 8	2 3 1 1		17 19 19 19 19 23	4 0.5 0 4 5.8 8 6 3.2 3 5 8.7 8 4 2.3 4 5 0.0 0	23 3 9 8 6 20 20 4	9.00 17.83 7.27 6.50 11.57 6.94 9.02 9.03
	3,7,7,7,7,7,7,7,7,7,7,7,7,7,7,7,7,7,7,7	31 32 33 34 35 36 37 38 39 40	185 360 336 336 418 88	11 16 29 21 19 27 31	15	3 1 7 2 3 2 7 5	,	3 4 5	1 1 4 3	1 1 1 1 1	2 2 2 3 4 4 2	2 2 3 3 3 7 2 3 5 4 4 4 4	6 7	1 1 3 2	1	7 8 7 6 7 7 1 5 9 1 0		5 13 8 27 7 17 8 28 21 21	10.38 10.21 7.72 8.89 10.75 9.59 7.97 8.73
		412344567449	317 277 191 3042 551	1917	7 1 1 1 1 1 1 1 1 1 1 1 1 1 1 1 1 1 1 1	0 3 3 3 4 4 4 3 3 8 7 8	1	1 31 1 1 1 1 1 1 1 1 1 1 1 1 1 1 1 1 1 1	7 1 1 1 1 1 1 1 1 1 1 1 1 1 1 1 1 1 1 1		1 1 2 1 4 1 4	5 7 8 1 1 1 8 9 1 6 6 6 6 6 6 6 6 6 6 6 6 6 6 6 6 6 6	8 7 8 1 8 9 0 16 9	1 1 2 1	1	9 7 24 4 3 8 8 1.7 2.6	4 5.5 37.5 53.7 4 8.3 5 7.1 4 2.2 5 5.4	7 1 0 1 5 3 2 1 2 5 2 2 1 4 1	53 7.56 7.56 7.55 10.56 7.55 9.31 7.43 9.3
		51 553 554 557 557 559	47 36 36 11 16 11	2 2 3 3 3 3 3 5 1 1 1 1 1 1 1 1 1 1 1 1 1 1	3 2 1 1 1 3 7 5 2 7	33 64 13 55	5 2	2 4 3 1 1 2 2 5 1 3 1 1 1 1 2 2 1 1 1 1 2 2 1 1 1 1 2 2 1 1 1 1 2 2 1 1 1 1 1 2 2 1 1 1 1 1 2 2 1 1 1 1 1 1 2 2 1	4 4 8 1 5 1 8 2	2	1 3 2 2 4 5 1 1	54916062	445 354 57 116 116 118	2 1 3	1		9 36.2 5 41.4 7 48.8 3 56.6	2 1 35 1 66 1 75 60 00 75 1	5 7.2 8.0 9.6.7 2 7.6 7.8 6 7.9 1 0.3 8 6
		60 623 656 666 666 667 77	2 4 4 3 3 3 5 6 3 4 2 4 2 4 2 4 2 4 2 4 2 4 2 4 2 4 2 4	6 2 2 2 0 1 1 1 0 3 1 0 4 1 1 1 1 1 1 1 1 1 1 1 1 1 1 1 1 1	8 1 0 1 1 7 1 7 0 2 6 8 3 7 1	6771521059	3 1 2 2 1 2 2	2 4 1 4 2 2 1 3 6 5 1 3 2	6 0 9 0 4 7 9 8 3 3	1 2 1 3 2 3 3	2		4 4 3 8 3 8 2 7 2 2 3 2 3 2 3 3 3 2 3 2 3 2 3 2 3 2 3 2	1 1 3 1	1	1 2 2 3	9 58. 7 44. 1 35. 5 40.	63 1 28 1 00 1 00 1 28 5 4 4 0	8.8 14.5 7 6.6 10.7 10.7 10.7 10.7 10.7
		71 72 73 74 75 77 78 78 80	1 3 1	3 2 9 4 7 5	4 37 4 2 2 1 2 1 2 1 1 2 1 1	55122493	1 2 1 1	3 1 2 1 2	319253530	1		3 12 9 3 4 12 3 5 14 10	3 11 9 3 4 11 36 14 10	2		1	5 44 2 2 3 40 12 48	0.00 0.00 0.41 0.33 0.00	3 30 k 4 14 k 3 2 2 7 8 8 8 6 9 6

For renter - occupied dwelling units and vacant nonseasonal not dilapidated units for rent. For owner - occupied dwelling units and vacant nonseasonal not dilapidated units for sale only.

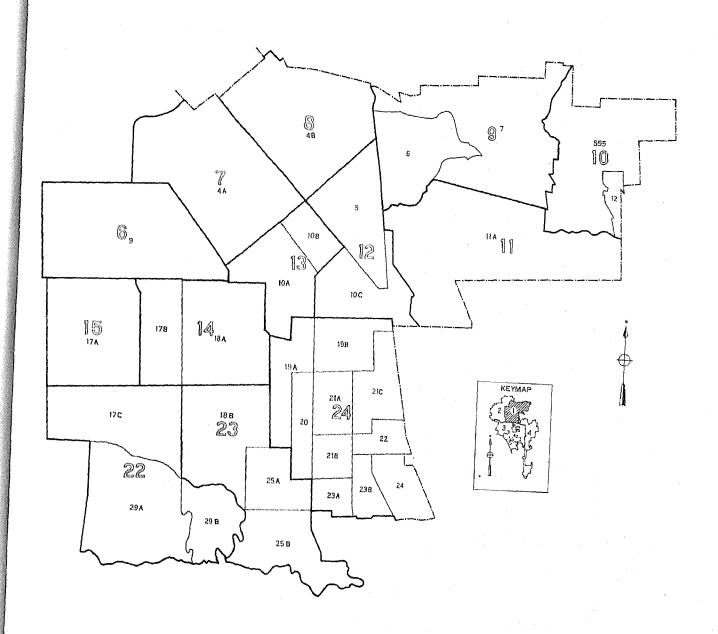
Table 3.-CHARACTERISTICS OF HOUSING FOR CENSUS TRACTS, BY BLOCKS: 1950-Con.

Francisco de la composição		Al	l dwelling :	units by oc d tenure	cupancy		by co	velling u ndition a ing facili	ınd	Occ	upied dwel	ling uni	ts		et monthly ent ¹	Value ² of o unit s	ne-dwelling- tructures
Census	Block				Vacant	Other		No	No		Persons roon		Occupied		Average		Average
tract	Block	Total	Owner occupied	Renter occupied	seasonal not dilap.,	vacant and non-	Number reporting	private bath or dilap.	running water or dilap.	Total	Number reporting	1.51 or more	by non- white	Number reporting	monthly rent (dollars)	Number reporting	value (dollars)
5 5 5	H123 H34 H55 H67 H89	7 1 5 0 1 2 1 2 4 2 5 6 2 6 2 0	1 1 7 3 5 5 9 2 3 1 4 1 7 1 7 1 7	3 3 5 9 11 26 9 3	3 1 2 1 1 1 1	7 1 2 1 3 2 1 1	7 1 3 3 1 0 1 2 2 3 5 0 2 6 2 3	24 659522	1 1 3 4 2	7 1 4 0 3 1 0 2 0 4 9 2 3 0 2 2 1	7 137 3 10 9 20 493 230 21	3 1 1 3 1		3 21 15 10 11 27 10 3	3 4.0 0 4 2.6 1 5 4.6 0 3 7.7 1 5 4 0.2 5 3 7 0.2 5 3 8 0.7 5 3 8 0.7 5	2053 5 66 152 125 15	8.799 8.833 8.300 7.416 7.700 5.691 4.646
	90 912 933 945 967 989 100	23 28 136 126 143 446 362 21	17 6 8 8 16 12 16 30 17 31 8	2 2 5 6 9 2 6 4 1 4 6 3 0 1 2	1 1 1 1 1	1 2	27 136 25 140 446 33 61	2 1 1 4 3 3 16 2	1.	283 114 254 444 360 20	27 13 145 214 214 33 60 20	1 1 1 3 3 1 1 2		2 2 6 9 1 20 13 17 30 13	37.63 59.50 48.66 47.50 44.46 50.70 42.10 42.53	35 55 111 73 121 25	8.166 11.000 10.700 11.876 14.272 8.265 11.660 8.541 8.242 8.800
	101 102 103 104 105 106 107 108 110	6 9 1 10 5 7 14 2	65 37 44 10	3 2 3 1 2 3 3	1 1	1 1	6 8 10 5 6 14			5 10 5 6 13	6 8 5 10 5 6 13			3 3 1 2 3 3	3 9.5 6 5 3.3 3 3 9.0 0 4 0.0 0	3 7 3 4 9	8.375 5.500 6.166 7.571 11.500 10.050 8.777
	112	1 4	10	4			1 4 2	1		14	1 4	1		4	6 0.0 0	7 3	7.357 8.500

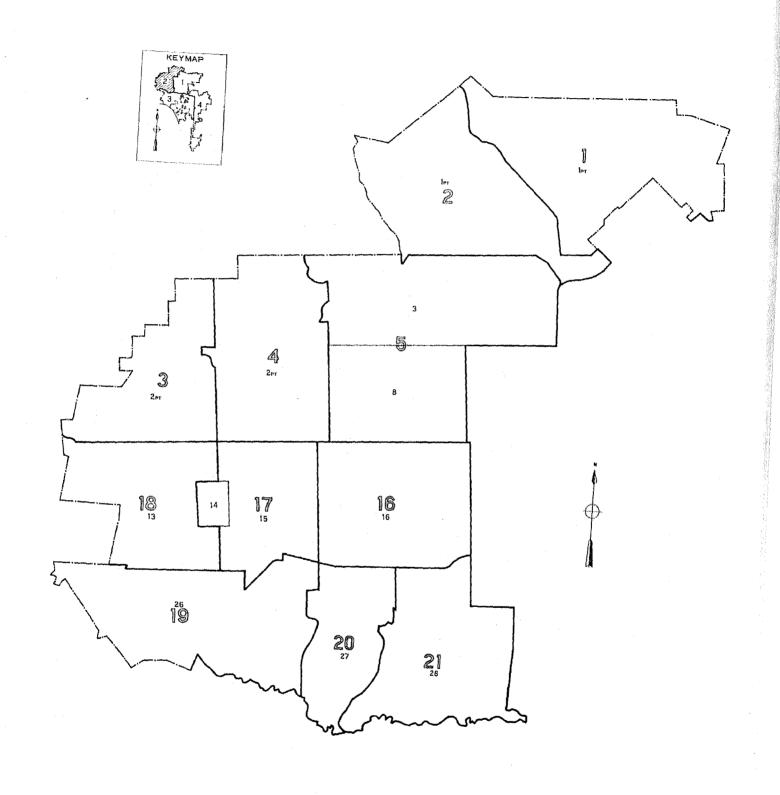
¹For renter - occupied dwelling units and vacant nonseasonal not dilapidated units, for rent.

*For owner - occupied dwelling units and vacant nonseasonal not dilapidated units, for sale only.

PO 212

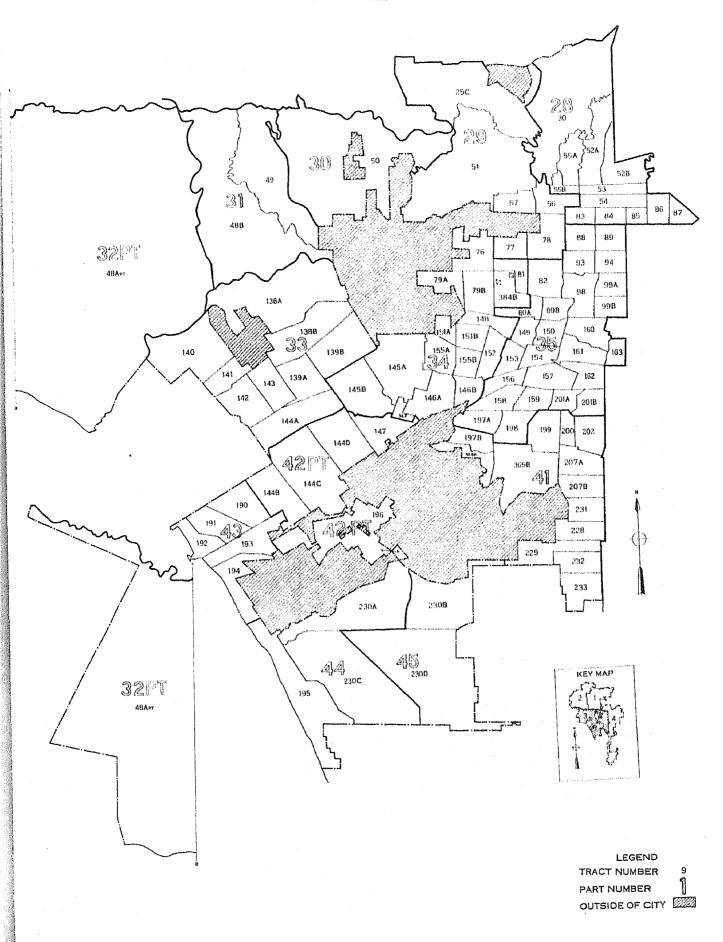


LEGEND
TRACT NUMBER
PART NUMBER
OUTSIDE OF CITY

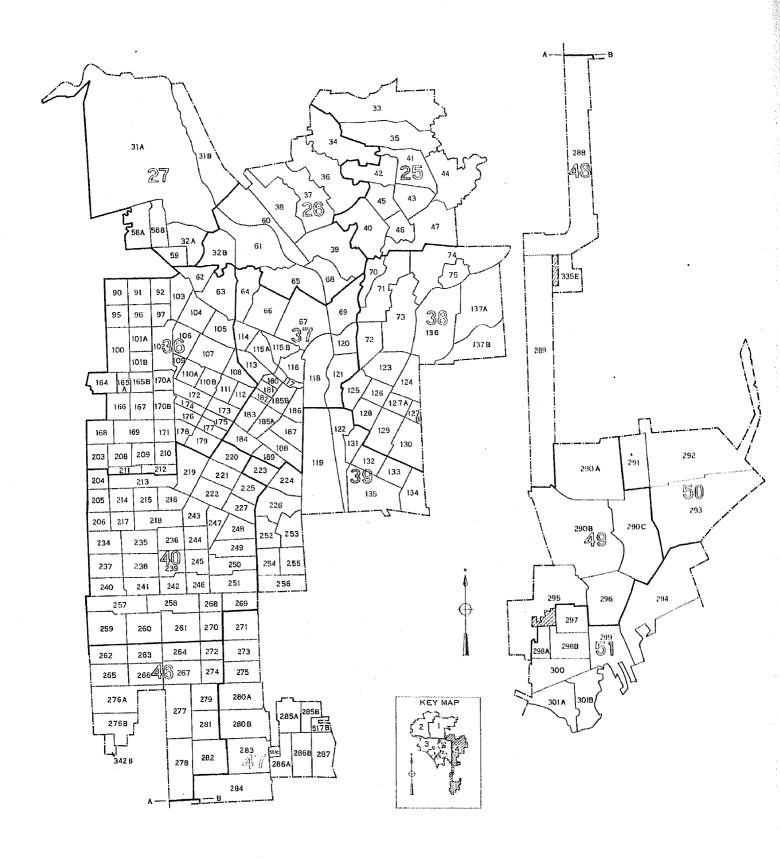


LEGEND
TRACT NUMBER 9
PART NUMBER
OUTSIDE OF CITY

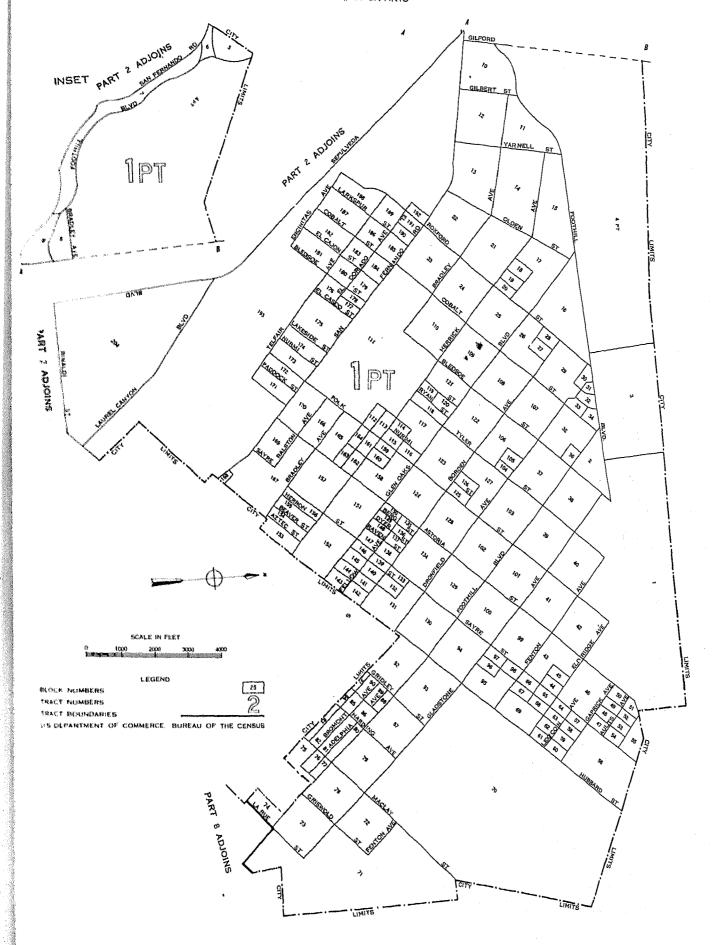


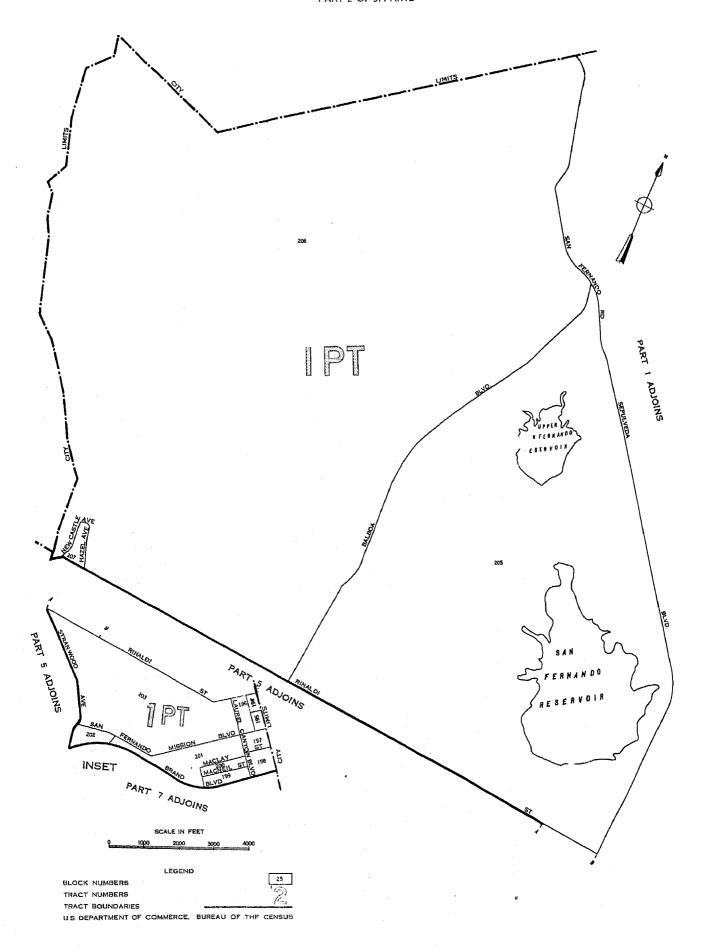


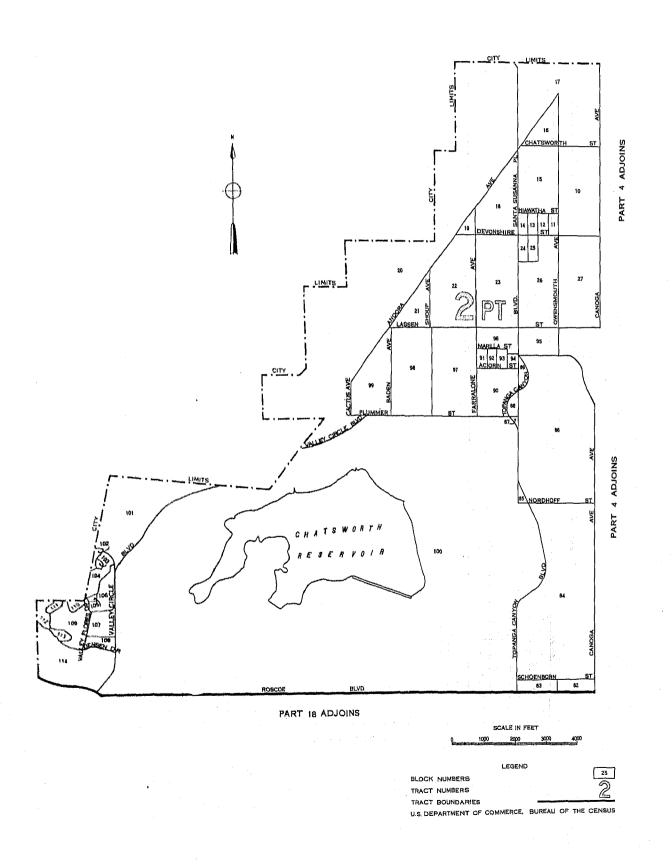
LOS ANGELES, CALIFORNIA, BY CENSUS TRACTS: 1950 KEYMAP PART 4 OF 4 PARTS

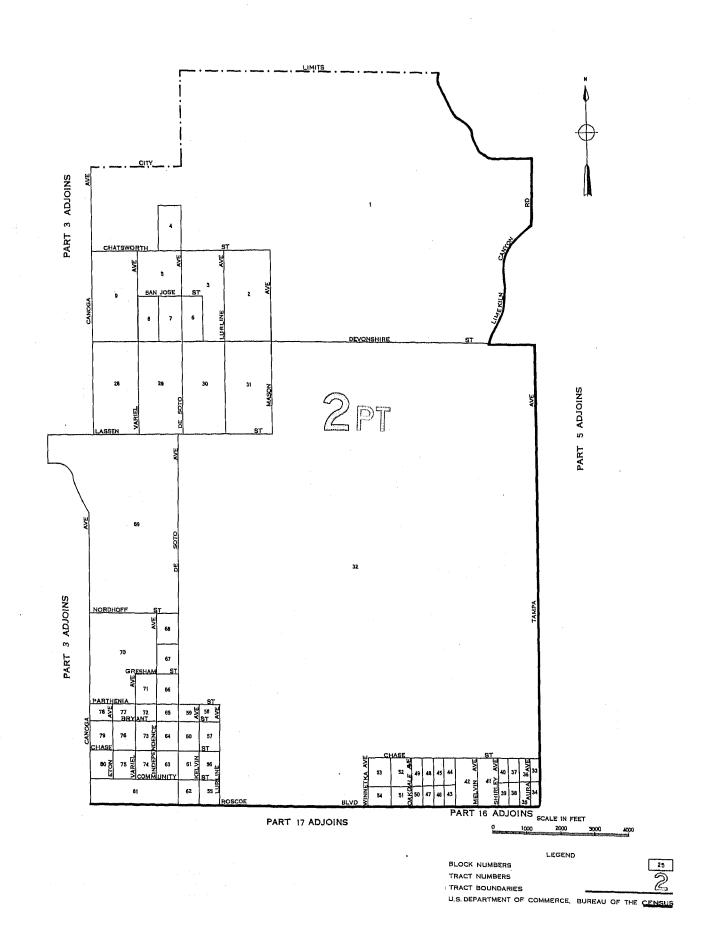


LEGEND TRACT NUMBER PART NUMBER OUTSIDE OF CITY

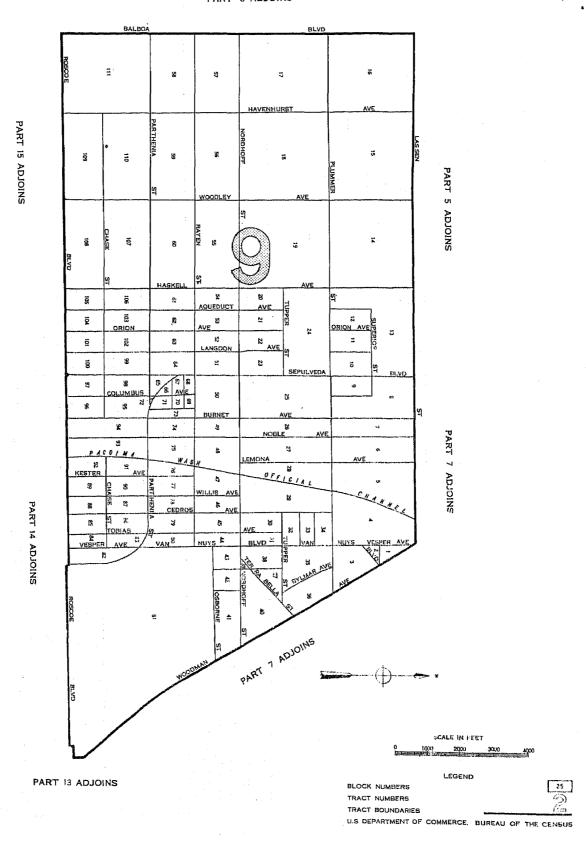


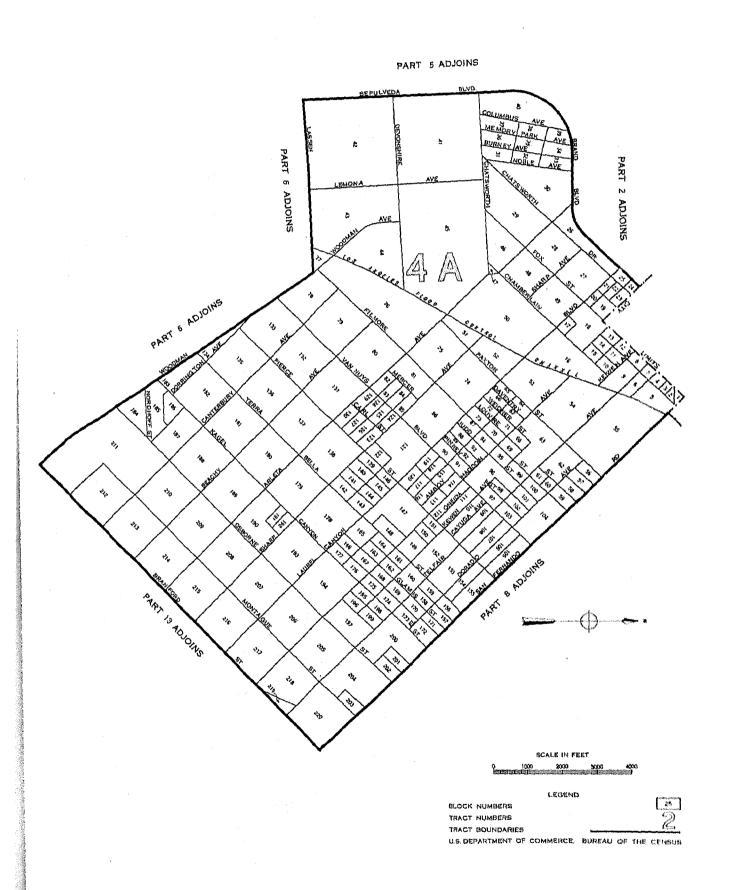


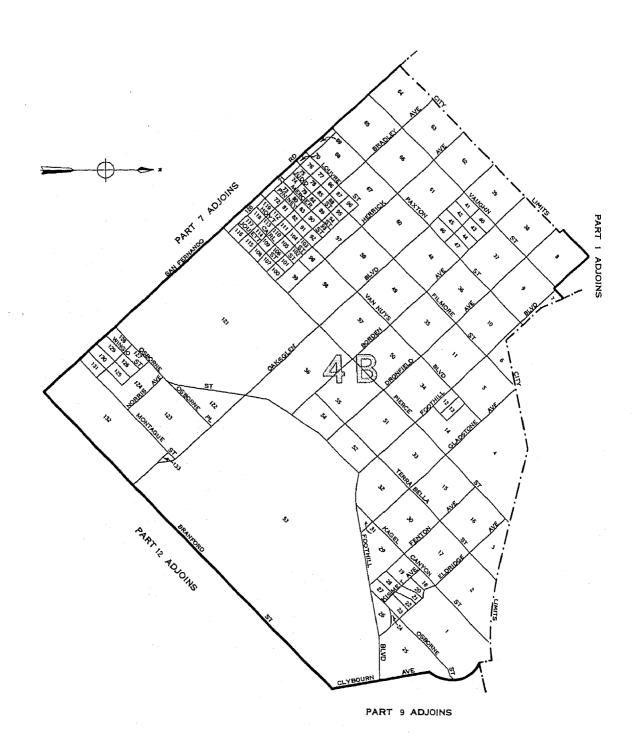




PART 5 ADJOINS







SCALE IN FEET

1 1000 2000 3000 4000

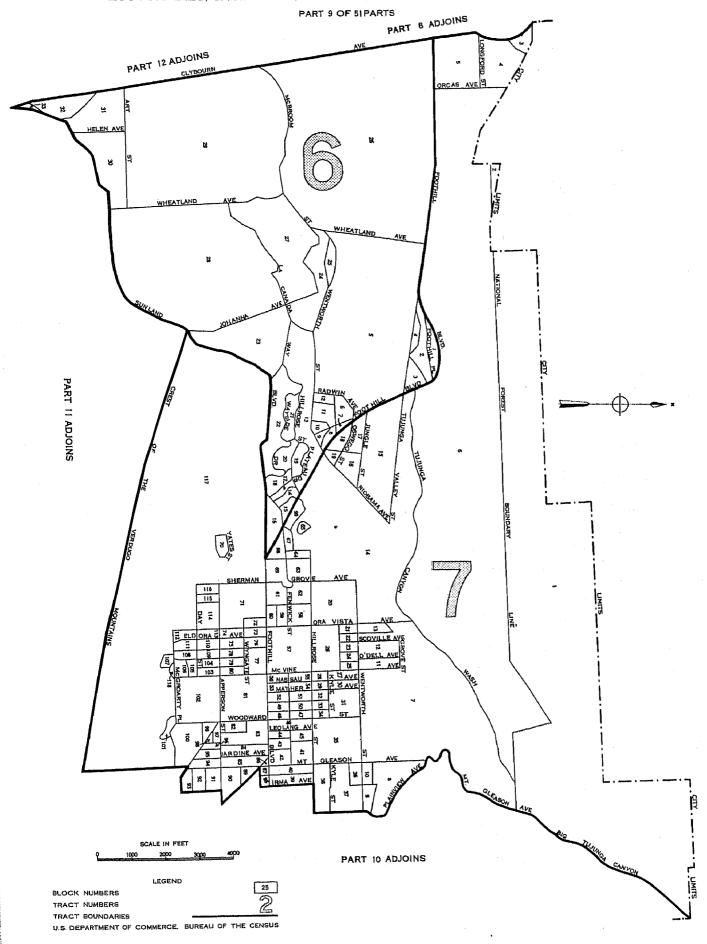
LEGEND

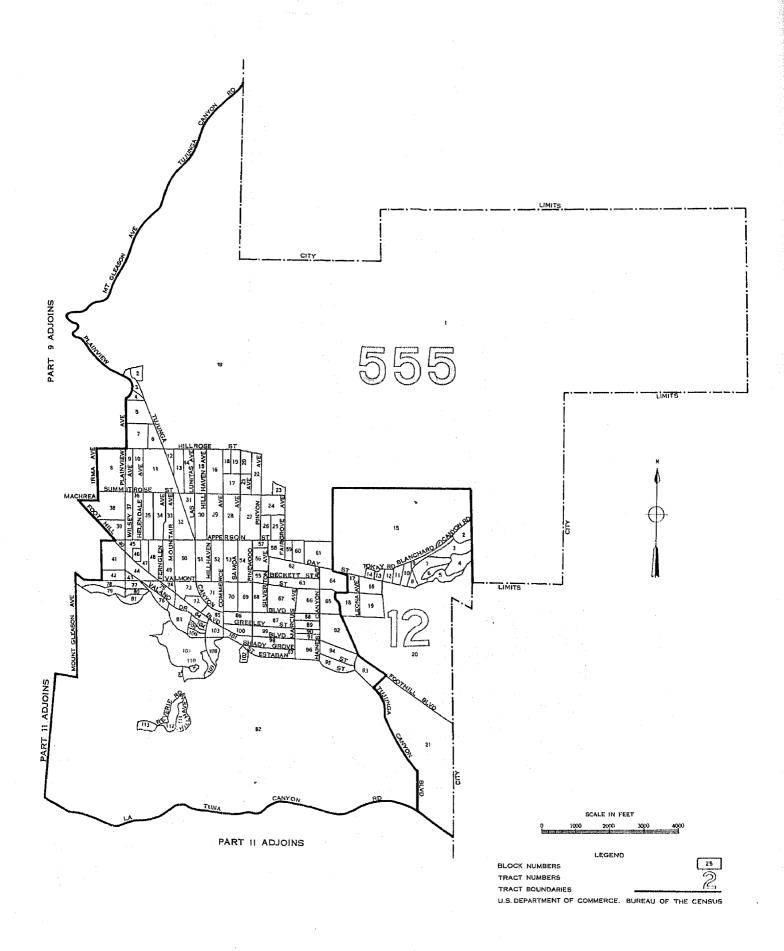
BLOCK NUMBERS

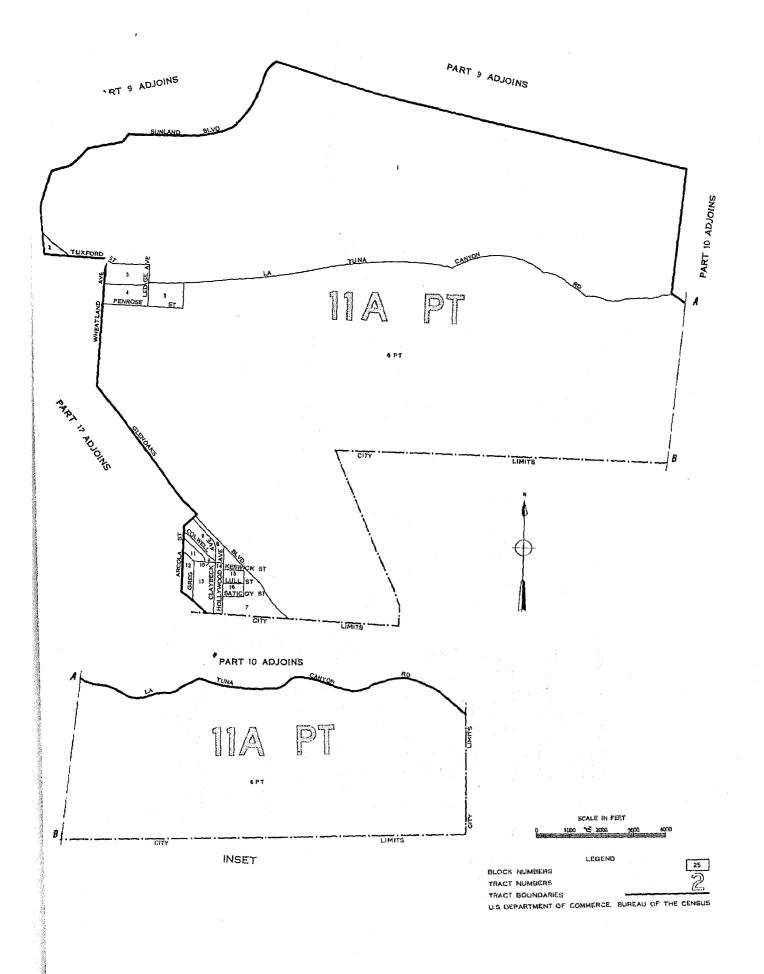
TRACT NUMBERS

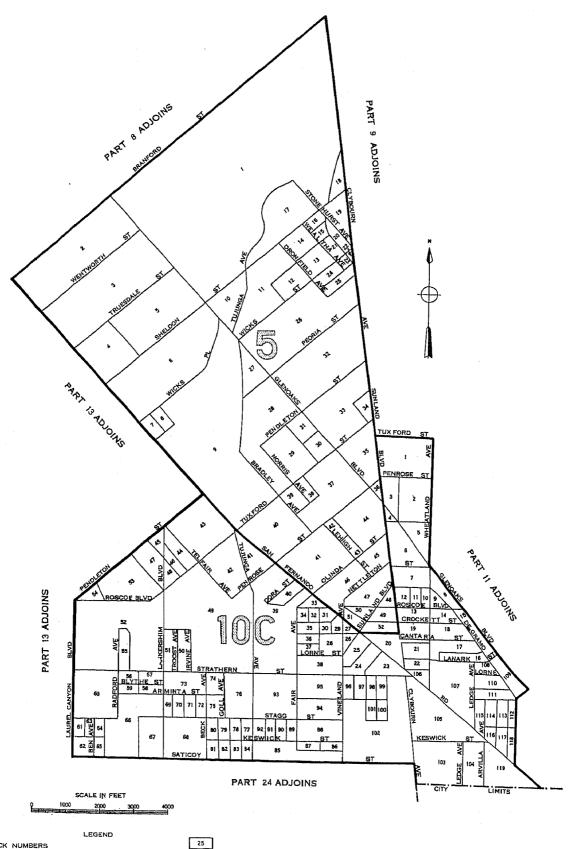
TRACT BOUNDARIES

U.S. DEPARTMENT OF COMMERCE, BUREAU OF THE CENSUS

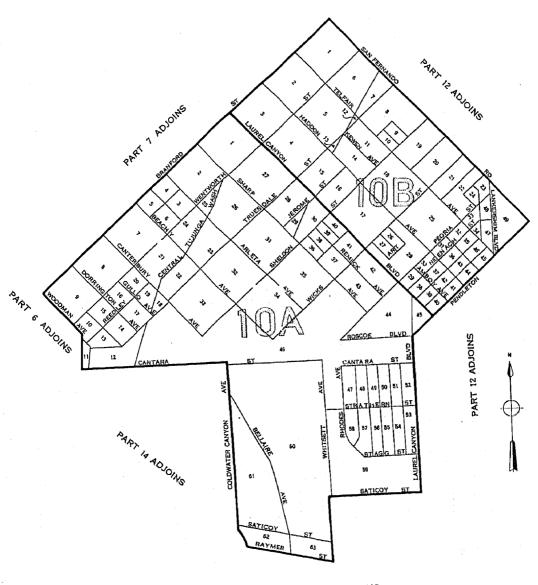







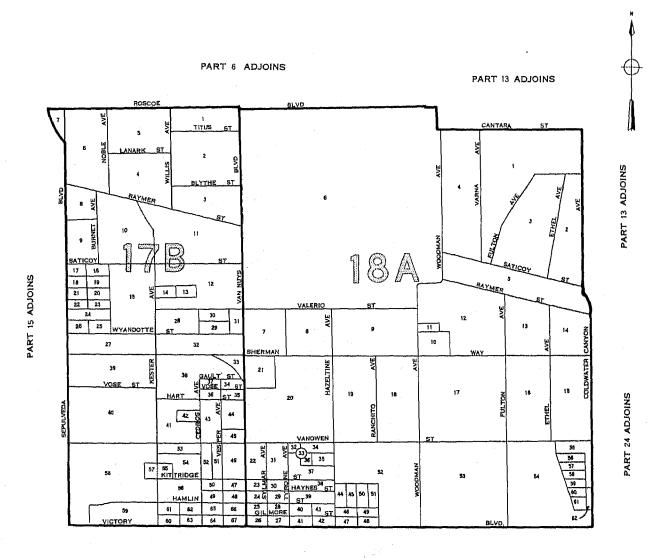


BLOCK NUMBERS
TRACT NUMBERS
TRACT BOUNDARIES
U.S. DEPARTMENT OF COMMERCE, BUREAU OF THE CENSUS




PART 24 ADJOINS

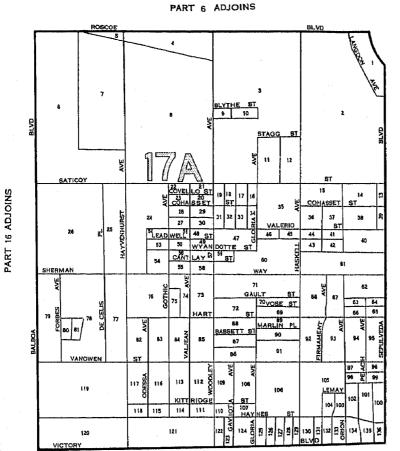




PART 22 ADJOINS

PART 23 ADJOINS





PART 22 ADJOINS

SCALE IN FEET

LEGEND

BLOCK NUMBERS TRACT NUMBERS

U.S. DEPARTMENT OF COMMERCE, BUREAU OF THE CENSUS.

LOS ANGELES, CALIFORNIA, BY CENSUS TRACTS AND BLOCKS: 1950

PART 16 OF 51 PARTS



PART 4 ADJOINS

PART 5 ADJOINS

						,	ROS	COE		1 1 2 1	T	BLVD	
	ANARK ST 62 ORNA ST		60 ANTARA ST 59	49 .	46 45 42 41 47 44 43 40 LA NA RK	39 ST		30 µ	25	22 21 16 15 CANTARA SI 23 20 17 14 LANARK ST			/,
_	63	AVE	28 A	AVE	48	38 STRATHERN		sr sr		24 19 18 13			
	61	-	57 Z	50		37 ARMINTA	31	ST 29		Ę	8	Z Z	
10		-	St G	51	35	S	32 INGOMAR	28 ST	2,6	12	STAGG ST	STAG	G ST
AVE		TAMPA	55 S KESWICK	52 E ST B 53 ≥		36 KESWICK	33 ST 34	27 E	KESWICK S		THE SO AVE IS	7 6	Ι,
	64 B CO⊦	71 S	SE AVE	90	SATICOY	96 3 97	WE WE	3	2 N 2 N 2 N 2 N 2 N 2 N 2 N 2 N 2 N 2 N	¥ 30 131	 		y.
	65 68		78 83 88 CHOT BY 87 87 87 87 87 87	91	VALERIO	95 98	DARB)	100	111 🖺 119	124 125 129 132	135	35 136 136	į
	66 H 67	74	75 BE 27 86	ST 92 SHERMAN	93	Ωi	102 W X 103 101		109 110 HESPERIA 116 115 NEWCAST 117 118 ENFIELD	23 TO 126 128 133		ğ	
ORBIN			AVE.	186 GAULT 185	20 ≥ 5 ≥ 171 173 173	ST	3	143		Š			
8	184		187		SS 174 SS	HART	LSII	147 146 145		142 H	141	HART ST	
-			VANOWEN	AVE.	183 176 175 166 ST	167 160 159		148	VANOWEN		-	140 (35) 136 W SH DEC	
		AVE	VANALDEN		IN KITTRIDGE	203 204	205 206	214 ¥				223 224 222 225 228	Č
	189	-	, X	191 VICTORY	ž YOLANDA	202 AM 501 CE	208 TO 207	213 CI L	1	:15	HAYNES	222 225 228 226 227 ST	
	~ 8	×	190	WILBUR	195 ERWIN	200 ST	BLVD	212				219 R R	
٠.	The state of the s	TAME		•	196 CALVERT	199 ST	209		216 ST	210 210			

SCALE IN FEET

1 1000 2000 3000 4000

LEGEND

BLOCK NUMBERS

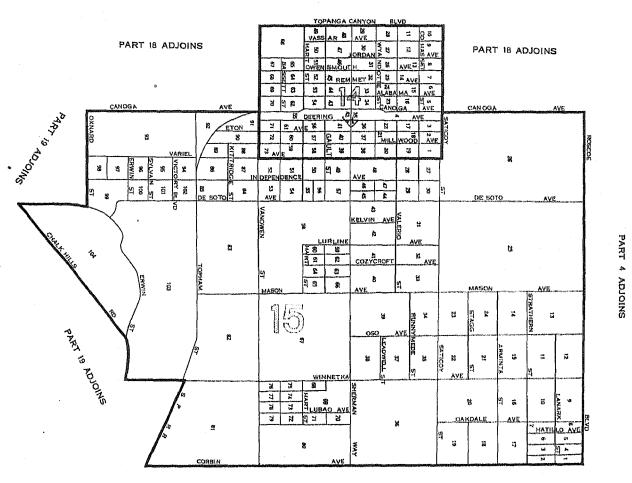
TRACT NUMBERS

TRACT BOUNDARIES

U.S. DEPARTMENT OF COMMERCE, BUREAU OF THE CENSUS

PART IS ADJOINS

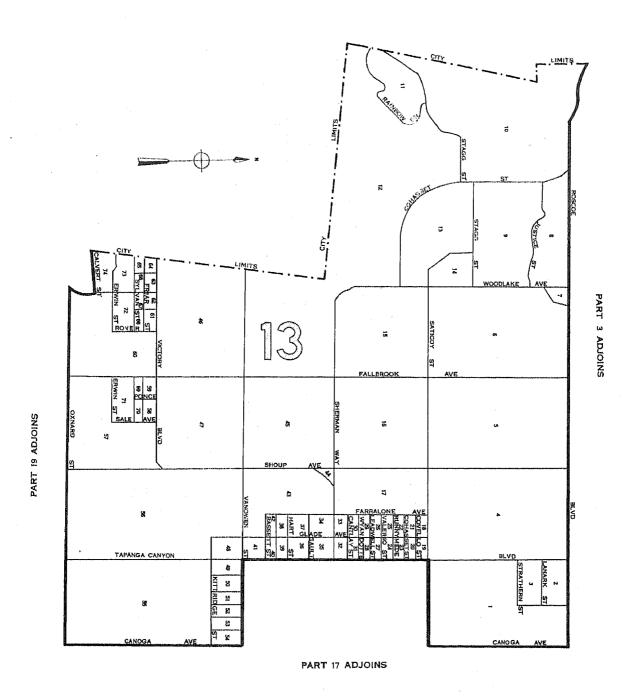




PART 16 ADJOINS

		294.	VER IN LEI	41		
	() https://www.	1000	2000 	3000 	4000 (1900) (1900)	
			LEGENO			[AF
BLOCK	NUMBERS					[23
TRACT	NUMBERS					- 2

TRACT BOUNDARIES
U.S. DEPARTMENT OF COMMERCE, BUREAU OF THE CENSUS



SCALE IN FEET

O 1000 2000 3000 4000

LEGEND

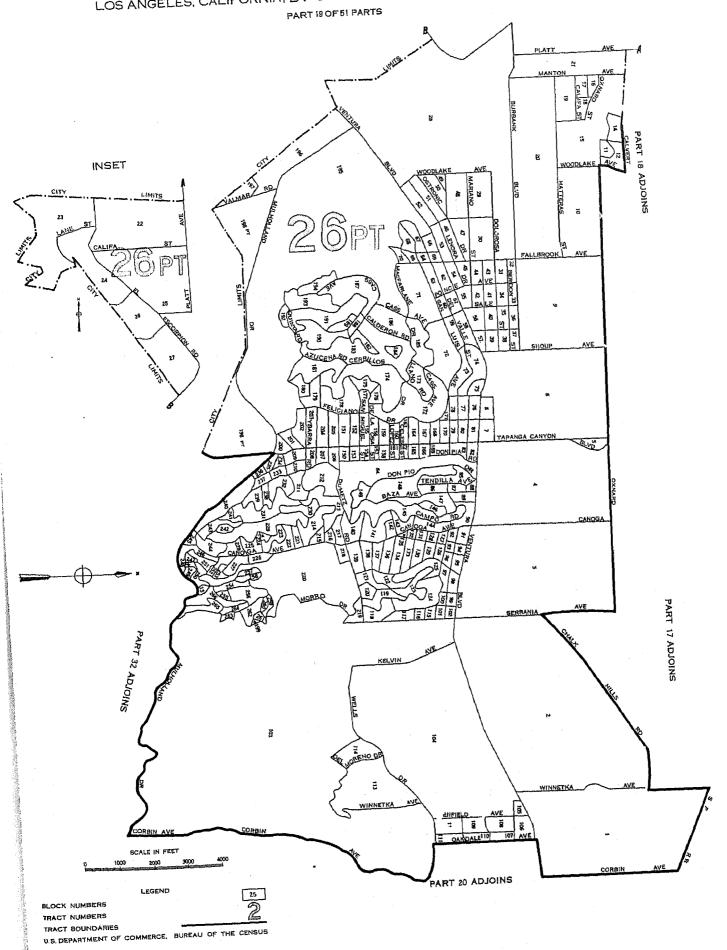
SLOCK NUMBERS 25

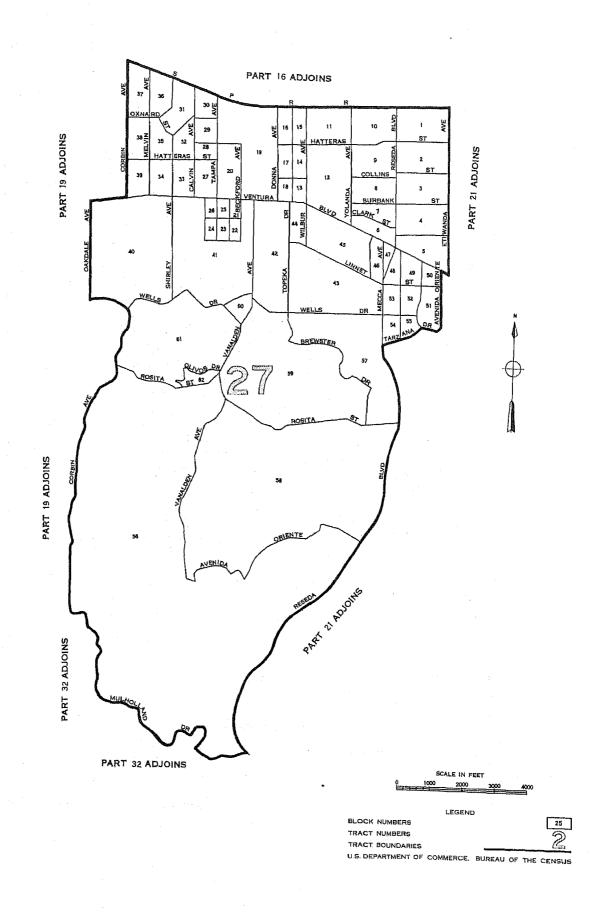
TRACT NUMBERS 25

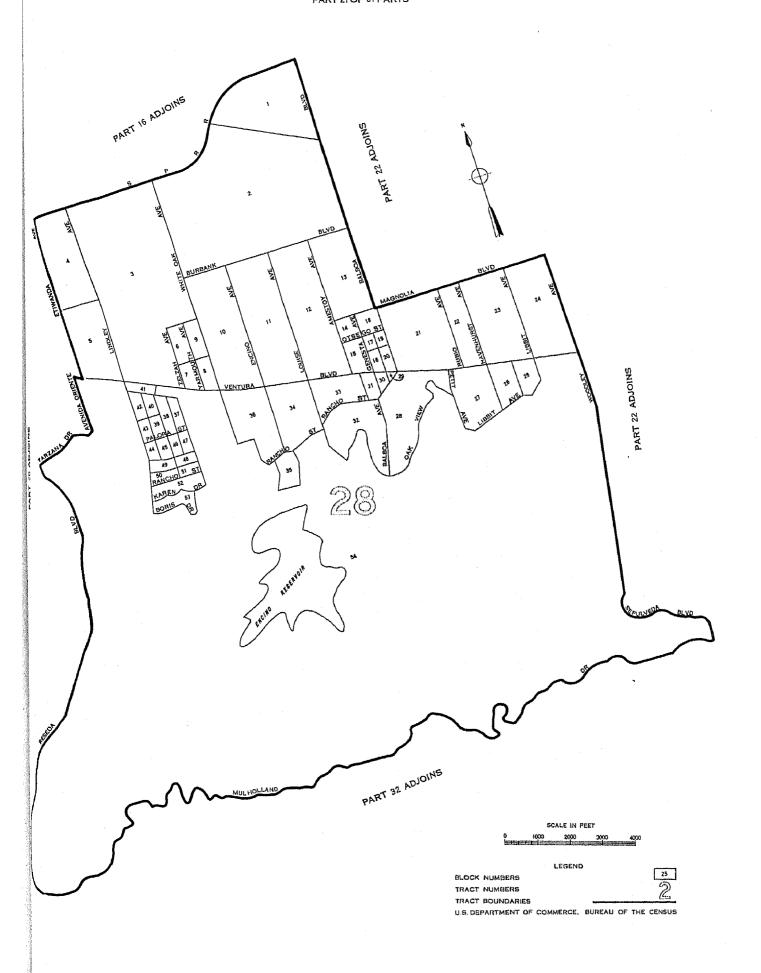
TRACT BOUNDARIES

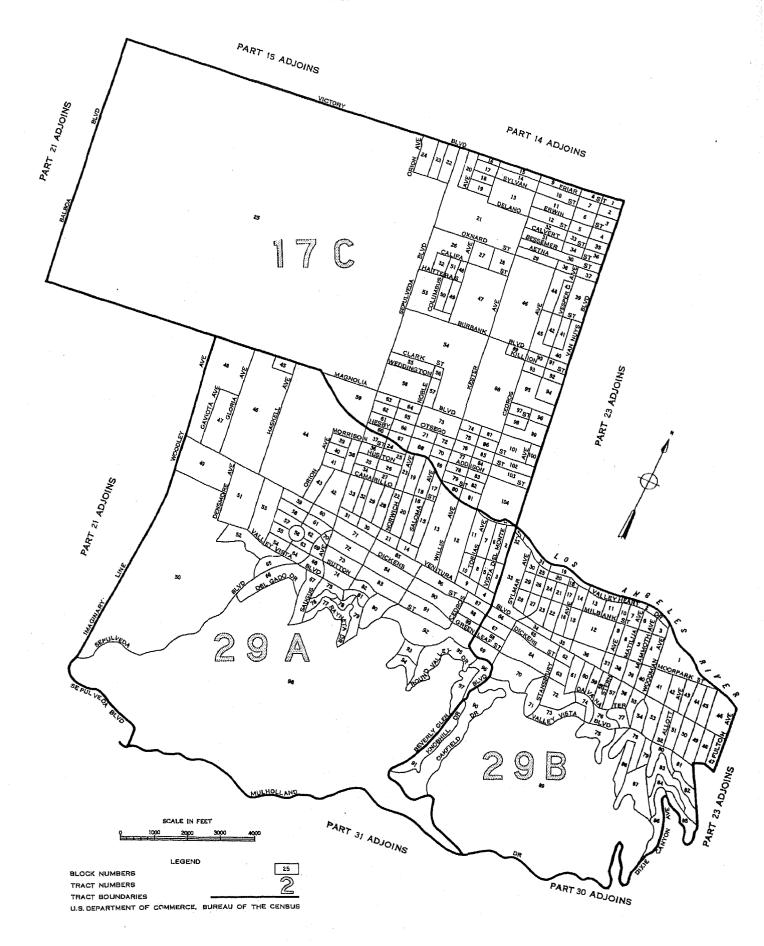
U.S. DEPARTMENT OF COMMERCE, BUREAU OF THE CENSUS

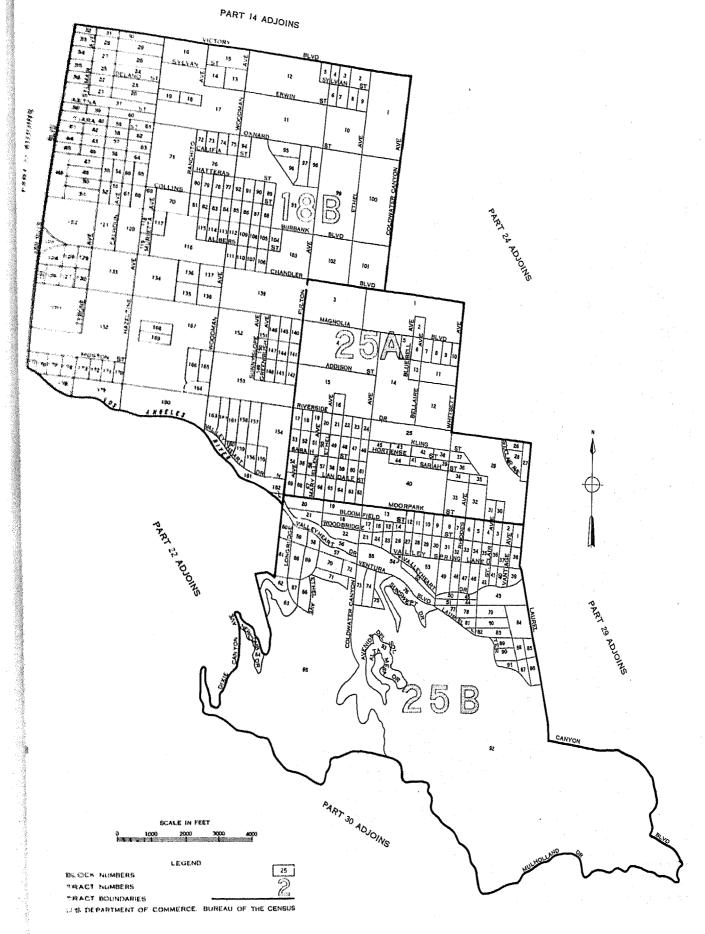
LOS ANGELES, CALIFORNIA, BY CENSUS TRACTS AND BLOCKS: 1950

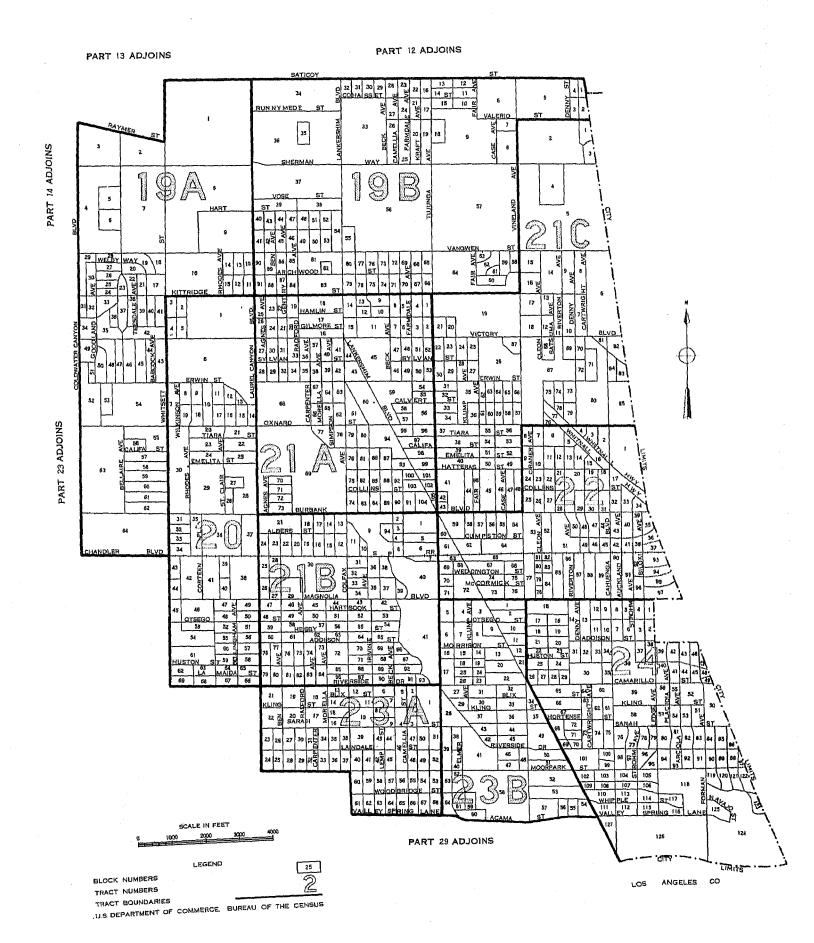


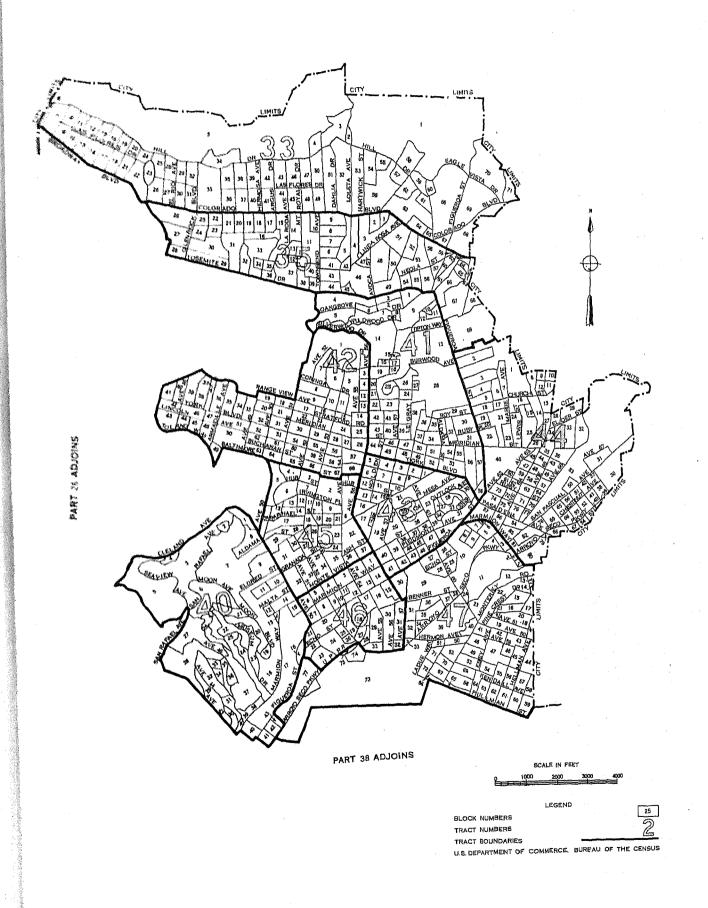


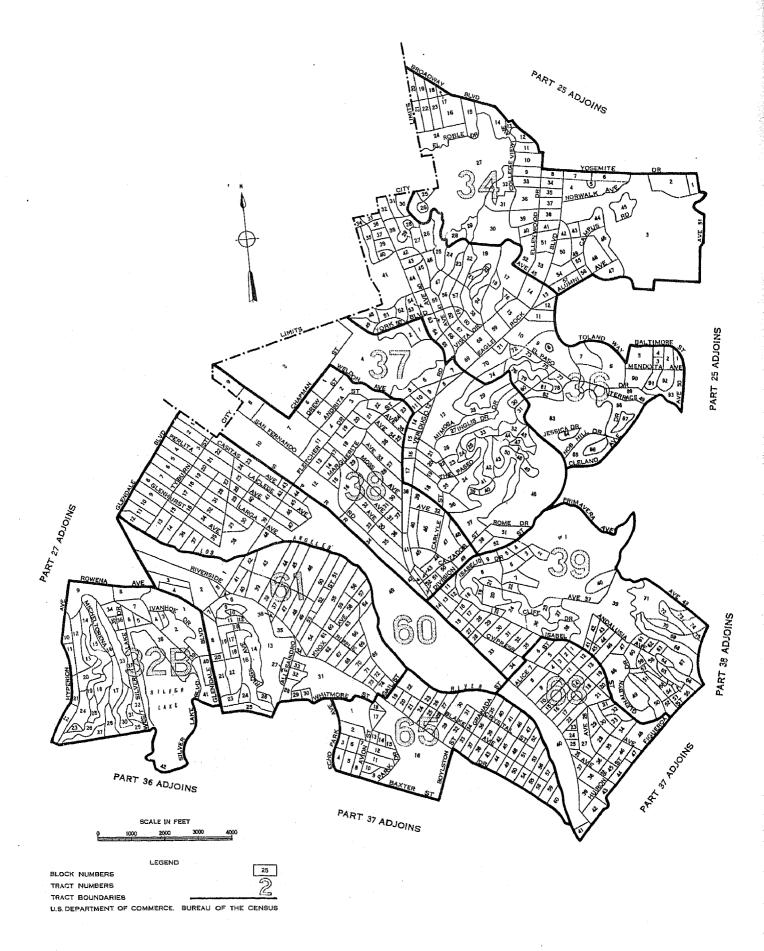


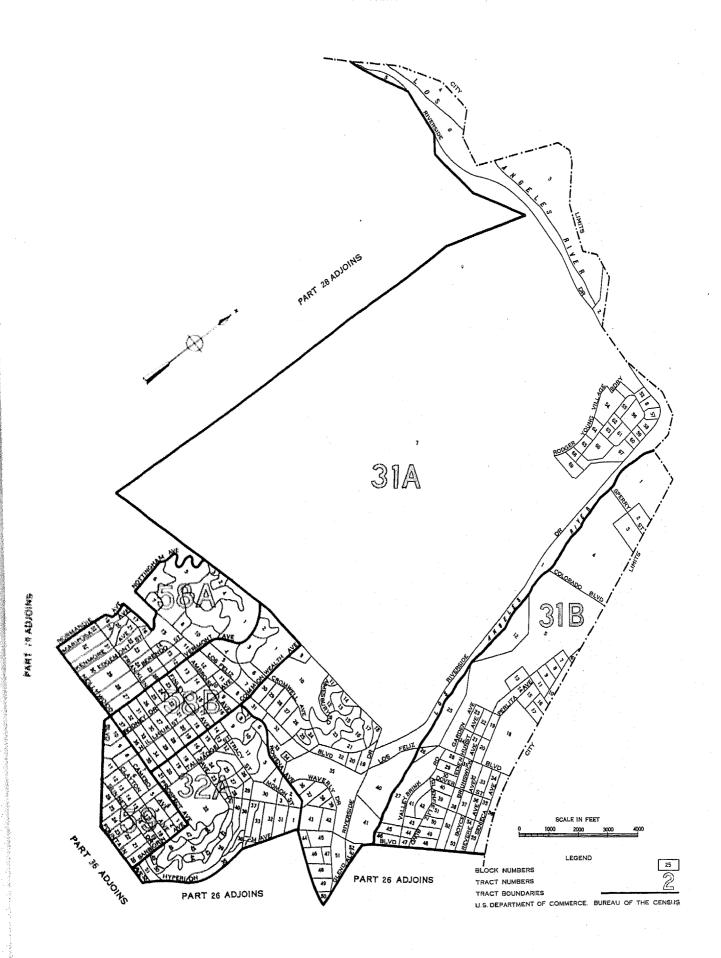


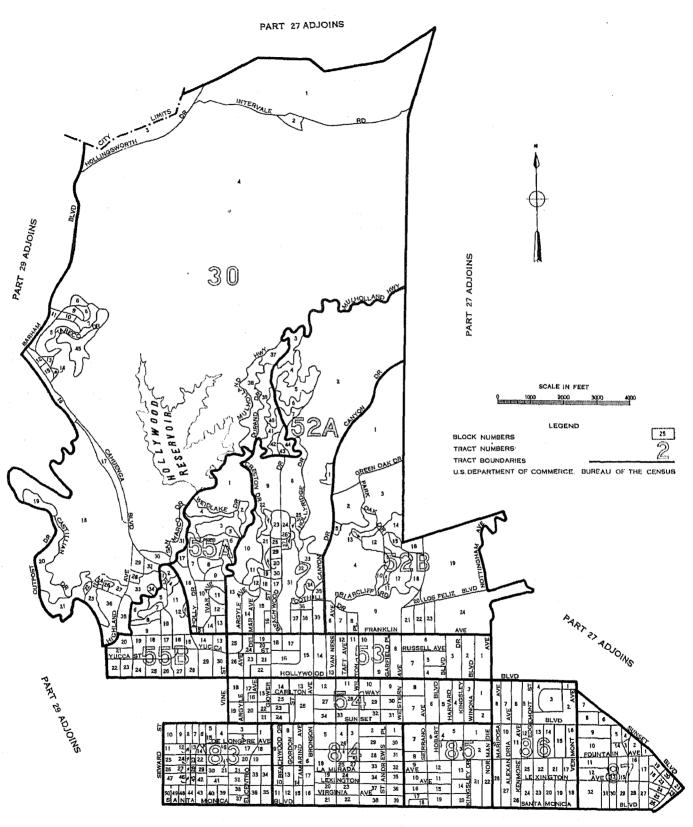




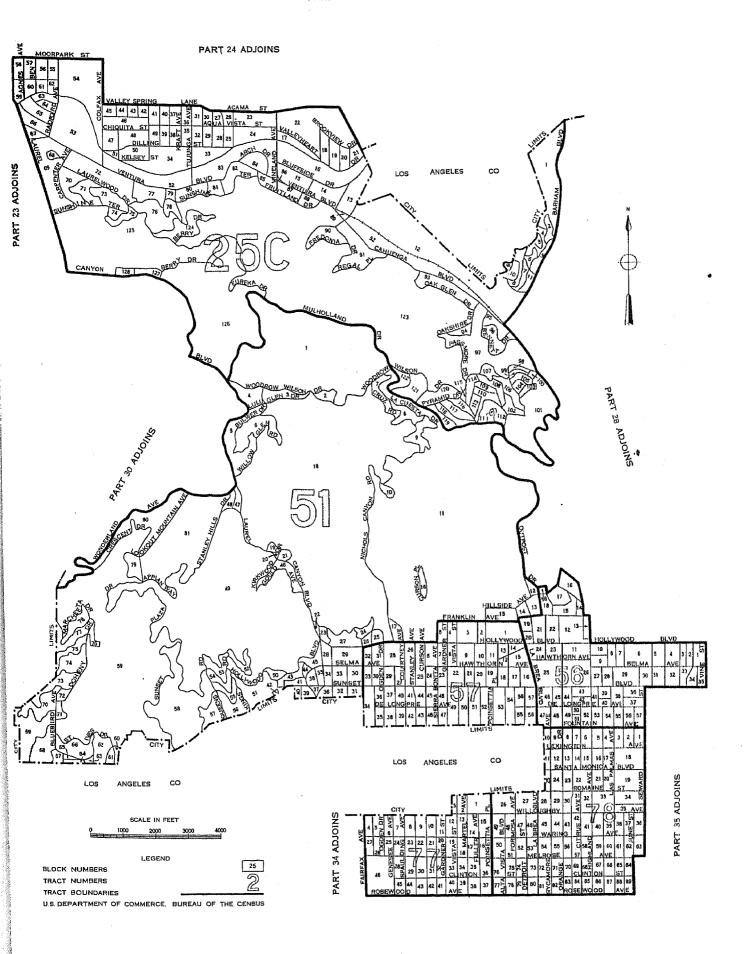


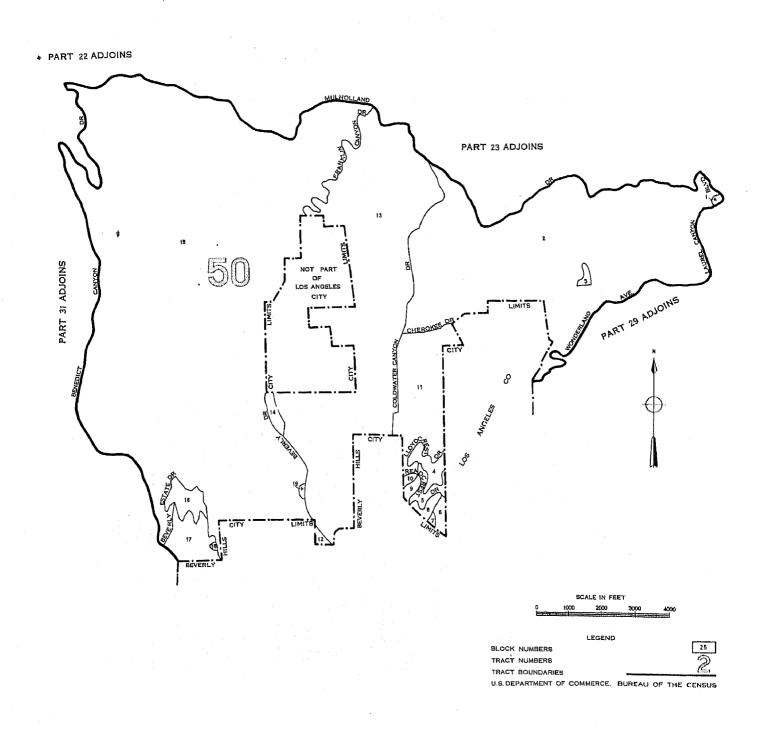


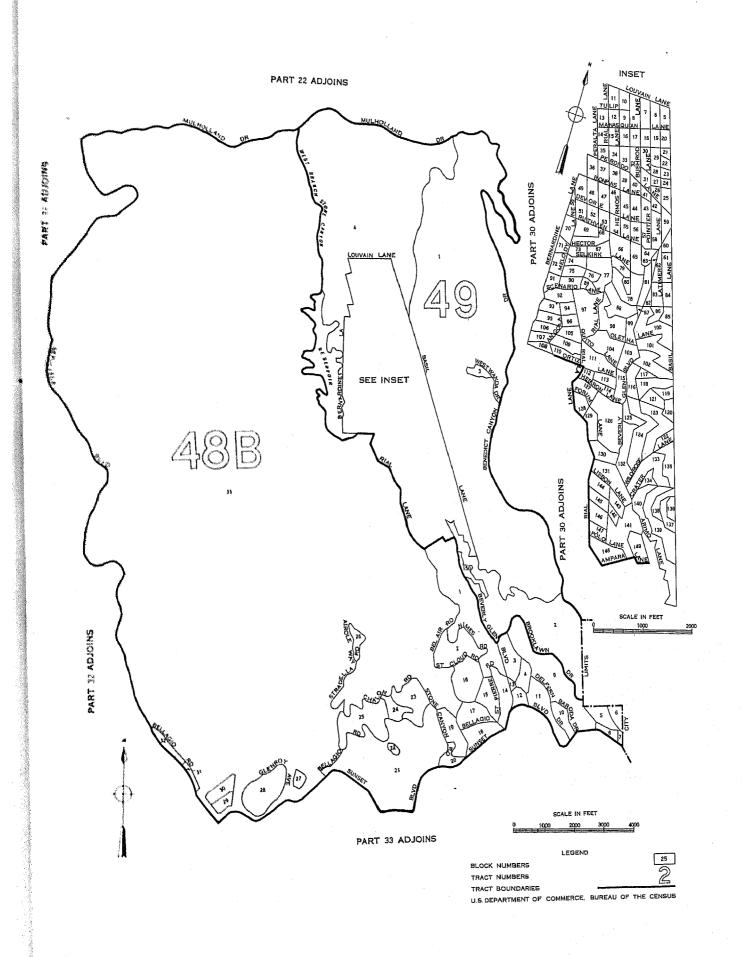


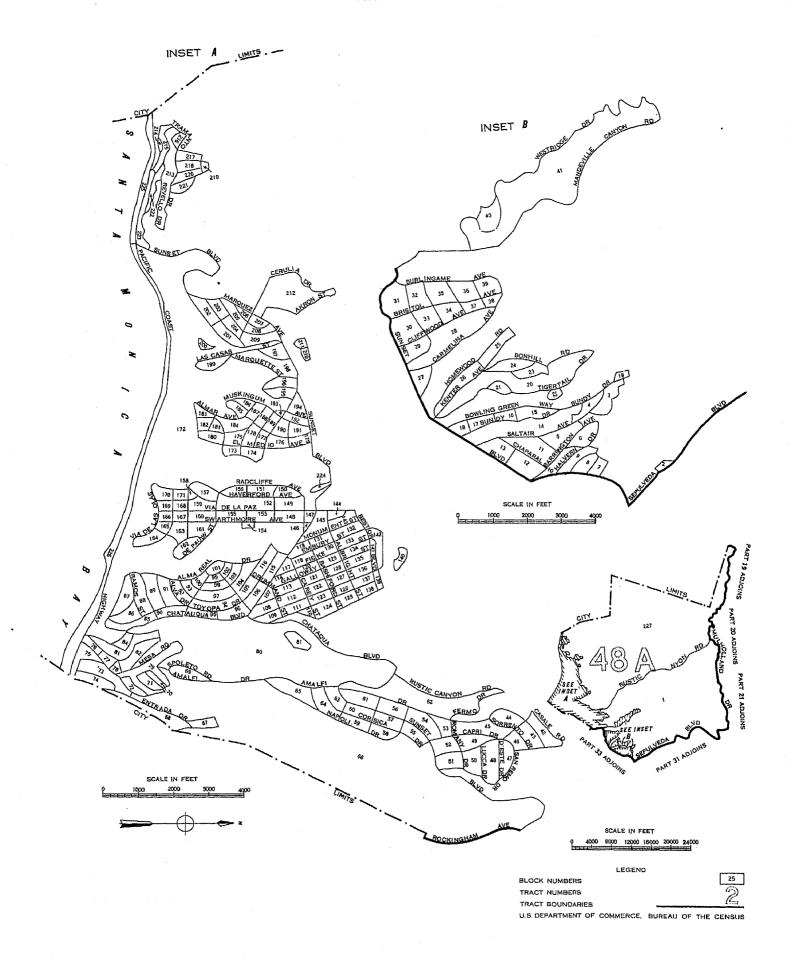


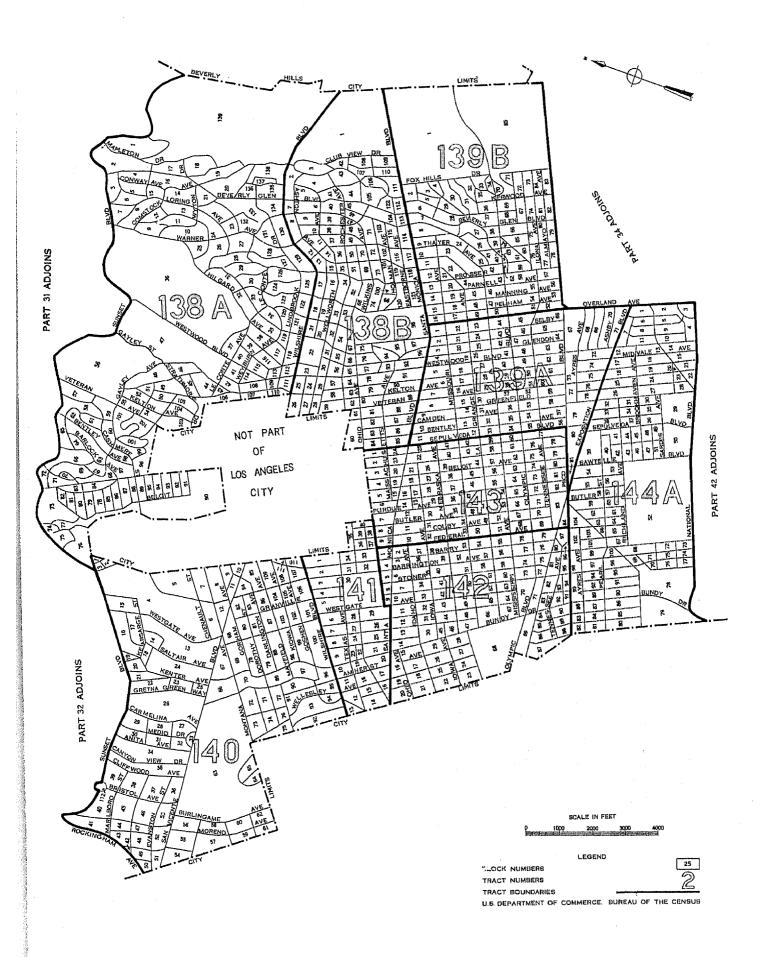
PART 35 ADJOINS

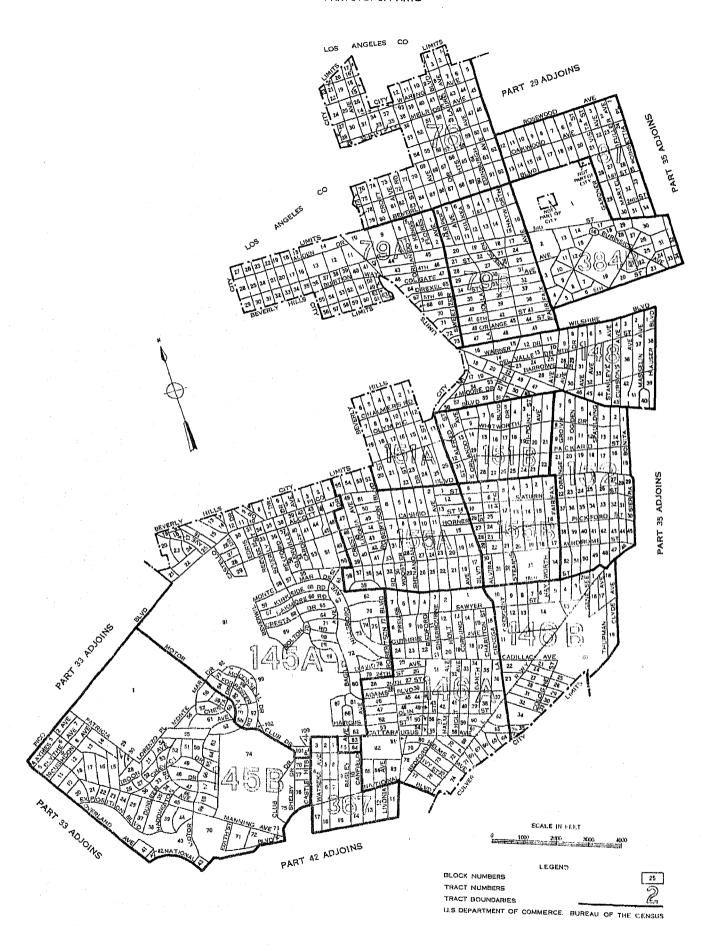


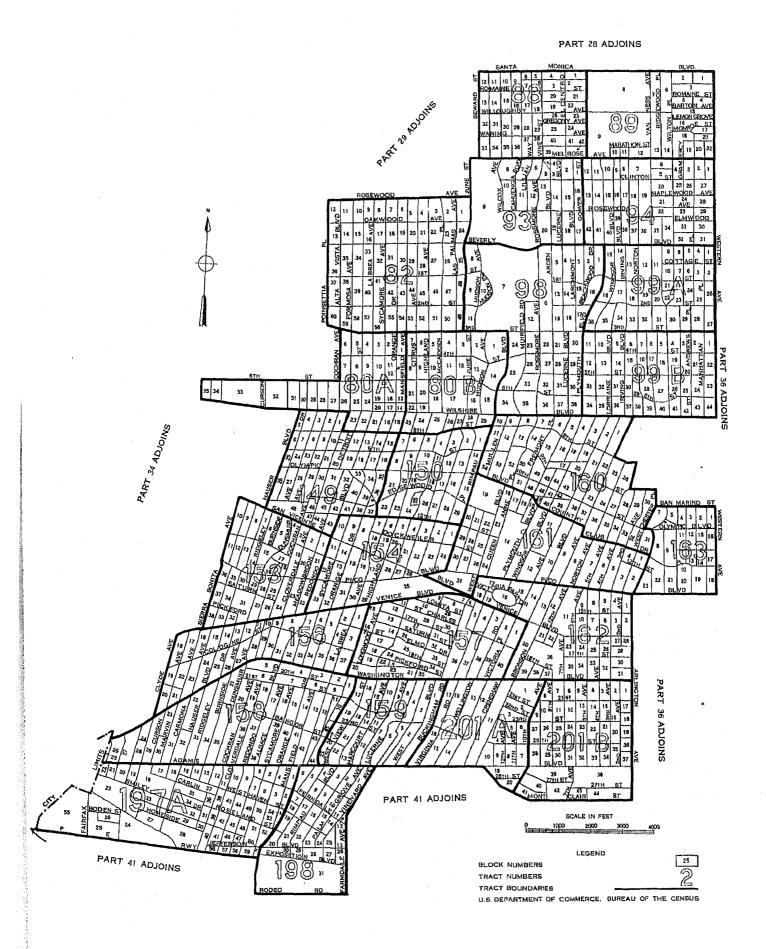






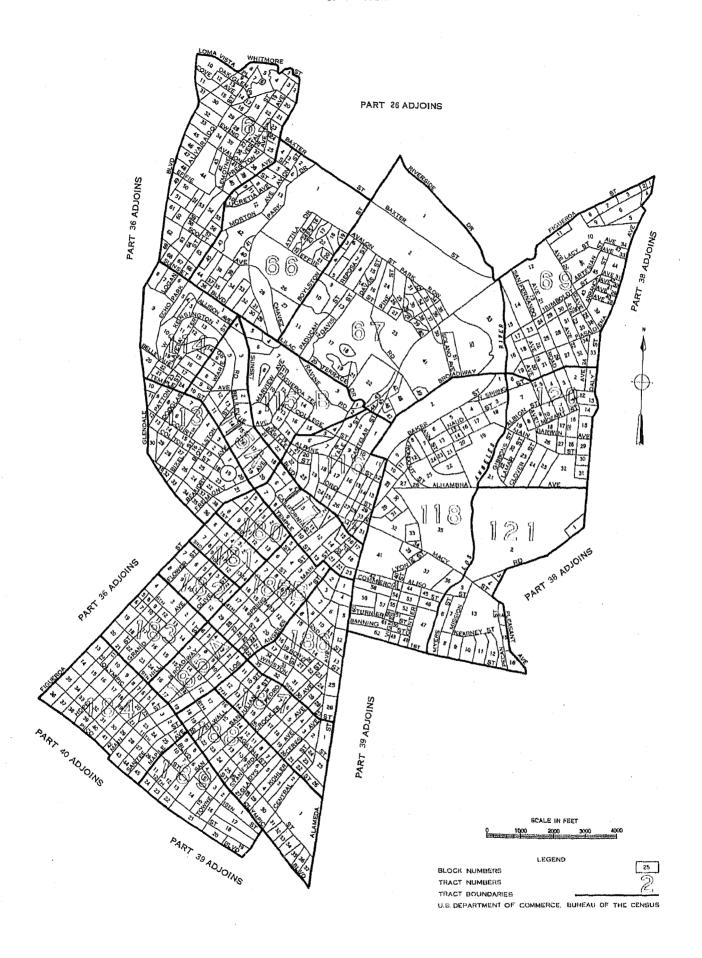


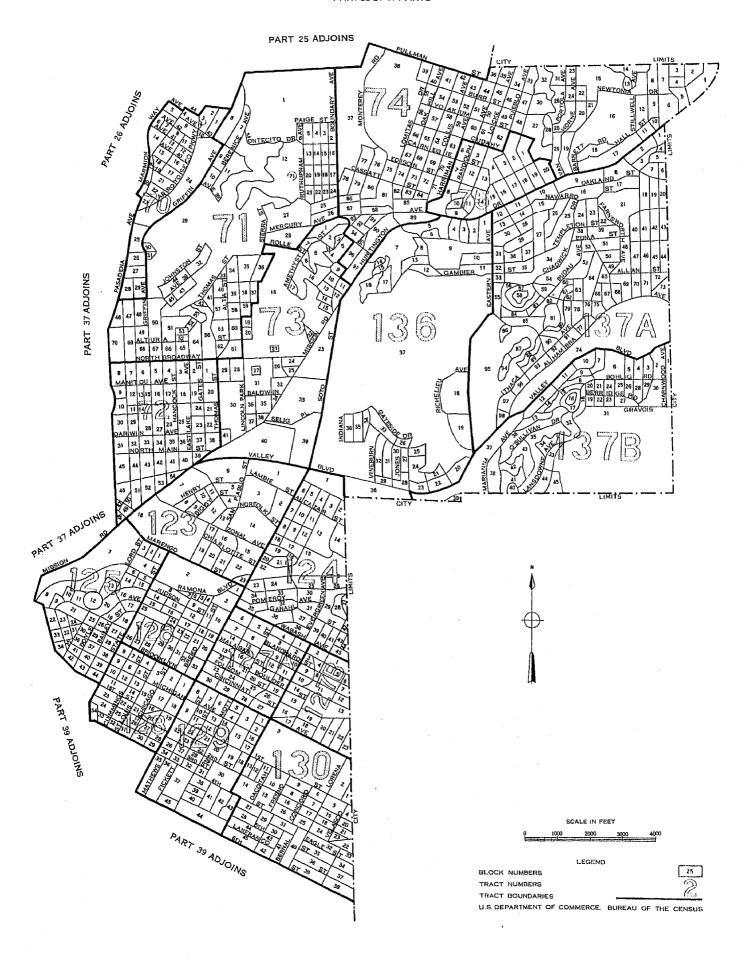


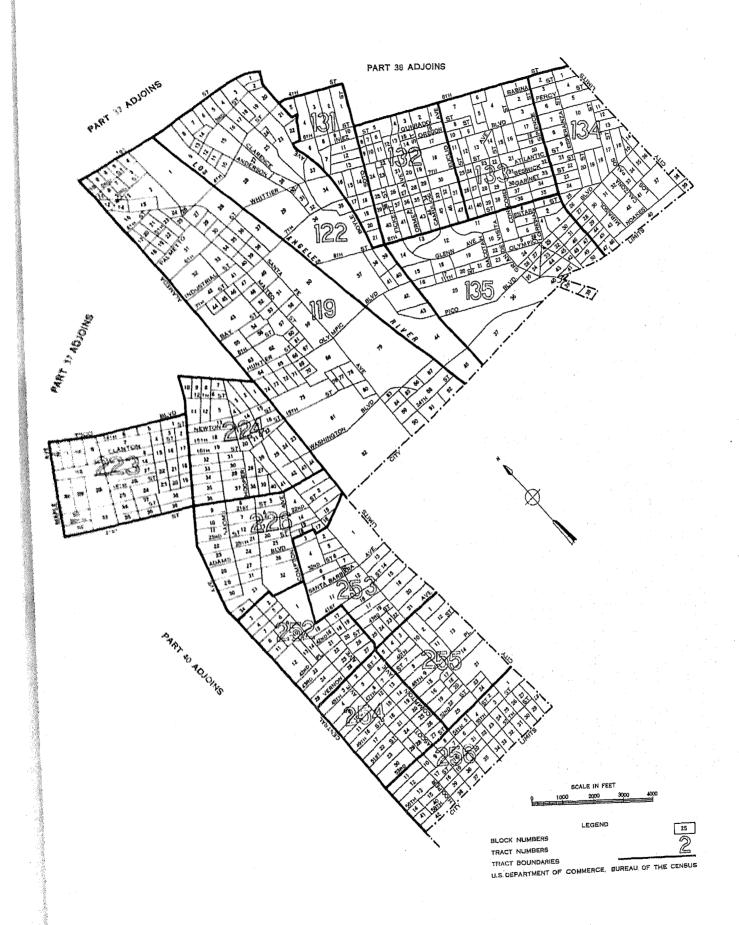


LOS ANGELES, CALIFORNIA, BY CENSUS TRACTS AND BLOCKS: 1950 PART 36 OF 51 PARTS

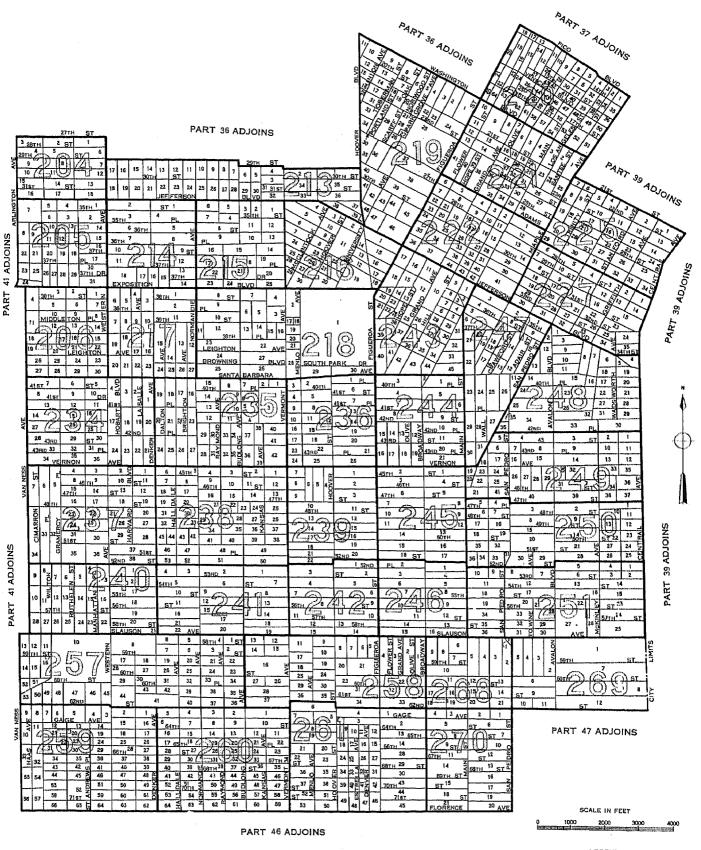








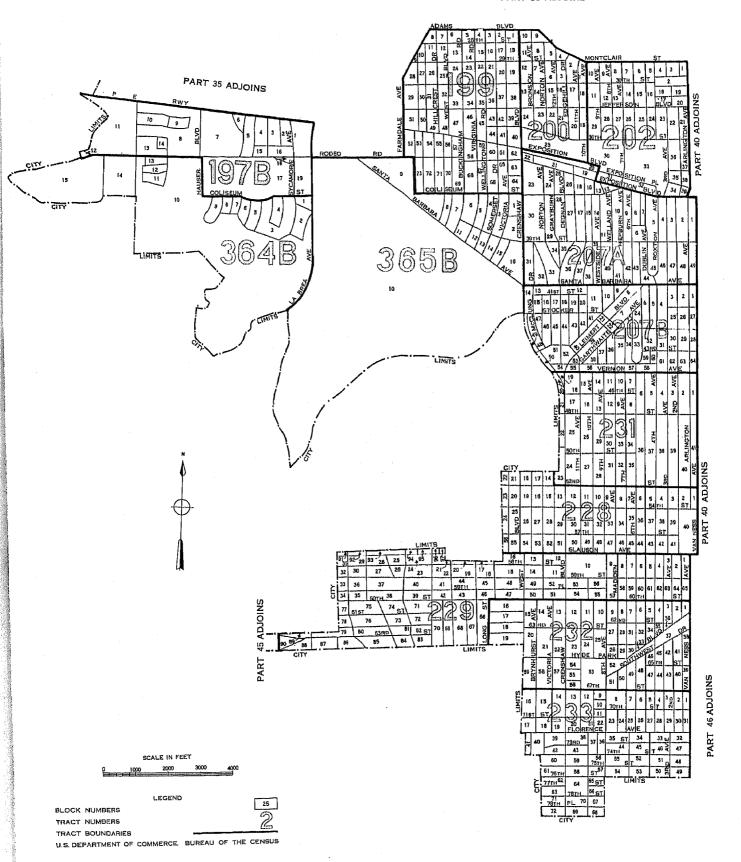
LOS ANGELES, CALIFORNIA, BY CENSUS TRACTS AND BLOCKS: 1950 PART 40 OF 51 PARTS

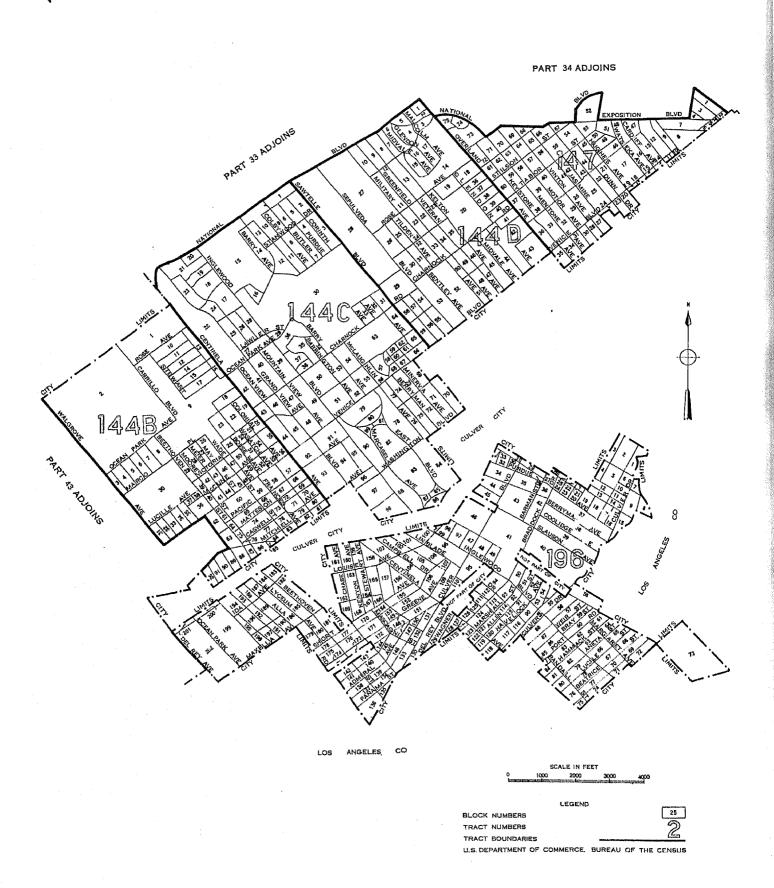


ELEGEND

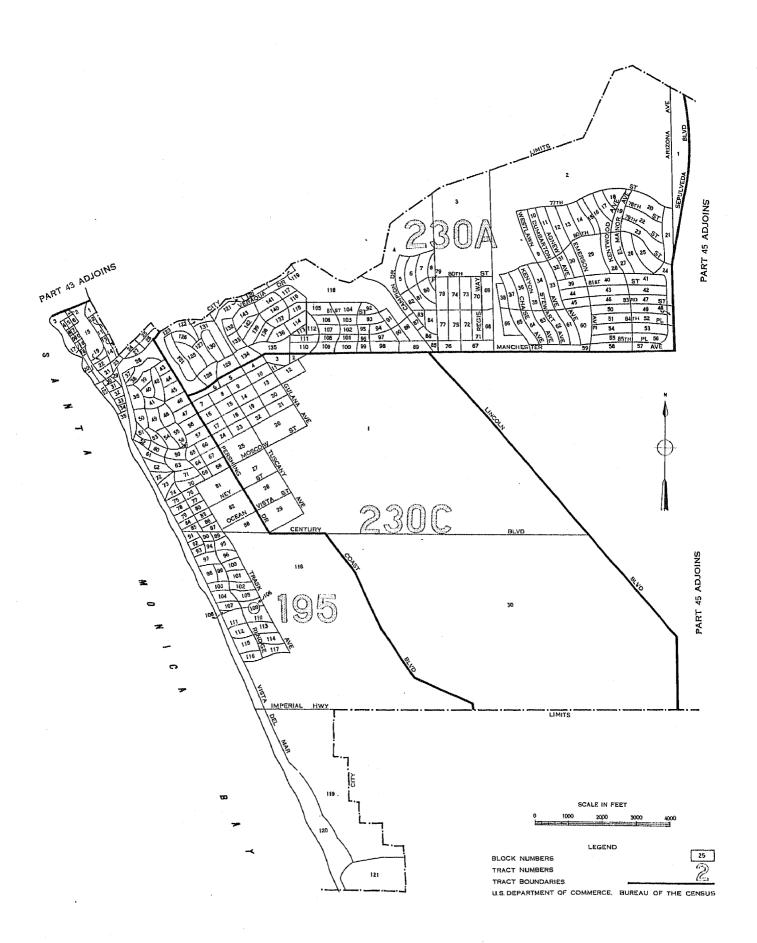
BLOCK NUMBERS
TRACT NUMBERS
TRACT BOUNDARIES
U.S. DEPARTMENT OF COMMERCE, BUREAU OF THE CENSUS

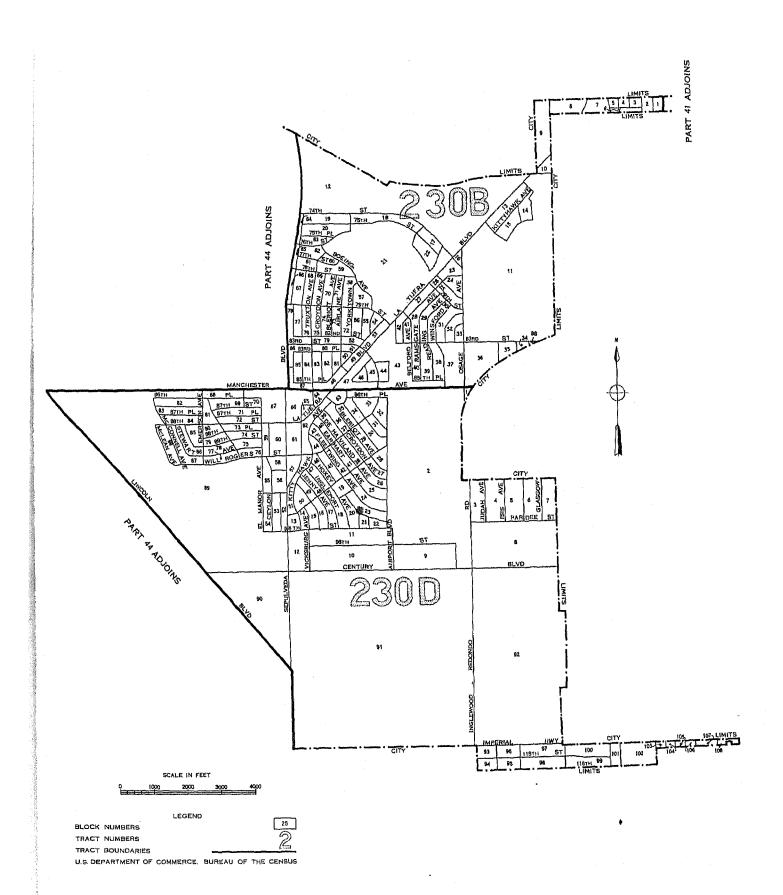
PART 35 ADJOINS

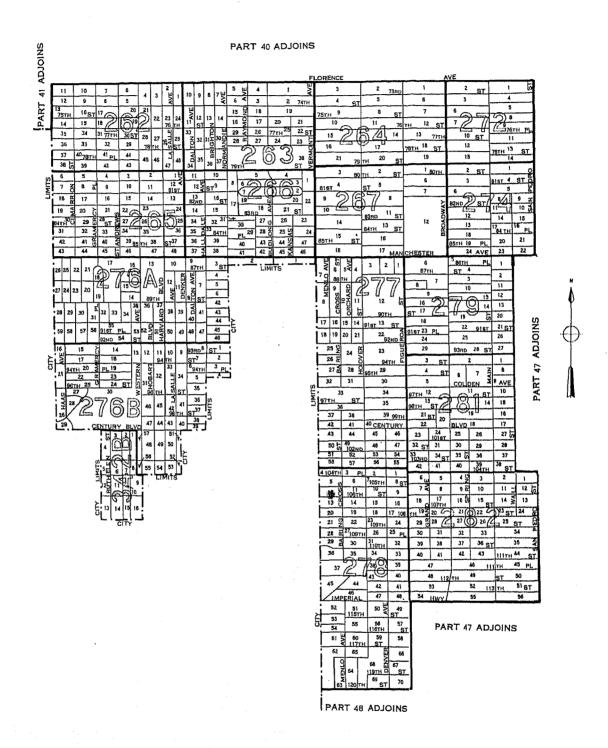












LEGEND
BLOCK NUMBERS
TRACT NUMBERS
TRACT BOUNDARIES
U.S. DEPARTMENT OF COMMERCE. BUREAU OF THE CENSUS

