
1950 UNITED STATES CENSUS OF HOUSING

U.S. DEPARTMENT OF COMMERCE · BUREAU OF THE CENSUS



MCKEESPORT, PA. STATISTICS

U. S. CENSUS OF HOUSING: 1950

Volume

- I General Characteristics
- II Nonfarm Housing Characteristics
- III Farm Housing Characteristics
- IV Residential Financing
- V Block Statistics

Housing statistics for census tracts are to be included in the Population reports on census tracts.

U. S. CENSUS OF POPULATION: 1950

Volume

- I Number of Inhabitants
- II Characteristics of the Population

Succeeding volumes will cover the following subjects:

Census Tracts, Nativity and Parentage, Nonwhite Population by Race, Persons of Spanish Surname, Institutional Population, Differential Fertility, Labor Force Characteristics, Occupation, Industry, Income, Internal Migration, Education, Characteristics of Families and Households.

UNITED STATES CENSUS of HOUSING: 1950
U.S. DEPARTMENT OF COMMERCE
CHARLES SAWYER, Secretary

BUREAU OF THE CENSUS
ROY V. PEEL, Director



BLOCK STATISTICS


McKEESPORT PENNSYLVANIA

Prepared under the supervision of Howard G. Brunsman, Chief Population and Housing Division

> 1950 HOUSING CENSUS REPORT VOLUME V, PART 108

UNITED STATES GOVERNMENT PRINTING OFFICE 1951

BLOCKS · CENSUS TRACTS





BUREAU OF THE CENSUS

ROY V. PEEL, Director

A. Ross Eckler, Deputy Director
Howard C. Grieves, Assistant Director
Conrad Taeuber, Assistant Director
Morris H. Hansen, Assistant Director for Statistical Standards
Robert Y. Phillips, Assistant Director for Operations
Calvert L. Dedrick, Coordinator, International Statistics
Frank R. Wilson, Information Assistant to the Director

Population and Housing Division-

HOWARD G. BRUNSMAN, Chief WAYNE F. DAUGHERTY, Assistant Chief for Housing ROBERT B. VOIGHT, Assistant Chief for Operations HENRY S. SHRYOCK, Jr., Assistant Chief for Population EDWIN D. GOLDFIELD, Program Coordinator

Quality and Equipment Statistics—Robert C. Hamer, Chief Inventory Statistics—Carl A. S. Coan, Chief
Developmental Programs—J. Hugh Rose, Chief
Residential Financing—Junia H. Honnold, Chief
Territories and Possessions—Joel Williams, Chief
Statistical Sampling—Joseph Steinberg, Chief
Statistical Procedure—Morton A. Meyer, Chief
Processing Operations—Milton D. Lieberman, Chief

Administrative Service Division—Walter L. Kehres, Chief Agriculture Division—Ray Hurley, Chief Budget Officer—Charles H. Alexander Business Division—Harvey Kailin, Acting Chief Field Division—Lowell T. Galt, Chief Foreign Trade Division—J. Edward Ely, Chief Geography Division—Clarence E. Batschelet, Chief Governments Division—Allen D. Manvel, Chief Industry Division—Maxwell R. Conklin, Chief Machine Tabulation Division—C. F. Van Aken, Chief Personnel Division—Helen D. Almon, Chief

SUGGESTED IDENTIFICATION

U. S. Bureau of the Census. U. S. Census of Housing: 1950. Vol. V, Block Statistics, Part 108. U. S. Government Printing Office, Washington, D. C., 1952.

For sale by the Superintendent of Documents, U. S. Government Printing Office, Washington 25, D. C., or any of the Field Offices of the Department of Commerce - Price 20 cents

PREFACE

This report presents statistics on characteristics of dwelling units by blocks for the city. The tabulations are based on data from the 1950 Census of Housing, taken as of April 1, 1950. Authorization for the 1950 Census of Housing as part of the Seventeenth Decennial Census was provided by the Housing Act of 1949, approved July 15, 1949.

The major portion of the information compiled from the 1950 Census of Housing appears in Volume I, General Characteristics; Volume II, Nonfarm Housing Characteristics; Volume III, Farm Housing Characteristics; Volume IV, Residential Financing; and Volume V, Block Statistics. Volume V consists of separate reports, issued as bulletins for each of the 209 cities which in 1940 or in a subsequent census had a population of 50,000 or more. These reports will not be bound into a single publication.

The subjects covered in both the 1950 and 1940 reports on characteristics of dwelling units by blocks are substantially similar,

This report was prepared under the direction of Howard G. Brunsman, Chief, Population and Housing Division, and Wayne F. Daugherty, Assistant Chief for Housing. Robert C. Hamer, Chief, Quality and Equipment Statistics Section, was in charge of coordinating the content and the format of the report with assistance from Carl A. S. Coan, Chief, Inventory Statistics Section; Floyd D. McNaughton, Chief, Equipment and Facilities Unit; Beulah Washabaugh, Chief, Tenure and Vacancy Unit; and Walter A. Hines. The compilation of the statistics was under the supervision of Robert B. Volght, Assistant Chief for Operations.

The collection of the information on which these statistics are based was under the supervision of Lowell T. Galt, Chief, Field Division. The geographic work, including the assignment of all block numbers and the preparation of maps, was under the supervision of Clarence E. Batschelet, Chief, Geography Division. The data were tabulated under the supervision of C. F. Van Aken, Chief, Machine Tabulation Division.

January 1952.

CONTENTS

INTRODUCTION

General Related reports Census tracts Use of data Comparability with 1940 Housing Census data Definitions and explanations Dwelling unit Occupancy and tenure	- 1 - 1 - 1 - 1	Definitions and explanations—Continued Condition and plumbing facilities Persons per room Color of occupants Contract monthly rent. Value of one-dwelling-unit structures Number reporting Block identification	
Table 2. Characteristics of housing by census tracts: 1950		BLES	Page
			-

Map of city, by blocks, appears following last page of tables.

VI

BLOCK STATISTICS

INTRODUCTION

GENERAL

Volume V of the Reports on Housing consists of a separate report for each of the 209 cities which in 1940, or in a subsequent census prior to 1950, had a population of 50,000 or more. Each report presents for the city, by blocks, tabulations for a limited number of subjects obtained in the Census of Housing. The subjects in these reports are similar to those in the block statistics supplements to Volume I of the reports of the 1940 Census of Housing. The subjects in this report present the number of dwelling units classified by occupancy and tenure, condition and plumbing facilities, persons per room, color of occupants, average contract monthly rent of renter-occupied and selected vacant units, and the average value of one-dwelling-unit owner-occupied and selected vacant structures. In table 1, the statistics for these subjects are summarized for the city. Table 2 contains the statistics for census tracts. In table 3, the data are presented by blocks within census tracts. Maps identifying the location of each block and the census tract boundaries are a part of this

Related reports.—Related statistics for this city are contained in the Reports on Housing, Volume I, General Characteristics; and in the Reports on Population, Volume I, Number of Inhabitants, and Volume II, Characteristics of the Population.

The Reports on Housing for each State in Volume I present data on the characteristics of dwelling units for the State by residence (urban, rural nonfarm, and rural farm), for standard metropolitan areas, urbanized areas, counties, for urban places, places of 1,000 to 2,500 inhabitants, and rural-nonfarm and rural-farm dwelling units for each county. Each report includes the following subjects: occupancy, tenure, race of occupants, type of structure, year built, condition and plumbing facilities, water supply, toilet and bathing facilities, number of rooms, number of persons, persons per room, electric lighting, heating equipment, heating and cooking fuels, refrigeration equipment, kitchen sink, radio, television, and, for nonfarm units, the contract monthly rent, gross monthly rent, and value of one-dwelling-unit structures.

Volume I of the Reports on Population shows the 1950 population of each county and of each minor civil division within the county. It also contains figures for each incorporated place, for each unincorporated place with 1,000 or more inhabitants, and for incorporated places of 5,000 or more by wards. A special series of tables presents data for each urbanized area giving the incorporated places and portions of minor civil divisions within it.

Volume II of the 1950 Population Reports contains statistics on the general characteristics of the population. Chapter A of this volume repeats the figures on number of inhabitants as shown in Volume I; Chapter B presents demographic, economic, and social characteristics of the population; and Chapter C gives more detailed cross-classifications for States and large cities and standard metropolitan areas.

Census tracts.—Census tracts are small areas into which certain large cities have been subdivided for statistical and local administrative purposes. In most cases the tracts are permanently established, so that comparison may be made from census to census. The boundaries of tracts are established so as to include approximately equal numbers of inhabitants or equal areas; and each tract is designed to represent an area that is fairly

homogeneous in population characteristics. Although the tracted areas of some cities extend into the suburbs, the data shown in this report are restricted to the tracts within the corporate limits of the city.

Use of data.—The tabulation of housing characteristics for areas as small as city blocks provides descriptive material of considerable value for technical studies of housing in the city. The statistics will be useful in compiling totals for special types of areas that may be defined to meet the requirements of individual investigators. Users of the data should bear in mind that in practically all cases the data for a given block represent the work of only one enumerator. Consequently, housing characteristics for blocks are subject to a wider margin of error than is to be expected in the figures for tracts or wards which represent returns made by a number of enumerators. Misinterpretation of instructions by one enumerator may cause a significant bias in the statistics for a block even though it may have a negligible effect upon the figures for larger areas. In particular, the enumeration of "condition" depended to a considerable extent upon the judgment of the individual enumerator. Also, failure to indicate the correct block number for a significant number of dwelling units may introduce errors into the block data.

Comparability with 1940 Housing Census data.—In the 1940 Census of Housing, reports entitled "Block Statistics" were issued as supplements to the first series of Housing bulletins. These supplements consisted of separate reports for each of the 191 cities which had 50,000 inhabitants or more in 1930.

In the 1950 reports, the block numbers used are different, in most cases, from those used in the 1940 reports. Therefore, to compare 1940 and 1950 data for a given block, it is necessary to locate the block on the maps to obtain the corresponding 1940 and 1950 block numbers.

The subjects in both the 1940 and 1950 reports are substantially similar. However, data on number of structures, year built, and mortgage status have been omitted from the 1950 report. Furthermore, in the 1940 reports average contract or estimated monthly rent was reported for all dwelling units while in 1950 average contract monthly rent is reported for some, and average value for other, dwelling units.

DEFINITIONS AND EXPLANATIONS

More detailed and complete definitions are presented in Volume I of the Housing Reports.

Dwelling unit.—In general, a dwelling unit is a group of rooms or a single room, occupied or intended for occupancy as separate living quarters, by a family or other group of persons living together or by a person living alone.

A group of rooms, occupied or intended for occupancy as separate living quarters, is a dwelling unit if it has separate cooking equipment or a separate entrance. A single room, occupied or intended for occupancy as separate living quarters, is a dwelling unit if it has separate cooking equipment or if it constitutes the only living quarters in the structure. Also, each apartment in a regular apartment house is a dwelling unit even though it may not have separate cooking equipment. Excluded from the dwelling unit count are large rooming houses, institutions, domitories, and transient hotels and tourists courts.

In the 1940 Census, a dwelling unit was defined as the living quarters occupied or intended for occupancy by one household.

A household consisted of a family or other group of persons living together with common housekeeping arrangements, or a person living entirely alone. However, the enumerator was not explicitly instructed to define rooms as dwelling units on the basis of cooking equipment or separate entrance.

The number of dwelling units in the 1950 Census may be regarded as comparable with the number of dwelling units in the 1940 Census. Some living quarters may have been classified as separate dwelling units in the one census and not in the other. Further, in the 1950 Census, living quarters with five or more lodgers were not tabulated as dwelling units; generally, such quarters were included in the 1940 dwelling unit count. However, the net effect of these changes is probably small.

Occupancy and tenure.—Dwelling units are classified by occupancy and tenure into four groups: owner-occupied; renter-occupied; vacant nonseasonal not dilapidated, for rent or sale; and other vacant and nonresident. A dwelling unit is classified as owner-occupied if it was owned wholly or in part by the head of the household or by some related member of his family living in the dwelling unit. All other occupied units are classified as renter-occupied whether or not cash rent was actually paid for living quarters. Rent-free units and living accommodations received in payment for services performed are thus included with the renter-occupied units.

A dwelling unit is considered vacant if no persons are living in it at the time of enumeration. New units not yet occupied were enumerated as vacant dwelling units if construction had proceeded to the extent that all the exterior windows and doors were installed and final usable floors were in place. The classification "Vacant nonseasonal not dilapidated, for rent or sale" is descriptive of the vacant dwelling units reported in this classification. "Other vacant and nonresident" units include all dilapidated and seasonal vacant units as well as the not dilapidated units which were not for rent or sale.

Because of changes in enumeration procedures, the counts of total vacant units in 1940 and 1950 are not strictly comparable. In 1940, vacant units were enumerated if they were labitable; units uninhabitable and beyond repair were excluded from the enumeration. In 1950, units were included regardless of condition if they were intended for occupancy as living quarters. Therefore, no comparison should be made between the data on "vacant nonseasonal not dilapidated, for rent or sale" units from the 1950 Census and data in the 1940 Census reports.

In both censuses, dwelling units occupied entirely by nonresidents were included with vacant units not for rent or sale. Trailers, tents, houseboats, and railroad cars which were vacant were excluded from the dwelling unit inventory in both 1950 and 1940.

Condition and plumbing facilities.—Data on condition of a dwelling unit are shown in combination with data for selected plumbing facilities and are, therefore, limited to units for which both condition and plumbing facilities are reported. Plumbing facilities include water supply, toilet facilities, and bathing facilities,

The category "with private bath" includes those dwelling units reported with both a flush toilet and a bathtub or shower inside the structure for the exclusive use of the occupants of the unit. The category "no private bath" includes those dwelling units not having private flush toilet or not having private bathing facilities. The "no running water" category includes units with only piped running water outside the structure or with only other sources such as a hand pump.

A dwelling unit is "dilapidated" when it is run-down or neglected, or is of inadequate original construction, so that it does not provide adequate shelter or protection against the elements or it endangers the safety of the occupants.

Persons per room.—The number of persons per room has been computed for each occupied dwelling unit b dividing the number

of persons in the dwelling unit by the number of rooms in the dwelling unit. All persons enumerated in the Population Census as members of the household (including lodgers, servants, and other nonrelated persons) are counted in determining the number of persons that occupy the dwelling unit. The number of rooms in the dwelling unit includes all rooms available for living quarters throughout the year. Not counted as rooms are bathrooms, closets, pantries, halls, screened porches, and unfinished rooms in the basement and attic.

Color of occupants.—Occupied dwelling units are classified by color of head of household according to the definition used in the 1950 Census of Population. The group designated as "non-white" consists of Negroes, Indians, Japanese, Chinese, and other nonwhite races. Persons who are not definitely Indian or of other nonwhite race are classified as white.

Contract monthly rent.—Contract monthly rent is the rent, at the time of enumeration, contracted for by the renter regardless of whether it includes furniture, heating fuel, electricity, cooking fuel, water, or personal services.

Monthly rent for vacant dwelling units is the amount asked for the dwelling unit at the time of enumeration. The average monthly rent relates to renter-occupied dwelling units and vacant nonseasonal not dilapidated units for rent. Dwelling units which are occupied "rent-free" are not included with the units reporting rent.

Value of one-dwelling-unit structures.—Average value is shown for owner-occupied dwelling units and vacant nonseasonal not dilapidated units which are for sale only. Value is shown only if the unit is in a one-dwelling-unit structure without business and if it is the only dwelling unit included in the property. The value represents the amount for which the owner estimates that the property, including such land as belongs with it, would sell under ordinary conditions and not at a forced sale. For vacant units, value is the sale price asked by the owner.

Number reporting.—Occupancy and tenure are reported for all dwelling units, and color of occupants is reported for all occupied units. The corresponding distributions for these subjects in table 1 are based on all dwelling units and on occupied units, respectively. For all other subjects, the distributions are based on the units for which the specific characteristics are reported, that is, the "Number reporting."

The number of dwelling units for which the enumerator ubtained no report on a particular item is shown for the city totals only; however, the number "not reported" can easily be derived for each area in tables 2 and 3 by subtracting the number reporting from the total number of dwelling units (or total occupied).

Block identification.—A map or series of maps is included In this report showing block numbers for each block, number and letter designations for tracts, and the names of principal streets.

Blocks are identified by serial numbers, a separate series of numbers being used for each tract. Thus, the location of each block for which data are presented in table 3 may be determined by referring to the tract and block number shown on the map. Similarly, data for a specific block may be located in the table by reference to the map for identification numbers of the tract and block.

If no dwelling units are reported for a block, the block number is not listed in table 3, although it is shown on the map. Dwelling units for which the block number was not reported are indicated in the table by the symbol "NR." Detailed data are not shown for such dwelling units, nor for blocks containing fewer than three dwelling units. Average monthly rent is not shown when the monthly rent was reported for fewer than three dwelling units. Average value is not shown when the value of one-dwelling-unit properties was reported for fewer than three dwelling units. All dwelling units are included, however, in the statistics for the city and for each tract.

Table 1.—CHARACTERISTICS OF HOUSING FOR THE CITY: 1950

Subject	Number	Percent	Subject	Number	Percent
OCCUPANCY AND TENURE All dwelling units	7,151 7,700 83	100.0 47.5 51.2 0.6 0.7	PERSONS PER ROOM Occupied dwelling units Number reporting 1.50 or less 1.51 or more Not reported	14,725 14,048 677	100.0 95.4 4.6
CONDITION AND PLUMBING FACILITIES All dwelling units	15,039 14,880 9,988 3,505 1,387 159 4,892	100.0 67.1 23.6 9.3	CONTRACT MONTHLY RENT Renter-occupied, and vacant nonseasonal not dilapidated units, for rent—Number reporting. Total contract monthly rent. Average monthly rent. VALUE OF ONE-DWELLING-UNIT STRUCTURES	7,360 257,417 34.98	
COLOR OF OCCUPANTS Occupied dwelling uaits	14,851 14,163 688	100.0 95.4 4.6	Owner-occupied, and vacant nonseasonal not dilapidated units, for sale only—Number reporting—— Total value or sale price————————————————————————————————————	5,154 40,722,600 7,901	

¹Restricted to 1-dwelling-unit properties.

Table 2.- CHARACTERISTICS OF HOUSING BY CENSUS TRACTS: 1950

	,	All dwelling	g units by a	occupancy		by co	welling uni indition an oing faciliti	d	Oc	cupied dwe	lling un	its		et monthly rent ¹	Value ² of o	ne-dwelling - tructures
Census tract				Vacant non- season al	Other		No	No run-		Persons roor		Occu-		Average		Average
	Total	Owner occupied	Renter occupied	not dilap., for rent or sale	vacant and non- resident	Number reporting	private bath or dilap.	ning water or dilap.	Total	Number reporting	1.51 or more	pied by non- white	Number reporting	monthly rent (dollars)	Number reporting	value (dollars)
TOTAL	15039	7151	7700	8 3	105	14880	4892	1387	14851	14725	677	688	7360	3 4.9 8	5154	7,901
134123 14443 14445 11445 11445 11445	6190 2190 524 487 9193 400 367 188	424 741 1411 1353 3563 1741	56338 21483 14738 5560 4380 160	2 2 2 7 3 8 4	331855343333	5288 2189 512 481 913 3513 5166 187	4293977792455507141	202 82 11 81 86 90 155 129	60879 1899 51809 51809 5176 181	6287 509 4774 9076 3513 181	78 17 13 36 41 73 56 8	15554271016	9886385798 4945344876 5113353411	23.297 32.297 35.297 35.307 31.334 37.334 35.312 28.67	1365 772 2110 116	7.2516 5.660 7.0537 5.2687 9.3682 6.356 7.350
1 4 9 0 1 1 5 5 3 4 5 1 5 5 5 7 1 5 8	1 3 0 8 2 0 0 0 1 1 8 1 1 5 7 4 6 5 3 8 4 5 6 8 0 5 5 7 9	5496 5136 5182 441 360 496 408 411 420	7 4 1 0 5 4 7 5 5 7 5 5 7 5 6 6 6 1 5 1	10 4 10 8 2 4 3	8 6 11 5 9 4 3 8	12960 1177 1565 6379 1574 576	5 7 1 9 4 6 2 3 4 0 4 2 6 2 4 1 1 1 1 9 9	139 497 52 114 426	1 2 9 0 6 1 1 1 6 5 5 1 5 6 4 6 6 3 7 2 5 7 7 1	1 2 8 4 4 1 9 5 7 7 1 5 4 6 0 6 2 3 1 0 6 7 7 5 7 5 6 7	8 5 3 2 9 1 4 2 9 2 8 7 7 1 6	17 13 38 1	2506545599 0524955544 7 55125111	32.45 58.01 42.84 41.67 29.76 36.43 41.15 40.29	97348885585 40124888585 7347383333	6.474 17,450 8,067 8,360 5,341 10,9185 7,661 8,193
159 160 161 162	649 407 599 507	295 262 364 311	346 142 230 189	3 4 6	5 3 1 1	648 391 596 500	241 95 182 127	58 8 55 12	641 404 594 500	637 378 592 497	16 14 21 23	2 5 3 2	333 135 215 172	3 0.1 4 3 2.8 2 3 4.7 3 3 4.4 8	210 198 282 228	6,730 7.056 7.665 6,936

For renter - occupied dwelling units and vacant nonseasonal not dilapidated units, for rent, For owner - occupied dwelling units and vacant nonseasonal not dilapidated units, for sale only.

Table 3.—CHARACTERISTICS OF HOUSING FOR CENSUS TRACTS, BY BLOCKS: 1950

[Detailed statistics not shown for blocks containing fewer than 3 dwelling units, nor for dwelling units not allocated by blocks (designated by NR)]

		A	ll dwelling ar	units by o	eupancy		by co	welling u ndition a ing facil	and	Oce	cupied dwel	lling un	its		ct monthly rent ¹	Value of o	ne-dwelling- tructures
Census tract	Block	Total	Owner occupied	Renter occupied	Vacant non- seasonal not dilap., for rent or sale	Other vacant and non- resident	Number reporting	No private bath or dilap.	No running water or dilap.	Total	Persons room Number reporting		Occupied by non- white	Number reporting	Average monthly rent (dollars)	Number reporting	Average value (dollars)
139	12346890 1112	1046 11059 1429 157	21 11112	28361 28161 3848 1475		3	231611042149945	26 20 16 27 23 14 45 47	2626 13491	3211105987 142987	303 111 405 148 148 57	66 8 7 4 2 8	15 3 8 1	223 1 1 1 3 2 1 4 5 5 3	20.92 21.34 27.31 30.545 17.38 19.38 231.92	1	
	136 17 18 19 23 236 28 29	3334177 4477 153 112	3 3 6 2 4 1	29 38 41 21 85 7 11 3	æ		32 40 39 27 74 5 15 11	275 3197 675 51	5 5 17 49 5	32 41 41 27 87 15 11	32 41 41 27 86 7 15 3	1 1 3 2 15	1 12 7	29 38 40 21 84 7 11 3	24.62 25.31 22.87 24.47 20.39 17.85 30.45 20.66 36.50	1 5 1 3	7.800
	315 3367 337 330 41	68 66 87 173	2811	20 5 5 17 2			2 8 6 6 1 7 3	12 2 3 3	1	28 6 6 17 3	28 6 6 17 3	3		17 5 3 17 2	59.75 28.23 39.20 31.66 29.76	5	5.600
140	123 467 89 10	215631 297 270 270 277	136 11 91773	22 11 20 31 20 60 23 14		1	23363 297 270 277	10 9 19 27 16 4 23	7 3 6 2 16 14 8	23 14 26 42 29 27 27 27 27	22 14 26 42 29 27 27 27	2 3 4 1 1	4	21 10 19 31 20 4 19 21	32.66 28.80 27.87 32.87 29.55 40.75 27.52 36.90 34.07	1225 4 422	5.46 0 6.37 5 2.50 0
	1 2 1 3 1 4	24 21 27	5 7 13	18 14 14	and the state of t	1	24 21 27	16 15 16	10 10 3	23 21 27	23 21 27	3 2	1	17 12 10	27.00 32.16 30.40	2 4 8	4.42 4.90
141	12346790 1112	17281931934796	3 6 1 2 2 3	14637 117 114636		1	172 128 119 134 196	10 1 22 5 2 3 4 6	3	17 12 38 11 9 13 46 19 6	17 12 38 11 8 13 4 6 19	1.13		11 6 35 11 7 11 4 6	28.72 32.00 40.00 32.45 28.42 24.72 34.75 29.16 33.30 28.66	1 5 1 1	12.60 (7.40 (
	13 14 15 17 18	6 1.5	5 5 5 3 8 6	1 10 12 4 6			6 15 15 6 11	10 6 5 3	5 1 1	6 15 15 6 12	6 15 15 6 11	4	5	1 10 12 4 5	1 7.5 0 4 4.0 8 2 2.7 5 4 2.4 0	3 3 1 1 4	8.33 6.00 7.00
142	1234557899111	19938575 228775 229	5643221735	8295654394	1	1 5	14714437502219	1689695462	5 2 12 2	12838875 228175 22219	128328 238 177 5022 19	1 2 1 2 1 1	3	82 82 125 144 144 125 14	5 5 6 2 3 3 4 5 3 0 5 0 3 4 3 6 3 6 5 7 2 9 0 0 4 7 0 8 3 9 2 6	1 3 2 1 1 2 2 1 4	7.83 9.00
	123 156 167 189 2021	11 13 12 14 6 11	315522412	83 87 122 20 10		The state of the s	11 13 12 14 6 11 13	5337913121	1 1 1 1	11 13 12 14 4 6 11 14 4	10 4 13 12 13 4 6 11 14	1 1 1		8 3 8 7 12 2 2 9	4 3.7 5 5 6.3 3 4 1.6 2 4 4.8 5 4 4.9 1 5 2 2 2 3 7.3 0 3 3.0 0	2 1 3 1 1 3	9.33 7.23
	2 3 3 4 5 5 6 7 2 7	20 28 76 12 29	1 3 8 23 12	16 20 52 7 17		1 1	20 28 73 12 29	1 12 10 52 6 6	1 21 3	19 28 75 12 29	18 28 75 12 29	1 1 0	5	16 18 52 15	36.87 29.66 31.44 19.20 37.86	2 5 9 5	7.50 5.16 5.72 10.57

For renter - occupied dwelling units and vacant nonseasonal not dilapidated units for rent.

For owner - occupied dwelling units and vacant nonseasonal not dilapidated units, for sale only.

Table 3.—CHARACTERISTICS OF HOUSING FOR CENSUS TRACTS BY BLOCKS: 1950—Con.

		A	ll dwelling ar	units by oc id tenure	cupancy		by co	velling u ndition a ing facil	ınd	Oci	upied dwe	lling un	its	Contra	ct monthly rent	Value ² of c unit s	ne-dwelli tructures
Census tract	Block	Total	Owner occupied	Renter occupied	Vacant non- seasonal not dilap., for rent or sale	Other vacant and non- resident	Number reporting	No private bath or dilap.	No running water or dilap.	Total	Persons root Number reporting		Occupied by non- white	Number reporting	Average monthly rent (dollars)	Number reporting	Averag value (dollars
142	28 29 30 31	15 17 11 23	8 10 2 6	7 7 9 16	1		15 17 11 23	1 12 8 16	10 7 12	15 17 11 22	157 117 22	5 1 3	1 5 2	7 7 9 17	56.28 22.14 28.00 22.88	6 8 2	3.7 3.4
143	1 2 4 5 6 7	16 11 9 1	2 3 5	1 4 8 3		· 1	16 11 9	5 5 4	3	16 11 8	16 11 8	1 2	8	14 8 3	3414 34.50 25.00	2 4	4 .3
	10 12 13	5 12 2 13 26	1 5 5 8	4 7 8 16	2		12 13 25	9 13	23 4 4	5 1 2 1 3 2 4	11 13 24	1 1	1 0 1 1	7 7 16	1 5.25 1 8.28 2 5.0 0 3 0.7 5	4 3	4.1 1.4.3
	14 15 16 17	1 B 2 4	8	10		-	18	14	6 4	18	18	1		10	2 8.6 0	5	5.9
	1 8 1 9 2 5 2 6 2 7 2 8	25 26 5 3 26 7	4 2 2 2 10	2 1 4 3 1 1 5 6		1	2 5 5 3 2 6	16 4 4 2 22 7	8 3 1 12	25 6 5 3 25 7	23 6 5 3 25 7	4 1 4 2	10 1 3 1 13	14 3 1 15 6	23.85 25.00 21.66 22.86 1933	2 2 6	5,0
	29 31 33 33 34 35	16 7 25 23 55	6 3 4 11 18	10 4 21 12 37			15 25 23 55 51	9 5 10 7 27	1 4 6 1 2	1 6 7 2 5 2 3 5 5	15 7 25 23 55	1 1 6	2 6 2 18	9 4 21 12 37	2 2.8 8 2 8.5 0 3 7.0 9 3 5.5 0 2 2.4 0	4 2 2 6 12	4 .5 6 .3 6 .1
·	35 36 38 39 40	5 1 2 5 1 5 7 2	5 6 14	4 4 2 0 9 5 6		2	51 24 15 69	2 0 . 6 3 8	1 9 7	5 0 4 2 5 1 5 7 0	5 0 4 2 5 1 5 6 8	63 3 88 8	4 8 4 1 8 2 2 5	43 3 19 9 53	3 3.4 1 3 0.6 6 2 2.6 8 2 1.7 7 3 1.0 9	3 3 4 4	6.3 3.9 3.7 7.5
144	1 2 3 4 5 6 7	159 13 6 13	6 4 4 1	9 3 9 5 9	2		158 13 6 13	47 7 2 5	2	157 13 6 12	157 13 6 12	16 1 1	1	91 9 4 8	3 6.1 0 2 4.1 1 3 6.2 5 3 0.0 0	37 3	8 .5 4 .8
ļ	6 7 8 9	7 16 17 7 17	1 3 6 6 8 2 3 4	1 10 9 5 14			7 16 17 7 17	1 7 5 4 9 6	2 3 7	7 16 17 17 17	7 16 17 17 10	1 3	1	10 9 5 14	3 4.9 0 6 1.1 1 3 3.6 0 3 2.8 5 2 7.6 6	1 5 7 2	5.4 5.7 3.9
	11 12 13 14 15 16 17	10 11 24 14 24 14 23	4559553	6 17 15 19 20	2		10 11 24 14 24 14 23	6 28 3 7 5 11	3 1 3 11	10 12 12 14 13 13	10 11 24 24 14 23	1 3 2 1	1	6 17 5 17 8 20	3 5.5 0 3 6.5 0 4 3.9 4 3 4.2 0 4 0.0 5 4 2.8 7 3 1.6 5	32 153 2	6.5 7.3
	19 20 21	15 34 40	5 15 9	10 19 31			1.5 3.4 4.0	9 7 15	1	15 34 40	15 34 40	1 2 1	22	10 18 30	2 5.9 0 3 4.3 8 2 7.3 6	11 5	5.0 5.1
	23 45 67 89 0	39 869 869 708 44	16 7 13 11 38 11 11	22 22 15 27 37 317 3	1	1	398 868 887 807 804	18 13 8 8 0 47 15 14	12 11 9 17 2	3868888804 4	38 25 28 38 38 68 27 40	4 1 2 3 11 4 3 2	9 6 1 2 5 4 5 2 1 1 2 2	22 28 15 15 17 93	27.63 51.86 50.27 52.73 26.24 23.17 26.17 29.00	11 3 4 11 5 28 7 5	5.7 3.65 9.1 6.4 4.5 4.1 5.3
	3334556789 333333333333333333333333333333333333	297 253 239 145 36	89 1529 429	2 1 1 2 8 7 5 1 1 7		1	29 17 24 33 9 14 5 3	14 3 13 4 5 8 1	1 1 1	9655 945 55 6 1 2 2 1 1	29 165 23 14 15 16	2 1 4	25 9 15 4	2 0 1 2 8 7 5 1 7	24.00 32.50 27.50 36.62 34.42 37.40	346229426 1229426	4.8 6.0 4.5 6.3 4.0 6.3
145	5 7	11		11			1.1	10	10	11	11	1		11	17.09		
	13 14 15 16 17 18	1 2 10 64 55	1	1 0 6 2 5 1	8	1	10 61 51	2 6 7	1 3	10 63 53	10 62 49	1 5 1		10 59 49	3 8.7 0 4 2.1 6 3 6.5 3		

Table 3.—CHARACTERISTICS OF HOUSING FOR CENSUS TRACTS, BY BLOCKS: 1950—Con.

		T	ll dwelling	units by o				welling u			cupied dwe			Contra	1950 — Co	Value ² of o	ne-dwelling-
Census			ar	nd tenure	Vacant		pluml	ing facil	ities		Persons	s per			renti	unit s	tructures
tract	Block	Total	Owner occupied	Renter occupied	non- seasonal not dilap., for rent or sale	and non-	Number reporting	No private bath or dilap.	No running water or dilap,	Total	Number reporting	1.51 or more	Occupied by non- white	Number reporting	Average monthly rent (dollars)	Number reporting	Average value (dollars)
145	22134567 222222222222222222222222222222222222	7 199 258 108 38 34 13	3 1 18 3 5	4 18 28 8 9 1 38 31 13	1	1 1	5 19 25 104 38 38 34 13	3 7 51 26 4 15 1	1137	7 195 107 4 378 333	5 19 25 105 37 83 333	4 9 2	1	4 1855 8 3 3 5 3 1	35.75 33.27 42.76 37.82 36.12 34.00 36.10 34.07	1 6 3	8.166 11.556
146	2345 56789 111	3 1 20 53 33 35 35 35 36 4	1 3 3 1 2 10 2 8	2 179 13179 33385 5		1 1 1	3 033899 253343168	2 14 38 30 21 34 33 432	1 117 123 127 362 3	3 20 25 32 33 43 37 43 64	3 202 532 339 43262 62	1 4 8 9 2 2 1 10 11	1 8	2 179 143 33 33 85 52	2 8.6 4 3 8.7 3 3 8.7 3 3 2.1 3 3 3.4 8 3 4.4 1 3 6.8 4	1 2 1 5	0 0 %
	12 13 14 15 16	47 29 21 24 17	13 19 6 5 10	34 10 15 19			46 29 21 24 17	26 10 8 18 10	18 3	47 29 21 24 17	46 29 21 24 17	4 1 1 1		33 10 15 18 7	3 6.8 7 2 7.8 0 3 2.7 3 3 3.6 1 3 0.1 4	10 13 5 4 7	6.500 6.438 7.840 7.000 4.571
147	1234567890	7 17 10 42 25 29 29 11 9	106 165 183 183 68	3773691199B38	1 2 2	,	77 10 42 25 29 11 16	4 2 11 2 13 11 3 4	1	7 17 9 42 27 27 27 119 16	179 411 227 271 16	1 1 1	1	37 42 220 140 108 27	65.00 35.28 35.00 42.00 61.00 36.71 27.40 29.87	1 7 3 14 30 18 3 4 5	5.571 5.333 7.7146 13.650 5.016 6.333 5.500
	112 113 1145 117 1189 120	19 12 2 36 25 21 14 12	11 17 102 9 5 7	17 13 10 5 6 7	1	1 1	19 355 225 214 114	6 19 5 62 12	1	19 34 23 22 14 11 14	19 33 23 21 14 11	1 1 1 1		17 14 . 9 5 67	3 6.8 7 4 6.8 2 5 5.3 5 5 1.0 0 4 3.4 0 4 3.0 0 7 8.5 7	9 7 3 8 7 3 4	6.222 8.928 11.166 9.000 10.185 8.500 8.750
	21	25	11	14			25	4		25	25			14	39.28	9	6.222
148	4 5 6 8 9	54 25 2 4 38	4 2 2	47 25 2 35	8	1	5 4 2 5 3 3.8	44 11 2 37	44 10 2 .37	51 25 4 37	51 25 4 37	2	3	4 9 2 5 2 3 5	3 3.4 8 3 2.2 0 2 4.5 4		
	11 12 13 14	1 14 13 15	2	13 11 14	1	1	14 13 15	1 4 9 3	14 9 3	13 13 14	13 13 14	2 1	2.	13 10 15	3 5.4 6 2 0.8 0 2 1.1 3	s	
	15 17 18	3 3 15	2	1 2 8	1		3 3 1 5	3 3 11	3	3 2 1 5	3 2 15	2		1 3 8	1 5.3 3 2 5.7 5	2	
149	12356789011	8 18 5 10 14 130 22 7	4 9 1 4 2 1 6 4 7	483462328	2	1	88350440227	423 16632	6 5	8 17 3 5 10 4 14 28 27	8 16 3 5 10 4 14 22 7	2 1 1 5		4 8 2 4 6 13 23 18	27.75 31.25 23.50 60.00 43.07 36.91 43.77	2 4 2 1 4 3 6	4.750 5.625 4.100 6.366
	123 114 115 116 119 201	690 207 135 135 21	55 55 155 143 8	145 289 347 13	1		237469 237469 23440	12 17 22 4 34 38 14	15 17 1 1	690745 23145 135141	69 20 37 134 51 21	5 4 11 7	1 16	1 4 14 2 8 3 4 6 1 1	31.75 30.355 28.50 36.62 25.82 32.58 38.07	6 541421523	9.800 6.1.25 4.450 5.333 8.500

¹For renter - occupied dwelling units and vacant nonseasonal not dilapidated units for rent.

²For owner - occupied dwelling units and vacant nonseasonal not dilapidated units for sale only.

Table 3.-CHARACTERISTICS OF HOUSING FOR CENSUS TRACTS, BY BLOCKS: 1950-Con.

	7	1			· '			welling u		CENSO	13 IKA	.010,	DI D.	T	1950—C	7	
		A	ll dwelling ar	units by o	ccupancy	, . ,	by co	ondition a	and	Oc	cupied dwe		its		rent ¹	Value ² of unit	one-dwelling- structures
Census tract	Block	- Total	Owner occupied	Renter occupied	Vacant non- seasonal not dilap., for rent or sale	Other vacant and non- resident	Number reporting	No private bath or dilap.	No running water or dilap.	Total	Persons roor Number reporting		Occupied by non- white	Number reporting	Average monthly rent (dollars)	Number reporting	Average value (dollars)
149	22345678901	2523765347 253247	1160 1038 1827 335	1452 948 12	2	5	253 253 2 1 7	149 24 14 15 12	28 48 1	25123 2533 2653 1653 47	253 27 653 47	4 3		117 22 947 12	31.90 22.04 22.40 25.33 37.50 27.57	63931 11 5224	8.250 4,333 4,732 4,000 4,963 5,100 9,625
	3345 335 337 339 42	7 7 20 7 13 17 13 17 19	3483 1165 184	1 4 2 1 8 6 1 7 1 1 7 1 7 1 7 1 7 1 7 1 7 1 7 1 7		-	770 770 137 137 117 119	3 2 4 4 6 8 9 3 1 2 3	4	770 207 137 137 129 111	77 20 73 17 13 13 19	2 4 1		112 117 15 10	31.00 44.81 35.63 40.28 17.06 35.10 38.83	325 193 141	6.833 9.100 4.477 7.000 4.133
	4456789012 555	10 10 18 18 17 17 17 18	5653 107 1011 78	455727620 1	1		100 100 18 19 17 17 18	15335 5412	2	50 10 17 17 17 17 18	5 10 10 17 17 17 17 18	1		134 44 82 56 20 10	40.00 36.50 25.50 32.50 31.00 25.83 38.70	3321646152 152	7.833 8.833 5.255 5.36409 5.5
	5457890123 5556666	151834548667	9 10 8 18 3 4 5 15	12262352			1507 2734 154867	899343 295	1 6	15183 28345 4867	150 28 34 15 48 27	1 5 1 1 1		5 110 25 25 22 14 2	38.00 37.00 25.30 20.40	356 177 144 113	10.333 8.800 4.866 3.714 4.750 6.000 5.090 5.333
	667 667 667 773 775 776	3 1 2 0 1 9 1 0 1 5 6 7 1 0	12 13 7 3 5 5 4 7 5	2 0 7 1 1 2 5 2 0 1 0 5		1	32 20 18 10 56 17	13 9 9 4 1 4 4 4 4	:	32 20 18 10 15 17 10	32 20 18 5 10 5 6 16	1		19 7 10 2 4 2 10 3	28.78 25.42 24.10 34.00 43.60 46.33	6 96155243	6.000 5.333 5.166 5.200 7.660 8.625 10.166
	7789 7789 8823 8834 886	1 4 7 11 8 13 10 10 9	247595763	2 3 4 3 4 5 2 3 1 0	1	1	4 7 11 18 12 10 10 14	1 5 6 5 9	1 1 1 3	4 7 11 13 10 9 13	4 7 11 8 10 9 13	1 1 2		2 2 3 2 3 5 2 2 2 2 3 2 2 3 2 2 3	2 4.66 2 8.33 2 8.60 3 2.80	223584541	7.0 0 0 7.1 0 0 6.1 8 7 4.8 7 5 5.9 0 0 5.5 0 0
	87 889 912 993 994 997	5 10 9 7 13 5 3	22866223 6	33 23 11 12 23 3			5 10 9 7 13 5 3 9	4 2 2 2 2 1		55 19 73 135 39	5509733539	1		33 13 10 12 2	27.00 29.66 31.66 36.20	1 4 3 5 1 2 3	6,750 8,666 3,400 6,833 5,000
	98 999 1001 1012 103 105 106 108	14 10 5 30 13 12 31	36325322	1 1 4 2 1 5 1 0 1 8 1 0 1	1		14055303122	11 7 1 4 3 11 5	1 1 1 1	14 105 53 23 130 130 133	14053003023	1 1 1 1		114 22 15 9 17 10	37.63 38.75 41.46 42.77 27.76 38.70	12122	6,0 5 O
	109 110 111	12 6 16	8 8	4 3 8	1		1 2 6 1 6	3 1 4	1	1 2 5 1 6	12 5 16	1		4 3 6	39.00 45.33 62.16	528	6.000 1.3.462
150	1	8	3	5 1			8			8	8			3	69.33	2	

Table 3.—CHARACTERISTICS OF HOUSING FOR CENSUS TRACTS, BY BLOCKS: 1950—Con.

~	<u> </u>	adic 5.	- CHAI	CACIE	KISTIC	SOF				CENSU	SIRA	C15,	BI BI	JOCKS:	1950 — Co	n.	
		A	ll dwelling ar	units by o nd tenure	ccupancy		by ec	welling w ndition a ing facili	nd	Oct	cupied dwel	lling un	its	Contra 1	ct monthly rent ¹	Value of o unit s	ne-dwell tructures
Census tract	Block	Total	Owner occupied	Renter occupied	Vacant non- seasonal not dilap., for rent or sale	Other vacant and non- resident	Number reporting	No private bath or dilap.	No running water or dilap.	Total	Persons room Number reporting		Occupied by non- white	Number reporting	Average monthly rent (dollars)	Number reporting	Average value (dollars)
150	23456789	12 18 15 15 14	14 13 13 10	6 4 6 1 1	1 2		12 18 15 15 14 11			18 18 14 14 14 11	11 18 7 14 14 11		1	5 4 5 1 1	7 4.2 0 5 2.7 5 6 6.4 0	5 6 10 4 13	1226 901 2719 2557 1759 2389
	10 11 12 13	19 24 18 17	6 13 12 9 14	6 1 2 8 3	1		19 24 18 17	3		19 24 17 17	19 24 17 17			6 12 8 3	6 8.3 3 5 4.6 6 4 8.0 0 3 8.3 3	9 B 9 8	22.3 13.0 15.7 7.4
151	14	24	17	7			24	5	-	24	24	1		7	49.14	17	9,6
	1 3 4 5 6 8 9 10	10 7 14 12 7 8 8 14	7 6 7 6 6 6 5 4 3	3 1 7 6 1 2 3 10			10 14 12 7 8 13 14	2 4		10 7 14 12 7 8 8 14	10 7 14 12 7 8 14 14	1		3 17 5 12 30 11	4 5.0 0 6 2.5 7 3 5.6 0 3 6.6 6 5 0.4 0 6 0.5 4	5 3 5 4 5 6 3 2 1	9,2 8,0 14,9 8,6 9,8 10,5 10,0
	12 13 14 15 17 18 19	6 4 5 3 5 6 8	34332557	3 3 1 3 1 3			6 4 5 3 5 6 8	1		6 4 5 3 5 6 8	5 4 5 3 5 6 8 8	1		3 2 31313	8 4.5 6 4 4.3 3 3 2.0 0	2 4 3 3 1 5 5 5 5	9.7 13.0 9.8 8.4 9.0 10.4
	21 22 23 24	12 10 5	5 4 3	3 4 4 1 3	1		1 8 1 0 5	3 1 3		7 12 9 5	7 12 9 5	-		4 5 1	4 5.0 0 4 7.5 0 3 8.0 0	3 5 2 3	10.6 7.5
	25 26 27 28 29 30	6 1 2 4 1 4 23	3 4 3 8	1 1 15			4 23	11		4 23	4 23	1		1 14	4314	4 3 4	7.0 5.6 6.5
	3345567890412	10 8 12 7 19 11 11 11 11	8 8 2 5 7 3 1 1 5 4 7 6	1 47 67 55	1		100 108 129 197 191 111 111	255 23 2		10 0 8 8 2 9 7 1 8 1 1 1 1 2 1 1 1 1 1 1 1 1 1 1 1 1 1	10 08 12 9 7 8 11 12 11 12 11 12 11	1		12 2462 12486755	32.53 32.53 49.73 48.116 60.55 48.16 55.52	7 7 1 4 1 3 6 2 4 4 6	7.5 10.3 7.8 9.7 7.7 12.0 8.8 9.9
	43 44 45 46 47 48 49 50	22 16 17 11 12 12 4 20 8	16 11 11 87 52 116	65 62 57 19 2	1		22 16 17 11 12 12 4 20	7 2 7 2 2 2 3 4 1		22 16 17 10 12 12 3 20	22 16 17 10 12 12 20 8	1		645345292	39.16 34.00 41.00 41.66 42.00 42.00 38.44	13 6 5 7 7 3 6	9.2 5.6 8.2 9.7 8.0 7.6 7.1 8.5
	55 55 55 55 55 66 66 66 66 66 66 66 66 6	7 311 166 133 8 7 108	5 3946767847	2 1 2 5 2 2 4 3		1	7 3 11 16 6 13 8 7 10 8	2 4 3 2 1 2	1 2	7 3 11 16 12 8 7 10 8	31 11 16 12 8 7 10 8	1 2		2 12 12 5 2 2 4 3	36.08 45.00 55.75 37.66	36 36 75 77 73 6	97.8 97.8 57.6 55.6 56.6 56.6
	63 64 65 66 67 68 69 70 71	10 8 10 8 11 15 9	5486807585	5488358854	1		10 10 8 10 10 15 13 139	3 1 4 5 1 2	1 1	1 0 8 1 1 5 9 3 1 1 9	10 10 10 10 10 10 15 13 11 19		123	5422341842	52.00 38.25 29.33 31.25 39.62 27.75	8 3 8 3 6 6 7 3 4 3	95.8 95.8 8.0 7.1 57.5 68.6 68.6
	7.3	6	4	.2			6			6	. 6			2	 	3	7

⁴For renter - occupied dwelling units and vacant nonseasonal not dilapidated units, for rent.

⁴For owner - occupied dwelling units and vacant nonseasonal not dilapidated units, for sale only.

Table 3.-CHARACTERISTICS OF HOUSING FOR CENSUS TRACTS, BY BLOCKS: 1950-Con.

		A	ll dwelling ar	units by o	ccupancy		by co	welling u indition of oing facil	and .	Oc	cupied dwe	lling un	its	Contra	et monthly rent ¹		one-dwelling tructures
Census tract	Block	Total	Owner occupied	Renter occupied	Vacant non- seasonal not dilap., for rent or sale	and non-	Number reporting	No private bath or dilap.	No running water or dilap.	Total	Persons roor Number reporting		Occupied by non- white	Number reporting	Average monthly rent (dollars)	Number reporting	Average value (dollars)
151	7757790123888888888888888888888888888888888888	64 112 23 11 75 86	3796263433	373724 1724 153	1	1	142 120 105 175 86	36232 2 2		64423407586	6 14 12 20 4 10 7 5 8	1	14	3633344153	27.33 34.33 34.33 55.05 58.75 52.50 41.00 43.33	2482123522	6.62 7.73 5.66 9.50
	85 86 88 89 99 99 93	7 10 6 2 6 14 4	3 4 6 3 4 4 3 5	4 6 3 2 10 14	-		7 10 6 6 14 9	52 22 3	1	7 10 6 6 14 4 9	796 66449	1		3 4 6 3 2 9 1 4	35.00 44.50 43.33 41.33 32.50	1 1 5 1 8	8,50 6,66 4,83
	94 9567 998 9900 1000 1003 1004	5 88 10 11 16 15 12 11	3 444424557	3 14 4 7 6 12 7 7 9	2	æ	5 8701865271 11 15271	1 3 2 1 6 7 2 6 8		5 8 18 11 16 13 16 11	5 87 18 16 16 17 12 11 11	2		1 1 1 1 1 1 7 6 1 1 1 1 1	37.754 50.54 63.514 63.884 464.66 441.66 452.653	3 3 2 2 2 3 2 3 3	4.23 9.83 9.66 9.66
· ·	105 106 107 108 109 111 1112 1113	26 17 15 11 8 7 7 8 7	11745 452353	14 10 5 10 7 3 4 43 4		1	2569 151 187 787	9 2 4 1 2 5 4	2 7 1	25795186787	2579 151 1678	1 2 1		139 55 10 77 22 43 4	3 2.5 3 4 6.5 5 4 4.0 0 4 5.4 0 4 0.5 7 4 8.5 0 4 2.5 0 4 2.5 0	5 4 1 3 2	6.70 9.25 9.00
	115 1117 1118 1120 1221 1223 123	1123514284	5 6 1 2 1 6 3	6623 3 21			11 12 3 5	4 7 2 4 1 2	6	112 123 5 4 8 4	11 12 3 5	1 1 1	3	66233	3 0.1 6 3 5.0 0 3 3.3 3 2 8.6 6	3 4 1 5	8,93 7.62
	12278 12278 1223 13333 13334	255326111763	1 1 4 1 2	1 2 5 6 6 1	1		5 3 6 11 7 6 3	22 69 463	2 1 5 4 6 2	5 3 6 10 7 6 3	5 3 6 10 7 6 2	1 2 2 1 1 1	2 6 6 6 3	12 57 65 1	21.20 24.57 25.33 28.66	3 1 1 3	5.53 3.0.6
152	1 3 4 5 6 7 8 9 10	117 22 30 28 10 10 5	6459855693	53719358 1935818	1		117 213088 1088105	7		1 1 7 2 2 3 0 2 7 8 1 0 8 1 0 5	10 22 29 27 10 8			53711035211	49.00 50.00 38.28 51.36 57.90 30.33 86.20	3 11 14 13 22 3 7	8.1 6 1 2.1 3 8.8 2 1 1.0 0 1 0.6 6 1 3.2 8
	134 145 17 189 190 21	28 31 15 4 63 87	18 16 3 3 1 2 8 2 6	8 1 4 1 1 6 3 4 4 6 1	1	1	28 31 149 463 187	65 721 11862	e C	26 30 14 9 46 12 8	25 30 1 4 9 4 6 1.2 8 6	1 2	1	10 13 11 5 4 5 6	28.80 4115 3918 36233 4925 3540 36.50	14 18 1 1 2 4	5.1 1 6.8 7 9.2 5
	22 23 24 26 27	19 1 8 10 15	17 3 2 7	1 5 6 8		2	19 8 10 15	2 4 8	F	18 8 8	18 8 8 15	1	:	1 5 6 8	75.00 61.33 31.87	15 3	7.25 14.33 9.25

For renter - occupied dwelling units and vacant nonseasonal not dilapidated units; for rent.
For owner - occupied dwelling units and vacant nonseasonal not dilapidated units, for sale only.

.....

Table 3.-CHARACTERISTICS OF HOUSING FOR CENSUS TRACTS, BY BLOCKS: 1950-Con.

		A	ll dwelling ar	units by o	ccupancy	•	by co	welling u indition of ing facil	and	Oc	cupied dwe	lling un	its		et monthly rent ¹		one-dwelling- structures
Census tract	Block	Total	Owner occupied	Renter occupied	Vacant non- seasonal not dilap., for rent or sale	Other vacant and non- resident	Number reporting	No private bath or dilap.	No running water or dilap.	Total	Persons root Number reporting		Occupied by non- white	Number reporting	Average monthly rent (dollars)	Number reporting	Average value (dollars)
152	289 333 333 335 337	22208 2208 31697 179	11 13 6 11 6 13 6 8 8	1091221339 1133914	1	1	222082283169733	579236270 10	1	21 22 20 32 16 17 38	20 21 20 32 16 17 38	13		10992 1933 14	4 3.2 0 3 7.8 8 4 2.2 2 5 3.1 5 4 3.4 6 3 5.0 0 3 11.0 7	985562431 21	7.888 5.875 8.900 114.66 8.375 9.333 6.643
	3 90 1 1 2 3 4 4 4 4 4 4 4 4 4 4 4 4 4 4 4 4 4 4	3 7 0 1 6 7 9 1 4 5 7 4 3	15 57 91 89 44 33	18 237695131	1	1	3 70679 11679 115743	9 7 5 9	1	3 7 10 6 7 7 1 1 5 7 4 3	33 70 106 127 114 57 43	1		18 227604131	3 5.0 0 3 6.3 3 2 8.7 0 4 8.5 0 3 3.3 3	8 355 50643123	6.1.2.5 6.3.3.3 8.4.0.0 4.9.9.0 6.9.6.0 1.0.0.6.6 9.4.3.3
	49 50 51	4 9 2	22 6	3			4 9	1		4	4 9			2 3	4 3.3 3	1 4	8.750
	55555555555555555555555555555555555555	279 109 88 8	23 66 47 7	5 6 4 3 4 1			7 9 10 9 8 8 8	1 1 1 1	1	7 9 10 9 8 8	7 9 10 9 8 8			5 6 4 3 1 1	4 5.4 0 4 2.3 3 4 8.7 5 6 8.3 3 5 5.0 0	1 5 5 7 5	9.500 6.600 8.666 8.428 8.200
	59 60 61	14 13 2	9	5 4			1 4 1 3	2		1 4 1 3	1 4 1 3			5 4	4 5.6 0 3 7.0 0	4 7	8.0 0 0 7.64 2
	62 63 65 65 67 68	4 9 16 6 17 11	1 5 9 3 5 9	3 4 7 3 1 8			4 9 16 6 17	1 4 1 3		4 9 16 6 17	4 9 16 6 17	1		3 4 7 3 1 7 2	29.33 40.25 30.28 28.33	1 5 2 4 8 7	6,980 4,800 9,375 6,787
	69 70 71 72 73 74 75 76 77	12 9 6 9 7 20 16 5	107697417556	2 2 3 3 1			11 12 96 97 20 165 6	4 4 2 5 2 2		11 129 6977 206 165	11 12969770656	1		2 2 3 3 1	5 5.0 0 3 8.0 0	7 8668 7314 1456	8.642 6.137 7.333 10.750 10.550 13.333 8.750 11.892 12.666
-	790 812 834 867 887 887	11 6 7 14 10 10 14 7 5	75567784444	4128336311			1 1 67 1 4 1 0 1 0 1 4 7 5	4 3 4 7 1	1	11 67 14 100 10 14 7	1 1 6.7 1 4 0 0 1 4 7 5 5			4117336311	5 8 2 5 4 7 8 5 3 5 0 0 3 8 3 3 4 8 8 3 4 5 3 3	55314223332	12.700 13.000 13.000 9.625
	89 90 91	5 1 3 1	10	1 3			1 3	2		5 13	5 12			1 3	4 6.6 6	4 7	7,375 9,714
	91 92 93 94 95 96 97 98	1 13 9 6 14 13 11 16	10 9 5 10 7 6 8	3 1 4 6 5 7		1	12 9 6 14 13 11	2 3 5 4 5 5	1 2 2 4	13 9 6 14 13 11 15	13 9 6 14 13 11	1 1 1		1 4 6 5 5	33.75 46.83 42.00 33.60	7959548	9,28 5 9,500 4,100 6,111 7,500 4,500 6,750
	99 100 101 103 104 105 106 107 108	12 10 11 10 7 7 7	8 9 8 6 7 3 6 6 5	4134 41113			12 10 11 10 7 7 7	3 1 2 1 2	1	12 10 11 10 7 7	12 10 11 9 7 7			3 1 3 4 4 1	3 5.0 0 4 4.3 3 5 7.7 5 5 6.7 5	79666246	13,928 9166 9083 7,833 10250 9083
	109 110 111 112 113 114 115 116	12 12 8 11 11 11 18 10	9 8 7 4 9 9 5 1 4 4 4 ling units s	4 1 6 2 6 4 5	1	1	12 8 10 11 11 17 10	3 24 3 6 1	in the same of the	12 12 10 11 11 18 9	12 12 8 10 11 11 18 9	1		13 4152535	3 0.0 0 2 5.2 5 3 9.4 0 3 5.6 0 3 0.3 3 4 2.8 0	4 8 5 6 5 8 1 0 3	13,000 5,437 8,400 6,583 5,900 6,550 10,166

¹For renter – occupied dwelling units and vacant nonseasonal not dilapidated units for rent. ¹For owner – occupied dwelling units and vacant nonseasonal not dilapidated units for sale only.

Table 3.—CHARACTERISTICS OF HOUSING FOR CENSUS TRACTS, BY BLOCKS 1950—Con.

		A	all dwelling				All d	welling u andition a bing facil	nits and		cupied dwe	·		Contra	act monthly	Value ² of	one-dwelling- structures
Census tract	Block	Total	Owner occupied	Renter occupied	Vacant non- seasonal not dilap., for rent or sale	Other vacant and non- resident	Number reporting	No private bath or dilap,	No running water or dilap.	Total	Persons roos Number reporting		Occupied by non- white	Number reporting	Average monthly rent (dollars)	Number reporting	Average value (dollars)
152	11190 11223 11223 1122 1122 1122 1122 1122	50 35 76 12 46 12	5732639449	3 3 1 3 3 8 3			50 103 4 7 6 12 4 6 12	2 2 4		50 10 35 76 12 46 13	5 10 3 5 7 6 12 4 6			3133	69.33 46.56 31.66	5521528435	9.760 9100 8.400 6.875 8.3756 11.700
	123012 12331234 13334567	10 15 12 9 31 25 23 19	107 112 7 167 17 17 5	14 2 15 8 9 125		3	108 15 129 315 229 10	26 32 4 5 7 2 8 1	3 5 1	1085 1139 1150 1150 110	10 15 12 9 31 25 20 19	1 1 1		3 2 14 8 9 12	31.66 37.57 45.37 33.00 37.33 37.20	10 10 10 10 10 12 10 5	8.5000 8.6000 7.3000 5.500 6.8900 5.900
	138 139 140 141 142 143	9 15 14 10 14 7	2 10 3 9 10	7 5 1 1 4 7			9 15 14 10 14	262164	1	15 14 10 14 7	9 15 14 10 14	1		7 5 11 4 7	4 2.4 2 4 2.4 0 4 0.9 0 4 4.2 5 3 5.8 5	ଷ ବ ଷ ଷ 5	5.077 7.187 8.100
153	1234567890 10	45 107 149 142 122 15	4525978994	72525321	1	1	4507494225 1 1 1125	3 3	1	4597493215	4597493215 193215	1		7 2 5 2 5 3 2 1	4 9.1. 4 3 7.6 0 3 4.8 0 4 5.0 0	4525476873	9.500 9.500 8.600 7.125 5.733 5.812 4.466
	112 113 115 115 118 119 20	1086397 1254	5 6 6 2 5 7 9 4 3 2 1 2	5 a 1 4 3 1 1 5		-	1086397 1547	3 4 2 1 1	3	1086397 12547	10 8 6 3 9 7 125 4 17	1 1 1 2		5 2 1 4 2 1 1 5	37.80 42.75 36.80	4 6 5 2 4 7 8 4 3 2 1	6.540 5.40 5.40 5.40 5.40 6.20 6.20 6.30
	1234567890 22222222222	22 1163258759 11258759	151 48 10 47 125 7	10252115 2115		-	21163 12587 159	7 2 1 2 2 3 5		111637858759 1158759	21168258759	1 2 1		10 2 5 2 10 15	22.66 37.40 34.00 51.60 52.40	119 4 5 8 2 6 4 7	7.136 6.000 5.1240 7.000 6.966 7.750 10.000 9.928
	3123 3334 3353 337 341	668443553337	59691009116	1755256121		1	662 113 114 115 115 115 115 115 115 115 115 115	646222		6 16 11 12 15 15 13 7	661142 1142 1143 1153 1153 1153			17 4 4 2 4 6 1 3 1	4628 38.75 58.25 52.00 41.16	5 6 3 7 9 9 9 11	8.400 9166 10000 8,928 9,011 9,222 11055 10.581 9,500
	445 445 445 447 449 455 55	1 1 8 120 1069 15120 9	8 5 6 8 3 6 10 7 4 6	3362235563		1	11 8 12 10 9 15 12 10 9	1 4 1 1 5 2 1		118 120 105 152 109	10 8 12 10 5 9 14 12 10 9	1		3362235562	5333 6933 46.83 65.00 55.00 36.80 56.66	6337339134	9,833 8,833 10,666 8,850 7,833 9,722 10,000 7,675
	234567890 5555555556	9 6 13 8 17 13 2 9	7 5 8 7 4 8 10	2 1 5 1 2 9 2 1	1		9 6 13 8 6 17 13	3 2 2 1 2	1	9 6 13 8 17 12	9 6 13 8 17 12 9			2151282	41.00	5 3 5 6 3 7 9 7	9.000 7.500 8.900 1.2.500 1.0.2.85 9.000 7.714

For renter - occupied dwelling units and vacant nonseasonal not dilapidated units for rent.
For owner - occupied dwelling units and vacant nonseasonal not dilapidated units, for sale only.

Table 3.—CHARACTERISTICS OF HOUSING FOR CENSUS TRACTS, BY BLOCKS: 1950—Con.

	1 	able 3	-CHAR	ACTE	CISTIC	S OF	HOUS	ING	FOR	CENSU	IS TRA	CTS,	BY BI	LOCKS:	1950 — Co	on.	
		A	ll dwelling an	units by o	cupancy		by co	welling un ndition a ing facili	nd 🖟	Occ	cupied dwe	lling un	its	Contre	ct monthly rent ¹	Value* of o	ne-dwelling - tructures
Census tract	Block	Total	Owner occupied	Renter occupied	Vacant non- seasonal not dilap., for rent or sale	Other vacant and non- resident	Number reporting	No private bath or dilap.	No running water or dilap.	Total	Persons roor Number reporting		Occupied by non- white	Number reporting	Average monthly rent (dollars)	Number reporting	Average value (dollars)
153	6123 663456 6666	11 11 6 8 12 6	866594	35 332			11 10 5 8 12 6	5 2 2		11 11 6 8 126	11 10 6 8 11	1	,	3 5 1 3 2	4 5.0 0 5 3.8 0 5 3.3 3	53556a	12.900 9.666 8.760 8.000 7.250
154	2 3 4	4 3 3	3 1 3	1 2			4 3 3	2 3		4 3 3	4 3 3			1 2	-	3 1 3	3.8 3 3 4.3 3 3
	5 6 15 16 17 18	2135251	3	2 2 5		1	2 5 5	1 3 3		2 5 5	2 5 5			5 5 5	-	3	5.166
	2156912345 2223553555	24 12 13 4 8 7 4 95	47 61 65 473	5 7 3 2 2 2			10 13 4 8 7 4 95	1 4 2 2 2 2 2 4	2 1	423 1134 874 95	122 133 48 7 48 5	1		55888 88	32.00 31.80	4 55 4 4 3 5 2	7.750 6.000 7.500 6.750 5.375 4.000 6.000
	367389401423445	33935 1134 1134 166	1 8 5 1 4 10 7 9 2	2572116549	100 CONTROL OF THE PROPERTY OF	1	339 35 11 13 14 16	2 6 4 2 1 6 4 4 2 0 1 0	2 3 1 1 1 3 1 1 2 1	3 13 8 3 5 11 13 14 6	2 1 2 8 3 5 1 1 1 2 1 4 6 1 6	1 1 1		2532116549	25.40 23.66 38.33 22.80 40.25 23.77	1 3 4 1 4 8 4 8 1 6	8.3 3 3 3 6.3 7 5 5.1 2 5 8.1 2 5 5 6 8 7 4.7 5 0
	7812345678 44555555555555	7 3 4 4 14 10 10 17 10	2342268783	5 1282397	1		72344 140 100 117 110	5 2 2 1 1 5 1 4 8 3	1 1 5 1	7343 443 100 117 110	7 3 4 3 3 1 4 9 10 17 10	1 1		5 228 297	2 4.2 5 2 4.2 5 2 8.1 1 2 8.2 8	1 3 4 1 1 5 5 6 6 8	5,200 5,200 5,700 6,000 5,333
	59 61 62 64 67 71 72	12 86 10 10 10 22	10 4 5 9 8 6 6	2 4 1 1 4 1			12 8 6 10 3 10 7	2 4 3 2 1 1	2 4	12 8 6 10 3 10 7	11 8 6 10 3 10			2 4 1 1 1 3 1	29.00	7 2 4 9 1 6	6.571 6.525 4.888 5.083 5.750
	7 3 45770 8 1 2 3 4 5 6 8 8 8 8 8 8 8 8 8 8 8 8 8 8 8 8 8 8	4 1433333 137662	2 4 2 10 8 11 60 9	1 1 3 4 2 7 4 7	. 3	: 1	4 43 13 12 137 136 6	3 3 4 4 5 1 1 3	17 5 1	4 3 13 13 13 13 16	4 4 3 13 122 13 134 16 6	1 2 7 2		1 2 4 1 7 3 5 1	33.25 33.16 28.60	2 4 2 9 3 11 36 7 5	4.625 5.333 3.833 4.069 4.642 3.260
	87 889 90 91 93	13 11 4 14 24 8 20	8 7 2 6 10 6 4	5 3 8 13 2 16		1	13 11 4 14 24 8 20	7 4 1 10 14 2 12	2 1 6 6 7	13 10 4 14 23 80	13 10 4 14 23 8 20	3 4	1	5 3 2 8 1 2 2 16	28.00 30.00 28.12 21.00 26.81	5 5 2 4 4 4 3	2.08 0 3.90 0 4.37 5 4.17 5 5.87 5 4.60 0
155	1 7 8 9 1 2 1 1 3 1 4 1 5	5 1 2 1 6 1 7 4 1 9 1 1 4 3	16 16 16 3 9 10	35 1 1 4			51 16 17 4 9 10 13	1 27	2	51 16 17 4 9 10 14	51 15 17 4 9 10 13	6		3 5 1 1 3	2614. 3033	8 16 16 2 8 9	6.000 12.062 11.187 12.000 11.222 12.722 16.000

For renter - occupied dwelling units and vacant nonseasonal not dilapidated units, for rent.
For owner - occupied dwelling units and vacant nonseasonal not dilapidated units, for sale only.

Table 3.—CHARACTERISTICS OF HOUSING FOR CENSUS TRACTS, BY BLOCKS: 1950—Con.

	.[A	ll dwelling ar	units by o	ссирапсу		by ec	welling u ndition s ing facili	nd	Oc	cupied dwe	lling un	its		ct monthly rent!	Value ² of one-dwelling unit structures	
Census tract	Block	Total	Owner occupied	Renter occupied	Vacant non- seasonal not dilap., for rent or sale	Other vacant and non-resident	Number reporting	No private bath or dilap.	No running water or dilap.	Total	Persons room Number reporting		Occupied by non- white	Number reporting	Average monthly rent (.)llars)	Number reporting	Averago value (dollars
155	167 1190 120 225 225 227	3 55 2 7 5 1 0 9 2 1 1 1 0	6 10 2 17 9 6 17 11	3 5 4 2 1 5 8 2 4	1	1 1	55275 25081 2110	1 4 3 8	33	55175 37598119	355 31 75 25 98 21	7 3 1		354 20 28 8	3 3.0 4 2 9.8 0 2 8.3 7 4 6.2 5	6 1 4 2 11 9 4 15 9	11.25 4.25 6.13 16.77 7.87 12.26 15.78
	280 331 333 334 336 337 338	10 50 88 9 9 6 5 7 9	6687895479	2 1 1	1	1	1 6088996579	z		6888996579	9 6888996579	ŧ		2		6 7 8 6 9 5 7 9	1191 1572 1450 1557 1157 1157 1157 1157 1157 1157 11
	39 40 41 42 43 44 47 48	1 2 3 6 5 2 3 5 6	10 2 5 25 5	2 1 1 5 9 1		1	1 8 3 6 5 3 5 6	14	8	1 2 3 6 5	12 3 6 5 34 6	2		2 1 1 4 6 1	6 2.5 0 3 0.8 3	9 2 5 19 5	1 4.7° 1 3.6° 4.7° 5.9°
	49 50 51 52 53 54 55 57	3 3 3 1 1 1 4 7 3 1 7	13 1 9 6 4 3	19 2 2 5 3		1	3 3 3 1 1 1 4 7 3	5 4 1		32 3 11 13 7 5	32 3 11 13 7 3	1		19 1 2 5 2	4 8.7 3 2 7.0 0 6 4.4 2	8 1 8 7 3 3	7,5 4,8 4,8 8,1 6,6
	58 59 60 61 62 63 64	5 4 22 8 5	5 4 16 7 5	1 5 1		1	5 5 4 19 8 5 10	2	-	5 4 21 8 5	5 4 18 8 5 10	1		4	7625	5 3 4 12 6 5 9	10.0 13.3 16.2 14.7 11.5 8.5 7.1
	65 667 68 69 71	12 11 13 16 7 3	10 13 4 2 5	333332 216		1	12 11 13 16 7 3	1 2 4 5	:	111 13 16 3 11	12 13 16 6 3	1		3 3 1 2 1 6	48.33	9 76 8 9 3 14	9,4: 12,1: 8,6: 9,0: 12,3:
	72 73 74 75 76 77 78	11 13 21 10 14	5 B 7 14 6 B	1 6 7 4 6 8			11 13 21 10 14 9	2 4 4 7 1		6 113 121 14 14 9	6 11 13 21 10 14	1		3 6 3 6 8	25.33 34.83 51.00 46.33 51.00 40.62	4 7 3 7 4 3	6.1 6.4 8.3 1 3.4 1 0.0 1 2.6
	80 81 82 83	10 7 2 8	5 5 3	5 2		1	107	2		107	10 7			3	3 4.0 0	1 1	8.6
. 5 6	23 45 67 89 11	9 4 4 3 1 5 1 3 6 5 4 1 2 2 2 2 2 2 2 2 2 2 2 2 2 2 2 2 2 2	2 3 3 1 4 8 6 5 4 8	7 1 10 1 5			8 4 4 2 15 11 6 5 4 12	22 13 4 3 1 1 6	1 2 6	943536542 12	9 3 43 15 1 5 4 12	1 2		7 1 8 1 5	3 4.28 2 6.5 0 3 8.0 0	29 14 7 5 5 4 6	4.6 6.0 5.5 6.3 6.3 5.2
	123455678901 12118901	9111969121137	8 6 6 4 7 8 5 3 6	1 5 2 2 2 4 6	-	1 1 10 al.	9 11 9 6 9 12 11 7	34 34635	1 3	91 8692 1137	9 11 8 6 9 12 13 7	2 1		15 22236 1	37.00 31.16	75 42463336	5,0 5,3 4,8 5,1 5,0 6,0 8,0 8,0
.}	22	3 7	3 3	4			3 7	1	1	3 7	3 7	.		4	27.00	33	6.0 c

Table 3.—CHARACTERISTICS OF HOUSING FOR CENSUS TRACTS, BY BLOCKS: 1950—Con.

Table 3.—CHARACTERISTICS OF All dwelling units by occupancy and tenure						All dy by co	welling u	nits ind		upled dwel			Contra	et monthly	Value ² of one-dwelling- unit structures		
Census tract	Block	Total	Owner occupied	Renter occupied	Vacant non- seasonal not dilap, for rent or sale	and non-	Number reporting	No private bath or dilap.	No running water or dilap.	Total	Persons room Number reporting		Occupied by non- white	Number reporting	Average monthly rent (dollars)	Number reporting	Average value (dollars)
156	245 256 278 290 312 333	197575588	6553643454	44221 2133		1	1 0 9 7 5 7 5 5 5 8 8	1 1	8	1 0 9 7 5 7 4 5 5 8 7	108757445587			444221	3 3.2 5 2 6.2 5 3 5.0 0	633264 2454	7.250 8,000 5.166 5.750 10.625 10.875 11.200
	34 35 36 37 40 42 45	8201265811	7 727 137 5 4 5	1 13			8 129 49 658	1 10 2	3	8 12 50 6 5	8 12 49 6 5		-	1 12 1 1 1 1 3	3 0.6 6	7 10 3,4	6.000 6.380 6.105 5.100 9.766
	478 9012678901 555555566	11 12 15693635 11235	7 4 13 8 10 8 11 11	3 1 3 1 1 2 4		1	1 0 5 6 9 3 6 3 5 1 2 5 1 5	8 6182	1 1	1 1 4 6 9 1 1 6 3 1 5 1 5 1 5 5 1 5 5 1 5 5 1 5 5 1 5 5 1 5 5 1 5	1 1 4 1 6 9 1 1 6 3 1 5 1 5 1 5			3 4 3 1 3 7 11 3	3 5.0 0 2 6.5 0 6 3.3 3 4 6.6 6 6 1.8 5 4 9.2 7 3 5.0 0	4 4 10 7 6 6 4 9	7.750 5.500 11.000 7.450 6.810 12.500 11.08
	6645 6678 6677 6677	14 10 10 10 18 11 17 4	4 6 10 7 9 7 7 9 9	8 2 1 1 1 1 2 8 3	The second secon		14 10 10 10 8 18 11 17	22 4		14 10 10 10 18 11 17 4	139 9 10 8 18 11 17 4			7 1 10 2 8 3	65.57 36.40 8312 34.00	239586373	16.66 13.55 11.60 10.62 14.91 19.00 10.57 8.00
157	3 4 5 6 7 B	11 6 7 3 2 1 5	10 6 5 6 2	1 1 1 1			11 6 6 7 3	1 2		11 6 6 7 3	11 6 6 7 3			1 1, 1		9 6 5 6 1	9.944 6.833 8.000 6.250
	9 112 114 1156 117 1189 2212 232	8 6 10 6 6 5 10 7 6 4 6	456 6655475546	13 4 111321			586 1066655076446	1 1 4 2	1 1 1	586 10666 150764 46	586 106665 150 107646	1		1 1 1 1 1 0 3 2 1	40.33 31.75 35.00 28.33	326 6543254536	8.832 7.916 6.366 7.000 5.000 5.000 5.700 6.870 5.800 5.332 9.166
	23467890123 2233333 333	25 34 11 64 21 10 9	4 3 3 9 5 3 17 5	1 1 1 1 1 4 3 4		1	5 3 4 11 6 4 20 10 9	5 2 7	3 2 7	5 3 4 10 6 4 21 10 9	5 3 4 10 6 4 21 10 9		1	1 1 1 1 1 3 3 3	4 2.0 0 4 3.3 3 5 3.3 3	3 3 3 3 8 5 1 4 5 3	8,333 7,366 6,875 8,200 6,757 8,200 6,333
	3557890122 442	3 12 7 7 9 26 5 4 1	2 7 1 5 7 18 4 2	1 5 6 2 8 1 1		1	127 79 265 4	1 7 5 2 1 1 4 3	15 4 2 1 6 3	3 12 7 7 7 26 5 3	3 12 7 7 9 25 3	1		4 6 2 2 8 1	26.25 43.50 32.87	1 5 7 1 5 7	5.80 0 9.1 0 0 8.1 4 2 5.9 5 3 5.1 6 6
	43 44 45 46 47 48	10 18 7 7 7 3	6 4 5 6 5 2	6 13 1 2 1			10 18 7 7 3	5 7 2	3	10 18 7 7 3	10 18 7 7 3		1	3 6 12 1 2 1	3 4.66 4 7.1 6 4 1.4 1	4 22532	8.500 9.600 7.833

For renter - occupied dwelling units and vacant nonseasonal not dilapidated units, for rent.
For owner - occupied dwelling units and vacant nonseasonal not dilapidated units, for sale only.

Table 3.-CHARACTERISTICS OF HOUSING FOR CENSUS TRACTS, BY BLOCKS: 1950-Con.

		A	ll dwelling	units.by o	ccupancy		by co	welling u ondition s oing facil	and	Oc	cupied dwe	lling un	its		et monthly rent ¹	Value ³ of one-dwelling- unit structures	
Census tract	Block	Total	Owner occupied	Renter occupied	Vacant non- seasonal not dilap., for rent or sale	Other vacant and non- resident	Number reporting	No private bath or dilap.	No running water or dilap.	Total	Persons roos Number reporting		Occupied by non- white	Number reporting	Average monthly rent (dollars)	Number reporting	Average value (dollars)
157	9245678901 4555555566	36 114 77 86 158	36757786557	4 8	1	1	36 114 77 86 15 18	1 5		36 113 77 86 157	36 11 137 78 65 157	1		28	5 3.5 0	36567786556 116	6.166 8.800 7.962 8.714 8.7506 8.466 8.48
	655890123 77777	37 4 1 1 33 155 4	23 22 20 20 20 20 20 20 20 20 20 20 20 20	1 4 4 1 1 6 6 2			3774 337 1553	5 22342		37 4 33 15 15 4	27 4 23 15 15	1		1 3 3 1 6 5 2	4 4.6 6 2 8.0 0 4 0.3 3 5 3.0 0	1 21 1 7 7	7.500 10.000
	75 77 78 79 81 81 83 86	15523115631	55 36313	5 8 5 .			55 311563	7 2 1	8	5 5 3 11 5 6 3	55 5 11563	2	:	4 2 4	4 0.2 5 3 7.0 0	35 34213	6.500 8.760 7.500 7.750
	87 889 90 923 933	9549123	624 4 1	3 3 5 2	:	:	9 5 4 9	2 1 2		9 5 4 9	9 5 4 9 3			3 3 5	3 3.3 3 3 6.0 0 3 8.4 0	2 3 2	9.333
158	13456789101112	SADDWOULDD 40	4 2 4 2 2 3 1 1	2 1 1 2 2 3		1	4 5 5 3 5 3 4	1 2 1		44453 3 53 4	4 4 5 3 3 5 3	1		2 1 2 2 2 3	31.66	4 2 4 1 2 2 1	4.750 12.000
	14 15 16 17 18 19 20 24 25	4 6 7 1 8 6 3 1 0	424 5636	3 3	·		5 7 8 6 3	2 2 3 1 1 3	1	6 3 7 8 6 3	5 3 7 8 6 3 10	1		3 3	3 4.66 5 6.0 0 5 7.5 0	1 1 1 5 6 3 5	10000 9666 9000 6580
	27890123 2233333333333	14 7 10 8 10 14 12 19 6	11 7 8 5 7 8 11 11 5 3	3 3 3 6 1 8 1 4			14 7 10 10 10 14 12 19 6	9 3 1 6 2 1 3	1	1 4 7 1 0 8 1 0 1 4 1 2 1 9 6 7	1 4 7 10 8 10 14 12 18 6 7	1		2 23 3 6 1 8 1 3	29.00 44.33 35.00 44.50 33.33	55555555555555555555555555555555555555	9,400 6,600 5,000 5,400 8,333 7,270 8,611 10,500
5 .	3378901234445	3 2 12 4 7 1 9 18 5	2 8 3 4 7 14 5	1 4 1 3 2 4			3 12 4 7 9 18 5	3		3 12 4 7 9 18 5	3 12 4 7 18 5 9			1 1 3 2 4	3 5.7 5 4 0.0 0 3 0.0 0	2 6 3 6 1 3 5 9	6.583 6.000 8.833 9.166 9.100 6.277
	4 67890123 5 5555	9 13 10 14 1 6 12 10	10 6 8 2 9	3455		1 1 1	130 14 6 12 10	1 4 6		130 13 13 13 18 18	13 10 13 5 12 9	1 2 4		3444	34.33 46.25 35.75 51.66 29.33 31.66	7 5 4 1 6	6.642 9.920 11.250 6.750 5.500

For renter - occupied dwelling units and vacant nonseasonal not dilapidated units for rent.

For owner - occupied dwelling units and vacant nonseasonal not dilapidated units for sale only.

Table 3. - CHARACTERISTICS OF HOUSING FOR CENSUS TRACTS, BY BLOCKS: 1950 - Con.

		A	ll dwelling an	units by oo d tenure	eupancy		by co	velling u ndition a ing facili	nd	Occ	cupied dwe	lling un	itș	Contra	ct monthly rent ¹	Value ² of one-dwelling- unit structures	
Census tract	Block	Total	Owner occupied	Renter occupied	Vacant non- seasonal not dilap.,	and non-	Number reporting	No private bath or dilap.	No running water or	Total	Persons roor Number	per n 1.51 or	Occupied by non- white	Number reporting	Average monthly rent (dollars)	Number reporting	Average value (dollars)
					for rent or sale	resident		unap.	dilap.		reporting	more		-	(uonara)		
158	56 57 58 59 61 62 63	30 10 10 15 14 7	3 8 10 12 11 5	1 3 2 2 2		1	30 10 10 15 14 7	5 1	THE PARTY NAMED IN COLUMN TWO IS NOT THE PARTY NAMED IN COLUMN TO THE PART	3 9 11 10 15 13	39 11 10 15 13 7	1		15 &&&&&	61.66	3 7 6 10 10	1 0 .3 3 9 .1 4 9 .9 1 7 .8 7 8 .4 5 6 .5 8 7 .0 0
	64	10	6 3	3		1	10	1		19 9 6	19 9 5			3	3 1.3 3 5 5.0 0	15	7.9. 9.50
	66 67 68 69	9 1 1 11	5 9	2			10	2		9 11	10			2	37.33	7	7.25 8.51
	70 71 72 73 75 76	12 15 9 4 8	9 3 7 8 6 3 7	5 7 2 1 1		1	12 15 9 4	9 2 2 1 1	1	1 2 1 5 8 4 8	12 15 8 4 8	1		5 7 2 1 1	36.00 42.71	3 3 6 5 1 6	7.60 5.60 7.80 8.50
	77 78 79 80	7 8 22	4 8 15	7			6 8 22	1 5		7 8 22	7 8 22	1		3	3 5.0 0 4 7.8 3	1 7 12	9.2
	81 82 83 84 85 86	2278994	3 7 8 9 4	1			3 8 9 9	1 2 1		3 8 9 9	3 8 9 9 4			1 1		3 5 7 9 4	8.1 (1 0.6 (8.9) 6.5 (6.2 (
159	1 2	6 2 2 6		6			5	3	3	6.	5	1		5	80.00		
	3 4 5 7 9 10 11	2 8 4 16 14 10 9	5 4 10 9 7 6 4	2 553339		1 1	8 4 16 14 10 9	1 4 3 6 3 5	2	7 4 15 14 10 9	7 4 15 14 10 9	1		2 4 3 3 3 8	2050 39.00 32.66 32.33 31.62	5 4 9 7 4 4 3	6.2 7.7 7.1 5.5 6.5 5.0 5.0
	13 14 15 16 17 11 19 22 22 22	144 149 124 125 136 21	44 44 73 65 80 11	100 105 51 118 205 610	And the second state of th		1449 11465 1165 1161	58 13 69 61 88	1	14 14 19 12 14 16 23 116 21	14 14 12 12 14 15 13 13 14	1 2	i	10 10 5 5 11 8 19 5	29.40 28.80 33.40 29.20 27.27 23.75 30.26 28.60 34.420	2 1 4 2 8 2 7 9	5.0 6.8 6.1 6.2 6.8
ı	23 24 25	12	5 4	6			125	1		12	12 5			5 1	34.40	4 3	9.7 8.6
	26 27 28 31 32 33	26 7 22 7 14 11	16 4 13 4 12 5	3 1 0 3 9 3 2 6			7 26 7 22 7 14 11	7 3 8	1	26 7 22 7 14	7 25 7 22 7 14	1		10 3 9 3 2 6	3 0.0 0 3 6.2 0 2 3.0 0 4 0.6 6 3 2.0 0	3 10 4 7 4 9 5	9.0 7.8 1 0.1 8.7 7.8 7.6 7.9
	35 36 37 38 39 40	18 12 33 23 13	6 6 8 13 4 2	1 2 6 2 5 1 0 9	1		18 12 33 23 13	20 5 6 4	4 2	18 12 33 23 13	18 12 32 23 13	2 1		1 2 6 2 5 8 7	35.00 3116 32.00 3125 27.87 26.85	4 6 4 7	6.5 7.5 6.0 6.2
	41 42 43 44	16 12 15 13	10 6 1 5	6 6 14 8			1 6 1 2 1 5 1 3	5 6 10 9	2 3 7 8	16 12 15 13	16 12 15 13	1		4 6 14 8	34.50 25.00 2414 15.62	7 5 1 4	5.5 5.1 5.3
	45 47 48 50	8 7 3 4	5 6 1	3 1 2 2	1		8 7 3	3 2 1 2	1 1 2	8 7 3	8 7 3			3 1 2	21.00	5 5	5.7 5.2
State	51 51 55 55 55 57	7 3 13 12 23	1 1 6 5	6 2 7 7 7		1	13 12 23	5 3 8 4 13	5 2 6 2	3 7 3 13 12 22	3 7 3 13 12 22			2 5 2 7 6 17	22.60 33.57 31.50 31.58	6 3 4	5.6 5.5 5.2
	57 58 59 61 62	16 9 11 7 10	5 3 4 6	11 4 8 3 3	1	1	16 9 11 7 10	6 7 5 4	1	15 9 11 7 9	15 9 11 7 8	1 1 2		11 4 8 3 3	2827 29.00 27.50 18.33 10.00	2 3 2 4 4	6.6 6.8 10.2

For renter - occupied dwelling units and vacant nonseasonal not dilapidated units for rent.

For owner - occupied dwelling units and vacant nonseasonal not dilapidated units for sale only.

Table 3.—CHARACTERISTICS OF HOUSING FOR CENSUS TRACTS, BY BLOCKS: 1950—Con.

			All dwelling units by condition and							T	1950 — Co	Value ² of one-dwelling					
ļ			ar	units.by o id tenure			by co	ndition a ing facil	ities	Oei	upied dwe		its	Contain	rent ¹	unit s	tructures
Census tract	Block	Total	Owner occupied	Renter occupied	Vacant non- seasonal not dilap., for rent or sale	Other vacant and non-resident	Number reporting	No private bath or dilap.	No running water or dilap.	Total	Persons roor Number reporting		Occupied by non- white	Number reporting	Average monthly rent (dollars)	Number reporting	Average value (dollars)
160	23 45 67 89 101	126 108 24 153 124	6566757589	6 1 4 2 16 3 8 8 4 5		1	1150 100 237 133 1114	24316412	2 1 1	126 108 28 153 1132 14	10 4 10 8 19 7 13 10 12	1 2	1.	61142 1538845	5 0.1 6 4 3.7 5 3 4.9 3 2 83.3 3 3 61.5 0 2 9.7 5 3 5.0 0	3 4 4 3 4 4 3 4 8 9	9.333 12.000 10.375 5.375 5.755 5.755 5.668 5.368
ĺ	12 13 14	3 6 1	3 3	5			3 6	1		8	3 8	1		5	3220	2 3	5.833
	15 16 17 18 19 20 21	1 7 12 3 6 8 6	5 5 3 4 7 5 4	2 7 2 1 1			6 11 3 6 8 6 4	5 4	1	7 1 2 3 6 8 6 4	7 11 3 6 8 6 4	1		2 2 1	2 3.8 3	4 3 3 3 6 4 4	3,550 7,000 6,500 9,666 6,516 5,625 7,635
	22 24 56 67 90 123 33 33 33	88749795 1577	6 5 3 1 1 3 7 10 5 6	2545842521			8874779577	2 M 4 2 4 2		8 8 7 4 9 7 9 1 5 7	8771479477	1	1	23 4 3 8 3 2 5 2 1	3 0.3 3 4 3.7 5 2 3.0 0 1 9.8 7 3 1.6 6 4 0.6 0	5 4 1 3 4 6 3 5	6.600 7.500 7.666 7.125 8.666 7.433 8.100
	356789901233441234	11 97 10 72 126 69 7	8658695675	1322131 22		2	1187 107 126697	23242 2222		997 107 1266 97	9970726697	1		1322131	2 3 3 3	5455564654	4,960 8,000 7,400 6,300 7,360 7,353 7,150 8,333 8,030 7,950
	4467890123 4455555	3 8 11 7 10 66 7 4	36566653	26 1 4 2 1			3 8 1 1 7 1 0 5 6 7 2	2 4 1 2 3	8	3 1 1 7 1 0 6 6 7	3 8 10 7 10 6 7 4	1		2 6 1 2 2 1	2 8.5 0	344546642	7.666 8.625 6.875 8.500 7.500 7.833 5.966 7.000
161	1 2 3 4 5 6 7 8 9 10	7421997767 2115	250344675234	1497322533	1		21421997757	3122433	S S	8115 8115	21421997767 5	1 2	3 2	1487322523	81.25 53.87 60.42 34.00 24.00	2739452113	10.000 10.000 10.000 9.884 8.000 8.100
	112 123 145 117 222 27	6 19 12 16 16 16	5924 136	1 9 4 8 2 3 10	1	1	6 18 12 3 6 16	15 7 2 5 6	7 6 7 2 4 5	6 18 6 12 3 6 16	6 18 6 12 3 6 16	2 1 1 1 1	10 6 12 3 4 5	9 4 8 2 3 9	27.88 22.25 20.12 25.00 20.22	4 7 2 3 1 2 4	5.675 4.257 5.333
	39	4	1	3 7			4			10	4 9	1	1	7	4233 3471		
	31 32 33	10 9 11 B	4 8 5	4 3 3		1	9 11 8	2 3		8 11 8	11 8			3 3 4	35.00 29.33	1 2 7 5	7.071 7.400
	35 36 37 38 39	10 19 15	5 14 7 8	5 8 6			10 19 15 14	7 7 8	1	10 19 15	10 19 15 14	1		5 6 5	41.75 21.40 19.16 24.40	5 13 4 5	7,000 5,000 6,750 7,000
	40 41 48 43	19 16 11 4	4 9 7 4	15 7 4	-	-	19 16 11 4	1.5 3 2 2	9 1	19 16 11	19 16 11 4	2	2	12 7 4	2 5.4 1 3 9 2 8 4 1 2 5	2 5 4	6.600 6.700 6.250
	45	31 8	12 5	9 3		ı	21 8	1 16 2	1	2 1 8	21 7	2	i	9	31.77 19.00	4 8 4	6,437 5,300

¹For renter - occupied dwelling units and vacant nonseasonal not dilapidated units, for rent.

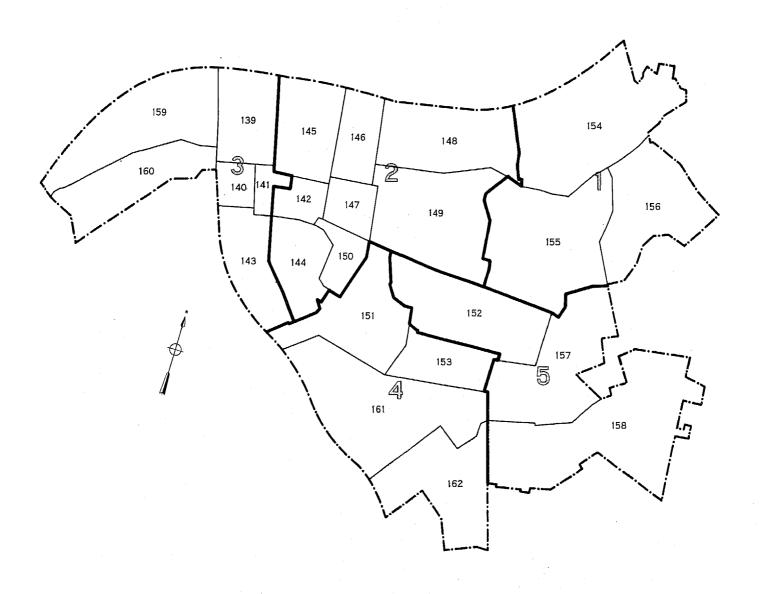
²For owner - occupied dwelling units and vacant nonseasonal not dilapidated units, for sale only.

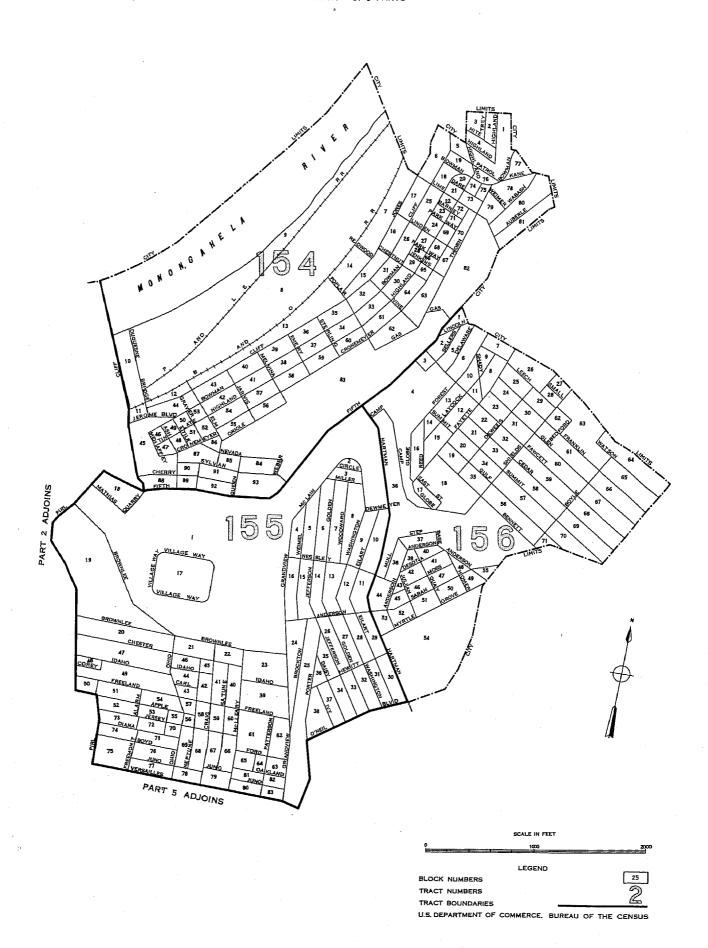
Table 3.—CHARACTERISTICS OF HOUSING FOR CENSUS TRACTS, BY BLOCKS: 1950—Con.

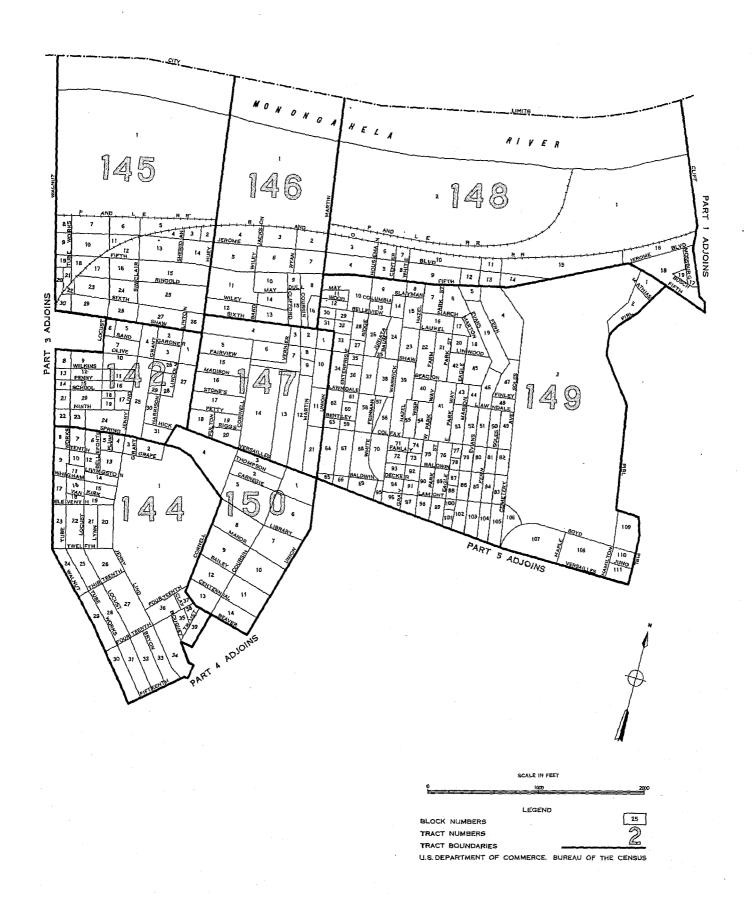
	All dwelling units by occupancy and tenure						All d	welling u	nits and		upied dwe		·	Contra	ct monthly	Value ² of one-dwelling- unit structures		
Census tract	Block	Total	Owner occupied	Renter occupied	Vacant non- seasonal not dilap., for rent or sale	Other vacant and non- resident	Number reporting	No private	No running water or dilap.	Total	Persons roor Number reporting		Occupied by non- white	Number reporting	Average monthly rent (dollars)	Number reporting	Average value (dollars)	
161	7890123457 4445555555555555	117 143 119 119 119 117	459 1153 1764	7252663663 1	1		117 144 131 119 166 137	6 3 3 10 3 5 7	3 1 1	117 143 119 119 127	117 143 119 106 127	1 1 1	1	7 2 5 5 6 3 6 6 1 1	2 6.2 8 3 0.2 0 3 4.0 0 4 9.0 0 3 8.3 3 2 9.9 0	1599 1148 4 31	5.3 0 0 5.9 4 4 6.6 9 0 7.5 2 0 5 6.8 7 5 8.1 6 6	
	58 59 60 61 62	16 11 12 27 7	10 6 10 24 7	5 2 3	1		16 11 12 27 7	3 5		15 11 12 27 7	15 11 12 27 7		1	6 5 2 3	28.33 29.00 75.00	6 8 21 7	7.250 8.583 10.000 10.000 10.000	
162	123467	18 9 13 1 36	3 12 4 5	1 6 4 8	3	1	1 8 9 1 3	1 7 1 5	3	18 8 13	18 \\ \\ \\ \\ \\ \\ \\ \\ \\ \\ \\ \\ \\	2		1 5 4 8	38.00 28.50 29.75	2 10 4 3	5,940 7,650 6,000	
	8 9 10 11	12 2 9	4 7 6	5 5	,		36 6 12	10	1	33 6 12 9	33 6 12	3		2 2 5 3	3 6.4 0 3 3.0 0 3 7.0 0	7 3 4	5,714 10,333 7125 9,375	
	12 13 14 15 16 17 18 19 20 21	14 114 116 116 118 118 118	9 6 7 9 6 8 1 2 8	5584741766			14 11 14 113 109 112 14	22562	1 1	141 114 116 110 112 114	14 11 14 11 10 10 10 11 14	1 2 1	1	5 5 5 8 4 7 4 1 6 6 5	42.20 32.80 24.62 35.21 38.75 35.33 26.00	8435766833	5.6870 10,000 5.800 8.710 7.416 5.187 4.663	
	23 25 25 26 27 28 29 30 31	8 17 18 64 54 57 57	5 6 1 4 3 2 4 3 5 4 4 4 4 4 4 4 4 4 4 4 4 4 4 4 4 4	3943211 31	8		87 8 6 3 5 4 5 7 5	1322312		8 1 5 8 6 4 5 4 5 7 5	8 1 5 8 6 4 5 4 5 7 5	2		3 9 4 3 8 · 1 3	4 2.3 3 3 8.7 7 3 4.7 5 3 1.6 6	3422142524 1	5.766 7.500 7.541 4.375 8.000	
	334 334 336 337 38 39 40 41 42	11 6663 1358 6622	75372745	4135M101	1		11 65 135 86	33188		1166 125 866	11 66 12 58 66	1 1	1	41253 11	3 6.2 5 3 3.0 0 2 5.0 0	64232534	7.583 6.625 6.433 9.200 6.666 7.375	
	477 48 49 551 554 555	28552424 7	7 5 4 2 3 5	1 1 2 1 2		:	8 5 5 4 4 7	1 2 1		8 5 5 4.	8 5 5 3 4 7	1		1 1 2		643	6.000 7.500 8.833	
	56 57899012 663665	10 11 9 24 31 126 3	4 6 8 4 3 8 5 3	6 5 1 4 1			9 11 9 4 3 12 63 4	3 8 1 3 3 3	2 1 1	10 11 9 4 3 12 6 3	11 9 4 3 12 6 3	1 1 1 1		5 3 1 4 1	37.00 28.33 32.25	2 7 4 2 7 4 1	5.500 3.625 6.571 5.250	
	66 67 68 69 70 71 72	4 1 2 8 4 1 3	2 5 4 1	3			8 4 3	3 2 2		8 4 3	8 4 3			1		4 3	8.500 3.600	

For renter - occupied dwelling units and vacant nonseasonal not dilapidated units, for rent.

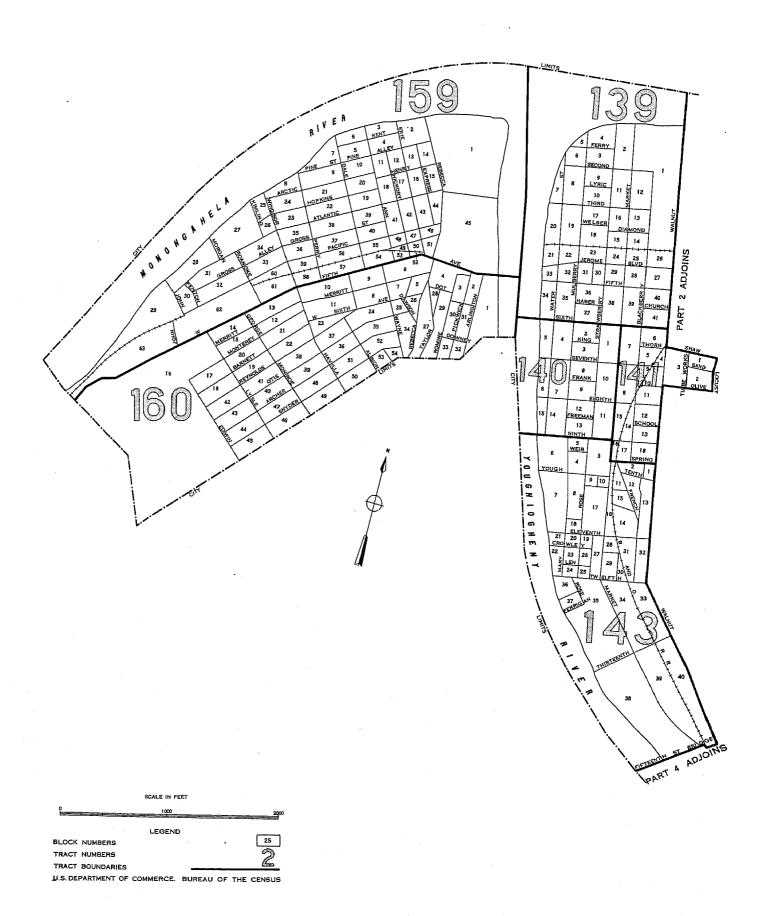
For owner - occupied dwelling units and vacant nonseasonal not dilapidated units, for sale only.

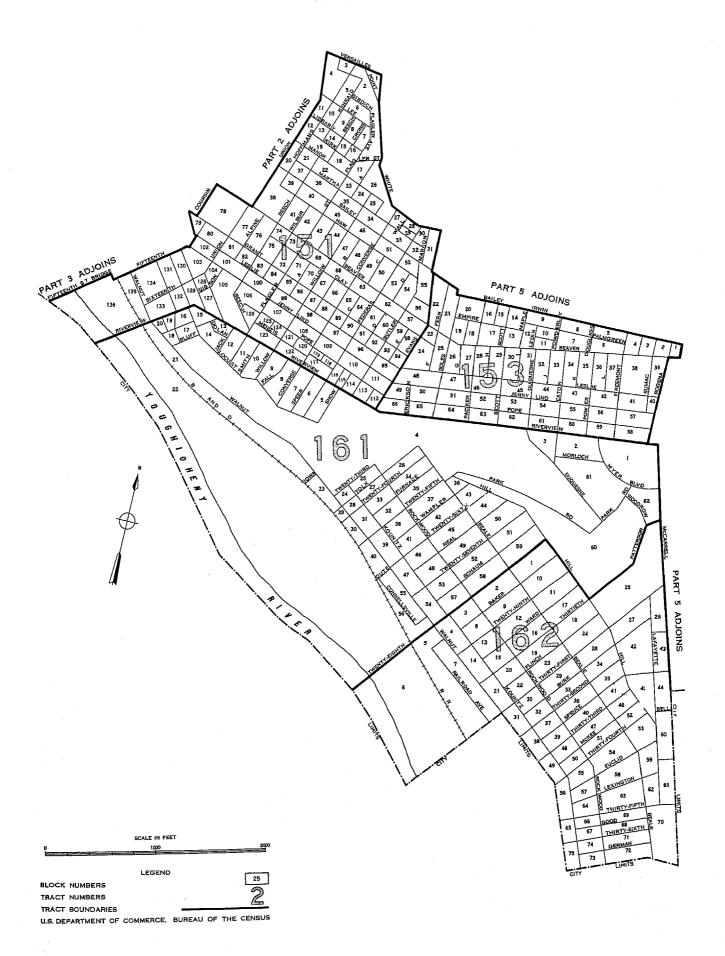


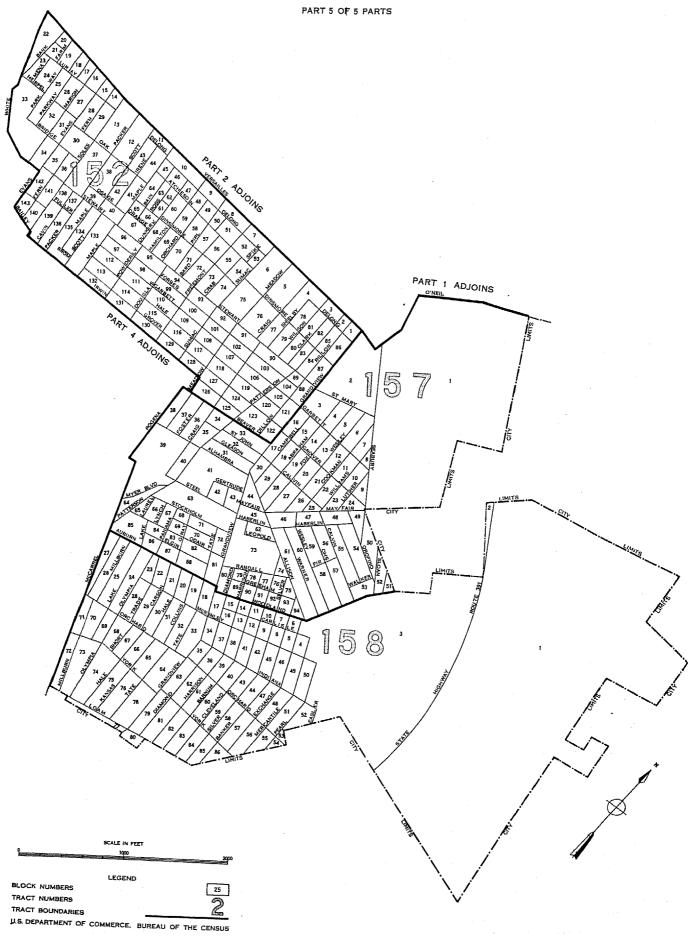




MCKEESPORT, PENNSYLVANIA, BY CENSUS TRACTS AND BLOCKS: 1950 PART 3 OF 5 PARTS








1950 UNITED STATES CENSUS OF HOUSING

U. S. DEPARTMENT OF COMMERCE • BUREAU OF THE CENSUS



MEDFORD, MASS.

BLOCK STATISTICS

U. S. CENSUS OF HOUSING: 1950

Volume

- I General Characteristics
- II Nonfarm Housing Characteristics
- III Farm Housing Characteristics
- IV Residential Financing
- V Block Statistics

Housing statistics for census tracts are to be included in the Population reports on census tracts.

U. S. CENSUS OF POPULATION: 1950

Volume

- I Number of Inhabitants
- II Characteristics of the Population

Succeeding volumes will cover the following subjects:

Census Tracts, Nativity and Parentage, Nonwhite Population by Race, Persons of Spanish Surname, Institutional Population, Differential Fertility, Labor Force Characteristics, Occupation, Industry, Income, Internal Migration, Education, Characteristics of Families and Households.

UNITED STATES CENSUS of HOUSING: 1950
U.S. DEPARTMENT OF COMMERCE
CHARLES SAWYER, Secretary

BUREAU OF THE CENSUS
ROY V. PEEL, Director



BLOCK STATISTICS

MEDFORD MASSACHUSETTS

Prepared under the supervision of Howard G. Brunsman, Chief Population and Housing Division

1950 HOUSING CENSUS REPORT VOLUME V, PART 109

UNITED STATES GOVERNMENT PRINTING OFFICE 1951

BLOCKS · CENSUS TRACTS



BUREAU OF THE CENSUS

ROY V. PEEL, Director

A. Ross Eckler, Deputy Director
Howard C. Grieves, Assistant Director
Conrad Taeuber, Assistant Director
Morris H. Hansen, Assistant Director for Statistical Standards
Robert Y. Phillips, Assistant Director for Operations
Calvert L. Dedrick, Coordinator, International Statistics
Frank R. Wilson, Information Assistant to the Director

Population and Housing Division-

HOWARD G. BRUNSMAN, Chief WAYNE F. DAUGHERTY, Assistant Chief for Housing ROBERT B. VOIGHT, Assistant Chief for Operations HENRY S. SHRYOCK, Jr., Assistant Chief for Population EDWIN D. GOLDFIELD, Program Coordinator

Quality and Equipment Statistics—Robert C. Hamer, Chief Inventory Statistics—Carl A. S. Coan, Chief Developmental Programs—J. Hugh Rose, Chief Residential Financing—Junia H. Honnold, Chief Territories and Possessions—Joel Williams, Chief Statistical Sampling—Joseph Steinberg, Chief Statistical Procedure—Morton A. Meyer, Chief Processing Operations—Milton D. Lieberman, Chief

Administrative Service Division—Walter L. Kehres, Chief Agriculture Division—Ray Hurley, Chief Budget Officer—Charles H. Alexander Business Division—Harvey Kailin, Acting Chief Field Division—Lowell T. Galt, Chief Foreign Trade Division—J. Edward Ely, Chief Geography Division—Clarence E. Batschelet, Chief Governments Division—Allen D. Manvel, Chief Industry Division—Maxwell R. Conklin, Chief Machine Tabulation Division—C. F. Van Aken, Chief Personnel Division—Helen D. Almon, Chief

SUGGESTED IDENTIFICATION

U. S. Bureau of the Census. U. S. Census of Housing: 1950. Vol. V, Block Statistics, Part 109.
U. S. Government Printing Office, Washington, D. C., 1951.

PREFACE

This report presents statistics on characteristics of dwelling units by blocks for the city. The tabulations are based on data from the 1950 Census of Housing, taken as of April 1, 1950. Authorization for the 1950 Census of Housing as part of the Seventeenth Decennial Census was provided by the Housing Act of 1949, approved July 15, 1949.

The major portion of the information compiled from the 1950 Census of Housing appears in Volume I, General Characteristics; Volume II, Nonfarm Housing Characteristics; Volume III, Farm Housing Characteristics; Volume IV, Residential Financing; and Volume V, Block Statistics. Volume V consists of separate reports, issued as bulletins for each of the 209 cities which in 1940 or in a subsequent census had a population of 50,000 or more. These reports will not be bound into a single publication.

The subjects covered in both the 1950 and 1940 reports on characteristics of dwelling units by blocks are substantially similar.

This report was prepared under the direction of Howard G. Brunsman, Chief, Population and Housing Division, and Wayne F. Daugherty, Assistant Chief for Housing. Robert C. Hamer, Chief, Quality and Equipment Statistics Section, was in charge of coordinating the content and the format of the report with assistance from Carl A. S. Coan, Chief, Inventory Statistics Section; Floyd D. McNaughton, Chief, Equipment and Facilities Unit; Beulah Washabaugh, Chief, Tenure and Vacancy Unit; and Walter A. Hines. The compilation of the statistics was under the supervision of Robert B. Voight, Assistant Chief for Operations.

The collection of the information on which these statistics are based was under the supervision of Lowell T. Galt, Chief, Field Division. The geographic work, including the assignment of all block numbers and the preparation of maps, was under the supervision of Clarence E. Batschelet, Chief, Geography Division. The data were tabulated under the supervision of C. F. Van Aken, Chief, Machine Tabulation Division.

December 1951

MEDFORD, MASS.

CONTENTS

INTRODUCTION

General	Page	Pagaitions and applications of the Pagainst Paga	go
Related reports Census tracts Use of data Comparability with 1940 Housing Census data Definitions and explanations Dwelling unit Occupancy and tenure	- 1 - 1 - 1 - 1	Definitions and explanations—Continued Condition and plumbing facilities Persons per room Color of occupants Contract monthly rent Value of one-dwelling-unit structures Number reporting Block identification	2 2 2
	TA	BLES	
Table 1.—Characteristics of housing for the city: 1950	~=	Paj	go '2
2. Characteristics of housing by census tracts: 1950			3
Table 3.—Characteristics of housing for census tracts, by blocks	: 1950		A

Map of city, by blocks, appears following last page of tables.

VI

BLOCK STATISTICS

INTRODUCTION

GENERAL

Volume V of the Reports on Housing consists of a separate report for each of the 209 cities which in 1940, or in a subsequent census prior to 1950, had a population of 50,000 or more. Each report presents for the city, by blocks, tabulations for a limited number of subjects obtained in the Census of Housing. The subjects in these reports are similar to those in the block statistics supplements to Volume I of the reports of the 1940 Census of Housing. The subjects in this report present the number of dwelling units classified by occupancy and tenure, condition and plumbing facilities, persons per room, color of occupants, average contract monthly rent of renter-occupied and selected vacant units, and the average value of one-dwelling-unit owner-occupied and selected vacant structures. In table 1, the statistics for these subjects are summarized for the city. Table 2 contains the statistics for census tracts. In table 3, the data are presented by blocks within census tracts. Maps identifying the location of each block and the census tract boundaries are a part of this report.

Related reports.—Related statistics for this city are contained in the Reports on Housing, Volume I, General Characteristics; and in the Reports on Population, Volume I, Number of Inhabitants, and Volume II, Characteristics of the Population.

The Reports on Housing for each State in Volume I present data on the characteristics of dwelling units for the State by residence (urban, rural nonfarm, and rural farm), for standard metropolitan areas, urbanized areas, counties, for urban places, places of 1,000 to 2,500 inhabitants, and rural-nonfarm and rural-farm dwelling units for each county. Each report includes the following subjects: occupancy, tenure, race of occupants, type of structure, year built, condition and plumbing facilities, water supply, toilet and bathing facilities, number of rooms, number of persons, persons per room, electric lighting, heating equipment, heating and cooking fuels, refrigeration equipment, kitchen sink, radio, television, and, for nonfarm units, the contract monthly rent, gross monthly rent, and value of one-dwelling-unit structures.

Volume I of the Reports on Population shows the 1950 population of each county and of each minor civil division within the county. It also contains figures for each incorporated place, for each unincorporated place with 1,000 or more inhabitants, and for incorporated places of 5,000 or more by wards. A special series of tables presents data for each urbanized area giving the incorporated places and portions of minor civil divisions within it.

Volume II of the 1950 Population Reports contains statistics on the general characteristics of the population. Chapter A of this volume repeats the figures on number of inhabitants as shown in Volume I; Chapter B presents demographic, economic, and social characteristics of the population; and Chapter C gives more detailed cross-classifications for States and large cities and standard metropolitan areas.

Census tracts.—Census tracts are small areas into which certain large cities have been subdivided for statistical and local administrative purposes. In most cases the tracts are permanently established, so that comparison may be made from census to census. The boundaries of tracts are established so as to include approximately equal numbers of inhabitants or equal areas; and each tract is designed to represent an area that is fairly

homogeneous in population characteristics. Although the tracted areas of some cities extend into the suburbs, the data shown in this report are restricted to the tracts within the corporate limits of the city.

Use of data .- The tabulation of housing characteristics for areas as small as city blocks provides descriptive material of considerable value for technical studies of housing in the city. The statistics will be useful in compiling totals for special types of areas that may be defined to meet the requirements of individual investigators. Users of the data should bear in mind that in practically all cases the data for a given block represent the work of only one enumerator. Consequently, housing characteristics for blocks are subject to a wider margin of error than is to be expected in the figures for tracts or wards which represent returns made by a number of enumerators. Misinterpretation of instructions by one enumerator may cause a significant bias in the statistics for a block even though it may have a negligible effect upon the figures for larger areas. In particular, the enumeration of "condition" depended to a considerable extent upon the judgment of the individual enumerator. Also, failure to indicate the correct block number for a significant number of dwelling units may introduce errors into the block data.

Comparability with 1940 Housing Census data.—In the 1940 Census of Housing, reports entitled "Block Statistics" were issued as supplements to the first series of Housing bulletins. These supplements consisted of separate reports for each of the 191 cities which had 50,000 inhabitants or more in 1930.

In the 1950 reports, the block numbers used are different, in most cases, from those used in the 1940 reports. Therefore, to compare 1940 and 1950 data for a given block, it is necessary to locate the block on the maps to obtain the corresponding 1940 and 1950 block numbers.

The subjects in both the 1940 and 1950 reports are substantially similar. However, data on number of structures, year built, and mortgage status have been omitted from the 1950 report. Furthermore, in the 1940 reports average contract or estimated monthly rent was reported for all dwelling units while in 1950 average contract monthly rent is reported for some, and average value for other, dwelling units.

DEFINITIONS AND EXPLANATIONS

More detailed and complete definitions are presented in Volume I of the Housing Reports.

Dwelling unit.—In general, a dwelling unit is a group of rooms or a single room, occupied or intended for occupancy as separate living quarters, by a family or other group of persons living together or by a person living alone.

A group of rooms, occupied or intended for occupancy as separate living quarters, is a dwelling unit if it has separate cooking equipment or a separate entrance. A single room, occupied or intended for occupancy as separate living quarters, is a dwelling unit if it has separate cooking equipment or if it constitutes the only living quarters in the structure. Also, each apartment in a regular apartment house is a dwelling unit even though it may not have separate cooking equipment. Excluded from the dwelling unit count are large rooming houses, institutions, domitories, and transient hotels and tourists courts.

In the 1940 Census, a dwelling unit was defined as the living quarters occupied or intended for occupancy by one household.

A household consisted of a family or other group of persons living together with common housekeeping arrangements, or a person living entirely alone. However, the enumerator was not explicitly instructed to define rooms as dwelling units on the basis of cooking equipment or separate entrance.

The number of dwelling units in the 1950 Census may be regarded as comparable with the number of dwelling units in the 1940 Census. Some living quarters may have been classified as separate dwelling units in the one census and not in the other. Further, in the 1950 Census, living quarters with five or more lodgers were not tabulated as dwelling units; generally, such quarters were included in the 1940 dwelling unit ccunt. However, the net effect of these changes is probably small.

Occupancy and tenure.—Dwelling units are classified by occupancy and tenure into four groups: owner-occupied; renter-occupied; vacant nonseasonal not dilapidated, for rent or sale; and other vacant and nonresident. A dwelling unit is classified as owner-occupied if it was owned wholly or in part by the head of the household or by some related member of his family living in the dwelling unit. All other occupied units are classified as renter-occupied whether or not cash rent was actually paid for living quarters. Rent-free units and living accommodations received in payment for services performed are thus included with the renter-occupied units.

A dwelling unit is considered vacant if no persons are living in it at the time of enumeration. New units not yet occupied were enumerated as vacant dwelling units if construction had proceeded to the extent that all the exterior windows and doors were installed and final usable floors were in place. The classification "Vacant nonseasonal not dilapidated, for rent or sale" is descriptive of the vacant dwelling units reported in this classification. "Other vacant and nonresident" units include all dilapidated and seasonal vacant units as well as the not dilapidated units which were not for rent or sale.

Because of changes in enumeration procedures, the counts of total vacant units in 1940 and 1950 are not strictly comparable. In 1940, vacant units were enumerated if they were habitable; units uninhabitable and beyond repair were excluded from the enumeration. In 1950, units were included regardless of condition if they were intended for occupancy as living quarters. Therefore, no comparison should be made between the data on "vacant nonseasonal not dilapidated, for rent or sale" units from the 1950 Census and data in the 1940 Census reports.

In both censuses, dwelling units occupied entirely by nonresidents were included with vacant units not for rent or sale. Trailers, tents, houseboats, and railroad cars which were vacant were excluded from the dwelling unit inventory in both 1950 and 1940.

Condition and plumbing facilities.—Data on condition of a dwelling unit are shown in combination with data for selected plumbing facilities and are, therefore, limited to units for which both condition and plumbing facilities are reported. Plumbing facilities include water supply, toilet facilities, and bathing facilities.

The category "with private bath" includes those dwelling units reported with both a flush toilet and a bathtub or shower inside the structure for the exclusive use of the occupants of the unit. The category "no private bath" includes those dwelling units not having private flush toilet or not having private bathing facilities. The "no running water" category includes units with only piped running water outside the structure or with only other sources such as a hand pump.

A dwelling unit is "dilapidated" when it is run-down or neglected, or is of inadequate original construction, so that it does not provide adequate shelter or protection against the elements or it endangers the safety of the occupants.

Persons per room.—The number of persons per room has been computed for each occupied dwelling unit by dividing the number

of persons in the dwelling unit by the number of room in the dwelling unit. All persons enumerated in the Population Census as members of the household (including lodgers, servants and other nonrelated persons) are counted in determining the number of persons that occupy the dwelling unit. The number of rooms in the dwelling unit includes all rooms available for living quarters throughout the year. Not counted as rooms are bathrooms, closets, pantries, halls, screened porches, and unfinished rooms in the basement and attic.

Color of occupants.—Occupied dwelling units are classified by color of head of household according to the definition used in the 1950 Census of Population. The group designated as "non-white" consists of Negroes, Indians, Japanese, Chinese, and other nonwhite races. Persons who are not definitely Indian or of other nonwhite race are classified as white.

Contract monthly rent.—Contract monthly rent is the rent, at the time of enumeration, contracted for by the renter regardless of whether it includes furniture, heating fuel, electricity, cooking fuel, water, or personal services.

Monthly rent for vacant dwelling units is the amount asked for the dwelling unit at the time of enumeration. The average monthly rent relates to renter-occupied dwelling units and vacant nonseasonal not dilapidated units for rent. Dwelling units which are occupied "rent-free" are not included with the units reporting rent.

Value of one-dwelling-unit structures.—Average value is shown for owner-occupied dwelling units and vacant nonseasonal not dilapidated units which are for sale only. Value is shown only if the unit is in a one-dwelling-unit structure without business and if it is the only dwelling unit included in the property. The value represents the amount for which the owner estimates that the property, including such land as belongs with it, would sell under ordinary conditions and not at a forced sale. For vacant units, value is the sale price asked by the owner.

Number reporting.—Occupancy and tenure are reported for all dwelling units, and color of occupants is reported for all occupied units. The corresponding distributions for these subjects in table 1 are based on all dwelling units and on occupied units, respectively. For all other subjects, the distributions are based on the units for which the specific characteristics are reported, that is, the "Number reporting."

The number of dwelling units for which the enumerator obtained no report on a particular item is shown for the city totals only; however, the number "not reported" can easily be derived for each area in tables 2 and 3 by subtracting the number reporting from the total number of dwelling units (or total occupied).

Block identification.—A map or series of maps is included in this report showing block numbers for each block, number and letter designations for tracts, and the names of principal streets.

Blocks are identified by serial numbers, a separate series of numbers being used for each tract. Thus, the location of each block for which data are presented in table 3 may be determined by referring to the tract and block number shown on the map. Similarly, data for a specific block may be located in the table by reference to the map for identification numbers of the tract and block.

If no dwelling units are reported for a block, the block number is not listed in table 3, although it is shown on the map. Dwelling units for which the block number was not reported are indicated in the table by the symbol "NR." Detailed data are not shown for such dwelling units, nor for blocks containing fewer than three dwelling units. Average monthly rent is not shown when the monthly rent was reported for fewer than three dwelling units. Average value is not shown when the value of one-dwelling-unit properties was reported for fewer than three dwelling units. All dwelling units are included, however, in the statistics for the city and for each tract.

Table 1.—CHARACTERISTICS OF HOUSING FOR THE CITY: 1950

Subject	Number	Percent	Subject	Number	Percent
OCCUPANCY AND TENURE			PERSONS PER ROOM		
All dwelling units	17,687	100.0	Occupied dwelling units	17,507	
Owner occupied	10,052 7,455 80 100	56.8 42.1 0.5 0.6	Number reporting. 1.50 or less. 1.51 or more. Not reported.		100.0 98.9 1.1
CONDITION AND PLUMBING FACILITIES All dwelling units	17,687		CONTRACT MONTHLY RENT		
Number reporting With private bath, not dilapidated No private bath, with running water, not dilapidated	17,394 16,813 347	100.0 96.7	Renter-occupied, and vacant nonseasonal not dilap- idated units, for rent—Number reporting	7,235	, , , , , , , , , , , , , , , , , , ,
No running water or dilapidated Condition or plumbing facilities not reported	234 293	2.0 1.3	Total contract monthly rent dollars. Average monthly rent dollars.	293,521 40,57	
No private bath or dilapidated	581	3.3	VALUE OF ONE-DWELLING-UNIT STRUCTURES		
COLOR OF OCCUPANTS	-		Owner-occupied, and vacant nonseasonal not dilap-		
Occupied dwelling units	17,507	100.0	idated units, for sale only—Number reporting	5,531	
WhiteNonwhite	17,295 212	98.8 1.2	Total value or sale pricedollars_ Average valuedollars_	58,447,900 10,567	•••

¹Restricted to 1-dwelling-unit properties.

Table 2.- CHARACTERISTICS OF HOUSING BY CENSUS TRACTS: 1950

		All dwelling	units by o			l by co	welling unit indition and oing faciliti	1	Oc	cupied dwe	lling un	its		et monthly rent ¹		one – d welling – structures
Census tract				Vacant non- seasonal	Other vacant		No	No run-		Persons roon		Occu-		Average		Average
	Total	Owner occupied	Renter occupied	not dilap., for rent or sale	and non- resident	Number reporting	private bath or dilap.	ning water or dilap.	Total	Number reporting	I.51 or more	pied by non- white	Number reporting	monthly rent (dollars)	Number reporting	value (dollars)
												_				
TOTAL	17687	10052	7455	80	100	17394	581	234	17507	17327	184	212	7235	4 0.5 7	5531	10,567
M 45 67 8901	3112 1889	12000388955 110988955 110988955 110988955	2491 88622 77521 11555	9 2 1 5 4 1 0 4 6 6 1 5	9597 127 127 19	1433 30847 1966 1714 1430 2040 1661 2251	4588576785 1959	17 19 25 29 67 62 49	1448 33675 1881 17035 14046 1628	1435 3562 19701 19701 14134 120645 2	2402 200 117 112 112	2 1 4 2 3 1 198	230 810 813 914 760 729 1130 744 1105	4 2 .03 4 7 .85 4 0 .24 4 1 .06 3 9 .03 3 7 6 .59 4 0 .24	1074 1897 5821 398 411 130 163 43	8.8.31 13.6.19 9.0.311 9.2.072 8.4.8.5 8.8.9.0

For renter - occupied dwelling units and vacant nonseasonal not dilapidated units, for rent.

For owner - occupied dwelling units and vacant nonseasonal not dilapidated units, for sale only.

Table 3.—CHARACTERISTICS OF HOUSING FOR CENSUS TRACTS, BY BLOCKS: 1950

[Detailed statistics not shown for blocks containing fewer than 3 dwelling units, nor for dwelling units not allocated by blocks (designated by NR)]

			All dwelling	units by o	ceupancy	,	by co	welling u indition a oing facil	and	0.	ccupied dwe	elling ur	nits	Contra	et monthly rent ⁱ	Value ² of unit	one-dwellin structures
Census tract	Block	Total	Owner occupied	Renter	Vacant non- seasonal not dilap., for rent or sale	Other vacant and non- resident	Number	No private bath or dilap.	No running water or dilap.	Total	Person room Number reporting	1.51	Occupied by non- white	Number reporting	Average monthly rent (dollars)	Number reporting	Average value (dollars)
C ~ 5 3	6 7 8 9 10 11 12 13 14	26 7 14 13 27 8 12 10 5	20 7 13 10 27 8 10 9 5	5 1 2 1 2	1	1	2 5 4 3 6 8 2 9 4 4 1 4 1 4 4 1	1 1 2 1	1	257 1427 127 105 14	25 14 12 27 8 12 10 15	1 2		4 1 2 1	4 5.0 0	1 6 1 1 1 1 2 7 1 9 5 1 0	1 0.1.0 9.7.5 9.2.3 7.2.8 7.2.8 7.9.9 6.9.9 6.9.9 6.9.9
	15 16 17 18 19 20	21 23 4 8 4	19 19 4 6	2 4 2			21 23 4 8 3	2	1	21 23 4 8 4	21 23 4 8 4	1	1	2 2	3 3.0 0	19 18 4 5 4	8.03 8.33 8.62 8.88 10.85
	21 22 23 24	13 19 16	12 17 15	1 2 1			6 13 19 16	1		8 13 19 16	8 13 19 16	1		1 1 1		8 10 16 15	10.56 9.70 7.73 7.56
	256789901235 2233333	28 22 36 35 10 10 19 7	27 20 36 33 10 3 7 16 7	2 2 3	1	1	28 22 36 34 10 10 19 7	1	1	27 21 36 35 10 59 19 7	27 21 36 35 10 59 17	1 1 1 1		2225	38.66	27 134 336 10 37 167	13.35 8.29 8.20 8.25 11.00 9.18 7.93
	37 38 40 41 42 43 44 45 46	2 7 411 30 8 3 8 28 7 4	6655838264	1 5 5			7 40 30 8 3 7 28 7	4 22 1 1 1 1	2 1	7 41 30 8 3 8 8 8 7 4	7 40 28 3 8 28 74	1.		45 51	31.00 33.80 47.20	6 33 85 63 8 15	8.75 6.85 8.19 6.73 5.33 6.80
	7812345678 5555555555555	26 8 13 11 29 7 29	23 68 10 7 26 5	3 1 3 1 2		1	20 6 8 13 11 7 29	1 1 1 1	1	26 8 13 10 7 29	26 8 13 10 7 29	1		3 1 3	41.66 33.66 32.33	4 1967 997 255	7.1 2 7.78 7.08 7.42 6.55 7.72 8.71 6.86 6.60
	59 61 623 645 6569 70	1442152344186	123 10 14 343 11 118 15	2 1 2 1 8 3 1			16 144211523444816	1 2 1 1 1	1 1 1	16 144 15 15 43 14 18 16	16 14 12 14 12 14 13 13 11 16	1		2 1 1 1 7 3	3114	13 11 20 9 3 3 3 3 9 9 18	6.7 6 6 7 8 1 4 6 9 3 0 4 4 5 7 7 8 8 8 8
	71 72 73 74 75 76 77 78 79 80	12 73 75 12 24 48 27 31	9 1 5 6 1 1 1 8 3 2 2 3 1 0	1214	1	1	12335217539	3	1 2	103 73 122 47 27 10	10333512246633	1 2 1		1 12 13 5 4 4	3 5.2 3 5 0.2 0 4 5.7 5 5 2.2 5	20	8.733 9.113 8.281 8.900 9.416 9.894 10.743 12.925
The second secon	888845 88888888888888888888888888888888	61137533366017	40 111 12 6 4 13 12 40 9	2 1 1 1 2 3 5 1 6	1	1	51137 531030 1030 17	1 1	1	10 6113 653 113666 16	10 601 113 53 122 620 16	1		20 1 1 23 48	5 0.7 0 3 8.5 2 4 4.8 9	31 112 63 132 130 6	1 4.5 6 6 9.33 9 9.37 5 9.38 8 9.42 2 10.42 2 9.85 6 10.75 0
	91 92	20 105	17	25	3	:	20	1	1 :	20	20	1	1	6 3 2 6	4 4.0 0 4 4.3 3 4 1.4 6	7	8.785 10.140 8.925
5 4	6 7	2 14	14		-		14			14	14					14	11.150

For owner - occupied dwelling units and vacant nonseasonal not dilapidated units, for rent.

Table 3.—CHARACTERISTICS OF HOUSING FOR CENSUS TRACTS, BY BLOCKS: 1950—Con.

		Al	l dwelling i	units by oc d tenure	cupancy		by co	velling uz ndition a ing facili	nd	Occ	upied dwel	ling un	its		ct monthly rent ^t		ne-dwelling- ructures
Census tract	Block	Total	Owner occupied	Renter occupied	Vacant non- seasonal not dilap., for rent or sale	Other vacant and non- resident	Number reporting	No private bath or dilap.	No running water or dilap,	Total	Persons room Number reporting		Occupied by non- white	Number reporting	Average monthly rent (dollars)	Number reporting	Average value (dollars)
M C - 5 4	8 9	16 217	12 3 10	211	a	1	14 217			16 214	13 214	18		2 2 1 2	29.22	10	11700
	10 11 13 14	15 25 2	10	3	5		15 18 10			10 25 10	10 23			1	2,	10 20 10	10,900 14,100 11,500 15,111
	15 16 17 18	16 21 3	16 21 3				16 21 3			16 21 3	16 21 3				-	16 21 3	14,062 13,000 13,333
	21 22 23 24 25	20 24 15	20 24 15 9 18	8			8 20 24 15			20 24 15	20 24 15			1		20 23 15	13000 11525 11773 11466 10500
	26 27 28 29	18 13 9 16	16 10 9 15	3			18 13 9 16			18 13 9 16	18 13 9 16 6	1		3	61.33	18 10 9 15 6	12472 11650 12277 12766 11083
	31 32 34 35	13 23 39	13 22 37 17	1 1		1 1	13 22 39 18	1	1	13 23 38 17	13 22 38 17			1		13 20 36 15	10,976 12,775 15,302 17,100
	36 37 38 39 40 41	18 35 8 7 12 20 21	3 4 7 6 12 19 21	1		1	3 4 8 7 12 20 19			35 7 12 19 21	35 7 7 12 19 20			1		34 7 6 12 19 20	15.544 16.428 17.000 14.916 15.026 15.925
	42 43 44	3 11 20	3 11 20				3 11 19 8			3 11 20 8	3 11 20 8					3 11 20 8	16.666 15.318 14.350 14.12!
	45 46 49 50 52	8 7 3 5 1 9 8 8 3 7	87 33 17 63 37 28	2 2 2 5			7 32 19 88 37 28			7 35 19 88 37 28	7 34 19 87 36 28	1		2 2 2 4	51.41	7 32 17 43 35 26	13428 12131 1229 12744 11205 11826
	53 54 55 56	2.8 1.0 1.0 1.0	9 10 8 5	1 2			10 10 10	1	1	10 10 10	10 10 10			1 2		9 8 8 5	14.66 17.81 18.18 18.60
	57 559 64 62 63	10 13 10 22 6	10 10 22 6 4				12 10 19 63			10 13 10 22 6	10 13 10 22 6 4	1	-			10 13 10 17 6	1810 1607 1540 1464 1316 1450
	64 65 66 67	2 7 31 14	7 31 13	1		-	4 23 14			7 31 14 9	7 31 14 9	1	<u> </u>	1		6 30 8 9	1383 1327 1318 1272
	68 69 70 71 72 73	10 15 31 48 41 22	9 13 19 31 28 21	1 2 1 7 1 1	1	2	9 15 30 48 41 22			15 31 48 39 21	15 31 48 38 21			12 17 11	4 6.5 0 5 6.5 4 5 5.4 5	24	12.97 11.08 14.32 12.90 14.38
	75 76 77	18 53 3	18 45 3	8			17 52 3	1		18 53 3	18 52 3			8	4 2.6 2	6	1446 1082 1366 1183
	79 80 81 82 83	14 34 27 30 40	10 18 13 16 23	16 14 14 17 3	- 1		54 26 30 39 29	а		34	33 26 30 38 30			16 13 13 17 3	4 81 2 5 11 5 4 6 5 3 4 7 1 7 5 1 6 6 5 3 5 8	2 4 22	12.66 12.00 12.54
	8 5 8 6 8 7 8 8	57 42 30	23 45 31	12			56 41 30	- 1		5 7 4 0	57 39 30		1	119	61.45 52.4 4 0.0 0	33 23 30 46	11.71 11.78 11.54 13.87
	89 90 91 92	5 5 2 4 1 9 1 9 1 9 3	50 24 19 18	1			54 24 19 19			55 24 19 19 19	19			1		23 18 18 3 11	1400 1411 1361 1466 1581 2333
	94 95 96 97	12	11	1		, 1	12 16 15			1 2 1 5	12 15			1 1 4		12 12 11	1425 1191 1000
	98 99 101 102 103	16 15 16 15 32 41	14 14 10 22 30	10			18 15 32 41	1 2	. 1	1 12	15 30 41		1	100	66.2	8 0 18 0 19	12.93 11.97 11.18

Table 3.—CHARACTERISTICS OF HOUSING FOR CENSUS TRACTS, BY BLOCKS: 1950-Con.

		A	l dwelling an	units by or d tenure	cupancy		by co	velling u ndition s ing facili	nd	Occ	cupied dwe	lling un	its	Contra	ct monthly rent ¹	Value of o unit st	ne-dwelling ructures
Census tract	Block	Total	Owner occupied	Renter occupied	Vacant non- seasonal not dilap., for rent or sale	Other vacant and non- resident	Number reporting	No private bath or dilap.	No running water or dilap.	Total	Persons room Number reporting		Occupied by non- white	Number reporting	Average monthly rent (dollars)	Number reporting	Average value (dollars)
W C - 5 4	104 105 106 107 109 1110 1112 1113	1671121163 535352211	11657 11294 11963	1994351 24351 252	6 1 1 1	1 1 1 1 1	314 337 331 490 221 163	3 4 1 9 6 1	3 9 1 1	15000009 12000 1215	31 35 30 30 29 49 18 21 16	1 2	1	1130114152 113112	40.94 52.93 44.89 44.89 41.92 57.60	8 6 2 10 7 24 9 18 16 13	10062 10250 10300 8071 11066 13333 13031
	1115 1116 1117 1118 1120 1221 1223	953378552 112096	9 14 13 7 8 15 12 8 9 6	5	1	3	9537842996	S		9537852696 118	9 15 17 8 15 12 8 9 6			1	4 2 5 0	9 13 13 7 8 15 10 8 6	17888 15627 15627 1587 1587 1683 1683 1686 1866
	1256790 12333 1333 1334	30 18 8 14 17 8 16 25 18	29 117 13 68 155 16	1 7 1 1 1		1	30 18 14 68 16 25 18			30 18 7 14 7 8 16 25 17	30 18 7 14 7 8 16 25 17	1		1 7 1 1	65.71	29 77 13 68 155 216	13.468 17.852 14.428 13.30 14.252 14.568 20.43
	13367 1337 1339 1141 1141 1143	3155422129 122129	3992 111 145988	5 2 2 1 0 2 7 7 1 4		1 1 1 1 1	331 224 234 222 212 2129	5 1	3	35 21 224 25 13 21 22 10 11 8	351 244 253 212 212 210 218	1		522027713	77.00 45.40 52.57 42.71 64.00	26 19 20 8 10 9 6 8	12.97 11.98 11.98 11.35 11.35 11.35 11.93
	145 146 147 148 150 151 153 154	72811153727 161727	40 16 20 6 57 6	8 2 1 4 5 5 5 1 1 1		1	47 81 18 21 114 643 7	4 3		47 82 18 21 10 65 12	47 82 18 21 63 12 7	2		5 8 8 4 5 5 1	1 2 8.0 0 5 4.8 2 8 8.2 5 4 9.8 9 6 0.0 0	38 16 20 4 4 7 5	12,22 16,81 12,37 14,50 16,75 18,28 14,80
	155 156	27 26	16	11 25			27 26			27 26	27 26	5		1 11 23	4 8.6 3 6 2.0 8	12	14.08
M C - 5 5	12345679011	5603449 7710 7355	68 114 115 117 117 117 117 117 117 117	522 429 229 229 150 20 20 20	2	s	4773344799226355	2214	1 2	580 3449 670 27 155	47 55 33 43 36 64 30 27 13 55	38		440 187 221 221 221 2040	43.37 41.77 36111 39147 3653 41275 41275 4290	1 3 4 5 1 8 2 5 17	9.33 8.50 8.10 7.87 8.20 8.38
	1346789012 110789012	51 26 28 9 25 19 17 74	2457946 1109	27 10 1 1 2 3 14		1	51 268 289 25 197 739	1 6		515 28 25 18 17 74	515 25 28 25 18 177 739	1 2		27 10 1 1 1 13	47.51 45.30 3415	2186916429 2116429	1 5 3 1 8 6 9 9 9 4 7 6 7 8 7 6 8 3 7 9 5 7 1 1 6 1
	34556789 2289 3333	113 360 409 222 14 606 34	112 319 114 115 2232	1 21 15 11 11 31 12	The state of the s		112 360 409 222 14 59 263	12		113 36 400 29 22 14 60 26 34	112 360 409 214 596 34	1 1		5 21 15 11 8 31 31	5 3 6 0 4 1.9 0 3 7 2 6 4 0 4 5 3 9 6 2 5 4 1 3 4 4 7 2	11 2 22 22 4 22 13	11.65 10.22 13.25 15.02 8.61
an .	33 34	17	15 7	2 2			17			17	17			5 5		13	9.92 8.66

Table 3.—CHARACTERISTICS OF HOUSING FOR CENSUS TRACTS, BY BLOCKS; 1950—Con.

		A	l dwelling an	units by o	cupancy		All di by co plumb	velling u ndition s ing facili	nits ind ities	Oc	cupied dwe	lling un	its		ct monthly rent ¹		ne-dwelling tructures
Census tract	Block	Total	Owner occupied	Renter occupied	Vacant non- seasonal not dilap., for rent or sale	Other vacant and non- resident	Number reporting	No private bath or dilap.	No running water or dilap.	Total	Persons roor Number reporting		Occupied by non- white	Number reporting	Average monthly rent (dollars)	Number reporting	Average value (dollare)
M C - 5 5	35 357 38 39 41 423 44	3334414 553126	15805539468 11231231468	4399608958 123331 18		1111	3337414B426	41315	1	3354455315	3678136 37845 55306	1 1		120 97 6 9 8 9 5 8 1 2 2 3 3 1 1 8	0002 00122 01224 03865 0355 0357 0378 0379 0370 0370 0370 0370 0370 0370 0370	654 1465 152 177	7.666 7.600 90.33 6.598 8.866
	4567 449 4551 234	171 131 699 123 767 170	7238302699 112699	9961641981	1 1	1	135221277 135221277	8 1 1 1 7 1	2 9 1 1 1 1 1 1	1352212712	161 517 228 142 74 177	1 3	1	99 26 11 3 11 47 8	38.87 31.03 33.1.1.8 48.1.66 40.81 40.81 51.42 59.37	20 15 14 14 14 5	9.800 6.220 7.410 8.380 10.500 14.120 11.200 14.250
	5 5 5 6 5 7 5 8 5 9 6 0	36 16 60 34 6	18 12 34 13 5 20	18 26 21 1 20			34 15 58 34 40	4	1 1	36 16 60 34 6	34 15 58 33 6 40	2		17 3 22 20 1	4 0.9 4 4 7.0 0 4 1.0 9 2 9.6 0 3 3.6 3	15 8 22 9 27	13.46 14.81 9.97 7.20
M C - 5 6	1234567890	1 5 4 1 1 2 2 2 3 9 0 4 4 6 3 1	11228188652	199 148 126 108	1		1 4112802 32230261	2 5 1	1	1 322354460	15 31 222 39 30 436 30	2 1 2	1	4339947 147 117 1160 1108	3 6.7 5 4 0.0 0 3 7.8 4 3 9.3 8 4 1.4 7 4 5.8 3 4 6.4 0 4 3.5 0	6 1525698 1221	10.66 8.16 10.54 9.80 9.75 9.98 9.87
	113 113 117 120 122 23	531363333428 53882322 5	37 14 37 23 17 12 7	15 16 46 63 14 15 115	1	1 1 1	530363333 8823333 224 58	1 2 3 18 9 4 3	1 1 9 9	50565252 882522 5	50565252 50565252 50565252 50565252 50565252 50565252 50565252 50565252 50565252 50565252 50565252 50562 50562 5066	1 1 4	1	15 16 44 61 11 11 15 11 36	4513 36938 38835 36672 3846 4152	21 155 59 24 11	10.45 9.00 8.56 8.25 10.00 7.50 6.75 9.42
	2 4567690 2 2 2 2 2 3 3 3 3 3 4	5 4 4 4 6 0 6 8 7 0 6 1 5 9 1 3 6	3252 42062 162 2060 108	2298 11628 1138 298 18		1	54460 5580 765 119 36	2 4 1	1	5 4 4 4 6 0 3 6 8 7 0 4 6 5 1 8 3 6	544459 36870 445 118	1	1	2198528 115286888 18	4 453.63 4 53.63 3 23.50 4 3 5.24 5 3 9 4.45 4 5 2.75 4 6 5 3	164 124 86 1	9.96 9.25 8.90 9.12 10.33
	3567 357 3590 412 443 443	40 32 41 16 39 38 65 62	18 16 20 11 20 18 28 27	2.2 1.6 2.5 1.9 2.5 3.3 3.4	1		402 416 337 551			40 32 40 16 39 38 55 61	40 32 40 16 39 38 659 61	. 1		210059 19582 19382	47.45 38.25 46.20 49.36 41.52 40.926 42.88	18815 214	9.43 9.53 14.33
	4 4 4 4 4 5 5 5 5 5 5 5 5 5 5 5 5 5 5 5	64 65 58 50 44 64 19 15 15	30 34 28 30 33 32 11 41	349 300 201 138 935		2	6558 4944 559 1164 114	6 12	2	6438 558 544 619 117 154 15	6438 558 544 619 544 11645	2	1	377671288935 1138935	4 2.18 4 0.61 4 5.94 3 5.99 4 0.59 3 6.66 3 6.60 3 8 20	59 42 23 12 7 67 4	7.40 9.92 8.25 8.04 8.45 6.42 9.41 7.81 9.87
	5 5 5 6	3 0	24	14			38	2	2	38	36			13	28.07	18	6,52
M C = 5 7	9 10 11 12	28 41 28 10	13 27 13 6	15 11 12	2	3 1	28 39 27 10	5 1		28 38 25 10	28 37 24 10			15 11 12 4	4 6.66 3 4.09 4 6.50 4 6.75	1 19 4 5	10.10 10.12 9.25

Table 3.—CHARACTERISTICS OF HOUSING FOR CENSUS TRACTS, BY BLOCKS: 1950—Con.

		able 3	-CHAR	ACTE	RISTIC	S OF				CENSU	JS TRA	CTS,	BY BI	LOCKS:	1950 – Co	on.	
		A	ll dwelling ar	units by o	cupancy	·	by co	welling undition andition andition andition and andition andition and andition and andition andition andition andition andition andition and andition anditio	ınd .	Oce	cupied dwe	lling un	its	Contra	ct monthly rent ¹		ne-dwelling tructures
Census tract	Block	Total	Owner occupied	Renter occupied	Vacant non- seasonal not dilap., for rent or sale	and non-	Number reporting	No private bath or dilap.	No running water or dilap.	Total	Person root Number reporting	1.51 or more	Occupied by non- white	Number reporting	Average monthly rent (dollars)	Number reporting	Average value (dollars)
M C - 5 7	1156789012 112222	1966696072 117527432	1382999 1988 1188 1184	68470712297 11297	1		4966696972 113523332	25 23	5	49666996071 13583432	196669 13569 3437 21	1 2 1		6844 250 121 121 127	351280 351280 455147 4514738 5187318 4414	3950996649 11	10.50 9.38 10.10 7.65 9.55 8.91 7.75 8.50
	2456789011 2223333	200 200 27 43 167 29 4	140 197 334 131 19	69276604 2672604	1 3	1 1 1 1 1	200 208 273 466 379 4	3 5 3		20 19 86 63 41 137 29	20 19 86 60 40 137 29	1		6927683594	439 868 301100 402100 5045 5055 5355	1265360390 113390	8.79: 7.75: 9.40: 8.30: 9.46: 9.47: 10.48: 8.81: 10.95:
	3345 335 337 337 337 4423 4434	0211861535 5375522535	357 417 427 110 179 2	11504151743	1	1	432106615335	1		492 751 5586 221 355	49 32 71 518 225 234 335	1		1450 2413 2111843	4 3.7 6 4 3.6 0 4 3.6 0 5 3.8 1.5 3 3 7 6 0 0 4 3 7 6 0 0 4 3 7 6 6 4 7 7 6	23 28 7 1 2 4	9.39:
	5678912345 55555555555555555555555555555555555	3538 4862 180 151	21 117 121 12 19	146335 15 11 46		1	35 41 48 36 18 30 5	1		35 43 48 36 17 30	35 43 48 36 17 30 51	2		14 26 33 15 5	38.1 4 37.4 6 36.3 9 4 4.1 3 37.0 0 4 4.3 0 5 0.5 0	62 18 64 14	8.75 11.31 11.00 10.85
	5789 5589 66123 66341	294563775965 25442 25442 1	06555504256 113122216	1980 13175 1275 1275 1738	1	2	27625442 27625442 1	1 1 5		29455 655 268 5545 455 459 459 459 459	2944 6562 2545 45964 13	1 1 6		1980 115 1224 1738 68	4 43.0 5 4 3.0 7 4 3.0 7 4 3.7 2 3 5 4.5 4 4 6 4.5 4 5 13.3 2 8	2 1115253 31	1121 1150 710 700 866 639
M C - 58	23456789011	11 40 53 24 12 66 14 12 22	6550 150 1065 2665 12	5583647869		1	10833 5242 6442 61422	1	1	110 403 523 19 66 112 121	11 40 53 12 65 14 12 21	1 1 2	1	45726447 1316447 3	4040 4040 4040 4040 4050 4050 4050 4050	2 2 2 1 3 m 7	6.83 8.16 10.00 9.14
	13 14 15 18 19 10 14 20 21 25	29 54 72 31 33 49 51 29 48	127 2745 1181 224 144 24	17776555555 1155555554	3	2	25733448896	1	4	29 571 336 499 19	29 571 33 49 29 46	1 1		177 315 112 23 14 22	3518 3516 3916 40310 4115 3678 3975 3770	1 7 1 1 2	9.00
	267 280 332 333 334 536	49 156 256 552 361	31 14 6 125 23 4 18 12	18 11 130 431 17 18 9	1	1	8565555861 2565832			95655565161 256532	49561 2560061 2560061	3		18 11 27 43 29 17 18	3 9 9 4 3 5 3 6 3 8 5 6 7 3 8 5 5 8 3 9 5 0 0 3 6 6 2	6 13 6 7	10.41 9.15 9.83 9.14
	37 39 40 41 42	28 16 43 16 34	11 10 16 8 15	16 6 27 8 18	-	1	28 16 42 16 34	2	1	27 16 43 16 33	27 16 43 16 33	1		16 6 27 8 18	33.37 37.50 3644 40.50 37.22	1	6.52

Table 3.—CHARACTERISTICS OF HOUSING FOR CENSUS TRACTS, BY BLOCKS: 1950—Con.

	1					S OF		relling ur		LENSU	5 IKA	C13,	BI.BI		1950 — Co	I	
	1 - 1 - 1 - 1 - 1 - 1 - 1 - 1 - 1 - 1 -	Ai	l dwelling an	d tenure	cupancy		by cor	idition a	nd	Occ	upied dwel	ling uni	ts .		et monthly		ne-dwelling- tructures
Census tract	Block	Total	Owner occupied	Renter occupied	Vacant non- seasonal not dilap., for rent or sale	Other vacant and non- resident	Number reporting	No private bath or dilap.	No running water or dilap.	Total	Persons roon Number reporting		Occupied by non- white	Number reporting	Average monthly rent (dollars)	Number reporting	Average value (dollars)
M C - 58	3456789012 444445555	3 67 883 17 92 11 12 22	1631775649612	1 151 7 6830 111		3	3 57 8 8 3 1 1 7 9 2 1 1 1 2 2	1 5	1	3 275830792 11792	3 4 6 7 9 2 8 3 1 1 0 7 8 1 2 2 1	1 2 1 1 1		18367376820	53093 43093 530938 5313450 5313598 53238 53238 53238	12 24521433	7.900 8.500 7.000 6.750 8.353 8.666
M C - 59	1234567801 111	4931 1017 2301 2301 2301 2301 2301	36 46 48 10 12 8 10	137310 1121 1121 1122			49 93 101 17 20 23 20 21	4	4	493 1017 203 201 23 21	49 93 101 20 23 20 21	2		126 5110 1121 1121 2	37.08 38.13 35.64 42.7.0 38.1.8 39.5.0 37.8.1	28 3 1	9.767 10.500
	1345789012 11222	7668 489 528 333 44	33 10 24 25 24 11 19 21	436 1644 2315 11733	1 1		756888680244523344	1	1	7 66 48 45 58 33 44	766849458053343	1		435 124 122 14633 14633	5 0.0 6 4 0.3 3 3 8 0.4 4 3 6 7 6 3 7 9 3 5 4 0 5 3 8 3 9 7 8	1 1 1 1	000.8
	22456789023	124 127 30 1123 35 74 153	629 1122 142 144 346 44	6 12 8 19 69 120 40 9		1	12 24 17 30 11 2 35 74 15 93	1 4 2 3 2 8	3 1 1 2 7	12 24 17 30 111 34 74 15 93	12 24 17 30 111 3 4 74 15 91	1	1	6 12 8 18 57 20 40 48	3 41 6 3 7.4 1 3 7.7 5 4 1 1 6 3 7.7 6 3 8.9 5 3 7.5 5 3 7.5 4	10 1 1 1 1 14	6.500 7.200
	345 3578 3789 441243	823 1106 1152 2257 2276	42 44 52 45 19 11 11 15	407887139 1399111	1	1 1	83 22 12 10 115 37 27 27 24	6 2 6 15 2 4	6 11	821 1106 1132 285 276	82 213 116 116 328 237 26	1 1 2	1	40 17 88 71 120 83 110	34.45 31.64 3012 29.50 33.90 36.75 34.25 29.60	11 1 15 6 27 6	7.545 8.400 9.833 7.285 6.333
	4456 447 489 55123	2473989999 11999	9 2 1 10 8 18 11 12 18 8	1626 1311 307 40	1 2	1	26473981199 415992	2231	1 1 3	2547 239 148 119 50	24 24 27 23 19 47 17 158 20	1		15 22 6 13 111 30 7 68 12	33.06 26.00 28.00 34.30 34.18 31.85 30.50 33.94 36.41	6215375562	8.333 7.440 5.500 7.142 6.600 8.716
	54 55 55 57 58 59 60	314 409 596 236	15 12 17 47 16 13	16235100 2235100 137117		1	314999 1599 15828	7 5 3 1 9 1	5 5 3 1 1 1 1	314 40 198 586 226	31 34 40 19 58 83 26	1 2 2		1623 1413 697	3 5.0 0 3 4.3 6 3 0.3 4 3 4.6 4 3 3.2 8 4 5.3 3 4 6.0 5	2	8.500 4.250 10.500 10.666
M C 6 O	12345689 10	66 18 19 5 20 33 50	124242 13944	14447536363636363		1	668995930 1935 1935 1935	158	5 4	568 189 592 130 45	56 18 19 5 18 31 47 43	1		147 174 36 134	3575 35579 35579 45563 45930 4194 3194 3194	11112976	8.444 10.000 9.166 4.818
e de la companya de l	11 12 13 14 15 16	45 78 14 31 36 63	35 4 6 19 26	22 43 10 25 17 37		1 1 1 1 1 1 1 1 1 1 1 1 1 1 1 1 1 1 1	76 14 31 36 63	2 3		78 14 31 36 63	77 14 31 36 63	1		10 24 16	3 9.7 3 3 65 0 3 8 5 0 4 3 6 8 3	1 2 5	7.800 5.460 6.211

Table 3.—CHARACTERISTICS OF HOUSING FOR CENSUS TRACTS, BY BLOCKS: 1950—Con.

		A	ll dwelling	units by o	ccupancy	,	by co	welling u indition a ing facil	and	Oc	cupied dwe	lling ur	nits		et monthly rent ⁱ	Value ² of unit	one-dwelling structures
Census tract	Block	Total	Owner occupied	Renter occupied	Vacant non- seasonal not dilap., for rent or sale	and non-	Number reporting	No private bath or dilap.	No running water or dilap.	Total	Person roor Number reporting		Occupied by non- white	Number reporting	Average monthly rent (dollars)	Number reporting	Average value (dollars)
M C - 60	11890 1201 2222 234 26	230 114 118 65 190 537 46	123 63 9 3 9 3 9 3 1 4 3 3 0	117 17 55 22 7 25	s	1	38448249076	3 6 2 1 2	1	2448 1116 159075	238469959065 155345	1 1		1178532 745	3 4.0 9 4 0.7 7 5 0.3 7 6 1.0 0 4 6.6 5 4 3.4 2 3 7.7 5 3 7.0 8	5 14 15 12 2 19 3 8 4	5.70 9.17 10.30 11.65 9.37 8.31 8.38 6.36 8.12
	27 28 29 31 23 33 33 35 35 35 35	295231249557 1349557	22 22 14 15 27 22 13 20	7 2 7 8 7 4 10 5 13	1 1	1231	22210124957 23131357	4 2	4	29413 2223 31128 31357	84112111857 22221111857			7 2 7 8 7 4 0 5 3 5 4 5 5 4 5 5 6 6 6 6 6 6 6 6 6 6 6 6 6	3 5.7 1 6 1.5 7 5 4.3 7 3 7.5 7 4 5.0 0 3 9.8 0 4 8.2 0 4 5.8 2	1520 1011655786	8,96 8,86 81,09 10,887 10,500 9,288 11,08
	37 38 39 40 41 42 43 44 45 46	82 50 162 52 20 19 16 19 61 34	44 20 66 40 11 12 29 34	37 29 96 11 8 8 4 10 32	1	1	81 50 162 52 20 19 16 18 60 34	1 1 6	1 5	8492 1651996911634	819 162 151 19 16 19 161 34	1		35 28 95 10 88 4 10 32	48.92 32.50 41.50 41.57 41.57 41.57 40	1503345 1652 1652	8.02 1.048 1.953 1.037 8.200 9.87 7.91 8.30
	47 48 49 50 58 58	5 24 25 26 24 44	2 9 11 22	3 15 16 15 22			5 24 25 26 44	1 2	1	5 24 25 26 44	5 24 25 26 44	1		2 11 16 15	4 4.63 4 5.56 4 1.73 4 0.3 1	2 2 1 1	
IC-61	12345678910	23 23 19 14 60 43 12	22 3 13 6 2 4 30 8	1 5 10 13 10 43 28 23 4	1 1	1	2 8 3 9 7 3 5 5 3 3 1 1 1 5 5 3 3 1 1 1 1 1 1 1 1	1		28398478312	238 219 19 166 543			149360883 10883	3 2 5 0 6 6 2 3 5 6 5 2 9 7 7 4 8 6 9	20 1 11 4	12.500 8.45 9.000 12.310 11.10 10.25 7.83
	11 13 14 15 16 17 18 19 20 21	1132 126 128 128 128 128 10	637 115 15 137 47	5 5 5 116 115 29 13	1		113 116 230 255 220	3 8	1 8	1132681853185230	1 13 2 16 8 0 6 4 3 0 6 4 3 1 0		2 7 2 1 1 4 3 3	4 5 551644893	3 5.5 0 3 3.4 0 2 8.6 0 3 5.8 0 4 1.2 7 5 0.6 8 4 8.2 1 3 7 3 5 3 8 4 2 4 0.0 0	6 2339745735	7.833 8.333 7.000 7.773 8.507 6.073 6.076 6.160
	223456789031	46 28 18 25 33 11 4 12 43	26 10 8 18 23 10 4 7 19 30	2 0 1 8 1 0 6 9 1 5 5	1	1 1	44 27 18 24 33 11 4 12 22 42	9 2 3	5 2 3	488 184 331 142 424 42	17842114249	1	1 21 27 11 4 22 35	20 18 10 6 9 1 5 12	4720 41.05 351.0 321.6 29.44 32.40 32.20 301.6	12 3 13 14 10 4 14	15.125 8.000 6.115 7.250 6.900 8.750 8.607
	33 33 33 33 33 33 33 44 44 44	72714588334823382551	35 26 4 13 12 21 26 30 22	36 19 14 11 13 11 22 8	1 1 1	1	69 17 45 28 21 31 38 51 50	2 1 6 3 6 1	1 5 1 4 1	71 17 45 8 27 23 33 37 50	677 4577 222 347 523 49	1	21	3 6 8 1 9 4 1 5 1 1 1 1 1 2 2 8	3 8.5 8 4 2 2 5 3 7.4 7 3 9.0 3 3 7.8 0 5 1.1 8 3 5.0 9 3 8.5 7	21 16 4 12 3 9 4 4 13 8	7.228 8.281 8.000 7.108 8.666 7.744 9.5000 7.961 8.875
	456 47 48 49 51 52 53	30743343334 8343334	3 16 24 16 45 15 7 23 38	13 13 38 17 16 30 46	1 1 2	1	30 37 28 34 32 57	4 2 4 1 2	1 1	39 39 37 28 32 33 33 33 34	39 37 22 77 22 77 21 53		1	13 13 16 18 16 129 45	4 6.6 1 4 0.5 3 3 4 1.6 4 8.4 4 3 5.6 6 4 2.7 5 4 2.7 5 9 0 8	4 36 13 14 15 25 5	7.1 2.5 7.1 6.6 7.3 3.3 6.6 8.3 8.9 2.8 9.20 0 9.20 0 8.80 0

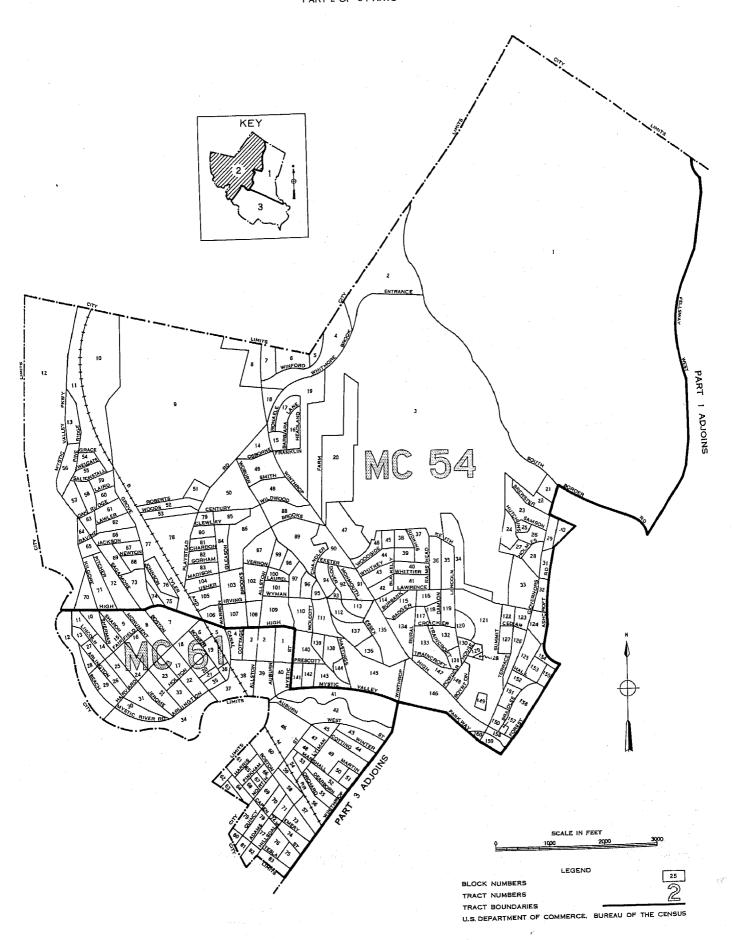
MEDFORD, MASS.

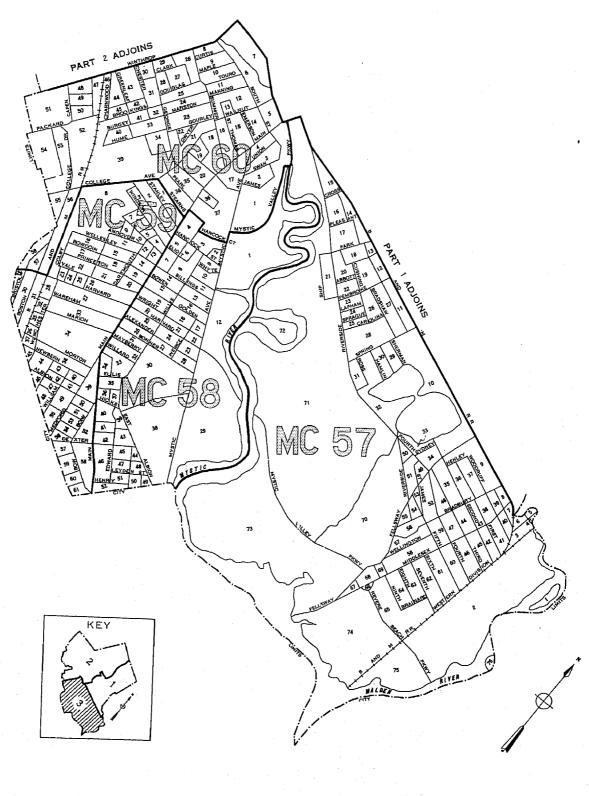
Table 3.—CHARACTERISTICS OF HOUSING FOR CENSUS TRACTS, BY BLOCKS: 1950—Con.

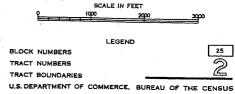
		Al	l dwelling : an	units by oo d tenure	cupancy		by co	velling un ndition a ing facili	nd	Occ	upied dwel	ling uni	ts		ct monthly rent ¹	Values of o	ne-dwelling- tructures
Census tract	Block				Vacant non- seasonal	Other		No	No running		Persons roon	1	Occupied	Number	Average monthly	Number	Average
		Total	Owner occupied	Renter occupied	not dilap.,	and	Number reporting	private bath or dilap.	water or dilap.	Total	Number reporting	1.51 or more	by non- white	reporting	rent (dollars)	reporting	value (dollars)
M C ~ 61	4567890123 55566666	9558173545 5125	6 8 16 2 6 1 2 8 8 12	37 189 31 27 27 13	1	1	9456173535 1355 512	4	4	9547 1355 55 5125	95471735545 5125	1	1	37 19 47 30 1 27 6	43.00 33.85 36.85 35.90 43.11 45.892	3 11 5	10333 8072 7800
	64 65 66 67 68 67 71 72 73	49 46 21 85 50 41 14 9	21 22 11 4 12 20 17 7 31	28 34 9 4 130 34 7 6	1		48 46 21 85 50 41 14 9	1 2 6	4	49 46 20 8 25 50 41 14 9	47 45 20 8 25 50 41 14 9	1		26 23 10 12 30 24 66 23	43.23 42.47 42.90 37.00 37.66 44.29 54.66 38.16 42.21	12 33 51 3	8.000 9.333 8.800 10.000
	74 755 767 778 79 81 82 83	367 3669 2669 231 281 18	14 13 13 15 16 16 12 10 11	21 14 17 9 10 21 4 10	1	1	367 370 235 239 2107	2	2	357046902208	3470 3246 32690 220 18	2		20 13 16 9 8 20 3 10	4710 48.46 45.62 43.55 49.50 42.65 40.00 42.00 47.50 42.57	7 57 9 3 1 2 3 4	9.857 11.600 9.571 9.500 8.000 8.833 9.625

¹For renter - occupied dwelling units and vacant nonseasonal not dilapidated units, for rent.
²For owner - occupied dwelling units and vacant nonseasonal not dilapidated units, for sale only.










1950 UNITED STATES CENSUS OF HOUSING



MEMPHIS, TENN. BLOCK STATISTICS

U. S. CENSUS OF HOUSING: 1950

Volume

- I General Characteristics
- II Nonfarm Housing Characteristics
- III Farm Housing Characteristics
- IV Residential Financing
- V Block Statistics

Housing statistics for census tracts are to be included in the Population reports on census tracts.

U. S. CENSUS OF POPULATION: 1950

Volume

- I Number of Inhabitants
- II Characteristics of the Population

Succeeding volumes will cover the following subjects:

Census Tracts, Nativity and Parentage, Nonwhite Population by Race, Persons of Spanish Surname, Institutional Population, Differential Fertility, Labor Force Characteristics, Occupation, Industry, Income, Internal Migration, Education, Characteristics of Families and Households.

CORRECTIONS

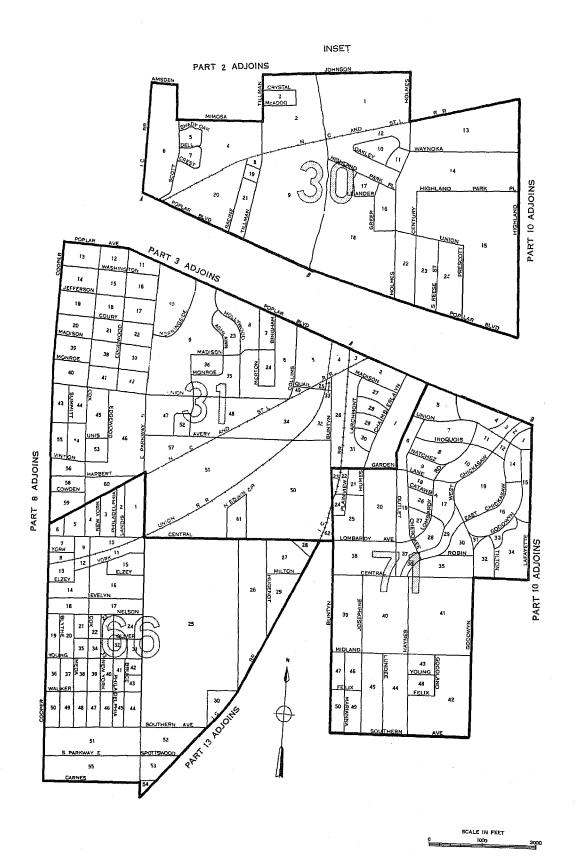
U. S. Bureau of the Census. <u>U. S. Census of Housing: 1950.</u>

Volume V, <u>Block Statistics</u>,

Part 110, Memphis, Tennessee

On the reverse side is map Part 9, which has been corrected to show block numbers 15 and 18 in tract 30, and to include the scale and legend which was previously omitted.

MEMPHIS, TENNESSEE, BY CENSUS TRACTS AND BLOCKS: 1950 PART 9 OF 16 PARTS



LEGEND

U.S. DEPARTMENT OF COMMERCE, BUREAU OF THE CENSU

BLOCK NUMBERS TRACT NUMBERS TRACT BOUNDARIES UNITED STATES CENSUS of HOUSING: 1950
U.S. DEPARTMENT OF COMMERCE
CHARLES SAWYER, Secretary

BUREAU OF THE CENSUS
ROY V. PEEL, Director



BLOCK STATISTICS


MEMPHIS TENNESSEE

Prepared under the supervision of Howard G. Brunsman, Chief Population and Housing Division

1950 HOUSING CENSUS REPORT VOLUME V, PART 110

UNITED STATES GOVERNMENT PRINTING OFFICE 1952

BLOCKS · CENSUS TRACTS





BUREAU OF THE CENSUS

ROY V. PEEL, Director

A. Ross Eckler, Deputy Director
Howard C. Grieves, Assistant Director
Conrad Taeuber, Assistant Director
Morris H. Hansen, Assistant Director for Statistical Standards
Robert Y. Phillips, Assistant Director for Operations
Calvert L. Dedrick, Coordinator, International Statistics
Frank R. Wilson, Information Assistant to the Director

Population and Housing Division-

HOWARD G. BRUNSMAN, Chief WAYNE F. DAUGHERTY, Assistant Chief for Housing ROBERT B. VOIGHT, Assistant Chief for Operations HENRY S. SHRYOCK, Jr., Assistant Chief for Population EDWIN D. GOLDFIELD, Program Coordinator

Quality and Equipment Statistics—Robert C. Hamer, Chief Inventory Statistics—Carl A. S. Coan, Chief Developmental Programs—J. Hugh Rose, Chief Residential Financing—Junia H. Honnold, Chief Territories and Possessions—Joel Williams, Chief Statistical Sampling—Joseph Steinberg, Chief Statistical Procedure—Morton A. Meyer, Chief Processing Operations—Milton D. Lieberman, Chief

Administrative Service Division—Walter L. Kehres, Chief Agriculture Division—Ray Hurley, Chief Budget Officer—Charles H. Alexander Business Division—Harvey Kailin, Acting Chief Field Division—Lowell T. Galt, Chief Foreign Trade Division—J. Edward Ely, Chief Geography Division—Clarence E. Batschelet, Chief Governments Division—Allen D. Manvel, Chief Industry Division—Maxwell R. Conklin, Chief Machine Tabulation Division—C. F. Van Aken, Chief Personnel Division—Helen D. Almon, Chief

SUGGESTED IDENTIFICATION

U. S. Bureau of the Census. U. S. Census of Housing: 1950. Vol. V, Block Statistics, Part 110. U. S. Government Printing Office, Washington, D. C., 1952

For sale by the Superintendent of Documents, U. S. Government Printing Office, Washington 25, D. C., or any of the Field Offices of the Department of Commerce - Price 35 cents

PREFACE

This report presents statistics on characteristics of dwelling units by blocks for the city. The tabulations are based on data from the 1950 Census of Housing, taken as of April 1, 1950. Authorization for the 1950 Census of Housing as part of the Seventeenth Decennial Census was provided by the Housing Act of 1949, approved July 15, 1949.

The major portion of the information compiled from the 1950 Census of Housing appears in Volume I, General Characteristics; Volume II, Nonfarm Housing Characteristics; Volume III, Farm Housing Characteristics; Volume IV, Residential Financing; and Volume V, Block Statistics. Volume V consists of separate reports, issued as bulletins for each of the 209 cities which in 1940 or in a subsequent census had a population of 50,000 or more. These reports will not be bound into a single publication.

The subjects covered in both the 1950 and 1940 reports on characteristics of dwelling units by blocks are substantially similar.

This report was prepared under the direction of Howard G. Brunsman, Chief, Population and Housing Division, and Wayne F. Daugherty, Assistant Chief for Housing. Robert C. Hamer, Chief, Quality and Equipment Statistics Section, was in charge of coordinating the content and the format of the report with assistance from Carl A. S. Coan, Chief, Inventory Statistics Section; Floyd D. McNaughton, Chief, Equipment and Facilities Unit; Beulah Washabaugh, Chief, Tenure and Vacancy Unit; and Walter A. Hines. The compilation of the statistics was under the supervision of Robert B. Voight, Assistant Chief for Operations.

The collection of the information on which these statistics are based was under the supervision of Lowell T. Galt, Chief, Field Division. The geographic work, including the assignment of all block numbers and the preparation of maps, was under the supervision of Clarence E. Batschelet, Chief, Geography Division. The data were tabulated under the supervision of C. F. Van Aken, Chief, Machine Tabulation Division.

April 1952.

MEMPHIS, TENN.

CONTENTS

INTRODUCTION

1	Page	· ·	Page
General		Definitions and explanations—Continued	•
Related reports		Condition and plumbing facilities	2
Census tracts	1	Persons per room	2
Use of data	1	Color of occupants	
Comparability with 1940 Housing Census data	1	Contract monthly rent	
Definitions and explanations.	1	Value of one-dwelling-unit structures	
Dwelling unit	1	Number reporting	2
Occupancy and tenure	2	Block identification	2
	TAE	BLES	
			Page
Table 1.—Characteristics of housing for the city: 1950			3

Map of city, by blocks, appears following last page of tables.

VI

BLOCK STATISTICS

INTRODUCTION

GENERAL

Volume V of the Reports on Housing consists of a separate report for each of the 209 cities which in 1940, or in a subsequent census prior to 1950, had a population of 50,000 or more. Each report presents for the city, by blocks, tabulations for a limited number of subjects obtained in the Census of Housing. The subjects in these reports are similar to those in the block statistics supplements to Volume I of the reports of the 1940 Census of Housing. The subjects in this report present the number of dwelling units classified by occupancy and tenure, condition and plumbing facilities, persons per room, color of occupants, average contract monthly rent of renter-occupied and selected vacant units, and the average value of one-dwelling-unit owner-occupied and selected vacant structures. In table 1, the statistics for these subjects are summarized for the city. Table 2 contains the statistics for census tracts. In table 3, the data are presented by blocks within census tracts. Maps identifying the location of each block and the census tract boundaries are a part of this

Related reports.—Related statistics for this city are contained in the Reports on Housing, Volume I, General Characteristics; and in the Reports on Population, Volume I, Number of Inhabitants, and Volume II, Characteristics of the Population.

The Reports on Housing for each State in Volume I present data on the characteristics of dwelling units for the State by residence (urban, rural nonfarm, and rural farm), for standard metropolitan areas, urbanized areas, counties, for urban places, places of 1,000 to 2,500 inhabitants, and rural-nonfarm and rural-farm dwelling units for each county. Each report includes the following subjects: occupancy, tenure, race of occupants, type of structure, year built, condition and plumbing facilities, water supply, toilet and bathing facilities, number of rooms, number of persons, persons per room, electric lighting, heating equipment, heating and cooking fuels, refrigeration equipment, kitchen sink, radio, television, and, for nonfarm units, the contract monthly rent, gross monthly rent, and value of one-dwelling-unit structures.

Volume I of the Reports on Population shows the 1950 population of each county and of each minor civil division within the county. It also contains figures for each incorporated place, for each unincorporated place with 1,000 or more inhabitants, and for incorporated places of 5,000 or more by wards. A special series of tables presents data for each urbanized area giving the incorporated places and portions of minor civil divisions within it.

Volume II of the 1950 Population Reports contains statistics on the general characteristics of the population. Chapter A of this volume repeats the figures on number of inhabitants as shown in Volume I; Chapter B presents demographic, economic, and social characteristics of the population; and Chapter C gives more detailed cross-classifications for States and large cities and standard metropolitan areas.

Census tracts.—Census tracts are small areas into which certain large cities have been subdivided for statistical and local administrative purposes. In most cases the tracts are permanently established, so that comparison may be made from census to census. The boundaries of tracts are established so as to include approximately equal numbers of inhabitants or equal areas; and each tract is designed to represent an area that is fairly

homogeneous in population characteristics. Although the tracted areas of some cities extend into the suburbs, the data shown in this report are restricted to the tracts within the corporate limits of the city.

Use of data.—The tabulation of housing characteristics for areas as small as city blocks provides descriptive material of considerable value for technical studies of housing in the city. The statistics will be useful in compiling totals for special types of areas that may be defined to meet the requirements of individual investigators. Users of the data should bear in mind that in practically all cases the data for a given block represent the work of only one enumerator. Consequently, housing characteristics for blocks are subject to a wider margin of error than is to be expected in the figures for tracts or wards which represent returns made by a number of enumerators. Misinterpretation of instructions by one enumerator may cause a significant bias in the statistics for a block even though it may have a negligible effect upon the figures for larger areas. In particular, the enumeration of "condition" depended to a considerable extent upon the judgment of the individual enumerator. Also, failure to indicate the correct block number for a significant number of dwelling units may introduce errors into the block data.

Comparability with 1940 Housing Census data.—In the 1940 Census of Housing, reports entitled "Block Statistics" were issued as supplements to the first series of Housing bulletins. These supplements consisted of separate reports for each of the 191 cities which had 50,000 inhabitants or more in 1930.

In the 1950 reports, the block numbers used are different, in most cases, from those used in the 1940 reports. Therefore, to compare 1940 and 1950 data for a given block, it is necessary to locate the block on the maps to obtain the corresponding 1940 and 1950 block numbers.

The subjects in both the 1940 and 1950 reports are substantially similar. However, data on number of structures, year built, and mortgage status have been omitted from the 1950 report. Furthermore, in the 1940 reports average contract or estimated monthly rent was reported for all dwelling units while in 1950 average contract monthly rent is reported for some, and average value for other, dwelling units.

DEFINITIONS AND EXPLANATIONS

More detailed and complete definitions are presented in Volume I of the Housing Reports.

Dwelling unit.—In general, a dwelling unit is a group of rooms or a single room, occupied or intended for occupancy as separate living quarters, by a family or other group of persons living together or by a person living alone.

A group of rooms, occupied or intended for occupancy as separate living quarters, is a dwelling unit if it has separate cooking equipment or a separate entrance. A single room, occupied or intended for occupancy as separate living quarters, is a dwelling unit if it has separate cooking equipment or if it constitutes the only living quarters in the structure. Also, each apartment in a regular apartment house is a dwelling unit even though it may not have separate cooking equipment. Excluded from the dwelling unit count are large rooming houses, institutions, domitories, and transient hotels and tourists courts.

In the 1940 Census, a dwelling unit was defined as the living quarters occupied or intended for occupancy by one household.

A household consisted of a family or other group of persons living together with common housekeeping arrangements, or a person living entirely alone. However, the enumerator was not explicitly instructed to define rooms as dwelling units on the basis of cooking equipment or separate entrance.

The number of dwelling units in the 1950 Census may be regarded as comparable with the number of dwelling units in the 1940 Census. Some living quarters may have been classified as separate dwelling units in the one census and not in the other. Further, in the 1950 Census, living quarters with five or more lodgers were not tabulated as dwelling units; generally, such quarters were included in the 1940 dwelling unit ccunt. However, the net effect of these changes is probably small.

Occupancy and tenure.—Dwelling units are classified by occupancy and tenure into four groups: owner-occupied; renter-occupied; vacant nonseasonal not dilapidated, for rent or sale; and other vacant and nonresident. A dwelling unit is classified as owner-occupied if it was owned wholly or in part by the head of the household or by some related member of his family living in the dwelling unit. All other occupied units are classified as renter-occupied whether or not cash rent was actually paid for living quarters. Rent-free units and living accommodations received in payment for services performed are thus included with the renter-occupied units.

A dwelling unit is considered vacant if no persons are living in it at the time of enumeration. New units not yet occupied were enumerated as vacant dwelling units if construction had proceeded to the extent that all the exterior windows and doors were installed and final usable floors were in place. The classification "Vacant nonseasonal not dilapidated, for rent or sale" is descriptive of the vacant dwelling units reported in this classification. "Other vacant and nonresident" units include all dilapidated and seasonal vacant units as well as the not dilapidated units which were not for rent or sale.

Because of changes in enumeration procedures, the counts of total vacant units in 1940 and 1950 are not strictly comparable. In 1940, vacant units were enumerated if they were habitable; units uninhabitable and beyond repair were excluded from the enumeration. In 1950, units were included regardless of condition if they were intended for occupancy as living quarters. Therefore, no comparison should be made between the data on "vacant nonseasonal not dilapidated, for rent or sale" units from the 1950 Census and data in the 1940 Census reports.

In both censuses, dwelling units occupied entirely by non-residents were included with vacant units not for rent or sale. Trailers, tents, houseboats, and railroad cars which were vacant were excluded from the dwelling unit inventory in both 1950 and 1940.

Condition and plumbing facilities.—I)ata on condition of a dwelling unit are shown in combination with data for selected plumbing facilities and are, therefore, limited to units for which both condition and plumbing facilities are reported. Plumbing facilities include water supply, toilet facilities, and bathing facilities.

The category "with private bath" includes those dwelling units reported with both a flush toilet and a bathtub or shower inside the structure for the exclusive use of the occupants of the unit. The category "no private bath" includes those dwelling units not having private flush toilet or not having private bathing facilities. The "no running water" category includes units with only piped running water outside the structure or with only other sources such as a hand pump.

A dwelling unit is "dilapidated" when it is run-down or neglected, or is of inadequate original construction, so that it does not provide adequate shelter or protection against the elements or it endangers the safety of the occupants.

Persons per room.—The number of persons per room has been computed for each occupied dwelling unit by dividing the number of persons in the dwelling unit by the number of rooms in the dwelling unit. All persons enumerated in the Population Census as members of the household (including lodgers, servants, and other nonrelated persons) are counted in determining the number of persons that occupy the dwelling unit. The number of rooms in the dwelling unit includes all rooms available for living quarters throughout the year. Not counted as rooms are bathrooms, closets, pantries, halls, screened porches, and unfinished rooms in the basement and attic.

Color of occupants.—Occupied dwelling units are classified by color of head of household according to the definition used in the 1950 Census of Population. The group designated as "non-white" consists of Negroes, Indians, Japanese, Chinese, and other nonwhite races. Persons who are not definitely Indian or of other nonwhite race are classified as white.

'Contract monthly rent.—Contract monthly rent is the rent, at the time of enumeration, contracted for by the renter regardless of whether it includes furniture, heating fuel, electricity, cooking fuel, water, or personal services.

Monthly rent for vacant dwelling units is the amount asked for the dwelling unit at the time of enumeration. The average monthly rent relates to renter-occupied dwelling units and vacant nonseasonal not dilapidated units for rent. Dwelling units which are occupied "rent-free" are not included with the units reporting rent.

Value of one-dwelling-unit structures.—Average value is shown for owner-occupied dwelling units and vacant nonseasonal not dilapidated units which are for sale only. Value is shown only if the unit is in a one-dwelling-unit structure without business and if it is the only dwelling unit included in the property. The value represents the amount for which the owner estimates that the property, including such land as belongs with it, would sell under ordinary conditions and not at a forced sale. For vacant units, value is the sale price asked by the owner.

Number reporting.—Occupancy and tenure are reported for all dwelling units, and color of occupants is reported for all occupied units. The corresponding distributions for these subjects in table 1 are based on all dwelling units and on occupied units, respectively. For all other subjects, the distributions are based on the units for which the specific characteristics are reported, that is, the "Number reporting."

The number of dwelling units for which the enumerator obtained no report on a particular item is shown for the city totals only; however, the number "not reported" can easily be derived for each area in tables 2 and 3 by subtracting the number reporting from the total number of dwelling units (or total occupied).

Block identification.—A map or series of maps is included in this report showing block numbers for each block, number and letter designations for tracts, and the names of principal streets.

Blocks are identified by serial numbers, a separate series of numbers being used for each tract. Thus, the location of each block for which data are presented in table 3 may be determined by referring to the tract and block number shown on the map. Similarly, data for a specific block may be located in the table by reference to the map for identification numbers of the tract and block.

If no dwelling units are reported for a block, the block number is not listed in table 3, although it is shown on the map. Dwelling units for which the block number was not reported are indicated in the table by the symbol "NR." Detailed data are not shown for such dwelling units, nor for blocks containing fewer than three dwelling units. Average monthly rent is not shown when the monthly rent was reported for fewer than three dwelling units. Average value is not shown when the value of one-dwelling-unit properties was reported for fewer than three dwelling units. All dwelling units are included, however, in the statistics for the city and for each tract.

Table 1.—CHARACTERISTICS OF HOUSING FOR THE CITY: 1950

Subject	Number	Percent	Subject	Number	Percent
OCCUPANCY AND TENURE All dwelling units Owner occupied. Renter occupied Vacant nonseasonal not dilapidated, for rent or sale. Other vacant and nonresident.	54,146 59,206	100.0 46.5 50.8 1.6 1.1	PERSONS PER ROOM Occupied dwelling units Number reporting 1.50 or less 1.51 or more Not reported	112,133 98,910	100.0 88.2 11.8
All dwelling units Number reporting. With private bath, not dilapidated. No private bath, with running water, not dilapidated. No running water or dilapidated. Condition or plumbing facilities not reported.	114,310 70,312	100.0 61.5 19.7 18.8	CONTRACT MONTHLY RENT Renter-occupied, and vacant nonseasonal not dilapidated units, for rent—Number reporting Total contract monthly rent————————————————————————————————————	57,186 1,931,905 33.78	
No private bath or dilapidated	43,998	38,5	VALUE OF ONE-DWELLING-UNIT STRUCTURES		
Occupied dwelling units	113,352	100.0	Owner-occupied, and vacant nonseasonal not dilap- idated units, for sale only—Number reporting———	42,546	
White	74,171 39,181	65.4 34.6	Total value or sale pricedollars	366,429,500 8,613	•••

¹Restricted to 1-dwelling-unit properties.

Table 2.—CHARACTERISTICS OF HOUSING BY CENSUS TRACTS: 1950

			g units by and tenure			by ed	welling uni andition an bing facilit	d	Or	cupied dw	elling ur	nits		et monthly rent ¹	Value ² of c	ne – dweiung – tructures
Census tract	Total	Owner occupied	'Renter occupied	Vacant non- scasonal not dilap.,	Other vacant and non-	Number reporting	No private bath or	No run- ning water	Total	Person root Number	1,51	Occu- pied by non-	Number reporting	Ayerage monthly rent	Number reporting	Average value (doliars)
	ļ			for rent or sale	resident		dilap,	or dilap.		reporting	or more	white		(doliars)		(dollars)
TOTAL	116438	54146	59206	1817	1269	114310	43998	21475	113352	112133	13223	39181	57186	33.78	42546	8,613
1 2 3 4 5 6 7 8 9 1 0	987 1209 1332 1337 1336 1463 1057 1470 315	2637 2687 6009 1378 901 7932	709 901 900 617 197 3430 5391 500	917 550 1122 2	109 6 7 138 9	946 1183 1367 1323 336 1040 1045 1458 312	787 841 8578 572 772 206 27 207 207	441 3461 1228 3893 4389 3607	978 1188 1366 1331 1019 1431 1008 1437 314	941 1179 1350 1330 1006 1418 999 1421 312	247 236 245 209 34 195 81 154 67	694 833 717 160 926 534	700 886 741 6096 3120 5274 477	16.21 18.35 23.69 64.18 18.81 55.25 36.88 25.41	215 210 480 555 1216 736 610 818 20	3.864 4.716 5.432 4.680 5.015 10.686 5.916 5.916 3.065
1123 1145 1167 1190	15687 1774 1174 1189 1189 1189 1538 166	1120 1179 1078 469 717 724 1404 439 572	412 170 5317 3944 455 515 871 1024	2583141480 165131 120	1825527158 1112	1576 1778 1778 11002 110974 159 159	1 2 2 4 6 6 1 9 5 9 1 3 7 0 6 2 7 0 6 7 7 5 6	25395577857785778578	153467 13467 17168 11168 11958 1514 1596	1514 13455 1706 1154 1942 14958 14975	41 14 31 56 38 45 160 180 180 80	45 32 5 940 633	397 1520 3176 3176 4237 4237 4537 851	54.6.9 54.6.9 54.8.9 54.8.6.6.5 49.5.6.6.5 12.5.8 51.1.2 21.1.2	987 1083 887 410 606 1156 11570 485 300	755869 755869 755839 75639 75639 7112 7563 7563 7563 7563 7563
21234567890 2234567890	1358 3553 2253 2253 2252 11144 1898 1008	200 6337 970 7763 77631 1639	113547 13547 13649 112069 11296 1297 1437 157 157	67368 1228 1266 1266 1266 1266 1266 1266	14 19 30 17 69 99 18	1113667 1248867 1511867 1511866 111866 100	10852 18695 7898 1459 1254 6615 7	8138 73119 3 55 55 55 55 55 55 55 55 55 55 55 55 55	131 1422 2480 21261 1502 1502 1796 1797	1323 1413 2463 21223 1493 1493 11332 1762 970	338 354 681 247 97 31 51 216 8	702 518 1183 1383 125 103 18 810 301	1095 13510 20138 12433 659 414 588 1567	1845 2343 2677 4677 4570 4062 8160 5085	100 131 335 590 4953 6135 1567	5.98567 1.3.231016 9.3.158 1.3.158
3123 334 3567 339 40	124463 14463 146139 11613 1165 1165 1165		790 1731 6143 9889 1332 877 1120 2264	2867766748855 111213885	24772256968 1328		18333 28333 28319 45023 45083 1647	22 1469 77 159 186 1516 2162 482	16932 13952 115692 115692 113336 494	1659 23539 13418 145667 1055 1299 1520 2473	364 377 477 1154 1154 1460	427 15765 1449 12003 1823 1823	741 1686 925 764 1286 1285 1135 1402 223	57.50 50.59 50.99 53.93 50.35 44.69 39.69 44.27 20.64	2190522439 5597557627	13247 10943 10982 13536 10238 11191 74430 7183
41 42 43 44 45 46 47 48 49 50	26579 3447 13222 17222 15663	361 938 283 583 447	2 4 0 8 8 4 4 1 3 6 6 6 6 1 0 4 2 7 7 3 0 8 1 1 0 9 7	9 3 7 5 4 0 3 3 1 1 0	4 1 3 0 2 7 6 4 3 1 4 7 9	893 342 743 1295 1902 1700 1570	814 320 620 1001 779 703 451 958	466	2523 902 345 7316 1316 15897 1544	1312 1871 1668 1580 1615	320 113 149 370 166 272	1982 53211 12528 12528 15209 15209	2 447 817 292 659 1018 1520 1265 1044 1077	21.44 20.22 11.81 15.90 16.91 30.98 33.59 24.27 21.42 24.33	5090715917 1165917	507262202 945323738884 55269944 5564

For renter - occupied dwelling units and vacant nonseasonal not dilapidated units, for rent.
For owner - occupied dwelling units and vacant nonseasonal not dilapidated units, for sale only.

Table 2.—CHARACTERISTICS OF HOUSING BY CENSUS TRACTS: 1950—Con.

<u> </u>			units by o	occupancy		by co	welling unit indition and ing faciliti	i ·	Oce	cupied dwel	ling uni	ts		ct monthly rent ¹		ne-dwelling- ruotures
Census tract		Owner	Renter	Vacant non- seasonal	Other vacant	Number	No private	No run- ning		Persons roon		Occu-	Number	Average monthly	Number	Average value
	Total	occupied	occupied	dilap., for rent or sale	and non- resident	reporting	bath or dilap.	water or dilap.	Total	Number reporting	1.51 or more	by non-	reporting	rent (dollars)	reporting	(dollars)
51 53 54 55	1736 916 1742 1669 1423	232 286 1240 602 807	1476 624 477 1052 580	7 2 1 3 3 2 6	2 1 1 2 1 2 1 0	1716 895 1625 1645 1399	730	1162 399 206 1022 313	1708 910 1717 1654 1387	1696 904 1710 1647 1373	217 304 373 208	1412 1601 580	1451 600 446 1024 543	1511 1825 2465 1590 2502	123 194 1143 496 649	4,275 4,056 4,350 3,192 5,513
5 <i>6</i> 57 58 59 60	1398 1662 1257 2133 747	1077 984 519 1030 566	258 655 723 1063 164	4 2 1 2 1 3 2 4 8	21 11 3 16 9	1383 1633 1206 2112 737	60 701 580 755 298	25 233 309 177 82	1335 1639 1242 2093 730	1327 1629 1218 2078 726	20 210 147 120 122	12 667 337 120 575	245 623 702 1022 152	57.97 30.77 30.66 36.43 29.22	992 782 363 676 465	9.08 8 6.47 4 5.87 1 6.51 6 5.50 6
61 62 63 64	485 1652 1743 889	289 893 915 562	189 712 799 300	3 4 1 8	3 13 11 23	481 1620 1726 880	188 493 508 84	45 81 171 15	478 1605 1714 862	475 1593 1697 848	71 94 95	452 202 224 16	180 692 762 270	1895 4177 3920 5184	261 615 593 385	5.470 9.156 .8.860 13.619
65 66 67 68 69 70	1331 1707 1960 1257 1424 1389	728 667 1182 854 1192 905	546 1021 742 365 218 354	33 12 10 18 8 15	2 4 7 2 6 2 0 6 1 5	1319 1674 1928 1231 1356 1276	438 307 1005 418 61 145	85 49 431 21 21 24	1274 1688 1924 1219 1410 1259	1268 1673 1904 1210 1390 1249	139 52 317 188 26	1701 769 17	531 981 696 345 195 330	49.71 49.57 24.44 31.87 50.70 49.74	604 437 1031 748 1077 752	5.785 8.860 4.351 6165 8.686 9.666
71 72 73 74 75	930 1235 825 1468 557	680 1016 466 1164 429	233 200 339 283 112	9 11 9 14 11	8 8 11 7 5	918 1226 816 1459 551	49 41 24 112 117	5 7 6 18 68	913 1216 805 1447 541	903 1204 796 1437 536	14 10 5 19 46	13	190 164 317 263 102	6291 5752 6844 5328 3569	561 902 395 1034 391	15.657 12.479 18.288 9.086 8.036
76 77 78 79	22 38 1395 1727 1148	729 1278 964	20 37 625 416 115	2 4 1 8 5 4	1 17 15 15	22 37 1374 1712 1137	21 37 909 120 109	15 37 594 30 57	21 38 1354 1694 1079	21 38 1345 1685 1067	2 5 4 3 6 3 2	20 28 612 1	600 379 103	2 9.0 9 4 6.6 2 6-2.9 1	596 1194 918	4.34 3 8.72 5 9.05 7
81 82 83 84	370 391 649	212 312 491	118 55 127 15	27 15 20	13 9 11	352 389 641 16	126 131 398	8 9 4 9 1 1 6	330 357 618 16	326 357 610 15	41 27 63		101 44 112 16	37.63 40.34 44.90 54.81	169 290 469	7.876 6.06 U 5.306
85 86 87 88 89	646 449 474 898 738	513 285 360 685 521	114 92 86 184 144	6 43 25 17 70	13 29 3 12	641 435 463 886 731	103 56 64 353 343	90 29 34 225 130	627 377 446 869 665	623 370 439 860 664	33 17 16 85 66	25 11 7	64 73 68 176 127	4 2.4 8 4 9.6 7 4 9.2 0 4 7.7 0 3 5.5 1	458 218 300 624 538	23.278 14.585 9.879 7.713 6.550
8 8	898	685	184	17	12	886	353	225	869	860	8.5	10	176	47.70	624	7

Table 3.—CHARACTERISTICS OF HOUSING FOR CENSUS TRACTS, BY BLOCKS: 1950

[Detailed statistics not shown for blocks containing fewer than 3 dwelling units, nor for dwelling units not allocated by blocks (designated by NR)]

		Al	l dwelling an	units by or id tenure	cupancy		by co	velling us ndition a ing facili	ınd	Occ	upied dwe	lling un	its	Contra	ct monthly rent ¹	Value ² of or unit st	ne-dwelling - ructures
Census tract	Block	Total	Owner occupied	Renter occupied	Vacant non- seasonal not dilap., for rent or sale	Other vacant and non- resident	Number reporting	No private bath or dilap.	No running water or dilap.	Total	Persons roor Number reporting		Occupied by non- white	Number reporting	Average monthly rent (dollars)	Number reporting	Average value (dollars)
1	123 45 67 90 113	4223115231	15 205 205 7 11 10	41851256535 111565335		1	423 435 142 5266 415 2366 16	48235016551152544	408 187 37 524 36	6356586645 4223115231	6955522475 4123115221	21 5 6 8 1 4 25 7 4 6	3 5 1 2 5 3 2 6 3 4	485110555534 52334	9.51 9.33 20.463 20.463 25.80 10.16 10.16 10.75 10.75 10.75	4 19 22 1 6 1 1	2.750 1.857 3.281 3.916
•	14 15 16	28 33 7	17 18 2	1 1 1 5 5			28 33 7	26 26	4 8 1	28 33 7	28 33 7	9 15 5	26 30 7	11 14 5	1 4.5 4 1 6.7 8 2 2.2 0	16 14 2	2.906 2.757
	190123	1 1 0 3 2 6 4 1 0 1	48 15 7 8	57 14 57 2	2 3	3	102 30 63 10	76 21 60 7	23 2 21 1	105 29 64 10	99 29 64 10	18 8 15	93	55 15 57 2	19.63 2413 11.63	33 13 6 7	3,081 5,307 5,500 4,000
	25 26 27 28 29 30	19 3 18 17 8 18 26	1 4 8	18 3 14 9 8 18 26			18 3 18 17 8 18	17 3 17 13 5 17	15 3 2 4 16 9	19 3 18 17 8 18 26	19 3 18 17 7 18 25	8 1 3 2 1 6 4	18 17 14 7 16 24	17 3 14 9 8 17 26	1358 1233 1457 3955 1755 1452 1319	1 2 5	4.700
	3 2 3 3 3 4	5 66 67	15 15	5 5 0 5 2		1	62 67	3 3 5 4 6	30 19	6 5 6 7	65 67	12 11	3 2	5 49 51	13.60 18.53 32.45	15 8	5.500 5.925
	3 5 3 6	108	15 17	8 9 3 8	4		105	85 33	33 11	104 55	102	2 6 1 0	9 4 5 2	93 38	15.92 15.26	12 17	5.1 2 5 5.8 5 2
ઢ	1.23 44 57 89 10	123 272 32 87 31 20 23 36 100	21 115 13 6 4 1 5 2 31	98 154 18 80 27 17 18 34	1 1 1 1 5	2	1268 361 831 235 2356	63 185 14 78 30 17 18 31 53	7 102 9 40 10 15	1199 369 31631 861 2363 95	118 268 28 84 31 123 35 95	19 60 3 22 9 4	183 14 68 29 16 12	950 150 786 267 184 367	19.70 17.32 27.78 11.19 17.92 85.58 19.05 14.26 28.20	2	6.486 3.843 3.875 3.680
	11 12 13 14 15	18 55 56 42 11	6 7 13	49 49 27 5	1	1	18 55 55 40 11	5 2 3 5 5 5 5 5 5 5 5 5 5 5 5 5 5 5 5 5	19 9 8	18 55 56 40 11	18 55 56 40 11	1722	5 4 5 4	9 49 49 26 5	1 6.5 5 1 2.4 8 1 0.5 1 2 5.7 3 4 0.0 0	9 5 6 7 3	4.166 5.600 4.000 4.571 7.333
	17 18 19 20 21	22 35 95 150	3 15 21 8	19 19 73 141	1	1 1	21 33 95 142	7 18 62 123	7 18 45	22 34 94 149	22 34 94 148	13 27	2 21	18 17 68 141	3 5.61 2 8.64 2 5.82 1 4.4 3	9	6.888 5.766 2.500
3	3 4 5 6 7 9 10 11 12 13	25 16 11 57 320 11 29 176	6 3 4 4 9 154 8 13 13	18 13 7 28 48 158 151 160	6	2 1 1	25 16 11 67 317 11 29 15	15855 554 164 105 125 170	41 1	2 4 16 11 6 57 312 118 15 75	24 16 11 6 56 309 10 26 15 72	1 6	11 6 56 111 28 12		3 6.4 0 1 5.6 9 1 6.0 0 1 6.9 5 3 4.8 5 1 5.0 0 1 3.4 0 1 5.8 1 1 3.1 9	129 8 9 3	3.250 3.250 5.259 4.175 2.611 4.333 14.245
	145 1178 1190 212 223	569 559 758 221 898 26	13 51 56 34 16 28 8	4 3 6 3 5 4 1 1 2 4 4 6 1 5 3 6 7 1 8	1	2	5691 5591 6682221 896	57888532 48532 4853 4853	437 47 23 111 7 31 52 18	56 57 91 75 28 22 21 81 96	21 81 96	111	57 46 73 28 21 13 61	40 23 6 15 53 64	19.85	49 45 24 33 13 17 21 7	6.742 4.991 4.391 4.6646 4.8656 5.048 5.048
	245262728	50 16 52 74 67	3 4 1 4 3 3 2 8 3 2	16 2 19 46 34		1	5 0 1 6 5 2 7 2 6 7	25 5 27 43 24	17 5 12 21 12	50 16 52 74 66	16 52 74	1	3 29 3 40	19	1 5.60 3 0.36 2 0.9 5 3 1.4 1	11 26 24	6.88.4 6.22.7 3.88.0 4.30.0 5.60.7
. 4	1 4 5 6	8 67 106 89	32 47 36	8 3 5 5 9 5 3			67 105 87	1 49 25 53	10 10 1	8 67 106 89	105	1 3	1 66	1 57	28.6	25	4,32 0 3,1 3 4 3,5 5 5

Table 3.—CHARACTERISTICS OF HOUSING FOR CENSUS TRACTS, BY BLOCKS: 1950—Con.

		A	ll dwelling	units by o	ccupancy		by co	welling u ondition a	ınd	Oc	cupied dwe	lling un	its	Contra	ct monthly rent ¹	Value of c	ne-dwelling tructures
ensus tract	Block	Total	Owner occupied	Renter occupied	Vacant non- seasonal not dilap.,	Other vacant and non-	Number reporting	No private bath or	No running water or	Total	Persons roor Number	n 1.51	Occupied by non- white	Number reporting	Average monthly rent	Number reporting	Average value (dollars)
······································					for rent or sale	resident		dilap.	dilap.		reporting	or more			(dollars)		
4	7 8 9 10	24 30 23 23 23	19 20 16 16	5 10 7 7			24 29 23 23	16 23 19 12	1 8 3 2	24 30 23 23	24 29 23 23 33 14	4 4 1 2	2 4 3 0 2 3 2 3 3 3	5 9 7 6	23.20 13.11 19.71 24.33	16 14 14 15	3.53 3.89 3.14 4.38
	11 12 13 14 15	13 29 11 7	21 9 22 9 6	12 3 4 6 2		1	23 31 12 13 27 11	18 9 20 11 4	1 1 1	33 12 13 28 11	12 13 28 11	4 4 1 2 8 5 3 7 2	12 13 26 11	1 2 3 4 6 2 1	2 4.66 1 1.3 3 1 6.7 5 1 6.5 0	19 9 81 8	3 4 5 2 9 2 4 6 8 4 3 4 2 5 6 5 0 6
	17 18 19 20	24 24 21 19 21	15 13 13 8 12	9 11 8 11			24 23 21 19 21	19 19 15	3 10 9	24 24 21 19 21	24 23 21 18	4 6 1 4	24 24 18 12	9 11 8 11	25.22 20.72 14.00 18.63	13 13 6	4 .8 0 2 .8 8 3 .9 4 3 .4 8
	21 22 23 24 25 26	31 31 26 16 35	17 11 12 7 23	9 14 19 13 9	1	1	31 31 24 16 35	16 24 23 17 15	1 3 6	31 30 25 16 35	21 30 25 13	9 12 4 3 8	21 23 23 15 8	9 14 18 12 9	20.77 19.64 26.83 17.25 18.44 32.00	16 3 9 5	4.4 8 3.1 8 3.2 3 3.3 7 4.2 0 3.9 5
	27 28 29 30	8 9 5 27	2 4 3 11	6 5 2 16			8 9 5 26	2 5 24	2 2 13	8 9 5 27	8 9 5 27	. 2 3	4 24	6 5 2 1 6	35.16 23.60 12.75	2 4 2 8	3.25 3.71
	31 33 34 35 36	22 16 20 32	11 7 13 24	9 7 6 8	1	2	21 16 20 32	15 13 9	10 3	20 14 19 32	20 14 19 32	1 5 2	20 13	9 7 7 8	1 4.3 3 1 8.4 2 2 6.2 8 4 2.1 2	9 5 12 22	4.22 2.16 2.91 4.64
	38 39 40 41	2 5 26 12	1 7 7	4 19			5 26			5 26	5 26	1		4	26.25 31.63	1 5	6.20
	423 444 45 46	138 195 60 17 17	40 131 37 9 4	5 97 62 23 8 13	1 2		12 138 194 60 17	5 15 22 4 4 11	5 2 3 1	12 137 193 60 17 17	12 136 192 60 17 17	1 2 6 2 1		95 61 22 8	31.50 50.1.3 44.85 44.40 29.50 33.84	6 26 94 26 7 3	5.46 6.46 6.76 7.86 5.50 12.8
5	1 2 3 4	1 76 24 51	17 16 9	59 8 41	1		76 24 51	4 1 4	1	76 24	76 24	1 5 4	2 4 1 5	5 <i>9</i>	57.35 3614	1.5 1.5	1031
	4 5 6 7 8 9	72 30 23 19 40	12 23 20 14 22	56 7 3 5 18	1 4		72 30 23 19 40	5 3 1 27	25	50 68 30 23 19 40	50 67 30 23 19 40	2 2 4 7	12 29 23 19 38	4 2 9 6 3 4 1 6 1 6	77.61 83.10 31.33 44.33 35.00 20.00	6 12 22 19 14 19	9.4 5.1 4.7 4.3 3.7 4.2
6	1 2 3 4 5	186 171 19 26 17	140 112 11 14	45 53 8 11	6	1	169	120 138 16. 22	4 4 7 4 1 4 1 9	185 165 19 25	185 160 18 25	33 28 6 3	150 166 18 25 17	4 1 4 8 8 1 0	22.68 17.45 12.00 16.10	131 106 9	3.86 3.5 3.06 3.86
	6 7 8 9	11 2 18 10	10	5 3			17 11 17 10	16	15	17 11 18	17 11 17	4	17 11 16	3 1 5	11.33	13	3.9° 5.1 ° 3.5 °
	10 11 12	18 4 7	9	9			18	17 2	1	10	18	1	9 18 3	3 9 1	16.33 11.66	6 9	3.91 8.50
	13 14 15 16 17 18 19 20	7 12 5 19 31 49 39	65 11 3 14 17 35 17	1 2 1 2 5 1 2 1 3 2 1 7	1	2 1 1	6 10 5 19 31 49 39	5 7 4 17 28 41 35 9	3 4 1 11 18 6 18 3	4 7 7 12 19 29 48 38 18	7 12 5 19 29 48 38	23 5 24 60 10 75	7 7 11 5 18 29 45 29	1212411127	1 5.7 5 2 0.5 4 2 2.0 0 1 9.9 0	355132 132 157 157	4.1.6 2.6 3.3.6 3.1.8 4.3.7 2.8 3.9 4.2.8
	21 22 23 24	12 20 39 52 25	8 8 22 43	12 17			8 19 39 51	7 1 4 3 0	4 4 25	1 2 2 0 3 9	18 11 20 39	4 8	12 11 19 38	12	32.00 11.25 18.83	9 8 6	3.2
	25 26 27 28 29 30	25 18 21 14 11 34	17 9 10 11 4 10	8 8 9 11 3 7 24	1		51 25 18 21 10 3	36 13 11 17 8 9	20 8 5 1 2 2 3 9	51 25 18 21 14 11	50 25 18 21 14	5 7 6 1 2 1	5 1 2 4 1 8 2 0 1 1 8	1687792	1 2.3 1 2 5.0 0 3 6.4 2 1 7.7 1 1 6.2 2	22 42 15 7 10 9	4.1.6 4.2.6 4.2.6 3.2.7 2.7
	3 2 3 3 3 4 3 5 3 6	8 16 10 28 33	8 6 4 2 2 2 2	8 6 6 10	2	1	8 15 10 28 32	3 12 10 24 28	9 2 12 7	8 14 10 28	3 4 7 1 3 1 0 2 8	6 2 6	2 4 5 8 1 0 2 8	10	2 2 0 0 1 0 .66 1 8 2 0 2 4 2 2	9 7 4 2 20	3.6 4.1 4.1 3.0 3.9

MEMPHIS, TENN.

Table 3.—CHARACTERISTICS OF HOUSING FOR CENSUS TRACTS, BY BLOCKS: 1950—Con.

		Al	l dwelling i				All dv	velling us ndition s ing facili	its nd		upied dwel			Contrac	et monthly	Value ² of o	ne-dwelling-
Census tract	Block	Total	Owner occupied	Renter occupied	Vacant non- seasonal not dilap., for rent or sale	Other vacant and non- resident	Number reporting	No private bath or dilap.	No running water or dilap.	Total	Persons roon Number reporting		Occupied by non- white	Number reporting	Average monthly rent (dollars)	Number reporting	Average value (dollars)
6	37	2:5	80	5			25	17	4	25	25	5	24	s	24.20	17	4.382
7	1 2 3	96 1	69	24		3	93	60	16	93	93	18	88	22	1 6.7 7	68	3.870
	3 4 5 6 7 8	108 15 182 37 28 17	74 11 17 8 9	2 2 1 6 5 2 8 1 8	10	1 1	105 178 37 28 17	46 11 16	2 2	96 15 182 36 27 17	95 15 180 36 27 17	12 5 11	74 14 171	22 163 27 18	2 8.4 0 1 7.2 5 3 5.6 8 7 7.2 5 7 1.6 6	39 11 15	5.397 3.109 2.813
	10	161	122	1 37		2	10			10	10	2	1	1 36	8 2.0 5	111	15.722
	112 113 115 116 117 118	124 127 123 123 129 129 129 5	12 17 111 12 155 14 8	17 53 19 17 35 12	1 2	1	155 156 130 192 192 95	232452	1 4 3 12	17 17 120 130 190 196 9	17 17 129 27 190 26 9	1019	1 1 28	17528 165511 111	7300 5500 6311 3056 2991 6500	10 75 7 147 147 2	6233 9.750 14.990 3.000 6.689 10.978
	20	21	17	4			21	1		21	21			4	89.50	16	20.956
•	23456789	35 34 39 124 9	2 32 33 30 28 6 9 22	.1 3 1 9 90	6	1	34 34 39 124 6 9	4	1	3 35 34 39 118 6 9 28	34 33 39 118 6 9	5	3	1 3 1 7 95	69.00 63.85 85.44 82.56	31 31 28 26 6 7	13267 12232 12517 12557 14166 17428 12311
	30 31	88	17 27	5 2			22			22	22 28	1	2 1	1	90.75	17	13.941 18.190
8	2345678901 11	13093553893 243553893	1055024183128	280195575	3 3	2 2 2 4 10	3093553 893553 1193	2 11 8 8 7 5 16	1 1 3 5 1	3 8 5 1 1 3 5 2 1 8 8 1 4 3 3	3 18 45 31 50 23 18 43	6 3 3 3 1		1 7 19 1 8 5 3 7	38.48 40.00 41.50 31.00 53.33 33.42 39.06	1 9 18 27 33 16 10 7 22	5.4.2.2 6.2.3.2 6.1.9.6.3.5 5.2.7.5 5.3.3.5 5.9.3.3.3
	123 1145 1167 1190 221	34 114 285 189 246 30	20 67 18 102 14 113 35 20	1357 9564 1011 9	2 1	1	3114 284 217 234 119 244 30	9 5 7 10 2 4 5 2 10	2 47 3 1	33 114 225 18 18 246 29	33 11 14 223 17 18 21 44 29	2 1 3 5 1 1 2 1	. 1	12 57 9 13 4 4 9 10	3 6 5 8 3 4 0 0 4 5 4 2 4 2 6 6 2 8 6 0 3 2 0 0 4 0 7 7 3 4 6 0 4 0 6 6	14 7 9 14 8 33	6.7 4 7 8.125 6.307 8 6.200 7.155 6.200 6.200 6.250
	235567889031	1063746322 21122229	85 422 237 14831	1 16 10 4 6 8 4 16	2 1 1 1 3 1	1. 3	9637468893 1168893	1 18 13 5 3 2 7	4	9 61 52 26 13 13 22 22 23	13	1	3	1 17 10 2 1 5 8 4 16 2	39.58 44.30 22.20 33.12 30.75 43.12	36 22 13 7 12 16	6,937 5,494 4,847 5,566 6,976 6,376 6,367 6,257 6,475
ē	33	32 50	31 33	1 16		1	31 49	10		3 2 4 9	31 49	1	15	16	3931	29 28	5.37 5 5.29 2
	35 36 37 389 40 41	31 19 35 13 63	24 14 25 9 6 38	55 59 21 24	1 2	1	30 19 35 11	3 7 5		29 19 34 11 7 62	34 11 7	1	3	5 4 9 2 1 22	31.20 27.00 42.55 27.63	10 19 9	6371 5200 5.742 5.977 6233 5.862
9	35 67 89 10 112	67 207 128 288 73 587	19 31 6 19 44 44 11	67 105 356 99 293 15	1	1 1 1 1	67062 270612 28228 7587	62 9 27 65 51	5501 2201 553	66 26 166 128 73 57	26 19 66 12 25 70	1	1 12	7 10 36 6 9 28 13	1658 1800 21.77 1807 1538	17 7 3 23 6 7 16 7 39 40	3111 2428 3595 31830 32074 3428 3.388

Table 3.—CHARACTERISTICS OF HOUSING FOR CENSUS TRACTS, BY BLOCKS: 1950—Con.

		A	l dwelling an	units by oc d tenure	cupancy		by co	velling u ndition a ing facili	ınd	Occ	cupied dwel	ling un	its	Contra	ct monthly rent ¹	Value of o	ne-dwelling- ructures
Census tract	Block	Total	Owner occupied	Renter occupied	Vacant non- seasonal not dilap., for rent or sale	Other vacant and non- resident	Number reporting	No private bath or dilap.	No running water or dilap.	Total	Persons room Number reporting		Occupied by non- white	Number reporting	Average monthly rent (dollars)	Number reporting	Average value (dollars)
9	1111111222 111111222	6143131436843184414	41 10 71 41 20 16 10	2 3 7 1 3 2 2 2 2 1 1 6 8 2	3	1	6533 911 415 1431 14	5 9 6 9 6 3 9 5 5 4 4 4	3 57 4 22 11 2 5 2 5 2	6113 913 412 1318 144	6413 6413 9641 443 14	1 3 3 5 1 2 4 7 6 4 5	641 22867 3325 144	2 16301058 2 12221	17.5666 174.465 144.425 188.6.60 175.5 156.5 266.130	353 7633 116 147 49	3,856 3,556 3,534 3,048 3,649 4,72 4,72 3,72
	2567890122 222223335	1718 227 295 2917	7 22 35 20 17 9 10 15 10 41	10 9 2 2 15 78 3	1 1 1	1	177 308 217 24 94 137	17 9 19 8 3	2 1 13 6	171722795333 2795333	7172794023 13321 2917	1 8 2	17 8 1 89 13	10922 17732 1732	12.70 16.44 62.66 35.43 11.00 71.71	7 212 17 17 52 19 19 37	3,40 10,18 11,24 10,90 12,73 13,16 73,76 6,44 9,32
·	3789013 39413 445 445	58 68 29 11 23 26 42	54 51 20 16 11 21 22 25	16 8 3 2 1 4 1	1 1	1	5689911356662	8	2	5678 113 266 40	56891135660 112 224	1	1	4492 1492 2141 11	77.50 63.28 77.44 68.00	503060 100 1394 125	9.53 11.72 16.71 13.20 16.00 14.47 19.00 15.93 14.34
	47 48 49	3 0 4 0 7 5	27 17 40	2 6 2 6	1 9	2	30 38 75	5 18	1 8	30 37 66	29 37 66	1 3	1 7	3 18 24	48.00 58.61 37.20	25 13 32	11.50 7.70 5.01
10	1245678901 11 11579	35 23 8 114 33 33 33 9 114 150 36 81	11 34 9 10 28 9 8 5 8 5 37 4 1	24 44415 95227 1127		1	35 38 123 333 339 1143 499 368	1 1 2 8 8 1 1 3 3 9 1 0 2 4 5 3 1 6	11 436339 9102216	35 383 1143339 413968	35 38 13 14 32 9 1143 486 8	13 13 5 7 2 1 9 4 1 66 2	33 9 110 12 49 36	24 44415 265110 1101	101.25 14.50 21.25 25.00 16.60 21.61 32.72 19.20	1 3499248 8050221	31.778 31.778 31.00 31.568 31.568
11	12345678	23 74 91 64 43 32 13	18 57 66 54 33 27	5 15 24 6 7 4	2 1 1	1 3 2 1	23 73 90 64 43 32	2 4 2 6 7	2 1 1	23 72 90 60 40 31	22 70 89 60 40 31	102		5 143 7 7.	67.00 60.50 67.26 64.28 49.28 40.75	189 623 5303 255	6.77 7.38 7.38 6.77 6.81 6.31
	9 10 112 15 167 189 20 21	342 22683 116263 153354	326 1199 102 112 142 333 42	15 958341 14122	1 2 1	1	342 2067 1162 55353 6353	2 6 10 3 3 2 4 1	1 1	331 044736264 116263354	331 0473626254 1153364	1 1 1		15 8468415181 2	4 2.8 0 3 8.3 7 3 5.7 5 4 6.1 6 5 4.5 0 6 1.4 6	92 97681114 1133189	6.5 6.5 7.2 7.2 8.8 7.7 8.8 7.7 7.9 7.9
	2345 2245 2222 2222 2333	60254 354 3355 3355 233 1533	47 18 27 59 29 34 21 114	124 72 22 31 5 1 435	1 2 1 1 1 1	1	622 353 831 335 2273 1533	5 2 17 1 1 15 5	2	52341 81245 81335 8153 153	5144 801 3345 2153 1532	1 2		1 24 77 23 15 4 0 5	60.901 41.831 47.32 76.00 51.42	44535 386666 22192	7.8 8.9 7.6 9.7 8.2 7.8 8.1 7.5
	32 33 34	5 4 1 3 1 8	50 10 15	4 3 2	1		5 4 1 3 1 8	3		.5 4 1 3 1 7	52 13 17	1		4 3 2	8 2.2 5 3 5.3 3	49 7 14	7.7 6.1 7.0

Table 3.—CHARACTERISTICS OF HOUSING FOR CENSUS TRACTS, BY BLOCKS: 1950—Con.

		T	ll dwelling				All de	welling u	nits and		cupied dwe			Contra	et monthly	Value* of o	ne-dwelling- tructures
Census tract	Block	Total	Owner occupied	Renter occupied	Vacant non- seasonal not dilap., for rent or sale	Other vacant and non- resident	Number reporting	No private bath or dilap.	No running water or dilap.	Total	Persons room Number reporting		Occupied by non- white	Number reporting	Average monthly rent (dollars)	Number reporting	Average value (dollars)
11	35 36 37 38 39 40	52 55 35 88 30 30	6 11 30 10 22 18	44 44 5 17 8 12	3	1	51 55 34 28 30 27	4 1 1 9	3 1 3	50 55 55 27 30	49 54 53 23 27 27	4 4 1.5		44 43 4 17 8	5 4.5 6 5 5.2 5 4 5.2 5 5 4.7 0 4 8.2 5 4 5.0	50 28 10 20 13	7.800 8.660 7.071 9.760 7.250 6.576
12	1 2 3 4 5 6 7 8 9	194 70 34 54 125 13 38 21 40	1649 483005552	964514325B	1 1 1 1	15	1930 344 534 253 145 137 219	3 2 1	1	178 770 333 124 137 2040	177 683 533 144 243 360 39	1	6	4656133137	48.7.5 73.16 69.60 100.33 95.00 41.66 77.33 65.14	1 5827 4430 8555 115	8.9481 8.5781 8.5782 8.9615 9.4377 10.086
	11 12 13 14 15 19 20 22	11 16 23 27 20 16 46 31 37	1121 225 1118 123 124 134 134	421257633	1 1 1	1	11637 270 2064 43337	1 2 2 2 2 2	1	11 163 260 165 265 336	11636065036 14334	1		42257634	77.00 80.00 66.50 73.33 70.00	11 22 25 18 11 38 17 27 42	9.409 9.3016 8.4159 8.4690 8.4688 9.488 9.488 8.478
	23678901234 2373333	531129 1129 1375 228 1	411 411 217 1311 2210	92 126418			021297527 541213223	2 1 5	1	503122 122 1375228	541297527 541215225	1		82 125217	6 5.0 0 6 1.2 0 6 0.0 0	40 310 121 129 170 22	8.275 9.2590 10.168 9.6525 9.8525 9.555
	567890123 333344444	75028811250 52822450	16988877356 131677356	1623 1834 884	1 2 1 1 2		7501811A50	42811 211	2 1 1	7501601130 1325222446	175 251 251 260 27 27 46	1.	1	162 1183 4973	6 6 .6 6 4 7 9 0 6 4 .5 0 5 1 .6 6 6 0 .0 0 5 8 .8 8 7 2 .8 5 6 5 .0 0	1247 1277 1779 1035	8,904 1,002 1,002 1,002 1,002 1,002 1,002 1,003
13	1234567890	84255508039 125608039 125608039	655 2 1293914	111550041113	3 12 2 5 0 1	1 3 1 2	83245568 123568 1356924039	7 15 8 3 7 2	3 2 2	791 1205 1235 427 420 2402 7	791 1205 1205 427 420 1236	1		106951884913	5 4.7 0 4 1.9 3 6 7.6 4 2 7 4.8 6 5 4.6 6 5 9.5 0 3 5 2 2 7 1.0 0	63 16 13 24 28 26 10 3	8.2.2.2 7.0.8.7 1.0.8.7.6 6.4.5.4 9.1.7.2 7.0.5.0 1.0.3.0.0 9.4.6.6
	123 133 115 116 1189 1190	3289228025 42241333	2142131565 2142131222	19 26 80 35 60	1	2	3288227025 42241333	4 5 10 22 23 4	1	23422418285	23 32 45 22 41 17 33 35	1 1 1 1		1 19 3 6 7 11 3 5 6 10	63305 23505 4728060 686040 556949 20060	21 13 41 11 28 11 22 12 12 12 12 12 13	11171 10092 10325 7.7883 6.867 10.1372 8.624 7.842
	21 23 24 25 267 289 289 3	5810951712 5433	1268 1132 1332 1379	3122730422 120422	1	1 2 2 1	18210 18210 1839 1839 1831 1831 1831 1831 1831 1831	52 29 1 15 10 38 3	2	57009514991 5423	147798514991	4 1 2 2 1		112750522	4 0 0 0 4 7 2 8 5 5 2 6 5 9 5 4 6 2 9 2 8 4 3 3 2 5 8 4 3 3 6	94 114 125 118 218 2137	8.333 7.1543 8.2438 7.5711 7.575 7.6155 7.440
	312 333 334 336 337	225 224 441 360 3	18 19 21 32 32 32 32 32	4 5 3 1 2 2 2 2 2	1	1 1 1	25 24 41 36 36 3	2422912		224 244 417 553	22 24 84 41 35 59	1		4 5 2 1.0 1.2 2.6 1.0	4 8.7 5 4 5.0 0 5 5.6 0 5 0.9 1 4 4.5 7 4 0.4 0	14 17 19 29 19 19	8.178 7.876 9.105 8.044 9.105 8.315 6.842

Table 3.-CHARACTERISTICS OF HOUSING FOR CENSUS TRACTS, BY BLOCKS: 1950-Con.

		ADIC 5		units by o	cupancy		All d	welling u	nits ınd		cupied dwe				ct monthly		one-dwelling- tructures
Census tract	Block				Vacant non-	Other	plant	No No	No		Persons				Average		Average
		Total	Owner occupied	Renter occupied	seasonal not dilap., for rent or sale	vacant and non- resident	Number reporting	private	running water or dilap.	Total	Number reporting	1.51 or more	Occupied by non- white	Number reporting	monthly rent (dollars)	Number reporting	value (dollars)
13	389 40 411 423 444 45	44 46 38 38 50 31 29	260 24 22 23 13 17	1653 95 172 12	1 1 1	2 1	44 46 28 30 28 49 31 29	3 8 3 2 5 1 4 4 5	2 1 4	445716019 44838533	425 457 27 29 269 491 29	1 2 4		16 14 2 7 5 17 10	47.56 33.42 39.28 36.60 46.23 39.33 41.00	182366336 11336 110	8,722 6,986 9,217 8,468 7,717 11,670
14	1 2 3 4	63 153 94 42	36 117 68 39	25 21 19 2	1 15 7 1	1	61 151 93 41	21 3	13	61 138 87 41	61 138 87 40	7	1 1 2 1	25 21 23 2	30,56 58,52 70.86	36 109 62 35	8.513 7.678 7.188 7.714
	5 7 8 9 10 11	2 3 4 2 6 2 6 5 3 3 8	5 2 17 38 29	28 3 2 14 8	21 6 1	1	34 25 26 52 38	3 3 3 1 30 16	8 1 4 5	3 3 5 1 9 5 2 3 7	33 5 19 52 37	8 1 3 10 8	32 4 17 51 37	28 22 14 5	921 2007 2450	3 1 16 33 25	2.833 5.112 3.969 3.784
	123 134 115 117 118 119	23 22 23 22 20 25 167 9	17 20 22 17 16 11 14	62 15 44 15 9			23 22 22 20 25 165 9	2 4 7 1 3 2 1	1 1	23 22 23 22 20 25 167 9	32220459 1	10 3	19	62 124 158 158	2 5.0 0 6 6.2 5 5 5.8 5 2 2.8 1 1 5.3 7	139 121 122 146 5	4.523 9.347 8.714 6.600 7.571 6.400 2.660
15	23456789011	27 27 11 46 54 43 327 45	11487600 33400 42619	10 3 9 14 4 3 7 6 6	THE RESERVE THE PROPERTY OF TH	11	27 23 11 46 51 44 32 27 45	10 10 2 2 4 3	6 10	2644 1160 443 327 45	2644 2060 445 443 277 45	3 5 1	15	8039432763	36.7.3.3.7.3 5.8.4.3.3.5.3 5.8.4.3.3.5.3 6.8.3.3 6.8.3.3 6.8.3.3	142 1534 330 388 383 220 36	5.1.2.1 7.8.3.0 1.0.1.9.4 1.0.1.9.4 1.2.9.4 1.1.5.7.5 1.5.7.5
	12 13 14 15 16 17 18 19 20	45 441 546 188 30 18 13	3355348579	11 16 11 24 11 6	1 1 2 1	William Brown and the Control of the	45 44 51 46 18 30 18 13	4 3 5 1 7 7	1 3 3 8	4416589633 441122213	444 545 458 4128 2133	4 3 3	,	95 15 11 24 12 16 4	48.11 62.00 60.06 60.09 66.25 47.91 36.66 41.25	31 38 28 33 11 23 17 16 6	1 0 4 5 1 7 9 4 5 5 7 1 0 5 6 7 8 1 9 4 5 7 8 2 8 2 8 3 8 3 3 3 4 5 6 6
	22 23 25 26 27 28 29 30 31	8 4 19 17 25 103 15 16 9	325 142 609 81	5243395488	3 1	1	7 18 17 25 96 12 16 9	3 4 6 6 7 14	1	8497155914769	8397558 1175814769	1 1 3 3 1	2	5 2 4 3 3 3 4 6 4 7 5	41.00 43.21 42.63 342.47 43.66 54.00 48.57 50.60	2 2 4 11 21 4 4 6 3 5	6.200 5.073 4.761 7.186 5.066 10.500
	33 34 35 37	14 156 53 26	2 3 6 3 5 9	12 117 18 17	1	s	13 155 52 21	10 7 14	7 2 12	14 153 53 26	14 152 51 26	3 1 5	7 5 18	12 116 16 15	7750 4896 5412 1880	2 8 2 5 6	10.892 10.560 5.766
16	1 2	24	22	2			24			24	24			2		22	17.318
	2 3 4 5 6 7 8 11 12	30 42 33 34 36 49 51 5	23 36 30 28 30 28 35 55	7 6 3 5 5 2 1 2 2 1 0	1		3 0 4 2 3 3 3 4 3 5 4 9 5 5 1 5	3 3 3		30 423 335 495 15	29 41 33 35 49 52 15	1 1 1	3 3 3	6 6 3 3 5 16 20	70.50 6416 1400 57.66 90.00 71.43 72.85 61.50	21 29 30 27 28 27 23	18.000 15.844 16.833 15.518 16.574 16.574 13.282 6.125
	13 14 15 16 17 18 19 20 22 22	13230122 355122 1332	5819196825 2221 26825	7 3 1 3 8 3 6 3 10 7	1	1112	102 233 251 122 1330	34	33	1312 229 4122 132 1332	10 31 22 28 48 13 11 33 3	3 3 1	1 3	7 3 1 33 6 3 10 6	40.00 66.00 27.39 68.33 56.83 47.00 51.70 74.83	37 207 207 5 81 7 19	9.3.3.400 1.8.3.400 1.1.5009 1.1.5009 1.1.5.2 1.3.3.4 1.3.3.4
	23	9	8		1	- 1	9	1	1	8	8			1		7	20.142

Table 3.—CHARACTERISTICS OF HOUSING FOR CENSUS TRACTS, BY BLOCKS: 1950—Con.

	L L	able 3	-CHAR	ACIER	(15110	S OF				LENSU	S TRA	CTS,	BY BI	LOCKS:	1950 – Co	n.	
		Al	l dwelling i	inits.by oc d tenure	cupancy		by co	relling un ndition a ing facili	nd	Occ	upied dwel	ling uni	ts	Contrac	et monthly rent ⁱ	Value ² of or unit st	e-dwelling- ructures
Census tract	Block	Total	Owner occupied	Renter occupied	Vacant non- seasonal not dilap., for rent or sale	Other vacant and non- resident	Number reporting	No private bath or dilap.	No running water or dilap.	Total	Persons roon Number reporting		Occupied by non- white	Number reporting	Average monthly rent (dollars)	Number reporting	Average value (dollars)
16	4567890123 222223333	3.9447 23374416 1	37 37 39 80 80 82 82 83 15	23 5 3 7 11 20	2 1 4	1	3 19 44 75 33 36 44 16	1 2	2	3 19 44 63 33 36 40 16	3 19 44 83 33 35 40 16	1	2 4	4 7 11 23	57.50 65.71 561.8 47.65	37 37 37 6 17 22 20 18 15	18333 25029 25000 26866 15068 16525 15111 40100
	3 4 3 6 3 7 3 8 3 9 4 0	1 34 235 235 95	19 13 43 50	14 8 165 45	24	1 3	32 21 234 94	2 4 1		33 21 208 95	31 21 208 95	\$ \$	1 7 3	13 7 178 41	70.53 74.57 140.82 74.51	7 11 24 33	26.571 27.090 21.145 16.954
17	1 2 3 4 5 6 7 8 9	27 40 40 311 333 311 304 335	2749868985 2332222	36245 157 10	1	1	27 400 303 31 334 35 35	5 5		26 40 40 31 32 31 23 35 35 35	200400 4003319355	1		3 6 2 4 5 1 5 7 9	40.00 61.33 52.75 39.80 55.00 561.4 61.44	25345558431 25322222222	15.760 15.409 14.955 13.860 11.8664 12.467 13.8759 11.380
	1234567890	333289922535	2966968084 1968084 284348	4362866444 14429	1	2 1 1 1	333289128535 1258535 545	2 2 2 1 3 1 3	1	3322 3323 1872 582 423	3328 338 18712 58423			4 4 4 6 2 7 6 4 3 1 2 2 7	6025 6675 4500 5300 6433 4683 5181 4700 5144	32	12.431 10.692 10.2501 9.8264 10.284 11.6825 11.531 12.100
	2234567 223223 22323 23323	586 186 463 2298 132	168 500 2061 219 189	41 8 3 16 7 1	1.		56 863298 4322981	3	1	56 8632982 132	56 26 8 46 33 21 18 32	1		39 8 316 77 1	5 4.84 6 3.25 7 3.33 5 4.81 4 1.00	10 4 20 22 21 9	16.500 13.050 12.000 9.450 10.522 11.352 12.055 11.500
	31 333 334 335 336 337 339	6577290176 5547290176	444 369 35 21 167 371 374 376	15487 15328 1617	1 2	1 1 2 3	61 49 47 41 37 29 20	4 1 4 3 9 9	1	590 477 44699 1495 53	59 50 47 41 329 19 48 51	2		16 128 6 13 13 12 18 23 16	58.06 51.66 59.62 47.16 53.76 65.69 57.88 53.30 53.87	33 29 15 7 15 20 25	11822 12125 121927 111827 11900 111142 77065 10172 10545
	40 41 42 43 44	3 3 2 6 1 8 2 3	23 16 17 12	1 0 1 0 1 0 1 0 3	1		3 3 2 6 1 8 2 3	1 5	1	33 26 18 22 10	18	1	1	10 9 1 10 2	5 2.3 0 4 4 2 2 5 8 2 0	15 16	11.705 11.233 11.562 10.954 11.142
	45 46 47 48 49 50	10 1 32 14 24 40	18 11 17 23	1337	1		31 14 24 40			31 14 24 39	24		L	11 3 7 16	6 4.4	11 13 18	12208 9909 11253 11283
	55555555556666666666666666666666666666	7 20 11 35 43 9	5 12 8 18 32 8 15	2 8 3 1 7 1 1 1 5		2	33 7 18 11 33 43	5 3	1	31 33 7 20 11 35 43 9 20	7 18 11 33 43 20		1 1 1 1 1 1 1 1 1 1 1 1 1 1 1 1 1 1 1 1	16 10 14	4 8.66 6 3.42 5 8.3 5 4.9 5 5.60 5 8.50	5 17 3 5 3 13 5 25 7 25 7 13	14222 112873 14800 115576 111488 11336 113361
	6 4 6 5 6 6	3 8 2 0 2 5	14	6		*	2025	2)	2 O 2 S			1	14		3 8 7 8	11&25 11000
1.8	1 23 3 4] 24	16	1.0	;		2 4 2 0 2 4 4 1	1 2 1 4		2 5 2 1 2 4 4 2	21	5	4 25 25 2 5 4 5	1 10	25.5	0 15	4.208

Table 3.—CHARACTERISTICS OF HOUSING FOR CENSUS TRACTS, BY BLOCKS: 1950—Con.

		A	ll dwelling ar	units.by o	ccupancy		by co	welling u indition o ing facil	ınd	Occ	cupied dwe	lling un	its	Contra	ct monthly rent ¹	Value of o	ne-dwelling tructures
Census tract	Block	Total	Owner occupied	Renter occupied	Vacant non- seasonal not dilap., for rent or sale	Other vacant and non- resident	Number reporting	No private bath or dilap.	No running water or dilap.	Total	Persons roos Number reporting		Occupied by non- white	Number reporting	Average monthly rent (dollars)	Number reporting	Average value (dollars)
18	56 7 8 9 11 12 13 14	2980 4101 4195 233	220 206 123 136 78	7 8 2 1 8 1 8 1 1 9 1 1 9	1	2 1 1	978101950 23131950 411550	5730119521	28598121 12111	288000 23130 411551	9880008551 22313411231	2452304266 1104266	29 28 30 30 40 11 25 31	68 816 186 186 186 128	3611935 3611935 13585758 150184 20294 1941	00852995250 11	6.1 2 3.63 4.51 4.1 2 3.81 2.70 4.80 3.48
	156 17 189 201 223 234	33159 33159 3318234451	22111 2211 2179 2820 220	11048 284 1170 1531	1	2	291 331 491 337 334 451	134 141 307 207 273 311	7 2 7 8 10 10	331591623534451	33159 33359 49352 3334451	7 4 3 8 6 4 3 5 5 3	331480 33522 450 352440	10 9 14 26 14 17 30 16 21	16.64 16.64 131.69 19.7.35 19.7.35 18.9.91 22.7.76	21 18 20 18 21 14 15 11 25 18	5.50 4.69 3.64 4.33 3.55 5.55
	25 26 27 28 29	39 57 25 65 21	18 15 12 9	20 41 13 53 21	2	1 1	36 53 23 65 21	23 37 12 61 21	9 11 4 55 21	38 56 25 62 21	38 56 25 62 21	5 4 10 20 3	37 52 85 62 20	19 37 12 53 21	15.63 17.75 14.66 14.30 13.28	11 12 12 6	3.80 4.15 4.20 7.40
19	123 4567 8910	88 54 48 55 330 137	418558 22846128 4628	465226478668 2226478618	101	1	8 27 54 48 58 33 80 137 56	8012 2012 1026 598 17	6 12 13 1 21 21 2	87374 87374 545 83798 1286	873628 273628 3766 1266	3 7 8 1 3 9 20 15 2	8 25 24 3 1 32 79 26	46626353 26353 36619	19.53 15.46 43.344 38.35 16.85 10.75 29.26	29 119 20 23 23 23 42 28	2.8 5.7 7.5 6.8 3.0 4.7 7.9
	112 13 14 15 167 118 19	601 419 312 420 114 50 49 38	454 241 18 23 17 4 7 142	1578 1287 1193 1193 1495 1435	2		6148 448 449 1455 48	14 11 3 4 6 26 7 51 27	2 5 4 4 7 1	61 419 342 540 1469 346	699 434 430 154 5436	2 4 1 2 9 4 17 6 3	27 14 56 27	118557199445 11315	48337 3886 39694 1633 11479 3886 36534	79 1154 1163 230 115	7.54.9.25 7.65.55 25.6 25.6
	21 22 23 24 25 26 27 28 29 30	137 240 328 326 55 345 140	5 20 11 16 12 30 25 27 15	132 220 221 122 28 127 124	1	1 1 1	137 270 338 338 358 373 1439	3 34 17 3 12 10 3 109 90	2 1 52 76	137 403 27 437 34 557 144 139	13 27 40 33 27 34 58 37 141 138	4 9 1 1 5 2 3 9 27	1 40 15 1	12162 2162 1236 1177 122	66.52 15.81 24.66 34.66 36.92 30.81 15.7	55 132 173 233 202 12	4 2.8 4 2.9 4 4.6 7 5.2 5 5.0 5 5.0
	31	37	10	27			37	16	-3	37	37	1	7	27	3 5.0 0	6	6.2
20	12345678990	860 551 553 5635 30 481 339	407 155 251 116 119 114	423527244904	4 1 3 1 1	1 1	85010940 5555834489	25 122 326 153 139	6 1 1 8 4 3	8200 47230 481 338	810 499 471 622 347 318	52234 1355	1 3	423333312594	29.34 63.83 63.65 53.65 33.65 38.92 37.50 35.47 32.91	29 16 95 7 7 7 6	5.5 7.4 7.6 7.2 7.5 6.4 5.8
	112 13 14 15 16 17 18 19 20	60 343 421 225 321 1017 42	34 17 17 6 11 12 8 17 12 20	2666310310311344551	1 2	1	594 3391 3391 225 321 1017 38	23 10 13 5 22 21 72 19	2 5 1 1 19	603337 337 2252 3017 41	9337152977 23977 27977	107 223 62 172 4	23 63	267 1163 1103 1134 835 14	393750 393750 395750 2756666 275690 35578	239 11 82 67 10	5.9 4.7 5.1 • 5.8 5.8 5.3 5.1
	2123 2234 225 226	42 22 20 30 30 24	14 8 7 13 14 10	28 13 12 17 15	1 1 1		42 22 20 30 30 24	9 8 10 11 12	10	421 219 309 24	42 21 19 30 29 24	3 2 1 1	1	28 13 10 17 16 14	4057 3238 3460 2758 4937 3271	956867	6.8 5.4 5.9 7.8 6.5 5.5

Table 3.—CHARACTERISTICS OF HOUSING FOR CENSUS TRACTS, BY BLOCKS: 1950—Con.

	T	<u> </u>	ll dwelling	units by o			All d	welling u	nits		upied dwe			Contra	et monthly	Value ² of o	ne-dwelling-
0			ar	d tenure	Vacant			ing facil	ities		Persons	per			rent ¹	unit si	tructures
Census tract	Block	Total	Öwner occupied	Renter occupied	non- seasonal not dilap., for rent or sale	and non-	Number reporting	No private bath or dilap.	No running water or dilap.	Total	Number reporting	1.51 or more	Occupied by non- white	Number reporting	Average monthly rent (dollars)	Number reporting	Average value (dollars)
20	288901834	44 82 20 78 41 77 68	8 40 10 13 10 23	36 41 10 63 31 54	2	1	42 82 20 75 41 77	288 488 479 555	15 6 18 28 21 41	4 4 81 20 76 41 77 68	40 81 20 75 41 75 68	59 139 224	1.4 3.1 3.9 1.7 3.9 4.5	3 6 8 9 2 0 4 5 5 5 5 5	24.00 37.44 46.11 28.93 19.25 16.85	3 18 8 5 14 6	7.833 6.878 6.980 4.060 5.057 3.116
	35	45 20	1 4	43 16		1	45 20	4 2 1 5	42	4 4 20	4 4 20	1.6 4	4 0 5	42 14	9.64 23.35	4	4.250
	37 38 39 40	26 29 35 31	13 12 12 10	12 17 21 21	2	1	26 29 35 31	10 10 13 11	4 2	25 29 33 31	25 28 33 30	4 7 1		11 16 22 20	3400 3656 37.63 2525	5 6 4 7	6,800 6,416 5,875 6,800
21	123456789 10	97 27 39 24 38 26 27 25	17730 10482593	8 2 0 2 1 2 9 2 0 2 9 2 3 2 0 1 7 2 1	1 1	1 1 1	9748 2748 384 283 283 24	55188823782 1223782	1 10 18 12 23 14	97 49 47 55 6 4 2 3 2 3 2 2 2 2 2 2 2 2 2 2 2 2 2 2 2 2	97 44 9 4 4 7 5 5 5 6 2 2 2 2 2 2 2 2 2 2 2 2 2 2 2 2	1 7 5 1 1 6 4 4 4 4 4	13 13 14	70190719614	36.00 31.30 21.48 18.40 26.03 30.76 357.48 39.21	1234142252	6.500 4.325 6.375 7.416
	1234589012	24011109904559 62354	44 93 1 5 2 7 7	186 21899 552 272 42	1	1 3 1	2001110902557	172 190 190 190 190 190 190 190 190 190 190	11736099970R	20 30 21 35 57 44 49	220 300 231 359 57 24 34 49	1396335 1154795	196698 1298 1298 1298 1298 1298 1298 1298 12	15015999270 120542270	297000 297000 2173000 2175008 1271008 127104 1555	3 4 1 1 6 4	5.666 3.500 4.816 4.625
	2456789067	3 1 8 0 0 2 1 6 3 3 6 4 1 2 3 6	1151 1155 1216	22 17 15 23 23 20 14 21 49	2	1 1	3300164636 23364636	27 10 11 36 19 14 21 35	7555281815 2 1 25	38801154625 233225	3870954624	63440113308 1113308	68 5086 705	9294630418 11232124	18.3.2 17.3.2 15.4.4.5 10.5.7.1.5 10.5.1.5 11.5.9.9	10 2 5 3 2 1 1	5.750 5.600 4.000
	3890 411 423 444 456 47	44251300 835862	6837497351	33124 1227 2501		1 1 1	44250015862 83557	41 36 20 80 30 55 68	94 HH95H68 78556	451 4151 230 8348 5552	441510038 83555 7	1113 43 20 114 114 17	30 28 7 37 27 55 41 57	8214613490 3312172547	2909056517 2909755517 2158937 2158237 11227 11227	23 33 44 35 5 3	1.833 7.000 6.120 6.540 2.733 5.000
	50	1														_	
22	1 4 6	72 18 10	1 1	68 16 9		1	72 17 10	69 17 10	53 17 9	72 17 10	72 17 10	2 3 3 2	62 17 9	68 16 8	1 4.0 1 1 0.5 6 8.7 5	2	
	7 8 9 10 11 12 13	108 39 68 8 11	8 2 3 3 2	100 35 63 5 11	s	8	106 38 66 8 11	105 38 54 7 11	104 38 26 7 11	108 37 66 8 11	107 37 65 8 11	35 14 14 28 24	9 4 2 0 2 6 7 1 0	97 34 62 5 10	1 4.0 2 2 0.4 7 1 1.8 7 2 0.0 0 1 4.0 0 3 2.0 0	3 1 2	4166
	11567890122 11222223	48 16 33 31 55 41 29 318	22 2 1 2 5 1	40 10 33 31 53 38 23 9	3	3 4 1 1	48 16 331 5 40 29 317	4463144 9683	316312 31332 33383	422 331 5 4 408 9 317	422 331 54 38 28 97	14 27 44 19 13 5 3	21 10 32 30 41 26 86 5	420 331 331 35 38 21 831 315	16190 111.40 111.47 156.45 156.61 1612 30.84	2 1	
	245689901 28888901	28 43 22 54 135 26	3 5 2 2 10	24 38 21 52 52 120 25	5 4 1	1 1	28 42 32 52 61 135	27 35 22 42 51 105	27 15 22 38 11 38 16	273 4314 5560 1325	273 431 5550 125	9 12 6 27 11 39	16 20	247 277 2593 1293	1433 2118 1223 2403 3118 2574 2307	1 4	7,250

Table 3.—CHARACTERISTICS OF HOUSING FOR CENSUS TRACTS, BY BLOCKS: 1950—Con.

		Al	l dwelling an	units by oc d tenure	cupancy		by co	velling u ndition s ing facil	ınd	Occ	upied dwe	lling un	its	Contra	ct monthly rent ¹	Value ³ of or unit st	ne-dwelling- ructures
Census tract	Block	Total	Owner occupied	Renter occupied	Vacant non- seasonal not dilap., for rent or sale	Other vacant and non-resident	Number reporting	No private bath or dilap.	No running water or dilap.	Total	Persons roor Number reporting		Occupied by non- white	Number reporting	Average monthly rent (dollars)	Number reporting	Average value (dollars)
32	32 33 34 35 36	165 165 166	1 4 1 1	15 61 10 55 5	1	4	15 60 10 55	14 55 10 53 4	14 43 51 4	165 105 56	16 64 10 54 6	8 29 4 30 3	1 4 7 2	1590 1515 155	1 2.7 3 2 9 9 4 1 9 2 0 3 0 6 6 3 9 0 0	1	
23	1 2 3	24 36 35 17	5 10 11	1.9 2.4 2.3 1.7	1 1	1	24 36 35 17	18 2 3	1 16 1	2 4 3 4 3 4 1 7	24 34 34 17	1. 5 3	1 5	18 23 24 16	4250 3126 3358 3962	3 7 8	933 671 806
	5 6 7 8 9	29 29 76 62 50	2 6 1 13 11 16	2 2 3 2 7 6 2 4 9 3 4	2	1 1	28 29 74 62 50	26 25 69 56 48	13 17 41 35 44	29 28 75 60 50	29 28 73 60 50	8 5 27 16 16	28 64 57	2 22 27 60 48 34	11.54 12.88 13.55 12.20 8.67	1 3 1 7 4 16	3.13 3.52 4.50 7.74
	112355678901	322 337 918 3410 93	47 113528 113528 222	29 25 30 78 129 366 70	4	2	33 42 19 30 17 39 39 39 39 39 39 39 39 39	25 26 26 80 16 39 38 82 93	18 17 23 69 39 12 37 93	32 20 33 93 18 37 48 92	33 41 20 33 917 341 486 92	8 7 2 7 30 4 12 14 22 27	80 15 37	2937 301 8169 3679	17.00 20.73 54.00 12.53 12.76 11.72 13.47 12.82 23.84	4 14 9 3 10 2 12 12 10	3.0 0 7.39 6.83 5.33 2.83 4.04 4.49
	22344256 2266 227 229 230 31	1 1 6 6 9 9 9 5 3 9 6 5 5 9 9 5 5 5 9	8 107 114 113 119 5	560 139 664 752 533 52	1	1 1 3 1 2	9 5 168 384 75 860 558	3 3 4 4 3 3 0 5 5 6 6 7 5 6 4 9 5 7 6 9 3 4 5 7	287 277 272 475 1165 57	9 66894885287885527	9 6 15 8 9 1 8 7 8 6 5 1 6 5 5 6	1 4 9 1 2 3 5 1 1 2 3 5 1 2 5 6 6 6 6 6 6 6 6 6 6 6 6 6 6 6 6 6 6	4 16 25 24 50 30 61 36	160 287 59 492 30	1125 1231 1273 1732 2023 1974 1397 1802 3362 3476	8 6 9 3 8 8 8 8 3	5.46 3.75 4.93 4.33 4.88 5.16
	333 334 336 337 338 340 41	70 58 120 98 717 973 158 474	21573729316	48 42 93 85 61 83 741 64 54	2 1 4 2 2	1 1 3 4 2 2	69 58 119 95 71 943 152 74	49 46 66 64 71 88 83 142 78	42 37 13 70 50 19 28 56	69 577 120 98 68 958 154 80 70	69 577 120 98 68 95 853 150 69	138 435 285 334 724 17	5 6 1 4 1 4 1 3 3 7 2 9 3 9	48 39 90 83 60 85 143 62 53	3204 2779 3621 2921 2953 1520 3120 2571	10 13 13 13 35 7	6,50 7,03 6,61 1,96 4,16 6,20 4,31 4,74
	4 2 4 3 4 4	56 137 16	3	52 136 15		1 1	56 135 16	51 1	30 1 10	55 136 16	55 136 16	2 5	3	51 136 15	2 4.60 2 9.58 3 3.26	2	
24	123455678910	21387503908 21313451228	13 17 16 20 23 34 11 12	111 77 217 19 18 19 8		1 1	25 138 177 359 519 20	1	2 2	2 4 1 3 3 8 1 6 3 5 4 0 5 1 9 1 9 1 8	23 13 38 16 34 36 52 19	111	26	7 19 16	4 5.9 0 3 3.2 1 3 2.1 5 3 3.7 1 4 0.5 20 4 5.2 0 4 5.4 2 6 0.4 2	3 15 8 7 14 27	8.3 8.3 2.5 8.9 1 9.0 7.0 8.3 9.0
	11 12 13 14	29 47 54	23 27 36	2 0 1 8			2 9 4 7 5 4	1 4 5		29 47 54	29 45 51	1 2		5 18 13	Į.	21	10.0 11.5 11.0
	15 16 17 18 19 20	50 17 41 3 35 29	37 12 15 1 16	13 5 26 2 19 27	-	1	50 17 40 3 35 29	19	10	50 17 41 3 35 28	50 15 38 35 28	1 3	3 4	1 18	4 5.4 5 4 9.2 0 2 7.0 4 2 1.4 4 1 1.5 9	10 13 1 5	134 8.9 9.5 3.5
	223 223 225 225 227 227 229 230	296440 71662 1395 1395 38	2 9 5 15 16 20 6	27 669 45 623 113 982 29	1 2 1	1	28	28 58 36 32 92 56	28 32 38 1 12 52	29 75 14 60 12 78 1338 988 38	28 68 14 58	1	2 9 7 4 1 3 5 9 4 5 5 1 0 2 6 9 8	250 6 9 4 4 73 119 50	1204 1396 1766 1438 2785 2663	1 4 4 13 3 8 11	7 2 4 8 5 2 4 6 4 6
**	31 32 33 34	33 120 103 98	7 28 12	25 119 68 78	1 5	1 2	33	26	15 19	32 119 96	32 118 96	1	7 32	23 116 51	1 23 4 2 6.8 6 2 9.2 9	20	6,3

Table 3.—CHARACTERISTICS OF HOUSING FOR CENSUS TRACTS, BY BLOCKS: 1950—Con.

		A	ll dwelling ar	units by o	ccupancy		All d by co	welling u indition of ong facil	nits and ities	Ос	cupied dwe	lling un	íts		et monthly rent ¹		one-dwelling- tructures
Census tract	Block	Total	Owner occupied	Renter occupied	Vacant non- seasonal not dilap,, for rent or sale	Other vacant and non- resident	Number reporting	No private bath or dilap.	No running water or dilap.	Total	Persons room Number reporting		Occupied by non- white	Number reporting	Average monthly rent (dollars)	Number reporting	Average value (dollare)
24	356789041	55 128 171 120 140 22	9 1 22 16	41 126 171 118 41 120 16	5 1 2	1 1 2	52 122 167 120 63 136 21	39 4 2 28 63 17	3 8 8 8 8 8 8 8 8 8 8 8 8 8 8 8 8 8 8 8	50 127 1718 1163 1322	50 123 171 116 63 126 22	8 7 9 8 1 5 3 9	127 167 1167 622 13	43 125 170 118 401 1216	42.04 24.84 24.96 25.27 1727 2914 17.87	10 10 5	7,375 4,380 6,540 5,300
25	1223455678991	\$519 7163 7263 4280 135	1960 1201 1307 1307 142	62 199 398 220 126 13	1 1	8	25181636804 2537254204	66610342 124234	1	2499 7262 72547805 4213	2589961 439926517 42805 1035	6 5	4	60 117 38 83 20 163	281523 47523 482197 47020 47020 47090 47090 47090 47090 4906	146 13 13 142 26 12 13	7.857 8.000 9.745 10.453 9.454 12.437 10.363
	112 113 115 115 119 201	24257 4257 4290 1442	190 121 120 137 137 137	52 24 115 12 7 6 31		1 1	24257590330 2423422142	7 16 4 10 4 3	1 2 3	24256 4256 42542 23441 441	2425 425 425 427 223 442 421	1 1 2 2	3 4 1	42 14 14 17 76 31 4	46028 5129948 55229948 552658 65437 5627	1517 1726967 14	10300 13636 16571 12477 13333 12666 13714 12285
	223 245 256 289 2333 3334	1955 1347 147 427 427 466	1793 1891 1891 16	23 432 1553 1553 350	2	1 1 2 2	17450 114626666 14234	28 11 15 4	1 2 1	9253461566 144566	1251451544 1451544 18344	1 2 2	2 1 1 5 4	25215532658 112658	48.35 37.66 47.00 47.84 38.00 75.00 53.71 51.39	149 1162 2257 6	11178 9.578 10000 8.772 13.568 12.224 11.205
	35 36 37 38 39 40 42 43 44 45	37770909532 23232 332	13 18 12 12 10 11 14 13 5	24387 1677 11087	1 1 1 1 3 1	2	77708095239 232389	18 7 2 3 14 8 6 3	1 1 1 1 1 1 4 1 1	74698785532	35369 1277 2278 2350 2379	2 4	1 1 4 1 1 1	24 447 869 117 110 1183	4 4 3 7 5 0 4 3 3 4 5 7 1 2 4 6 6 9 3 4 6 6 9 7 4 7 7 9 0 3 8 4 4 4 4 8 8 7	3538661882	8.333 13.000 9.000 7.625 20.833 12.250 11.687 9.687
	448901234455555555555555555555555555555555555	64 24 118 136 42 13 68 77 27	52 102 152 102 102 102 102 103 103 103 103 103 103 103 103 103 103	9229524946 511512 51	33 33	4	6443 622 1133 1366 37	5 7 20 2 6 13 5	3 4 2 1	64 22 22 111 42 13 68 37 27	63328 1034 136 138 377	1 1 3 5 2 7 1	21 2 15	562 123 170 4 57 15	4491 505752 46647.73 645.75 554.75 5554.75 5555 577.66	59 7 21 65 7 30 17	1 2 8 0 0 6 9 1 1 1 2 2 8 5 1 3 7 8 5 1 9 0 6 6 1 0 5 7 1 8 6 6 0 1 2 3 2 3
	567 558 559 661 664 65	50 125 136 20 40 42	28 33 34 4 12 15 20	227 10 1 64 2281 2281	3	1	50 118 131 19 39 46 41	5 47 46 10 3 19 20 13	1 4 1 9 2	50 120 136 20 43 43 41	19 116 132 19 4 39 43 41	1 1 1 1 1 8 5 5	10 4 12 13 19	21 82 100 16 27 31 22	50.00 42.63 49.78 12.81 11.75 2014 45.61 4618	21 8 13 1 6 9	11,95 2 10,06 2 10,29 2 7,916 8,66 6 14,72 7
26	1234567890	266108 2108 148 182 174	184 184 184 139 1139 15	148233116989	2	1 2 1	266610882744882724	73 42322	53 11311	26621 37467 2274	26551767274 1274 1274	2 2 2 2 2 1	1 6 2 1 4 3 3 3 1	12 4 11 3 14 7 5 6 7	00003080344 49804980344 50455533844	7 11 9 6 13 31 9 10 4 7	21.8666 11.8666 11.8666 11.8672 11.37800 11.3780 11.3780 11.3780 11.378
	11 12 13 14 15 16 17	29 26 20 31 34 49 71	17 18 14 23 30 18 39	11 8 6 8 4 31 31	1		29 26 20 33 47 7	3 1 5 11	1 5 6	28 26 20 31 34 49 70	86 20 334 49 6	2	2 2 6	1 0 7 6 5 3 3 1 2 5	54957 56950 56950 63332 5252 5252	13 17 18 26 13 25	14461 14090 14714 10566 11153 10307 12160

¹For renter - occupied dwelling units and vacant nonseasonal not dilapidated units, for rent.

*For owner - occupied dwelling units and vacant nonseasonal not dilapidated units, for sale only.

Table 3.-CHARACTERISTICS OF HOUSING FOR CENSUS TRACTS, BY BLOCKS: 1950-Con.

		A	ll dwelling ar	units by o	ccupancy		All de by co plumb	velling u ndition a ing facil	nits ınd ities	Oce	cupied dwe	lling un	its		ct monthly rent ¹	Value of o	ne-dwelling tructures
Census tract	Block	Total	Owner occupied	Renter occupied	Vacant non- seasonal not dilap., for rent or sale	Other vacant and non- resident	Number reporting	No private bath or dilap.	No running water or dilap.	Total	Persons room Number reporting		Occupied by non- white	Number reporting	Average monthly rent (dollars)	Number reporting	Average value (dollara)
26	190 123 223 234 226 227	2643456 182567655 17	126 26 100 1006 283 12	14 18 127 94 118 32 5	1	1	244 432 1252 1935 565 16	29 14 13 33 1 7	26 61 4 2	26443 1835 1944 3765 17	2644 1825 1835 191 3765 17	4 3 1 3 1 1	37 13 16 1 61	1152 1156168 1182 25	4 5.0 0 4 5.0 0 5 7.4 0 5 5 3 6.2 6 5 5 8 2 3 1 9 5 5 7 2 3 8 0 5 5 3 8 0	7 12 22 14 622 24 20 8	1542 1659 15265 12467 13470 13470 1981
	28 29 30 31 32 33	46 92 36 51 75 51	18 44 20 24 19 32	28 46 16 25 53 27	2 3 2		4.6 91 3.6 51 70 4.9	18 20 4 2	6 1 2 1	46 90 36 49 72 49	469 369 499 49	3 2 1	9 15 3 2 1	2 4 4 6 1 5 2 2 5 4 2 7	4 8.2 5 4 0.0 8 6 4.8 6 6 4.8 6 6 3.4 2 6 8.5 1	7 30 15 15 8	1435 1193 1693 1393 1420 1287
27	34 56 78 90 111 12	2287 287 250 440 49 194 9	4 9 10 14 36 30 15 10 21 5	18 15 17 11 10 9 13		4	21 28 27 24 39 40 24 19 39	8 17 15 8 7 4 8 2	1652 222	22475 2275 400 413 9	2237 237 250 240 394 1339	4 22 11 11		18 15 17 11 4 7 8 9 13	31.1.10 34.8.76 34.7.75 34.7.75 45.1.6.69 3.8.7.5 3.8.7.5	24 44 109 297 110 113 13	6,97 8,97 18,70 11,02 7,10 5,15 5,03
	15567 11890 1221 223	32684 33684 1130757	25 15 19 19 19 15 15 15	160 155 137 112 120	1 2 4	1	31 336 28 34 110 27 25 27	1 16 8 12 17 7 7	3 6 3 1 8	31 3358 338 308 307 225 25	31588279 338237997 28755	34 22 22 22 24		16 21 15 12 10 10 10 11 11	3668 34433 3107 5465 58233 3816 37.90	2 1 0 7 8 1 4 6 4 1 9 1 1	547 547 577 582 1 542 1 545 655 655
	4567890123 222233333	315655 2181 2277 227	18 13 15 15 37 16 16 17	13521623518 113518	1 1 1	1	31565 21271 251177	35 15 15 8 10 25 8	5 1112	315 24 117 270 217 275	315 241 270 227 24	551518 181	13	13 2 11 5 10 13 11	3169 2927 48.00 37.10 60.00 25.33 39.45 41.90	16 3 6 4 10 29 16 13 12	5.9.9 8.0.7 8.0.3 5.3.5 12.5.5 20.6.9 7.0.0
	3567890122 4444	23 19 18 18 17 12	13 11 12 23 10 21 11	9 7 4 5 4 2 6	1 1 1 1	2	22 19 16 28 15 48 17	6 7 1 6 2	1· 3	22 18 16 28 14 45	2868 1168 1457 147	1 1	1	9825556 2	4122 4562 8920 83.00 44.92 37.00	10 6 12 20 5 17 10	8.1 6.4 8.0 1 8.0 8.2 7.0 7.0
	4 4 4 5 4 6 4 7	20 16 22 14	15 14 12 12 7	4 5 4 10 6	1	1	20 20 16 22 13	4 4 4		19 16 22 13	19 19 10 22 12	1 2 1		4 6 4 10 6	51.25 481.6 45.00 42.30 40.83	13 10 7 7 5	8.1 . 8.8 7.9 7.0 8.4
28	1 2 3 4 5 6 7 8 9 10	36 15 20 15 32 127 125 16 37	2 1 7 14 18 11 48 125 14	1 8 6 6 9 0 B 3 0 3 1 1 2 3 1	1 1	3	31505720263 132213 12213	5434299377 1 9177	5 9 2 7	355 157 1257 1265 127 127 127	335 1205 1371 1224 1221 136	1 3 1 42 1 5	1 1 2 1 2 1 3 3 3 6	8 8 5 6 17 11 7 9 1 7 20	5125 4475 3620 55041 4300 1565 21885 1350	15 11 4 6 4 38 10 4	93.9 1 7.9 7 7.1 9 5.3 9 5.3 4 5.4
	11 12 13 14 16 17 18 19 21	11 20 75 75 75 75 75 75 75 77	13 23 34 13 28 139 21	1 7 5192015 4192015	17	1 12 11	109 7338 7395 5717	1 13 7 58 27 56 51 22	3 2 0 5 3 4 2 7 7	100 752 752 752 752 752	10 20 75 31 647 69 26	1 4 10 6 23 13	10 20 7 74 32 70 57	10 7 5 40 17 48 40 30	1850 1857 1220 1772 1941 1677 1380 3830	10 28 11 25 13	5,4 2,9 3,4 3,6 4,2 7,2
	22	19 77	12 48	26	3		19 77	5 11	1	19 74	26 19 73	1 2		6 26	35.75 41.66 46.61	17 10 40	6.0 5.9 7.2

For renter -- occupied dwelling units and vacant nonseasonal not dilapidated units, for rent.
For owner -- occupied dwelling units and vacant nonseasonal not dilapidated units, for sale only.

Table 3.—CHARACTERISTICS OF HOUSING FOR CENSUS TRACTS, BY BLOCKS: 1950—Con.

		A	ll dwelling ar	units by od	cupancy		by co	welling u ndition a	and	Occ	cupied dwe	lling uni	its		ct monthly rent ¹	Value of o	ne-dwelling - tructures
Census tract	Block				Vacant non-	Other	pium	No	No		Persons				Average		4
tract		Total	Owner occupied	Renter occupied	seasonal not dilap., for rent or sale	vacant and non- resident	Number reporting	private bath or dilap.	running water or dilap.	Total	Number reporting	1.51 or more	Occupied by non- white	Number reporting	monthly rent (dollars)	Number reporting	Average value (dollars)
26	245678901 2282333	35 315 35 35 36 37	231 220 2314 1173 6	12 9 5 25 10 9 2	1 3 3	2 1 1	34 31 25 25 26 27	25551 4177 1755	212531335 1335	3505844657	3 2 8 5 5 4 2 6 5 5 7	1 15 35 1 129	1 484 226 47	1095 2710 1021	47.20 45.88 42.40 17.74 16.40 16.10	20 15 16 114 15 3	14.775 5.793 6288 3.568 2.636 3.714
v.	33 45 67 89 0 4 1 2 3 4 4 2 3	131 300 299 165 737 234 6	47 2136 2147 220 1195	92 9734292351	9	1	119 3209 1629 1729 11316	109 75530933356	132153112	12 00966667346	12 32215342346	9 31 15 85 11	129 666 36	11 973 479 1341	1 4.00 2 0.09 4 3.33 4 5.85 3 5.50 2 8.7 4 2 0.3 3 4 6.66 4 0.00	1 1 1 2 1 5 7 2 9 8 5 1 5	287. 444 6.14137 5.373438 3.6211 5.8210
	4 5 4 6 4 7 4 8	18 27 16	2 12 20 4	2 3 3 11	3	3 1	17 24 15	3 1.4 6	2 5	15 23 15	15 22 15	2 7 4 4	15 23 15	2 3 3 11	14.00 20.00 40.63	1 9 16 3	3.322 4.537 4.666
89	12 3 4 5 6 7 8 9	93552126044 733333333333333333333333333333333333	2 427 119 444 229 226 230	11 66 14 53 74 11 2	1 4 2 1 1 1	3	257 253 24 71 302 336 336 344	1 3 4 1	1	2 2 2 2 2 2 2 2 2 3 3 3 3 3 3 3 3 3 3 3	2 2 3 5 3 9 2 6 0 3 3 3 3 3 3 3 3 3 3 3 3 3 3 3 3 3 3	2 2	1	9 6 13 7 3 6 3 1 2	77.77 77.50 77.50 81.50 81.57 60.00 48.33 61.66	2 17 9 410 8 8 5 5 5 9 9	9.95 8 10.217 3 11.4117 9.27 5 3 8.44 0 13.67 2 112.81 3
	123 115 1167 1189 120	2291 3399 1441 3307	268 285 275 213 297 327 43	1133215214	1 1	1	279 319 29 144 310 46			279 318 329 143 287	26 29 31 38 28 14 43 31 28 46	1		1123216214	8 3.3 3 9 3.8 3 8 4.2 5	2888645757 2222213223	1328845 1324845 13248415 1227114 114498 114498
	2134 225 225 227 229 230	5444 5761 15622 49	513437055644	19 19 7 8	1 1 1 164	1 1	5344 406 572 1462 4	1	1	53450515564 57212 4	533305 4305 7215 2644	1	2	20 20 77 1	77.05 75.30 89.28 92.85	41183605463 41146818 4	18.691 10.1336 11.233 12.0712 12.725 13.4337 11.583 17.616
	33345 335 3367 339 442	177236513936438	4553552 25552 112 2653	2 4 1	13	1 1 1	1753 265 153 263 263			573552 2112 267	4653 845 117 833 634			2	101.66	403458 523458 211 253	14325 16572 15630 28270 32633 30583 36000 17304 16640 17360
	4 3 4 4 4 5 4 6 4 7 4 8	22 25 14 33 79 4	21 23 13 23 64 8	1 10	121631	3 2 1	22 24 14 33 76 4			21 23 13 24 74 8	21 22 13 24 71 2	1	-	1 9	11777	20 22 123 6 18	13.115 20.727 27.423 16.782 16.519
	49 50 51 52	15 12 20	15 12 20				15 12 20			15 12 20	11 12 20					13 12 19	38192 30458 39042
	557 557 560 61	26 13 11 17 10	21 12 13 15 10	5 12 2			26 13 11 16 10	1.	1	26 13 11 17 10	23 12 11 17 10			2 2 1		16 4 9 7 13 10	26.718 30.250 33.333 25.428 33.000 30.300
3 0	1 2	322	13	233	63	13	315	36	30	246	245	32	241	294	3 5 1 0	10	4,540

¹For renter - occupied dwelling units and vacant nonseasonal not dilapidated units, for rent.

¹For owner - occupied dwelling units and vacant nonseasonal not dilapidated units, for sale only.

Table 3.- CHARACTERISTICS OF HOUSING FOR CENSUS TRACTS, BY BLOCKS: 1950-Con.

		A	ll dwelling aı	units by o	ecupancy		by co	welling u ndition s ing facil	and	Oc	cupied dwe	elling un	its		et monthly rent ¹	Value ² of c	one-dwelling- tructures
Census tract	Block	Total	Owner occupied	Renter occupied	Vacant non- seasonal not dilap., for rent or sale	and non-	Number reporting	No private bath or dilap.	No running water or dilap.	Total	Persons roor Number reporting	n 1.51	Occupied by non- white	Number reporting	Average monthly rent (dollars)	Number reporting	Average value (dollars)
30	345678901112	80 29 190 13 14 105 43	48 48 21 8 14 11 95 37	28 28 1 182 1 2	6	1 1	7928 1885 1053 1053	4 14 4	3 12 2	76 22 190 153 139 57	766 768 189 153 129 57	3 7 1	57 12 11 1	23 23 181 181 2	29.65 54.42	381 81 143 89 56	25009 85337 55720 7800 8522 167469
	134 145 157 1189 1190 120 22 23	5223364623 5413 233 2	417 3143 1143 2044 2044 27	2158 2058 20589	7	3 1	6103364623 85413 253 2	1 4 9	1	622242364236423642336238	6202364523 8	3	2	1 2 2 8 1 9 4 8 9	9 0.3 5 8 8.1 5 4 9.2 5 3 9 3 7 9 0.5 5	20 36 11 136 19 21	20,400 16,211 15,09 14,269 13,913 6,025 7,814 15,143
	24	67	12	47	4	4	66			59	59			50	98.46	25 11	14.420
31	12567890112 1112	62192986266 1825366	51215722 41316722 1241724	1043648334 13648334	2 8 1	1 3 2 1	8091985266 181255 16	3 4 2 3	1	8164954056 62171255 1	67 21 16 74 125 53 53 16	1 2 2 1	2 10 1	1048644523	682821 7194 455575 51760 7100	48 11 32 81 37 42 6	9.937 8.436 12.187 8.187 14.857 23.5545 39.750
k :	13 14 15 16	102 62 12 10	11 20 8 5	88 42 3	2	1	99 59 12	1 1 2	1	99 62 11	97 61 11	г	1 2 2	88 37 1	62.00	7 10 4	19.438 18.100 24.375
	17 18 19 20 21 22	8 27 43 51 24 10	5 15 24 23 16 5	1 7 18 28 6 4	2	15231	8 26 41 51 24	3 1 13 2	1	5 6 2 4 2 5 2 9	5 62 42 52 52 9	1	1 1 1 3	7 18 26 5	8 9 1 4 6 0 9 4 5 0 9 2 8 8 2 0	3 5 15 8 10	36.666 17.200 11.266 8.225 20.000
	2347 289 290 315 3367	22 21 117 110 311 119	21475702904	1 7 2 2 1 1 15		2	221 19 177 10 31 31 19	1	1	221771771330119	22177177133099	1	1 1 2	1 7 2 2	7 0.1 4	21275701791	1780 9 7,33 1 11,36 3 11,4 3 11,4 3 10,31 0 8,85 1 23,87 6
	38 39 41 42 43 44 45 46 47	3677 427 185 291 32 732	13 27 21 13 7 11 46 18	28 38 31 11 11 14 14 15 18	2	1	3657 467 2174 26932 732	2 18 2 3 10 6 11	1	355 477 185 8973 8973	352 66 68 5 8 9 3 2 8 7 3 2	1 1 6 2 2 2	1 3 2	2853143025 21121025	48.77 44.816 56.84 51.54 45.46 45.47 7110 788.00	85 117 4392 3442	12.37 5 9,00 0 9,31 8 8,62 8 7,33 3 7,66 6 8,28 8 18,1 7 8
	45555555555555555555555555555555555555	169 28 30 33 55 56 87	73375514189	95 40 15 25 25 34 16	1 2	1	169660 2660 33658 3558 37	6 1 7 14 9 14	3	1682773053558535	1 8 6 5 9 3 5 6 4 8 5 5 5 5 5 5 5 5 5 5 5 5 5 5 5 5 5 5	1 22 5 1	1	83 1 18 15 0 25 4 18	7937 4833 9216 3773 3910 4048 4523	3 22 1167 118 12	13.666 7.850 6.909 5.816 7.357 7.436 12.436
	59 61 62	5 4 5 4 3	15 52 1	35	4		5 4 5 4 3	20	1	5 0 5 4 3	5 0 5 4 3	а		3 7 2 2	4118	12 51 1	6.706
38	1234567	1115 867 91 132	45 32 24 8 41	64 109 60 37 82 89	3 1 1	1 1 1 1	106 148 82 35 88	8 22 25 13 28	2 9 3 7 3	110 141 84 37 90	109 139 84 36 90	4 8 2 7	1 26 19 7 19	63 106 58 34 81 86	6125 5333 3732 4867 5146	39 16 12 5	8,438 19,081 8,083 14,400

For renter - occupied dwelling units and vacant nonseasonal not dilapidated units for rent.

For owner - occupied dwelling units and vacant nonseasonal not dilapidated units for sale only.

MEMPHIS, TENN.

Table 3.—CHARACTERISTICS OF HOUSING FOR CENSUS TRACTS, BY BLOCKS: 1950—Con.

		Al	l dwelling				All dw	elling un dition a	its nd		upied dwel			Contrac	t monthly	Value ² of o	ne-dwelling - ructures
Census tract	Block	Total	Owner occupied	Renter occupied	Vacant non- seasonal not dilap., for rent or sale	Other vacant and non- resident	Number reporting	No private bath or dilap.	No running water or dilap.	Total	Persons room Number reporting		Occupied by non- white	Number reporting	Average monthly rent (dollars)	Number reporting	Average value (dollars)
32	8901123113311567	38953844803 1 5 8 7 7 3 3 9	22 10 42 10 17 11 18 19	159 159 455 558 171	212 12 2	1 1 2 2	389 124 1558 7737 339	2908737752 12	168 3131	792255 1555 773600	791 322 1525 7715 338	10 14 2 1 1 1 1	.21	14 18 79 45 15 15 60 65	5 4.8 5 1 4 4.7 8 3 4.7 8 4 7.0 0 4 9.6 4 4 8.8 3 4 5.7 5 4 8.5 5	1693357 4321	8.1623 8.1623 9.0280 153.000 153.000 153.000 154.00 144.00
	189012334567 222227	840 259 886 749 149 1160	6 17 12 15 20 15 19 75	78559 19459 5543320 85	6 2 2	2 2 2	837 817 815 866 874 819 1150	15 10 14 13 17 65 2	7	8427 8127 8127 8139 1150	83 207 57 83 73 48 23 19 14	1 2 4	1	735 195 400 5522 895	4956 6307 4955 5187 5444 41054 4444 4444 3460	293487 543	12.666 14.666 11.000 10.937 9.857 6.800 8.500 7.600
	2890 3333335557 357	2733374953366226672	130 127 169 1346 266	149 200 367 199 2641 14	1	11411333	7226285358 66285358	3958222864	2 18 3 1 5 2	279233663826670	27 292 361 627 22 666 17	1 1 1 1 1 1 1	1 1 1 7	141 19 36 44 16 24 12	3850 4480 5773 5097 5784 7225 5120 5347 5133	96429365522 2522	6.722 10.750 9.508 14.055 13.250 11.0224 1
	38 39 40 41 42	69 69 38 8	23 23 11 4 11	4 2 4 3 2 6 4 9	1 2 1	3 1	69 67 38 8 21	5 34 18 6	1 10 6	65 66 37 8 20	62 64 37 8 19	8		42 44 25 4 10	4 8.76 4 2.02 3 6.92 3 8.25 4 4.30	16 11 7 4 7	13,968 8,000 7,885 7,500 7,785
33	12334567890	9899343785 5644356545	11 1.9	304 27 300 100 34 307 133		1 1 4 1 9 17 9	6299333625 5644356545	143 100 105 197 111	3 8 1 14 10 3 4	562 466 453 554 402 38	522 65 64 522 49 55 53 23 8	3 3 3	2 2 4 1 4 4 3 8 9	28 10 31 25 6	3730 3934 43470 5135 4470 5720 5350 321	14 13 7 12 2	47426 474266 49365 144552 127571 1300 14571
	1123451156117890	39 52 85 47 41 37 38 485 485	236 421 223 223 227 21	7 24 40 25 16 14 11	3	9 2 1 3 6	380 555 461 37 485 9	9997 278 124 553	2		34		2 1 1 2 1 1 1 2 3 5 1	24356429 1119 8	9 4.0 0 4 9.3 7 3 9.8 8 4 1.8 4 3 9.6 4 5 3.5 8 6 4.4 4 5 5.3 7	22 20 16 12 14	14.600 11.3813 8.2400 8.2400 8.0318 10.0318 11.357 18.077
	21 22 23 26 26 27 28 30 31 31	58 42 29 43 13 19 53 31	31 24 24 23 11 14 28 8 16	17 5 19 2 5 21 20	1 2	1	42 28 43 13	8 1 7 2 3 17 6	5	29 42 13 19	41 29 42 13 19 49 27		1 8	15 5 20 2	4723	15 19 15 10 11 16 4	14400 9.1664 9.786 7.4600 10.5968 10.750 9.457 6.50
	3 3 3 4 3 5 3 6	4 C 3 E 6 3	3 14	1 4 2 4 2 4	2	1	4 0 3 7 6 3 2 4	6		3 6 3 8 6 1 2 7	37			13 18 22 13	582	24	10.833 23.200 13.004 8.571
3 4	1	175			5 1		172			159	150		6 2	ւ 95	47.8	26	
	2 4 5 6 7 8 9 9 9 9 9 9 9 9 9 9 9 9 9 9 9 9 9 9	108	5 3 3 3 3 3 3 3 3 3 3 3 3 3 3 3 3 3 3 3	171 71 88 16 101	3 3	. 3	101	20 11 38 38	2 2 2	101	101		2	71 89 2 15 6 98 73	57D 58A 58A 42D 43B 169	1 1 6 1 6 1 6 1 6 1 6 1 6 1 6 1 6 1 6 1	13.571 9.800 8.000 4.500
	10	5 2	7 22	3 1 6	5 1	, 1	. 54	13	1	2 4	3 38	3		3 3 1 3 3 3 3 3 3 3 3 3 3 3 3 3 3 3 3 3	4 5.3	3 7	14142

For renter - occupied dwelling units and vacant nonseasonal not dilapidated units for rent.
*For owner - occupied dwelling units and vacant nonseasonal not dilapidated units for sale only.

Table 3.—CHARACTERISTICS OF HOUSING FOR CENSUS TRACTS BY BLOCKS: 1950—Con.

		A	ll dwelling ar	units by o	ecupancy		by co	welling u ondition oing facil	and	Oc	cupied dwe	lling un	its	Contra	et monthly rent ¹	Value* of o unit s	ne-dwelling tructures
ensus iract	Block	Total	Owner occupied	Renter occupied	Vacant non- seasonal not dilap., for rent or sale	Other vacant and non- resident	Number reporting	No private bath or dilap.	No running water or dilap.	Total	Persons roor Number reporting		Occupied by non- white	Number reporting	Average monthly rent (dollars)	Number reporting	Average value (dollars)
3 4	14567890123 11223	381 503 103 197 118 44 592	151 131 117 7 112 37 18	220 33 92 120 22 14	2	1 2	371 482 102 197 144 591	11 18 15 2 2 4 7	27 6 1	371 463 103 197 118 448 522	37 16 103 17 16 144 55 21	3 1 4	ማዕፅ ተወደፋኮተ	204 134 120 107 203	49.450 49.400 45.644 57.8.145 57.103	7 1 9 2 3 7 14 26 16	10.28 17.83 13.33 22.00 14.28 10.65 18.12
	2 4 2 5 2 6 2 7	25 53 43 31	18 39 28 18	6 13 15 13	1 1		25 53 42 30	1 4 3 1		2 4 5 2 4 3 3 1	24 52 42 30	1	8	4 14 12 12	93.75 56.28 65.50 106.83	17 31 23 6	21.73 1146 1389 2300
35	1234567890 1	13 46 47 61 106 868 40 52	7031152230089	8649855958 888663188	1 3 1 1 1 1	1 3 2	14670078928 1670078928	3 1 1 5 2 6 3 7 2 1 2 6 1 6 1 6 1 1 6 1 6 1 6 1 6 1 6 1	1328 124 36	13 467 603 1037 659 557	1479675907 1479675907	2 5585216	4065578255 1111 115	2977421062	60.00 52.05 385.00 450.16 471.50 416.60 416.60	4 11 15 13 9 14 7 7	22440 1440 1598 1190 1557 1420
	112 123 145 166 178 190	43 74 892 130 581 340	24 29 30 40 8 18 37	19 44 54 50 11 20	1	1 2	44 74 91 13 5 3	1 36 38 39 35 7	1 10 4 32	43 73 84 90 14 29 57 34	4788485 125 33	5 7 4 2	12 15 8 6 4 10	8 41 51 45 2 6 12	5 2.7 5 4 2.9 7 4 5.4 1 4 9.1 3 8 1.8 3 5 4.8 3 7 3.1 5	10 16 13 24 5 11 24	14.5(13.2) 10.3(12.2) 25.3(15.3)
	21 22 23 24 25	32 19 53 85 42 45	21 19 14 22 17 19	11 38 63 24 26	1	1	32 192 582 44	22 15 16	2055	3 2 1 9 5 2 8 5 4 1 4 5	32 19 50 85 41 44	1 222 4	4 2 4 5 3	35 58 19 23	1 0 0.0 0 5 2.3 4 7 3.4 8 5 2.3 1 5 2.6 9	17 19 9 17 10 8	1 8.2: 1 4.8: 1 2.7: 1 3.5: 1 3.6: 1 4.1:
	26 27 28 29 30	1 2 44 3 23	15	29 2 14 21			4 4 3 2 1	15	11	4 4 3 2 3	4 4 3 8 8	1	7	24 2 12	4 8.0 8 4 9.5 8	5	17.0 30.2
	32 33 34 35 36	18 20 104 27 36	16 6 42 18 14	12 20 60 21	1 2 2 1	1	37 18 19 104 27 36	1 19 31 2 16	2 1 18 5 1 4	37 18 20 102 25 35	37 18 20 102 25 35	3 6 4 1	5 1 1 9 7 2 7	16 11 18 61 9	41.87 46.45 12.66 45.01 55.77 47.16	7 3 23 11 3	141 9.6 10.9 15.0
36	1234567890	911 275 435 755 724 51 803	137 54 184 114 233	760481 510670 510670	1 3 1	2 4	6452564903 8624162482	6 53 14 35 4 9 16 39	5 49 7 29 1 4 16	9743524003 8624172582	86542 65242 1524 1724 5793	3 14 3 10 3 1 3 6	6 56 35 4 1 12 40	752589503359 513539	5.4.00 5.4.00 1.5.7.7.6 4.2.0.0.7.4 4.2.0.0.7.6 4.2.0.0.0.7.6 4.2.0.0.7.6 4.2.0.0.7.6 4.2.0.0.7.6 4.2.0.0.7.6 4.2.0.0.0.0.7.6 4.2.0.0.0.0.0.0.0.0.0.0.0.0.0.0.0.0.0.0.	6 3 2 4 5 10 7 14 3	12.0 10.3 5.1 11.6 6.0 8.6 11.6
	1123 114 115 116 118 119 20	3885855506 55430455506	9 22 12 6 4 3 9 13	254 640 7470 470 1270 20	1 2 1 1	1 1 1 1 1 1 1 1 1	5543045275 58585832	15 28 18 16 15 12 15 11	3 1 10 16 4 1 3 2	32857552425	344 832 770 552 405	2 5 7 6 1 2 4	3122311221	264889805121 264889805121	4 4.5.5 5 7 6 4 4 5.5 7 5 3 9 1.1 4 6 4 5 1.5 7 6 4 1 5 1.4 6 6 5 1 5 7 7	3 12 7 3 1 1 1 4 2	9.6 8.1 6.4 7.6
	1234567890	17 34 22 129 200 4 53 11	5 10 2 52 2 6 1	12 21 18 71 16 14 4 3	2162	1	17 33 28 128 200 20 45 31	2 10 14 65 15 7	13383	17 31 20 123 180 45 31	15 28 20 120 18 19 45 31	1 2 5 1 8 6	2 3 3	12 23 19 71 18 14 4	4 9 0 0 0 4 1 5 5 4 6 4 2 5 6 1 7 5 6 1 7 5	2 2 2	
	31	3 1 2 4	3	27	1		30	3	~	30	27		2	2 4 2 3	39.75 51.54 65.60	1	

For renter - occupied dwelling units and vacant nonseasonal not dilapidated units, for rent. For owner - occupied dwelling units and vacant nonseasonal not dilapidated units, for sale only.

Table 3.-CHARACTERISTICS OF HOUSING FOR CENSUS TRACTS, BY BLOCKS: 1950-Con.

		A	ll dwelling ar	units.by o	ccupancy	· · ·	All d	welling u ondition oing facil	nits and ities	Ос	cupied dwe	lling un	its		et monthly rent ¹		one–dwelling – structures
Census tract	Block	Total	Owner occupied	Renter occupied	Vacant non- seasonal not dilap., for rent or sale	Other vacant and non- resident	Number reporting	No private	No running water or dilap.	Total	Persons root Number reporting		Occupied by non- white	Number reporting	Average monthly rent (dollars)	Number reporting	Average value (dollars)
36	34 355 367 338 390 441 423 43	91 577 538 199 112 933 17	5 9 12 8 14 17 10 9	85725158428 72 72	1		90765 3199 1192 337 9	1 8 2 1 10 2 1	1. 1. 9.2	9171799 553199 11931 1	95517992027 9111931	11 22 11	2 22 192 1	8711748188 5 71	59.526 59.526 59.526 43.631 457.50 554.193 56.37 46.40	1 755503404 4 4	8.1 4 2 1 0.8 0 0 1 7.4 0 0 1 6.7 5 0 1 1.3 3 3 9.7 1 4 1 9.0 0 0 1 3.0 0 0
37	12 3 4 5 8 9 11 13	25660 660 451 9172	4 6 8 5 11 2	1 58 52 40 86 138	1 1 1	1 1 1	55 65 60 45 95 17 31	387 8 25 16	6 1 8 11 8	5 64 60 45 97 15 32	5 64 60 45 97 15 32	20 1 1 8 4 8	5 1 7 7	1. 59 59 59 59 80 81	42.62 44.40 40.53 27.84 23.00 26.10	2 2 2 3 2 1	4.100
	1567890123 128234	50 57 447 114 7722 213	3735772 12554	22 35480 554 597 1158	1 2 6	1	5074746213 454417227	34055545353	1065214 15	597 5737 411 17202 72	562 362 47 170 200 7	10 6 16 19 26	13761 2 41	1708965665 33 65665 145	41.48 39.74 42.81 47.10 47.832 46.62 54.00 51.33	1 2 1 5 3 6 3	8.200 10.666 12.166 16.000
	278990 3312334 33533333333333333333333333333333333	3941274073	7749533142	252024541931 1131			39446174973	21 30 19 29 25 17 35	21 86 13 18 23 4	3941274073 352513 2213	38445274971 113	5834 1 8132	7 15 26 1 13	25 317 396 341 1830	3120 45.88 40.88 25.71 26.47 52.44 49.76 50.43	3 1 1 3 4 3 1 1	9.333 9.000 6.333
	37 38	53 43	19 14	34 28	1		5 1 4 3	2 4 8	10	5 3 4 2	53 42	12	115	31 26	36.70 42.96	3 7	13166 13928
38	12345689 10	117 59 44 57 74 82 59	12 6 4 8 13 18 8	103 51 40 52 63 60	2 2 1 5 1 7	3 4	116 57 44 574 82 58 43	15 20 13 40 61 53	2 6 33 47 7 1	115 57 45 57 73 58 37	113 544 571 73 57	3 7 5 9 11 12	1 8 5 4 7 4 9 9	103 51 38 50 63 64 40 32	57.09 38.36 39.314 24.25 35.90 45.60 37.43	1 2 1 2 4 6 1 3	4,750 5166 7269
	11 1234567890	436 5133423938 20653 938	1870011 226	293 7 707 1847 1837 11 921	3 5 5 8	1 1 1	85 158 1961 233 937	31 34 81 31 24 18 7 22	19 4856 732	85 1977 1939 1955 2939 3937	5 4579995979 19542 92	7 29 9 4 3 6 1	2 3 1 1 9 4 5	73 78 78 50 42 20 27 20 20 20	4 5 5 6 8 8 2 0 6 6 5 8 5 6 6 5 8 5 6 6 5 8 5 5 6 5 7 5 9 5 5 6 5 7 5 2 6 5 6 6 6 6 6 6 6 6 6 6 6 6 6 6 6 6	4 3 4 3 3 1 1	11.833 7.750 6.750 8.666 7.500
	2 22 45 6 7 8 9 2 2 2 2 2 2 2 2 2 2 2 2 2 2 2 2 2 2	55 02348333 56131111	9718333	3 05145093 451211	6 1 2 2	1	5 09548BBSS	26 19 17 5 24 16 10 9	10 31 57 22 93	37 4602283 1123	37 900228323 46133113	122 37733	8 4 2 1 3 1 9 3	3 9 5 9 5 9 6 5 9 8 3 8 3 8 3 8 3 8 3 8 3 8 3 8 3 8 3 8	34.43 40.71 45.07 49.00 40.53 39.63 23.37 11.66	32	8 6 6 6
39	1234567	39 66 84 209 106	4 4 10 20 8	33 60 69 181 94	æ	2 2 5 8 2	39 65 78 201 104	3 4 61 5 4 1 7 6 9 7	8 5 41 144 74	37 64 79 201 102	37 64 79 800 102	9 33 19 67 30	9 2 3 61 13	30 58 67 173 93	2916 3260 3494 2524 2487	4 6 1	6.750 4.333
	9	134	1 8	31 120	5 5	1	37	28 120	17	32 128	125	1 3 3 0	3 3	33 118	2827 29.70	1	

For renter - occupied dwelling units and vacant nonseasonal not dilapidated units for rent.

For owner - occupied dwelling units and vacant nonseasonal not dilapidated units, for sale only.

Table 3.—CHARACTERISTICS OF HOUSING FOR CENSUS TRACTS, BY BLOCKS: 1950-Con.

		A	ll dwelling ar	units by o	cupancy		by co	velling u ndition s ing facil	ınd	Oc	cupied dwel	lling uni	its	Contra	ct monthly rent ¹	Value* of or unit st	ne-dwelling- ructures
Census tract	Block	Total	Owner occupied	Renter occupied	Vacant non- seasonal not dilap., for rent or sale	Other vacant and non- resident	Number reporting	No private bath or dilap.	No running water or dilap.	Total	Persons room Number reporting		Occupied by non- white	Number reporting	Average monthly rent (dollars)	Number reporting	Average value (dollars)
39	10 11 12 13 15 16 17 18 19 20	96 82 108 76 77 70 70 211 39	107788466842	844 72 97 66 3 59 60 79 198 36	3 3 1 7 3 8 1	2 1 1 7 2	96 76 108 70 31 73 673 805 205 38	99288346381 564381	91213555317	944 779 104 743 666 87 202 38	94 76 104 72 32 66 87 197	4503136138 21358	9 1 1 2 2 1 5 1 1 1 1	709 953 550 568 8015	74727 47279 3279334 37233245 38641306 461017 2777	1 2 3 1	14.833
	21	7 B 3	5	73 1		s	72	64	62	78 1	78 1	16	70	72 1	11.65	3	2.800
40	2 3 4 6 7 8 9 1 1 2	8 9 0 2 1 4 6 4 6 4 2	33	87 168 186 44 24	S S	1	8 9 2 0 2 6 4 4 5 4	6 15 3 5 17 2	12 3 5 15	8 7 19 21 6 44 4	8 7 19 21 6 44 4	12215	9 12 5 40 1	8 9 16 18 43 23	2 9.5 0 3 6.0 0 1 6.0 0 2 2.9 4 7.5 0 1 5.5 5	2	
	13	12 3 110	1 8	11 3 99	1	2	12 2 109	9	66	12 3 107	12	3	11	10 3 97	12.40		
	16 17 18 19 20 21 23	110 119 64 116 137 47 42 57	8 3 8 2 1 9	95 105 11.4 125 47 30	4	2 1 3	88	1 0 4 1 0 9 6 1 1 1 3 0 4 4 2 5 6	599 611 625 441 414 54	107 83 115 115 134 42 56	106 88 113 54 115 131 44 41 56	3540604 3233113 113	107 87 95 63 1127 47 42 54	97 83 1059 109 121 44 30	13.71 11.60 20.93 17.77 13.625 11.54 18.16 11.57	3 1 2 2	9.166
	24567890123 22235533	1 20 50 28 91 33 106 74 62 124	15 7 6 9 10 17	20 351 27 22 964 55 106	12 2 4 1	2	20 48 88 33 101 74 62 120	20 37 86 14 76 661 107	20 37 8 18 4 55 18 18 75	20 55 28 73 10 74 55 123	20 50 28 78 31 103 74 58 120	69317158 37358131	18 50 28 20 101 68 45 102	2310222 2322 2922 555	17.45 15.95 18.95 27.027 20.190 20.195 25.14	10 3 5 3 4	4.300 6.333 1.4.200 7.500 1.4.500
	35 36 37 38 39 40	67 94 113 101 75 603	11 18 25 18 17 10	52 69 79 82 58	4 1 1	6 8 1	67 94 109 96 73 597	42 67 84 75 64 45	17 51 16 70 61 31	63 87 104 100 75 601	63 87 99 98 75 600	6 27 26 21 23 61	4 8 4 9 9 0 9 5 7 5 5 9 9	5 4 6 4 7 5 7 9 5 7 5 8 9	28.758 27.758 25.275 24.756 25.38	2 3 10 11 11 3	1 2.66 6 6.60 0 4.99 0 3.1 3 6 8.3 3 3
41	1234567892	51 1037 667 221 5632	63331	37658399638 14 1	1 14 2 5 1 1 2	15 5 4	481 1014 647 2213 5 632 23	478 860 257 29	45 2 14 2 4 1	3548 66166 2004 638	35 82 67 61 26 20 4 6 37	24 33 29 31 6 7 17 13	3 1 1 16	35 87 80 61 24 20 51 63 22	2 5.4 8 3 2.3 2 2 7.6 3 3 1 5.7 5 4 5.0 3 6 50.0 0 5 6.0 4	1	
	1456781234 12234	1 29 104 137 152 207 121 180	11627697	28 1000 130 135 135 195 1163	2 1 4 9 4	1 2 1 2	39 104 134 645 145 198 1023	28 984 1282 1375 1796	28 89 75 41 36 70 80	39 1016 136 142 1401 120 170	39 100 135 58 140 190 118 165	230683820 13315545	129 57 140 183 119	3 28 101 128 62 142 193 111 169	4 0.0 0 1 2.4 2 1 4.4 1 1 6.0 6 2 2.7 6 1 7.0 0 1 4.5 1 2 0.0 2	1 1 1 5 2	4.20(
	25678990123 22233333333	2333979 3343975 853372 3	11 25 55 7	120 41 54 69 54 78 349 20 28	1 2 3 1	2	128 422 552 562 351 250	1 2 1 3 6 4 6 4 7 7 4 2 3 2 0	97 17 47 33 60 21	1 1 1 6 7 4 9 3 2 7 8 3 2 7 8	1 2 7 1 4 4 5 7 3 9 3 5 8 4 5 7 8 2 8	51988113349	5 3 8 2	1 2 0 4 1 7 9 3 4 9 5 7 4 9 0 3 1	16.80 86.80 17.90 17.90 15.55 17.32	1 22222 5	2,50
	35 36 37 38	89 77 16	11	75 74 16 8		3	81 75 15	70 58 14	68 52 14 2	86 77 16 8	84 77 16 8	20 18	7 6 7 4 1 6	72 72 16	19.22 15.33 15.12 18.00	1	4.20

¹For renter - occupied dwelling units and vacant nonseasonal not dilapidated units, for rent.
²For owner - occupied dwelling units and vacant nonseasonal not dilapidated units, for sale only.

Table 3.—CHARACTERISTICS OF HOUSING FOR CENSUS TRACTS, BY BLOCKS: 1950—Con.

			All dwelling	units by o	ccupancy	,	All d by co plumi	welling ondition	ınits and lities	0.	ccupied dwe	elling ur	nite		act monthly rent ¹	Value ¹ of o	one-dwelling- structures
Census tract	Block	Total	Owner occupied	Renter occupied	Vacant non- seasona not dilap., for rent or sale	Other vacant and	Number reporting	No private bath or dilap.	No running water or dilap.	Total	Person roo Number reporting	1.51	Occupied by non- white	Number reporting	Average monthly rent (dollars)	Number reporting	Average value (dollars)
41	39 40 41	4 1 7 1 0 1	4	36 7 97	1		38 6 101	3 1 5 8 9	14	40 7 101	39 7 101	9 4 31	39 7 71	3 6 7 9 4	16.50 20.00 19.57	3	3.300
42	23 56 89 10 113 21	1 4 1 4 2 1 13 46 2 29 3.	1 33 2	3 9 13 44 29 2			4 39 13 46 26	1 39 13 45	1 39 11	4 42 13 46 29	4 42 13 46 29	9 5 2 3	8	3 1 12 4 < 27	5 5.5 6 2 8.0 8 2 2.8 4 4 2.7 4	1 16	1.537
	335802344567 44567	483315131944	1 1 1 1 1	442 573 573 555 43	1	1 1 2	4351 413988 32488	40 32 31 23 49 67	40 30 27 23 47 48 33	4723 5733 1731 5644	422 3 1 57 28 466 43	167 196 364 14	331 54 210 64 58	412 432 1 5729 4954 4954	1921 1684 3060 2535 1659 18343 1326	1	
	4490 5567 5567 5567 5567 5601	9934125316	1 1	59531858 311858 6	3	3 3 1	9 9 41 14 11 31 8 8 6	28 403 115 228 4	12 9 7 25 26 83	698411952 3111252 6	6 9 3 8 1 4 1 1 2 8 4 3 9 2 6	3 21 9 3 12 8 36	3 21 34 91	35208551 2851 6	49,75 36,22 33,11 44,00 24,128 14,80 10,76	*	
	2789012361 666777778	66718733227 1718733227	1 2 2 2	555883338 161338	1	2	5 16 14 62 18 7 33 13	5 16 16 16 16 17 16 16	5 15 13 6 18 7 32 12 13	5 167 70 18 33 13	1667 1678 1678 1523 17	3 11 19 5 3 18 8	9 69 18 4 27	45 1147 183332 312	31.00 24.33 38.21 11.23 6.50 24.00 19.27 19.83	1	
	8 2 8 3 8 6	6 20 10	1	8 0 9			6 19 10	1 19 10	1 1 9 9	20 10	6 20 10	9 5	3 20 6	20	30,47 27,50 16,65 16,88		
43	23 4 5 13 14 15 16 17 18	1 8 8 9 9 9 4 3 7 3 4 3 7 3	3 19 8 1	1 28 8 8 4 4 3 0 1 1 3 4 5 4 5		2	12 8 8 48 49 14 3 47 3	12 5 8 47 39 15 13 47	12 48 45 26 10 37 47	1 2 8 8 4 7 4 9 1 9 1 4 3 7 4 7	12 8 8 46 49 18 14 3 47 3	6 2 1 1 3 1 1 1 1	10 5 85 41 16 14 3 46 3	1 5 8 4 2 9 1 1 3 3 5 3 4 3	18.60 14.60 12.97 14.63 16.63	3 13 5 1	6.500 3.215 4.000
	2545601235 22225555555555555555555555555555555	30 20 21 21 10 16 2	1 3 2	29 20 21 10 15 13 2			3 0 9 2 0 2 0 1 6 1 6	29 20 20 10 16	29 20 20 20 16 14 2	30 9 20 31 10 16 16	29 20 21 10 16	11108	29 19 10 16 13 4	2992021	6.93 7.77 6.65 9.90 12.00 11.26	1 2 2	
	36 37 38 39	1 1 2										-					
44	18345678011	134 209 45 143 633 48	9 2 16 5 10 6	1 2 2 0 9 4 3 3 5 6 7 5 6 8 4 2	з	1	20 9	25 16 16 16 16 16 16 16 16 16 16 16 16 16	112 18 31 95 22 1	131 209 45 44 142 61 38 48	131 20 9 45 142 61 37 48	5	127 209 27 136 61 38	121 209 43 122 58 26 41	15.90 16.93 19.60 15.63 18.57 15.81 25.81 25.07	218 3755	4.937 2.300 4.185 2.500

¹For renter - occupied dwelling units and vacant nonseasonal not dilapidated units for rent.

²For owner - occupied dwelling units and vacant nonseasonal not dilapidated units for sale only.

Table 3.-CHARACTERISTICS OF HOUSING FOR CENSUS TRACTS, BY BLOCKS: 1950-Con.

		A	ll dwelling an	units by or d tenure	cupancy		by co	velling u ndition a ing facil	ınd .	Occ	upied dwe	ling un	its		et monthly rent ^t	Value ³ of o unit st	ne-dwelling- cructures
Census tract	Block	Total	Owner occupied	Renter occupied	Vacant non- seasonal not dilap., for rent or sale	Other vacant and non- resident	Number reporting	No private bath or dilap.	No running water or dilap.	Total	Persons room Number reporting	1.51 or more	Occupied by non- white	Number reporting	Average monthly rent (dollars)	Number reporting	Average value (dollars)
44	123 115 115 18	55 25 55 14 51 37	3 2 1 10 5	49 24 5 11 41 3	3	1 2	54 24 55 14 576	482 525 1315 335	169 154 106 23	524 524 512 517	52 24 55 12 51 37	13 13 7 8 7	51 24 51 18 37	523 525 510 310 31	12.01 10.08 11.40 15.18 17.42 11.93	1 9 3	7,388 3,500
45	1 2 3 4 5 6 7 8 9 10	836 200 1467 554 26 1113	8536465 36465 1132	74 21 16 108 336 49 14 96 130	1 1	2 1	82 360 1385 452 554 255 963	58 20 17 112 35 29 13 84 140	16 83 25 8 1 48 132	8 6 6 9 9 1 4 4 7 2 4 6 6 9 9 2 1 5 5 1 5 2 6 6 9 2 1 5 5 6 6 9 2 6 6 6 6 6 6 6 6 6 6 6 6 6 6 6 6	81 36 19 143 472 554 26 109 152	2 6 1 0 3 3 6 1 25 7 2 3 6	29 192 142 50 25 109	730 177 1033 336 48 144 94 125	2 2.0 1 2 9.5 5 2 3.1 6 3 4.6 3 2 1 4.0 3 2 0.1 9 3 2.1 8 1 2.0 3 1 2.1 6	3 10 1 26 11 15 4 10 11	* 5,333 8,400 4,626 9,709 4,526 7,000 4,330 2,745 4,833
	11 12 11 11 11 11 11 11 11 11 11 11 11 1	936 529 420 104 104	11 2 10 1 20 15 2	82 142 28 22 54 10 74	1		93 16 52 29 42 70 11 103	76 12 46 29 68 7	239599 15991 1992 23	93 152 529 429 104	93 152 29 42 69 11	22 12 12 18 18 33	4 1 6 9 1 1 1 0 2	81 441 28 22 5 72	15.82 18.57 16.34 111.50 13.18 125.00 13.55	2 4 157 16	5.175 5.013 5.973 2.937
	20 21 22 23	63 61 25 30	12 20 4 2	5 0 4 0 2 1 2 8	1	1	61 25 30	50 52 22 25	35 16 9	6 2 6 0 2 5 3 0	61 60 25 30	31 13 8 7	24	4 8 4 0 2 0 2 7	1 8.7 7 1 2.5 2 1 4.8 5 1 7.8 1	15 1 2	3.400 6.73
46	1 3 4 5 6 7 8 9 10	348 1135 535 921 36	7 11 2 4 13 6 10 3 4	246 399 3365 841 32	1 6 1 1	1	97112424 135539442 2135	6215678921 1314921	2 6 2 1 9 1 2 1 2 1	37 411 341 343 914 813 136	9612713322 413713322 433322 136	13 13 7 5 16 11 16	12	23 99 153 19 2 24 28 2 3	48.906 48.966 48.006 47.08.07 40.880 352.16 8316.18	4 22 1 6 3 22 1	9.05 8.33 8.33
	123 14 15 167 190 21	7 2 4 8 1 1 1 1 1 8 8 8 9 6 5 5 2 6	9 36 33 1 18 10 7	61 476 11 8 5 7 71 54 18	3	1 1	70 481 17 9 8 8 87 65 26	2 4 1 4 2 7 8 5 9 2	1 22 85 51 14	70 479 17 11 8 89 64 25	70 479 17 10 8 8 8 64 25	1 3 4 2 1 2 6 7	1 6 88 59	60 476 11 7 5 6 71 53	46.56 30.96 41.00 48.42 32.20 19.33 10.45 17.18 23.16	1 2 2 3 1 1 1 6 3	5.25 7.66 3.10 5.08 6.33
	23456789901 22222333	12 43 20 11 18 37 54 35 46	10 4 9 7 14 10 14	29 1 0 4 6 8 9 2 5 1	2 1	1	123 191 1187 235 345	8 3 8 6 1 2 2 5 5 9	28	123 191 1167 533 45	123 18 116 162 163 163 163 163 163 163 163 163 163 163	1 7 3 4 4	1 2 4 1	29 104 186 325 325	14.76 55.30 50.00 40.88 54.69 44.97 41.20 43.64	93 65 53221	5.61 5.83 11.83 14.80 11.90 10.66
	333467890 442	3286786555 7 46554 3 4 5 4 3	10 12 4 22 10 26 25 3	22 10 4 34 67 20 34 23 42 3	2		3428 5678 45543	12 4 6 42 40 8 35 45	2 3 4 13 6 11 24 43	3286786557 45553	31 21 85 75 85 45 45 45 45 45	1 1 9 1 4 5 1 1 1 8 3	3 8 8 5 7 6 8 40 5 45	24 10 4 34 67 20 20 42 3	39.12 36.90 14.59.4 17.9.6 26.40 12.66	67 4 18 7 3 16 16	12.83 9.35 3.87 4.30 6.42 7.33 7.31 6.90
	43 44 45 46 47 48 49	40 45 35 4 20 7	3 10 17 3 11	4 0 1 1 5 1 8 1 8 7	1		40 425 35 420 7	40 10 13 5	15	40 435 35 419	40 425 35 4 19	16	39	4.0 1 1.5 1.4 1 9	1 2.8 5 4 4.4 0 2 4.3 5 4 4.7 7 3 8.1 4	3 5 1 1 2 5	5.66 7.70 10.22 6.72
47	1 2 3 4	26 11 25 25	12 4 8 19	12 7 16 5	2	1	26 10 25 24	17 4 8 6	5 2 1 1	24 11 24 24	2 4 11 2 4 2 4	4 2 1 1		12 3 15 5	3 3.7 5 2 7.3 3 2 5.6 6 3 8.0 0	9 2 2 17	5.1 5 4.72

¹For renter - occupied dwelling units and vacant nonseasonal not dilapidated units for rent.

²For owner - occupied dwelling units and vacant nonseasonal not dilapidated units for sale only.

MEMPHIS, TENN.

Table 3.—CHARACTERISTICS OF HOUSING FOR CENSUS TRACTS, BY BLOCKS: 1950—Con.

		All		units by oc	cupancy		by con	relling un idition a ing facili	nd	-	upied dwel		ta .		et monthly		ne-dwellihg- ructures
Census tract	Block	Total	Owner occupied	Renter	Vacant non- seasonal not	Other vacant and	Number	No private bath or	No running water	Total	Persons	ո՝	Occupied by non-	Number reporting	Average monthly rent	Number reporting	Average value
					dilap., for rent or sale	non- resident		dilap.	or dilap.		Number reporting	or more	white		(dollars)	-	(dollars)
47	5 6 7	58 3	3 1 1	27			5 5 3	20	1.6	5 8 3	5 8 3	11	11	27 2	25.00	29	5.951
	10 10 112 13 14	21 33 61 54 40 38 20	12 23 38 33 21 20	8 10 19 19 17	1 2	2 2 1 1	20 32 61 54 40 37	6 6 11 18 6 7	1 2	2037 5528 370	19 32 56 52 38 37 20	2 4 5 2 2	4	8 10 19 16 18 15	30.87 27.40 37.47 35.87 36.00 34.40 39.66	9 20 30 25 16 14	8,444 5,975 8,356 7,920 5,393 6,678 13,636
	156 178 190 222 234	3893 7115 1153 843 843	16698 1280 4415 315	219 425 465 465 17	1 1 1	1 4 5 2 3 2	3882111538 271184823	9 3 4 5 2 8 5 4 6 1 3 0 8	1 5 1 8 3 4	37 55 23 70 105 82 40 87 42 22	364 2370 1052 406 4122	1 6 7 8 7 2	1 1	1943 413 46133 97	35.63 41.91 42.95 44.95 40.36 44.98 41.22 45.28	6 4 13 19 13 20 8 5 27 10	6.750 6.750 8.850 8.732 8.732 9.181 9.850 9.850
	25 26 27	67 26 1	39 17	2 6 8	1	2	6 6 2 6	26 12	10	6 5 2 5	6 5 2 5	1		24	4 4 2 5 4 1 1 1	26 11	7.969 7.845
	28 29 30	34 39 9 2	16 16 6	18 23 3			3 3 3 9 9	16 23 2	12 1	3 4 3 9 9	3 4 3 9 9	5	23 36 5	17 22 3	1929 2027 29.56	11 11 5	5.363 2.981 2.500
	31 32 33 34	27 27 43	21 26	1 6 17			2 7 2 7 4 3	.2 2 2 4	8	2 7 4 3	27 27 43	1 2	1	1 6 16	41.33 43.81	20 14	4.960 5.310 4.985
	35 36 37 38 39 40 41 42 43	291 3369 498 3218	21728 11728 18000 17521	83 111 118 106 663	1	1	29 35 29 49 36 23 118 4	99 107 34 24 18 7 7	1 2 1 2 1 9 11 5 3	29 36 36 48 37 31 18 4	29 30 36 29 48 37 23 11	1 2 3 7 10 9 3	4 6 3 6 2 1 8 4	82 14 11 18 18 56 62	4825 3791 4292 3527 10.83 18.55 25.00 16.33	15 16 27 16 14	6.038 4.108 4.786 5.768 4.148 3.631 3.950 2.066
	4 5 4 6 4 7	8 19 28	7 14 21	1 4 7		1	8 18 28	5 16 15	5 7 11	8 18 28	8 18 28	26	18	1 4 7	1550 17.00		2.300 2.863 2.875
•	4 8 4 9 5 0 5 1 5 2	38 36 53 24	23 19 23 18	14		1	3 8 3 5	2 4 2 2 4 0 5	9 11 6 1	37 36 52 24	37 35 52 24		3 4	27	11.50 20.06 19.07 19.50	17	2.82 2 1,911 2.53 5 3.54 6
48	23 4 5 5 6 7 8 9 0 1 0 1	13 93 594 767 83 611	80	37 760 81 43 34 25	1	3	113 59 637 83 612 26	33 35 6 6 47 43 15	19 5 3 28 34 7	7 6 6 8 2 6 3 6 1 4 4	5 6 4 7 6 5 8 2 6 3 6 1	2 2 1 2 1 2 1 2 1 2 1 1 1 1 1 1 1 1 1 1	91 56 64 761 82 9 63	58 33 36 749 81 39 34 20	17.30 14.55 15.65	26 9 24 3 10 10 16 13	5,938 10,000 6,458 6,500 3,450 5,593 6,000 3,533
	11 123 134 15 16 178 19 20 21	28 26 20 37 13 153 128 44	8 1 2 10 7 8 6 47	17 19 1 17 26	3 1	1	26 20 3 27 13	26 13 25 5 6 22 3	2 2 3 4 4 4 4 4 4 4 4 4 4 4 4 4 4 4 4 4	2 0 3 3 3 3 3 3 3 3 3 3 3 3 3 3 3 3 3 3	20 13 13 13 13 13 13 13 13 13 13 13 13 13	3 7 5 3 3 7 2 7 2	6 24 11 27 11 27 11 1 1 5 4 27 4 4 1	1 1 7 1 6 1 6 6 6 6 7 9 6 7 9 6 7 9 7 9 7 9 7 9 7 9	1 4 1 1 3 6 2 1 3 6 2 2 2 9 6 5 3 2 2 6 1 6 1	1 2 1 0 5 6 5 5 2 4 6 6 7 3 6	3,850 3,000 4,840 8,125 8,666 4,977
4 9	1 3	11		5 E			10		. 6	1 1 1	10		2 1 1	5 5	17.0	0	
	5 6 7 8 9	1 41 26 38 109	1 1 1 3 6 3 6 3 6 5 8 5 8 5 8 5 8 5 8 5 8 5 8 5 8 5 8 5	1 3 (2) 2) 3 () 7 9) 		3 9 2 4 3 7 1 0 4 4 6 7 8	2 2 2 3 1 7 2 5 1 5 4 5 5 4 5 5 5 6 5 6 5 6 5 6 5 6 5 6 5	1 1 1 1 1 1 1 1 1 1 1 1 1 1 1 1 1 1 1 1	10:	5 2 3 3 9 10 9 4	5 8 9 1 7 4 2	2 2 4 3 B 10 4 4 0 7	6 21 8 27 9 77 8 20 4 48	12.7 14.0 12.8 16.0 14.6	1 2 3 5 9 2 5 9 2 5 9 2 5 9 2 5 9 2 5 9 9 9 9	6.500 6.440 5.975
	1 1 1 2 1 3 1 4 1 6	8 6 2 7 5 6 8	12 12 13 15 16	2 1 4 5 4 5 4 5	5 7 3		1 8 5 5 1 2 5 1 1 2 6 5 1 6 5 1	7 21 L 44	2 2 2	5 2 5 5 6 6	7 2 1 5 0 6 9 11	1 1 0 1 9 2	6 2 5 5 8 11 7 5	0 4 5 7 4 7 7 10	1 2.5 7 1 3.0 2 1 5.1	1 0 7 1	3,925

*For renter - occupied dwelling units and vacant nonseasonal not dilapidated units, for rent. *For owner - occupied dwelling units and vacant nonseasonal not dilapidated units, for sale only.

Table 3.—CHARACTERISTICS OF HOUSING FOR CENSUS TRACTS, BY BLOCKS: 1950—Con.

		A	ll dwelling an	units by o	cupancy		All dy by co plumb	velling u ndition a ing facili	nits .nd .ties	Occ	upied dwel	lling uni	ts	Contra	ct monthly rent ¹	Value* of o unit st	ne-dwelling- ructures
Census tract	Block	Total	Owner occupied	Renter occupied	Vacant non- seasonal not dilap., for rent or sale	Other vacant and non- resident	Number reporting	No private bath or dilap.	No running water or dilap,	Total	Persons room Number reporting	1.51 or more	Occupied by non- white	Number reporting	Average monthly rent (dollars)	Number reporting	Average value (dollars)
49	17 19 20 212 23 24 25 27	5133 427 427 667 4163 70	1891 220 111 154 177 28	3 4 2 2 7 5 7 5 1 3 3 6 3 0	8	71	5133 4278 4664 1266	291627942554 20542254	26 25 25 21 14 2	5142667658 5142664126	51427857629 51426641225	4 9 13 9 10 5 4	51258556 514266412	N & 55N N	2 0 2 9 2 3.7 6 2 4.1 4 1 6.5 8 1 3 0.4 4 2 3 3.4 0 2 3 5.3 6	11 19 19 19 12 7 4 13 24	5.5.5.1 6.5.5.1 6.8.6.0.0 4.7.6.2 4.7.6.2 6.7.9.2 6.7.9.2
	2890112333356	96 37 36 27 23 38 66 42 101	294 246 29 2192 230 235 3157	623 108 111 136 27 59	4	1	8 9 3 7 6 2 7 3 8 6 4 4 1 9 8	42 19 15 10 14 18 38	252565164	91 376 27 25 38 66 42 96	827 3367 325 3365 423	661446115	135758942 3322332	610 830 57 9 1138 5	4 4.2 1 4 8.6 0 2 2.0 0 1 7 7.0 0 1 7 7.8 0 3 7 7.3 3 4 6.3 7	10 21 22 16 10 24 21 11	7.900 8.000 4.068 3.849 5.500 8.55
50	2334 5567 89 10	1 3 5 1 0 8 6 8 7 1 1 3 8 6 8 7 4 6 6 1	145 155 288 124 281 20	1 1 9 6 1 5 5 5 6 8 5 1 5 5 8 4 5 4 1	1	5	1 551 1 867 1 867 6 680 7 415 6 61	1 2 9 1 5 2 2 1 5 2 2 1 6 7 6 8 1 3 4 0 4 8	71 131 79 47 533 10 48	133 151 190 138 26 63 70 40 66 61	1 5 1 9 5 6 3 8 4 6 5 6 1	28 74 36 21 26 4 50	130 162 134 266 63 69 162	1 1 5 5 5 1 1 2 4 0	16.59 28.89 12.662 12.672 11.27.71 12.4.78 14.63 16.63	11 11 30 17 8 9 17 8	4.1 1 5 5.9 1 6 5.9 5 6 5.2 5 6 5.2 5 6 7 6.5 6 5.2 6
	12 13 14 15 16 17 18 19 20	14 590 507 651 77 844 93	2345335857 12 2235357	14650 257 243 337 443 52	8 1 3 1	2	1599 3517 5517 8837	10031 2313 1745 3540	953 59 3 11	150 555 555 557 693	14850 3575 550 751 893 39	5627536393	25 4 5 3 1	115 245 306 3367 41 444 582	4 5.53 1 98.41 2 5.86 4 4.55 3 55.50 3 75.85 3 75.85 3 75.85 3 75.85	1622110236	2.91 7.62 7.90 9.40 9.22 8.59 11.76 9.16
	22 23 24	31 22 98	13 6 30	18 16 66	2		31 22 94	21 8 56	5	31 22 96	31 21 93	4 3 14	4	18 16 65	3911 3700 3847	8 3 10	6.87 5.33 6.90
51	12 4 5 6 7 8 9 10 11	3143 3243 1145 1740 2519	2 155 312 92	224 222 1020 1440 1427 142 56	1	1 1 1	32 37 33 39 7 14 4 3 5 5 7 5 5 5 5 5	224 935092 1152255	149 7159 101558 5159	3043 11753 11753 1775 1775 1775 1775 1775 1	32 37329 1147329 1147527 558	65 469 459 459 159	23 111 145 130 59 18	28422 10382 11342 1425 1425 1425 1425	1 6.32 1 0.58 1 3.66 11.78 1 8.16 1 2.66 1 8.55 1 1 8.56 1 6.01	1 8 4 14 3 3	3.62 5.62 3.1 7 3.0 3 3.0 6
	1234 1156 117 1189 201	1483999 413999 45606	5 18 8 8 13 10 5	5 38 124 48 41 40 47 40 11	2	1 3 1 3 2	127388998 44896 4696	121 138 659 374 474	12 30 13 28 49 30 21 430 12	11 452 29 66 49 48 60 50 16	115 128 128 128 143 160 160 160	10 18 15 19 21 19	29 65 49 60 47	37248 3124809 409 409 409	31.50 12.97 18.66 12.75 12.89 11.06 12.89 15.25 12.88	10 4 11 4 11 4 2	4.620 2.50 3.097 4.392 4.622 5.22
	224567890	87 694 24 115 533	11 8 14 6	87 55 10 55 52 52 62		1	87 69 24 115 513 63	87 66 14 55 51 22	876672 15125	87934 6221 15233	87 693 24 115 53	23 21 4 2 2 4 14	4 4 5 1 1 2 5 1 3	837 140 105 512	1 0.42 1 4.08 2 6.85 2 5.50 1 6.00 3 8.80 1 0.00	7 5 9 4	6.1 4 5.1 0 4.5 6 4.5 0
	30 31 32 37 38 39 40	63 33 101 568 34 64	1 1 2 2 1 5 1 6	62 18 96 4 68 29 47	2	3	63 33 99 68 33 63	62 23 98 267 31 36	52 1 83 67 30	63 30 98 5 68 34 63	63 30 98 4 68 34 63	21 7 29 14 13	9 6 6 8 3 4	61 19 93 4 67 28 47	1 4.47 3 3.05 1 0.27 2 6.00 1 0.55 1 0.71 3 3.95	1 3 1 4 8	5.9 O 3.1 2 5.1 O
5 2	1 2 3	22 24 17	4 3 3	17 21 14		1	22 23 15	14 21 12	11 11 12	21 24 17		1115	1.3		2 0.0 6 1 6.2 8 2 2.6 4	4 1 3	3.35 4.1 <i>6</i>

For renter - occupied dwelling units and vacant nonseasonal not dilapidated units, for rent, For owner - occupied dwelling units and vacant nonseasonal not dilapidated units, for sale only.

Table 3.—CHARACTERISTICS OF HOUSING FOR CENSUS TRACTS, BY BLOCKS: 1950—Con.

			l dwelling	units.by oo d tenure			All dw	elling un dition a ng facili	its nd		upied dwel			Contrac	et monthly	Value ² of or	ne – dwelling – ructures
Census tract	Block	Total	Owner occupied	Renter occupied	Vacant non- seasonal not dilap., for rent or sale	Other vacant and non- resident	Number reporting	No private bath or dilap.	No running water or dilap.	Total	Persons room Number reporting	1	Occupied by non- white	Number reporting	Average monthly rent (dollars)	Number reporting	Average value (dollars)
5 2	45 68 90 112 133	1918 1730 144 238	7 99 7 66 18	1 0 8 8 2 1 1 8 2 4 9	1	3	18 8 17 30 14 23 30 27	15 15 30 19 16 17	12 15 15 3 5 8 13	17 8 17 30 14 24 27	17 8 17 30 14 24 29 27	4 7 7 7 5 3	1 3 6 23 16	7 8 7 19 17 24	31.42 69.37 35.71 18.73 25.42 16.05 20.41	7 4 2 3 1	5.642 2.575 5.307
	14 156 17 180 21 22 32 36 27	6 986408958 36355541 1	10 12 6 4 3 21 30 27 5	6 1860 360 277 297 13	1	1	6 986408 36408 559545 1	6 2625 484 374 234 14	6 24 17 18 22 33 19 19	6 8886408 36408 559448	6 28 336 361 358 559 446	7 9 3 21 7 13 12 8 3	28 61 17 27 12	6 1860 259 276 276 11	31.10 23.16 11.46 11.46 11.84 17.07 17.07 12.58 1	995 2952 1952 24	3.788 3.400 5.000 3.805 3.580 3.782 7.000
	28901233345 333333333333333333333333333333333	535 1464 282 4754	21 20 10 17 27	3256311554 1173			53 41 15 4 86 38 75 34	36 33 9 26 27 75 34	19 16 2 5 4 5 3 2	53 45 16 48 42 75 34	5 3 4 5 1 6 4 8 8 4 2 7 5 3 4	150 102 50 103 8	26 40 8 2 19 41 74 34	30 23 6 30 10 15 75 34	1920 1326 17.66 18.60 16.40 10.04 11.23	10 13 6 13 18	3,970 4,461 3,000 4,923 3,494
5 3	12345678	763526668 15123	36 22 136 13 15 10	39 31 15 3 11 26	1 2 2 1	1 1	47 45 15 16 26 36	21 21 4 13	19 7 3	75 60 12 51 16 26 36	75 60 12 50 16 26 36	19 11 4 4	75 58 11 29	37 31 15 31 15 31 24	16.43 25.90 16.73 63.33 39.72 44.66	32 29 11 34 11 14 7	2,925 2,896 4,854 6,091 7,909 7,392 7,785
	90 1123 113 115 117	24 91 33 62 31 1	23 85 32 6	1 1 1 3			24 91 33 6 2	1 3	2	24 91 33 5 6	24 91 33 3 6	1	3 3 6 3	1 1 3	33.25	82 32 2 6	6.381 9.726 5.050
	1890 223455678 23745678	5 3 4 4 3 6 8 1 8 2 8 8 1 6 4 8 1 0 8 8 1 1 0	257 48 111 20 147 166	3 17 8 4 9 8 27 2 4	1	2	366 880085478 122 235478	189 631157634	1 8 8 4 5 4 3 4	525 35 88 1208 13 80 119	5 32 35 8 18 20 28 15 34 10 19	1004	32 8 18 20 28 16 34 10	365 4 97 172 38	23.66 16.93 19.90 15.50 14.00 10.00 12.11 13.66 14.75	19 13 12 6 5	2491 2386 11912 3409 25623 3023 3183 2933 21700
	290 3123345 33345 335783	199 231 16 13 24 100 221 37	11 16 167 5 107 5 102 125	8 3 7 4 1 3 1 1 4 0 1 2 2 1 2 2 1 2 1 2 1 2 1 2 1 2 1 2 1	S	4 1	199 3161400177	145 197 398 490 311	1 1 8 2 4	23 11 13 18 20 217 17	23 11 6	10	9 22 11 1 5 13 1 8 9 20 2 1 3 5	3 7 4 1 3 13 10 9	1 4.3 3 12.7 1 21.2 5 1 3.0 0 31.9 2 23.7 5 1 2.2 0 1 5.0 0 1 3.3 3	16 7 2 9 6 5 10	2.31 6 2.56 2 2.27 1 2.20 0 2.58 3 3.90 0 2.78 0 2.33 3 3.01 3
	4 123445 445467 4490	17 14 6 13 9 8 36 10 146 18	13	5 5 4 1 9	1		17 146 129 8 350 114 155 18	12 6 6 30 9 11 11	15	1 4 6 1 3 8 8 3 6 1 0 1 4 1 6 1 8	1 4 6 1 3 8 8 8 1 0 1 4 1 6	10	5 1 4 5 1 6 7 7 7 3 6 1 0 1 1 5 1 1 8	120 105 65 4 11 75	3420 4783 16.60 14.50 20.14 16.50	26 6 11 7	3265 1830 2483 600 2464 2777 2770
	555 555 555 555	17	14 18 5 5	1 6 3 1		1,	17 34 7 5 9	16 15 1 2 2 3	12 1 1 2 3	17 34 8 6 9 11	6 9		1 7 6 3 4 8 1 5 6 4 1 0 6 6 1 0 6 6 1 0 6 6 1 0 6 6 1 0 6 6 1 0 6 6 1 0 6 6 1 0 6 6 1 0 6	15 3 1	1 4.9 1 4.6 3 8.3	17 5 5 5 6	2.59 2.49 2.82 3.32 3.96 4.14

For renter – occupied dwelling units and vacant nonseasonal not dilapidated units, for rent.
For owner – occupied dwelling units and vacant nonseasonal not dilapidated units, for sale only.

Table 3.—CHARACTERISTICS OF HOUSING FOR CENSUS TRACTS, BY BLOCKS: 1950—Con.

		A		units by o	cupancy	·	by co	welling u indition of ing facil	and	Ос	cupied dwe	lling un	its		et monthly rent ¹	Value of o	ne-dwelling tructures
Census tract	Block	Total	Owner occupied	Renter occupied	Vacant non- seasonal not dilap., for rent or sale	Other vacant and non- resident	Number reporting	No private bath or dilap.	No running water or dilap,	Total	Persons room Number reporting		Occupied by non- white	Number reporting	Average monthly rent (dollars)	Number reporting	Average value (dollars)
5 3	58 59 60	7 4 13	4 3 5	3 1 8		:	6 4 12	2 3 9	2 2 3	7 4 13	7 4 13	2 1 3	7 4 12	3 1 8	1 5.66 1 6.3 7	4 2 4	2.27 2.07
	61 62 65 65 66 67 68	21 21 11 12 10 7	15 2 9 11 10 6	6 1 2 1	. 1		21 11 12 10	19 2 11 8	10	21 11 12 10 6	21 3 11 12 10 6	4 1 3 1 2	21 3 11 12 9	6 1 1 1	18.00	14 2 8 10 10	2,56 1,86 4,55 4,99 5,20
	69 71 72 73 74 75 76 77 78	7 4 23 38 71 68 64 74 12	7 23 37 66 66 68 9 7	2 15 2 4 6 3 3			7 43 38 71 664 74 12 9	3 5 1 2 6	2 15 3	7 43 38 71 68 64 74 12	7 43 33 71 68 64 73 10	1 3 4 11 14 5 12 1	73237 237 6653 14	2 1524521	34.00 31.75 22.00	72 237 34 65 65 65 87	5.07 4.97 4.91 4.78 4.78 4.11 2.80 4.28
	79 80 81	8 1 6 2	5 1 4	28		æ	7 <u>1</u> 6	5 6 5	13	79 6	75 6	21	7 6 4	25	2 3.8 0	4 6	322 305
	8 2 8 3 8 5	18 21 6	15 14 2	3 7 4			17 16	13	4 4	18 21 6	18 21 6	1 8 1	1 4 2	3 7	4 3.3 3 8 0.5 7	1 4 1 2	6.52 2,75
	86 87 88 89	14 13 3 8	12 3	9 1 3 5	-		13 13 3 8	1 2 1 2 5	4	1 4 1 3 3 8	14 13 3 8	4	2	7 1 3 3	8 6.8 5 5 4.3 3 1 4.0 0	5 9 2	3.62 6.27
5 4	1 2 3	1 22 1 7 8 1	75 8	45 170		2	121 176	1 0 7 1 7 3	104 172	120 178	120 176	18 39	120 177	4 <u>1</u> 167	1558 1412	60	3.50 3.73
	4 5 6 7 8 9	883 836 836 836 838 838	15 7 17 13 9 8	13 16 39 38 11 30 26	1		28 23 52 52 20 38	19 20 38 18 14 27 50	4 7 26 8 10 20 24	28 23 56 51 20 38 61	283 551 28 51 28 61	5 8 6 1 1 16	8380088 845835	12 15 37 39 10 29	1316 1313 1100 31620 1579 1492	9 6 9 10 7 7 29	3.50 3.75 4.33 3.84 3.22 2.42 1.91
	11234567891	9376699 55679 11680	4 116046552	531408553337 33551117	1	1 1 1 1 1	9776689 935667 1110	81 36 27 50 67 14 14	39 15 43 54 12 12 15	97756899669 1119	947 35689 11669	29 12 10 11 15 4 27	93774888668 932567111	53020 320 351 113 1147	1753 1290 2290 2046 15917 792 976 1071	3 5 9 0 6 9 6 1 1 2	1.76 1.70 2.33 3.57 4.22 3.90 3.26
	2545678901 2222222355	23 24 7 13 10 22 15	2157174552	2 2 3 6 5 6 5 6 5 7 0 6 1 1 1 1 1 1 1 1 1 1 1 1 1 1 1 1 1 1		1	23473639259 1 1 2 2 5 9	232 636 882 149	19 13 96 47 22 18	22 7 3 6 3 9 2 5 8 1 2 5 8	2347 1363 1392 18	36 64 44 54 2	2397 136 1392 157	21 32 65 65 17 10 6	8.76 1 3.66 1 8.3 3 1 5.66 2 0.20 9 5.8 1 7.8 0 2 4.66	21 21 56 16 45 51	2.65 2.30 1.81 4.25 2.12 2.28
	23 45 67 89 0 1 33 3 3 3 3 3 4 4	95599660897 5285835437	34 38 14 18 46 14 21 19	5750106696 1306696		1 1 1 1	9588550745 9588583545	02744554932 1433	816 101337 8332 3132	9598560787 95225235437	99 547 28 55 20 57 46 37	1 9 8 4 4 12 1 8 6 6 6 2 7 1 2 7	998755506557 235457	55149 52106675 225	1433 1773 1777 1420 14025 11025 11625 1628	31 31 116 36 12 20 15	2868 3118 2118 21148 21148 21148 21148
	4 2 4 3	33 12	15 10	18	•		32 11	17	2	33 12	33 12	5	26 12	16	30.87	137	3.88 9.71
55	123456789	224067046 12435223	7 22 22 27 20 20 20	57 184 184 184 16		1	1240570 43570 236	5 14 23 30 43 18 30	1 2 7 10 36 12 14 28	1240 4352246 352233	124 406 558 246	4 5 9 10 9 3 3	29954925 3351235	37 14 13 28 11 15	1 2 3 3 5 2 4 0 5 5 1 7 3 8 1 1 7 3 8 1 1 7 3 8 1 2 3 4 7 1 4 2 6 6	5 7 22 17 18 1 16	3.58 4.38 3.18 3.03 5.75 4.83 3.97
·.	10	30 21	13	17	2		30	27	25	30	30	8	30	17	1811	15	6.40

For renter - occupied dwelling units and vacant nonseasonal not dilapidated units for rent. For owner - occupied dwelling units and vacant nonseasonal not dilapidated units for sale only.

Table 3.—CHARACTERISTICS OF HOUSING FOR CENSUS TRACTS, BY BLOCKS: 1950—Con.

		A		units.by o	ccupancy		by co	welling u indition of ing facil	and	Oc	cupied dwe	ling un	its		et monthly rent ¹		one – dwelling – structures
Census tract	Block	Total	Owner occupied	Renter occupied	Vacant non- seasonal not dilap., for rent or sale	and non-	Number reporting	No private bath or dilap.	No running water or dilap.	Total	Persons roos Number reporting		Occupied by non- white	Number reporting	Average monthly rent (dollars)	Number reporting	Average value (dollara)
5 5	123 1145 116 117 1189 221	25 12 4 15 7 23 45 21	14 82 3 10 4 8 4 4 16	114 215 11 11	2	4	232 124 1572 245 21	166 24 14 7 21 3 14	1 6 6 1	21444559451 2159451	252 14 155 1945 21	8 3 1 5 9 23	24 4 15 16 16 5	10421539 15	17.80 36.25 9.60 16.00 17.77	10623926446	1.980 2.166 1.866 1.866 900 28.750 1.750 3.187
	2345678901 2222333	227 49 3 5 13 16 21 10	11499 125 12266	113 138 173 8 114 154	2		227655 24555 120619	20 18 43 29 11 20 13 19	6 5 14 20 25 6 11 19 6	227 476 135 126 120	2755532619 22129	55 13 8 1 3 10 3 7 3	2574522579 12579	113 19 173 8 10 15	16926 18233 18233 15335 15359 1888 1785 1880	9 11 20 14 1 3 7 11 4 3	22443 24880 290 29338 22718 22766
	345 367 378 390 441 423	20 307 531 42 42 22 22	1453 9265 1318 1651	5430515271 11111111	1 16 1	1	19962124822 105344822	1 7 3 7 13 13 7 8	2 1 1	19 29 106 306 330 42 33 28 22 22	1995602 103542822 2222	2 1 1 5 5	1.	5 4 7 10 15 9 15 116 1	3 8.0 0 4 6.7 5 5 7 5.5 7 4 0 5.6 6 3 7 2 4 6 3 6 8.5 4 3	9 25 85 35 12 23 13 13 20	8.466 10.304 9.077 8.085 8.958 6.8525 5.3330 6.423 8.360
	445 446 447 449 5523	347 277 340 417 1588	1823330127551 1222 121	5541905837 111212 1		1	327444006577 127	154 94 143 1254 120	7 55234145	377749 23334 188	337 2649 3394 175 288	3 6 4 1 2 3 5	33 33	145 149 19 18 48 115	3 2 2 8 3 3 0 0 2 1 4 2 2 8 2 7 8 3 1 2 8 1 1 2 5 3 7 1 3 6 3 4 0 0	15 7 11 7 14 12 5 10	5.840 5.714 4.772 3.528 5.071 4.283 2.640 4.852
	54 55 56 57 58 61	19 35 37 4	9 7 20 20 1	98 15 163 6	1.	1	19 35 36 4 6	9 3 18 28 3 6	1 13 2 4	18 35 36 4 6	18 9 35 35 4 6	1 2 7 2	4	7 12 15 3 2	26.71 29.41 26.26 30.00	5 6 13 14	5,200 10,200 3,938 4,000
5 6	1234567890	1837 322 31 262 294 50 327	7558 286 286 858 840 78	105 2 4 3 5 2 1 8	1 3	1 1 17	180 27 30 31 26 122 292 50 32	1 2 1 1	1 1 5	178 277 331 261 2950 1951 8	177 27 30 31 26 190 49 31 86	4	4	108232 45218	5 9.5 4 7 8.6 6 7 7.5 0 6 9.2 0	724656 22656 2267 287 280	8.947 9.629 9.7276 8.242 11.000 7.5326 8.1339 10.277
·	12 13 14 16 17 18 19 20 22	200 335 213 213 1135 45	19 18 26 27 19 16 10 13 41	21352553 4	1 1 1 1		20993540355 2093540355 203354	2 1 4	1	1992541335 2123122113	219825540375 22314			2 1 3 4 2 5 4 2 4 2	67.66 88.25 55.00 33.25 51.00	1772243 137392 138	12.08.64 13.29.5 12.06.2 9.69.2 11.116.9 10.877 12.850 10.476
	345678990 22223	132884198 224198	10 22 20 18 19 17 29 24	2 10 8 9 5 3	1 1 3		122 28 28 24 29 37	4 1 5 4 4		13287 2274095 2295	122 87 40 95 22 22 3	1		2 9 7 9 5 3	63.77 59.00 60.55 57.60 53.33 51.92	9 157 133 187 19	9.333 10.600 9.617 10.038 10.461 8.916 9,722 9.815
	renter - oo																

¹For renter - occupied dwelling units and vacant nonseasonal not dilapidated units, for rent.
¹For owner - occupied dwelling units and vacant nonseasonal not dilapidated units, for sale only.

Table 3.—CHARACTERISTICS OF HOUSING FOR CENSUS TRACTS, BY BLOCKS: 1950—Con.

		T	ll dwelling				All d	velling u ndition a ing facil	nits and	r	cupied dwe			Contra	et monthly	Value ³ of o	one-dwelling- structures
Census tract	Block	Total	Owner occupied	Renter occupied	Vacant non- seasonal not dilap., for rent or sale	and non- resident	Number reporting	No private bath or dilap.	No running water or dilap.	Total	Persons roor Number reporting		Occupied by non- white	Number reporting	Average monthly rent (dollars)	Number reporting	Average value (dollars)
56	31 32 33 37 39 40	24 26 11 16 55	16 18 2 11 39	7 8 8 5 16 3	-	1	24 26 10 16 52 4	1 4 7 2 7 4	1 7 3 4	23 26 10 16 55 4	23 25 10 15 4	3 5 1	6	7 8 3 3 14	4 4.8 5 5 2.8 7 3 4 .3 3 4 0 .3 3 3 6 .4 2	12 11 1 8 32 1	11083 8754 8437 5725
57	1 23 4	9 7 2 7	3 5	4 2 5		æ	9 7	6	4	7 7 7	7 7	1		4 2 4	4 0.0 0	2 5	5460
	4 5 6 7 8 9 10	16 34 21 11	10 15 14 8	4 6 19 7 3			16 34 20 10	4 5 7 3		16 34 21 11	16 34 20 11	2		4 6 18 7 3	3 4.5 0 3 8.1 6 4 1.2 7 3 3.0 0 4 5.0 0	1 8 12 14 6	5.875 7.250 11.428 5.033
	1234567890 111111111111111111111111111111111111	148 88 109 177 223 224	19 56 14 12 16 15 14 14	10 18 3 4 15 9 8 12 10	1		148 109 129 124 235 24	8 11 2 5 15 10 17 4	11 2 7 7	147 80 109 177 236 24	147 3 80 2 10 2 17 2 27 2 26 4	5 1 1 6 5 3 5	5 8 17 114 177 4	9 18 3 4 14 5 9 6 20 10	3 6.7 7 2 9.7 6 1 9.6 6 1 6.5 0 2 6.4 0 2 1 6.6 6 2 4 0.0 0 1 6.7 0	1 16 4 8 8 14 13 13	10.393 9.000 4.125 5.750 3.775 5.130 5.1308 4.700
	2234567890 223223	3292403335 3324341222	14142855591	218761187934	1 1 4 1 1	1 1	129 130 413 413 413 23 24	10 6 3 8 7 14 7 13 3 5	6 1 1 2 5 2 1	328 280 336 122 225	22800060225 5524551222	8 1 1 1 6 1 3	1	2 18655 1126 834	3 4.61 4 5.62 5 1.66 5 1.80 4 3.76 2 3.76 2 3.76 3 1.25 4 41.25	5 17 18 15 14 8 4 9	23.900 13.000 13.700 13.700 8.971 7.062 8.750 4.383 5.631
-	3123 353 354 356 357 359 40	4775249910666 32343232221	27 22 23 26 16 10 10 16 16	7 12 16 28 13 18 10 10			2751499056 52545222256	5 107 266 227 125	4 3 6 10 14 6 4	3275244 3231066 16	3752480065 34323221	2 37898697	24491956 2325125	7 10 10 10 10 10 10 10 10 10 10 10 10 10	5 2 2 8 3 7 7 7 0 2 2 3 3 7 1 4 3 2 7 2 1 9 2 2 2 5 5 0 3 6 8 8	22 26 12 15 11 15 15	1006 1146 9786 6286 3066 3483 3483 3380
	412 443 445 466 47 489 50	70865583779	6653 1068 1504	4335252 5252 1175		1	6986583579 1 123	3664777954	25 1313	10 8 15 15 13 27 37 9	10 8 6 15 8 13 27 37	2 1 4 1 1 4 5	5 9 7 6 5 1 8	431525 1165	17.00 16.33 26.60 31.00 38.09 36.81 40.20	66339368 153	2.416 2.200 3.000 3.744 4.916 6.100 3.500
	5555555555556	3276234666515	21 15 4 13 11 18 17 12 5	10 10 29 12 4 8 9 30	1	1	37623466555 22466555	149475545517	2 2 5	15623466555 22 2211	15623466555 22 2215	4 4 2 1	4 5	10 11 28 12 47 93	3830 3818 4000 36550 31348 4823 4823 5630	17 92 11 8 16 13 10	5.75 2 2 5.5 2 2 5.7 5 0 6 6 7 6 9 6 2 2 5 0
	623 645 667 667 669 71	18 9 17 11 41 18 21 21	96 94 11 21 10 16 11 11	9 3 7 3 19 8 7 9		1 1 1	18 17 17 139 18 22 21 27	142 8 164 162 148 19	4 1 2 1 1 1 2 1 3 4 3	1 9 6 7 1 1 0 8 3 1 7 1 4 1 8 3 1 7 2 2 7	189 167 110 110 123 17	1 1 3 7 1 9 1 4 4 6	162916138812316	6 2 7 3 17 6 7 9	18.00 35.85 23.66 28.17 19.33 22.85 13.00 17.60	95720784 110784 1498	3.0 2 4 2 0 3 3 4 4 2 0 3 3 5 4 2 3 3 5 3 3 3 3 3 3 3 3 3 3 3 3 3 3 3 3
	723 774 775 776 777	36 386 25 321 221	19 23 17 25 20 16	17 19 3 7 6 9	1		35 36 25 28 29 21	26 19 12 12 24 20 15	3 6 22 18 15	368 864 839 81	3364 264 289 21	6 7 3 7 2 3	35 21 11 28 28 21	171828394	1511 28.61 21.87 20.33 21.22 16.00	14 15 21 13 24 18 15	3,600 1,850 9,59 8,49,8 8,96 3,26 6

For renter - occupied dwelling units and vacant nonseasonal not dilapidated units for rent. For owner - occupied dwelling units and vacant nonseasonal not dilapidated units for sale only.

Table 3.—CHARACTERISTICS OF HOUSING FOR CENSUS TRACTS, BY BLOCKS: 1950—Con.

		Λ	ll dwelling ar	units by o	ecupancy		j by co	welling u indition a	and :	'=n.wi=_mri.	cupied dwe		its	Contra	et monthly rent ¹		one-dwelling-
Census tract	Block				Vacant non-	Other	Pidido	No	No		Persons				Average		Avorage
brace.		Total	Owner occupied	Renter occupied	seasonal not dilap., for rent or sale	vacant and non- resident	Number reporting	private bath or dilap.	running water or dilap.	Total	Number reporting	1.51 or more	Occupied by non- white	Number reporting	monthly rent (dollars)	Number reporting	Average value (dollars)
58	1234567890	208 918 531 422 970	9 36 6 8 6 6 38 36	15128136574 1512536574	1	1	2678 1282 1428 1428 862	96010552211 1511	4 2 4 1 2 2 3 7 2 7 2 7 2 7 3 2 7 3	2898831215142970	288882122142142964	94 10 11 91 18	1 30 15 51 11 70 25	6897035463 15 85 3153	21342 36342 39437 1129694 28450 28450 28451 2844	565 25 1635 275 28	10.400 5.307 8.166 4.166 9.000 7.060 4.640 6.360
	11 12 13 14 15 16 17	42 25 116 32 47 64 69	13 60 22 25 32 17	29 19 56 10 21 29 51	1 3 1		29 25 105 47 69	10 19 18 14 28 32 54	10 13 11 7 8 4 48	42 25 116 32 46 61 68	39 25 105 32 46 61 68	11 8 7 4 4		28 19 54 20 30 52	1 4.50 2 0.8 4 3 3.0 9 2 2.0 0 3 0.4 5 3 8.4 6 2 3.0 3	9 42 18 17 18 12	3,777 4,500 4,966 3,522 4,600 5,433 10,500
- -	19 20 21 22 23	18 62 50 58 33	13 30 29 18 15	5 31 18 38 17	1 2 2 1	1	18 62 50 57 33.	13 26 5 38 21	12 20	18 61 47 56 32	18 61 47 55 32	3 5 1 5 4	1	28 20 39 14	33.00 38.03 36.50 29.89 34.50	12 22 19 9	3,450 5,472 6,926 6,222 8,200
	24 26 27 28 29 30	28 22 77 26 13 18	18 14 18 21 12 9	10 8 59 5 1 9			27 21 75 26 13 18	11 22 2 5	8 3 9 5	28 22 77 26 13 18	28 22 77 26 13 18	2 1 6 2	4	10 8 58 4 1 9	3 2.3 0 3 7.8 7 5 6.6 7 8 0.0 0 3 3.3 3	15 14 10 20 11 8	4.026 4.635 8.800 9.475 8.227 5.687
59	1 2 3 4 5 6 7 8 9	7246576737575765	1773150 1150113883	571152555567 2312457	1 1	1 1533	7 2 4 6 5 7 6 6 2 7 0 5 7 6 6 2 7 6	5742889230 312889230	21 2 12 10 8 26 10	7 2 4 4 5 7 5 5 6 8 4 7 6 0	70344 88575568 4749	5 1 2 6 3 6 1 5 2	15577229 22	517 114 123 123 124 35	37.78 425.50 37.55 37.66 37.86 37.86 38.88 34.31	75 199 187 1189	8,785 9,7836 7,833 5,458 5,933 5,635 10,500
	11 12 13 14 15 17 18 19 20	66 48 337 55 55 47 55 53 0	34 22 18 129 129 134 137	3265578 112123603	2		5836856420 6438534553	2358534823	2 1 6 7 2	668 337 555 47 553 653	66 48 37 53 63 45 53 45 53 9	3 6 1 4 2 2 1 8 1	1 2	3153 1274 1227 1237 1127	38.45 37.84 31.00 481.14 295.7 410.70 361.7 40.90	19 18 16 13 13 15 15	8,166 6,1416 6,538 7,500 8,500 7,900 8,500 7,900 5,60
	212 233 245 2289 2289 30	415 304 848 2318 2413	21 17 17 45 12 10 15 29	20 17 13 11 11 16 16	1		450 483 883 8813 413	15 9 4 15 4 9 10 17 15 2	42 1 66812	41 330 88 88 31 82 41 31	41 34 30 83 87 23 18 31 41	1 1 1 3 4 8 5	9 4 3	18 16 12 36 11 18 16 16 13	38.68 4625 38.54 25.37 28.00 28.50 28.50 28.50 28.50	1432 1233 132 159	6.092 5.715 5.834 5.838 5.638 3.638 5.658 5.644
	312 334 335 335 337 339 40	890746620074326074	162 534 25 111 335 22	1360 3317 1150 3224	1 6 1 1 3		28877362973 2297343	11 22 15 16 20 5 6 18 13	5 1 3 1	288465 645 22776 5546	27 88 646 35 26 25 56 46	226191	24	11 37 31 19 18 14 11 24 23	39.05 39.05 39.05 41.47 31.27 46.45 32.95 40.47	2744588223 211 221	7,916 6,051 5,975 5,750 11,000 6,063 6,550 5,730
	423 445 445 447 48	638 44 563 6371 2	38 28 28 25 30 20 18	25 10 16 11 32 11 19	1 2	1	638 444 361 337 21	9 16 20 22 8 9 10	1 6 8 14	63 38 44 36 62 31 37 18	63 38 44 36 61 30 37 18	2 2 2	1	25 10 12 10 31 12 16	29.70 37.70 41.41 35.70 42.38 36.00 42.27	2229 25229 255 1214	5.088 7.059 6.636 6.7631 6.833 7.533
60	123457	29 336 27 27 27	21 20 20 17 23 22	8 12 6 8 5	8	1	27255 2725 2726	5 1 4 4 10	10	29 32 26 25 23 27	29 23 25 25 26 26	3 1 1 4 3	1 7 2 4 2 3 2 4	7 11 5 8	6 0.0 0 5 8.5 4 5 3.0 0 2 4.2 5 2 9.7 5	15 11 17 15 22 14	7.800 7.472 6.470 7.113 12,300 9.042

Por renter - occupied dwelling units and vacant nonseasonal not dilapidated units, for rent.

For owner - occupied dwelling units and vacant nonseasonal not dilapidated units, for sale only.

-CHARACTERISTICS OF HOUSING FOR CENSUS TRACTS, BY BLOCKS: 1950—Con.

	13		l dwelling i	units by oc		~ O1	All dv by co	relling un	nits nd		upied dwel		,	Contrac	t monthly	Value ² of or	ne-dwelling- ructures
Census tract	Block	Total	Owner occupied	d tenure Renter	Vacant non- seasonal not dilap.,	Other vacant and	plumb Number reporting	No private bath or	No running water or	Total	Persons room Number	1.51	Occupied by non- white	Number reporting	Average monthly rent (dollars)	Number reporting	Average value (dollars)
60	8	37	3 4	3		non- resident	36	dilap.	dilap.	37	reporting	or more	37	3	2 2.0 0 2 5.2 5	32 14	4,596 3,198
80	10 11 12 13 14	18 30 15 20 31 16	14 19 10 20 25 13	11 5 6 3 2			36 18 30 15 20 31 15	14 18	1 4	18 30 15 20 31 16	18 30 15 20 31 16	682 266	18 28 15 20 31	1 0 1 5 6 3 2	2 2.9 0 3 0.8 0 3 1.1 6 2 5.0 0	16 10 20 23 7	3.618 6.350 6.090 5.647 3.585 2.416
	17 18 19 20 21	10 13 8 15 37	8 6 9 86	5 1 5 11	1	1	10 13 8 15 37	10 6 11 11	5 1 1 6 2	10 13 7 14 37 17	10 13 7 14 36 17	3 1 2 6 1	10 13 7 10 5	5 1 1 1 1 2	2020 9.40 34.72	7 6 9 21 12	2.114 2.250 2.955 6.476 8.166
	2 2 2 3 2 4 2 5 2 6 2 7 2 8	17 33 25 39 37 36	15 27 15 22 28 34	2 4 9 14 9	3	1	173 259 36 36	18 27 29	6 5 9 7	31 24 36 37 36	31 24 36 36 35	5 5 11 3	24 32 37	1 2 9 2	1 5.7 5 2 2.3 3 2 0.5 0 1 4.5 5	26 11 20 20 3	5,273 3,545 4,666 3,240 5,853
	29 30 33 33 33 35 36	20 17 34 29 17 19 4	143 253 253 1114	646526	1	2 2	19 17 34 28 17 18	15 10 20 2 8 9 2	832115	20 17 31 28 17 17	20 17 31 28 17 17	5 3 1.1 8 3 4	30 26 17	645525	1933 21.50 24.00 27.20 33.00	131 18 15 17 4	3,769 4,754 3,488 4,400 5,300 4,750
61	23 44 55	36 46 25 39	17 25 18 14	18 31 6 25	1 1		36 46 25 39	27 11 7 24	1 4 3 4 4	35 46 24 39	3 4 4 6 2 4 3 9	1 0 3 1 1	21	1 9 2 0 6 2 4	1 5.57 2 6.55 1 5.66 1 5.25	11 21 16 13	4.936 4.928 4.031 4.007
	6 7 8 9 10 11	10 16 17 18 36	1 13 13 18 28	9 3 3 7	1	1	10 16 17 18 36	6 3 4 2 4	1 1 2 2	10 16 16 18 35	10 16 16 18 35	3 2 1	16	8 2 4 7	20.00 19.50 25.85	12 12 17 24	5,933 6,916 6,152 5,854
	123578911223 2234	392 150 105 100 229	2 3 6 7 0 7 7 5 8 6	15653 15135 133	1	1	39 12 59 35 10 22 9	14 33 49 46 419 5	1 6 1	38 125 1035 1010 219	37 12 5 10 35 10 21 21	101111111111111111111111111111111111111	10 35 8 10 10	156533135523 13523	18.60 28.50 19.00 16.00 23.07 15.33 12.80 14.25 13.00	7	6.36 3 3 5 8 8 3 1 0 6 6 3 5 8 4 7 6 6 6 5 3 8 0 0 6 6 5 3 8 0 0 6 6 6 6 6 6 6 6 6 6 6 6 6 6 6 6 6
	25 26 27	2 2 2 6	12	10			22	10	1 2	22	22		ì	10	17.70	12	4,333
	28 29 30 31	8 17 13 12	14 7 7	1 3 5 5		1	7 17 12 12	1 5 2 5	2 1	8 17 12 12	17 12	1	8	3 3	1 4.66 4 0.00 1 2.00	1 4 7	3.626 6.42 12.07 5.42
62	2 3 4 5 6 7	24 27 35 46 27 19	12 12 13 20	13 14 20 26 26 10	1 1	1 2	2 4 2 7 3 5 4 4 2 6 1 8	8 7 15 15 6 10	1 4	24 26 33 46 26 18	33 45 26		1 1 1 1 5 5	17 26 26	41.58 38.14 46.82 41.07 41.07 28.36	5 9	6,31 7,50 8,90 8,11 6,05
	8 9 10 11	126 26 52	63 13 29	62 13 18	4	1	122 23 50	8 4 2 0 2 3	482	125 26 47	2 5	1 .	7 111	55 12 20	1 6.23 2 2.83 3 9.60	13	3,81 3,58 8,87
	12 13 14 15 16 17 18 19 20 21	8338 1036 234 233 11	13 15	49 43 55 84 10 11 18	1	1	5 2 7 1 0	30 8 28 8	1	752 528 10 21 63 23 11	52 8 10 21 6 22 24 33		7 2 2 2	43 5 9 4 10	4 4.68 4 4.88 3 9.00 5 0.60 3 1 0.75 4 4.30 4 4 0.75	1 1 3 3 4 8 8 6 7 7 10	10.95 4.53 8.25 10.25 8.78 8.76 7.66
	234556789	37 44 20 35 62 47 37 28	11 19 10 14 22 28	26 20 10 20 37 18	5 1 1 1 3	2	36 41 19 35	24 19 16 18 30	3 5 2 2	37 39 20 34 59	37 39 20 34 59		3 4 2 2 1 5 1 1 1 1	26 21 10 19	3 6.5 0 3 5.3 8 1 5.8 0 3 6.2 1 4 2.8 4 4 9.7 9	5 8 6 1 9 10 4 23	8,80 7,25 2,75 7,35 8,55 9,63 8,32

For renter - occupied dwelling units and vacant nonseasonal not dilapidated units for rent.
For owner - occupied dwelling units and vacant nonseasonal not dilapidated units for sale only.

Table 3.—CHARACTERISTICS OF HOUSING FOR CENSUS TRACTS, BY BLOCKS: 1950—Con.

			ll dwelling			·	All d	welling u	nits ınd	 	supied dwe			Contra	ct monthly	Value* of o	one-dwelling- tructures
Census tract	Block	Total	Owner occupied	Renter occupied	Vacant non- seasonal not dilap., for rent or sale	Other vacant and non- resident	Number reporting	No private	No running water or dilap.	Total	Persons roor Number reporting		Occupied by non- white	Number reporting	Average monthly rent (dollars)	Number reporting	Average value (dollars)
62	301 332 334 334 336 339 40	332043065899	2222105954 2222105954	1169 1949 6 935	1	1	3420 3404 192 189 137	1.3 7.2 4.2 3	1 1	351 339 330 26 188 319	509930558 533388 131	1 1 3	1	1158384 714	3923300 46180055 3885 4170 45170	9725974799 111291199	89,33,4430 99,33,4430 99,00,7,7,821 10,943,61 10,14
	412 43 445 445 466 47 48 49 50	1894 1987 1987 1335	14199 120548990	3 8 15 5 8 11 14 4 4 5	1 2 1 1		13449878335 1341334335	2 4 12 2 7 6	1	179447868235	16944 178 368 113 35	1	2	384 1464 1214 14334	61.66 57.98 57.98 54.485 61.71 43.00 69.50	11799686877 122 122 227	11727 95342 93455 101666 99788 13788 91537 10005
	51 52 53	25 39 59	16 35 37	9 4 19	г	1.	25 39 57	1 2 2	1 2	25 39 56	25 39 56	1	1	9 3 19	7 4.4 4 6 5.6 6 4 8.6 8	14 33 28	9.857 10.378 13.982
63	23567890112	1865 395 451 217 473 87	2156121297 311297	1650 303 139 85 114 30	1 2		1 6 4 9 4 4 1 0 5 5 3 7 4 4 5 7 8 7	16 34 34 14 21	1548 28	18655 441 1973 447	17649 441 421 4437	5 5 13 2	16 34 1	1 2 1 1 1 1 2 1 1 2 1 1 2 1 1 2 1 2 1 1 2 1 2 1 1 2 1 2 1 1 1 2 1 1 1 2 1 1 1 2 1	11.81 11.60 14.04 45.83 38.66 45.70 41.00 49.42 44.96	35698379 R 223	2.666 6.4009 10.8111 8.4377 11.3911 110.384
	13 14 15 16 17 18 19 20 22	44 30 43 100 47 51 31 43 44 50	25 16 18 528 315 116 118 30	112548755560 112888	2	1 1 1	430307112 4007112 4440	1 1429551335	1 14 14 24 25	4403886101440 4534440	43028 4364 4364 4364 440	125 2188	1510 1510 402 43	11255665167 11267	07255363734 772534055734 5535963734	1 956087908	7,700 8,944 9,300 10,4728 7,285 4,211 3,940 10,17
	234567890132	11395997 1565947 25943	49 47 52 30 9 4 10 17 32	52465762520 110	1 2	1 1 1	12259556493	577 243 2153	1 5 1 1 15 11	1 2 2 3 7 7 7 5 6 5 9 2 4 2 2 4 2	1 088 287 4 5 6 5 9 4 1 2 2 3 4 1	215 14 55 14	3 6 1 24 25	57461 141662 1110	44.98 41.04 39.81 45.95 46.16 14.93 46.18 48.30	2 1 3 6 6 2 8 2 8 2 8 3 1 3 5	9.38 0 8.33 3 8.96 6 10.84 6 7.56 2 3.95 0 4.88 0
	3345 335 336 338 340 412	96555 2250 3648 329	50 111 26 151 23 23 14	45132729875	2	1 2 1	92459238139 233364339	19 16 18 13 13 13 2	1 1 2 3 1	95344 98238 36433 9	9227256452	33 BB BB BB	3	4 29 2 1 1 1 1 1 1 1 7 7 6 5	4 41 4 4 5.4 4 3 7.0 0 4 1.8 7 3 6.0 9 3 8.9 4 5 1.8 3 4 2.4 0	3 6 5 7 2 8 8 8 2 1 8 1 1 1 1	11111 10005 56851 8250 7722 7286 8790
	43 45 46 47	15 32 48 8	10 3 27 4	29 20 4	1		15 31 48 8	26 5 3	332	1 5 3 2 4 7 8	15 31 46 7	1 1 3 1		5 29 20 4	2 8.60 4 8.55 4 3.25 4 6.25	10 1 10 4	5,450 8,500 8,625
64	1274557890	6005 2005 3369 498 7215	41 19 17 33 231 8 16	8 11 18 43 26 57 19		2 1	6995459415 1133 4722	20 10 56 2 3 5	2 1 1	49 120 33 49 49 49 21 5	49053369215 4722	22 23	1	80 10 14 23 23 18	4 6.62 3 4.60 4 0.61 4 7.5 0 5 1.5 6 5 0.9 8 4 5 2.1 2	1 4 4 9 86 16 13 4	10.625 7.500 7.388 12.500 9.312 13.846 11.363
	11 12 13 14 15	23 21 26 2 28	16 16 12 20	5 5 14 6	1	1 2	23 21 26 28	7 1 7 5	1	21 21 26 26	21 21 26 26	2 1	3	4 4 14 5	23.75 50.00 51.07 77.40	8 10 5 13	15,525 11,500 8,500

¹For renter - occupied dwelling units and vacant nonseasonal not dilapidated units for rent. ²For owner - occupied dwelling units and vacant nonseasonal not dilapidated units, for sale only.

Table 3.-CHARACTERISTICS OF HOUSING FOR CENSUS TRACTS, BY BLOCKS: 1950-Con.

			l dwelling				All dy	velling u ndition a ing facili	nits nd		upied dwel		-		et monthly		ne-dwelling- tructures
Census tract	Block	Total	Owner occupied	Renter occupied	Vacant non- seasonal not dilap., for rent or sale	Other vacant and non- resident	Number reporting	No private	No running water or dilap.	Total	Persons room Number reporting		Occupied by non- white	Number reporting	Average monthly rent (dollars)	Number reporting	Ayerago value (dollars)
64	167 189 190 222 223 225	196688 288 769 2170 22	1479 1479 2247 152 152 425	37 77 401 218 668 7	8	2 1 1 2	12352869702 1522	5 3 1 2 1	1 2	12468759502 27729502	7167759502 1232272152		4 2 1 1	265MBBB6B5	79.83 65.00 49.25 56.55 58.56 61.00 73.00	7 12 24 20 13 41 20 30 13	22.714 16.916 15.104 16.45.38 13.719 13.916 12.750 14.461
	26 27 28 29 30	26 51 21 15 51	21 38 12 11 31	12 5 2 16	1	1 1 4 1 4	26 51 21 15 50	3 3 1 9	1 2 3	25 50 17 13 47	24 50 17 13 46		2	10 5 3 15	4 9.4 0 6 2.6 0 6 9.0 0 5 3.8 0	18 31 8 7 11	14,944 13,145 13,250 15,642 17,545
65	1 2 3 4 5	97 47 22 29	42 20 14 18	52 27 8 11	3		96 47 22 28	20	8	9 4 4 7 2 2 2 9	9 4 4 7 2 2 2 9	8 5	31 27	52 27 7 10	64.51 70.37 72.14 17.70	19 4 6 12	3.536 11.500 17.916 4.166
	5 7 8 9 10	10 8 31 26 24	7 20 20 18	3 5 11 6 6			10 8 31 24 23	4 6 20 18 18	1 2 6 14 11	10 8 31 26 24	10 8 31 24 24	1 2 4 7 8	8 7 29 25 24	24 11 5 5	2025 14.00 11.00 15.40	16 14 18	4,500 3,333 4,062 3,714 3,777
	11234567 11567 11890	2 36 27 25 26 37 36 37 31 34	1 15 20 196 323 20	35 26 10 5 1 142 14	22 2 1	1 19	36 27 25 26 376 36 15 34	38 5 3 15	1 1 2 1	367 255 255 338 314 34	367 255 259 336 344 34	1.2 3 2 4	8	35 26 10 5 140 2	7 5.65 7 5.19 7 4.40 8 0.00 6 6.72	1 15 19 8 179 33 138	12466 8873 8475 7063 6109 73694
	2123 456 22	2 11 32 11 40	2 17 5 6 32	15 6 3 5	3	2	11 32 11 11 39	9 23 10 11 12	2 1 2 2 3	11 32 11 37	11 32 11 9 37	5 4 3 2 8	37	9 14 6 3 6	15.00 15.07 1433 1133 17.33	14 2 5 31 28	3.400 2.100 4.212 5.489
	28 29 30	117 13 20	5 1 1 0 1 4	66 3 6			115 12 20	57 11 18	3	117	115	16 3 3	1 4 4 1 3 2 0	62 3 6	35.66 22.66 21.83	13	2.887 3.000
	3123345334533789940	19 16 9 6 21 43 12 4	13 67 9 75 7 41 10 3	6 3 9 2 1 14 2 2 1			19 16 9 6 21 43 12	18 7 10 8 6 17 12 4	5 2	199699613324 124	199 1699 8133 4432 4	4 1 5 2 2 2 6 6 5 3	9 6 21 43	639 2114231	31.56 28.00 20.44 11.78	1357975740013	3,0 6 0 3,4 6 0 5,0 8 6 3,2 6 0 3,2 6 0 3,2 6 0 3,2 6 0 4,0 3
	41 42 45 47 48	9 6 17 3 5	5 4 2	15 3 2	1	5	9 6 17 3 5	8 3 16 3 5	1 3 3	9 5 17 3 2	9 5 17 3 2	1 1 1 1 1 1	17	1 15 2 2	17.75 8.00	3 4 2	3.73: 2.65
66	12345789 10	53 22 25 18 17 7 3	21 14 15 10 8 9 1 1	3 2 8 1 0 8 5 8 6 2 1 5	1		44 21 25 18 11 17 63 27	5 1 6	1 1 4	53 22 25 18 17 7 36	53 21 25 18 13 17 36	1 1 1 1 1 1	1	32 10 7 37 62 15	8 4.1 5 5 3.4 2 4 0.4 0 3 3.4 2 3 5.0 0 3 7.5 7 2 5.0 0	14 8 12 8 5 7 1 15	10.80 737 6.51 6.12 5.90 7.71
	11 11456789001222	149691792689 53691792689	13 10109 1309 1309 1309 1212	18 486 1848 1148 13377 17	2		15368179288 5365179288 128612	1 28 117 1311 174 11	1 3 1	1567 1579 1579 1596 1792 189	149 159 367 177 272 189	11 11 12 12 12 12 12 12 12 12 12 12 12 1	1	157 486593 118 113 117 17	41.47 41.47 41.497 48.05 46.537 48.05 44.13 40.45 37.86 41.88	8 7 33 13 39 20 20 20	9.50 8.49 10.53 110.41 115.22 6.26 7.87
	23	3 0 3 9	9 18	19 21	1	1	2 8 3 9	16		2 B 3 9	28 39	8		19	4531 4894	5	5.70 10.58

For renter - occupied dwelling units and vacant nonseasonal not dilapidated units, for rent.
For owner - occupied dwelling units and vacant nonseasonal not dilapidated units, for sale only.

MEMPHIS, TENN.

Table 3.—CHARACTERISTICS OF HOUSING FOR CENSUS TRACTS, BY BLOCKS: 1950—Con.

	<u> </u>	Г	l dwelling	units by o			All dy	velling u	nits		upied dwel			Contra	t monthly	Value ² of o	ne-dwelling-
Census			a.n	d tenure	Vacant			ing facili	ties		Persons			1	rent ¹	unit s	ructures
tract	Block	Total	Owner occupied	Renter occupied	non- seasonal not dilap., for rent or sale	and non-	Number reporting	No private bath or dilap.	No running water or dilap.	Total	Number reporting		Occupied by non- white	Number reporting	Average monthly rent (dollars)	Number reporting	Average value (dollars)
65	25 27 28	44 164 2		44 164			40 164	9	8	44	42 164	2	2	33 163	26.56 60.55		
	333345 3335 337 337	16 22 25 19 30 23 42	9 8 10 12 9 20	14 15 7 20 14 21	1	1	16 20 25 19 30 22 42	4 9 11 5 9 8 19	2 7 1	152 25 19 23 41	15 22 25 19 29 21 41	3 1 1 3 2	2	6 13 14 6 20 13	3216 4438 4392 3800 4275 3161 3457	7 4 6 8 4 5	8214 8250 6750 6375 9375 6220
	38 39 40 41 42	33 41 50 31	15 16 19 11 2	17 25 31 19 7	1	1	33 41 47 31 7	12 23 8	5	32 41 50 30	32 41 46 30 7	1 2 1 2		17 25 29 19	37.00 42.36 34.00 30.15 56.56	11 9 11 7	6272 5622 5018 6642
	4 4 4 5 4 6 4 7 4 8	11 40 22 69 29	7 21 12 34 16	18 10 34 13	1 1	1	11 40 21 68 29	2 2 20 13	2 4 3	10 39 22 68 29	10 39 22 67 29	1 1 5 3		17 10 33 12	41.66 33.70 35.00 40.06 43.41	14 7 28 10	16.100 5.950 7.142 6.982 7.200
	49 50 51 55	22 44 168 51	10 23 18 12	12 21 147 37	1 1	2 1	22 44 166 51	1 4 1	4	22 44 165 49	22 44 164 49	6	3	11 21 143 35	43.63 4433 62.76 67.85	9 15 9 6	7,055 6,266 29,222 36,666
67	1 2	22	7	15			17	2		2 2 5	16	2	3	10	6 5.0 0	3	15.333
	3 4 6 7 8 9 10	108 247 66 35 25 15 39	8 4 0 1 1 0 2 1 1 2 2 1 2 2 1	2 2 4 6 16 110 18		2	106 234 64 35 23 159	27 13 12 44 33 7	12 12 33 30 3 1 22	106 247 655 255 139	106 247 645 23 159	8 1 5 12 8 9	38 21 17 65 35 13	21 5 15 10 10 15	4 4.5 7 2 0.3 3 1 5.2 0 1 6.0 0 2 8.7 0 4 2.3 3 1 2.7 3	71 18 11 48 23 11 11	7,061 4,411 3,254 3,155 3,223 4,836 3,36
	12 13 14 15	25 31 13 108	9 18 10 8	15 13 2 97	1 2	1	25 30 13 107	23 24 1 12	14 16 1 2 7	24 31 12 105	24 30 12 105	8 8 15	22 31 105 13	15 13 1 99 6	1686 1830 3481 1733	6 11 10 8 5	2.666 3.518 7.900 2.687 3.640
	16 17 19 20 21	13 7 10 17 16 25	7 2 5 14 7 14	5 5 3 9			1 3 7 10 17 16 25	10 7 6 9 10 11	7 1 1 1 3	10 17 16 25	10 17 16 25	15 3 3 2 4 1 2	10 17 16 25	5 4 2 9 11	1320 30.00 21.11 14.81	1 3 12 2 10	4,366 5,891 5,270
	3456789012 2222233555	8 2 2 3 1 4 4 4 5 2 2	400 15 14 15 23 140 14	39 11 9 65 1 57		5	82132044 222212122 21222	64 13 21 10 12 8	47 11 13 5	791 221 221 221 24 24 25 21 25 21	799 193 231 24 14 25 21	2 1 5 5 6 6 4 2 3	14	3 5 8 7 9 6 5 1 5 7	1594 2525 2114 2722 1856 1400 2420 27.85	3 18 3 3 3 1 1 5 1 1 3 7 4 1 4	3.100 6.250 3.7523 4.200 5.400 9.523 3.593 3.835
	334567899012 442	25225807944	19 7 11 7 16 14 17 15 11	64 117 160 138 22	1 1	1 1	2121222222244	18 10 20 17 16 22 23 10	11 13 2 2 15 21 5	25124 2124 227 227 223 233	25122 14820 27643 2843	4 8 8 2 2 3 9 5 2 1 0	10 22 13 20 26 28 24	10 10 10 9 8 21	1216 2356 1370 1937 2266 14700 1488 3712 3371	17 85 13 137 112 140	2,70 3,400 3,00 3,192 3,230 3,922 4,928 3,430
	4445 445 447 449 551	21 28 56 41 37 32 23	18 24 45 30 316 17 110	1 3 10 11 67 24 3	1	1	2861 2861 3732 3636	2 11 24 22 14 15 20 21	1 2 2	1275 1773 273 273 273 273 273 273	1975 1975 1975 1975 1975 1975 1975 1975	2 1 7 5 2 5 1 4 5 3	27 55 39 37 32 22	11 11 5 16 4 24	2254 2127 5180 2056 17.75 22.45	28 28 15 16 11 20	4043 38273 32273 5035 4035 5343 40850 4282
	E 5555555666 6	16 22 18 19 28 24 22 13 28 10 28 10 28 10 28 10 28 10 28 10 20 10 20 10 20 20 20 20 20 20 20 20 20 20 20 20 20	10 16111 153 1145 125 125 125 125 125 125 125	6 47 83 115 55 59 8		2	16 289984288080	11 99 11 17 17 14 59 106	23 21 1	20 18 19 28 4 22 19 30 810	20 18 19 28 24 22 19 308 10	32443222	20 18 19 28 24 22 18	466395559 1	2725 19.00 20.00 15.53 21.00 22.00 22.00 30.11 19.00	150 110 114 114 113 113 119	5.1.5700 4.7.500 3.4.4.207 4.4.207 4.0.02 4.0.02

For renter - occupied dwelling units and vacant nonseasonal not dilapidated units, for rent.
For owner - occupied dwelling units and vacant nonseasonal not dilapidated units, for sale only.

Table 3.—CHARACTERISTICS OF HOUSING FOR CENSUS TRACTS, BY BLOCKS: 1950—Con.

		A	ll dwelling ar	units by o	cupancy		by co	velling u ndition a ing facil	ınd	Occ	upled dwe	ling un	its	Contra	ct monthly rent ¹		ne-dwelling tructures
Census tract	Block	Total	Owner occupied	Renter occupied	Vacant non- seasonal not dilap., for rent or sale	Other vacant and non- resident	Number reporting	No private bath or dilap.	No running water or dilap.	Total	Persons room Number reporting		Occupied by non- white	Number reporting	Average monthly rent (dollars)	Number reporting	Average value (dollars)
67	645 667 667 669 771 773	327012 23322 3322 3322 3322 14	1561288211782 111782	19 46 8 139 112 110 116	1 1 2	22 23	553509265378 22322223222 13	57734221120 12212222	3202 1677 10 1	327 327 331 229 228 228 14	340 240 2311 2249 2288 249	71395531136	31223114786 312232222	1 9 4 6 7 0 9 4 1 1 1 1 0 6 1 1 1 1 1 1 1 1 1 1 1 1 1 1	26750 288.000 1136.44 1174.75 1134.48 1139.1 134.3	11 15 18 21 10 115 17 10	4.2.7.9.3.1.9.5.6.8 4.3.2.9.5.6.8 4.3.2.9.5.8.3.9.8.3.9.9.8.3.9.9.8.3.9.9.8.3.9.9.8.3.9.9.8.3.9.9.9.9
68	1 2 3 4 5 6 7 8 9 10	20 164 240 392 511 137	15 10 10 28 30 30 11 37	5749 1194 220	5	1	1854289941137	1 4 9 8 8 8 6 2 3 8 8 1 1 1	23	2064999213351137	20 164 19 389 491 1137	33 46 109 101 29	2064 1197 33510 117	5649073889	2 4.4 0 2 5.0 0 1 9.7 5 2 4.0 0 3 7.5 0 2 2.3 8 2 6.5 5	14 99 87 27 26 34 10	2.57 4.01 4.00 4.41 54.43 4.33 4.33 4.35 4.80
	11 12 13 14 15 16 17 19 20	1182 429 1183 429 1189 55	10 17 16 17 19 35 10 27 18 43	1 1 6 3 1 2 1 2 1 2 1 1 1 1 1 1 1 1 1 1 1 1 1	1	2 1	1182 407 60 335 55	10 9 34 16 36 1 6 1	2 1 1 3	11824096403394	11 18 22 32 64 10 33 54	35 35 157 121 399	118 220 406 377 379 54	1 1 2 2 3 2 1 2 1 2 2 1 2 2 2	21.66 13.30 18.37 21.80 23.45 24.60 27.50	7 16 13 16 15 31 25 25 41	4.026 4.967 5.773 2.81 2.99 4.402 4.403
	22 23 24 25 26 27 28 29 30	24 225 433 147 127 45	16 19 50 40 31 102 4	84452314409 213	1 5 1	1 1 1 1 2 1 1 1 1	24151334594 12344 1234	20 16 15 15 8	1 1 4	24035523552345934593	24035523543344493 12334	6 3 11 6 3 8	24 16 22 31 37 42	833322 200 214	16.50 16.33 29.33 90.00 58.33 29.30	15 18 47 40 30 10 87 20	2.55 2.26 2.63 1.080 9.47 9.84 9.29 4.26
	32 33 34 35 36	92 2 14 72 37	40 13 66 7	48 1 4 26	4	2 4	91 14 71 33	4 1 26	1	88 14 70 33	88 14 70 33	10 1 1 15	4 0 1	48 1 2 26	47.81 23.69	24 12 55 4	7,59 10,79 9,21 20,50
69	1 2 3 4 5 6 7 8 9 10	5461 221 108 188 188 198	40 18 20 98 17 177 1739	23 1 8 1 1 1 1 1 2 9	1		6851878898 1298	3 1	3 1	636 221 188 188 188 188 188	52 26 18 9 18 27 19	1		22 12 7 1 1 1 2 8	47.56 47.00 51.50	4 32 17 17 8 8 17 216 34	7.75 1.00.3 9.41 8.43 7.93 8.425 9.87 1.03
	123 113 115 118 118 118 118 118 118 118 118 118	19009636698 4836698	10076915059 10076915059	3 3 5 8 1 3 4 3	1		190 230 244 336 469 31	5		19009556592 423423	190 309 443 35 448 32			3 3352 1333	63.33 69.33 38.33 57.00 78.33 113.33 50.66	14055460288488	850 1056 9064 9068 9068 9068 9068 9068
	2345678901	215209511997 242341597	11 15 15 15 15 15 15 15 15 15 15 15 15 1	3254244367	2	1 1 1	21 15 21 40 29 34 39 52 96	22 936	1 6	21500 4094 401 597	21 15 20 40 28 34 40 50 9	2 2 1	1	1 17 3 2 1 3 24 4	7 6.66 4 2.41 6 8.33 5 9.66 3 9.9 5 5 2.00	14 34 35 30 30 31 1	9,21 7,85 8,5 9,26 8,43 8,5 1
	32 33 34 35 36 37	49 336 14 40 42	27 26 29 11 38 31	21 7 7 3 1	1	1	49 32 36 14 40 42	8	8	48 33 36 14 39 41	48 33 36 14 39 40	1 6		22 5 7 3 1	5 4.1 8 3 9.8 0 5 3.4 2 6 9.0 0	12 25 14 10 39 31	7.2 3 7.4 1 7.3 3 6.8 7 6.8 4 8.8 9

MEMPHIS, TENN.

Table 3.—CHARACTERISTICS OF HOUSING FOR CENSUS TRACTS, BY BLOCKS: 1950—Con.

		Al	l dwelling s	units by or d tenure	cupancy		by co	velling us ndition s ing facili	nd	Occ	upied dwe	lling un	its		et monthly rent [‡]	Value ² of o	ne-dwelling- ructures
Census tract	Block	Total	Owner occupied	Renter occupied	Vacant non- seasonal not dilap., for rent or sale	Other vacant and non- resident	Number reporting	No private bath or dilap.	No running water or dilap.	Total	Persons roor Number reporting		Occupied by non- white	Number reporting	Average monthly rent (dollars)	Number reporting	Average value (dollars)
6 9	3990 411 423 445 447 48	9631183064 1434583064 3 1	819556R9RR 6	1435682111428 3		1 1	195279 4469 4405 405 19	11 5 2 2 1	1	1952 3411 558 330 446 346 1	18 44 31 40 51 28 30 40 46 34	1 4 1 1 1 1	1	14346 132 3	55.00 26.66 56.25 71.66 51.66	17 407 271 411 24 33 428 14	9.45.25 9.4
70	1234567890	623 47 24 29 36 159 240	23669997110007	39 23 20 15 97 39 7	1 1 2 1 2 1 2	4 1	660 665 239 365 237 287 40	12 12 4 4 10 4 11 2 14	1 ,2 ,1	65 4 6 4 8 8 3 4 4 9 8 7 6 8 8 3 6	618628 428344 227 276	2312	2 1	403 193 164 97 17	53032 5411515 5411515 57550 57550 6519	12596549654 111111	10.333 10.228 11.426 8.166 9.300 7.250 7.955 9.037 9.037 8.442
	1245678901	6263 28777 37659	4192026259 422263 542	14445 145199 110	1 1 1	2 1 1 1	60538664726659	2 6 1 7 1 2 19 9	1 6 1	585377747 2777747 377614	58 24 43 27 73 73 61 63 39	1 1 1 3 1	2	15 42 12 13 18 16	400060 400560 755 40055 555 4055 4055 4056	5879306834 11153 4324	1 2 4 6 6 4 1 1 0 2 2 3 6 1 1 0 3 3 6 3 1 1 2 1 1 3 3 6 3 3 1 2 1 6 2 0 6 7 8 9 9 5
	223456789901	32768248 555428 661	2 3 6 4 2 5 7 4 0 5 5 4 3 2 2 3 5 4 5 4 5 5 5 5 5 5 6 6 6 6 6 6 6 6 6 6	8 1 2 5 7 7 4 7 5 7 1 7 2 5 7 1 7	1	1 2	3276824872 55428721	1 2 4 2 9 11	1 2 2	317672267 267248 27066	317 267 550 448 277 600	1 2	1	8 1 2 3 7 7 4 6 6 4 1 6	5 9.0 0 6 3.6 6 5 22.1 4 6 8.7 1 4 9.5 0 6 6.6 6 4 3.0 6	2063991555582	10,9231 9,82817 9,8280 9,8280 9,2800 9,2853 8,4871
	3 & 3 3	2 6 2 8	18 21	8 7			26 28	5		26	26 28	1		8 5	32.75 44.80	15	6.960 8.070
71	5678910111 1141515	10 17 28 17 11 7 8 5 10 12	53 18 15 17 75 10 18	1008	3	1	10787117850212	2 3	1	8 17 28 17 11 7 5 10 12	8 17 28 17 11 7 5 10 12	1 2	4	5282	165.00 105.87	8 8 13 11 6 7 5 10	27.687 29.007 29.3007 32.8666 28.2000 41.000 47.500
	1789012 232 235 267	78 13 19 18 10 30 87	46 10 513 75 24 77	3 4 3 2 6 1	1 1	1 1	7 8 13 91 18 10 30 8 7	2 1 1 2		6 8 12 90 17 7 30 8 7	4 8 12 90 17 97 30 8	1		1 1 39 4 3 1 4	66.46 68.75 71.66 57.75	11 6 5	43.333 28.7500 12.7701 8.790 9.2800 15.55140 270
	30	7 3 15	5 2 9	1 1 4		1 2	7 3 14	1		6 3 13	6 3 12	1	1 2			4 1 3	38.000 40.000
	35 37 38 39 40 41 42 43	26 132 60 37 31 12	191 108 333 28	5 30 22 2 2 9	į	1	26 130 55 37 30 12	11	2	25 131 60 35 31 12	5 6 3 5 2 9	3	1 2 5	28 18 13 4	60.00 73.05 60.00 54.00	27 31 13 6	36.076 95.07 12.296 21.919 11.461 9.833
	4 4 4 5 4 6	57 57 59	33	22 13 13	1		5 6 5 7 5 8	\$ 5 \$	1	5 5 5 7 5 9	57	'	L	21 12 13	56.61	38	8.384 8.456 8.973
	47 48 49 50	28 58 21	23 46	5			28 57 21	4	-	2 B 5 8 2 1	58	1	16	11	57.81	. 42	8.309 8.654 5.166

For renter - occupied dwelling units and vacant nonseasonal not dilapidated units, for rent.
For owner - occupied dwelling units and vacant nonseasonal not dilapidated units, for sale only.

Table 3.—CHARACTERISTICS OF HOUSING FOR CENSUS TRACTS, BY BLOCKS: 1950—Con.

	<u> </u>		ll dwelling				All dy	velling u ndition s ing facil	nits nd		upied dwe				et monthly rent ¹	Value of o	ne-dwelling- tructures
Census tract	Block	Total	Owner occupied	Renter occupied	Vacant non- seasonal not dilap., for rent or sale	Other vacant and non- resident	Number reporting	No private bath or dilap.	No running water or dilap.	Total	Persons room Number reporting		Occupied by non- white	Number reporting	Average monthly rent (dollars)	Number reporting	Average value (dollars)
72	123456789 10	246 246 232 357 202 121 8	210 228 280 648 1129 15	3614122 23	1		23632 3307 6202 1218	3 1 1 2	1	246323160 231622318	23632 44323 33150 2118	3	1 1	25 14 13 2	57.60 60.75 69.33	8985985295 131226111	165884 14555 119855 11987 10544 10633 9844 7800
	11 12 13 14 15 16 17 18 19 20	160 400 388 377 217 249	147 396 336 3314 248 28	2 1 2 2 4 3 1 8	2	1	160 209 338 377 177 219 497	1 1 1 5	1 1	16 17 40 38 37 17 21 49	16 17 338 37 37 17 21 485	1	1 3	1 2 1 12	59.16	14 116 37 33 33 21 48 20	7,435 8,348 12,7473 12,5465 12,5907 123,907 145,07 145,07 145,07 145,07 145,07
	21 22 23 24 25 26 27 28 29 30	8 1 1 5 5 0 1 5 5 5 6 4 5 5 6 4	73 42 44 42 13 27 44 42 48	7 13 59 12 29 15 14	12	1 1 1	78 560 550 289 578 563	3 2 1 2 8	1	8 0 5 5 9 1 5 2 5 5 5 5 5 6	77 559 51 25 28 57 62	2 1	1 1	5 1145 1029 153	60.60 58.00 68.75 87.80 60.90 61.44 62.13 39.38	7 5 5 5 5 5 5 5 5 5 5 5 5 5 5 5 5 5 5 5	12.09 4 12.347 12.727 20.860 10.832 11.025 11.462
	31 32 33	53 60 42	39 38 18	14 20 23		2	5 3 6 0 4 2	2 2 6	1	5 3 5 8 4 1	53 56 41	2	1 3	13 17 20	62.59 52.47 45.60	36 24 11	10,569 12,145 11,681
7 3	123 45 67 89 10	729 111 1211 444 510 116 400 28	599 1134 422 1373 1373	12 9 108 39 8 4 4 3	1	1 1 4	72 57 11 121 44 50 40 16 38 28	1 1 4 1 4	1 1 4	71 58 11 121 43 50 36 16 40 26	718 111 1213 499 366 138	2	3 1 1 2 2	1069 5135 1321	7 0.0 0 9 6.8 8 9 7.7 7 9 8.3 0 6 3.0 0 8 0.0 0	3612 4411 79903	25,5656 20,5656 20,5656 21,265 21,26,25 15,9506 15,462 126,021
	112 113 114 115 1167 1189 120	27 339 88 28 34 10 28 32	217 226 128 259 171 18	24 12 74 10 7 18 17 14	3 1 1 2 1	1	27 338 887 31 257 31	11		23186820582 82310582 233	231 318 888 239 248 28	1	2 1 1	11 73 10 7 18 17 14	81.25 61.81 18.52 58.80 55.0 51.87 52.23 58.57	21 25 21 12 15 21 8 14 17	34.945 113.258 14.558 14.565 112.057 112.057 112.057 112.057 112.057 112.057 112.057 112.057
74	1 2 3 4 5 6 7 8 9	259 231 338 441 438 553	22531182 233333215 33333333	3 4 8 2 11 10 7 23 24	1	1	259 31 338 431 357 37	2 2 7 15 15	3 1 1	2231383147272 2333333333333333333333333333333333	2913382 23333421 25353	1 1 1 1 5		24 7 2 11 10 20 22	6 0.0 0 5 7.7 1 5 4.6 3 4 9.5 0 5 7.0 0 3 9.4 5 4 0.5 0	22109586423	9.68 5 10.48 5 10.48 5 8.17 7 6.55 7 7.50
	11 12 13 14 15 16 17 18 19 20	121 333 24 35 38 38 38 38 38	129 163 163 28 18 18 25 33	2 16 11 4 7 10 4 4 2		1	12 30 33 23 35 28 38 29 35	10 12 2	4 1	13124858895 288995	121 332 338 328 328 329 325	1 1 1	1	1 14 10 27 9 4 4	47.35 42.90 51.57 56.11 55.25 73.75	1254 7454 2135 1353	1 0.0 4 1 9.5 3 5 1 0.4 2 5 1 6.2 5 9.5 5 9.5 6 9.6 1 8.6 2 1
	22 22 23 24 25 26 27 28 29 30	37 340 38 16 18 45 28 88 37	320 337 332 158 278 278 731	4 4 3 5 1 18 10 15 5	2	1	37 34 40 38 16 18 438 88 37	3 2 8 3 7	1 3 1	364 370 168 458 286 36	364 370 3168 3168 438 836 836	1 1 1	1	4 4 3 6 1 1 6 10 12 5	67.50 53.75 50.00 81.16 45.68 51.70 58.20	29 33 33 11 12 16 72 8	9.0772 9.0772 9.09.29 9.09.35 9.5572 9.5572

¹For renter - occupied dwelling units and vacant nonseasonal not dilapidated units, for rent.
²For owner - occupied dwelling units and vacant nonseasonal not dilapidated units, for sale only.

MEMPHIS, TENN.

Table 3.—CHARACTERISTICS OF HOUSING FOR CENSUS TRACTS, BY BLOCKS: 1950—Con.

				units by oc			All dv	velling ur	nite						1930 — CO et monthly	<u> </u>	ne-dwelling-
			an	d tenure		· I	by co plumb	ndition a ing facili	nd ties	Occ	upled dwel	<u> </u>	ts		rent ⁱ		ructures
Census tract	Block	Total	Owner occupied	Renter occupied	Vacant non- seasonal not dilap., for rent or sale	Other vacant and non- resident	Number reporting	No private bath or dilap.	No running water or dilap.	Total	Persons roon Number reporting		Occupied by non- white	Number reporting	Average monthly rent (dollars)	Number reporting	Average value (dollars)
74	1234567890 33333333333333	56677770707075	47812912270111	9 8 6 8 6 4 4 4	1 5 2	1 1	566557 3370 3370 3370 335	63 23 65	2	566 577 337 231 1055 25	556677831055 31055	1		8568665 45	4737 36833 7590 68836 4840 5375 8333	40 37 27 23 28 19 23 10 28	9.712 8.478 10.262 8.721 8.642 8.642 8.695 9.710 8.884
	41 42 43	25 32 31	2 4 2 3 2 6	1 8 4	1 1		25 32 31	3	1	25 31 30	25 31 30	2	-	1 8 4	5 2.5 0 5 3.7 5	23 21 22	8,778 8,766 9,227
75	1 2 3 5 6 7 8 9 10 11	855 33 68 187 10 2	51 17 21 37 24 33	26 7 11 23 11 3 6	В	1	855 323 68 187 10	22 13 32 3 6 13 2 4	962356211	77 24 32 36 18 27 9	77 24 31 36 18 27 9	8 12 2 3 4	į.	23 10 13 10 13 6	32.78 39.00 11.90 14.00 23.90 54.66 24.50	37 11 17 13 4 24 24	6.08 1 4.836 2.329 3.566 6.625 7.983 3.666
	12 13 14 15 16 17 18	32 41 37 15 61 23 28	14 35 32 14 52 22	16 5 4 1 8 1	1 1	2	31 41 35 59 23 28	12	3	30 40 36 15 60 23	30 40 35 15 57 23	5		15 5 4 1 7 1	35.06 62.40 40.00 46.14	10 34 31 13 50 21	6430 8450 7803 7307 8580 9,923
	20	24 36 29	21 35 27	1 2	1		24 36 28			23 36 29 16	23 36 29 16	1		1 2 1 2		21 35 27 16	9.238 9.414 10.281 8.512
	23	16	16				16			10	10						
76	1	5.5	1	8 0		1	5.5	81	15	21	21	6	20	1		1	
77	1	38	1	37			37	37.	37	38	38	8	28				
78	3 4	7	6	1			7	3	2	7	7	1	Ĭ		14.72	6	8,300 1,957
	47 89 123 145 15	30 27 87 15 27 10	18 14 6 9 15 8	12 7 71 3 6 12 2	2	1	28 25 85 14 27 10	28 25 21 7 14 27 10 14	28 23 19 6 11 23 10 14	30 25 85 9 15 27 10	29 25 84 9 15 27 10	13 6 15 4 5 11	25 81 7 14 27	11 8 67 2 5 11 2	19.87 25.00 15.60 18.27	8 6 3	1.833 2.090 1.960 3.012 2.162 2.200 2.600
	17 18 19 20	23 15 11	5 10 5 7 3	13 10 4			7 22 15 11 5	7 22 15 11 5	7 21 15 10 5	7 23 15 11 5	5	3 5 3 4 4	23 15 3	12 7 4 2	15.91 11.42 8.00	3	1,940 2,087 1,633 2,660 1,266
	2 2 3 4 5 6	4 7 16 14	2 3 8 7 4	2 4 8 7	1		16 13 12	7 15 13 12	6 15 13 11	16 14 13	16 14	1 3	6 15 13	3 6 6	20.00 15.33 16.50 14.66	7	2,333 1,828 2,083 1,833
. *.	27 28	23	15	7	1		2 3	22	21	8 8	1	1	İ	1	12,50	1	2.250 8.557
	29 30 31 32	3 3 1 2 5	17 16	13	3 1		31	20	3	30	23	2	2	15 8 13	39.46 40.62 35.00	15	4.593 5.236
	33 34 35 36	3 8 2 2 2 6 2 5	25 16 13	1 3			38 21 26 25	22 12 15	1 1	3 8 2 2 2 3 2 4	21		5 7		41.66	14	4.46.4 5.29.1
	37 38 39	16 94 18	7 1 10	9 9 1 7	2		16		11 87	16 92 17 98	90		7 13	92	14.85	10	7,800 2,230 2,128
	4 0 4 2 4 3 4 4 4 6 4 7 4 8	98 13 59 63 24	3 3 26 41	1 10 20	3 1		2 4 3 9 6 3 2 4	3 2 3 2 2 2 2 2 2 2 2 2 2 2 2 2 2 2 2 2	5 4	36 61 22	3 5 6 1	1	8 27 2 57 2 57	20	152	5 37	2.000 2.166 4.640 2.464 3.450

¹For renter - occupied dwelling units and vacant nonseasonal not dilapidated units for rent. ²For owner - occupied dwelling units and vacant nonseasonal not dilapidated units for sale only.

Table 3.—CHARACTERISTICS OF HOUSING FOR CENSUS TRACTS, BY BLOCKS: 1950—Con.

		A	ll dwelling au	units by o	ccupancy	,	by co	welling u ndition a ing facil	ınd	Oc	cupied dwe	lling un	its	Contra	ct monthly rent ⁱ	Value ² of one-dwelling- unit structures		
Census tract	Block	Total	Owner occupied	Renter occupied	Vacant non- seasonal not dilap., for rent or sale	Other vacant and non-resident	Number reporting	No private bath or dilap.	No running water or dilap.	Total	Persons roor Number reporting		Occupied by non- white	Number reporting	Average monthly rent (dollars)	Number reporting	Average value (dollars)	
78	49 50	23	17 31	6 9	a		23 42	17 22	4 7	23 40	23 40	2 2	1 4	6 10	2 4.3 3 3 6.8 0	15 27	4.06 4.90	
	51 52 53 54	2 45 26 3	31 20 3	14		1	4 5 2 6 3	29 13	9	4 5 2 5 3	45 25 3	7		1 3 5	32.76 31.40	24 15 3	7.50 7.95 4.20	
	55 56 57 59	1 4 3 3	4 2 1	1 1		1	4 3 3	8		4 3 2	4 3 2			1 1		4 2 1	5,8;	
66 66 66 66	60 612 63 64 66 67 68 69	147565 415275	3 6 3 4 5 29 41 18 36	2 1 12 24 4 37	1	1 1 1	375651525 4625	1 1 17 45 7	1 7 18 3 36	3655 555 4652 7	365550523 4623	1 4 6 1 29	2 15 36	2 1 10 17 4 37	4 3.5 0 2 5.8 2 3 1.2 5 2 2.6 7	3 4 1 3 5 8 4 3 3 6 3 0	6.8: 8.00 7.60 6.30 6.60 5.11 8.88	
	70	111	72	34	2	3	111	81	33	106	106	16	29	36	32.91	49	4.6	
79	1 2 3 4 5 6 7 8 9 10	26 36 19 23 27 18 24 21 27 24	232 161 214 123 129 20	343234	1	1	2667377741742274	1 2 2 3	1	26693773 12271222 12222	8595773175 251221222	1		2 2 3	5133	21 30 14 20 23 12 23 19 21 20	9.5 9.7 9.7 1.4.8 7.7 9.4 1.9.4 9.8 9.6	
	112 113 115 116 118 119 120	245796671 2379671 237 237	223212359435 22321233 3	1 4 3 3 11 11 19 2	1 4	1 1 2	23 24 37 29 137 137 46 207 37	4373	3	245796660517 2967	22568660517 235403 235403	3 1 2		4 3 12 11 9 200 2	4750 7333 60661 5300 4955 3598	24 21 22 22 22 20 31 20 30 30 30 30 30 30 30 30 30 30 30 30 30	9.7 9.8 10.3 9.6 10.9 8.7 8.7	
	2123 223 225 227 229 230 230	91119684868 445244868	30126635348 415348	1 15 10 2 1 2 3	1	1 1 1	39 41 41 45 44 45 44 41 65	17 8 6 5 20	3 1 4	391 417 558 447 1164	3411768 44768 41168	4 1 1 1 5	1	1 1 1 5 8 2 1 2 3 1 4	4 9.0 0 5 7.5 0 3 6.0 0 5 0.0 0	38 40 41 23 44 26 43 11 41	7.8.8 6.9.9 7.0.3.0 97.5.4 7.6.5	
	31 32 334 35 36 37 38 39 40	22 33 36 57 14 22 71 44 35	19 30 36 54 13 21 61 15	3 3 1 1 9 23 16	1 5 1	1	21330 336 544 220 4435	1		23067 1208 733	2306642983 512633	1 1 3		1 1 10 26 16	7810 8023 5900	168 366 522 207 555 16	841 841 894 998 8941 1106	
	41 42 43 44	57 26 66 60	38 23 55 52	18 3 7 7		1 4 1	57 25 66 60	2 8 5 2	15 3	56 26 62 59	56 25 62 59	5 1 2		13 1 6 6	3 7.5 3 4 3.8 3 5 5.8 3	31 22 53 49	7,7 7,0 7,6 7,9	
80	1 2 3	17 13 28	15 13 23	2		1	17 13 28	2	2	17 13 27	17 13 27	1		2	99.50	15 13 23	9.1 6.7 8.3	
	4 5 6 7 8 9	1 9 27 34 19 32 29	9 24 29 18 24 26	3 3 1 8 3	1	1	9 26 34 19 39	3 2 2 1	3	9 27 32 19 32 29	9 27 31 19 32 29	1	1	3 3 1 7 3	1 0 6.66 4 7.66 5 5.00 6 0.00	9 24 26 16 22 25	9,9 10,8 11,4 8,9 9,0 8,8	
	11 12 13 14 15 16	34 31 86 183 35 22	25 82 8 5 1 4 9 2 0	7 2 4 1 3 2 2	2 1	2 1 2	33 30 83 6 180 35 22	2 1 25	1 9	32 30 86 6 179 34 22	31 29 84 6 178 33	1	1	7231922	5 8.4 2 9 6.6 6 5 7.3 1	23 27 81 138 138	7.2 9.0 8.8 9.6 11.0	

For renter - occupied dwelling units and vacant nonseasonal not dilapidated units for rent.

For owner - occupied dwelling units and vacant nonseasonal not dilapidated units, for sale only.

Table 3.—CHARACTERISTICS OF HOUSING FOR CENSUS TRACTS, BY BLOCKS: 1950—Con.

Census tract		A		units by o	ccupancy	•	by co	welling u ndition a ing facil	ınd	Oc	cupied dwe	lling un	ita		ct monthly rent!	Value of one-dwelling- unit structures	
	Block	Total	Owner occupied	Renter occupied	Vacant non- seasonal not dilap., for rent or sale	Other vacant and non- resident	Number reporting	No private bath or dilap.	No running water or dilap.	Total	Persons roor Number reporting		Occupied by non- white	Number reporting	Average monthly rent (dollars)	Number reporting	Average value (dollars)
80	18 19 30 21 22 23	11 18 36 50 61	10 15 29 46 58	1 1 7 3 2	2 1 1		11 17 36 49 61	1	1	1 1 16 3 6 4 9 6 0	11658 13460	1 2	1	11652	7916 95.00	9 158 24 58	11166 11366 9267 9038 855
	23 24 25 26 27	12 29 27 30	11 26 27 22	3	8	1	12 29 27 30			11 29 27 22	11 29 27 22			3	101.66	11 26 26 28	8,216 7,336 7,361 7,350
	28 29 33 34 35 36 37 38	22 44 57 17 15 30 20	10 23 48 15 13 30 7	9 2 7 3 2	12 21 2	5	22 44 57 17 15 37 10 20	1 11 9 27 7 14	1 4 8 16 5 6	10 23 57 15 15 37 10	10 23 55 15 15 37 10	22 4953	8 25 4 13	6 1 5 3 1	39.50 16.80 15.66	10 22 43 16 11 24 7	8.02 0 7.45 1 1 3.75 6 7.22 7 4.89 5 4.71 4
	4 0 4 1 4 2	9 16 18	6 15 16	1 2	1	s	9 16 18	1		7 15 18	7 14 18			1	٠.	13 15	8.03 10.34 11.86
81	23 4 5 6 7	23 52 32 21 34 25	18 25 21 18	26 10 3	1 2 2 2 2	1 1 3	3891138150 242232 6140	2 27 16 1 17	1 20 16 1 15	221 5111 231 293 8	2291 231 231 231 8	2 11 5	2 13 18 1	3 18 9 3 16	4333 31.44 19.77 56.66 31.37	17 18 16 15	9,935 8,166 4,695 8,566 10,85
	8 9 10 11	8 61 16 40	2 3 44 10 33	1 5 10 4 6	2	7	61 15 40	2 9 3 4	6 19 3 1	5 4 1 4 3 9	5 4 1 4 3 9	2 5 1	1	3 9 5 6	34.56 38.33 57.00 51.66	38 38 8 31	38.33 6.21 5.63 6.77
	12 14	15 43	11 17	2 6			1.5 3.8	2 19	7	1 5 4 3	1.5 4.3	1 6	1 1	2.5	5 9.0 0 3 9.0 0	10 6	7.69 8.75
82	1 2 3 4 5 6	34 37 147 37 48 88	25 28 118 33 40 68	5 8 17 4 6 15	4 7	1 5 2 1	34 37 146 37 48 87	9 7 61 2 7 45	2 3 28 16	30 36 135 37 46 83	30 36 125 37 46 83	120338	2	4 5 10 4 6 15	51.25 35.00 35.10 52.75 52.50 34.53	21 24 108 31 39 67	5.59 6.80 7.10 5.27 5.28 5.10
83	1 2 3 4 5 6 7 8 9 10	93 23 35 23 121 4 4 9 16	4818355638 22833	441 26792 8	1 7 6 2	1 4 3	90 23 35 23 123 4 4 5 16	87 31 12 16	16 2 10 9	8228312556 113456	89 28 28 21 23 11 34 55 15	1.3 3 5 1	3 8 4	1 4 1 2 5 7 8 2 4	77.50 50.92 4528 22.62 40.75	36185255577	9.17 9.46 7.62 6.83 3.96 7.39 8.30 8.30
	112 123 145 167 18	422 74 67 80 81 83	29 16 63 49 16 15 20	13 16 11 15 4 5	1	2	40 32 73 67 20 23 12	38 55 16 19 8	129 177 21 57 51	42 74 64 20 22 12	400022 762022 2022	7 4 4 14 5 5 1	. 1	10 15 10 15 4 4	37,30 36,73 38,00 55,66 38,00 36,75	26 16 548 16 13 20 12	3.81 3.72 4.37 3.65 3.69 3.72 4.30
B 4	1	17	1	15	1		16			16	15			16	54.81		
8 5	1 2 3	19 1 2	10	.7		2	1.9	4	3	17	17		6			8	26.18
	4 5 6 7 8 9 11	10 7 6 20 20 37 13	9 7 5 14 16 22	5 3 14 4		1 1 1 1 1	10 7 6 20 20 37 13	1 1 20 4	1 1 20 4	9 7 5 19 19 36 13	9 7 5 19 19 36 13	7 2	2 2 2 1 3	2 1 3	3 5.3 3	8 6 5 12 13 21 8	20.75 26.83 24.10 19.50 16.61 7.01 18.81
	12 13 14	95 15 3	56 15 2	36 1		3	9 3 1 5 3	53	47	9 2 1 5 3	92 15 3	18	44	29	2117	45 14 1	1005 1913
	16 18 19	2 5 5 3	12 38	13 15			25 51	7 7	4 5	2 5 5 3	25 50	3	2 5	11 6	4 5.7 2 5 8.3 3	9 30	2011 2146

¹For renter - occupied dwelling units and vacant nonseasonal not dilapidated units, for rent.

¹For owner - occupied dwelling units and vacant nonseasonal not dilapidated units, for sale only.

Table 3.—CHARACTERISTICS OF HOUSING FOR CENSUS TRACTS, BY BLOCKS: 1950—Con.

			ll dwelling	units by o			All di	velling u ndition a	nits ınd		rupied dwe				et monthly		ne-dwelling- tructures
Census tract	Block	Total	Owner occupied	Renter occupied	Vacant non- seasonal not dilap., for rent or sale	Other vacant and non- resident	Number reporting	No private bath or dilap.	No running water or dilap.	Total	Persons room Number reporting		Occupied by non- white	Number reporting	Average monthly rent (dollars)	Number reporting	Average value (dollars)
85	201 223 233 245 266 27	323 23 24 26 43 26 49 37	312 22 22 23 23 18 136	1 1	2 2 2 1	1 1	32343649 23649 137	1	1	323 223 222 232 187	32 23 4 22 23 18 37	1	1	1		289 300 202 25 154	40.642 30.552 33.166 31.050 35.172 30.033
	28 29 30 31	13 24 51 34	12 24 45 32	5 2	1		13 24 51 33	2	2	13 24 50 34	13 24 50 33	2	2 1	1 1 3 2	60.00	12 24 45 29	25.666 23.354 21.855 16.082
	34 35 36 37 38 39	9 2 3 6 5 3	8 3558	1 1			9 3 6 5 3	1	1	3 6 5 3	3 6 5 3		1	1		7 2 5 5 2	38.000 35.000
86	1 2 3 4 5 6 7 8 9 10	16538 3046458	13327 1723 1611 48	22 11 42 12 7 43	9	1 1 1 1	16 53 8 30 46 36 25 87	2 1 1 1 10 5 4	11 31233	15538145535 2 32 61	15438145325151	1 2 3 1 2 1 2	1 1 1	1 1 4 2 1 1 1 1 2	4 0.0 0 4 7.4 5 3 5.5 7 7 2.9 1	1222742221111	9.200 6.714 9.500 6.258 8.752
	11 12 13 14 15 16 17 18 19 20	323571555305 1155	26 13 18 77 17 13 10 9	3 7 3 8 10 9 1	1 1 2 2	6 2 2 4 2 3 2 2	34957954305 222115	4 4 7 7 8 1	3 1 3 4 2	901175532 22272221103	26 20 21 7 24 23 22 11 10	1 2 1 1	152 42311	1. 73 87 6	2 0.8 5 4 5.0 0 3 3.2 5 5 0.5 7 6 8.8 3	21 10 13 7 7 7 6 8 2	19.833 19.830 19.230 24.142 19.657 17.071 23.333 22.687
	21 22 23 24 25	5 9 6 6 4	3 8 5 5 5	1	2	1	5 9 6 6 4	1 1		3 9 5 6 3	3 9 5 6 3		1	1		3 7 3 3 2	29.666 17.357 21.000 25.833
87	1 2 3 4 5 6 7 8 9	25 307 27 27 25 14 29 18	1638951 1951 1216903	8 3 7 7 4 4 3 5	1 2 2 1 6	2	23077 2271 2215 1419 18	16 55 53 1 25 4	13 5 1 3	46556556 2222121423 14231	246556556338 14238	5 1 3 1 2	2 2 1 1 1 1	6167 & 335	3 3.66 4 5.1.6 4 4.8 5 7 1.66 6 6.0 0 4 1.0 0	9 21 14 19 14 17 16 34 11	4669 87595 10958 10958 13581 74675 9363
	11 12 13 14 15 16 17	10 14 22 52 18 540	67 155 316 168 37	4 4 7 18 28 8	3	1	10 14 21 48 17 56 40	6 3 6 7 1	4 1 3 2 1	10 11 29 49 18 59	91 22 46 18 53 39	1	1	2 3 5 16 7 2	933 31.60 6125 5628	3 6 7 18 15 44 36	7.000 8.316 6.428 9.672 7.186 12.040 13.152
88	124567890111	10344 1024 1237 11583 223	679521119568 11119568	9285164024 1 2 4	3 1 1 1	4 2	100453775883	70 933 153 14 131 4	47 60 15 10 12 7 17	96 101 23 17 227 13 35 28 22	96722171273135821	19 165 48 54 7	4 1	23 8 3 0 6 5 0 2 2 1 1 2 2 2 1 2 2 2 1 2 2 2 2 2 2 2	37.26 43.45 31.83 31.50 341.60 26.60	550000000000000000000000000000000000000	4.68 3 1 3.75 5 5 3.11 1 0 2.85 6 2 2.85 0 0 4.01 6 4 7.58 3
	1234 1156 1160 1201 222	9363751420 232321120	7239639 37	2 1 3 2 1 2 2 4 3 4 3	a 3	3	193637 2637 2637 2637 2637 2637 2637 2637	6	4	19 23 26 31 27 25 21 4 100	197 25 27 25 21 46	1		2172122470 1	106.56 42.75 71.53	72339618 222221 2191	7.39 4 9.72 7 9.99 5 10.400 9.55 3 9.81 9 10.14 4 8.98 5
	23	28 20	17 25	3			18 28			S 8 S 0	18			3	85.00	16 25	8.681 8.888

For renter - occupied dwelling units and vacant nonseasonal not dilapidated units for rent.

For owner - occupied dwelling units and vacant nonseasonal not dilapidated units for sale only.