H-EIII

1950 UNITED STATES CENSUS OF **HOUSING** U.S. DEPARTMENT OF COMMERCE - BUREAU OF THE CENSUS

MIAMI, FLA. BLOCK STATISTICS

U. S. CENSUS OF HOUSING: 1950

Volume

- I General Characteristics
- **H** Nonfarm Housing Characteristics
- **III** Farm Housing Characteristics
- IV Residential Financing
- V Block Statistics
 - Housing statistics for census tracts are to be included in the Population reports on census tracts.

U. S. CENSUS OF POPULATION: 1950

Volume

- I Number of Inhabitants
- II Characteristics of the Population
 - Succeeding volumes will cover the following subjects:
 - Census Tracts, Nativity and Parentage, Nonwhite Population by Race, Persons of Spanish Surname, Institutional Population, Differential Fertility, Labor Force Characteristics, Occupation, Industry, Income, Internal Migration, Education, Characteristics of Families and Households.

11

UNITED STATES CENSUS of HOUSING : 1950

U.S. DEPARTMENT OF COMMERCE CHARLES SAWYER, Secretary

BUREAU OF THE CENSUS ROY V. PEEL, Director



BLOCK STATISTICS

FLORIDA


Prepared under the supervision of

Howard G. Brunsman, Chief

Population and Housing Division

1950 HOUSING CENSUS REPORT VOLUME V, PART III

UNITED STATES GOVERNMENT PRINTING OFFICE 1952



BLOCKS · CENSUS TRACTS



BUREAU OF THE CENSUS

ROY V. PEEL, Director

A. Ross Eckler, Deputy Director Howard C. Grieves, Assistant Director Conrad Taeuber, Assistant Director Morris H. Hansen, Assistant Director for Statistical Standards Robert Y. Phillips, Assistant Director for Operations Calvert L. Dedrick, Coordinator, International Statistics Frank R. Wilson, Information Assistant to the Director

Population and Housing Division-

HOWARD G. BRUNSMAN, Chief WAYNE F. DAUGHERTY, Assistant Chief for Housing ROBERT B. VOIGHT, Assistant Chief for Operations HENRY S. SHRYOCK, Jr., Assistant Chief for Population EDWIN D. GOLDFIELD, Program Coordinator

Quality and Equipment Statistics—Robert C. Harner, Chief Inventory Statistics—Carl A. S. Coan, Chief Developmental Programs—J. Hugh Rose, Chief Residential Financing—Junia H. Honnold, Chief Territories and Possessions—Joel Williams, Chief Statistical Sampling—Joseph Steinberg, Chief Statistical Procedure—Morton A. Meyer, Chief Processing Operations—Milton D. Lieberman, Chief

Administrative Service Division—WALTER L. KEHRES, Chief Agriculture Division—RAY HURLEY, Chief Budget Officer—CHARLES H. ALEXANDER Business Division—HARVEY KAILIN, Acting Chief Field Division—Lowell T. GALT, Chief Foreign Trade Division—J. Edward ELY, Chief Geography Division—CLARENCE E. BATSCHELET, Chief Governments Division—CLARENCE E. BATSCHELET, Chief Industry Division—MAXWELL R. CONKLIN, Chief Machine Tabulation Division—C. F. VAN AKEN, Chief Personnel Division—HELEN D. ALMON, Chief

SUGGESTED IDENTIFICATION

U. S. Bureau of the Census. U. S. Census of Housing: 1950. Vol. V, Block Statistics, Part 111. U. S. Government Printing Office, Washington, D. C., 1952.

For sale by the Superintendent of Documents, U. S. Government Printing Office, Washington 25, D. C., or any of the Field Offices of the Department of Commerce - Price 30 cents

PREFACE

This report presents statistics on characteristics of dwelling units by blocks for the city. The tabulations are based on data from the 1950 Census of Housing, taken as of April 1, 1950. Authorization for the 1950 Census of Housing as part of the Seventeenth Decennial Census was provided by the Housing Act of 1949, approved July 15, 1949.

The major portion of the information compiled from the 1950 Census of Housing appears in Volume I, General Characteristics; Volume II, Nonfarm Housing Characteristics; Volume II, Farm Housing Characteristics; Volume IV, Residential Financing; and Volume V, Block Statistics. Volume V consists of separate reports, issued as bulletins for each of the 209 cities which in 1940 or in a subsequent census had a population of 50,000 or more. These reports will not be bound into a single publication.

The subjects covered in both the 1950 and 1940 reports on characteristics of dwelling units by blocks are substantially similar.

This report was prepared under the direction of Howard G. Brunsman, Chief, Population and Housing Division, and Wayne F. Daugherty, Assistant Chief for Housing. Robert C. Hamer, Chief, Quality and Equipment Statistics Section, was in charge of coordinating the content and the format of the report with assistance from Carl A. S. Coan, Chief, Inventory Statistics Section; Floyd D. McNaughton, Chief, Equipment and Facilities Unit; Beulah Washabaugh, Chief, Tenure and Vacancy Unit; and Walter A. Hines. The compilation of the statistics was under the supervision of Robert B. Voight, Assistant Chief for Operations.

The collection of the information on which these statistics are based was under the supervision of Lowell T. Galt, Chief, Field Division. The geographic work, including the assignment of all block numbers and the preparation of maps, was under the supervision of Clarence E. Batschelet, Chief, Geography Division. The data were tabulated under the supervision of C. F. Van Aken, Chief, Machine Tabulation Division.

v

April 1952.

CONTENTS

INTRODUCTION

	Page		Pago
General	. 1	Definitions and explanations—Continued	
Related reports	. 1	Condition and plumbing facilities	. 2
Census tracts		Persons per room	
Use of data	. 1		
Comparability with 1940 Housing Census data	. 1		. 2
Definitions and explanations			. 2
Dwelling unit	. 1		
Occupancy and tenure	. 2	Block identification	
• •			

TABLES

	Page
Table 1.—Characteristics of housing for the city: 1950	3
Table 2.—Characteristics of housing by census tracts: 1950	3
Table 3.—Characteristics of housing for census tracts, by blocks: 1950	4

Map of city, by blocks, appears following last page of tables.

VI

BLOCK STATISTICS

INTRODUCTION

GENERAL

Volume V of the Reports on Housing consists of a separate report for each of the 209 cities which in 1940, or in a subsequent census prior to 1950, had a population of 50,000 or more. Each report presents for the city, by blocks, tabulations for a limited number of subjects obtained in the Census of Housing. The subjects in these reports are similar to those in the block statistics supplements to Volume I of the reports of the 1940 Census of Housing. The subjects in this report present the number of dwelling units classified by occupancy and tenure, condition and plumbing facilities, persons per room, color of occupants, average contract monthly rent of renter-occupied and selected vacant units, and the average value of one-dwelling-unit owner-occupied and selected vacant structures. In table 1, the statistics for these subjects are summarized for the city. Table 2 contains the statistics for census tracts. In table 3, the data are presented by blocks within census tracts. Maps identifying the location of each block and the census tract boundaries are a part of this report.

Related reports.—Related statistics for this city are contained in the Reports on Housing, Volume I, General Characteristics; and in the Reports on Population, Volume I, Number of Inhabitants, and Volume II, Characteristics of the Population.

The Reports on Housing for each State in Volume I present data on the characteristics of dwelling units for the State by residence (urban, rural nonfarm, and rural farm), for standard metropolitan areas, urbanized areas, counties, for urban places, places of 1,000 to 2,500 inhabitants, and rural-nonfarm and ruralfarm dwelling units for each county. Each report includes the following subjects: occupancy, tenure, race of occupants, type of structure, year built, condition and plumbing facilities, water supply, toilet and bathing facilities, number of rooms, number of persons, persons per room, electric lighting, heating equipment, heating and cooking fuels, refrigeration equipment, kitchen sink, radio, television, and, for nonfarm units, the contract monthly rent, gross monthly rent, and value of one-dwelling-unit structures.

Volume I of the Reports on Population shows the 1950 population of each county and of each minor civil division within the county. It also contains figures for each incorporated place, for each unincorporated place with 1,000 or more inhabitants, and for incorporated places of 5,000 or more by wards. A special series of tables presents data for each urbanized area giving the incorporated places and portions of minor civil divisions within it.

Volume II of the 1950 Population Reports contains statistics on the general characteristics of the population. Chapter A of this volume repeats the figures on number of inhabitants as shown in Volume I; Chapter B presents demographic, economic, and social characteristics of the population; and Chapter C gives more detailed cross-classifications for States and large cities and standard metropolitan areas.

Census tracts.—Census tracts are small areas into which certain large cities have been subdivided for statistical and local administrative purposes. In most cases the tracts are permanently established, so that comparison may be made from census to census. The boundaries of tracts are established so as to include approximately equal numbers of inhabitants or equal areas; and each tract is designed to represent an area that is fairly homogeneous in population characteristics. Although the tracted areas of some cities extend into the suburbs, the data shown in this report are restricted to the tracts within the corporate limits of the city.

Use of data .-- The tabulation of housing characteristics for areas as small as city blocks provides descriptive material of considerable value for technical studies of housing in the city. The statistics will be useful in compiling totals for special types of areas that may be defined to meet the requirements of individual investigators. Users of the data should bear in mind that in practically all cases the data for a given block represent the work of only one enumerator. Consequently, housing characteristics for blocks are subject to a wider margin of error than is to be expected in the figures for tracts or wards which represent returns made by a number of enumerators. Misinterpretation of instructions by one enumerator may cause a significant bias in the statistics for a block even though it may have a negligible effect upon the figures for larger areas. In particular, the enumeration of "condition" depended to a considerable extent upon the judgment of the individual enumerator. Also, failure to indicate the correct block number for a significant number of dwelling units may introduce errors into the block data.

Comparability with 1940 Housing Census data.—In the 1940 Census of Housing, reports entitled "Block Statistics" were issued as supplements to the first series of Housing bulletins. These supplements consisted of separate reports for each of the 191 cities which had 50,000 inhabitants or more in 1930.

In the 1950 reports, the block numbers used are different, in most cases, from those used in the 1940 reports. Therefore, to compare 1940 and 1950 data for a given block, it is necessary to locate the block on the maps to obtain the corresponding 1940 and 1950 block numbers.

The subjects in both the 1940 and 1950 reports are substantially similar. However, data on number of structures, year built, and mortgage status have been omitted from the 1950 report. Furthermore, in the 1940 reports average contract or estimated monthly rent was reported for all dwelling units while in 1950 average contract monthly rent is reported for some, and average value for other, dwelling units.

DEFINITIONS AND EXPLANATIONS

More detailed and complete definitions are presented in Volume I of the Housing Reports.

Dwelling unit.—In general, a dwelling unit is a group of rooms or a single room, occupied or intended for occupancy as separate living quarters, by a family or other group of persons living together or by a person living alone.

A group of rooms, occupied or intended for occupancy as separate living quarters, is a dwelling unit if it has separate cooking equipment or a separate entrance. A single room, occupied or intended for occupancy as separate living quarters, is a dwelling unit if it has separate cooking equipment or if it constitutes the only living quarters in the structure. Also, each apartment in a regular apartment house is a dwelling unit even though it may not have separate cooking equipment. Excluded from the dwelling unit count are large rooming houses, institutions, domitories, and transient hotels and tourists courts.

In the 1940 Census, a dwelling unit was defined as the living quarters occupied or intended for occupancy by one household. A household consisted of a family or other group of persons living together with common housekeeping arrangements, or a person living entirely alone. However, the enumerator was not explicitly instructed to define rooms as dwelling units on the basis of cooking equipment or separate entrance.

The number of dwelling units in the 1950 Census may be regarded as comparable with the number of dwelling units in the 1940 Census. Some living quarters may have been classified as separate dwelling units in the one census and not in the other. Further, in the 1950 Census, living quarters with five or more lodgers were not tabulated as dwelling units; generally, such quarters were included in the 1940 dwelling unit count. However, the net effect of these changes is probably small.

Occupancy and tenure.—Dwelling units are classified by occupancy and tenure into four groups: owner-occupied; renteroccupied; vacant nonseasonal not dilapidated, for rent or sale; and other vacant and nonresident. A dwelling unit is classified as owner-occupied if it was owned wholly or in part by the head of the household or by some related member of his family living in the dwelling unit. All other occupied units are classified as renter-occupied whether or not cash rent was actually paid for living quarters. Rent-free units and living accommodations received in payment for services performed are thus included with the renter-occupied units.

A dwelling unit is considered vacant if no persons are living in it at the time of enumeration. New units not yet occupied were enumerated as vacant dwelling units if construction had proceeded to the extent that all the exterior windows and doors were installed and final usable floors were in place. The classification "Vacant nonseasonal not dilapidated, for rent or sale" is descriptive of the vacant dwelling units reported in this classification. "Other vacant and nonresident" units include all dilapidated and seasonal vacant units as well as the not dilapidated units which were not for rent or sale.

Because of changes in enumeration procedures, the counts of total vacant units in 1940 and 1950 are not strictly comparable. In 1940, vacant units were enumerated if they were habitable; units uninhabitable and beyond repair were excluded from the enumeration. In 1950, units were included regardless of condition if they were intended for occupancy as living quarters. Therefore, no comparison should be made between the data on "vacant nonseasonal not dilapidated, for rent or sale" units from the 1950 Census and data in the 1940 Census reports.

In both censuses, dwelling units occupied entirely by nonresidents were included with vacant units not for rent or sale. Trailers, tents, houseboats, and railroad cars which were vacant were excluded from the dwelling unit inventory in both 1950 and 1940.

Condition and plumbing facilities.—Data on condition of a dwelling unit are shown in combination with data for selected plumbing facilities and are, therefore, limited to units for which both condition and plumbing facilities are reported. Plumbing facilities include water supply, toilet facilities, and bathing facilities.

The category "with private bath" includes those dwelling units reported with both a flush tollet and a bathtub or shower inside the structure for the exclusive use of the occupants of the unit. The category "no private bath" includes those dwelling units not having private flush toilet or not having private bathing facilities. The "no running water" category includes units with only piped running water outside the structure or with only other sources such as a hand pump.

A dwelling unit is "dilapidated" when it is run-down or neglected, or is of inadequate original construction, so that it does not provide adequate shelter or protection against the elements or it endangers the safety of the occupants.

Persons per room.—The number of persons per room has been computed for each occupied dwelling unit by dividing the number of persons in the dwelling unit by the number of rooms in the dwelling unit. All persons enumerated in the Population Census as members of the household (including lodgers, servants, and other nonrelated persons) are counted in determining the number of persons that occupy the dwelling unit. The number of rooms in the dwelling unit includes all rooms available for living quarters throughout the year. Not counted as rooms are bath rooms, closets, pantries, halls, screened porches, and unfinished rooms in the basement and attic.

Color of occupants.—Occupied dwelling units are classified by color of head of household according to the definition used in the 1950 Census of Population. The group designated as "nonwhite" consists of Negroes, Indians, Japanese, Chinese, and other nonwhite races. Persons who are not definitely Indian or of other nonwhite race are classified as white.

Contract monthly rent.—Contract monthly rent is the rent, at the time of enumeration, contracted for by the renter regardless of whether it includes furniture, heating fuel, electricity, cooking fuel, water, or personal services.

Monthly rent for vacant dwelling units is the amount asked for the dwelling unit at the time of enumeration. The average monthly rent relates to renter-occupied dwelling units and vacant nonseasonal not dilapidated units for rent. Dwelling units which are occupied "rent-free" are not included with the units reporting rent.

Value of one-dwelling-unit structures.—Average value is shown for owner-occupied dwelling units and vacant nonseasonal not dilapidated units which are for sale only. Value is shown only if the unit is in a one-dwelling-unit structure without business and if it is the only dwelling unit included in the property. The value represents the amount for which the owner estimates that the property, including such land as belongs with it, would sell under ordinary conditions and not at a forced sale. For vacant units, value is the sale price asked by the owner.

Number reporting.—Occupancy and tenure are reported for al dwelling units, and color of occupants is reported for all occupied units. The corresponding distributions for these subjects in table 1 are based on all dwelling units and on occupied units respectively. For all other subjects, the distributions are based on the units for which the specific characteristics are reported that is, the "Number reporting."

The number of dwelling units for which the enumerator ob tained no report on a particular item is shown for the city total only; however, the number "not reported" can easily be deriver for each area in tables 2 and 3 by subtracting the number reporting from the total number of dwelling units (or total occupied)

Block identification.—A map or series of maps is included in this report showing block numbers for each block, number and letter designations for tracts, and the names of principal streets

Blocks are identified by serial numbers, a separate series o numbers being used for each tract. Thus, the location of each block for which data are presented in table 3 may be determine by referring to the tract and block number shown on the may Similarly, data for a specific block may be located in the table by reference to the map for identification numbers of the tract and block.

If no dwelling units are reported for a block, the block numbe is not listed in table 3, although it is shown on the map. Dwel ing units for which the block number was not reported are in dicated in the table by the symbol "NR." Detailed data are no shown for such dwelling units, nor for blocks containing fewe than three dwelling units. Average monthly rent is not show when the monthly rent was reported for fewer than three dwel ing units. Average value is not shown when the value of our dwelling-unit properties was reported for fewer than three dwelling units. All dwelling units are included, however, i the statistics for the city and for each tract.

arithe and

Table 1.-CHARACTERISTICS OF HOUSING FOR THE CITY: 1950

Subject	Number	Percent	Subject	Number	Percent
OCCUPANCY AND TENURE			PERSONS PER ROOM		
All dwelling units	87,532	100.0	Occupied dwelling units	78,385	
Owner occupied Renter occupied Vacant nonseasonal not dilapidated, for rent or sale Other vacant and nonresident	37,896 40,489 5,877 3,270	43.3 46.3 6.7 3.7	Number reporting	3,225	100.0 95.8 4.2
CONDITION AND PLUMBING FACILITIES			CONTRACT MONTHLY RENT		
All dwelling units Number reporting. With private bath, not dilapidated No private bath, with running water, not dilapidated No running water or dilapidated Condition or plumbing fasilities not reported	86,008 76,542 5,030	1.00.0 89.0 5.8 5.2	Renter-occupied, and vacant nonseasonal not dilap- idated units, for rent—Number reporting Total contract monthly rentdollars Average monthly rentdollars	42,684 2,557,892 59,93	•••
No private bath or dilapidated	9,466	11.0	VALUE OF ONE-DWELLING-UNIT STRUCTURES		
COLOR OF OCCUPANTS	78,385	100.0	Owner-occupied, ¹ and vacant nonseasonal not dilap- idated units, for sale only—Number reporting	28,461	
WhiteNonwhite	69,550 8,835	88.7 11,3	Total value or sale pricedollarsdollarsdollarsdollarsdollars	307,887,900 10,818	

¹Restricted to 1-dwelling-unit properties.

Table 2.- CHARACTERISTICS OF HOUSING BY CENSUS TRACTS: 1950

<u></u> 0 <u></u> 1		dwelling د	units by a und tenure	ecupancy		by ec	welling unit andition and aing faciliti	d	Oc	cupied dwe	lling un	its.		ct monthly rent ¹		me-dwelling- tructures
Census tract	Total	Owner occupied	Renter occupied	Vacant non- season al not dilap., for rent or sale	Other vacant and non- resident	Number reporting	No private bath or dilap.	No run- ning water or dilap.	Total	Persons room Number reporting		Occu- pied by non- white	Number reporting	Average monthly rent (dollars)	Number reporting	Average value (dollars)
TOTAL	87532	37896	40489	5877	3270	86008	9466	4 4 3 6	78385	77223	3225	8835	42684	5 9.9 3	28461	10,618
λ - 1 3 λ - 1 4 λ - 1 5 (mt) λ - 1 7 8(mt) λ - 1 9 λ - 2 0 λ - 2 3	85	1118 1140 316 6229 1389 13751 1751 1378	863 1173 1028 23 333 879 1744 171 1593 450	223 155 49 68 220 188 94 315 64	336 144 13 20 79 163 79 129 38	2478 2537 1370 1038 25528 3418 3722 1914	36 233 89 48 68 128 454 153 64	1851 851 3646 915 838	1981 2313 1344 955 2268 3122 562 3344 1828	1948 2272 1326 951 2259 3078 555 3298 1811	29 91 172 15 47 186 52 30	1326 87 24 6	969 1211 1047 3609 1019 1786 221 1758 438	80555580 53255580 53255580 55255580 5522555580 5522555580 5522555580 5522555580 5522555580 55225555580 55225555580 55225555580 55225555580 55225555580 55225555580 552255555580 55225555580 55225555580 55225555555555	816 722 272 539 168 777 338 1376 138 1376	$\begin{array}{c} 17145\\ 9191\\ 61266\\ 1666\\ 7770\\ 7872\\ 7965\\ 25857\\ 10401\\ 9467\end{array}$
4567890123 	2163 1532 15544 37569 907 21331 1378 1206	1 1 43 835 5880 468 1053 1053 105 142	873 569 906 2217 9702 884 1012 1044 1005	98 80 446 75 118 23 32	4980 4980 2212 257 714 27 27 84 57	2149 1518 1633 3660 1530 2084 1340 1340 1164	157 9732 2368 24292 24292 715 715 62	58 56 139 96 98 50 445 397 424	2016 1404 1494 3087 1438 845 1937 1359 1149 1147	1996 1403 1483 3038 1426 830 1893 1344 1125 1086	200	4 1 3 14	892 968 2521 1003 403 929 989 1036 1003	55.64 60.83 55.546 44.61 49.99 429.92 42.45 42.45 42.45	43491776998 85557405558 705558 86	7,924 8,576 8,045 9,718 6,498 8,377 9,429 6,357 8,110 9,564
4567901234 	1739 1283 3306 1501 1549 1055 2245 2245 3674	106 78 638 164 1127 1208 574 574 5718 718 1458	1586 1139 2179 1400 310 262 3764 12744 1829	284 3931 2231 454 213 2877 2877	192 983 298 234 478 102 110	1693 12239 1796 1493 1525 1043 2217 3903 3633	1081 763 443 414 130 84 42 128 76 131	71603 1931 1609614292 12292	1692 1217 2817 1564 1470 950 1950 3462 3287	1658 1183 2756 1500 1394 1464 939 1922 3422 3250	347 195 138 99 33 24 58 58 72	7 3 5 8 5	1585 1098 2438 1495 321 260 379 1521 3007 1961	4 1.0 3 4 4 .6 8 5 3 .4 5 7 3 .4 5 6 2 .6 4 6 5 .8 2 5 5 .8 3 6 0 .8 3 6 0 .8 3	52 33 267 60 951 1088 2951 1088 2952 3282 982	7.582 11.509 11.286 9.609 8.234 11.077 10.001 10.684 10.255
CC-55(pt.) CC-55(pt.) CC-557 CC-557 CC-557 CC-557 CC-555 CC-565 CC-568	2235	1 334 637 709 2007 1528 1502 1463 1119 710 818	673 71 186 294 888 1214 499 1358 910 262	120 20 71 294 239 149 290 290 240 55	105 27 54 64 79 120 104 104 124 62	2208 743 983 2541 2670 2939 2058 2824 1836 1196	49 78 51 473 34 171 53 25	16 54 1086 158 158 1	2007 708 895 2301 2416 2716 1962 2477 1620 1080	1988 703 874 2281 2389 2680 1932 2435 1584 1067	26 7 40 44 58 40 13 59 43 7	2 1 2 4 2 4 2 4	684 192 286 908 1208 490 1525 946 270	70.51 92.80 55.187 66.90 66.66 74.27 67.44 75.02 76.12	1234 796 490 686	10157 $11,548$ $9,37585$ $102,3904$ $14,8564$ $14,8564$ $16,382$
$\begin{array}{c} C - 6 9 \\ C - 7 0 \\ C - 7 1 \\ C - 7 2 (\mu) \\ C - 7 3 \end{array}$	1682 2360 1240 1085 1012	1063 1291 636 222 665	450 878 481 780 217	114 124 74 68 39	55 67 49 15 91	1673 2341 1216 1061 1004	28 118 92 304 4	85 85 29 29 2	1513 2169 1117 1002 882	1501 2140 1110 986 870	2 3 2 7 3 3 1 4 2 2 7	23 45	522 905 500 802 173	78.29 69.26 57.02 48.97 85.50	905 906 483 170 577	13,233 8,295 7,611 4,970 16,367

For renter – occupied dwelling units and vacant nonseasonal not dilapidated units, for rent. For owner – occupied dwelling units and vacant nonseasonal not dilapidated units, for sale only.

3

Table 3.—CHARACTERISTICS OF HOUSING FOR CENSUS TRACTS, BY BLOCKS: 1950

[Detailed statistics not shown for blocks containing fewer than 3 dwelling units, nor for dwelling units not allocated by blocks (designated by NR)]

		A	ll dwelling ar	units by o ad tenure	ccupancy		by co	welling u ndition a ing facil	and	Oc	cupied dwo	elling un	its		et monthly rent ¹		one-dwelling structures
Census tract	Block				Vacant non-	Other		No	No		Person roo				Average		4
		Total	Owner occupied	Renter occupied	seasonal not dilap., for rent or sale	vacant and non- resident	Number reporting	private	running water or dilap.	Total	Number reporting		Occupied by non- white	Number reporting	monthly rent (dollars)	Number reporting	Average value (dollars)
4-13	1 2 3 4 5 6 7 9 10 1	1 7 3 9 5 91 1 4 3 99 1 4 1 2	4 37 38 81 21 11 6	1 20 42 95 27 3 3	1 1 29 14 2	2 13 11 37 1	7 39 24 138 91 138 99 14 12	1 2 5	1 2 5	5 38 23 70 103 48 14 9	5 38 20 9 47 1 9	121	1	195 459 38 23 3	69.52 93.31 75.15 77.68 76.66	4 3 1 10 13 9 5	40.75 25.00 16.93 15.20 9.69 20.66 24.00
	123 114 115 117 118 120	7 29 121 26 20 19 34 3 2	4 19 24 15 13 14 26 2	24 58 57 25 5	1 4 1	5 35 5 3 2 2	7 29 115 26 20 19 34 3	5 1	8	6 232 20 20 16 31 20 20 20 20 20 20 20 20 20 20 20 20 20	6 23 75 19 19 16 31 2	88	1	3 4 52 6 6 2 5	70.00 78.75 83.13 67.16 90.66 72.00	3 14 8 11 10 13 81 2	11.16 18.57 8.93 11.04 25.60 13.73 15.57
	21 22	7 29	5	1		1	7			6	6					5	20,20
	2245 2245 22701 223 3123 323	29 17 30 19 13 22 31 12 40	23 7 23 10 12 15 21 5	4 2 7 2 5 5 6 1 1 3	1 13112 12	1 3 4 1 2 20	299 170 139 122 122 120	1 6	1	279 125 125 207 18 18	279 145 152 197 298	2		5 1 6 2 6 4 7 1 3	117.00 76.66 81.00 51.25 103.57 71.15	21 7 21 10 13 11 18 6	1380 1507 1093 14230 15200 1441 1749 1591
	34 35 36 38 40 41	22 15 3 9 4 3	10 3 1 1 2	6 6 2 2 1	2 7 1	6 4 1 1	22 15 3 8 4 3	5		16 9 3 2 2	16 9 3 2 2	1 1		4 4 1 9 2	58.75 76.25 108.33	43	12,87 13.00
	42 43 44 45	9 7 5 7	1 2 1 2 3 1	1 4 2 3	6 1	1	8 7 5 7			2 2 2 2 2 2 2 2 2 2 2 2 2 2 2 2 2 2 2	2 2 2 2 2 5 4			7 5 2 3	100.00 72.00 200.00	2 2 1	
	46 49 50 51 52 53 54 55 56	4 4 17 5 19 27 4 12 1	5 1 3 1 3 7	4 11 4 12 9 1	1 3 1	3 17 17 3	4 17 4 15 21 4 12	2		4 16 15 15 10 3 8	4 16 44 10 3 8	1		4 11 3 13 6 2	1 1 2.50 6 4.09 6 8.3 3 7 8.4 6 9 0.8 3	1 1 1 2 4	39.50
	57 58	14 17	7 12	1 2	5 1	1	14		.	8	8					12	40,95
	59 60 61 63 63 64 65	6 9 14 15 13 2	12 5 7 12 6	7 2 4	1	2 1 2 1 2	17 6 9 14 15 10			14 5 7 14 14 10	14 5 7 14 14 9	1 2		1 7 1 5	79.71 73.00	13 5 7 4 10 4	34,76 14,60 12,60 20,85 42,25 15,70 14,00
	66 67	17 17	12	2 3	1	1	16 16			6 15	6 15			3 3	113.33 100.00	3 7	13,33 20,14
	68 69 70 71 73 74 75 75 78 79	25 18 6 12 16 25 9 14 14 18	6 7 10 13 17 6 11 11 10	12 7 1 1 1 2 3	3 1 1 5	7 1 1 2 2 7 3 2 1	18 18 126 125 92 145 15			18 14 10 14 17 12 13 13	18 14 4 10 14 16 11 13 13			10 9 1 2 8	77.60 93.33 91.25	4 6 4 9 13 18 6 10 7 7	314,93 14,937 18,28 187,26 15,50 15,50 163,78 163,78 163,28
	80 81 82 83 84 85 86 85 86 87 88 88 89	24 10 11 26 29 22 21 1 23	19 20 21 15 18 16 7 14	2 6 1 2 1 1 1 4	2 2 1 1 1 1 4	1 1 4 1 2 4 2 1	23 9 11 26 28 22 21 11			21 8 10 21 16 20 17 8	21 8 10 21 16 20 16 8			3 8 1 2 1	81.66 117.75	15 19 19 18 15 8	16.53 15.94 16.97 20.95 17.97 18.26 19.31
	90 91	23 22	12 12	59	6	T	23			18	18 16			7	80.00 68.00	11	17.50 13.93
	92 93 94 95 96	18 78 54 2 51	14 55 33 35	1 5 5 10	12 4 4 2	1 14 12 4	22 18 72 53 51			21 15 60 38 45	21 15 57 37 44		1	10 3 5 6 11	6 8.00 6 8.00 4 1.66 7 2.60 7 4.16 6 5.4 5	10 12 45 32 32	15.78 17.33 15.25 21.25 15.68

¹For renter - occupied dwelling units and vacant nonseasonal not dilapidated units for rent. ²For owner - occupied dwelling units and vacant nonseasonal not dilapidated units for sale only.

Table 3.-CHARACTERISTICS OF HOUSING FOR CENSUS TRACTS, BY BLOCKS: 1950-Con.

South States

		A		units by o 1d tenure	cupancy		by co	velling u ndition a ing facil	and	Oc	upied dwe	lling un	its	Contra	ct monthly rent ⁱ		one-dwelling. tructures
Census tract	Block	Total	Owner occupied	Renter occupied	Vacant non- seasonal not dilap., for rent or sale	Other vacant and non- resident	Number reporting	No	No running water or dilap.	Total	Persons roor Number reporting	1.51 or more	Occupied by non- white	Number reporting	Average monthly rent (dollars)	Number reporting	Average value (dollars)
A-13	97 98 99 100 101 102 103 104 105 106	36 13 25 39 12 7 4 7	19 11 18 15 10 4 1	12 .6 11 10 13 24 23	1 3 3 5 1	5 1 2 1 3	368 1 35 3 39 1 42 7 4			1722 28881 28881 1364	317 22 288 134 6 4	112		12 6 11 11 13 27 3 3	75.83 90.83 81.00 622.7 72.00 77.03 100.00 76.66	763629 10911 1	14,285 10,166 9,333 122,708 13,505 13,500 20,000
	107 108 109 110 111 112 113 114 115	28 169 242 13 28 35	8 12 6 13 13 6 10 3	12 3 6 8 4 14 28	5 1 2 6 1 2 1	3 5 8 8 3	28 16 9 24 49 13 28 35	1 2 3	1 2 3	20 15 9 19 41 10 24 31	20 159 18 39 10 24 31	1		17 3 6 33 4 16 29	7911 9833 76666 9583 7987 7987 7906 7906 7320	2 12 4 11 3 6	11458 9250 13318 16666 17666
	116 117 118 119 120 121 122 122 124 125 126	27 11 379 28 64 326 52 23	13 6 7 10 6 12 7 6 8 14	14 83 20 18 11 47 18 13 31 9	1 1 4 1 2 0 6 7 1 2	2 34313 13	27 1179834523 523 523	1	1	27 140043355993 27252993	27 14094 2243 25259 252 293 293	1	1	13 9429 125 125 128 428 428	87.61 82.00 67.50 89.36 6315 60.41 76.58 73.65 85.88 85.89 72.50	8 4 4 2 7 8 3 2 1 1	18,250 14,750 15,250 16,500 17,000 11,833 11,363
1-14	127 12 3 4 5 6 7	20 31 30 28 1 5 148	17 13 19 14 3 45	12 12 8 6 1 77	୧୦.୦.୦ ୧୦.୦.୦ ୧୦.୦.୦ ୧୦.୦.୦ ୧୦.୦.୦.୦.୦.	1 4 1 4	20098 2098 14	4	4	195 257 20 122	19 25 27 20 4 181	1		2 13 8 9 1 96	79.46 85.62 91.88 71.09	16 12 18 13 1 31	14,781 12,705 16,222 14,461
	8 9 10 112 13 14 15 16 17 18	40 40 15 10 15 50 25 1 3	15 19 8 87 22 11 2	155 156 857 4736	5 2 1 19 5 1	5 4 22 15 3	40 45 15 15 125 212 24 24 3	1 35 2	1 25 2	30 34 14 13 74 45 17 2	30 34 14 13 71 38 16 2	11		18 15 5 59 18 11 1	67.22 57.86 6416 100.00 53.33 67.16 64.36	9 12 6 34 14 13 7 1	8,111 10,308 9,566 8,500 10,250 13,321 5,961 10,642
	19 20 25 26 27 28 29 30 312 33	1 3 125 24 31 10 10 15 9	1 1 10 7 2 4 3 8	2 1620566297	1 5 2 1 3	1 22 22 1	3 125 24 19 10 185 9	1 5 1 9 3 2	5 1 2 2	3 12 22 17 25 8 16 12 9	3 12275568629 11212 1129	1 5 1		1 40 159 6 5 132 6 132 6	4 3 2 5 5 7 6 5 5 7 0 6 8 6 6 4 1 6 8 5 5 3 6 6 5 3 6 5 5 1 6 5 5 1 6 6	1 6 4 3 1 1	7.850 5.375 10,332
	34 35 36 37 38 39 40 41 42 43	, 273434995 421995 1256	13 22 19 7 6 8 12 10	161 214 140 101 5	6 3 2 1 1	2 1 2 2 1	37 37 39 24 19 24 19 24 19 24 16	1 1 5 1 2 2 2 2	1 1 1 1	2934016925 4016925	283461 261 261 269 25 1925	2	1	81 29 16 9 11 4	4 5.0 9 5 2 3 6 5 1 7 5 4 0 3 3 4 9 1 1 6 3 6 3 6 2 0 0	922634687	5,277 7,250 5,330 6,000 6,062 5,442
	445 456 47 489 522 53 54	25 28 18 28 120 33 120 33 124 25	11 9 17 14 8 10 18 9 11 14	10 10 3 8 13 11 8	2111 22 12	2 14 12 11	25 27 187 232 120 32 123 24 25	2 1 1 3 1	2 1 1 1	21937661322 1212131222	21927661222 14131222	2 1 2	1	12 10 7 3 8 13 20 10 9	47.91 54.00 66.14 48.33 58.87 66.87 48.07 67.00 72.77	8 5 13 11 5 7 17 8 4 14	6.430 7.207 6.505 9.575 5.46 17.25 8.87 7.78
	55 56 57	23 7 8	13 5 3	8 2 4	3	1	23 7 8	1	1	21 7 7	21 7 7	1 2		9 1 4	59.44 38.50	10 4 3	8,100 7,379 4,600

¹For renter - occupied dwelling units and vacant nonseasonal not dilapidated units for rent. ²For owner - occupied dwelling units and vacant nonseasonal not dilapidated units, for sale only.

Table 3.-CHARACTERISTICS OF HOUSING FOR CENSUS TRACTS, BY BLOCKS: 1950-Con.

				units by o nd tenure	ccupancy	r 	by co	welling u ondition oing facil	and	Oc	cupied dwo	elling ur	iits		ct monthly rent ¹		one-dwelling structures
Census tract	Block				Vacant non- seasonal	Other		No	No		Person roo		Occupied		Average		Average
		Total	Owner occupied	Renter occupied	not dilap.,	and non- resident	Number reporting	private bath or dilap.	water or dilap.	Total	Number reporting	1,51 or more	by non- white	Number reporting	monthly rent (dollars)	Number reporting	valuo (dollars)
A-14	58 59 60	18 23 4	10 10 3	12 1	1	1	18 22 4	8	4	16 22 4	16 22 4	2		6 11 1	72,50 44,90	5 4 N	6,400 5,750
	61 62 64 65 66 67 68	17 33 28 6 34 122 26	8 22 12 4 18 9 15	6 10 14 2 13 3 9	3	1 2 2 2	17 33 28 34 12 26 26	1 4 4 2 1 2	3 1 1 2	14 326 31 12 24	14 28 26 51 11 24	1		9 10 14 12 3 9	6 3.8 8 5 6.00 4 9.6 4 6 5.4 1 6 0.0 0 4 5.7 7	6 14 7 3 13 7 9	9,532 8,371 7,642 7,666 8,784 6,571 5,444
	69 701 772 75 75 76 79	14 5 18 20 21 26 10 18 19 31	3 1 8 4 10 17 3 7	6 10 13 16 70 19 31	2 1 2	3 1 2 1 1	145 180 180 180 189 191 3	1 1 2 2	1	9 18 17 21 20 17 19 31	9 4 18 17 21 23 8 17 19 31	1 1 3		73941 1163999 129	62.00 109.00 50.11 50.50 58.18 61.66 59.32 50.31 49.86	3 4 3 5 1 3 2 7	6.833 8.000 9.833 7.800 8.730 7.142
	80 81 82 83 87 88 87 88 89 91	92 66 27 23 12 4 22 15 9	1 4 10 7 3 1 2 3 2	89 613 14 17 11	ר 2 1 2 1	2 1 2 3	92 66 23 12 22 22 22 25	1 1 2	8	90 65 23 21 9 29 19 14	90 65 23 21 9 2 19 14	1 4 1 1 2		89 60 16 16 3 7 11	49.65 52.16 63.62 51.06 61.66 63.33 50.57 53.36	3 7 2 1 6 1	8,833 7,071 6,166
	92 93 94 95	8 7 2 3	7 5 5 3	1 3 2		1	9 6 7 3	2	2	8 8 7 3	8 6 7 3			1 3 1	6 3.3 3	4 2 4	8.250 9.625
	96 97 98 99 100 101	4 107 17 20 5	1 77 7 8	28 8 7	1	1 2 3	4 97 17 20	92	2	4 105 15 15	4 100 15 15	30		23 8 8	41.66 41.39 55.00 40.37	2 1 4 4	8,500 8,250
	102 103	12 13	5 7 7	4		1	12	2	2	11 11	10	1		3	5 3.3 3	44	6.1 2 5 7.2 5 0
	105 106 109 110 111	9 3 3 9	6 2 1 3 6	5 3 1 2 3		1	13 9 3 3 9	2 3 1 2	1	1 2 9 3 3 9	12 9 3 2 3 9	1 1		4 3 1	4 5.00 3 1.66	5 5 1 2	7.300 5.400
	112 113 114 115	27 24 9	13 16 4	12 5 5		2 3	26 24 9	1		25 21 9	24 21 9	1		3 11 5 5	96.66 63.18 67.00 92.00	5 11 10 4	9.400 9.363 10.850 11.500
	116 117 118 120 120 121 122 123 123 123 123 123 123 123 123	15 172 19 402 925 8	92 123 18 28 28 55 33	6 3 6 7 8 9 31 1 1 1	2 5 4 1 4	2 3 4 2 2 1	15 16 21 22 18 62 91 5 27	1	1	1591567634 1235812	15 15 11 24 36 57 82 4	2 1 1	1	5 3 6 7 8 1 3 1 9 1	49.00 30.66 75.83 93.00 53.57 65.37 75.41 73.96 58.88 47.72	6 10 11 10 23 15 44 8	7.083 9.180 10.909 9.600 9.621 9.933 10.545 9.687
	126 127 128 129 130 131 132 133	22 11 21 20 26 18 15	6 8 7 13 12 14 8 9	16 32 7 14 11 5 6	2112	4	22 11 21 29 26 18 14	1	1	22 11 20 26 25 15	22 11 20 26 25 13 14	12	1	15 2 2 8 14 12 6	49.66 64.37 67.42 65.41 61.50 52.50	2 7 5 10 9 9 7 7	7,500 9,360 9,350 10,888 9,666 10,785 8,142
1 5(pl)	1 2 3 4 5 6 7 8 9 10	1697 140 1645 116 15116	12 12 13 17 10 83 94	468 236122	6 3 1	1 1 1	15 17 18 14 15 14 15 14 12 19 14	4773147444	141115331	16 12 13 13 13 24 11 16	168 188 19 19 19 19 14 115	1 4 1 4 1 1	1121 1239 1244 16	4 6 12 8 6 8 8 8	3 0.0 0 6 9.0 0 4 0.5 0 4 4.6 6 4 2.8 3	11 102 5 8 11 139 1	5.67 4.700 4.700 5.700 5.700 5.700 5.700 5.700 5.900 5.900 5.900 5.900 5.900 5.900 5.900 5.900 5.900 5.900 5.900 5.900 5.900 5.900 5.9000 5.9000 5.9000 5.90000 5.90000 5.90000 5.90000 5.90000 5.900000 5.90000000000
	11 12 13 14 15 16 17 wher - occur wher - occur	13 16 18 20 11 18 16	12 9 12 10 8 13 10	1758254	1 2 2	1	12 15 18 10 18 10	11 8132	1 6 1 1 2	13 16 17 18 10 18 14	12 15 17 18 9 18 14	2 1 3 1	13 16 17 18 18 18 14	6 6 10 5 5	4916 5633 5740 6240 7900	12 8 12 7 8 11 9	6,958 5,812 5,875 6,785 8,125 7,500 5,277

Table 3.-CHARACTERISTICS OF HOUSING FOR CENSUS TRACTS, BY BLOCKS: 1950-Con.

		A	ll dwelling at	units by o d tenure	ccupancy		by co	welling u ndition a ing façil	and	Oc	cupied dwe	ling un	its	Contra	et monthly rent ⁱ	Value ¹ of o unit a	one-dwelling- tructures
Census tract	Block	Total	Owner occupied	Renter occupied	Vacant non- seasonal not dilap., for rent or sale	and non-	Number reporting	No private bath or dilap.	No running water or dilap.	Total	Persons room Number reporting		Occupied by non- white	Number reporting	Average monthly rent (dollars)	Number reporting	Average value (dollars)
^{A~1} 5(pt.)	1901234567 19222222222222222222222222222222222222	14 15 11 22 16 99 133	5 14 6 10 18 12 13	7 1 1 2 2 2 95 128	1 1 4 5	1 12 11	158 158 131 156 156 195	28 3 28 3 28	241 M2	125 157 112 204 145 95 128	10 15 7 11 20 14 15 95 120	2 3 2 3 2 9 8	1157 12045 1454 1925	7 1 1 2 2 2 5 5 1 2 7	5714 32.54 29.72	485917718 1118	5,000 4,812 14,700 12,222 6,176 6,090 4,800
	89012334567 77777777777777777777777777777777777	143 93 40 37 16 101 127 142	1 25 15	134 91 84 37 9 1 99 127 137	92221 2 5	1 2	143 93 87 16 101 127 142	1 1 5 2 1	1 3 2 1	134 91 84 38 34 16 99 127 137	134 914 334 164 927 137	25 16 10 226 26 20	134 91 84 352 10 98 127 135	142 93 84 36 9 12 12 12 127 142	30.58 2993 31.10 31.55 44.55 31.61 2994 2999	1 21 15	5,414 6,166
4-1 7(pt.)	7 8 9 2 3 5 1 5 7 1 8 9	1 28 4 6 120 22	20 32 10 21	8 4 9 1	1 3		20 36 120 22	17 10 21		28 5 9 10 22	20 3 6 9 10 22	3 3 2		2 12 12	4 9.58	1	
-18(pt.)	1345678901 11	4 13 18 18 10 11 14 14 14	2 10 18 16 9 12 7 7 10	1 2321 462	1 1 1 2	2	4 1318231 112114 114	2 4 1	2	3 121 102 113 121 122 113 12	3 121 180 102 113 12 123	1	3	2 2 3 2 1 1 3 6 1	7 6.66 4 5.66 5 41 6	2 10 18 16 9 11 4 7 9	8750 98750 8791 85540 87550 87540 8774 8774
	234567 11567 19901 21	7 138 15 16 15 12 15 12 15	5 6 11 15 8 14 10 7	2 1 2 0 3 2 3 5	1 1 5 2 3	2 1 1	673757 11757 1152 1152 1152 1152 1152	8	8	771647 11647 11402	6 715 115 117 114 12 12 12	1 1 1		2 12 8 7 2 8 7 2 5	5 9.3 7 5 6.6 6 6 8.3 3 5 0.0 0	4 5 5 105 123 123 126	8.500 10.340 9.250 9.700 7.266 8.683 6.807 7.300 8.100
	223 234 25 26 27 28 30 31	21 23 10 23 23 22 28 25 28 25 25	17 16 13 17 9 7 14 18 12	8647631938	1 2 1 4	1 1 1 1 1 1	2130 230 232 232 232 232 282 225	2 1 1	1 1 1	19200 1200 1285 1285 1885 1885 14	19 20 20 23 23 10 23 23 23 24			2649 6310 1032	65.00 7125 6222 59.16 83.33 50.00 66.66	16 15 40 16 8 14 17 11	7937 7450 67550 88700 88700 80700 80700000000
	32 33 35 35 36 37 38 39 40 41	174 224 225 224 251 219 19	13 14 10 17 14 15 16 15 10 10	3 8 17 8 9 6 15 8 7	2 3 1 2 1 2 1 2 1	1 1 1 1	17 24 25 22 24 25 31 21 21 9	3 2 4 1 3	3 24 12	162 21 22 22 22 22 20 30 10 17	121 221 222 222 222 222 222 227 17 17	1	5	3 10 14 7 8 9 7 15 9 7	566 58.55 560.35 560.85 5662.02 451.35 50.02 50.02 50.02 50.05	11 10 8 14 13 15 17 19 10	6,590 7,5000 8,00200 8,00200 5,300 5,300 5,300 5,300 5,300 5,300 5,300 5,300 5,300 5,300 5,300 5,300 5,300 5,300 5,300 5,0000 5,0000 5,0000 5,0000 5,0000 5,0000 5,0000 5,0000 5,0000000 5,00000000
	2345678912 44444455	23 15 28 16 95 10 20 21 20 22	12 9 19 10 4 39 5 10 6	7 5 9 3 4 9 5 20 4	4 1 3 6 1 2	1	23 15 28 15 94 11 30 12	2 5 1 14 3	1 7 3 8	19 14 28 13 88 10 30	19 14 28 13 88 10 30 10	1		9 6 9 5 4 5 2 6 1 8 6	58.35 56.66 78.080 83.30 53.33 56.16 62.50	13 7 10 10 38 5 4 4	8.269 7.857 8.850 8.750 12000 7.400 4.140 6.500 10.500
	53 54 55 56	19 38 8 23	10 15 4 11	9 16 2 8	7	2	19 37 8 23	2 1 5 4	2 1 5 1	19 31 6 19	19 30 6 19	21		8 22 2 11	4 3.7 5 4 9.8 6 5 7.7 2	10 9 4 7	9,250 6,933 9,625 8,142

¹For renter - occupied dwelling units and vacant nonseasonal not dilapidated units for rent. ²For owner - occupied dwelling units and vacant nonseasonal not dilapidated units for sale only.

Table 3.-CHARACTERISTICS OF HOUSING FOR CENSUS TRACTS, BY BLOCKS: 1950-Con.

.

-92

		A	ll dwelling ജ	units by o nd tenure	ccupancy		by co	welling u indition i ing facil	and	00	cupied dw	elling ur	nits	Contra	act monthly rent ¹	Value ^s of a unit s	one–dwelli structures
Census tract	Block				Vacant non-	Other		No	No		Persor				Average	1	
		Total	Owner occupied	Renter occupied	seasonal not dilap., for rent or sale	vacant and non- resident	Number reporting	private bath or dilap.	running water or dilap.	Total	Number reporting		Occupied by non- white	Number reporting	monthly rent (dollars)	Number reporting	Averag value (dollars
- 1 8(pt.)	57 58 60 61 63	15 16 7 1 2	8 8 5	6 6 2	1 1	1	15 16 7	1		14 14 7	14 14 7	1		7 7 2	6 0.8 5 7 5.7 1	б 4 3	7 :4 6 8 :7 5 4 :6 6
-19	1234507890 1	114 142 193 47 26 10 13 15 15 8	10 7 15 14 7 9 14 9 3	93 110 120 12 9 2 2 1 4 3	11 22 72 19 1 1 2 2 2	3 12 11	114 141 188 47 26 10 15 15 8	1 3 1 1	1 3 1 1	1037 127 23 1127 23 115 15 15 15	103 117 120 27 22 9 11 15 13 6	1 1 4 1	3	1039 1288 101 101 101 101 101 155	6 5.00 6 5.8 5 6 7.7 5 6 4.3 8 5 6 1 0 4 3.6 0 4 8.0 0	85 121 115 94 71	5,37 4,60 6,12 6,54 8,00 9,38 9,38 7,35
	112 13 14 15 16 18 19 20	24331 22642902 22642902 2202	15 21 19 17 20 7 8 19 18	72232 722 722 722 722 72 722 72 72 722 72	1 1 1	2 2 2 1	2433 2232 2254 2902 222 202	1		83710679808 88888 808	231 205 239 205 239 802 22			6 1 2 3 4 3 1 2	70.50 55.00 55.00 80.00	15 217 16 207 69 17	7.20 8.05 8.35 8.35 7.72 8.35 8.35 8.35 8.36 8.76 8.76 8.76
	2123 223 225 256 789 228 289	21 7 13 12 8 3 1 6 7	19 6 11 10 3 1 2	1 1 2 3 3 4 3	1 1 2	1	21 7 13 12 8 3 6	2	8	20 7 13 12 6 1 6	20 63 12 6 1	1		1 2 4 2 3	6 6.2 5 6 5.0 0	20 5 10 2 2 1	8,91 7,60 8,45 8,27
	30 31 32	19 8	4 6 8 3	12		1	18 18	2 7	5	7 18	18 18	1 2 2		3 10	3 0.0 0 5 3.5 0	3 5	5.0 (8,0 (
	32 34 35 36 37	5 3 9	1 8	2 2 1	-		0 5 3 9 3 5 1 9			8 5 3 9 3	8 5 3 9			2 2 1		7 3 7	8.17 10.50 8.78
	38 39 40 41	3 5 19 8 15 19	3 5 18 4 8 13	1 4 4 4	2	1	5 19 8 15 19	3	1	3 5 19 8 12 17	3 5 19 8 12 16			1 4 6	5925 51.66 59.16	3 5 18 2 7 8	11.16 6.50 11.19 4.92 5.00
	4 2 4 3 4 4 4 5 4 6 4 7 4 8 5 0 5 1	26 17 13 25 17 22 13 8 97 7	11 10 8 16 16 16 5 7 6	11 5 6 1 4 1 2 2 1	1 1 1 1	1	26 17 25 17 25 17 27 27 27 27 27 27 27 7	9 7 1 1	7	22 16 13 24 17 20 13 7 9 7	22 16 13 24 10 1 7 9 7	22 3 2	3 1	975615 221	4 3.55 4 5.71 5 0.00 5 5.8 3 6 3.2 0	9965 1566 1866 1866 66	4.1.6 5.00 5.00 4.50 6.87 6.87 6.87 7.75 8.00
	52 53 55 55 55 57 55 59 61 61	20 18 28 20 30 19 20 20 20 20 20 20 20 20 20 20 20 20 20	14 19 16 12 15 15 19	6 7 6 6 1 4 5 9 1 1	22 1 3 1 3 1 3 2	1 1 1	20 127 220 229 120 120 20 120 20 20 20 20 20 20 20 20 20 20 20 20 2	15 83314	3	20 16 22 19 27 20 20 20	20 165 29 167 200 20 20	112122		5 97 67 16 47 9 13	8 3.00 4 4.11 5 0.00 6 2.2.14 4 3.12 5 5.00 5 7.14 5 5.92 5 0.92	14 75 15 14 17 18 14 95	72219 72219 5075 4075 505 5075 5075 5075 5075 5075
	62 63 64 65	17 21 8 2	10 15 8	6 6	1		17 21 8	3	3	16 21 8	16 21 8	1		7 6	50.57 70.83	7 12	6.1 4 7.7 0
	66 67 68 69	19 22 1 6	8 7 1	10 12	1 2	1	19 22	2	2	18 19	18 19	2 1		11 14	4 6.0 0 4 6.7 1	8 6 5	6,87 5,56 7,30
	70 71 73	8 8	6 7	4 2 1	1		6 8 8	1		5 8 8	5 8 8	1		521	6 4.0 0	1 3 6	4,1 6 7,4 1
	74 75 77	80 83 18 12	41 64 5 10	29 18 11 1	9 1 1 1	1	80 81 18	9	5	70 82 16	70 81 16	1		32 17 12	48.34 77.82	35 60	5,57 9,38
	78 79 80 81 82 84	8 13 20 10 16 8	5 11 14 7 11 6	12 5 23 1	1	12111	12 8 13 20 10 16 8	1 1 1	1	11 7 11 19 9 14 7	11 7 11 19 9 14 7			18 1 1 5 1 4 1	7791 67.00 55.00	2 10 4 11 11 6 7 6	8,25 6,77 8,45 7,45 9,41 10,71 7,03

Table 3.—CHARACTERISTICS	OF	HOUSING	FOR	CENSUS	TRACTS, BY	BLOCKS:	1950 – Con.

		A	ll dwelling an	units by o d tenure	cupancy		by co	welling undition a	ind	Occ	cupied dwe	lling un	its	Contra	ct monthly rent ¹		ne-dwelling- tructures
Census tract	Block	Total	Owner occupied	Renter occupied	Vacant non- seasonal not dilap., for rent or sale	Other vacant and non- resident	Number	No private bath or dilap.	No running water or dilap.	Total	Persons room Number reporting		Occupied by non- white	Number reporting	Average monthly rent (dollars)	Number reporting	Average value (dollars)
A-19	85 86 87 88	3 14 13 2	2 5 5	1 8 7	1	1	3 14 13	3 7	1 6	3 13 1 2	3 13 18	1		1 9 . 6	5 3.3 3 5 0.0 0	1 3 4	6,333 5,625
	89 90 91 92 93 94	14 19 15 11 13	6 11 13 8 7 13	5 5 1 3 3 1	2 1 1 2	1 2 3 3	14 19 15 11 13 19	1 2 2		116 14 11 10 14	11 16 14 11 10 14			668899	8 0.3 3 7 1.6 6 5 1.6 6 4 4.3 3	3 7 11 7 6 11	9,166 9,785 12,063 9,357 9,916 9,545
	9567 9978 9999 10012 1003 1004	20 9 19 6 15 13 18 30 4	15 6 10 7 9 8 7 16 1	5161 153723 123	3 1 1 1	2 1 1 4 1	20 9 19 6 15 13 18 29 4	1 1 1 1 1	1	207 168 54 111 148 284	20 7 16 5 14 11 14 27 4	1 1 1		5 19 1 1 4 4 6 1 1 3	5 8.0 0 6 2.4 4 5 2.7 5 7 6.2 5 6 4.1 6 6 5.0 0 4 8.3 3	11 4 9 6 3 3 6 2 12 1	10454 30375 8111 9500 10566 14166 9916 8333
	1006 1007 1008 1099 1111 112 113 114	13 14 16 13 15 40 10 18 10	6 1 9 10 8 32 4 3 7	6 2 4 3 3 4 6 3 1 3 3	1 1 2 4 1	1 3 2	13 34 16 13 15 40 10 17 10	2 5 2	8	1 3 3 3 3 3 1 1 3 1 4 6 0 6 0 1 1 3 1 4 6 0 6 0	12 3 13 13 13 13 11 36 10 15	1		7 8 5 4 3 7 4 5 1 3 1 3	6 5.7 1 6 1.0 0 1 0 0.5 0 6 8.3 3 7 2.8 5 7 7.5 0 4 9.4 0 4 7.1 8 5 8.3 3	3 8 10 7 6 27 3 2 7	7.833 8.475 8.900 8.428 9.950 10.059 11.000 8.000
	1117 1117 1118 1128 1128 1128 1128 128 128 128 12	7 18 20 14 15 18 12 19 24	2 10 5 17 7 9 12 7 16 19	4 5 2 4 4 4 2 5	1 2 1 1	1 1 4 1 1	7 18 20 14 15 18 12 19 24	1 5 2	1 1 1	6 6 6 7 9 1 6 1 1 1 8 4	66609361184 29361184	1 1		47 MM4M424	71.25 75.00 31.66 60.00 38.33 50.00 57.50	1 6 17 5 7 8 5 15 15	1 1.28 5 9.000 8.558 5.960 7.928 6.500 7.600 8.800 8.133
	1227 1227 1228 1229 1230 1331 1334	20 23 57 263 140 120 10	14 14 3 16 19 7 15 12 5	561 191 4454 54	1 1 3 2	122 2211	20 25 76 23 140 10 10	1 3 3 1	1 22 1	19 20 55 20 19 19 19 19 9	120455001979 2221979	1 2		5521833474	9 0.0 0 7 2.0 0 7 3.7 5 7 0.0 0 8 7.6 6 6 0.0 0 6 0.0 0 6 8.7 5	8 11 2 14 17 13 9 4	9.000 11.636 9.178 8.588 5.714 5.500 8.555 6.500
	135 136 137 138 139 140	17 8 17 20 13 17	10 6 11 16 11 11	6 8 8 8 8 8 8 8 8 8 8 8 8 8 8 8 8 8 8 8	1 2 1	1 1	17 7 17 20 13 17	8	2	16 8 14 13 17	16 8 14 18 13 17			6 15 22 6	75.83 81,80 80.00	10 6 8 15 10 7	7.100 7.583 9.137 9.333 8.750 10.142
A - 20	1 2 3 4 5 6 9 0 10 1 5	20 78 30 41 6 13 54 28 28 28	662747071 2071	14 14 13 15 14 16 13	1 15 3	3111511	20 78 416 13 54 217	13 77 25 12 4	10 3 1 7 3	20 786 40 124 234 14 234	20 78 26 40 5 12 34 23 14	4 9 1 2 3	10 12	72531255 1112556 110	4 2.1 4 6 2.4 6 6 0.0 0 1 1 1.2 0 9 9.6 6 5 9.1 8	4 1 9 21 7 14	2,975 9,555 9,166 3,685 9,892
	1012356789	97 6 16 18 387 18 27 19	1253920 1920 11226	723 1372 3733 3733 43	24 2 4	1 2 1	96 68 128 184 384 17 27 17	1 1 9	1 1 3	73 56 16 383 16 26 19	72 5 15 16 380 16 26 17	1 13		93313912342 37342	6 8.27 8 3.3 3 6 0.0 0 6 2.7 7 2 9.7 2 7 3.3 3 7 3.7 5	5 10 6 2 5 12 21 12	7.060 5.850 7.583 8.800 10.125 11.523 10.125
•	30123367 33367 3390 40	1 1 1 2 5 8 5 8 5	1 12 2	4 3	1	11 1 3	13 65 5	2		1 5 5 2	1 5 5 2			1 4 3	42.00 76.66	1 1 1	

⁴For renter - occupied dwelling units and vacant nonseasonal not dilapidated units for rent. ⁴For owner - occupied dwelling units and vacant nonseasonal not dilapidated units, for sale only.

Table 3.-CHARACTERISTICS OF HOUSING FOR CENSUS TRACTS, BY BLOCKS: 1950-Con.

		A	ll dwelling aı	units by o nd tenure	cupancy		by co	welling u ndition s ing facil	ind	Oc	cupied dwe	lling un	its		ct monthly rent ¹	Value ² of o unit s	ne-dwellin; tructures
Census	Block			<u> </u>	Vacant non-	Other	prume		No		Persons				Average		
tract	Diota	Total	Owner occupied	Renter occupied	seasonal not dilap., for rent or sale	vacant and non- resident	Number reporting	No private bath or dilap.	running water or dilap.	Total	Number reporting	1.51 or more	Occupied by non- white	Number reporting	monthly rent (dollars)	Number reporting	Average value (dollars)
- 20	47 50 512 56 57	29 1 4 27	1 23 23 23	29 3 2 1		. 3	24 4 26	26	3	29 4 24 24	24 44 24	20		84 3 2 1	4 5.7 0 6 0.0 0	1	
,	57 58 59 60 61	23 1 17 3 1	23 2 1	13 1	1	2	22 17 3	22	1	23 15 2	22 15 2	18		13 2	51.69		
	623 667 679 711 728 74 75	2 1 2 8 20 15 30 10 30	5 9 6 4 15 2 5	2 12 14 11 12 8 22	2	1	8 21 19 15 28 30	2 2 3 10 3	3	7 20 15 27 10 27	7 21 20 15 27 10 27	3 3 6		2 12 14 11 12 8 25	39.25 36.92 57.72 48.75 63.75 65.68	4734 1214	6,00 4,74 11,66 4,62 3,67 5,12
	76 778 79 81 835 855	28 32 18 12 18 6 22 14	19 23 11 3 8 4 1 22 13	8 4 7 6 9 1 2 1	4 2 1 1 1	1 1 1	282 128 128 56 23 13 23	3 1 20 13	3	27 27 19 17 15 16 22 14	27 26 18 9 17 5 1 6 22 13	2 1 1 2 14 11		6 7 7 10 2 2	4 4.50 6 0.00 8 2.8 5 6 2.1 4 7 8.00	136 158232 133	5.50 8.70 1.2.50 9.50 1.60 70
	87 80 91 93 95 95 97 97 100	1 34 11 37 17 6 723	1 5 6 3 5 3 9	6 2 6 3 1 14 14 1 3	2	87	34 11 37 17 6 722	1		72 11 13 7 16 7 22	7 2 11 3 7 17 6 7 22	1 1 1		5 8 3 1 14 4 13	71.00 60.83 75.00 66.64 47.50 50.46	122 424	6.7 7.1 : 9.1 :
	101 102 103 104 105 105 107 108 109	65246114 12246114 244	1 57 11 15 12 9	5 9 10 11 18 12 4	1 1 1 2	5 2 2 2	5 15 22 24 36 22 13	4 4 2 2	4 3 1	6 14 17 22 33 24 13	5 14 17 22 33 23 23 13	1 · 1 · 1 2		4 7 10 11 17 9 4	33.75 55.00 57.54 57.76 56.11 56.25	5 5 8 5 9 9	6.0 5.8 9.6 8.8 7.6 7.6
	110 111 112 113 114 115 116 117 118 119 120	14 1569 148 267 173 594	7 6 7 6 8 5 11 7 4 40 43	5 69 12 5 3 13 7 7 22 40	2 1 1 1 2 5	2 1 1 2 1 1 2 1 0	14 156 18 14 26 17 152 94	1 12 12 12 12 12 12 12 15	1 2 1	12 168 183 24 112 83	12 16 17 13 24 14 12 53	2 1 1 2 1 6 2		7 9 12 5 3 13 8 7 14 44	51.85 59.00 72.77 56.00 71.66 48.92 59.37 42.42 55.52	4 5677364848	7,7 6,9 7,1 6,8 7,5 8,0 6,8 8,7 7,0
	121 122 123 124 125 126 127 128 129 130	25594 1623 1680 93 1993 1993	5 5 8 4 6 6 1 1 8 4 8 1 8 1 8 3 1 8 1 8 3	15 102 14 15 26 4	5 7 2 2 3	6 2 2 1 3	25 159 24 150 19 19 3	7 1 4	3	20 15 56 20 30 16 34 10 16 3 4	205600 15600 12606 12606 1206 1206 1206 1206 1206	1		20 10 35 15 20 6 4	61.05 56.90 48.00 51.66 71.20 43.00 60.25 55.00 71.25	2 3 10 11 11 10 7 10 3	5 /8 8 /5 7 /3 6 /3 6 /3 9 /3 8 /0 1 0 /8 8 /3
	131 132 133 134 135 135 137 138 139 140	9771696975 11975	26 163 122 122 15 56	592715 12715 1329	1 1 2 1	2 2 1 3	977159 32329 1865	1125	1 1 3	7 35 30 29 14 18 17 15	7550 25038 1487 11715	1		4 19 18 16 9 5 9 3 28 8	62.005 51.001 501.316 522.66 522.66 646.83 668.83 42.50	1 10 9 8 8 4 14 3 6	9,9 9,3 6,6 7,5 9,1 11,2 7,6 4,8
	$141 \\ 142 \\ 143 \\ 144 \\ 145 \\ 146 \\ 147 $	7 13 4 17 8 16 14	7519297	433477	3.	1 4 2	7 12 4 17 8 16 11	1 2 2 3	1 2 1	7 9 1 2 6 1 6 1 4	7 9 12 16 16	-		7 3 4 4 6 6	6 5.0 0 5 1.3 3 5 5.0 0 5 6.5 0 5 0.1 6 4 4.6 6	7 3 1 6 2	4,4 11,6 9,0 5,3

¹For renter - occupied dwelling units and vacant nonseasonal not dilapidated units, for rent. ²For owner - occupied dwelling units and vacant nonseasonal not dilapidated units, for sale only.

	T	able 3	-CHAR	ACTEI	RISTIC	IS OF	HOUS	ING	FOR	CENSU	IS TRA	CTS,	BY BI	OCKS:	1950 – Co)п.	
		A	l dwelling an	units by o d tenure	cupancy		by co	velling u ndition s ing facili	indi	Occ	upied dwel	ling un	its	Contra	et monthly rent ⁱ	Value [‡] of o unit s	ne-dwelling- tructures
Census tract	Block				Vacant non- seasonal	Other vacant		No	No running		Persons		Occupied		Average		Average
×		Total	Owner occupied	Renter occupied	not dilap., for rent or sale	and non- resident	Number reporting	private bath or dilap.	water or dilap.	Total	Number reporting	1.51 or more	by non- white	Number reporting	monthly rent (dollars)	Number reporting	value (dollars)
A-20	148	. 3	1	1		1	3			2	2			1			
	152 153 154 155	3 9 14 15	8 4 10 7	1 8 3 5	1 1 4	1	3 8 14 15 17	2		9 12 13 12	8 12 13 13	4		1 9 3 6	67.22 66.66 60.50	5 2 8 7	7,700 8,875 7,000
	157 158 159	17 14 22 7	10 7 3	4 11 3	2	21	14 22 7			14 18 6	14 18 6	1		4 13 3 3	52,50 57,92 70,00	3 8 4 2	7.250
	160 161 162	11 15 6	8 5 1	3 8 5	2	-	10 15 6	1	1	11 13 6	11 13 6	1		3 10 5	65.00 51.30 94.00	2	7,875
	163 164 165	20 13 6	13 8 4	5 7 4 1	1	1	20 13 6	1	1	20 12 5	20 12 5			7 5 1	40.71 49.30 50.04	12 8 4 5	5,291 6,437 6,875 6,200
	166 167 168 169	40 25 22 24	11 14 9 14	23 10 12 9	4	81111	40 25 22 24	5 3 2 2	1 2 1	34 24 21 23	33 24 21 23 20	1		21 8 11 7	55.62 53.18 45.71	6 6 10	6,750 6,250 8,300
	170 171 172	22 18 20	15 11 10	5 7 6	1	1.	22 18 20			20 18 16	20 18 13			6 6 5	59.16 61.66 60.00	14 9 6	8,785 8,166 8,083
	173 174 175	45 18 1	11 3	21 11	11 4	8	44 18	11	1	16 32 14	30 12	6 8		30 15	54.23 63.20	3	5,833
	176 177 178 179	15 18 17 13	5 9 7 4	9 9 9 8	1	1	15 18 17 13	1		14 18 16 12 17	14 17 16 12	1		8 8 10 8	49.37 55.00 68.50 53.12	5 3 3	7,300 8,333 6,566
	180 181 182	19 23 26	11 13 13	6 8 13	1	1 1 1	19 23 26	2.	8	17 21 26	17 21 26	2 1.		6 7 12	5 5.8 3 3 7.4 2 5 5.4 1	12 12 7	7.500 7.958 6.214
	183 184 185	122 122 6	8 47 5	1 7 1	3	1	15 121 6	1	1	15 118 6	15 117 6	3	1	12 7 73 1	56.42 68.28	7 38 4 3	7,714 9.039 9.250
	186 187 188 189	28 8 36	3 15 1 11	11 6 18	1 1 5	1 2	3 27 8 36	1		3 26 7 29	3 26 7 29	2		11 7 16	64.72 56.42 51.16	10 1 8	7,333 7,000 8,687
	190 191 192	21 11 21	9 3 9	10 7 9		2 1 2	21 11 21			19 10 18	19 10 18	1	1	10 6 9	48.70 58.33 76.66	5 3 9	7.600 8.666 8.444
	193 194 195	19 33 12	10 7 4	8 19 7	1 1 6 1	1	21 19 33 12	1 2	1 1	18 18 26 11	18 26 11	2	-	9 7 18 7	48.42 60.55 51.71	9 5 4 1	9,800 10.625
	196 197 198 199	1 8 5 4	3 4 3	3 1 1	1	1	8 5 4			6 5 4	6 5 4	1		4 1 1	7625	2 3 3 2	9,000 8,566
	200 201 202	4 14 48	8 8 8	1 10 37	8	1	4 14 48	2	1	4 13 39	4 13 39	1		1 10 41	51.50 57.29	2	
	203 204 206	30 44 6	10 11 1	15 24 5	2 7	1 3 2	30 41 6 7	1 21	1 1 1	25 35 6	25 32 6	1 5		16 27 5 3	50.31 52.70 65.00 56.66	4 3 1	8,750 7,333
	207 208	7 17	10 10	8	1	1	17	3	1	6 16	6 16	ļ		6	47.00	6	5,000
A-21	1 2 3	11 20 39	5 9 24	4 8 9	232	4	11 20 37			9 17 33	9 17 31			6 11 8	63.33 74.18 81.87	4 5 17	33750 12600 15176
	4 5 9	17 10 11	11 5 5	4 3 3	2	2	17 10 11			15 8 8	15 8 8			2 5 7 1	68.00 50.00	10 3 4 8	17800 5000 15750 22500
	10 11 12 13	16 12 3 6	10 8 2 4	3 4 1	1	8	16 12 3	-		13 12 3	13 12 3 4	1		4	58.75	5 1 4	2 5.1 0 0 2 0.87 5
	14 15	8 14	5 9 7	1 4 1	1	1 1 4	8 14 13			6 13 8	6 13 8			8 8		5 7 6	22.000 25.285 21.666
	16 17 19 20	13 23 1	3	14	3	3	21			17	15			15 3	9413 66.56	11	24000
:	21 22 25 25	16 3 10 9	13 2 10 6	3 1 3			16 3 10 9			16 3 10 9	16 3 10 9			3	106.66	10 10	30,800 28,333
	26 27 28	12 6 11	12 6 9			2	12 6 11	-		1 2 6 9	12 6 9					12 5 9 3	28,583 28,200 25,333
	29 30 32 33	8 13 17	4 9 14	4 1 1	3	1	18 13 17 18	,		8 10 15 12 3	B 10 15 12			4 3 1	156.25 126.66	9 14 11	30,000 24,777 26,285 23,181
	36 37	12 3 9	11 2 7	1		1	39			10 10 10 10 10 10 10 10 10 10 10 10 10 1	3			1.		12	21,000

DI DI OCIC ---1000

 I
 I
 I
 I
 I
 I
 I
 I
 I
 I
 I
 I
 I
 I
 I
 I
 I
 I
 I
 I
 I
 I
 I
 I
 I
 I
 I
 I
 I
 I
 I
 I
 I
 I
 I
 I
 I
 I
 I
 I
 I
 I
 I
 I
 I
 I
 I
 I
 I
 I
 I
 I
 I
 I
 I
 I
 I
 I
 I
 I
 I
 I
 I
 I
 I
 I
 I
 I
 I
 I
 I
 I
 I
 I
 I
 I
 I
 I
 I
 I
 I
 I
 I
 I
 I
 I
 I
 I
 I
 I
 I
 I
 I
 I
 I
 I
 I
 I
 I
 I
 I
 I
 I
 I
 I
 I
 I

Table 3.-CHARACTERISTICS OF HOUSING FOR CENSUS TRACTS, BY BLOCKS: 1950-Con.

		A	ll dwelling ar	units by o ad tenure	ecupancy		by co	welling u ndition a ing facil	and	Oc	cupied dwe	lling un	its		ct monthly rent ¹		one-dwelling structures
Census tract	Block				Vacant non-	Other		No	No		Persons				Average		
		Total	Owner occupied	Renter occupied	seasonal not dilap., for rent or sale	vacant and non- resident	Number reporting	private	running water or dilap.	Total	Number reporting	1.51 or more	Occupied by non- white	Number reporting	monthly rent (dollars)	Number reporting	Average value (dollars)
A - 21	39 42 43	27 35 3	10 2	3 6 1	12 11	6 8	18 35 3			9 16 3	9 16 3	1		13 15	83.84 91.73	6 9 8	80.888 80.666
	44 45 46 47 48 49	1 5 34 30 9 4	5 13 8 7 4	2 3	8 9 2	11 10	6 34 30 9 4			6 15 11 7 4	6 15 10 7 4			9 10	115.55 101.00	6 13 7 9 2	2 2 8 3 2 2 0 0 7 6 2 4 4 2 6 2 4 8 3 3
	50 52 53 54 55	32 15 5 3 1	4 9 13 5 3	6	9	8 2	32 15 5 3			15 13 5 3	15 13 5 3			12	118.33	6 13 5 3	21,500 25,692 37,000 39,333
	56 57 58 59 61	4 6 6 2 3	4 6 5 6		1		4 6 6			4 6 5 6	4 6 5 6					4 6 6 6	43,750 59,833 53,583 40,166
	62 63 66 67 68	3 4 1 7 1	3 4 7				3 4 7			3 4 7	3 4 7					3 4 7	65,333 32,750 39,142
	69 72 73 74 75	10 2 15 5 1	3 6 3	5 6 1	1 1 1	1 2	10 15 5			8 1 2 4	8 12 4	3		6 7 2	87.50 114.28	2 4 3	25.000 29.666
	76 77 78 79 80 81 83	14 6 7 36 19 8 6	5 1 2 4 7 5 1	7 5 20 8 3 1	1 11 4 2	1 2 1 2	14 6 7 36 19 6 4	1	1	12 6 5 24 15 8 2	1 2 6 5 2 4 1 5 6 2			8 5 39 1 2 1 3	8 0.0 0 8 1.0 0 7 0.0 0 6 8.0 0 7 0.4 1 4 1.66	3 1 1 2 3 4	17.333 14.000 18.000
	84 85 86 87	18 3 4 1	4 3 3	13		1	18 3 4			17 3 4	17 3 4			11 1	7 5.9 0	2 3 3	15,000 15,666
- 22	2 3 4 5 6 7 8 9 0 1 1	131 26 27 18 18 27 23 19 11 11	1 10 13 10 9 7 9 13 5 5	86 14 12 8 18 10 5 6	43 1 1 4	1 1 2 1 1 1	131 26 27 18 27 28 18 27 23 11 11	16 121 14 1	1 4 1 2 3	87 25 17 19 19 11 11	8225 825 1125 181 11	1 1 1	1	127 14 12 7 6 18 12 4 5	83.66 49.00 47.16 101.42 48.50 40.22 48.33 67.50 54.66 53.00	4 5 7 7 8 1 4 5	10000 8000 6,585 8085 12,312 11090 8,375 7,600
	12 13 14 15 16 17 18 19 20	21 30 11 15 38 25 22 1	14 9 6 15 9 15	5 17 17 17 17 11 7	4 1 5 5	1 1 1	21 30 11 15 38 24 21	1 1 2 3	1 1 2 2	20 26 132 20 22 22	20 26 10 132 122 22	1		5 17 15 23 15 7	51.00 46.35 69.00 51.52 75.53 72.14	11 , 7 8 4 7 4 9	8.07 2 5.1 4 2 8.3 3 7 1 0.6 2 5 9.5 0 0 1 0.5 0 0 1 4.6 6 6
	21	390 7	2 1	283	102	3	375 6	2	2	285 7	276 7	2	1	368 6	86.27 44.50		
	22 23 24 25 27 29 31 31	24 15 21 17 20 18 18 17 25	6 111794 11333 133	15 310 10 12. 5 4 4 39	1 1 2 1 1	2 1 1 1 1 2	24 1216 208 187 25 125	3 3 2 2	23	214 121 127 129 157 162 122	21 14 21 120 15 17 16 22	1 1 1 1		16 10 8 11 5 23 4 7	6 4.5 6 7 1.3 0 4 7.5 0 3 8.7 2 4 6.4 0 4 8.3 3 4 8.7 5 5 0.7 1	40 82 82 11 11 19	1 5,87 5 1 4,1 5 0 9,06 2 8,000 8,818 9,09 0 9,09 0 6,5 3 3
	37345 375678901 379144	36 24 13 15 18 17 9 88 10 48	11 12 12 12 12 12 12 7 5 15	17 823 342 504 32	5 2 1 2 1 7 1	3 2 2 4 1	36 24 13 15 18 79 85 10 48	1 1 1 3	1 1 2	28 20 15 16 16 77 77 47	28 20 15 16 16 76 9	1 1 1 2		21 10 25 42 54 53 4	4 8.7 1 4 7.6 0 4 4.0 0 6 3.7 5 5 6.5 6 5 2.5 0	6 8 7 1 2 7 9 6 1 7	6,500 6,437 9,928 1,2,857 1,3,222 1,4,333 1,3,500
	42 43 44 45	18 1 13 25	16 8 9	1		1	18			47 17 13	47 17 13			32 1	59.50	7 14	11.857
An oracle statements	46	22 22 upied dwell	20	12	4 1	1	25 22			21 20	21			16 1	4 7.0 0 4 5.0 0	7 9 19	8,642 6,866 8,868

Table 3. -- CHARACTERISTICS OF HOUSING FOR CENSUS TRACTS, BY BLOCKS: 1950-Con.

		A	l dwelling an	units by oa 1d tenure	ccupancy		by co	velling u ndition a ing facil	and	Oce	supied dwe	lling un	its		et monthly rent ¹	Value ² of c unit s	one-dwelling tructures
Census tract	Block	Total	Owner occupied	Renter	Vacant non- seasonal not dilap., for rent or sale	and	Number reporting	No private bath or dilap.	No running water or dilap.	Total	Persons roor Number reporting		Occupied by non- white	Number reporting	Average monthly rent (dollars)	Number reporting	Average value (dollars)
¥-55	480 512 553 555 558 558 558 559	19 16 123 17 121 131 4 9 10	11 12 14 14 12 12 12 20 9	73 85 81 12 1	1	1 3 1	176 1237 1213 1490	1 1 1	1 1 1 1	1162271 121721 13779	1162 1122 1122 1137 9	1		62 85 81 13 1	5656 5412 5550 6500 6538	91232210 11232210 12078	9830 9790 9550 9550 8208 12708 13954 140857 16857 15375
	6666666666 666666666666666666666666666	150 162 118 21 221 221 31	4 63 81 14 13 12 13 9	8 3 3 5 6 8 2 9 19	3	3 1 1 1 1	15 16 18 21 22 15 23	1 1 1	1 1 1 3	1 2 95 1 5 1 1 20 1 4 28 28 28	12 9 15 11 17 20 21 4 22 28	1		8223478192 20192	6 5.62 6 5.00 5 5.00 7 0.7 1 5 4.3 7 5 8.8 8 6 2.0 4	2 4 9 8 9 1 1 1 1 1 9 6	12500 13222 11562 12.777 12.6272 12.006 14.1600 11.500
	7012 7734 7756 778 778 778 779	191 14 17 122 199 199 29	106 169 1644 148 153 13	922 21 37 51 51 0	1 2 1 3 4	2 1 1 2	19 2147 1224 1189	1 2 2 2	2 1 1	198 1177 1271 12683 23	19 17 17 17 17 17 17 17 16 17 23	1		923 135 423 11	49.11 93.33 53.60 57.50 43.33 65.90	10 16 14 14 14 15 15 11 7	8,310 8,500 12,500 8,514 9,228 6,587 10,766 11,000 14,928
	80123456789	315 1553 328 10 20	12245 1145 1191508 11508	16 1 18 13 13 8 3 8 2	3	2 3 1 3 3	315 155 435 312 810 20	1 2 1 2 4	1 2 1 1 4	234 1134 2398 1122 1122 20	27 13 14 32 24 32 18 18 18 18 19	1		18 22 13 13 6 2 2	6 8.0 5 7 2.0 4 6 0.0 0 7 5.7 6 5 2.5 0 6 1.5 0	125 1110 1110 1465	11636116300164331150001536001536008750907161090011600
	902 993 995 9967 9967 999 100	2192 192 150 150 228 150 228 17	12 12 17 17 14 12 15 15	6 6 12 5 3 4 6 6 10 4	1111	2 2 1 2 1 2 1 2	2192 192 1150 1150 288 17	1 1 1 2 1	1	18 18 22 17 15 18 25	18 17 29 21 15 18 25 15	1		?535235 15235 16	8 6.4 2 4 8.00 5 4.2 3 6 1.4 0 6 7.6 6 7 4.0 0 4 8.1 4 6 6.5 0 1 0 5.0 0	6 12 11 14 12 11 12 8 9	10750 9,290 9,221 9,221 9,375 10,005 9,455 7,166 7,750
	101 102 103 104 105 106 107 108 109 110	311150 1150 1574 1781 781	13 11 12 14 10 12 49 13	8 18 20 20 30 3 4	9 3 4 1 2 2 8	7 1 1 1 2	375 111 340 157 157 172 17	9 1 1 3	1 1 1	21110904 1110904 1727 1727	21 11 309 304 732 17	1 1 1	1	15 21 6 20 31 4 3	63.18 61.90 54.16 5325 66.66 57.51 71.25 70.00	9 13 11 5 10 9 12 37 16 9	19.38 14.730 13.809 16.650 7.422 7.08 7.510 8.722
	1114 11145 1115 1116 1116 1189 1120 1221	1492 1128 11128 340 47	10 19 15 14 8 12 9 15 8 7	4 9 6 3 2 7 17 21 18	1 3 1 3 6	1 1 1 1 8	14 29 207 11 28 39 40 7	5 11	5 5	1817 221096666 227	18 280 199 266 266 7	1	z	3 9 5 2 1 9 17 23 22	79.66 68.00 64.00 49.11 38.88 63.86 66.63	8 13 10 12 8 10 4 10 3 7	11250 10269 9.250 8.312 7.000 5.500 15.700 14.857
	1 234567891234567890 111111111111111111111111111111111111	3 57 13 13 14 13 14 15 67 8 1 14 15 67 8 7	7 311100461141 11419310811284	4 15 19 22 9 8 13 6 3 16 8 3 16 8 3	3 2 9 3 1	1 2 3 1 1 1 1 3 1	357339337874453797 8113112211151 1151 12	1 2 1 3 5 6	1 1 1 3	3561334360743 21133436074344707 114344707	356 260 133 143 135 200 174 134 134 134 170 174 137 411 707	1112		3 15 19 8 2 11 8 1 3 41 14 6 3 3	6833 7120 6166 5700 8250 57.72 4062 5333 68.92 4333 68.92 4333 68.92 55.36	3 1 6 9 6 1 5 8 2 10 7 3 8 1 7 3 8 1	1 2.0 0 0 9.3 3 7.2 5 0 1 0.0 4 5 9.8 0 0 9.6 2 5 1 0.8 7 5 6 5 8.6 4 8.6 4 8.

¹For renter - occupied dwelling units and vacant nonseasonal not dilapidated units for rent. ¹For owner - occupied dwelling units and vacant nonseasonal not dilapidated units for sale only.

Table 3.-CHARACTERISTICS OF HOUSING FOR CENSUS TRACTS, BY BLOCKS: 1950-Con.

T Construction of the second secon		Al	l dwelling an	units by or d tenure	ccupancy		by co	welling u ndition a ing facil	ind	Oc	cupied dwe	lling un	its		ct monthly rent ¹		ne-dwelling- tructures
Census tract	Block				Vacant non-	Other		No	No		Persons				Average		
		Total	Owner occupied	Renter occupied	seasonal not dilap.,	vacant and non- resident	Number reporting	private	running water or dilap.	Total	Number reporting	1.51 or more	Oecupied by non- white	Number reporting	nverage monthly rent (dollars)	Number reporting	Average value (dollars)
A-22	1423 1443 1445 1445 147 147 1490 1490	1257688124 128412 128417	14 799 15 1132 10 11	3 146 5 2 7 6 1 9 6	3 12 1 1 1	1 1 1 1 1	1257 128 118 24 24 24 24	9 1 2 2	4	12154 11789397 11211	17 125 14 178 189 29 14	2 2 1 1		26 167 72 77 10 5	5 0.3 1 6 6.4 2 6 8.0 0 7 5.4 2 7 3.5 7 6 0.0 0 7 2.0 0	126595921198 1298	10.333 8.500 7.000 8.388 9.2777 11.1223 9.166 8.687
	151 152 153	20 15 8	5 14 5	12 1 1	8	1	20 15 8			17 15 6	17 15 6			12 1 1	57.91	5 14 2	9.800 10.964
	154 156 157 158 159 160 161	2 8 51 20 28 2 5 20 25	2 1 15 3 7 10	6 28 16 19 13	4	4 1 .2	6 3 48 11 27 25	2 5 2 2	5	8 3 43 19 26 23	8 3 42 19 25 23	5		6256 25613 21813 119	4 5.0 0 4 2.4 0 4 4.1 8 5 2.3 8 5 6.7 6	1 8 1 6 5	6,562 10,666 9,700
	162 163 165 165 1667 168 169 170	535141731 117311731	10 82 14 7 2	3536 169 453	2		15 13 31 14 11 6 3	21	1	13 13 35 30 13 11 7 3	13 13 28 13 11 6 3	1		55 177 10 43 3	6 6.00 6 0.00 6 3.8 4 6 0.5 8 5 9.00 6 1.2 5 8 3.3 3 8 0.0 0	9 .6 20 11 4 1	8.111 7.665 12.700 9.636 9.375
A - 23	1234545670	14 18 18 10 70 10	13 18 18 14 13 3 3 6	1 14 1 2 4 2	1 2 2	1	14 18 18 17 27 4 9 7	1		14 18 16 27 4 7 5	14 18 18 26 4 7 5 10	1		1 13 13 5 4 4	60.00 66.30 64.00 81.25 68.75	128 112 112 22 22 22 22 22 24	8.016 10.805 12.000 9.208 9.055
	18 190 223 233 267 290 290	12 28 190 17 10 10 13 14	10 12 14 17 18 14 8 10 9 10 10	1 822 1 32 3 1 3	21	1	12 228 19 207 11 92 13 13 14	21		11 206 19 19 10 10 102 121 13	11 206 199 197 100 121 13			822171 114	6 0.6 2 8 5.0 0 5 3.5 0	8 91 17 14 80 92 6	7.625 7.666 8.909 10.882 9.500 9.250 10.855 9.250 10.055 9.875 7.250
	31 32 33 34 35 36 37 44	22 18 15 16 20 30 17 1	16 16 13 16 19 18 11	5 1 12 4	1 2 2	1	22 18 15 20 28 17	1 1 1	1 1 1	21 16 14 16 20 30 15	21 16 14 15 20 30 15	1		3 12 6	91.66 61.75 60.00	14 17 116 19 17 7	9.571 9.52 1.000 10.093 10.263 10.882 8.285
	46 47	7 8	б 3	1 3		2	7 8	12	2	7 6	76			13	71.66	. X	
	4 4 5 5 1 2 3 4 5 5 5 5 5 5 5 5 5 5 5 5 5 5 5 5 5 5	6 19 7 9 4 11 9 5 3	2855424847	4 10 1 5 2 7 1	1 4	1	6 19 9 3 11 9 5 3	6 1 1 1	2	6 18 5 9 4 11 9 4 3	6 18 5 9 3 11 9 4 3	11		498158611	58.75 53.88 42.00 40.83	448313633	9.500 12.750 9.437 15.166 8.000 8.000 8.333 9.556
	58 59 661 683 65 667 667	8 10 5 16 18 30 8 14 18	6 10 5 14 17 24 13 17	1 2 4 1	1 1 2 1	1 1	8 10 5 16 18 26 7 14 18			7 10 5 16 17 28 8 13 17	7 10 5 16 16 17 24 8 13 17	2		1 2 4 1 1	58.75	60 105 14 180 735 15	13000 12100 122005 113754 12.4072 12.4072 12.454 11.972 10.650 11.714 13.961 13.900
10	6 8 70 71 72 73 73 74	15 6 15 16	14 5 7 4 9 9	1 1 2 6 6	t popeo-	1 1	15 6 15 16	ed unit-	for mot	15 6 7 15 15	15 6 15 13			1 1 6 4	5816 5375	13 57 48 5	11.615 9.900 9.714 11.125 5.375 9.400

¹For renter - occupied dwelling units and vacant nonseasonal not dilapidated units for rent. ¹For owner - occupied dwelling units and vacant nonseasonal not dilapidated units for sale only.

Table 3.-CHARACTERISTICS OF HOUSING FOR CENSUS TRACTS, BY BLOCKS: 1950-Con.

		A	ll dwelling ar	units by o nd tenure	ccupancy) by co	welling undition a	and	Oc	cupied dwe	lling un	its		et monthly rent?		one_dwelling_ structures
Census tract	Block	Total	Owner occupied	Renter occupied	Vacant non- seasonal not dilap., for rent or sale	Other vacant and non- resident	Number reporting	No private bath or dilap.	No running water or dilap.	Total	Persons root Number reporting		Occupied by non- white	Number reporting	Average monthly rent (dollars)	Number reporting	Average value (dollars)
A~23	75 776 778 799 801 823 83 83	5 10 14 12 11 17 11 11	3 9 8 10 7 13 5 9 7	2 15 2 4 3 1 1 4	1 2	1 1 1	50 146 117 117 11	1 1	1 1 1	503 123 116 116 101	5 10 13 5 12 11 16 10 11			216 243214	58.33 56.25 55.00 56.25	297 507 10 55	8,277 10,785 7,000 8,100 5,428 6,800 10,383 10,382 7,200
	888901 899 999 999 999 999 999 999 999 999 99	12629 12962 1295 1285 18568	8 4 11 13 13 9 18 15 15 6	8 2 1 3 2 3 1 2 1 2	2 2 1	1	12629 19628 19568	1 1	. 1 1	10 126 125 15 15 15 15 18 15 18	106 126 1165 118 118 118 116 8	1 1 1		4 1 3 3 3 1 1	78.75 63.33 65.00 100.00	62 104 139 185 154 6	9.750 9.850 9.285 8.792 7.477 11.338 12.400 10.578 9.000
	96 97 98 99 100 101 102 103 104 105	10 113 114 14 14 14 14 14 14 14 14 13	8 11 9 7 10 4 13 6 9 5	1 4 1 3 6 1 3 5 4	1 2 1 3	1 1 1	101 131 114 140 13 13	2	1 1	913830 113830 1104940 14940	9 113 13 10 14 12 10 12 10	1		ณ ณ าพร าพณ พ	65.66 51.00 40.00 61.66	6 11 7 6 7 3 11 5 6	628 74500 75450 95564 79200 79200 79200 7800 7800 5800
	106 107 108 109 110 111 112 113 114 115	12 160 11 13 20 18 23 18 23	10 110 13 17 13 14	2 4 2 1 7 9	1	1 2	1260 1139 2383 1139 2383	1 1 1	1 1 1	1250 1130 1138 1383 1383	150 130 138 138 138 138 138 138 138 138 138 138	8		2 4 2 1 6 7	68.75 70.00 104.14	10 7 10 5 16 13 11 13	8,580 10,642 7,900 9,400 6,200 1,2,062 10,730 9,290 1,1,230
	116 117 118 119 120 122 123 124 125	145 332 141 29 32	13 13 22 9 11 10 14 15 11	1 10 3 16 11 18	2 1 1	1 2 3	145 332 141 129 32 32 32 32 32 32 32 32 32 32 32 32 32	1 1 7 8	1 1 5 8	14323841069	1432 328 141 249	1 1 2 1		1293 31607 17	4 2.1 1 5 5.0 0 8 1.6 6 6 5.0 0 5 3.0 0 4 4.2 9	13 12 20 7 5 7 9 13 8 6	12769 13416 8765 6714 7200 8071 7722 8038 6875 4.500
	126 127 128 129 130 131 132 133 134 135	25 48 93 20 17 20 120 20	16 3 5 17 13 10 11	7 11 1 2 3 10 1 8	2 2 1 1 1 1	1	25 4 18 3 20 17 20 120 120 23	1	1	23 16 93 19 16 20 12 18	23 16 9 19 10 22 18 18	1		9 12 1 2 4 9 16	7322 80.55 87.50 51.65 39.16	10 3 7 15 12 7 12 9	6.850 6.666 7.142 6.833 10,500 10.642 8.833 8.711
	136 137 138 139 140 141 142 143 144 145	12 18 12 10 10 10 10 10 10 10 10 10 10 10 10 10	12 11 8 6 10 17 16 13 18	5 6 5 8 8 1 2 7 2 2 2	3	2 8 8	12 18 12 10 10 10 10 26 29 19	3 5	4	12 14 12 10 19 30 20	12 16 14 12 10 19 30 40 19	r s S		5 8 6 3 15 26 2	52.00 55.00 58.33 65.00 61.46 45.80	11 7 6 8 10 15 10 6 15	9,909 5,7857 5,500 8,250 10,406 8,200 8,200 6,166 9,900
	146 147 148 150 1522 153 1554 155	99 14 15 29 19 19 59	8 8 9 1 8 1 2 6 7 5 3	1 5 7 7 7 3 1 2 5	1	1	99 14 15 29 19 19 59	1 2 2		99 145 299 195 199 158 8	9 9 14 15 39 9 19 9 5 8	1		1 4 7 7 3 1.8 5	4 3.7 5 6 1.8 5 5 9.2 8 7 2.1 4 7 1.6 6 5 2.0 8 6 8.4 0	7 5 6 12 8 4 5 5 1	1,0,285 8,260 7,203 7,375 7,505 7,375 7,505 8,800
	156 157 158	9 4 13	4 4 8	5 5			9 4 13	8		9 4 13	9 4 13			4	5625 60.00	2 4 7.	12750 10857
A-24	1	34	. 1	32		1	34	1	1	3 3	33	1		29	5617		

For renter - occupied dwelling units and vacant nonseasonal not dilapidated units for rent. For owner - occupied dwelling units and vacant nonseasonal not dilapidated units for sale only.

Table 3.-CHARACTERISTICS OF HOUSING FOR CENSUS TRACTS, BY BLOCKS: 1950-Con.

		A	ll dwelling a	units by o nd tenure	ccupancy	•	by co	welling u ondition a bing facil	ınd	Oc	cupied dwo	elling un	its		et monthly rent ¹		ne-dwellin tructures
Census	Block				Vacant non-	Other		No	No		Person				Average		
tract		Total	Owner occupied	Renter occupied	seasonal not dilap., for rent or sale	and non-	Number reporting	private	running water or dilap.	Total	Number reporting	1.51 or more	Occupied by non- white	Number reporting	monthly rent (dollars)	Number reporting	Average value (dollars)
-24	23	12	1 4	11			12			12	18	1		11	57.27	13,	10,43
	4 5 6 7	13 35 2 3	4 14 1	18 2	3	8	13 34 3	3		11 32 3	11 31 3	2 1		20 20 2	59.28 58.50	1 7	8,35
	8 9 10 11	23 17 32	8 10 10	11 5 18	2 2 4	2	23 17 32	2	3	19 15 28	19 15 28	1		9 7 21	69.33 78.71 60.00	4 5 6	12,00 10,40 8,41
	12 13 14 15 16 17	21 11 18 24 9 9	17 7 9 13 3 8	4 3 7 11 6	1	1 1	21 11 24 9 9	1 2 1 1	1 2 1 1	21 10 24 9 9	21 10 16 24 9 8	1	1	4 3 6 10 6	67.50 48.33 73.33 54.00 69.16	15 5 11 2 7	8,70 6,91 10,40 6,45
	18 19 20 21	19 18 12 14	11 13 9 12	1 7 5 3 2		1	18 18 12 14			18 18 12 14	16 18 12 14			17422 2	50.85 86.25	8 13 7 11	6.64 9.12 9,34 9,50 7.27
	22 23 24 25 26 27	23 14 15 16 10	16 11 10 8 9	735516542	3		23 14 15 16	2 4	8	23 14 15 13	23 14 14 13 10	1		6 3 5 8 1	55.83 48.33 42.60 75.00	13 9 6 5 8	8.00 11.55 11.25 10.30 12.50
	28 29 30 31	29 20 11 23	21 14 6 2 14	5 4 2 8	2 1 1	1	29 20 11 5 23	2 2 1	1 2 1	27 19 10 22	27 19 10 22	2		8 5 3 8	46.25 41.60 55.66 60.37	17 10 4 2 10	7.64 7.70 7.87 10,10
	3 2 3 3 3 4	31 18 4	18 15 3	10 2 1	8	1 1	30 18 4	4	1	28 17 4	25 17 4		1	11 2 1	66.81	13 15 3	10.76 11.02 4.42
	35 36 37 38 39 40 41	23 17 50 26 27 22 23	13 8 16 19 13 18 10	8 29 6 11 2 10	2 1 4 1 1 1	1 1 2 1 2	2 3 1 7 4 6 2 7 2 8 7 2 8 7 2 8 7 2 8 7 2 8 7 8 8 8	5 4 5 2 3 1	2	2165 165 2400 20	1455400 24000	3 1 2		10 9 32 5 12 9	3950 5337 5620 5527 5826 727	8 4 7 15 9 17 9	5,1 2 5,1 2 5,4 2 5,4 2 8,1 1 9,9 7 8,4 4
	4 2 4 3 4 4 4 5 4 6 4 7	13 26 31 10 1	6 19 15 8	6 13 2	1 1 2	1	13 26 30 10	7	4	12 25 28 10	12 25 27 10	2	•	7 6 11 2	71.71 64.33 48.81	5 15 11 6	7.40 11,71 5.50 5.56
	47 48 50 51 52	18 23 20 28 32	16 9 6 13 16	2 14 12 14 14 14	2 1	8	18 23 20 28 32	8		18 23 18 27 30	18 23 18 26 30	2 1 1	1	2 14 13 15 14	70.00 54.84 61.00 49.21	16 6 3 6 9	10.25 8,91 6,00 5,81 5,77
	53 54 55 56 57 58 59	26 26 16 23 22 22 16	15 24 14 6 16 7 6	10 2 1 5 11 9	1 1 2 3 1	1	26 26 16 23 22 16	1 1 5	1 1	25 26 17 21 18 15	25 26 16 7 21 18 15	2	1	11 1 2 1 5 10	5 2.7 2 7 7.0 0 5 6.5 0	11 22 13 5 16 4	6.8 8.9 9.3 9.3 9.7 7.6 5.8
	61 62 64	6 4 6	1 5	5 4			6 4 6	1		6 4 6	10 6 4 6			8 5 4	58.25 36.00 25.00	4 1 6	6,5(
	65 667 689 70 71 72 73 74	4 29 51 39 55 36 31 31 17	3 9 18 20 18 14 20 20 20 5	1 29 17 34 18 11 20	4 2 1 2 2	8 8	49 25 55 55 55 55 55 55 55 55 55 55 55 55	143841220		4977224132	297 2477924 34324 321 3	221111 1		1 19 31 18 32 18 6 8 2	4 4.57 4 6.90 5 3.38 4 7.59 5 1.22 5 3.8 3 6 0.62	35 42 126 16 16 13	17,33 8,40 7,25 4,95 5,55 6,50 6,15 7,15
	75	29 14	15 8	1	1	1	17 28 14	8 8		15 27 13	15 26 13	1 2		8	51.87 97.09	4	10.00 7,93 7,12
	77 78 79 80 81 82 83	3 9 10 14 9 26 2	2 3 10 6 15	12 5 5 7 4 3 9	2	1 1 2	3 9 10 13 9 26	2	1	3 8 7 14 9 24	13 8 7 13 9 24	1 1 1		6 1 5 9 3 2 8	53.83 70.00 46.33 56.66 61.37	8 1 8 6 10	6,66 8,00 7,80
	84	29 8	17 5	11		1	29	5	1	88	27			10	52.80	13	4.80
	86 87 88 89 90 91	18 11 9 22 23 6	13 10 8 14 16 4	3 5 1 4 6 2	1 3 1	1	8 18 11 22 23 6	1 5 1	1	8 18 11 8 18 22 6	8 18 11 8 18 22 6	1 1 1		3 5 1 7 6 1	53.33 53.00 72.85 47.16	4 11 8 10 8 2	7,50 7,51 7,31 9,30 8,30 6,50

¹For renter - occupied dwelling units and vacant nonseasonal not dilapidated units for rent. ¹For owner - occupied dwelling units and vacant nonseasonal not dilapidated units for sale only.

		A		units by oc d tenure	cupancy		by co	velling us ndition a ing facili	ind	Oce	cupied dwe	lling un	its		ct monthly rent ¹		ne-dwelling- tructures
Census tract	Block	Total	Owner occupied	Renter occupied	Vacant non- seasonal not dilap., for rent or sale	Other vacant and non- resident	Number reporting	No private bath or dilap.	No running water or dilap.	Total	Persons roor Number reporting		Occupied by non- white	Number reporting	Average monthly rent (dollars)	Number reporting	Average value (dollars)
A~24	92 93 95 96 97 98 99 100	11 14 28 11 10 3 3	9 7 10 5 6 2 1 1	27 132 28 82 2	1 1 3		11 14 28 10 3 3	11 4	8 2 1	114 137 278 103 3	11 14 23 27 89 3	2 2 2 1	}	274358 12358	4 6.4 2 5 0.7 1 4 2.4 3 5 5.0 0 6 1 2 5	63 8 4 1	6 4 1 6 8 0 3 3 5 4 3 7 6 5 2 5
	110 111	18 11	9	2 7 3	1 1	1 1	18 11	1		د 16 9	16 9	1		1 2 7 2	53.57	1 7 6	7.571 8250
	112 113 114 115 116 120 121	16 8 14 12 12 7 26	13 4 7 8 4 4 10	2 3 5 3 6 3 1 5		1 1 2	16 8 14 12 12 7 26	1 4 2 2 1 1	2	15 7 12 11 10 25	15 7 12 11 10 7 24	1		3 4 5 3 6 2	47.66 60.00 56.60 55.00 41.33	11 3 5 2 2	7.090 5.666 5.600 4.600
	1 2 2 1 2 3 1 2 4	12 9 17	6 2 10	6	1 1		12 9 17			12 16	12 8 16	1		14 6 7 6	4 3.2 1 4 8.3 3 4 3.7 1 3 5.3 3	6 5 1 5	6.250 7.300 6.940
	1256 1267 1289 129 130 1312	17 29 31 28 38 20 8 16	12 12 15 15 15 15 15 15	55329524	n 52 42 2	2	16 29 31 28 38 20 8 15	10 6 1	9 5	17 28 23 34 16 14 22	17 27 28 23 34 16 14 22	2		5 15 16 20 9 4 5	3620 43.73 58.12 47.25 48.80 61.11 53.75 46.60 56.66	9 6 9 7 6 2 6 13	6.777 6.566 7.500 6.744 6.528 10.000 6.500 6.307
	133 134 135	24 28 17	16 17 8	6 9 8	1	211	24 28 17	1		26	26	1		6 8 8	5812 48.75	15 5	7.173
	136 137	4 13	3 6	17			13			4 13	13 13			1 6	4 0.8 3	1 4	000.8
X - 25	1 2 7 4 5	45 30 11 17 4	12 14 3 10 3	27 14 7 5	4 1	2 1 1 2 1	45 30 10 15 4	5 1 2	1 1 2	39 28 10 15 3	39 28 10 15 3	2		28 15 7 4	4 6 2 5 6 2.4 6 5 2.1 4 6 6 5 0	6 8 2 8 2	10,916 7,562 5,312
	6 7 8 9 10	22 20 23 14 15	11 11 17 6 11	5 8 6 8 3	5 1	1	22 20 23 14 15	1		16 19 23 14 14	16 19 23 14 14	1		4 8 6 8 3	4 6,7 5 5 4 6 2 5 4 8 3 5 3.1 2 8 5.0 0	10 9 14 4 9	9.190 8.500 6.742 10.500 7.511
	112 12 14 15 16 17 18 20	150 17 234 248 248 159 22	713 8497 1975 197 1207	7 5 14 9 9 9 6 8 7 4	2 5 1 1 1	1	150 263 284 284 159 292 292		2211	1677383571 228571	14 16 17 238 23 15 47 21	1	1	6 7 12 10 9 5 26 3	81.66 59.14 59.08 63.76 53.00 55.55 68.00 61.03 73.33	4 7 3 8 15 12 15 12 15 12 16	13250 8714 7333 8875 7366 8541 8066 9266 10593
	21 22 23 24 25 26 27	22 21 24 20 25 7 7	16 14 14 13 16 4 5	6 6 5 8 3 2	1 3	1 2 1	22 21 24 20 25 7 7	1 3 1	3	22 20 20 18 24 7 7	22 20 30 18 24 7 7	1		6785738	5916 70.71 60.25 52.00 43.57 116.66	11 11 13 10 10 1 3 2	8.590 9.136 10.230 9.400 8.300 9.833
	28 29 30	9 24 5	5 17 4	3 7 1	1		9 24 5	2		8 24 5	2 4 5			4 7 1	71.25 77.85	13 3	10115 9,500
	31 32 33 34 35	7 11 16 6 3	5 8 5 1	2 2 6 1 2	1	1	7 10 16 6 3	. 3	3	7 10 14 6 3	10 14 6 2			2 2 2 5 1 2 2 5	148.00	5 5 7 3	9.200 5.200 6.471 8.666
	36 37 38 39 40	1 25 11 13 16	7 8 8 3	15 2 5 13	3	1	25 10 13 16	1	1	22 10 13 16	22 10 13 16	1		16 2 5 13	56.00 76.00 87.69 44.00	4 4 5 2 13	8.000 6.525 7.400 8.269
	412 443 445 445 445 445 490 51	175 333 188 214 247 35 31	17810 17810 17284 1844	24 13 12 6 11 4 26 7 10	111111111111111111111111111111111111111	131	1753 3118 1812 247 31	3 22 2 1	22	123367144 223311222 22323 12222 2323 2323	15113671442389	1 2	2	3 5 8 11 7 11 4 2 8 6 8 17	4 4.00 6 8.40 6 0.62 7 5.90 5 9.28 4 7.72 6 0.00 7 6.25 5 0.83 6 4.50 5 8.35	1 1 3 1 3 1 4 8 3 6 2 2 1 4 1 7 2 1 2	52,500 8,250 8,250 1,1,325 8,250 6,326 8,265 8,264 7,562 8,264 8,291

¹For renter ~ occupied dwelling units and vacant nonseasonal not dilapidated units for rent. ²For owner ~ occupied dwelling units and vacant nonseasonal not dilapidated units for sale only.

Table 3.-CHARACTERISTICS OF HOUSING FOR CENSUS TRACTS, BY BLOCKS: 1950-Con.

		Al	ll dwelling an	units by oc d tenure	cupancy		by co	velling ur ndition a ing facili	nd	Occ	upied dwel	ling uni	its		ct monthly rent'		ne-dwelling- tructures
Census	Block			-	Vacant	Other			No		Persons roon				Average		
tract		Total	Owner occupied	Renter occupied	seasonal not dilap.,	vacant and non- resident	Number reporting	No private bath or dilap.	running water or dilap.	Total	Number reporting	1.51 or more	Occupied by non- white	Number reporting	monthly rent (dollars)	Number reporting	Averagə value (dollars)
X - 25	53 54 55	4 15 1	36	17	2		4 15	2		4 13	4 13			1	8 5.8 3	34	8,500 14,500
	5567 557 590 61 62	1927 2927 449 34	18 14 11 23 10 15	9 8 14 20 18 2 7	1 1 1 1 2	1	29 22 43 25 48 24	1 4 2 3	1	2255 2255 2855 2855 2855 2855 2855 2855	27 225 45 28 48 28 28 28	2 1 1	1	7 65 20 17 19	55.71 61.33 51.40 57.50 51.17 81.77	12 9 5 16 6	9,750 7,722 6,540 6,562 10,916 10,083
	63 64 65 667 68 69 71 72	13 17 28 421 34 28 221 35	9 8 20 15 14 11 6 12 13 18	3 7 5 11 16 16 11 5 14	125351211	111125 88	12 17 28 42 31 34 25 221 35	4 3 11 15 1 7	4 2 4 15 6	11556578388 28288 28288 182	12556572382 222282 222382	1 1 3 1		37561063 2610 10636 14	56.66 54.28 53.00 63.57 54.09 51.30 42.37 71.92 66.66 66.28	65 16 8 4 6 9 8 13	7.1500 99.80 80.8167 99.910 79.911 79.91 77.73 77.73
	73 74	13 15	6 9	6 5	1 1		13 15	1 1		1 2 1 4	12 14	1		7 4	53.57 61.25	3 9	8.00 6.72
A - 26	1 2 3 4 5 6 7 8 9 10	6 38 15 21 44 12 11 30 42 31	8. 9 9 7 6 15 13 14	5 25 10 33 4 11 25 12	1 5 1 1 3 4 3	12211	6 38 15 21 44 12 130 42 31	1 6 12 3 2	1 2 6	5 335 199 429 1268 286	5 3 5 5 5 5 5 5 5 7 5 7 5 7 5 7 5 7 5 7	2		6 30 10 32 4 14 28 14	$\begin{array}{c} 2 \ 4.1 \ 6 \\ 5 \ 0.3 \ 0 \\ 10 \ 3.3 \ 3 \\ 4 \ 4.5 \ 0 \\ 5 \ 1.7 \ 8 \\ 6 \ 0.0 \ 0 \\ 1 \ 2 \ 7.5 \ 0 \\ 6 \ 1.0 \ 0 \\ 6 \ 2.0 \ 0 \\ 6 \ 7.3 \ 5 \end{array}$	5 8 4 7 5 5 1 1 6 9	9,400 8,937 9,210 17,500 10,04 11,750 8,000
	11 12 13 14 16 17 18 19 20 22	254 194 266 286 492 29 19	12 13 7 13 23 14 18 10	12 46 105 25 35 24 15 12 7	1521162612	1 2 2 2	25 64 19 34 28 55 42 31 23 19	1 5 11 2 1	1 1 2 1	24 597 327 58 258 26 20 17	2496 32788 3206 206	1		11 502 26 15 41 20 19	57.81 59.74 57.50 56.53 48.86 55.53 55.88 56.00 68.15 55.00	9755987546	7.00 7.28 6.40 8.30 8.00 8.00 8.00 7.50 8.50 8.50 8.50
	23 24 25 26 27 28 29 30 31 32	122 327 387 387 4 546 55	7 11 16 16 12 12 9 12 16	5 9317 171 139 38 25 32	1 1 1 1 1 6 4 4	123 12153	12 22 32 37 38 27 38 27 34 54 54 54	1 16 11 10 17 21 17	1 16 11 10 13 12 11	12 20 337 25 37 31 47 37 48	12 209 337 25 31 47 36 48	1 3 3 2		4 93 16 13 19 42 27 36	4 8.7 5 4 3.7 7 5 8.0 7 4 6 6.8 6 2.8 3 7 2.3 8 6 0.6 8 4 6 7 3 5 1.0 3 4 7.4 1	6 9 12 11 6 6 4 12	8.41 7,05 6,18 9,04 8.04 6,50 7,50 8.83 11,12 7,12
	33 34 35	19 1 49	14 29	4	1		19	1	1	18 48	18	1		4	67.50 61.38	9 23	7.33 7.08
	36 37 38 39 40 41 42	27 52 29 24 24 24 40	8 16 13 13 13 13 12	18 35 8 29 11 9 23	3 2 3	1 1 4 2	26 51 22 48 24 24 24 40	1 28 2 4 1 9	1 25 1 2 1 1	26 51 21 42 24 22 35	26 51 29 24 22 35	8		17 34 8 29 9 11 26	87.29 36.64 45.62 54.44 51.44 60.81 47.46	5 9 6 5 11 7 8	5.20 5.88 7,75 8,00 8,23 7,92 7,50
	43 44 45 467 48 49 50 51 52	56 30 10 37 37 29 28 16 46	1894 145 111 110 11	32 18 50 17 23 16 18 10 29	6 3 2 3 1 5	1 1 1 1 2 1	54 300 37 37 29 28 16 46	3 1 4 4 3 8 4 2 3 4	22221212	50 27 9 34 32 34 27 28 14 40	49 26 94 32 34 27 27 27 14 40	2111		38 205 227 174 17 18 10 33	6 6.4 2 4 7.10 5 1.00 4 9.95 5 0.47 5 2.95 6 0.84 6 0.44 6 0.00 5 7.30	8426976519	9.31 4.87 5.83 7.77 7.42 8.58 7.80 9.11
	53 54	26 30	9	13 23	4		26 30	43	1	2 2 2 9	29 29	5		16 23	5 0.9 3 4 8.0 0	6 3	8.08 5.00
A - 27	1 2 3 4	67 7 6 3	12 6	46 1 5 3	1	9	64 7 6 3	1	1	58 7 5	57 7 5 3			40 1 6 3	8 1.7 5 5 5.8 3 7 0.0 0	5 6	28.00 16.56
•	4 5 6 7 8	20 41 51 169	4 17 13 81	15 16 23 123	3 3 18	1 5 12 7	19 41 49 166	1 6 2	5	19 33 36 144	18 33 35 143	211		15 19 22 135	5 5.4 0 6 0.2 6 9 3.0 9 7 8.2 5	5 6 10	13.00 16.66 15.90

¹For renter - occupied dwelling units and vacant nonseasonal not dilapidated units for rent. ¹For owner - occupied dwelling units and vacant nonseasonal not dilapidated units, for sale only.

Table 3.-CHARACTERISTICS OF HOUSING FOR CENSUS TRACTS, BY BLOCKS: 1950-Con.

		Al	l dwelling an	units by oc d tenure	cupancy		by co	velling u ndition a ing facili	nd	Occ	upied dwel	ling uni	its		ct monthly rent ¹		ne-dwelling- tructures
Census tract	Block	Total	Owner occupied	Renter occupied	Vacant non- seasonal not dilap., for rent or sale	Other vacant and non- resident	Number reporting	No private bath or dilap.	No running water or dilap.	Total	Persons room Number reporting		Occupied by non- white	Number reporting	Average monthly rent (dollars)	Number reporting	Average value (dollars)
A - 27	9 10 11 12 13 14 15	581 51 470 116 24	11 170 23 14 82	38 28 28 35 59 22	7 1 4 6 31	2 9 5 6 12	56 45 38 69 110 24	1 4 1 2	31	49 41 38 58 73 6 24	48 38 35 73 84	7 1 6 3		37 229 409 22	59.94 7222 67.75 90.92 109.47 58.54	1 52 10 5 1	8.300 16.000 13.500 12.200
	16 17 19	23 1 14	6 2	14	3		23 14	2 5 2	1	20 13	20	3 5		17 12	63.52 50.41	1 3 1	13666
	0123456789	195 154 181 181 181 1476 838 82	7 5 5 5 11 31 11 8 12	8 9 5 6 4 9 2 9 2 1 5 8	2 1 19 18 3	2 3 4 2 1 6	19 14 13 18 12 70 143 23 22	4 1 2 3 1 3	4 1 1 1 3	15 14 11 11 51 123 23 23 20	15 14 10 11 51 121 23 23 20	1 1 1 4 1		10 10 5 8 58 104 15 15 10	69.00 93.00 90.40 69.37 69.40 64.25 80.79 77.33 62.00 55.50	2 3 3 3 3 3 7 7 8 3 7 8 3 4 3 10	$\begin{array}{c} 1 & 5 & 0 & 0 \\ 1 & 3 & 0 & 0 & 0 \\ 1 & 2 & 0 & 0 & 0 \\ 1 & 5 & 5 & 6 & 6 & 5 \\ 2 & 2 & 1 & 0 & 8 \\ 1 & 5 & 2 & 2 & 5 & 0 \\ 1 & 3 & 5 & 6 & 6 \\ 7 & 7 & 3 & 8 & 0 \end{array}$
	301 333 334 3567 39 39	47977692929 127692929 4929	10 16 13 11 8 13 12 28 8	32 13 126 43 323 563 56	5 1 3 2 2 3 4 4 2	2 1 1 2 3	458 187 557 244 88 46	3	3	42 17 23 546 59 44 86 44	42 17 16 23 52 19 44 83 42	1 3 2 1		35 13 13 46 43 11 36 53 34	69.62 63.33 65.69 54.91 56.81 94.54 99.08 68.58 62.20	43 11 8 2 3 19 15 2 2 2	$19250\\24461\\28000\\14.187\\13.166\\19.363\\17.888\\16.966$
	40 41 42 43 44 45	464607621	16 12 10 21 1 3	25 25 44 52 14 12	433346	1 4 3	46 41 57 76 20 21	3 2 4 2 1	1	41 37 54 73 15 15	40 36 53 72 15 15	3 1 1 2		27 27 46 50 17 18	53.66 57.62 52.45 67.66 84.58 73.88	8 6 4 17	17.187 15.333 11.000 14.441
	46 47 48 49	21 11 16 43	7328	13 8 11 27	1 3 5	3	81 11 16 43			20 11 13 35	20 11 13 35	1		14 7 14 31	71.42 89.28 71.92 61.06	4 3 4	17,250 22,666 15,000
	5 5 5 5 5 5 5 5 5 5 5 5 5 5 5 5 5 5 5	7 0374 11446 1305376 15	14 11 6 3 6 14 14 10 22	52 50 10 10 28 72 26 32	2 2 1 3 11 19	2 1 1244	683 437 14 14 106 53 17 55	3 24 6	1	66 41 16 13 139 91 30 16 54	64 40 16 13 13 99 1 30 16 53	7 1 15	1	50 28 9 10 5 26 84 38 32	5114 5660 5700 6950 8220 6580 7821 7000 6116 51.78	56313177369	11.400 11.000 9.000 20.833 15.142 16.666 23.500 13.944
	601 662 665 666 6689 670	53184 3484 168 113 16	10 8 9 7 9 6 4 12 7 9	34 11 23 24 10 7 4 18 15 3	3 25 22 22 22 7	6 2 4 8 1 2 1 2 4 4 8	53 21 38 44 20 16 12 29 30 12	1 4 1 2 4	1	44 19 32 31 19 13 8 30 22 12		2 5 1 1	1	35 10 24 27 12 6 16 20 1	4 3.9 4 7 1.1 0 5 2.66 6 8.25 8 4.7 5 7 1.1 2 7 6.65 6 1.56 8 3.65	2 4 4 3 8	16.500 26.375 7.375 10.000 11.500 23.333 24.500
	72 73 74 755 778 789 80	66 50 10 39 15 20 28	3 10 2 4 13 1 5 4	39 31 4 32 5 13 10	13 5 4 3	11 4 1 2 1 5 5	66 47 10 39 7 15 20 280	10 1 8 7 12 16	1 7 10 1 2	42 41 6 7 35 14 15 21 33	15	102	-	50 28 7 32 22 5 13 13 18 33	7 2.92 5 4.50 6 5.00 1 3 8.33 2 6 20 3 0.00 5 4.77 4 7.77 4 6.57	4 3 7 2 1	27.000 35.000 7.928
	81 83 84 85	39 24 48 12	5 4 8 4	88 16 34 6	5 4 3 1	1	39 24 47 12	10		20 42 10	20			20 35 7 22	53.30 62.62 85.71	2	
	86 87 88 89 91 92	33 16 18 11	8 4 6 2 6	18 5 12 8 4	4	3 4 1 1 1 1	33 16 18 11 11 33	3	2	26 9 18 10 10 31	9 18 10 10	1	1.	7 12 8 4 22	11957 5816 48.75 50.00	3 5 1 5	2533 3230 8420 941
	93 94 97	34 25 21 2	3	21 19 15	1	3	25 21	20 11	134	2 2 2 0	20 22	1	4	18 16 21	47.12	2	8,42
	98 99 100 101	31 65 31	9	18 43 15	10 7	1	31 61 31	8 27 10		27 54 23			L 3 L	21 51 20	47.98	1	

¹For renter - occupied dwelling units and vacant nonseasonal not dilapidated units for rent. ²For owner - occupied dwelling units and vacant nonseasonal not dilapidated units for sale only.

Table 3.-CHARACTERISTICS OF HOUSING FOR CENSUS TRACTS, BY BLOCKS: 1950-Con.

		A	ll dwelling aı	units by o nd tenure	ccupancy		by co	welling u ndition a ing facil	and	Oc	cupied dwe	elling un	its		et monthly rent		one-dwelling structures
Census tract	Block				Vacant non-	Other		No	No		Person root				Average	-	
		Total	Owner occupied	Renter occupied	seasonal not dilap., for rent or sale	vacant and non- resident	Number reporting	private bath or dilap.	running water or dilap.	Total	Number reporting	1.51 or more	Occupied by non- white	Number reporting	monthly rent (dollars)	Number reporting	Average value (dollars)
- 2 7	102 103 104 105 106 107 108 109	16 68 28 13 9 2	8 7 8 4 3	4 44 13 17 10 8	1 14 3 7 1	3 3 2 1	16 67 22 28 13 9	3 3 1		12 51 21 13 13 8 2	12 51 127 122 8 2	1 1 1		5 58 13 2 9 9	52.40 58.81 96.42 79.13 86.11 85.00	4 2 2 1 2	9,00 25,66
	110 112	63 178	9 10	4076	11 90	1 3 2	63 178	1	1	49 86	49 86			47 166	223.93 195.88	10 8	63,90 54,50
	113 115 117 118 122	18 2 3 4 14	15 2 3 13	2	1 1	1	17 3 4 13			17 3 13	17 3 12		1	2 1 1		14 2 3 13	3921 1866 3630
- 2 8	12345 55789 10	26 57 40 27 27 57 25 72 17 1	5 15 15 8 10 8 10 8 11	19 33 21 14 9 10 46 62 4	1 9 4 1 3 4 2	1 11 1 1	2559 264 577 17	1311115 11112 244	1 3 2 18 2	248 322 1204 55 615 125	247 476 250 1204 548 15 15	2 1212	1 1	189 32 10 1466 4	3350 5192 4878 3308 2940 6030 3743 4937 3750	266548518	1041 7.66 5.00 6.00 5.56 11.60 6.10
	12 13 14 15 16 17 18 9 21 22	51 34 9 11 38 36 16 24 17 18	12 17 23 14 19 7 10 7 9	34 15 7 23 18 9 13 5 7	3 1 4 1 2	2 1 1 1 1 2 2	514 9186 149 186 186 18	3 2 3 5 11 4 2	2 1 4	4390716326 13318326	44 329 107 370 123 116 116	1 1 1 1		37 16 7 23 15 15 13 6 7	576887 44826 576887 57687 4887 4887 4887 4887 4887 4887 4887	8 10 1 1 5 3 5 4 5	8.1 2 7.0 0 6.46 5.66 5.0 0 5.0 0 7.2 0
	23 24 25 26 27	38 52 86 82 2	11 19 24 20	19 31 50 56	2 2 11 4	6 1 2	35 52 85 80	6 14 26 3	4 8 3	30 50 74 76	30 50 74 74	2 3 5 4		20 33 60 57	4 6.7 5 4 2.8 1 4 0.4 1 4 3.9 8	7 13 11 6	5,78 5,10 4,39 8,58
	28 29 30 31 32	71 60 46 41 47	22 27 16 15 16	42 31 28 23 27	7 1 2 3	1 1 1 1	66 60 46 40 46	1 18 3 6 7	1 8 3	64 58 44 38 43	62 57 44 37 42	5 8 1 1 4		44 30 28 23 29	42.84 41.26 48.35 47.39 43.10	16 20 12 6 10	5,53 4,57 6,50 7,58 6,10
	33 34 35 36 37 38	72 26 39 3 13 2	18 8 11 4	52 18 25 3 9	1	1 3	72 26 39 3 13	24 11 5	21 6	70 26 36 3 13	70 26 36 3 13	5 1 6 1 1		50 17 24 3 8	4 2.4 4 4 8.8 2 3 4.8 3 3 7.0 0 3 9.1 2	12 5 4 3	4,56 4,66 3,50 8,16
	39 40 41 42	7 20 7 13	2 6 1 1	5 13 6 10	1 2		6 19 7 11			7 19 7 11	7 19 7 11	1		5 13 6 11	4 1.6 0 5 5.3 8 3 8.3 3 5 1.0 0	1 4 1	16.62
	43 44 45 46 47 48	3 5 3 9 2 32	1 2 1 8	2 4 1 7 20	1	1	2 5 3 8	2 2	2 1	2 5 3 8	2 5 3 8			3 4 1 7	21.00 42.25 39.14	1 2	
	49 50 51 52	6 5 26 10	3 2 6 3	3 3 18 6	2 1 1	2	32 6 5 26 10	6 5 2	1 2	28 6 5 24 9	28 6 5 24 9	1	1	20 3 3 18 7	3915 5833 6666 4233 3842	ก วา าว 2	6,83 4,83 5,50
	53 54 55 57 59 61	8 15 21 36 1 6	4 3 5 2 9 1	4 4 10 18 21 5	2	1 1 4	8 8 15 21 29 4	5 3 1 7	1 1	8 7 15 20 30	8 7 15 20 30	1	9	4 3 10 16 22	3625 4600 5490 4693 4427	22 M 1 4	7,50 8,62
	62	11	1	10			10			6 11	6 11	1		5 10	23.60 39.50	1	
	64 65 66	24 7 7	6 2 1	18 5 6			24 6 5			24 7 7	24 7 7	ន		18 5 6	4 4.8 3 5 1.8 0 4 2.0 0	5 1	6.00
·29	1 2 3 4	3 20 18 22	13 15 15	2 7 2 7		1 1	3 20 18 22	2		2 20 17 22	2 20 17 22	1		7 2 6	71.42	9 15 13	777 8114 776

For owner - occupied dwelling units and vacant nonseasonal not dilapidated units, for rent.

Table 3.-CHARACTERISTICS OF HOUSING FOR CENSUS TRACTS, BY BLOCKS: 1950-Con.

		All	dwelling u an	units by oc d tenure	cupancy		by cor	elling ur ndition a ng facili	nd	Oce	upied dwel	ling uni	its	Contrac	et monthly rent ¹	Value [*] of o unit_st	ne-dwelling- ructures
Census tract	Block	Total	Owner occupicd	Renter occupied	Vacant non- seasonal not dilap., for rent or sale	Other vacant and non- resident	Number reporting	No private bath or dilap.	No running water or dilap.	Total	Persons roon Number reporting		Occupied by non- white	Number reporting	Average monthly rent (dollars)	Number reporting	Average value (doliars)
1-29	5 6 7 8 9 10 11	26 224 126 166 34	15 19 10 15 14 16	10 24 2 10 14	1 13	111	884 884 116 80 1	4		25 21 12 15 20 15 30	2504 214 254 1125 254 254 254 254 254 254 254 254 254 2	1 2		7 1 4 2 11 15	63.14 101.25 66.00 57.66	11 18 9 15 13 10 16	8,772 10,394 9,488 19,444 9,726 7,550 8,775
	12 13 14 15 16 17 18	17 16 16 14 18 19 16	166 160 7 8 725	1 5 8 4 9 6	1 1 1	1 1 1 1	17 16 16 14 18 19 16 9	1 4 1 1 4	1 1 1 1	17 15 15 16 18 15 9	17 15 15 12 16 18 15 9	3		1 5 7 5 7 7 2	65.00 42.57 57.00 64.28 40.42	10 7 3 8 5 9 15 6	8.1 4 2 4.66 0 5.7 5 (6.80) 8.8 3 9.6 7 1 1.5 0
	19 20 21 22 23 24	9 15 29 17 15 20	125 142 142 112 114	3 1 3 4 4 5	4 1 1		15 29 17 15 20	4 2 3	2 1	15 25 16 15 19 20	15 25 16 15 18 20	1		16 5 4 6	69.93 48.00 55.50 49.50 48.12	11 6 12 7 9	9.40 8.91 6.00 8.07 7.66 6.41
	25 26 27 28 29 30 31	23 17 21 5 11 2	12 7 10 1	8 9 7 4 9	2 1 3	1 1 1	23 17 21 5 11	1	1	20 16 17 5 10	20 16 17 5 10			8 10 10 4 9	4 8.1 2 4 3.50 5 4.30 6 8.7 5 4 6.00 6 1.66	64	6,46 5,00 4,85
	32 33 34 42 51	15 2 4 19 2	11 2 2	3 2 15		1	15 4 19	1	1 11	14	14 3 17	3		2 15	26.20	1	
	555 555 590 601 603	2 3 11 7 41 31 43 40	1 3 14 20 8 9	1 8 25 11 30 30	1 2 3 1	8	3 11 7 40 31 43 40	4 1 4 17 10	4 6 1	2 11 7 39 31 38 39	2 11 7 38 31 34 37	1 22		2 8 25 10 33 30	4 1.8 7 3 7.00 4 3.20 4 7.20 4 6.27 4 6.26	1 10 13 2 5	6.06 10.30 6.90
	64 65 67	27 29 12 1 1 2	7 5 6	17 32 5	1	3 1 1	23 29 12	8 15 2	5 12	24 27 11	24 27 11	1		17 22 5 8	4 4.8 8 4 0.3 1 2 8.8 0 4 8.7 5	3 2 4 4	4.00
	70 71 72 73 74 75 76 77	15 1 38 9 19	6 8 1 11 1	9 25 6 7 16	3 2 1 1	2	15 36 5 19 16	1 17 1 5 1	1	13 33 7 18 17	13 31 6 18 17		L 1 4	23 7 16	4 8.21 4 1.5 7 4 2.8 5 4 2.0 0	7	6,2 S
A - 3 0	129	48 1 6	18	25 4 3	1	4	44 6 7	9 5 3	5	43 5 7	5		1	24 4 3 9		1	8.1
	11 12 13 14 15 16 17	7 24 23 25 34 34	4 14 15 18 22 15 3	7 8 5 8 18	2	8	23 23 25			2 1 2 3 2 3 3 0 3 3 7	23		3 1 4 1	8 5 10 19 5	4 2.0 0 7 6.6 0 7 4.3 0 4 6.6 2 6 1.0 0	10 17 18 12 2	6.4 7.6 7.2 6.7
	18 20 21 22 23	104 30 22 9 7	45 15 17 6 3	48 8 5 1	1	2	30 22 9	2	12				62	53 11 4 2 1 1 3	58.6 66.2	5 17 5 2 1	7.6
	24 25 26 27 29	8 5 17 28	5 5 10 18	3 6 8	1 2		8 5 17 28 5	45				5	1	7 9	6 0.0 (6 6.1		9.5 8.3
	512549 533549 578 578				-		15 18 7 26 26 9	1				3 7 9 4 2 1	2	1 2 2 2 2 2 2 2 2 2 2 2 2 2 2 2 2 2 2 2	55.0 53.5 51.2 51.2 51.2 51.2	0 10 3 4 0 6 5 4 3 5 4 5 5	11.0 8.5 9.6 12.2 6,4 8.4
	41	3 1 1										3				3 1 1 7	

¹For renter - occupied dwelling units and vacant nonseasonal not dilapidated units for rent. ²For owner - occupied dwelling units and vacant nonseasonal not dilapidated units for sale only.

.

Table 3.-CHARACTERISTICS OF HOUSING FOR CENSUS TRACTS, BY BLOCKS: 1950-Con.

		A	ll dwelling ar	units by o id tenure	ccupancy		by co	welling u ndition <i>t</i> ing facil	and	Oc	cupied dwe	lling un	its		ct monthly rent ¹		ne-dwelling- tructures
Census tract	Block				Vacant	Other			No		Persons				Average	1	
tract		Total	Owner occupied	Renter occupied	seasonal not dilap.,	vacant and non- resident	Number reporting	No private bath or dilap.	running water or dilap.	Total	Number reporting	1.51 or more	Occupied by non- white	Number reporting	Average monthly rent (dollars)	Number reporting	Average value (dollars)
Å - 30	456789012 44567555	275 358 44 27 222 130	7 18 12 19 4 8 5 10 3 8	20 16 24 24 16 15 5 2	2 1 1 2 1	1 2	275 358 475 225 1530	12 69 7 3 5 5	N& 5 N 1 1 5	274 336 474 205 10 10	274 336 43 24 20 15 10	3 3 2 4 1 2		20 15 23 16 14 4 2	5 1.8 5 5 0.0 5 4 0.3 0 3 0.0 0 5 5.8 5 4 4.0 7 8 8.7 5	าถ 40 า 5 2 ด ก ณ 1	5,166 5,833 8,000 5,900 14,000 5,100 10,666 10,000
	556 557 558 652 653 653 655 66	15 16 25 6 20 4 11 34 8	8 7 16 4 13 2 6 22 4 4	6 8 4 2 6 8 2 1 2 1 2 3	1 3 3 2 1	1 2 1	15 163 26 20 11 34 8	2 1 21	1.	14 150 69 8 34 7	14 15 20 19 3 8 13 4 7	12	1	67725 858558 83	4 5.8 3 5 1.4 2 7 1.4 2 5 9.0 0 4 6.0 0 2 5.0 0 7 5.0 0	6 1 1 3 0 2 5 7 4 3	8.666 7.454 13.833 10.250 6.400 8.214 13.000 10.000
	6791 772 773 775 775 778	10 28 19 23 50 21 21 21	9 13 8 5 28 11 18 12	12 12 10 .17 8 3 8	1 3 2 4 1 3 1	1 1 1 2	10 28 19 23 148 20 21 21	2 8 5 3	1	95 168 145 120 20	9 25 16 13 14 39 20 20	1 2	8	1 15 14 16 17 9 3 8	4 9.1 3 8 4.6 4 4 7.1 4 5 1.6 6 5 3.1 1 5 8.3 3 6 3.3 3 7 0.6 2	9 10 1 3 4 13 6 17 8	9,333 7,480 10,333 6,500 9,407 10,166 7,882 9,100
	81 82 83 84 85 86 87 88 89 90	19 217 110 323 110 323	14 14 7 10 7 8 7 26 12	557131151	1 3 1 1	1 2 1	19 19 17 13 11 9 8 13	1	1	19 19 14 10 8 31 13	19 19 14 11 10 9 8 30 13	1 1 1		5 5 10 13 26 1	50.00 57.00 60.00 58.33 99.16	113 13 84 87 23 12	8,590 6,692 9,333 10,562 6,700 8,562 9,142 10,652 10,708
	91 92 95 95 97 97 97 99 100	71 224 34 324 328 328 328 128	81 8 16 8 10 12 9 6	47 17 8 16 17 15 3 11	3 2 6 1 2 1	1 4 1	69 25 24 34 28 30 16	2 8 16 6 5	1 3 1	685 234 237 27 127 17	675 254 267 27 127	1 1 2	3	48 19 22 15 17 32	5 2 3 3 4 5 4 2 4 1.7 5 5 0.8 1 4 5 5 3 5 6 4 1 5 0 0 0 4 4 5 8	16 6 12 4 4 6 5	7706 6416 7.166 10.875 7.000 5.833 8.000 6,666
-	102 103 104 105 106 107 108 109 111 112	7 8 4 3 12 12 11 9 32 11	7 7 193 10 12 7	4 29 3 11 4	1 3 4 6	2 1 3	7 8 43 21 12 10 32 11	1		7 4 3 18 6 10 23 11	7 7 4 3 8 6 9 9 3 1 1	~		1 4 11 7 3 17 4	50.00 63.27 71.42 51.66 48.23 83.75	7 7 1 7 9 5 8 2	8.857 16.571 7.285 5.777 9.400 13.125
	113 115 116 117 120 121 122 122 122 124 125	3 23 8 6 33 16 45 40 18 3	2 10 13 3 13 4 7 9 9 3	1 122 52 20 29 28 9 28 9	ର ଅ ସ ମ	1 1 1 7	3 238 636 1459 137 137 137	1 2 15 2	1	3 2 2 3 8 5 3 3 1 3 6 7 8 3 7 8 3 7 8 3	3 23 85 33 13677 3 1 3773	1 1 1 3 1 1	1	11 5 20 11 31 31 9	5 0.8 1 5 8.2 0 5 0.0 0 5 7.2 7 4 5.3 5 5 3.0 3 5 8.8 8	1 7 22423572	8.000 7.500 9.333 7.400 7.785
	126 127 129 130 131 132 133 134 135 136	102 609 109 81 105 29	5 38760 12514	5 311 11 33 8	1 1	11 1 1 7	7 6098199 12959			10 698718 12812 1284 22	10 698 717 127 122	1	.1 1	5 3 1 1 3 3 1 7	57.00 55.00 61.66 52.33 50.58	2 1 2 8 7 7 0 2 6 2 8 2 8 7 7 0 2 6 2	10.537 12.428 19.857 15.800 16.954 16.166
	1 37 1 38 1 39 1 4 0 1 4 1 1 4 8 1 4 3 renter - occ	1 9 147 19 17 21	3 2 8 9 1 4	5 12 6 7 5	1 3 1	1 2	9 14 7 19 17 21	12	1	9 14 15 16 19	9 14 15 15 16 19	3		6 12 7 8 8 4	6 3.3 3 7 0.0 0 6 0.0 0 6 3.7 5 4 2.5 0 5 0.0 0	1 1 7 8 4	15.142 11.200 16.000

¹For renter - occupied dwelling units and vacant nonseasonal not dilapidated units, for rent. ²For owner - occupied dwelling units and vacant nonseasonal not dilapidated units, for sale only.

<u></u>		Al	l dwelling an	units by .oc d tenure	cupancy		by co	velling un ndition a ing facili	nits nd		upied dwel				ct monthly rent ¹		ne-dwelling- ructures
Census tract	Block	Total	Owner occupied	Renter occupied.	Vacant non- seasonal not dilap., for rent or sale	Other vacant and non- resident	Number reporting	No private bath or dilap.	No running water or dilap.	Total	Persons room Number reporting		Occupied by non- white	Number reporting	Average monthly rent (dollars)	Number reporting	Average value (dollars)
A - 3 0	144 145 146	4 1 5	8	1 3		1.	4			3 5	3 5			1 3	3 5.0 0	1	
A-31	1234568123 1123	70 22 45 36 50 10 48 38 40	190 105 1124 193 1425 1125	50 11 30 22 36 30 26 25	1 3	1	692 435 366 50 44 37 40	46 12 25 4 12 25 8 25 84	30 5 16 4 10 6 18	691 45 365 557 48 430	69 21 44 35 364 54 36 43 40	11 3 4 9 5 1	66 21 43 36 55 44 38 39	50 118 230 305 306 225	$\begin{array}{c} 41.56\\ 42.18\\ 43.82\\ 44.17\\ 42.35\\ 41.20\\ 44.57\\ 42.59\\ 44.57\\ 42.72\\ 42.72\end{array}$	16 8 12 10 12 16 12 11 12	5.381 5.350 5.333 10.550 7.333 5.062 3.208 10.772 8.857
	1456 156 17 1890 222 23	65 48 62 55 14 79 27 54	27 14 16 14 13 12 12 3 10	374446 446 422 144 234 44	1	1 2 3 1	65 48 60 61 53 14 76 27 54	21 30 46 37 30 15 22 31	12 15 45 29 28 12 18 9 27	64 48 60 51 54 76 26 54	64 47 69 51 52 14 76 26 54	6 5 4 5 5 1 7 3 10	48 59 60 61 54 14 76 26	38322 4427 4431 6214 44	4 5.36 4 1.30 4 1.88 36.35 4 3.00 4 5.73 4 0.50 3 7.46 3 8.33 4 6.79	22 12 13 9 12 8 11 2 8	5.409 5.341 5.269 3.944 4.625 5.500 5.818 8.037
	24567890 227890 3012 302	87 74 80 44 49 49 14 14 61	19 13 18 11 15 8 1 8	68 61 62 33 31 41 13 50	2	1	84 73 61 44 48 47 14 57	70 48 29 15 15 39 13 22	55 19 19 6 37 10 14	87 74 80 44 46 49 14 58	86 74 80 43 46 49 14 54	11 14 26 6 6 5	79 44 46 49 14	67 58 60 33 31 40 13 46	3714 4293 46.88 52.06 51.64 34.95 49.46 39.21	13 76 46 8 1 5	7,500 8,571 5,833 5,250 6,833 6,875 8,200
X-32	2 2 3 6 7 8 9 10 1 12 12 13	11 11 41 351 49 99 61 175 70 55	4 2 16 7 6 4 37 11 9	7 39 319 42 92 56 147 58 46	12 1 1	4	11 41 346 49 980 168 68 55	18 268 18 54 30 76 30 26	255 18 7 1	11 41 335 49 98 60 174 69 55	8 37 333 49 59 164 69 54	4 3 59 30 14 26 9 11	40 335 49 96 60 171 69	7 328 42 85 55 145 56 45	4 41 4 4 7.64 4 0.63 4 714 3 3.98 4 7.45 4 0.95 3 6.87 4 1.68	2 2 6 6 3 2 7 5 4	8.916 7.666 9.333 5.647 12.000 10.500
	14 15 16 17 21 22	52 16 74 69 53	4 5 1 9	48 16 69 65 38	36		52 1.6 74 68 53	46 14 47 66 21	45 28 30 3	52 16 74 66 47	51 16 74 66 47	12	15 73 66	47 14 60 68 44	3710 33.07 36.35 29.38 43.40	1 4 1 6	10.500 9.333
A - 3 3	34567890112 112	67 75 13 25 45 178 62 51 365	3 55 9 18 11 4 8 11	48 61 8 16 30 158 50 46 25 63	1 9 5 1 1	15 1 2 5	66 74 12 24 43 167 61 51 37 61	127 174 125 816 298 59	11 11 7 24 7 25 51	51 66 13 25 39 176 61 50 33 64	49 66 12 29 173 61 50 23 62	30 14 12 14	66 13 25 39 173 61 50 33	48 52 8 15 355 153 551 47 25 64	5110 5936 5850 4686 5034 4112 5962 5408 5636 2965	1 2 4 7 3 7 3 2 1 1	7250 10785 15333 5857 21333
	134 114 158 190 222 233 24	16 71 76 47 45 17 34 60 170 51	4 5 9 6 5 5 7 0 6 2	11 666 41 402 27 377 152 48	1	1	15 70 73 465 16 34 57 163 49	965 384 228 34 2224 224 324 324 324 324 324 324 324	6 157 21 14 200 133 38	15 71 75 47 45 17 34 47 1680 50	14 71 73 47 45 137 305 164	11	7 1 7 4 4 6 1 7 3 3 3 4 6 3 1 6 5	40 38 12 27 48 148	3 6.8 3 6 5.8 6 4 4.5 7 3 4 4.5 7 5 8 5.8 4 5 9.4 4 5 7 .2 7 3 6.7 1 5 2 5	3 4 2 4 3 5 9	10,333 5800 15,666 8,375 7,000 10,333 4,900 8,777
A - 34	2 3 4 5 6 7 8 9 1 1	62 48 53 77 18 146 126 66 106 8	6 3 4 1 1 1 1 2 3	50 28 48 717 145 125 53 7 8	17	5	55 48 576 18 145 125 69 8	49 4 15 75 18 18 36 1 1	16 2 101 90 23 1	56 31 52 77 18 146 125 65 10 8	77 18 145 124 60 9	1	4 18 4 142 3 122 L 65 2 10 L	48 75 16 145 124 54 7 6	38.62 30.60 37.54 40.70 59.57 20.00	1 2 1 1 6 2	4,333
112	8 9 10	126 66 10 8 22	.12	8	1		66 9 8 22	36 1 1	23	65 10 8 21	60 9 8	1	L 65 2 10	54 7 6	40.70 59.57 20.00	2	4

ų,

'For renter ~ occupied dwelling units and vacant nonseasonal not dilapidated units for rent. 'For owner ~ occupied dwelling units and vacant nonseasonal not dilapidated units for sale only.

that setting

Table 3.-CHARACTERISTICS OF HOUSING FOR CENSUS TRACTS, BY BLOCKS: 1950-Con.

		A	ll dwelling. aı	units by o nd tenure	ccupancy		by co	velling u ndition <i>i</i> ing facil	ınd	Oc	cupied dwe	elling un	its		ct monthly rent ¹		one-dwelling tructures
Census	Block				Vacant non-	Other		No	No		Person root				Average		A
tract		Total	Owner occupied	Renter occupied	seasonal not dilap.,	vacant and non- resident	Number reporting	private bath or dilap.	running water or dilap.	Total	Number reporting	1.51 or more	Occupied by non- white	Number reporting	monthly rent (dollars)	Number reporting	Average value (dollars)
A - 34	13 14 15 18	46 9 129 9	7 4 1	39 4 127 9	1	1	44 9 125 9	24 99 9	2 97 8	46 8 128 9	44 8 119 9	6 1 30 3	9	37 5 126 9	4 6.4 5 7 6.6 0 3 4.4 6 3 7.0 0	5 4	5.2.0 1.3.37
	19 20 21 22 24 25	57 16 28 33 21 19	2 6 3 7 1 5	53 10 24 24 19 14	2	1 2	54 14 25 32 21 19	6 3 5 18 2 6	4 M N 5 N 6	55 16 27 31 20 19	55 14 27 30 20 19	4 3 2 6 1 3	55 16 27 30 18 19	54 10 24 23 20 13	60.24 68.00 45.75 44.56 43.70 37.76	1 4 1 3	7.00 7.66
	26 27 28 29 30 31	23 111 48 118 24 31	2 1 2 8 4	21 110 47 115 14 27	1 2	1	22 108 48 113 24 31	17 58 40 38 9 23	12 58 37 35 2 1	23 110 48 117 22 31	23 108 48 115 22 31	2 4 2 4 4 8 4 8 4 5	23 110 47 116 22 31	21 109 46 115 16 27	34.57 46.56 34.73 38.76 39.56 41.29	1 5 4	5.80 10.25
	32 34 35 36	35 35 35 8	4	27 34 8		4 1	30 35 8	18 32 7	11 38 2	31 34 8	30 34 8	1 8 3	31 34 8	26 34 8	39.30 32.85 34.50	2	10.20
	37 39 40 41 42 43	18 51 36 62 59 75	1 1 2 1 7 5	17 50 33 61 51 70		1 1	18 50 35 62 58 72	17 49 22 56 51 68	17 47 21 7 51 24	18 51 35 62 58 75	18 51 35 62 57 74	3 8 5 8 6 26	17 50 34 62 58 74	13 50 33 61 48 70	3 5.1 5 4 3.9 8 4 9.6 9 3 4.4 5 4 7.8 9 2 8.9 7	1 2 1 1 2	
-35	2345678	43 70 62 74 98 61 60	3 7 4 1 6 3	40 61 55 69 95 54 55	2 1 2	3 1 2	41 63 61 74 98 60 49	25 26 37 57 29 44	18 28 55 29 12	43 69 73 60 58	46 53 76 58 58	926065337 225337	469 5020 5720 57	37 59 58 96 52 53	4 2.48 5 3.84 4 9.20 5 1.86 5 9.84 5 2.60	1 3 2 3 3 8	8,33 9,00
	9 10 12 13	19 48 31 32	3	19 42 23 31	8 8	1	19 45 30 32	18 35 10 20	4 10 1	19 45 23 32	19 45 23 32	4	17 37 22	19 44 31	41.15 28.70 55.48	1	
	14 15 17 19 20 21 23	61 104 124 65 85 49 19 19 43	1 5 8 7 9 2 2 1	31 55 84 110 532 46 155 43	12 3 1	4 2 1 1 2 4	59 103 123 40 82 49 18 18 42	37 76 18 29 82 48 18 18 9	1 70 14 17 81 46 18 18 18 7	1027 12697 1697 1684 847 153	116 916 1169 828 174 174	5 4 18 8 11 9 8 2 5	28 692 102 84 175 4 152	31 532 123 802 422 18 40	38.58 45.18 41.32 56.54 56.40 35.42 43.66 70.52 70.52	2 5 4 2 1 2	20.00 7.05
	24 25 26	37 42 37	4 8	30 36 25	2	7 2 2	36 42 36	35 32 14	35 26 9	30 40 33	30 40 32	10 9 3	30 29 2	29 33 24	35.65 39.69 39.08	2 3	9.50
-36	123456789	30 56 61 49 94 16 37 50 40	2 11 10 5 8 11 12 9 5	25 39 334 96 32 27 24	3 6 10 9 16 7 4 9 7	8 1 2 1 2 2	30 56 60 49 90 113 34 50 40	20 28 11 25 11 25 12 3	4 7 10 4 13 1 2 5	27 50 43 39 77 107 32 39 33	27 50 43 39 74 105 30 39 33	445430557	2 1 . 4 . 8 1	823299450 2444799450	2 9 2 8 4 3 1 4 4 8 5 3 4 0 9 5 3 7 5 6 4 0 2 9 5 4 4 4 2 9 4 0 2 9 4 0 2 8	3 3 2 1 4	7.00 7.00 5.50
	10 12 14 15 16 17 18	18 67 13 12 58 71 5	5 9 3 12 12 14 2	12 54 10 11 41 52 3	1 4 1 3	4 2	18 66 12 11 55 68 5	4 24 4 13 3	4 2 3 7 1	17 63 13 18 53 66 5	17 62 13 12 53 62	2 5 1 2 3	1 1 2	29 13 56 10 10 40 49	40.34 44.61 50.80 40.40 49.00 64.93	1 3 2 1 5 5	10,33 12,40 12,80
	19 20 21 22	1 1 19 2	13	6			19	2	1	19	5 19			8	51.66	1. 8	8,37
	23 24 25 26 27 29 30	40 141 45 101 16 4	16 18 13 13 6 2	21 111 28 85 9	8 3 2	3 4 2 1 1	40 136 46 100 15	11 15 2 12	2	37 129 41 98 15 4	37 122 41 98 14	2 3 1 6	1	18 111 30 83 9	6 3.1 1 5 3.80 5 9.7 3 5 2.2 1 5 0.0 0	2 9 9 6 5	8,44 1,7,88 1,1,56 5,40
	30 31 33 34	17 37 28 29	1 8 6 20	16 23 18 8	1 3	5 1 1	14 37 28 29	8	1	17 31 24 28	17 31 24 28	3 3 1		16 24 19 8	62.43 58.62 68.68 60.37	3 3 11	13,33 9,33 10,54

¹For renter - occupied dwelling units and vacant nonseasonal not dilapidated units for rent. ¹For owner - occupied dwelling units and vacant nonseasonal not dilapidated units, for sale only.

Table 3.-CHARACTERISTICS OF HOUSING FOR CENSUS TRACTS, BY BLOCKS: 1950-Con.

		A	ll dwelling ar	units by o d tenure	ceupancy		by co	velling un ndition e	and .	Oce	cupied dwe	ling uni	ita		ct monthly rent ¹		me-dwelling tructures
Census	Block				Vacant non-	Other	produc		No		Persons						···
tract		Total	Owner occupied	Renter occupied	seasonal not dilap.,		Number reporting	No private bath or dilap.	running water or dilap.	Total	Number reporting	1.51 or more	Occupied by non- white	Number reporting	Average monthly rent (dollars)	Number reporting	Average value (dollars)
A - 36	356 378 390 434 45	112 50 84 32 18 18 9	20 18 51 5 23 66	76 230 50 26 14 7 1	12 4 20 1	4 5 3 5 2	106 293 325 185 19	3 4 1 9 1	1	94251 9426357 1177	90 41 85 51 57 10 7	1 4 1		80 26 26 26 26 3 15 15 1	58.00 51.34 57.39 63.00 48.46 31.33 53.33 65.00	60 12542136	8,333 11,100 8,600 10,000 15,666 20,033
	46 47 48 50 51 53 53 53 55	36 54 31 32 9 31 23 1	12 10 9 1 9	19 44 22 16 5 20 18	5 6 1 2 1	1 2	36 48 31 32 9 31 23	12 3 5 2 1 2	1 2	31 54 35 25 29 29 29 29 29 29 20	30 48 31 25 89 29 22	6 1 1 1		23 39 22 22 20 19	4 1.1 7 5 5.1 5 5 9.9 0 5 5.4 5 5 8.4 0 6 5.0 0 5 0.2 1	3 5 4 1 3 4	11,33 12,60 10,37 14,00 16,50
	56	1 35 16	3	83 9	12	4	35 16	1	1	23 12	23	1		34 9	57.91 79.44	2	
	58234567890 667890	2 78 33 83 93 53 53 101 34	13 6 16 201 18 17 17	62 21 17 49 55 28 76 14	3 6 16 10 1 7 8 3	9 2 8 1	74 32 89 35 501 34	8 3 4 23 18 2 18 4 18 3	6 1	7563 2555 754 931	70635 2053 6035 73462 1	53 46216		60 27 16 62 62 14 32 80 17	50.78 53.882 575.485 555.38 55.68 56.68 54.43 46.47	6 1 4 8 7 6 1 1	2 2 2 5 0 8 8 7 9 7 6 8 1 2 6 2 9 9 4 2 8 9 4 2 8 9 4 2 8 9 4 2 8 9 4 3 9 3 3 1 0 6 8
	71 72 73	41 1 2	13	23	4	1	41	в		36	36			86	56.76	7	12.07
	74 75 79 82 83 84	16 161 725 26	2 3 10 17 12	13 4 26 54 9	1 523	1	16 7 42 72 26	2 5 3	1 2	15 7 36 71 21	13 7 36 69 21	4		13 4 31 51 12	4 5.8 4 4 8.7 5 5 8.1 2 4 8.4 3 5 8.0 8	2 1 8 5	10,56 8,20
	8678902345	1 432 969 34 758 133	15 8 10 15 9 3 8 2	24 18 711 255 552 552 26	4 21 14 3 10 15 5 5	51	43 50 95 29 34 68 75 137 31	6 1 7 15 7	6 12	50 561 560 560 80 560 80 80 80 80 80 80 80 80 80 80 80 80 80	39 25 80 34 50 79 26	1 4 1 4		27 38 79 12 24 63 64 132 29	56.89 59.78 59.16 37.87 53.87 67.04 67.04 46.72	8 2 4 9 7 3	9.43 14.25 10.66 7.28 6.83
	96 97 98	28 51 20	5 3 5	6 41 14	16 7 1	1	28 51 20			11 44 19	11 44 19		1	22 46 14	64.22 58.82 57.78	2 3	10,33
-37	1 2	4 8 5	3	70	9	1 3	4 83 9	3	2	3 73 9	70 9	1		72	54.20 83.12	1	
	4 5 6 7 8 9 13 14	9 50 11 28 67 22	1 635 626	8 42 8 21 54 42 13	1 1 7 5 3	1	46 11 27 63 49 22	33 1 9 8	3	48 11 26 60 44 19	46 11 26 56 44 19	12 4 1 2 1	8	41 8 21 57 47 15	3619 3875 4404 4991 5506 4326	ณ ณ ม	
	15678923469 112222828 229	44 8 43 34 7 36 14 17	1 2 3 2 1 1 3	41 323 135 287 122	2 16 8 1 2	1 1 2	44 84 234 36 12 17	3 1 11 3	1	428 326 1788 1288 15	42 83 22 16 4 28 11 14	3 2 1 1 2		40 6 20 27 27 35 7 12 14	4 0.7 2 2 6.8 3 5 7.7 0 7 0.3 7 5 0.7 4 5 5.0 0 3 4.8 3 4 4.1 4	1133	16,33
	012507892 3333377892	774 274 199 244 15 47	าณาครธ ณ 4	51303 2303 11384 1422	123	2 3 1 1	7 27 19 18 22 14 14 46	2 2 6 7 14 14 5 40	4 5 8	6343 24384 1284 144 144 146	6 23 43 135 20 14 14 45	2 1 2 2 5		4 2 2 1 1 1 2 1 2 1 2 1 2 1 2 1 2 2 4 2	4 2,50 5 2,21 2 8,63 4 7,91 3 4,70 5 1,71 4 8,58 4 3,52	1 2 3 1 1	8,83
	43	37	4	4 32	5		8 37	10		8 3 2	8	3		3 35	64.00 57.60	3	8,83

¹For renter - occupied dwelling units and vacant nonseasonal not dilapidated units,for rent. ²For owner - occupied dwelling units and vacant nonseasonal not dilapidated units, for sale only.

Table 3.-CHARACTERISTICS OF HOUSING FOR CENSUS TRACTS, BY BLOCKS: 1950-Con.

2.

		A	ll dwelling	units by o nd tenure	ccupancy	7	by co	welling u ondition	and	00	cupied dwe	elling un	its	Contra	ct monthly rent ¹	Value ² of unit	one-dwelling- structures
Census tract	Block		1	T	Vacant non-	Other		No	No		Person roo	s per m			Average	1	
Dael		Total	Owner occupied	Renter occupied	seasonal not dilap., for rent or sale	and non-	Number reporting	private bath or dilap.	running water or dilap.	Total	Number reporting		Occupied by non- white	Number reporting	monthly rent (dollars)	Number reporting	Average value (dollars)
A-37	46 48 50	11 3 1	1	8	3	1	113			8 2	88			10 1	81.50		
	51 52 54 55	321	1	2			2			3	8			1		1	
	55 56 57 59	48 30 11 10	4 2 7 2	25 21 3 7	18 1 1 1	1 6	44 30 10 9	20 13 3 7	1 2 1	29 23 10 9	26 20 9 8	3 1	1	42 21 2 6	59.90 53.09 48.50	1 6	8,566
	60 61	26 57	3 3	23 52	1	1	23 54	7 10	7 2	26 55	23 53	5 9		2 2 5 0	43.86 61.72	1 2	
	63 64 65 66 69	1 37 15 11	5 4 1	28 11 9	4		35 15 11	24 2 1	1	33 15 10	31 15 10	9	1	28 11 8	49.21 44.09 62.50	4 2 1	8,900
	70 71 77	4 4 7 1	1	9 2 3 7		2	4 4 7	4 1 7	4 1 7	2 4 7	2 4 7	1	2	3 7	66.66 44.71	1	
	790 812 833 834 856 89	1 10 124 48 13 20 99 10 2	2 5 1 5 4 1	5 97 44 15 88 7	2 18 3 1 9 2	4 2	10 119 46 12 20 96 10	6 25 1 7 13 46	4 7 13 1	8 102 45 13 19 88 8	8 100 45 12 19 88 88	2 3 1 1 8		7 111 44 15 96 6	53.00 57.75 62.86 110.37 71.86 56.31 49.66	12142	30,000
	91 92	7 6	3	3	1	1	5 6	4	4	6 5	5 5			3	61.66	ន	
	93 94 95 97 100 102 103	25 27 55 21 26	10 5 1	15 22 3 3	2	1	25 21 5 5	20 7 2	5	5 25 27 4 3	5 25 21 4 3		1	2 18 2 5	50.05 55.80	*1	
	108	ž 3		3			6 3		{	6	6 3			6	61.66		
	120 121 122	26 1 11	2	21 8	3	1	25	2	8	23 9	22			8 2 2 2 2 2	68.40 77.50		
	123 124 130 131 132 132	69 161 136 14 4 2	1 2 5 2 1	46 80 105 9 4	4 61 15 4	17 15 13	67 158 128 14 4	1 1 1	2111	48 85 108 10 4	48 80 103 10 4	2 1		50 134 111 13	95.70 212.28 113.90 66.92	1	
	136	3		3			3	3	3	3	3			3	4.00		
C-49	1 4 5 7 8 17 18 19	1 2 9 1 2 1 2 1 2 1 2 1 2 1 1 5	8 9 12 10 4 3	1 3 1	1	1	9 9 12 11 6	2 1	1	9 12 12 12 12 5	7 4 12 8 5	1		1		6 8 11 7 3	9,833 7,375 9,181 11,071 6,500
	20 21	10	7	2	1		3 10			3 9	3 9			2		37	6666 7,785
	22 23 24 28 33 34 35	2 3 10 6 1 10 10 107	10 5 6 101	1 4 6			3 10 6 10	1	1	3 10 6 10	3 10 6 10	1	1	1 2		3 9 5 3	4,933 7,388 7,900 6,833
	37 38	1 148	135	10	3		148	31		107 145	107 127	13		6	60.83 86.11	11 130	2,372 9,976
	39 40 41 42 46 48 49 50	12 33 10 18 62 6	921 921 925 136	3 1 2 1 6 6 36	2	4 2	10 33 23 10 8 18 62	12	8	12 33 23 10 8 12 49 6	8 30 21 10 7 12 49	1		1 2 1 6 8 4 6	31.66 86.87	9 31 20 8 1 6	10777 9748 10050 10000
	51 52 53	7 4	7 4				6 7 4			6 7 4	6 7 4	-		40	81.86	11 6 7 4	11809 10533 8642 7125
	53 54 55	21 26 203	13 25 156	4 36	2 5	2 1 5	21 26 202	5 2 7		17 25 192	17 25 190	1 4	1 I	6 39	55.50 77.30	12 24 142	9.000 7.895 8,734

¹For renter - occupied dwelling units and vacant nonseasonal not dilapidated units for rent. ³For owner - occupied dwelling units and vacant nonseasonal not dilapidated units, for sale only.

		A		units by o d tenure	ceupancy		by co	velling u ndition a ing facil	ind	Oc	cupied dwe	lling un	its .		et monthly rent ¹		one-dwelling structures
ensus tract	Block				Vacant non-	Other		No	No	 	Persons				Average		
		Total	Owner occupied	Renter occupied	seasonal not dilap., for rent or sale	vacant and non- resident	Number reporting	private bath or dilap.	running water or dilap.	Total	Number reporting	1.51 or more	Occupied by non- white	Number reporting	monthly rent (dollars)	Number reporting	Average value (dollars)
49	57 58 59 61 63 63 65 65 65	103 26 104 19 13 13 23	1025097222 1125097222 11222	11111611	1		103 125 104 193 123 123	2		11261043833 11243833	10 13 25 10 24 13 18 13 23	1		1111 1711	7928	10 122 24 19 119 119 122	8,03 11,22 12,07 12,18 11,10 11,51 9,95 10,71
	67 69 70 71 72 74 75 76	112 253 192 146 121 213 122 161	10 12 23 10 10 13 13 11 4	23 88 1 7 12	1 1 1 2	1 1	125 125 122 122 122 122 122 121 121 121	3112 2		1253814586 11211214586	10 125 13 23 18 14 15 18 16	1		2 3 7 9 7 7 11	85.00 72.14 61.44 65.42 57.14 89.81	11 12 22 10 7 10 7 8 2	11,50 10,11 10,30 10,34 9,21 6,85 9,55 7,28 10,48
	77 78 79 80 81 82 83 84 85 86	19 28 14 12 12 12 12 14 15 20 14	15 23 11 17 10 13 12 4 13	3 5 1 1 1 1 2 4 1	1	1 1 1	19 28 14 12 12 12 14 15 20 14			1884814484 11114484	18 28 14 12 11 14 18 14 18 14	1	1	3 5 1 1 1 1 1 3 5 1 1 1 1 3 5 1	8 8 3 3 9 9 4 0 8 3 3 3 6 5 4 0	13 22 13 11 17 10 13 11 13	8,90 8,29 10,65 10,95 10,37 12,35 9,16 10,22 10,07
	878 890 991 993 995 995 96	122224 22224 1154045 1045	11 201 111 9 5 132	1 2 1 2 4 5 5 3	2	1 1	2222454045 122211112 122	11	1	12222 1111 1035	122223 1111112 1125	2 1		12 112 45 102	8 0.0 0 6 7.5 0 8 0.0 0 5 3.8 0	11 21 11 17 2 8 2	12.62 10.53 10.11 9.77 12.00 7.90 5.13
	97	64		59	5		64			59	59	1		62	7 2.4 5		
50	2 3 10 11 12 13 15 17 18 19	758 26863051 12051	62 6 7 11 13 12 9	92 1125 12	1	3 2 2 1	718 686395 1951	58	1	71 8 6 8 4 13 18 13 11	678 684 138 138 131	10		62 1 2 2 2 2 2 2	5 2,5 0 6 5.0 0	2 6 7 3 11 11 11 9	13.91 10.50 12.00 10.66 11.90 11.31 9,77 8.83
	201 223 223 225 256 289 29	11 21 20 10 12 5	9 18 18 11 17 11 11 9 4	22 362 21 1	1	1 1	10 2170 170 1925	1	1	1017913895	1017813295 11113295	1		2 3 6 2 2 1 1	5833 7166 7333	9 17 18 11 17 12 11 19 4	7,55 7,41 7,68 10,52 10,80 10,33 14,09 10,88 7,62
	30 31 32 33 34 35 36 37 38 39	6 15 11 21 23 23 16 23 16 23 16 23	64.20 122 120 122 29 12 12 12	12172212	1 1	1	665 115 21 24 30 16 2 16 2	1	1	6541043052 11222252 1152	65410 1120430 22152 112			2 3 1 2 1 2 1 2 1 2 1 2 1	7 8.3 3	6 11 11 20 16 22 21 21 9 13 12	10,05 8,74 9,18 7,44 7,75 7,58 7,58 7,58 7,58 7,58 7,58 7,58
	40 42 43 44 45 46 47 48 49 50	29 10 102 122 18 427 11	1323 2615795	940 41720 1020 202	4 1 1 2 2 4	3	28 88 101 17 26 7	1	1	269202 1128957 27	2269 920 112 1895 7	1		9 4 7 1 4 1 3 13 18 2	83.33 46.25 70.42 57.50 39.33 80.46 78.88	14 2 1 10 15 27 8 7	10,97 8,50 9,01 8,70 10,56 12,37 9,92
	51 52 53	15 15 81	13 15 18	2	1		15 15 21			15 15 20	15 15 20	-		2	78.33	13 15 18	7,13 7,13 7,45

For renter - occupied dwelling units and vacant nonseasonal not dilapidated units for rent. For owner - occupied dwelling units and vacant nonseasonal not dilapidated units for sale only.

Table 3.-CHARACTERISTICS OF HOUSING FOR CENSUS TRACTS, BY BLOCKS: 1950-Con.

			All dwelling	units by o nd tenure	ccupancy	r	by co	welling u andition a ang facil	and	Oc	cupied dwe	elling ur	its		et monthly rent ¹		one-dwelling- structures
Census	Block				Vacant	Other	present to a second sec		No		Person				Average		
tract		Total	Owner occupied	Renter occupied	seasonal not dilap., for rent or sale	and	Number reporting	No private bath or dilap.	running water or dilap.	Total	Number reporting	1.51 or more	Occupied by non- white	Number reporting	nverage monthly rent (dollars)	Number reporting	Average value (dollars)
C – 5 O	54 55 557 58 591 62 63 64	16 22 10 15 16 21 21 21 21 21 9	14 22 9 15 14 18 20 15 8	1 1 1 1 1 1	1 1 2	1	162 15 168 15 168 20 168 20 5 9	1	1	120 115 115 115 10 10 10 10 10 10	15 22 10 15 15 15 21 25 21 8			1 1 1		15 22 14 13 18 19 14 8	7.380 7.191 8.2891 8.285 7.181 7.111 7.475 7.189 7.300
	65 68 70 71 72 73 74 75 76	13 6 15 3 11 14 8 10 13 2	10 4 15 9 4 5 8 9	2 1 9 3 2 4	1		13 6 15 11 13 10 13	1 1 1	1 1 1	12 5 15 11 13 8 10 13	12 55 15 11 13 10 13	1		1 1 2 9 7 2 4	79.55 23.00 56.25	7 5 1 5 3 7 4 4 7 7	6.457 11560 7.620 14.666 12.428 8.575 20.000 6.542 5.071
	82 85 86	128 1 1	110	15	1	2	127	3	2	125	124	ន		14	57.21	106	6,656
	87 88 89 90 93 94	16 22 17 1 10 3	10 15 14 7 1	5 6 3 8 1	1	1	15 22 17 10 3			15 21 17 10	15 21 17 10			5 5 3 2 2	55.00 63.00 53.33 51.66	7 14 12 5 1	4,928 5,550 6,083 8,300
	95 96 97	3 5 2	1 1	1 3	1 1		3 3 5			3 2 4	3 2 4			2 4	50.00	1	
	98 99 100	4 6 2 5 5 8	4 3	3			4 6			4 6	4 6			3	55.00	4 2	4.625
	101 102 104 105 106	5 5 10 5	5 3 3 5 5 5	1 5 3 2	1 2		5 5 8 10 5			5 4 8 5	5 4 8 5			1 5 3 1	58.00 41.66	4 4 2 5	6.500 9.800 9,200
	107 108 109 110 111 112 113 114 115 116	49 422 15 31 21 36 39 36 18	42 35 10 31 10 11 26 19 34 9	5 4 5 1 8 9 14 1 6	1 3 2 1 2	1 2 4 1 3	492 153 13 216 38 36 38 18	1 1 3 5 1 3	1 3 5 1	47 39 153 119 353 35 35 15	47 39 15 11 19 35 33 35 15	1 2 1 1	1	- 645 -1804 1041 6	62.83 75.00 68.60 46.25 60.00 45.14	35 4 39 8 5 4 39 8 5 4 39 8 5 4 4 1 3	82855 82855 827765 631950 728 728 728
	117 118 119 120 121	26 15 11 35 1 5	25 10 7 34	1 4 3 1	1	1	26 14 11 35			26 14 10 35	26 14 10 35	1	2	1 4 2 1	5 3.3 3 5 3.7 5	6 9 6 34	6.416 7.204 5.666 7.066 8.588
	122 123 124	5 2 3	5 3				5 3			5 3	5 3					5 3	10.200 7.000
C-51	1234 567 89 10	6 12 23 14 14 5 26 13	4 9 17 5 11 21 20 15 9	2 2 5 8 7 2 2 1 3 1 3	1 1 10 1	2	6 2 3 3 1 1 3 5 2 6 3 1 5 2 6 3 1 1 3 5 2 6 3 1 1 5 2 6 1 1 5 2 1 5 2 1 5 2 1 5 1 5 1 5 1 5 2 1 5 1 5	1	1 2	6 1223 133 133 216 12	6 12 13 10 13 216 12 12	1 4	1	2 3 6 8 5 2 1 1	56.66 58.33 68.75 71.00 75.58	169 205 105 205	7,833 12,555 7,000 8,600 16,000 11,535 10,700
	11 13 14	20 20	10 2 12	10 3 5		3	20 5 18	5	3	20 5 17	20	1		3 8 3	78.33 48.37 48.66	9 5 1	13000 13300
	15 16 17 18 19 20 21	2 27 9 14 10 6 13	19 5 9 5 6 10	6 2 4 2 2	1 1 2 1	1 1 1 1	27 9 14 10 6 13	2	1	17 25 7 13 7 6 12	15 25 7 13 7 6	1 1 1	2	4 5 2 3 3 3	5 0.0 0 7 4.8 0 5 0.0 0 5 0.0 0	8 16 4 8 4 6	6.437 10.656 9.000 10.500 11.125 11.916
	24 25 26	92 46 1	25 11	60 26	5 8	2 1		12	1	85 37	12 84 37	1		2 61 32	81.42 73.43	10 16 9	8,300 14,843 11,277
	30 31 32 33	1 10 27 6	21 2	2 1 2	1	2 5 1	10 27 6	1		8 2 2 4	8 22 4			1		4 18	11.625 17.388 23.666

For owner - occupied dwelling units and vacant nonseasonal not dilapidated units, for rent. For owner - occupied dwelling units and vacant nonseasonal not dilapidated units, for sale only.

Table 3.-CHARACTERISTICS OF HOUSING FOR CENSUS TRACTS, BY BLOCKS: 1950-Con.

		A	l dwelling an	units.by oc d tenure	cupancy		by co	velling u ndition a ing facili	ınd	Occ	upied dwe	lling un	its	Contra	et monthly rent ¹		ne-dwelling- tructures
Census tract	Block	Total	Owner occupied	Renter occupied	Vacant non- seasonal not dilap., for rent or sale	Other vacant and non- resident	Number reporting	No private bath or dilap.	No running water or dilap.	Total	Persons room Number reporting		Occupied by non- white	Number reporting	Average monthly rent (dollars)	Number reporting	Average value (dollars)
C - S 1	34567 3567 3901 442	18 16 19 28 14 25 19 15	102 1120 153 158	4 4 3 3 1 9 5 4	3	2245111	1698 1298 12596 15965			16 145 230 18 18 18 18 18 18	16 14 15 10 23 18 6 12	1		2422 65 6	8125 72.00 93.50 61.00	8 8 7 17 5 12 12 5 7	14,937 19,928 12,8500 13,728 13,728 14,125 14,125 126,57 126,57
	4 4 4 5 6 7 8 1 8 3 5 5 5 5 5 5 5 5 5 5 5 5	1 57 11 23 12 4 9 15 13 14	25939170 293917057	312 838456	1 1 2 1 1	1	57 1132 122 124 96 113 14	111 1	. 1	5 6 13 14 9 14 11 13	5 6 11 23 11 4 9 14 11 13	1		322 23 31 45 7	5 8.3 3 7 3.3 3 5 8.3 3 5 1.2 5 5 2.0 0 5 1.1 4	1492917635	10,750 9,444 9,586 9,222 7,571 8,000 9,000 6,700
	57890123145	8 13 17 27 10 12 16 18 24 35	5 80 63 93 13 10 7	3 4 7 17 3 5 13 22	4	1	8 13 17 25 10 12 16 18 24 35	122	1 1 1	82 12 12 12 12 12 12 12 12 29	8 12 17 20 12 16 18 29	4		3 4 6 17 7 1 3 5 14 25	5 3.3 3 5 8.7 5 4 0.8 3 5 8.8 2 5 0.0 0 5 0.0 0 4 6.0 0 6 5.3 5 5 5.5 2	4 7 6 3 1 6 3 1 6 3 1 7 5	8.750 8.357 10.166 15.000 5.837 8.576 7.256 6.928 9.100
	667 678 699 722 73	33 19 20 8 4 8 2	9 8 11 3 4 7	19 11 7 3 1	5 2 2 2		33 18 20 8 4 8	1 3 1	1	28 19 18 6 4 8	28 19 17 6 4 8	1	1	22 11 9 5 1	5 3.4 0 4 6.8 1 4 9.4 4 7 3.2 0	5 6 7 2 4 7	9.00(8.08 5.78 7.87 11.21
C-52	123 34 56 78 9	1 89 45 387 15 6	3 9 12 15 5 5 3	3 16 30 18 4 7	2 3 1 2 3	1 2 3	8 29 45 38 7 15	1		6 25 42 33 7 12 6	6 25 42 33 7 12 6	212		5 19 31 20 4 10	6 0.0 0 6 2.8 9 4 7.9 0 6 3 1 5 7 0.0 0 5 2.5 0	136612 53	7.56 10.66 10.83 8.20 7.50
	10 112 13 14 15 16 18 19 20	9 134 67 67 80 21 73 34	4 13 19 19 10 7 24 14	1 89 44 31 19 7 9 37	1 692 152 123	5 24 1 3 2 1	9 13479 5568 111 7132	1 1 1 7 1 25	1 1 7	4 122 5502 15 16 100 37	4 112 579 117 590 1169 37	2 1 3 4 4		988 488 300 116 92	47.44 64.44 57.87 50.60 5225 79.28 57.72 56.86 57.86 57.86 57.63	1 4 4 10 8 6 2 13 9 9	4.75 10.00 7.80 11.12 9.16 10.69 11.11 9.66
	31 2334 234 2567 890	4 2 6 1 2 9 4 4 4 4 4 3 9 7 4 5 1 0 7	18 16 10 2 9 11 13 15 14 12	19 409 19 225 645 765 775	5 4 10 4 14 6 12	1 1 1 1 4 5	4 2 6 1 2 9 4 3 4 4 4 4 2 9 4 5 1 0 6 3 5	2	711	56931 333 389 390 31	56931 33337 3789 38931	1		42 18 24 31 26 76 31 86 25	4 8.57 5 7.22 5 1.62 4 9.54 6 5.65 5 9.94 5 2.77 5 2.40 4 8.04	11 4 50 6 7 5 3	8.54 8.37 10.20 6.70 10.33 9.64 8.57 9.30 8.33
	31 32 33 34 35 367 38 39 40	35 6692 623 467 1173 133	6 52 15 19 18 11 8 11 120	25 48 179 408 35 85 194	9 6 4 7 18 2 1	4 4 2 5 3 3 1	5 6 6 9 8 7 8 6 7 8 6 7 8 6 7 8 6 4 8 6 4 8 6 4 8 5 1 2 8 7 8 6 4 8 5 6 9 8 3 7 8 6 6 9 8 3 7 8 6 6 9 8 3 7 8 5 6 6 9 8 8 7 8 6 9 8 8 7 8 6 9 8 8 7 8 9 8 8 7 8 9 8 6 9 8 8 7 8 9 8 8 7 8 9 8 8 7 8 9 8 8 7 8 9 8 8 9 8 8 9 8 8 9 8 8 9 8 9	20 1 4 4 1 15 8	3	5 5 5 5 9 4 9 5 5 5 5 5 5 5 5 5 5 5 5 5	509 599 599 303 494 313	2 2 1 7		55 17 43 45 9 37 99 21 4	5125 57.62 48.61 51.88 58.88 57.89 51.89 51.03 47.50	4 2 8 2 9 6 1 3 6 5	9.00 10.50 9.16 12.83 10.33 6.33 10.75 11.40
	41 42 43 445 456 47 48 49	15 91 263 41 47 601 51	9 15 14 13 20 16 12 14	4 63 11 26 24 21 41 48 34	1 9 1 3 4 3 2 1 8 3	1 4 3 1 3	15 87 25 42 40 47 59 79 50	15 3 4		78 25 40 37 41 57 60 48	76 24 39 36 41 56 59 4 8	1 3 1 1 6	1	692865323 22865323 4653 5	4 7.4 3 6 6.4 1 5 3.3 2 6 6 5 3 4 5 6 5 5 2 5 6 2 8 6 1.4 1 5 3 2 8	10 65 4 12 7 5 6	11,90 11,91 11,70 13,25 12,58 9,00 11,34 9,58

¹For renter - occupied dwelling units and vacant nonseasonal not dilapidated units for rent. ²For owner - occupied dwelling units and vacant nonseasonal not dilapidated units for sale only.

Table 3.-CHARACTERISTICS OF HOUSING FOR CENSUS TRACTS, BY BLOCKS: 1950-Con.

1

3

		A	ll dwelling a	units by c nd tenure	ecupancy	,	by ec	welling u ndition i ing facil	ind	Oc	cupied dw	elling un	its		rent ¹		one–dwelling structures
Census tract	Block				Vacant non-	Other		No	No		Person roo				Average		
		Tota!	Owner occupied	Renter occupied	seasonal not dilap., for rent or sale	vacant and non- resident	Number reporting	private bath or dilap.	running water or dilap.	Total	Number reporting		Occupied by non- white	Number reporting	monthly rent (dollars)	Number reporting	Average value (dollars)
- 5 2	50 512 533 554 555 557 58	32 34 15 22 43 17 48 23	6 4 7 3 1 9 1 2 5 11	20 27 12 19 28 5 41 12	321 1126 2	3 1 3	324 159 237 191 237 437 23			26 31 15 27 17 43	261 314 119 377 452	6 1 1		228 83 130 350 41 1	59.77 50.75 55.50 55.50 60.50 60.40 57.40 59.90	4 1 4 1 7 3 3 7	7.87 7.37 12.00 12.83 12.83 14.32
-53	1 2 3 4 5 6 7 8 9 10	29 5 11 8 19 30 13 16 9	132178754	27 1 8 79 19 50 10 3	2 1 2 3 1 1 2	1 1 1	29351 1898369 1189	1	1	2724 108 1672 157 157	27 23 10 16 26 12 15 7	4 1 2 1 3		28 1 8 7 11 20 10 10 3	52.82 52.82 52.14 59.27 65.85 54.10 54.00 61.00	81 NN488	9.66 18.00 15.25
-	112 13 15 167 19 20	29 23 18 18 39 43 59 18 43 9	3 7 20 16 9 10 9 5	196 148 151 358 263	6 2 4 4 7 1	1 2 6 2 1 1	227 18939 497 1997 1973 1973 1973 1973 1973 1973 19	1 1 1	1 1 1	2768174858 113774858 13858	22 25 13 54 75 8 13 54 75 8	1 1 2	1	24 122 156 368 323	4 5 8 7 7 5 7 8 4 5 7 7 8 5 5 7 8 1 5 5 7 8 1 5 5 7 8 1 5 8 1 5 8 1 5 8 1 5 8 1 5 7 8 1 5 8 1 1 5 8 1 5 8 1 5 8 1 1 1 1 1 1 1 1 1 1 1 1 1 1 1 1 1 1	3 4 66 13 66 4	8.50 9.25 7.58 16.66 10,41 14.08 14.52
	122345567890 222222207890	47 54 40 34 63 75 31 47 1 89	7 17 10 17 27 17 14 15	34 41 25 19 40 46 12 30 63	64 22 62 23 1	2 3 3 3	47 60 34 62 75 31 47	12 2 1	1	41 58 35 29 57 73 29 44	45597394 57257294	1 5 2	1	394 269 446 158 484 29	63.97 49.52 67.61 64.73 57.35 65.08 65.92 48.37	4 5 4 6 1 6 9	9,50 11,60 9,87 9,37 10,58 10,25 10,31 14,77
	31 32 33 34 35 36 37 38 39 40	135 109 67 142 84 23 55 50 54 52	13 13 15 10 10 15 18 14	115 48 113 64 13 36 28 32 33	1 1 1 5 1 1 3 1 9 1 8 7 3 5	1 1 1 1 2	89 135 108 67 140 82 22 55 50 54 49	2 10 2 2 2	1 3 2 1	78 120 98 63 125 74 226 43 50 47	78 120 97 63 120 72 21 46 42 50 43	2 24 12 1		70 125 92 122 68 13 43 35 35 37	61.68 74.60 48.79 55.73 67.179 62.53 64.53 64.53 62.68 53.53 54.13	5 242 354 598 7	12.000 9.625 6.160 9.966 10.500 16.400 10.11 7.50 9.928
	41 42 43 44 45 46 47 48 49 50	52 43 30 65 48 42 138 90 234 2	10 4 13 17 15 18 8 13 3	34 33 15 40 28 21 112 71 203	6 4 2 8 5 1 6 20	8 8 8 8 8 8 8	52 43 30 64 48 42 137 87 231	5 1 5	3 1 5	44 37 28 57 43 39 120 84 206	44 37 28 57 43 39 119 81 203	2 1 1 1	1	39 36 15 47 31 21 125 74 214	4 7.4 6 5 5.6 3 5 3.0 6 6 3.8 0 5 6.8 0 5 6.8 0 5 5.3 6 6 5.3 6 5 3.1 0 5 7.0 8	6 1 5 8 9 12 1 2	26.00 10.40 8.81 8.33 10.58
	512 523 554 556 578 59 60	26 77 69 41 64 26 128 81 29 29	287 1229 17325 1325	21 48 50 20 43 31 8 100 61 22	2 19 7 9 2 13 7 2	125 3121	24 70 66 44 45 228 81 29	1 1 22 1	1 1 2 1	267 557 550 540 540 540 540 540 540 540 540 540	23 54 57 55 25 25 113 27 27	2 6 1		9356227383 165253	6 5.0 0 7 9.5 7 6 6.7 3 6 0.4 8 5 6.8 7 7 0.0 0 4 9.3 1 5 4.7 0 5 0.2 6	1 2 6 5 4 1 2 6 6	11,500 8,600 15,500 9,791 8,837 7,500
	61 62 63 65 65 67 68 67 68 70 70	40 91 66 92 121 33 72 102 14	8 10 14 10 5 15 15 5 5	30 77 472 89 157 49 68 8	1 4 5 16 2 2 1 1	9	40 89 66 91 119 33 34 720 100 14	1 2 4 7	1 1 7	387 67 897 894 307 373 5733 12733	375 61 831 327 572 13	1 2 1 1	1	29 77 51 102 102 55 155 87 9	57.93 56.99 67.71 50.24 58.44 80.59 91.44 80.50 64.92 64.92	1 4 1 1 1 1 1 4 2 5	10.000 8.000 9.192 9.136 11.500 7.400
	71 72 73 74 75 76	28 37 28 34 49 21	8 5 6 11 5	13 16 19 23 33 13	6 10 1 5 3	1 1 3 4	28 37 28 34 49 21	1 1 2 .2	1 1 2	21 26 24 29 44 18	21 26 23 29 44 18	2		18 26 20 23 37 15	9 9.4 4 5 3.1 9 5 6.6 5 5 8.0 4 5 3.1 6 6 2.8 0	7 6 1 3 3	9,1 4 2 8,3 3 3 1 3,0 0 0 6,0 0 0

		A	ll dwelling an	units by o d tenure	ccupancy		by co	welling u ndition a ing facil	ind	Oci	upied dwe	ling uni	its		et monthly rent ¹		one-dwelling- structures
Census tract	Block				Vacant non-	Other		No	No		Persona				Average		A wa
ţracı		Total	Owner occupied	Renter occupied	seasonal not dilap., for rent or sale	vacant and non- resident	Number reporting	private	running water or dilap.	Total	Number reporting	1,51 or more	Occupied by non- white	Number reporting	monthly rent (dollars)	Number reporting	Average value (dollars)
C - 5 3	77778	16 35	6 2	10 30	3		16 35			16 32	16 32	1		33	71.50 61.06	4 1	11.750
C - 5 4	1 2 3 4 5 6 7 8 10 11	24 20 24 30 24 53 99 48 55	10 12 8 7 12 29 31 32 36	977 1669 195 147	4 13 13 4 2 2 2	1 2 1 3 1 1	23 20 19 24 30 24 53 99 48 55	3 2 1 1 2 8	1 2 1 1	199 11536 2218 48663 485	199 152 261 86 45 5	2 4 3 1 1		13 8 10 17 29 22 60 15 17	63.46 42.500 85.00 83.44 51.661 47.43 57.40 57.40 72.05	5 8 4 5 9 20 21 27 30	10.400 8.062 7.500 8.100 9.288 8.110 8.871 10.700 12.333
	12 14 15 167 19 20 21	57 48 17 23 24 26 33 14	26 27 8 17 13 15 17 21 8	24 15 9 3 6 7 8 8 11 4	6 4 1 1	12 21 2	558 417 113 223 25 30 14	1 2 1 2 3 4 3	1 2 1 2 1	502 417 2030 225 235 235 2035 2035 2035 2035 20	50 47 10 20 20 20 20 20 20 20 20 20 20 20 20 20	1 1 4 1		26 19 9 4 5 7 6 9 11 3	5730 5384 5255 10750 5300 5642 5830 5646 8000 6000	20 22 6 14 10 13 15 5	8.900 10.363 10.750 5.783 8.071 7.860 7.884 9.000 7.700 7.000
	224 25 26 29 312 312 33	17 10 15 15 18 25 19 35 49	895 133 114 153 21	718215 8215 225	2 1 2 2 1 3	1 1 1 1	170 155 184 129 348	1 1 2 3	1 1 3	15035462746	103 115 1627 25	1	1	8192167307 227	5637 6400 5166 6357 10333 5000 5585	5 9 4 12 5 11 14 5 14 14 14	10,000 7,833 8,625 7,041 7,954 8,678 7,375 7,250
	35 36 37 39 40 42 43	429 264 264 160 125 24	15 177 134 105 126 10	24 95 21 62 89 1.2	2 3 4 1 2 2	1 3 1	429633560054 11254	3 1 2 3 1 3 5	1	396240 326240 326705 21 2252	37 262 34 19 167 20 152	1 1 1		25 10 920 7 6 4 6 8 13	5240 7423 52275 54275 5155 5155 6322 6322 5823	9 14 13 8 6 4 7 4 9	7.611 7.321 9.307 9.625 10.187 7.250 6.642 8.000 9.777
	445 456 47 489 512 512 53	210 295 183 234 21 223 2411	1492 192 1286462 12	6 15 4 6 12 14 15 5	1 2 2 2 2	1 1 3	2095833411 2221223411	2.		20 275 120 24 27 127	20 27 15 18 20 20 4 21 17		1	4 14 3 11 15 15 5	58.50 61.92 66.66 92.50 54.27 58.40 4633 79.00	13 18 11 76 83 59	8.384 10,472 10,318 10,571 11,285 8.750 9.333 11,800 13,444
	5578023456 666666	132636666761 14506761	7 85 120 105 15 145 145	21 963 53 118 117	2 2 2 2 5 1 7 6 3	3 1 1 1 1 1	13063 14 14 325 81 325 32 31	1 1 4 2	1 1	7947558031 12323	794745488 2131288 12280 254	3 2 1	1	19 119 25 381 17 17	5 5.1 5 6 5.2 7 6 0.6 8 7 4.0 0 5 6.7 5 6 4.2 8 6 9.4 1 5 8.4 7	84361 82929	10.000 9.750 15.000 14.083 7.125 9.022 10.277
	67 68 69 70 71 72 73	43 15 50 54 13 11	13 5 13 2 3 1 6	267 342 99	4 3 9	3	43 12 50 51 4 12 12	5 13 1	1	39 12 47 45 45 12	39 12 46 44 10 10	1 1 1	1	30 7 36 48 2 9 8	6 8.0 0 6 8.1 4 5 6.3 8 5 6.7 0 5 3.8 8 4 9.6 2	6 2 3 2 1 2 1 2 1	8,916 3,933
	74 75 76 77 78	13 27 46 41	6 6 8 4	6 15 19 26 3	6 19 11	1	13 27 46 41 3	1 4		12 21 27 30 3	12 21 27 30 3	2		6 21 37 36 3	49.16 65.95 57.05 50.69 45.00	4 3 3 2	10.125 15.566 21.666
	80 81 82 83 84 85 86	3 5 4 3 1 4 3 1 4 9 1 1 3	6 1 3 17 8 11	3 18 6 5 8 2	13 1 2 3	2 3 1 1	5 40 11 29 19 10			3 84 9 82 16 13	24 29 22 10 13	18		3 30 1 6 7 11	55.00 60.23 69.16 78.57 80.45	6 1 6 2 11 3	12.083 11.666 1.5.727 12.833
	87 89 90	10 6 14	3 5	3 5 7	3	1 1 1	10 6 14	3	3	6 5 1 2	6 5 12	2 1		3 3 8	107.33 96.66 66.25	د	נכס סי

¹For renter - occupied dwelling units and vacant nonseasonal not dilapidated units, for rent. ²For owner - occupied dwelling units and vacant nonseasonal not dilapidated units, for sale only.

Table 3.-CHARACTERISTICS OF HOUSING FOR CENSUS TRACTS, BY BLOCKS: 1950-Con.

		A	ll dwelling a	units by o nd tenure	ccupancy		l by co	welling u ondition i oing facil	and	Oc	cupied dwo	lling ur	its		rent ¹		one-dwelling structures
Census tract	Block				Vacant non-	Other	[No	No		Person				Average		Averago
		Total	Owner occupied	Renter occupied	seasonal not dilap., for rent or sale	vacant and non- resident	Number reporting	private bath or dilap,	running water or dilap.	Total	Number reporting	1.51 or more	Occupied by non- white	Number reporting	monthly rent (dollars)	Number	value
C - 5 4	912 923 95 95 97 99 99 90	25839133524 37524 5524	15 12 8 7 4 9 22 19 10 7	8 65 20 32 43 20 32 43 5 49	<u> </u>	<i>.</i> 2000000000000000000000000000000000000	583913242 2132913242 437526	8	2	2 2 3 3 3 7 6 4 5 4 0 5 4 0 5 4 0 5 4 0 5 4 0 5 4 0 5 5 4 0 5 5 4 0 5 5 5 5 5 5 5 5 5 5 5 5 5	23 1337 25 14 40 56	8 1 1	8	7642270002 2272420002 5	74.00 38.835 50.45 48.37 60.38 59.24 59.24 42.7 3	118 32 537 54	1 2.1 8 6.300 7.000 8.000 9.076 8.21 9.250 7.750
	101 102 103 104 105 106 107 108 109 110	22 19 20 10 5 46 30 13 13 4	12 95 62 20 8 9 8 1	2 10 4 3 21 18 21 18 1 3	8 1 3 3 1	2 1 2 3	22 190 105 440 13 13 4	1	1	199 199 105 105 105 199 4219 4219 4	14 19 18 10 59 21 19 4			9 1 4 2 2 2 2 2 2 2 2 3	6 0.0 0 4 9.0 0 6 9.0 0 9 0.0 0 1 0 8.3 3 8 2.8 6 8 9.0 4 8 3.3 3	95 15 18 6 7 6	7.27 7.000 12.73 9.500 17.19 15.666 14.28 14.666
	111 112 113 114 115 116 117 118 119 120	120 23 15 46 32 35 90 30	11 17 14 26 11 15 16 35 11	13516579 11279 149	8	1 2 5	12 12 12 12 12 16 16 25 80 30	6 1 5 1	3	12 22 25 14 22 25 25 25 25 25 25 25 25 25 25 25 25	12 182 142 146 25 14 146 25 10 80 80	8 К К		1 2 1 4 1336 19 46	5 2.6 4 5 2.4 6 7 7.5 2 6 4.7 3 5 4.7 3 5 0.2 3 5 7.6 8	16639 19 19 19 19 19 19 19 5	12590 13480 13300 11500 7.947 9.152 8.545 8.545 7.730 8.400
	121 122 123 125 125 126 127 128	55 94 37 15 29 25 19	20 18 9 12 16 6 8	32 66 25 12 17 9	1 7 3 1 1	23	54 94 37 15 29 25 19	7	7	52 84 34 15 28 23	50 84 34 14 27 83	3		31 68 25 13 15	76.80 59.33 56.20 61.92 55.66	8 9 7 9 14 1	11.875 18,111 13,025 12,666 14,898
	129 130	18 1	5	9	2 2	8	18			17	17 14	2		10 10	56.20 78.30	5	17.200 14.800
	131 132 133 135 135 136 137 138 139 140	14 20 42 40 90 43 47 30 7 44	12 19 12 23 8 14 24 14	2 29 32 57 82 32 57 82 20 45 25	1 8 2 1 5 1	1 25 2 1 4	14 20 40 40 40 47 30 44 44	3 2 5	3 2 5	10190 4390 565 59 39	14 20 41 39 86 46 23 26 38	5 8 1 1	1	2191491542 276232 2876232 2876232 2876232 287623 287623 287623 287623 287623 287623 287623 287623 287623 287623 287623 287623 29149149154 29154 29154 29154 29154 29154 29154 2915 29154 2915 2915 2915 2915 2915 2915 2915 2915	65.00 51.41 63.50 60.96 59.36 103.75 60.04	10 17 10 12 12 10 12 10 12 10 12	14250 142529 17200 11865 10250 9.666
	141 142 143 144 145	15 7 4 17 12	4 6 3	9 1 4 11 11	2 1 1	2	14 7 3 17 12			13 7 4 14 11	12 7 4 14 11			11 1 10 12	7 5.1 8 1 4 0.0 0 5 7.5 0 1 2 0.4 1	2 5 1	11.800
- 5 5(pt.)	1 2 3 4 6 8 9 10 112 12	131 88 17 47 9 16	7 10 8 24 15 20 4 6 3	5 1 2 15 1 3	1 2 6	1 3 2	13 11 8 28 16 40 7 9 6	2		12 10 25 13 47 6	12 10 8 25 16 34 4 7	1		6 1 1 15 1	64.50 78.53	5 9 8 5 5 8 1 8 4	11.333 12.444 11.625 10.288 12.266 12.511 9.925
	134 15 167 201 223 24 234	1383229 150317 122	9 8 17 19 18 10 9 10 16 11	275311 1212 11	1 2 1	22122	13831950272 1122112272			8 15229 10272 11272	6 115 2219 1101 117 11 122	2		3 27 5 5 1 2 1 2 1	15.00 67.85 80.00 81.66	3 95 168 181 19 16 11	7.50 99.185888 100.5388 100.536364 111.42.753 111.12.63 111.12.55 11.12.55 11.12.55 11.12.55 11.12.55 11.12.55 11.12
	256 20 31 23 31 23 31 25 31 25 31 25 26 70 12 31 23 31 25 6 70 12 31 25 5 70 12 31 25 5 5 5 5 5 5 5 5 5 5 5 5 5 5 5 5 5 5	1035 1155 1155 168 6 6	8 10 5 7 11 74 14 54 54	265431162 162	2 1 3 6	2122 1 2 1	10 135 155 16 856 1856	1 4 1 2	1	8212 125 150 155 6	821250 11250 1558 6	1	1 2	1 2 5 5 4 1 1 4 9 2	59.40 67.60 71.25 68.75 69.73	11 B 736 10 55 13 135 42	11,36,3 9,38,5 5,83,33 10,06 11,166 10,300 10,076 11,584

For owner - occupied dwelling units and vacant nonseasonal not dilapidated units, for sale only.

Table 3.-CHARACTERISTICS OF HOUSING FOR CENSUS TRACTS, BY BLOCKS: 1950-Con.

		A	ll dwelling a	units by c nd tenure	ccupancy		by co	welling u indition a ning facil	ınd	Oc	cupied dwe	lling un	its	Contra	act monthly rent ¹		one-dwellin structures
ensus tract	Block		Owner	Renter	Vacant non- seasonal	Other vacant	Number	No	No running		Persons roor		Occupied	Number	Average monthly	N	Average
		Total	occupied	occupied	not dilap., for rent or sale	and non- resident	reporting	bath or dilap.	water or dilap.	Total	Number	1.51 or more	by non- white	reporting	(dollars)	Number	value (dollars)
-55(武)	37 38 39 40 41	8 9 10 9 14	5 5 5 9	2 4 3 3 4	1	1	8 9 10 9 14	1	1	7 9 8 9	7 9 8 9	1		2 4 3 2	4 8.0 0 6 8.3 3	5 5 5 6	10,30 11,40 9,80 12,66
	43 45 45	1 5 7 14 35	2 3 10 18	4 1 3 8 9	1	1 1 2 4	14 5 7 14 35			13 5 12 27	13 5 12 27			4 3 1 8	63.75 70.00 59.75	8 3 8 15	5.93 11.00 7.70
	478 449 551 253 555 556	2203 5234 121 21 21 21 21 29	14 31 11 16 19 8 5 18 3	6 14 2 2 7 25	3 7 1 3 1	2 2 1 2 1	2024118619 122 122	1		20 455 14 18 12 120 8	20 44 14 18 21 8 12 20 8	1 1 1		5 11 4 3 2 7 2 5	69.00 70.63 71.50 91.66 70.00 69.00	12 24 7 14 16 18 5 18 3	9.81 9.12 9.17 10.13 12.25 10.83 13.37 9.49 9.49 10.00
	578 590 6623 456 6656	224 224 1269 177 181 216	12 11 9 16 8 7 12 3	7 3 17 3 3 10 8 3	2	1 1 1 1	22469 2469 1278 127 1216	1	1	1946917706 12917706	1469 170 170 170 170 170 170 170 170 170 170	1	1	7 3 15 3 4 10 7 3	9 5.0 0 7 9.6 6 4 6 2 6 7 9.0 0 5 8.7 5 5 8.0 0 7 8 2 8 8 6.6 6	9 10 9 16 6 7 2 4 2	9.72 10.53 10.75 10.84 13.08 10.57 8.42
	67 689 71 72 73 75 75 75	3 4 4 8 18 18 5 14 9	142261 12261 17473	1 12277156	8	1 1 2	3 4 14 4 18 16 5 14 9	1 3`		243 134 188 145 19	2 4 7 4 7 8 4 5 8 9 1 5 8 9		1	1 1 6 7 7 6	31.33 581.4 60.71 83.33	~ 39 40 74 2	12.00 10.50 11.12 6.55 5.71 12.75 10.07
4	77 78 79 81 82 83 83 85 85 85	3906 1925 1254 254 2640	16 7 8 76 36 16 9 42 8	129 811 289 489 19	44 41 12	7 1 1	30 159 225 125 125 1619 222 2410 39	1	1	200 210 415 107 107 107	28 16 87 125 16 87 15 16 36 36	1		15 10 8 1 24 9 9 19 8	8 5.1 3 7 8.30 8 3.87 6 8.7 0 9 8.4 4 7 3.88 8 5.00 6 6.2 6 7 8.87	95 67 182 128 31 24	927 685 983 1350 958 850 9,58 9,56 9,59
	87 88 99 91 92 93 94 96 97	315 159 19 28 25 18 25 18 36	13 13 5 16 16 14 15 16	16 23 2 7 7 4 3 18	2 1 3 2	1 4 1	315 94 198 257 176	3	1	29 15 84 183 21 183 17 18 34	95 184 1207 174	1		17 23 8 8 8 4 3 19	7 9.00 11 6.66 5 5.00 4 1.87 5 5.50 1 1 3.33 5 4.1 5	9 13 5 4 14 13 11 13 15	7.00 8.03 7.30 1.1.12 9.96 4.38 5.235 1.0.46 9.10
	98 999 100 102 103 104 105 106 107	128 268 1526 122 122 31 8	113 131 13 18 26 18 15	39 8 13 31 7 6 15 3	1 1 6 7 5	133 111 1	65861638 151638 15188 18838	1651	1 4	429645227 1445227 121141227	14 29 15 44 15 27 18	1		3 10 12 13 36 7 6 20 2	6 3.3 3 6 3.5 0 4 7.5 0 5 9.6 1 9 2.9 4 6 2.4 2 7 3.3 3 7 3.7 5	11 75 1 8 4 11 14 8 15	9.36 6,35 6,30 10.50 10.27 9.85 10.93 10.51
	108 110 1112 1112 1113 1114 115 115 117	53 41 199 20 22 22 14 12	3 11 6 7 20 18 8 5	2 2 2 1 1 3 2 2 1 3 2 2 1 3 2 3 4 5	1 7 1 1	11112	4 3 4 1 9 8 0 2 2 2 4 1 1 2	1	1	523 37992120 122120	4 23 17 89 22 12 21 10	2		1 39 139 123 122 53	76.66 5917 7391 66.66 45.41 92.00 33.33	2 5 2 7 19 16 3 3	13,800 13,714 10,263 11,437 10,833 6,566
	118 119 120 121 122 123 124	25 5 10 30 21 27	9 4 6 16 19 21	12 1 7 3 6 22 5	3 3 3	1 1 1 5 1	25 5 15 10 30 21 26	1	· 1	2 1 2 2 1 9 2 1 2 2 1 2 2 1 2 2 1 2 2 1 2 2 1 2 2 1 2 2 1 2 2 1 2 2 1 2 2 1 2 2 1 2 2 1 2 2 1 2 2 1 2 2 1 2 2 1 2 2 2 2 1 2	21 5 11 9 20 25	2		14 1 3 7 2 4	5 4.4 2 7 5.6 2 7 8.3 3 8 2.0 0 7 9.7 5	3 4 2 8 17 20	10.333 7,500 10.625 11.105 11.175

¹For renter - occupied dwelling units and vacant nonseasonal not dilapidated units for rent. ³For owner - occupied dwelling units and vacant nonseasonal not dilapidated units for sale only.

Table 3.-CHARACTERISTICS OF HOUSING FOR CENSUS TRACTS, BY BLOCKS: 1950-Con.

		1	ll dwelling				All d	welling u ndition a	nits and		cupied dwe			Contra	act monthly rent ¹	Value [*] of	one-dwelling- structures
Census tract	Block				Vacant non-	Other		No	No		Person				Average		
		Total	Owner occupied	Renter occupied	seasonal not dilap., for rent or sale	and non-	Number reporting	private bath or dilap.	running water or dilap.	Total	Number reporting	1.51 or more	Occupied by non- white	Number reporting	monthly rent (dollars)	Number reporting	Average value (dollars)
C – 5 5(pt,) 1227 1227 1227 1331 1331 1334	17 14 18 10 22 13 12 6	67793111162 11162	76 14 76 20 10 53	1 1	4 12 1 1 1	13347929320 127929320 1126	1 1	1 1	1316931215 1218 8115	133159 1215 20215	1		? 4 & 5 1 & 7 1 5 5	65.71 102.50 72.08 70.60 66.71 74.00 71.66	556931813 1913	13200 12200 8666 7644 15333 9437 10290 9,500
	135 136	34	1 1	1 2	1	1	3 4			2 3	2 3	1		1 2	1 2 1 2 0	1	
C ~ 5 6(pt.	1 22 3 4 5 6 7 8 9 10	9 11 4 9 11 6 8 12 11	6 8 4 8 1 1 5 7 1 1 9	3 8 1 1 1 1 1	1	1	9 10 4 9 11 6 8 12 11			90 104 99 16 8 29 16 8 29	9 10 4 9 11 6 8 12 9	1		3 2 1 1 1 1 1	80.00	6 7 4 7 11 4 6 10 10	10783 12428 134285 104180 104180 10580 11580 11580 11700
	112 13 14 15 17 18 19 20	9 18 28 16 17 16 11 50	9 21 15 14 14 14 15 9 44	4 1 2 3 1 4	1 3 1 1	2 3 1 2	9 26 22 16 17 15 15 11 49			9 25 16 17 14 16 48	9 23 166 17 14 16 9 47	1		3 2 1 3 1 2	146.65 95.00	8 19 15 14 14 15 12 10 42	10.437 11.736 11.200 11.178 12.035 11.435 12.625 10.150 13.892
	21 223 246 278 29 30 31	19 11 18 18 9 18 16 33 6 4	16 11 17 17 8 16 14 30 5 4	3 1 1 1 2	1 1	1 1 1 1	19 11 18 18 9 18 16 32 6 4			19 11 18 17 15 15 35 4	19 11 18 17 8 17 15 31 5 4			3 1 1 1 1	105.00	15 116 166 17 128 5 4	120001185311853118293111251088813041120531280016000
	32 33 35 35 35 36 37 38 39 40 41	16 20 20 20 21 20 17 18 15 15	13 20 17 19 18 16 13 15 12 12	1 2 1 3 2 1 2 1 2 1 2 1	12	2 1 1 1 2	16 20 20 20 21 20 16 18 15 14			1090195 10229 2195 1164 11	409019564 1209019564 11564 11	1		21131121	9 3.3 3	1207 1775 1611 111	13807 11275 12176 11441 10882 10366 98635 11909 119318
	42 43 44 45 46	19 15 12 14 2	16 11 11 9	3 2 1 2	1 3	1	19 15 12 14			19 13 12 11	19 13 12 11	1 2		3 22 1 1	120.00	15 7 11 7	10,566 10,428 10,227 11,285
	47 48 49 50 51	1 16 12 23 2	13 11 19	2 1 3	1	1	15 12 23			15 12 22	15 12 22			3 1 3	100.00 130.00	12 10 16	9,916 10,700 11,875
	54 55	19 11	9 9	4 2	3	3	15 11			13 11	12 11			6	52.66	8	9,875 11062
C-57	12345680112	3 16 5 2 4 0 1 1 1 1	2 9 4 4 27	4	11	2	3 16 5 4 50	4	2	2 13 5 4 27	2 13 5 4 27	1		1 4 1	27.25	273 43 43	5,928 7,500 9,375 8,423
'For re	13 15 16 17 18 19 20 21 vner - occup	4 5 11 10 3 86	2 4 4 9 7 3 17	1 1 3 7	1	1	3 5 5 10 10 3 25	R . R . S	1 2 5	2 5 5 9 10 3 24	2 5 5 9 10 3 24	1 1 2		1 1 1 2 6	6916	2 4 4 6 4 3 13	5,600 4,425 6,250 7,250 4,166 8,869

For owner - occupied dwelling units and vacant nonseasonal not dilapidated units, for rent. For owner - occupied dwelling units and vacant nonseasonal not dilapidated units, for sale only.

		Al	l dwelling an	units by oc d tenure	cupancy		by co	relling ur ndition a ing facili	nd	Occ	upied dwel	ling uni	ts	Contra	ct monthly rent ¹	Value ¹ of o unit s	ne-dwelling tructures
Census tract	Block	Total	Owner occupied	Renter occupied	Vacant non- seasonal not dilap., for rent or sale	and	Number reporting	No private bath or dilap.	No running water or dilap.	Total	Persons roon Number reporting		Occupied by non- white	Number reporting	Average monthly rent (dollars)	Number reporting	Average vålue (dollars)
										<u></u> .							
-57	22 23 24	4 5 1	10	26	5	4	44	24	23	36	36	8		31	36.90	в	7.87
	26	12	10 2		2 3	3	11 7 7	1 1 1	1	10 2	10 2 7		5	2 3	46.66	9 2 7	6.33
	28 29 30	12 8	10 2 7 8 8 7	1 2		2	12 8	1	1	10 8	10 8	2		5		85	7,10 6,16 6,40
	31 32	10 5	7	2 1	[1	9 5	{		9 5	· 9			2 1		8 5 7 3	5,71 6,66
	33	5 2 1	2	8		1	4	1	1	4	4			1		2	
	35	1 4	4			}	4			4	4					4	5.50
	38 39 40	4 2 6 4	63		1		6			6 3	6					6379	8.50 10,83
	41	8	6 3 7 9 5			1	4 8 9			79	379					7 9 5	9.18 8.40 8.14
	43	6	1	-		1	6			5 6	5 6					6	9.15
	46	14	13 5	1 1	1 3		13 7 21			14 6 18	13 6 17	1		1 2 1		12 5 20	8,27 8,60 10,25
	48 49 50	21 6 8	17 3 7	L I	1	2	6	1	Ì	3 7	37	-		-		4	14,25
	51 52	6 13	8 6 7		1	6	13	1	1	8 6 8	8 6 7			1		7 7 6	9.50 10.50 6.50
	53 54	9 11	10	1			9			11	9				ļ	9 10	6,38 6,90
	55 56 57	11 6 7	10 4 3	23			10 6 6			10 6 6	10 6 6	1		2 3 2	56.66	4	5.75
	58 59 60	10	5 4	2 3 3 9 1 1 1 1 1	1	1 2	13	1		8 13	13			9	60.00	5 1 10	4.20
	60 61 62	11 10 11	10 9 10	1	1		11	1	1	11 10 11	11 10 11			1 1 1		9	8,38
	63 64	14 11	11 7	1	22	1	9 13 11	1 5	2	12 8	12 8			1 2 3	60.00	11	6.16 8.10
	65 67	5 10	39	1	1		1 0 1 0	1 2	1	10	10	1	ĺ	2 1		2 9 16	5.61 7.48
	68 69 70	18 20	15 18 15	1 4	2	1	18 20 19			15 19 19 52	14 19 18			2 4 9	71.25	17 14 33	7.60
	71	19 59 14	40 9 7	12	22	4	54 14 9	4		52 12 7	47 12 7	1		942	7 8.8 8 5 5.0 0	10	6.61 7.15 4.91
	73 74 75	9 1 13	9	3	1		12	1		12	12	2		4	6 0.0 0	7	5.07
	76 77	13 13	97	4	1		13 13			13 13	13 12	1		4	48.75	9	5.61 5.83 5.58
	78 79	13 26	6 10	12	4		13 26 9	1 4 1	131	13	13 22 9	1		4 14 4	6 5.0 0 4 9.4 2 5 3,7 5	6 9 4	5.66
	80 81 82	9 7 1.2	5 4 7	432	3		12	1	1	9 7 9	6 9	2		3 4 2	5 8.3 3 4 0.0 0	4 6 6	5.8 7.4 8.00
	83	10	6 14	8	2	2	10 19	1		8 15	8 15	1		2 2		14	8.01
	85	8	7			1	8	22	2	7	. 7	1				6 15	7.3
	87 88 89	15 10 11	15 9 10	1		1	15 10 11 7	×		9 11	9			1 4	62.50	9 10	7.6
	90 91 92	13	2 2	5 10	1	1	139	i i se a		7 12 10	12			11	64.54 70.00	2 4	7.3
	93	10 5 11	437	6 2 4			5 11			5	5			2 4 1	51.25	2 5 3	6,9 8,6
	94 95	4	73	1 2			4			4	4			1		77	8.2 8.2
	96 97 98	9 10 11	7 8 9	1 1		1	9 10 9			9 10 9	9 10 9	22		1		9	4.9
	99 100 101	10 9 8 3	987			1 1 1	8			8	9 8 7 7	1				8 7 3	5.3 7.2 6.6
	102	15	9	3	3		11 3			12 12 3	7 3 8 3			1		834	9.6 11.3 10.3
	104 105	3	3				4			4	4						1
	106 107 108	274	53	2			7			7 4 13	7		1	1 1		5 3 10	112 95 9,9
	108	13	12	1			13			13	13 11					11	9.6

¹For renter - occupied dwelling units and vacant nonseasonal not dilapidated units for rent. ²For owner - occupied dwelling units and vacant nonseasonal not dilapidated units for sale only.

.

Table 3.-CHARACTERISTICS OF HOUSING FOR CENSUS TRACTS, BY BLOCKS: 1950-Con.

		A	ll dwelling ar	units by o d tenure	ceupancy		by co	velling u ndition a ing facili	and	Oc	cupied dwe	lling un	its		ct monthly rent ¹	Value ² of a unit s	one – dwelling tructures
Census tract	Block				Vacant	Other		No	No		Person roor				Average		
		Total	Owner occupied	Renter occupied	seasonal not dilap., for rent or sale	vacant and non- resident	Number reporting	private bath or dilap.	running water or dilap.	Total	Number reporting	1.51 or more	Occupied by non- white	Number reporting	monthly rent (dollars)	Number reporting	Average value (dollars)
-58	1	37	733				7 36			7	6					5 33	12,90
	12345678	21 24	22 20		8	1	21 24	2 1 3	2 1 3 3	7 34 20 24	34 20 24	1		1 2		19	10.12 9.81 9.64
	5 6 7	24 52 213	19 47 167	2 3 40	1 2 4	2	24 52 813 3	4 1 2	3	21 50 207	21 50 206 2	1		1 4 41	77.25 85.60	16 48 163 2	9.19 10.21 10.22
	9 10	3 5 10	2 4 7	1 3		1	5 10	1	1	2 5 10	2 5 10	1		1 3	5 0.0 0	2 3 5	5.00 6.56
	11 12	5	4	1		1	5	1		4	.4	1		1		3	11.66 8.50
	13 14 15 17	9 4 1	8 3	1	1		9			8	8	1		1		9	9.01 10,33
	19 20 21 22	1 10 14 9	9 14 9	1			10 14 9			10 14 9	10 14 9			1		7 14 7	8.74 8.89 11.40
	24 25 26	12 11 10	8 10 10	3 1		1	12 11 10			11 11 10	11 11 10	1 2		2 1		7 10 10	8.57 8.89 7.90
	27 28 29	13 18 16	12 15 16	1	3		13 18 16			13 15 16	12 15 16			1 3	70.00	12 15 16	8.45 7.73 8.00
	30 31 33	11 233 10	11 147 9	7 1	77	2	11 231 10			11 154 10	11 152 10	2	1	7	77.14	10 218 9	7,75 9,29 10,23
	34 35	12 8	11	ĩ			12			13	12 8			1 2		11	10.09
	36 37 38	8 5 26	6 2 2 13	3 11	6	2	8 5 26			2 5 2 4	2 5 24			3 10	58.33 60.60	5 8 1 10	8.65
	39 40 41 42	15 30 11	15 26 8	23	1	1	15 30 11			15 28 11	15 28 11			23	7 5.0 0	14 27 8	9.65 8.86 8.73
	4 2 4 3 4 4	12 12 9	11 8	1 1		i	12 9			12 9	12 9			1		11 8	10.45
	45 46 47	23 15 15	23 13			2	23 15 15			23 13	23 13	1				23 13 12	7,56
	48 49 50	19 19 19	23 13 16 13	1 3 4 1	1	1 8	19 19 17			14 19 17 15	14 19 17 15	1		3	73.33 70.00	16	7,28 7,33 8,00 8,67
	51 52 53	19 7 14	15 6 13	4 1		1	19 7 12			19 7 13	19 6 13	1214		1 4 1	60.00	14 14 6 13	8,17 7,85 10,30
	54 55	16 11	15	1	10	1	16 11			16	16	-				15 10	15,29
	57 58 59	4 8 7	4 6 7	2		+	- 4 8 7	1		4 8 7	4 8 7	1		2		4 6 5	9.00 9.00 9.00 9.00
	60 61 62	23 1 11	17 7	4 2		2 2	23 11	1	1 2	21 9	21 9	2		3 2	86.66	13	7.48
	63 64 65	16 19 15	12 15 12	2 2 3	1 2	1	14 19 15	2	2	14 17 15	14 17 15	~		2 20 20 20		11 14 9	11.45 12.50 12.05
	66 67	13 1	11	2			13			13	13			2		10	5.80
	68 69 70	5 13 9	5 6 4	5 M M	2 1	1	5 13 8			5 11 7	5 11 7			7	47.85 74.33	5 4 4	7.70 12.12 7.50
	71 72 73	10 10 10	4 7 8 5 7 7	4	2 1		9 10 10			10 8 9	9 8 9	1		2	56.25	6 9 3	5,33 8,11 4,83
	74 75	13 14		6 4	3		13 14	1		13 11	13 11			6 6	58.66 60.00	5 6	5.80 7.76
	76 78 79 80	12 18 10	11 17 8	1 2		1	12 18 10			12 17 10	12 17 10			1		10 16 8	7.10 12.96 17.00
	81 82 83	20 13 8	20 13 7		1	-	20 13 8	1	1	10 20 13 7	20 13 7					18 13 8	11.33 10.73 8.43
	84 85 86	2 10 9 10	7 8 10	2 1		1	10 9 10			9 9 10	9 9 10			2 1		7 8 10	7,50 8,00 10,35
	87 88	11 15	11		3		11 15	1	1	11 12	11 12					11 15	10.07 9.76 8.50
	89 90 91 92	6 6 8	5260	1	4	1	6 6	_		5 2 7	5 2 6	1		1		4 6 4 7	8.33 8.87
	92 93	16 18	8 16	1 7 2		1	16 18	5	2	15 18	14 18	8		162	41.00	7 16	6.28 8.62

²For owner - occupied dwelling units and vacant nonseasonal not dilapidated units, for sale only.

Table 3.-CHARACTERISTICS OF HOUSING FOR CENSUS TRACTS, BY BLOCKS: 1950-Con.

		Λ	ll dwelling ar	units by o d tenure	ccupancy		by co	welling u ndition s ing facil	and	Oe	cupied dwe	lling un	its		et monthly rent ¹		one-dwelling tructures
Census tract	Block	Total	Owner occupied	Renter occupied	Vacant non- seasonal not dilap.,	Other vacant and non- resident	Number	No private	No running water or dilap.	Total	Persons root Number reporting	n 1.51 or	Occupied by non- white	Number reporting	Average monthly rent (dollars)	Number reporting	Average value (dollars)
C - 5 8	94 95 96 97 98 99 100 104 105 106	19 18 21 22 20 19 18 19 8 19 8	16 15 19 19 17 20 17 18 27 18 28	1 2 2 1 1	or sale	3	178 212 223 298 198 18			167 121 290 189 189 189 189	15 17 20 21 19 18 18 18 28 18	1 3 3		1212 2 11		19 17 18 17 18 17 19 17 19 27 17	8747 85996 8314 8996 8341 8541 88251 88251 88451 88551 855551 855551 855551 8555551 855555555
	107 108 109 1110 1112 1123 114 115 116	22 23 8 11 21 13 5 4 9 6	22 22 8 10 14 10 3 6 4	1 1 2 2 2 1	4 1 2 1 1	1	22 23 11 15 49 6			2238 116 1123 85	22 23 116 122 3 8 5	1 1		1 12 1 2 1		22 22 10 13 11 5 7 5	8,586 8,7536 8,7552 8,2562 8,263 9,261 9,280 9,280 9,714 8,760 8,760
	117 118 119 120 121 122 123 123 123 126 127	8 14 11 12 8 3 1	7 11 8 10 6 11 7 2	1 2 2 1 1	1	1	8 14 11 12 12 8 3			8 13 10 11 15 11 3	8 13 10 11 6 11 8 3			132 2 1 11		6 11 8 10 6 11 7 2	8216 9336 8675 9046 8565 8565 8714
	128 130 131 132 133 133 135 135 135 137	6 17 13 18 10 9 13 16 5 13	4 11 5 13 10 5 6 10 5 10	2 1 1 4 3 4 2	2 2 7 4 4 1	2 1 1	6 17 13 18 10 13 16 15 13			4 136 14 10 9 14 5 12	4 12 14 10 8 9 14 5 12	1		1111 335 1	55.00 48.33 67.00	4 11 8 16 9 4 8 9 5 7	8,750 8,800 8,557 8,655 9,250 8,455 8,455 8,455 8,122 9,640 10,014
	138 139 141 142 142 143 145 145 145 147	15 88 19 13 18 10 10 9	15 83 11 15 15 98	8 7 1 2 1 1	4 1 2 4 1	3 2	15 87 19 13 18 10 10 9	1 4 2	12	15 61 18 13 16 10 8	14 60 18 13 16 10 8	1.		8 8 1 2 1	65.00 53.62	15 8 52 9 11 16 10 9 9	11400 9625 9.228 6.011 1.681 9.400 9.110 10.522 8.722
	148 1522 157 155 155 156 156 158 160	931 28 18 85 82 1 1	8 11 18 16 8 4 7 20 13	1 1 3 1 1	1	1 1	9 13 21 18 8 5 8 22 13	1 3	11	921 217 184 813 13	9 120 17 8 4 8 21 13			1 1 3 1 2	116.56	8 11 18 15 8 4 5 19 13	7.687 11.549 10,361 11.935 11.500 9,750 10,000 10,000 12,192
	1612 1633 164 165 1667 1667 1689 170	10 81 10 14 16 17 20 11 8	10 8 10 6 12 12 15 16 11 7	1 2 1 3 1 3	2 1 1	1 1 1	10 8 11 10 14 16 17 20 11 8			10 8 11 8 13 15 16 19 11 7	10 8 11 8 13 15 16 19 11 7	1		1 2 1 3 1 3	81.00 98.33	10 8 10 7 11 13 15 15 15 11 8	6,15 8,52 10,33 9,72 10,53 9,50 9,88 9,59 9,51 2
	171 172 173 175 176 176 178 180 181	9 10 6 3 10 10 17 4 2 7	8 6 1 2 8 4 5 3 5	1 3 1 6 12 2	1 1 1 1 1 1	1	9 10 6 3 9 10 17 4 7	3 3 1	3	9 9 4 2 9 10 17 3 7	9 9 4 2 9 10 17 3 7	1		1 4 2 5 11 2	78.75 53.16 61.36	8 5 1 3 8 2 1 3 4	8,437 7,000 5,666 10,475 10,833 6,500
	182 183 184 185 186 187	12 3 5 4 12 2	1 5 3 1	2 1 9	2	9	10 5 4 12			3 5 4 10	1 5 4 10	1 1		11	64.09	5 2	10.60C

¹For renter - occupied dwelling units and vacant nonseasonal not dilapidated units for rent. ²For owner - occupied dwelling units and vacant nonseasonal not dilapidated units for sale only.

Table 3.-CHARACTERISTICS OF HOUSING FOR CENSUS TRACTS, BY BLOCKS: 1950-Con.

		A	ll dwelling	units by o nd tenure	occupancy		by co	welling u ondition a bing facil	and	Oc	cupied dwe	elling un	its	Contra	ct monthly cent ¹	Value [*] of unit	one-dwelling structures
Census tract	Block				Vacant non-	Other		No	No		Person				Average		Auroparto
		Total	Owner occupied	Renter occupied	seasonal not dilap., for rent or sale	vacant and non- resident	Number reporting	private bath or dilap.	running water or dilap.	Total	Number reporting	1.51 or more	Occupied by non- white	Number reporting	monthly rent (dollars)	Number reporting	Average value (doliars)
C - 6 3	12 3 4 5 6 8 9 1 1	83 13 434 10 19 2 1 7	27 9 326 1 10 3	4 6 4 8 4 7 4	3	10 21 2 5	82 12 414 13 7	41 376 1	40 27 1	73 13 410 8 14	73 18 403 12 12	1 1 35	1	4 5 7 9 7 1	4 4.0 6 6 3.3 3 4 1.6 5 6 2.1 4 8 0.0 0 7 8.7 5	18 6 10 7 1	7,72 6,00 4,22 11,50
	12	3 37		3	2		3			3	3		•	43	68.33		
	1567 178 199 21 22 23	7 10 47 49 40 25 37 41 47	6 3 12 12	6 41 47 38 11 36 39	5 62 12 1 1	1 1	37 7 10 47 48 40 25 37 41	1		35 91 47 83 80 40	35 9 41 46 39 23 40	1		37 5 46 49 12 37 40	7202 6600 7265 7220 7412 8016 7097 71.62	4 2 8	10,37 9,92
	24 25 26 27 28 29	47 14 20 26 20 5 5	8 13 11 16 2	47 6 13 2 2 4	1	1 1 2 1	46 14 19 26 19 5 5	1 1	1 1	47 14 19 24 18 4	46 14 19 24 18 4	1		46 6 14 2 2 5	7243 80.66 67.50 59.64 87.00	6 .9 9 14 1	8,83 8,00 8,22 6,91
	30 31 32 33	11 2 18 16	6 16 15	4 2 1	ī		11 18			10 18	10 18	1		5	69.00	5 16	11,10
	34 35	10 3 4		T	1	8	16			16 1	16			1		14 1	8.30
	367 37890 4423 4423	3 5 4 2 2 0 1 2 2 0 1 0 2 2 0 2 2 0	1 2 7 19 12 16 2 2 2	1 3 5 2 1 1 6 4 1	1	1 2 2 1 2	4 5 14 27 20 20 26	1 9 2	1 9 2	5215804 1222128	3 5 12 25 18 28 28 24 24	1	1	1 7 4 2 0 5 4	35.00 57.50 65.00 69.00 70.00	32257 11912 122	5,56 11,50 11,29 12,00 13,22 11,81 10,86
	44 45 46 47 48 50 51 52 53	17 25 27 23 22 22 29 20 29 20	9 16 9 10 16 15 17 17 16 19	742 13 17 45 31	114421	1 1	17 257 232 223 249 20 112	1 6 3	1 6 3	601 221 221 221 221 20 120 120	160 213 122 222 221 229 20	2 1 1		7555 12835 11	80.42 82.00 78.80 63.47 69.87 71.66 84.00	7435 1135 11353 113555 113555 113555 1135555 1135555 11355555 11355555555	8,27 $9,570$ $1,1,500$ $1,1,500$ $1,1,592$ $1,1,4,26$ $1,1,500$ $1,1,500$ $1,1,500$
	54 55 56 57 58 59	29 28 24 37 32 10	9 8 11 14 8 7	15 16 12 19 19 2	5 4 4 3	1 2	29 28 24 37 31	1	1	24 24 23 33 27	24 24 23 33 26	1		20 20 12 23 20	77.40 70.50 86.00 87.82 76.25	6 6 3 1	8,50(10,25(8,00(
	60 61 62 63	43 3 411 20	21 1 237 14	18 1	1 4 1 159 1	3	10 42 3 404 20	1 3	1	9 39 2 249 18	9 38 2 245 18	1		3 21 12 5	55.00 51.95 65.41 54.00	5 19 1 381 10	11.700 7.489 11.31: 6.940
	64 65 667 689 701 722 73	24 57 23 186 396 1296	10 18 4 17 18 12 11 8 21	14 31 8 5 3 13 4	1 32 132	4 1 1 1	234 574 228 122 28 122 28	1 1 4 3 7 1 1	1 4 3 1 1	2496535541 22121253	23 49 24 23 25 25 24 124 24	1 1 1		1982 556 1437	7423 5225 5400 6300 59.66 41.64 61.00	5 11 15 13 7 5	8.800 7.909 6.533 6.983 8.685 6.428 7.606
	74 75 76 77 78 79 80 81 82 83	193 290 21 205 205 205 205 205 205 205 205 205 205	12 11 20 20 15 17 21 18 14 18	1 26 39 4 4 1 1	3	1 1 1 1	16 128 239 201 210 149	1 2 2	1	21 19399911949 122949	*1 112299911938 11228121938	1		7 2 5 3 8 3 3 1 1	6 2.8 5 9 5.0 0 9 6.6 6 7 0.6 2 4 6.0 0 7 6.6 6	145 1011 184 161 182 161 182 17	79643 79643 13,907215 100,2715 100,27855 110,5758 111,55758 111,55758
	8 4 8 5 8 6 8 7 8 8 8 9 9 0 9 0	16 18 67 99 3 14 13	15 18 41 72 7 10	1 25 23 3 5 2	1 3 1	1 2	16 18 67 98 3 14 13	1	1	16 18 66 95 3 12 12	16 18 65 93 3 12 12	1 2	-	1 24 25 3 5 1	5 4.5 4 7 2.8 4 7 3.3 3 9 0.0 0	14 18 40 62 4 8	13.107 12.361 11.072 11.119 13.750 10.625

For renter - occupied dwelling units and vacant nonseasonal not dilapidated units for rent. For owner - occupied dwelling units and vacant nonseasonal not dilapidated units for sale only.

		A	ll dwelling ar	units by o nd tenure	ccupancy		by ec	welling u ondition a sing facil	ind	Oc	cupied dwe	lling un	its		ct monthly rent ¹		one-dwelling- structures
Census tract	Block	Total	Owner occupied	Renter	Vacant non- seasonal not dilap., for rent or sale	Other vacant and non- resident	Number	No	No running water or dilap,	Total	Persons room Number reporting		Occupied by non- white	Number reporting	Average monthly rent (dollars)	Number reporting	Average value (dollars)
C-63	9 2 6 6	11 9	32	75	1 1	1	119			10 7	107			7 5	83.57 91.00	21	
C - 64	1234 567 8910	26 62 36 20 56 14 46 23 8	10 19 13 11 15 97 72	14 40 18 9 35 1 29 15 5	2 35 6 2 1	2 1	261606 5626 1488 861606 1488 1488	4 1 2 1	1 1 2 1	24 531 20 46 146 27 7	24 591 20 46 11 22 7	1 3 1 1 1		14 38 29 39 13 38 14 5	5092 6750 8666 5061 4766 5360 6714 6900	545874651Q	10.80011.25013.20012.75013.88513.75014.25014.25017.000
	11 13 14 15 16	14 70 30 5 3	9 10 11 1 3	52 18 4	1 5 1	3	14 61 28 5 2			13 68 85 53	13 56 27 5 3	83		3 47 15 2	7 1.0 0 5 2.6 3 8 3.8 6	8 4 3 1 3	9,750 10,250 11,333 7,833
	17 18 20 21 22	69 35 17 18 60	18 18 6 11 13	44 15 10 5 42	5 1 1	2 1 2 4	68 33 17 17 59	1 1 1	1	62 33 16 16 55	61 32 16 16 55	2 1 1		41 12 10 4 42	4 6.7 0 7 0.4 1 8 0.0 0 6 8.7 5 7 8.5 0	8 14 5 8 6	12500 9857 8800 12000 9166
	234 256 278 290 312 32	19 10 24 43 48 34 34 45	115 16 162 14 10 16 16	65 87 55 28 1 2 2 2 3 3 3 3 3 3 3 3 3 3 3 3 3 3 3 3	1 2 1 4 4	1 111 22	18 104 24 30 33 74 45 445	3 1	1	1704 2437 2827 389	16 104 437 479 32 57 37 39	3	1	5575512164 225122164	70.00 62.80 57.85 71.20 60.72 70.18 50.27 78.23 62.29	6 32 10 11 7 5 36 7	14.000 12.333 13.083 14.700 14.136 10.5000 13.233 12.416 12.142
	3456789011 373737442	50 38 31 25 60 38 25 80 38 26	123 1205 1205 2207 121	2177270545 31545	7 1 4 1 2 6 2	ชท 	88112230115 322250115	2 1 2	2 1 2	414 770222 25516	333701322906 2001222906	1		23 11 29 5 2 8 34 10 3 4	65.00 64.54 54.82 69.00 67.50 78.67 83.50 61.66 48.25	14 16 9 16 12 10 15 13 13	13.928 14.343 16.722 12.2975 12.291 8.440 13.1384 11.777
	445 445 445 490 12 552	8788889 8889 1257 1178	18 18 17 15 16 10 8 12	923 141 1780 10	2 2 2 1 1	2 2 1 1 1	2702728 22728 11574	3	1	270 226 28 136 28 136 28	27 28 20 25 20 81 13 16 22	1	1	9 13 4 9 1 1 8 8 8 10	8533 7923 7750 6222 5500 5312 7620	13 10 13 9 13 6 9 2 1 4	11.769 17.200 14.230 17.166 11.730 14.416 11.111 9.000
	534 555 557 590 662	1019055210 2055210 1304	6 75 10 73 8 153 15 15	4929714349 111	3 2 1 1 3 2 1	2 1 1 9	10 21 20 15 50 30 44	1 1 1 4	1 1 1 1	106794 1794 12874 12874	10 16 79 14 11 28 27 34	1		4 12 3 9 8 1 4 16 13 19	4 5.00 6 3.9 1 9 0 3 3 6 2 2 2 7 6 5 0 7 4 2 5 6 7 .6 2 7 4 .4 6 5 2 1 0	3425136797	9.333 11.500 9.400 15.000 17.250 11.500 14.888 12.357
	645 667 667 691 773 773	17 17 28 19 24 11 15 18	16 16 21 10 18 14 9 7 13	1 753 8968	1 1	1 3 1 1 3	177 1289 224 119 115 18	1		168514 122514 11835 11515	17 16 28 15 21 14 11 18 13 15			1 5 2 1 9 5	7 4.1 6 9 3.4 0 8 8.8 8 8 2.0 0	13 16 19 17 12 8 5 9	13.923 12.625 13.684 12.416 11.911 13.791 14.437 13.080 15.644
	775 775 777 80 812 83 83	1805655 4655 1200 1 220 1	1422 112 12 10 10 10 10 10 10 10 10 10 10 10	2 4 23 1 7 4 10 1	1 4 3 1 3 4 3 2	1 4 5 3 1 1 1 1	18 20 44 14 15 21 20 20 12	1	1	166 36 43 11 17 18 18 11	16 16 36 40 11 17 16 11	1		2 4 26 25 15 11 7 12 12	9125 7203 5260 87.00 9218 83.57 6716	12 7 10 12 4 2 7 4 10	12.58314.07112.14213.70020.83310.75012.50013.25012.430
	84 85	39 17	17 16	17 1	4	. 1	39 17			34 17	34 17			19	68.94	9 15	11744 15866

¹For renter - occupied dwelling units and vacant nonseasonal not dilapidated units for rent. ²For owner - occupied dwelling units and vacant nonseasonal not dilapidated units for sale only.

Table 3.-CHARACTERISTICS OF HOUSING FOR CENSUS TRACTS, BY BLOCKS: 1950-Con.

		Ą	ll dwelling ar	units by o d tenure	cupancy		by co	velling u ndition a ing facil	nd	Oc	cupied dwe	lling un	its		ct monthly rent ¹		ne-dwelling tructures
Census tract	Block	Total	Owner occupied	Renter	Vacant non- seasonal not dilap., for rent or sale	Other vacant and non- resident	Number reporting	No private bath or dilap.	No running water or dilap.	Total	Persons room Number reporting		Occupied by non- white	Number reporting	Average monthly rent (dollars)	Number reporting	Average value (dollars)
C - 64	85 87 88 90 91 92 92 93 94 95	3370 170 170 128 138 25	16 16 15 19 5 8 3 23 12 5	99 19 42 14 14 79	6 1 3 1 3	1323 1	3170 2271 2871 12835	11	11	25579112704 112132	255791 12791 12794 122794	1 2 1	2	128 1544 1544 137 8	61.38 51.11 63.00 85.13 128.00 87.28 60.00 60.71 61.25	12300 12300 1348 18 8	12,42 12,25 14,23 12,25 12,25 10,66 7,32 12,66 7,32 12,45 7,87
	96 97 98 99 100 101 102 103 104 105	31 39 39 29 29 10 27 20 31	13 8 28 18 21 8 18 16 19 18	1.5 30 8 3 9 8 4 7 1 10	3 1 2 3	3 1922 2	3199 399 2398 124 701	2 2 1 2	8	28 36 36 10 122 20 8	28 38 36 20 10 20 20 20 20 20 20 20 20 20 20 20 20 20	2		17 37 39 54 91 3 13	7023 67.06 56.42 96.68 68.80 726.75 81.11 56.53	8 46 19 19 10 18 10 18 13	8.81 112.15 17.80 112.79 12.75 12.75 14.66 13.65
	106 107 108 109 110 111 112 113 114 115	25 18 23 22 22 22 23 12 31	13 18 14 16 21 19 18 14 14 17	12 5 1 2 3 8 14	2 1 1 1	2 2 1 2 1	248 184 235 227 30	1	1	2584123 141230721 222123	2584122307220 14122307220	1		12 15 17 21 72	52.66 44.00 71.00 92.57 56.08	13 18 15 12 26 16 16 10 12	1523 1377 1656 1420 1381 1340 1281 1464 1148 658
	116 117 118	27 9 17	16 5 12	8 4 4	1 1	2	26 9 17			24 9 16	23 9 16			8 4 4	6 6.8 7 4 8.7 5 7 7.5 0	11 5 11	10,95 10,40 12,40
C - 65	12 34 56 78 9 10	1170104 20104 201010 201011 100101 100101 100101 100101 100101 100101 100101 100101 100101 100101 100101 100100	14 16 18 17 12 12 12 12 10 11	1 11321522	1 1 1	1 2	157 201 221 224 204 120 242 3126	1	1	5691033983 1228218 1218	5691022923 111222123	1		1 2 2 2 1 4 2 2	81.25	1679591199 119591199 100	1675 1381 1500 1443 1377 1451 1277 1454 1772
	123 115 156 189 190 20	285 1933 31 231 235 285 18	19 165 19 19 19 19 19 15 18 15	6 8 13 12 8 4 6 2	2 5 1 1 1 1 1	1 1 3 1	8591211358 22137311358 2221	1	1	2549 1961 2793 1934 17	254861 261 29247 29247 29247	1		8 8 17 12 9 5 6 2	47.50 5687 51.00 68.52 49.91 62.00 94.00 60.00	132 122 100 113 24 15	10.0010.048.046.4613.2010.5314.5312.2713.9215.00
	21 223 245 267 290 30	22 22 22 16 17 216 23 26 23	18 16 14 16 16 16 16 17 21 23 20	3 7 3 1 8 3	1	18	2219 121 17 17 126 23 26 23			21 16 21 16 17 17 25 25	21 16 18 15 16 17 25 23	*		2 5 3 1 2 3	118.00 86.66 93.33	17 11 16 13 15 12 22 18	1373 1432 1750 1590 1653 1860 1973 1610 1309 1216
	31 32 34 35 36 37 38 39 40	23 13 9 11 35 18 26 42 18	20 6 8 6 6 14 16 13	2671462055 21402055	1 1 3 2 1		23 199 15 28 28 28 28 28 28 28 28 28 28 28 28 28	422	7	22 129 100 132 14 18 418	222 1990 1528 418 184 18	1 2		27 2 59 21 12 5 5 21 12 5	71.00 5682 6841 49.40 49.38 53.00	20 3 8 5 2 4 9 10 9	13.7715.0015.008.3110.909.756.6511.33
	412 423 445 456 47 48 49 50 51	28 19 479 67 10 112 20	15 6 19 5 6 8 9 17 17	9 3 2 2 4 1 1 3 1	2 1 1 1 2	2 1 5 1 2	28 139 47 67 10 112 20	1	1	24 11 84 9 6 7 90 20	24 11 8 41 5 6 7 9 10 20			1 1 3 2 0 1 2 0 1 2 1 2 1 3	5 0.81 9 5 0 0 5 6 8 5 8 8 3 3	996 162 66 86 16	12,77 10,11 10,66 11,87 19,83 15,58 13,16 13,68 13,65

.

¹For renter - occupied dwelling units and vacant nonseasonal not dilapidated units for rent. ³For owner - occupied dwelling units and vacant nonseasonal not dilapidated units, for sale only.

38\$

Table 3.—CHARACTERISTICS	OF	HOUSING	FOR	CENTELIE	TDACTC DV	DIOCKE	1050 C.
	<u> </u>	110001110	TOK	CUCINDUS	INAULS, DI	DLUCRS:	1930 - Con.

		A	ll dwelling ar	units by ou d tenure	cupancy	·	by co	welling u endition s oing facil	ind	Oc	cupied dwe	lling un	its	Contra	et monthly rent ¹		one-dwelling- structures
Census tract	Block	Total	Owner occupied	Renter occupied	Vacant non- seasonal not dilap., for rent or sale	and	Number reporting	No private bath or dilap,	No running water or dilap.	Total	Persons roor Number reporting		Occupied by non- white	Number reporting	Average monthly rent (dollars)	Number reporting	Average value (dollars)
C – 6 S	554 554 5567 559 61	403 233 118 192 57	187 175 127 169 139 129	2 5 7 5 1 2 7 3 8 5 1 3 8 5	1	1 1 3 1	42332186255	1 1	1	9222186254 111254	9222 3222 117 624 62	1 1 1		20675126114 13	45.30 108.16 101.42 94.00 109.16 75.90 67.44	164 13 200 15 9 50	151152 15125 141400 18405 14405 14405 14405 14415 1045 1045 10
	623 64 65 667 68 670 71	340 131 19 16 18 21 21 21 21 31 21 31 21 31 21 31 21 31 21 31 21 31 21 31 20 20 20 31 20 20 20 20 20 20 20 20 20 20 20 20 20	261224 11224 112 15 15	5226211 1972	1 2 3 4 1 1 1	1 1 1	399 139 168 182 182 182 182 182 182 182 182 182 18	2	2	33 18 128 14 15 17 10 17	31 18 11 28 14 15 17 20 17	1	•	6 1 1 2 2 1 7 2	60.83 96.31 96.66 77.85	26 17 4 5 12 14 15 7 10 13	15.615 15.750 15.750 13.250 13.071 14.666 10.357 9.050 16.153
	72 73 74 75 76 77 80 81	7 20 19 10 24 30 16 14 19 31	76 167 164 133 132 19	2 J J J J S J 6 8	1	2 3 1 4	7090 11240 1240 1491 1113	4		7890375487 11221122	7 18 19 10 23 27 14 17 27		1	3 2 7 13 2 5 8	8 5.0 0 8 1.4 2 6 2.4 6 9 5.0 0 7 4.3 7	7 16 16 13 8 13 13 13 8 10	12.857 14.7811 17.625 15.166 8.884 10.5046 17.846 14.700 12.690
	834 856 887 889 912 92	206 17 18 150 206 206 16	16 14 15 18 13 13 24 18 15	3 2 2 1 2 1 1 1	1	1	205 157 1450 206 100 100 100 100			19678 118 159 196 197 197 197 197 197 197 197 197 197 197	19 16 17 13 15 19 23 16	1	1	2 1 2 1 2 1 1 1		14 15 182 13 184 18 184 15	14.035 12.178 17.000 14.611 13.416 12.5377 13.500 13.503 20.533
	93 94 95 97 98 99 100 101 102	203 218 26 111 26 111 31	17 3 15 8 8 4 8 7 9	8 2 15 2 5 2 19	8	3 1 3	17 23 18 26 13 11 31	8	8	17 23 10 23 18 23 13 28	14 33 10 23 6 13 28			8 2 15 2 5 4 22	69.12 68.33 120.00 68.50 110.68	12 3 10 8 6 2 4 3 4 7	16.20816.66613.00019.50015.33313.25016.66614.00013.857
	103 104 105 106 107 108	9 5 16 3 13 6	7 4 11 2 10 6	1 1 5 1	12	1	9 5 16 3 13 6	1	1	8 5 16 2 11 6	8 5 16 2 11 6			1 1 4 1	4 7.5 0	7 3 9 2 10 6	16285 20333 12466 12350 13916
C – 6 6	1 3 4 5 6 7 8 9 10 11	262 262 1028 599 622 190 190	5 6 14 9 6 5 4 5 3	18 83 38 49 37 14 7 10 3	3 11 5 8 19 2 1 2 2	2 1 1 2 2	29947 2947 2222 110	3 9 13 8 3	4 1	23 892 528 439 111 15 6	23 87 51 58 439 111 15 6	2 6 9	1	20 90 43 55 54 14 8 12 5	6 5.0 0 5 1.6 4 4 9.7 2 7 8.7 6 5 1.5 9 8 9.6 2 8 7.3 3 6 3.0 0	2 2 6 1 4 4 1 1	8,416 8,600 8,250
	123 115 115 128 120 120 222 22	17 389 37 889 78 88 4 1 28 84 21	7 10 12 9 9 10 7 10 4 6	6 24 14 21 121 217 566 13	2 1 2 4 5 2 5 2 1	2 1 2 1 2 7 2 1	17 37 37 37 37 37 37 37 37 37 37 37 37 37	1 5 1 9 3 2 2 18 11 4	40232247	13 34 35 20 34 60 20 19	13 30 26 35 19 30 20 20 20 20 19	1 2 1 2 2 2		5 24 16 216 216 125 13 13 13	7 3.00 4 7.08 4 8.87 3 7.29 5 3.75 3 6.57 4 5.43 3 3.93 6 8.23	3373643323	10,900 8,333 8,642 10,500 9,333 8,875 11,000 13,666 5,833
	234 2267 227 290 31	23 210 16 16 38 37	5 4 5 5 8 11 11 18	13 14 3 7 21 24 17	12121111	4 1 1 2 1 2 1	23 21 10 11 15 31 38 36	14 10 2	1	18 18 9 15 35 35 35	18 18 9 15 29 35 34	2		14 16 4 5 8 18 24 15	4 9.8 5 4 8.8 1 5 3.7 5 4 2.66 5 1.60 8 4.3 7 6 5.8 8 4 5.7 9 7 6.7 3	2 2 4 3 6 3 4 8 9	12250 12000 12500 12533 11500 8125 8.666

¹For renter - occupied dwelling units and vacant nonseasonal not dilapidated units for rent. For owner - occupied dwelling units and vacant nonseasonal not dilapidated units for sale only.

Table 3.-CHARACTERISTICS OF HOUSING FOR CENSUS TRACTS, BY BLOCKS: 1950-Con.

		A	ul dwelling a	units by o nd tenure	ecupancy	7	by co	welling u mdition bing facil	and	Oc	cupied dw	elling ur	lits	Contra	act monthly rent ¹		one-dwellir structures
lensus tract	Block	Total	Owner	Renter	Vacant non- seasonal not	Other vacant and	Number	No	No running water	Total	Person		Occupied by non-	Number	Average monthly rent	Number	Average value
					dilap., for rent or sale	non- resident		dilap.	or dilap.		Number reporting		white	Tepor ung	(dollars)		(dollars)
66	32 33 34 35 36	26 23 33 46 2	14 10 13 24	10 12 18 20	2 1 2 1	1	26 22 33 46	3		24 22 31 44	24 21 31 44	1 2	1	12 10 19 20	6 3.1 6 7 1.8 0 5 6.8 9 9 0.4 5	8 4 11 18	8,50 8,62 12,45 11,22
	37 38 39 40 41	29 25 62 58 95	11 10 9 16 1	15 13 46 32 40	2 2 7 7 53	1 3 1	29 25 62 58 94	1 11		26 23 55 48 41	26 23 55 48 40	1 5 2	1	17 15 52 38 91	80.00 76.20 65.65 50.31 75.57	6 4 3 5	10.75 10.00 6.33 7.00
	42 45 46	35 1 24	7	16 15	11 2	1	34 24	9	3	23 22	23 22	1		25	47.16 68.50	3	6.00
	47 48 49	53 41 33	17 5 1	29 31 28	б 4 4	1 1	51 40 32	1		46 36 29	44 36 28	1		16 33 34 31	79.75 82.76 81.58	3 6 2	11.00 14.91
	50 51 52 53 53	38 29 38 13	8 14 .14 2	26 13 17 6	4 1 2 5	1 5	38 29 38 13	13 13 1	6	34 27 31 8	34 27 31 8	1 3 1	1	25 13 18 11	7 3.60 6 5.5 3 6 9.7 8 5 9.0 9	4 7 5 1	12.00 8.71 7.42
	56 57 58 59 60	2 39 54 64 49 5	15 12 5 7 2	21 37 53 33 2	1 5 5 6 1	2 1 3	38 53 64 48 5	8		36 49 58 40 4	35 49 58 39	2 2 1		2.0 41 56 38	55.30 85.17 80.58 87.50	10 7 22	8.70 12.00
	61 62 63 64	24 22 35 20	10 14 13 11	11 5 19 7	1 3 2 2 2 2	1 1	22 22 35 20	3		21 19 32 18	4 20 19 32 18	1		2 11 6 20 8	94.54 65.00 65.30 72.25	1 9 9 5 7	10.27 6.88 7.30 8.42
	65 66 67 69 70 73 75	31 25 19 7 16 12	17 10 12 4 14	10 12 5	2 1 2 1 2 1	2 2 1 1 1	31 25 19 7 16			27 22 17 4 14	27 21 16 4 14	ı		11 12 6	60.54 70.50 75.83	15 6 5 14	11.00 9.25 7.60 18.16 12.64
	76 77 78	16 10 13	9 12 9 11	2 2 1 1	1	1 1 1	11 16 10 13	1	1	11 14 10 12	11 14 10 12			1 3 1 1	141.66	9 11 9 8	2077 1827 1683 1675
	79 80 81 82	15 17 8 5	15 12 7	4		1	15 17 8 5			15 16 7	15 16 7			4	128.75	13 10 7	16.07 14.80 21.50
	82 83 85 86 87	13 5 19 12	7 5 5 11	5 3	2	1	13 5 19			5 10 5 14	5 10 5 14			6	96.66	5 5 7	1980 2000 1500
	88 89	14 16	12 12 14	1		1 2	12 13 16			12 13 14	12 12 14			1	110.05	11 9 14	17,47 19,95 19,44 20,27
	90 91 92 93	19 19 4 15	18 14 2	2		132	19 17 4			18 16 2	18 16 2			1		18 13 1	2133 1723
	94 95 96 97 99	16 16 13 11 17	11 15 12 9 15	2 1 1	1	2 1 1 2	14 16 13 11 17			13 15 15 13 10	13 15 15 13 10			1		10 14 15 11 9	1660 2178 1894 2304 2266
	100	16 11	14	1	1		16			15 15 11	14 15			1		14 15	1835 1720
	102 103 104 105 106 107 108 109 110	15 19 15 11 17 16 12 12	15 16 12 10 8 14 9 7 9	7 & 1 & 3 5 7 & 3 2	1 2 1	1 1 1	15 18 14 19 17 16 12 11	1	1	159 14 10 17 1.4 10	9 18 13 10 17 10 10 10 10	1		2 1236 1	95.00 92.50	1151 1130 1298 198	1809 1911 1718 1805 1865 1575 1605 1705
	111 112 113 115	11 16 14 14	11 12 11	8	1	1	11 16 14			11 14 13	11 14 13			3	71.56	8 11 10	14,00 14,27 14,10
	116 117 118 119 120 121	17 31 30 53 30 16	10 10 15 8 7 10 10	18 5	4 23 1	8 1 1 1 1	14 17 30 53 30 53 16			126 290 285 15	12 12 16 25 29 28 28 28 28 28	1		1 15 10 29 1 29 1 4	5 3.0 0 8 3.7 1 6 3.4 5 7 8.0 4 9 2.4 7 7 8.7 5	9 8 7 10 6 6 8	13,44 12,25 11,38 14,95 12,80 14,00 14,00
	122 123 124 125 126 127 128	14 25 18 12 12 37 18	11 10 10 10 8 11 8	2 11 8 1 3 11 10	2 1 1 4	1 2 1 1	14 24 18 11 12 37 16	1	1	131 81 11 12 12 12 18	13 21 18 11 11 22 14	1		2 11 7 1	85.27 78.28 100.75 87.95 70.00	9 7 9 10 6 12	14.00 16.22 21.21 18.61 18.70 15.33 16.04

For owner - occupied dweiling units and vacant nonseasonal not dilapidated units for rent.

Table 3.-CHARACTERISTICS OF HOUSING FOR CENSUS TRACTS, BY BLOCKS: 1950-Con.

		A	ll dwelling ar	units.by or nd tenure	ccupancy	, ,	by co	velling u ndition e ing facili	ınd	Oc	cupied dwe	lling un	its	Contra	et monthly rent ⁱ		one-dwelling- structures
Census tract	Block	Total	Owner occupied	Renter occupied	Vacant non- seasonal not dilap., for rent or sale	Other vacant and non- resident	Number reporting	No private bath or dilap.	No running water or dilap,	Total	Persons roor Number reporting	1.51 or more	Occupied by non- white	Number reporting	Average monthly rent (dollars)	Number reporting	Average value (dollars)
C - 6 6	129 130 131	17 12 4	14 10 4	3 2		-	16 12 4			17 12 4	16 11 4			3 2	100.00	13 9 3	15,538 13111 21,000
С-67	2 4 7 8 9 10 12 13 14 15	199 397 84 370 65 88 568	2 6 2 0 9 6 1 1 3 6 6	7 28 25 13 11 35 36 5 55	4 5 12 16 2 16 2	10 1 3 1 1 12 5	18 3879 300 537 577	1 3 2 9 2 9 1	1 9 1	94782 7827 146621 721	9 34 89 26 21 46 40 40 8	4 1 7 1		5 14 5 2 15 15 34 5 36 5	109.00 62.61 46.00 61.44 73.91 58.91 62.54 35.00 62.26 86.75	3 1 1 3 5 2 5 1 2 4	15.566 18.192 11.100 16.300 42.250
	16 179 212 223 234 234 236	8545 545 20 310 44 44	1 17 16 5 2 2 5 5	3 26 24 51 17 24 35 25	12131116 3	3 10 3 1	8 55 44 54 23 10 28 45 41	11 2 1 1	11	4 43 40 51 2 2 9 26 40 41	4 43 51 22 9 25 40	2 1 1	6	4 28 23 54 18 29 39	75.00 62.14 51.78 59.98 144.16 102.50 80.45 78.61	11 12 4 1 2	6.545 6.233 21.250
	28 28 29 32 33 34	13 26 21 27 1	15 13 4 3	5 12 12 15	123	3 3 6	13 26 18 26	S		10 25 16 18	38 10 25 15 18	1 2 3	1	27 5 12 13 18	60.33 56.40 53.83 62.84 82.33	5 5 10	7.000 8.700
·	35 36 37 38 39	19 33 84 82 39	14 13 9 7 11	2 14 13 12 25	1 4 2 2 1	2 2 1 2	19 33 24 22 39			16 27 22 19 36	16 27 22 19 36	1 1		3 16 13 12 23	4 5.00 7 8.62 6 9.4 6 8 7.66 7 0.1 3	8 5 5 6 6	11.12510.30011.74016.75010.833
	401 422 45 467 491 51	11 110 168 27 162 122 122 1	9 8 5 1 9 11 10 10 10	215560250 11250	1 2 1 1	2 124112	1106844521 12221 1221 1221	1		1 19 105 2125 21250 120 120	11 80 105 25 182 14 20 10	2 2 1		1 4 5 16 11 5 9	87.50 122.80 103.81 75.36 83.00 85.77	5 5 8 8 9 7 8 10	12.100 25.100 25.100 15.100 15.000 15.000 15.000 15.000 12.444 14.570 14.570 13.100
	52 554 556 578 590 61	9 10 131 13 96 12 12 12	8 9 13 10 11 8 5 8 10	111128		1 2 1 1 2 1	90831139623			8 10 13 10 12 9 6 10 12	8 10 13 10 12 7 5 10 12			1 1 1 1 1		8 9 5 13 10 11 8 5 6 8	15.500 16.588 13.800 16.538 18.877 14.250 13.300 13.300 15.187
	62 63 64 65 65 68	12 9 19 20 13 3	11 6 10 14 9	2 6 3 3		1 1 3 1	1 2 9 19 20 13 3	1 1	1	1 1 8 16 20 12 3	11 8 16 20 12 3			2 5 6 3 3	113.00 7916 95.00 53.33	9 6 9 7	12.111 13.000 12.750 12.888 12.285
	69 71 72 73	4 24 26 14	8 14 5	14 10 8	4 2 1 1	1	4 24 26 14	1	1	22 24 13	22 24 13			4 14 8 8	100.00 67.85 74.50 68.75	5 5 4	11400 24500 28750
	74 75 76	86 2 10	30 1	42 9	10	4	85 10			72 10	72 10	3		42 9	76.80 93.77	12	28566
	77 78 79 80 81 82	2 16 12 77 25 1	12 8 8 13	1 2 5 2 1 2	1 1 1 4	2 1 3	14 12 74 25	1 1	1 1	13 10 60 25	1.1 10 57 25			3 62 12	58,33 99,03 80.00	11 5 3 10 7	26.727 19.100 12.333 10.950
	83 93	13 24	9 1 5	3 1 2	11	1	13 24 8			12 13 10	12 13 8	4		3 20 4	83.33 76.00 85.75		17.357
	94 95 98 99 100 101	10 7 11 5 11	6 6 11 5 8	5 1 2	1		7 6 11 5 11	-		10 6 11 5 10 3	7 6 11 5 10 3	1		2		5 5 11 5 6 2	19,400 20000 19,090 16,400 21,833
	102 103 104	3 11 13	2 6 11	1 1 2		4	3 11 13			- 7 13	5 7 13	1		1		1 ⁴	23.000 17.600
	105	15	9	4		2	15			13	13			3	96.66	4	13.750

For renter - occupied dwelling units and vacant nonseasonal not dilapidated units, for rent. For owner - occupied dwelling units and vacant nonseasonal not dilapidated units, for sale only.

Table 3.-CHARACTERISTICS OF HOUSING FOR CENSUS TRACTS, BY BLOCKS: 1950-Con.

		A	ll dwelling a	units by o nd tenure	ccupancy	, ,	by co	welling u indition a ndition facil	and	Oc	eupied dwe		its T	Contra	ct monthly rent ⁱ	Value ¹ of unit	one~dwelling structures
Census tract	Block		Owner	Renter	Vacant non- seasonal	Other vacant	Number	No private	No running		Person rooi		Occupied	Number	Average monthly	Number	Average value
······	-	Total	occupied		not dilap., for rent or sale	and non- resident	reporting	bath or dilap.	water or dilap.	Total	Number reporting	1.51 or more	by non- white	reporting	rent (dollars)	reporting	(dollars)
C-67	106 107 108 109 110	18 14 12 25 3	11 12 10 19 2	7 2 1 3 1		13	18 14 12 24 3			18 14 12 23	18 14 11 22 3			5 2 1 2	70.00	9 12 8 14 1	15,444 15,500 21,500 25,678
	111 112	1 56	29	25	1	1	55	3	1	54	53	2		18	77.94	16	43,125
C - 6 8	1 2 3	12 5 2	6 4	2		4 1	12 5			8 4	8			2		1 4	50,000
	2 3 4 5 6 7 8 9 10	1 8 10 20 49 32 33	8 9 11 24 26 19	7 19 6 10	2 5 2	1 1 2	8 10 20 49 32 33	1	1	8 9 18 43 32 29	8 9 18 43 32 28			8 24 6 10	103.12 74.37 73.33 69.80	8 9 15 21 14	19125 26187 16444 14333 13785 15178
	12 13 14 15 16 17 18 19 20	3 8 6 7 4 6 3 0	? 866353 8	3	1	1	3 8 6 7 4 6 3 10	1	1.	3 7 8 6 7 3 5 3 8	3 7 8 6 7 3 5 3 9			1		87553627	31,937 24,000 28,000 23,400 21,333 17,283 24,428
	201 223 234 257 29	9 4 5 10 9	9 3 4 9 7	1	1	1 1 1	9 4 5 9 9	1	1	9 9 3 4 9 8	9 3 4 9 8			1		7 9 3 4 9 5	244420 25,944 30,000 31,875 29,000 41,400
	27 29 30 31 32 33	6 10 5 9 21 27	3 6 4 7 17 24	2 1 1 3 2	1 1 1	13	6 10 5 8 21 26	2	1	5 7 5 8 20 26	5 7 5 8 20 26	1		2 1 1 2 2 5	75.00	1 3 5 16 24	16666 19000 16000 18375 16645
	34 35 38 39 40 41 42 43 44	8 4 15 8 19 6 14 8 5	7 2 12 4 18 4 9 4 3	12157212	21 1232	1 1	8 4 15 7 19 6 13 8 5			84 137 196 511 43	8 4 13 6 19 6 5 10 4 3			1 4 7 2 1 3	83.75 98.57 74.00	7 2 10 10 3 4 5 7 5	15.857 14.000 15.150 14.666 15.250 18.250 18.250 16.714 15.700
	45 46 47 48 51 52 53 53 53 55	2 8 19 16 19 26 17 39 4	5 6 12 13 13 8 23 1	1 17 46 17 7 2	2 1 4 2 2 1	8	8 88 15 19 25 17 37 4	1		6 75 156 19 24 150 3 3	6 75 15 19 24 15 28 3	1	1	3294 627 1732	51.66 70.55 57.50 68.83 62.75 77.85 175.00	2 6 7 10 11 15 13	15.166 18.071 12.800 18.500 14.181 23.833 33.615
	579 590 612 655 657 68	17 4 21 14 9 7 14 14 14 14	9 18 12 9 7 13 14 12 8	8 1 2 1 2 1 2		1	16 21 14 7 14 14 14	1	1	17 4 20 13 9 7 14 14 14	17 49 18 7 14 14 13 9			5 1 2 1 1 1	7 5.0 0	5 25 12 8 7 3 4 2 1 1 2	29.000 10,966 13,500 13,687 13,071 10,653 11,964 10,000
	69 70 72 73 74 75 76 77 78 79	4 257 122 57 226 9	3 5 7 8 115 17 14 9	4 3 17	1 1 3	1 1 2	9 4 572 122 526 9	1	1	9 3 5 7 12 11 5 20 3 1 9	9 3 57 129 59 39 39 39	1		1 3 4 18	50.66 70.00 73.33	8 4 5 7 11 36 13	13.062 14.625 33.600 10.357 9.785 12.181 10.333 9.218 10.153
	80 81 82 83 84 85 85 85 87	10 7 9 10 31 8 8 8	10 7 5 10 8 4 8 7	3 12 1 1	1	43	10 7 9 10 31 8 8 8	1 1	1	10 7 10 20 5 8 8 8	10 7 8 9 20 5 8 8			3 14 1	91.65 83.21	9 10 75 10 6 1 8 6	11,500 12,900 13,271 13,200 11,250 26,000 14,225 11,416

For owner - occupied dwelling units and vacant nonseasonal not dilapidated units, for sale only.

.

Table 3.-CHARACTERISTICS OF HOUSING FOR CENSUS TRACTS, BY BLOCKS: 1950-Con.

		A	ll dwelling ar	units by o nd tenure	ccupancy		by co	velling u ndition s ing facil	ind	Oc	upied dwe	lling un	its	Contra	ct monthly rent ¹	Value ² of o unit s	one-dwelling- tructures
Census tract	Block	Total	Owner occupied	Renter	Vacant non- seasonal not dilap., for rent or sale	Other vacant and non- resident	Number reporting	No private bath or dilap.	No running water or dilap.	Total	Persons room Number reporting		Occupied by non- white	Number reporting	Average monthly rent (dollars)	Number reporting	Average value (dollars)
C - 6 B	88 89 90 91	10 8 2	б 8 7	1 1	1		1 0 8			6 9 8	6 9 8			3		7 8 6	13.000 10,187 10.583
	94 95 96 97 98 99	7 9 12 13 12	5 7 8 12 11 10	1 1 2 2		1 1	7 9 12 13 12			6 8 12 13 12	6 8 12 13 13			1 1 2 2		4 6 7 11 8 9	9,375 10.666 13.000 11.863 13.625 9,277
	$ \begin{array}{r} 100\\ 101\\ 102\\ 103\\ 104\\ 105\\ 106\\ 107 \end{array} $	5 4 9 17 7 9 5 1	1 3 9 10 7 5 3	3 5 3 1		1 1 2 1	5 4 9 17 7 9 5	2		4 9 15 7 8 4	4 3 15 7 8 4			3 5 3	6 43.6 6 6 6.0 0 5 8.3 3	2 9 6 7 3 3	12311 10250 14142 16000 11333
	108	4 16	3 7	1 6	2	1	4 16			4 13	4 13	1		.7	6714	2 3	8.000
	110 111 112	13 11 24	3 5 5	8 5 15	1 3	1 1 1	13 11 24	1 2		11 10 20	11 10 20		·	8 5 18	61.87 59.00 107.50	1 5 4	13.300 26.250
	113 114 115 116 117 118 119	4 3 9 3 15 3	3552215782	2 1 2 5 1	1 1 1	2 1 1	4 3 9 3 1 5 3	2		4 3 7 3 1 3 3 3	2 4 7 2 4 7 2 7 7 7 7 7 7 7 7 7 7 7 7 7	1		1 2 2 5 1	60.00	2 7 7 7 7 7 8 7 8	8,333 9,000 18,333
	120 121	25 6	11 5	10 1	8	3	25 6	4	1	21 6	21 6	ន		10 1	5 6.3 0	8 1	16,937
C - 69	2 7 4 5 6 7 8 9 0 1 1	5945463315 2121113415	9570237479	12 14 44 35 264 14	1 1 2 10	4 2 1 1 2	5945463315 2121113415	1	1	2914462013 1914462013	1914362013 1211152013	1 1 1 1		124 4 1257 274 23	100.41 72.00 74.75 51.25 56.00 115.00 96.25 102.95	4 25 119 23 13 9 9	17,000 11,766 9,811 12,590 18,777 14,565 15,655 15,653 15,000 16,388
	123 115 15 15 19 20 21	19 18 19 19 19 28 19 30 1	125 164 112 21 21	624 335 140 6	2 2 1	1 1 1 2	1978 1997 1997 287 107 207 30	1	1	187 179 179 176 269 27	187 197 197 188 187 27	1		6 1 4 3 4 5 1 3 7 7	82.50 106.25 78.33 58.75 160.00 69.76 59.50 69.28	8 3 11 14 14 11 10 9 19	10.87514.50014.18112.96417.32115.68116.55012.88311.263
	22345 2245 2222 225 25 25 25 25 25 25 25 25 25 25	20 23 14 14 24 18 20 13 19	123 100 106 105 112 112 113	6823372313	1 1	2 2 1 1 1 3	20354348039 11248039 119	1	1	18153358 133388 11218 1131	18 25 13 28 13 28 18 10 10	1		6823281312	105.00 73.12 70.00 68.75 76.66	8 6 1 9 5 13 14 15 12 12	11.062 14.500 13.266 12.400 13.076 13.071 13.766 14.708 14.708 17.750
	2 2 2 2 2 2 2 2 2 2 2 2 2 2	1 2489872255 117225580 130	194 194 175 136 174 18 16 16	4 3 2 2 3 8 0 6 1 1 1	1	1 1 1 3 3	- 4898724589 111222589	1	1	2 3 7 9 7 5 9 5 4 8 7 2 8 8 7 8 7 8 7 8 7 8 7 8 7 8 7 8 7	2 3 1 7 9 5 5 9 4 2 8 2 8 2 8 7	1		4 7 2 2 2 2 2 2 2 2 2 2 1 6 1 1 1 1	88.75 116.66 51.25 76.81 84.66 58.27	16 13 16 15 13 12 15 10 9	15:187 11:346 16:280 15:384 14:00 15:384 14:875 12:366 13:3300 12:277
	423 443 445 46 47 48 49 51	36 75 157 231 18 18 31	18 33 12 16 8 18 19 11 11 11	1633 4632 5315	1 4 3 2 2 3	1 1 2 2	36 75 157 25 28 18 18 18 31	16		3465 154 154 114 2216 148	34 15 164 21 16 14 28	2		17 3 3 88 1 1 7 4 16	77.52 70.00 125.00 56.25 64.28 127.50 76.87	9 2 11 16 18 19 10 10 15	11.277 11.909 12.468 11.583 14.5270 13.7100 13.650 13.833
	52 53	31 21	14 20	13	3	1 1	31 21			27 20	27 20	5		14	83.57	13 19	12.923 12.000

¹For renter - occupied dwelling units and vacant nonseasonal not dilapidated units, for rent. ²For owner - occupied dwelling units and vacant nonseasonal not dilapidated units, for sale only.

46

HOUSING-BLOCK STATISTICS

Table 3.-CHARACTERISTICS OF HOUSING FOR CENSUS TRACTS, BY BLOCKS: 1950-Con.

		<u> </u>	ll dwelling				All dy by co	velling u ndition a ing facili	nits nd		upied dwe			Contra	ct monthly	Value ¹ of o	ne-dwelling- tructures
Census tract	Block	Total	Owner occupied	Renter occupied	Vacant non- seasonal not dilap., for rent or sale	Other vacant and non- resident	Number	No private bath or dilap.	No running water or dilap.	Total	Persons room Number reporting		Occupied by non- white	Number reporting	Average monthly rent (dollars)	Number reporting	Average value (dollars)
C - 6 9	545 556 557 559 661 662 653	1226 226 2764 259	199 198 141 129 141 29	3 8 2 7 1 6 3 8	1 1 1 1	81131 1	12253764359	1	1	12261550157 121227	12261 12261 1201 1201 1201 201 201 201 201 201 201	1		3 8 2 7 1 4 3 8	123.33 80.25 64.00 60.50 116.66 71.87	19976 19776 1231 1219 1219	14966 13,1684 10,593 10,520 10,884 11,254 11,254 15,514 10,263
	64 65 66 67 68 69 70	32 19 15 20 18 10 2	22 16 12 20 16 8	10 1 3 2	2		32 19 13 20 18 10	1		32 17 15 28 18	32 17 12 20 17 8	1		10 3 2 2	7 0.5 0 8 3.3 3 4 3.3 3	21 15 10 20 16 10	10.690 10.300 8.200 13.300 13.056 14.100
	71 73 74	6 3 22	22 22	3	1		6 3 22			5 3 22	5 3 22			3	4 2.2 2	2 21	1 2,3 3 3
	7576778980 8188384	1 15 8 59 51 29 51 20 11	14 85 10 23 9 10 8 1	1 7 19 8 8 10	10 9 3 4	2	15 8 29 51 10 19 20 11	1	1	15 5 17 42 18 16 11	15 8 5 17 42 9 18 16 11	1	112	1 17 27 10 12 10	87.05 87.88 84.70 90.66 41.30	14 8 5 2 8 5 2	12,107 13,562 12,800 14,900 13,375 10,000
C - 7 0	1 2 3 4 5 6 7 8 9 10	8 9 19 16 17 14 227 28 42	5 4 11 10 9 11 18 15	24 75 45 10 14 821	1 1 3 2 3	1	899 199 1167 1142 278 2842	1	1	78854 1154 1112266	7 8 1 1 5 4 1 4 1 2 7 6 3 6	1		3 4 8 5 5 5 9 14 8 20	91.66 46.25 68.75 40.20 63.00 54.00 73.66 67.35 67.15	3 5 9 7 4 7 7 1 3 7	6,333 5,433 7,400 6,211 7,742 9,501 6,571 5,571 9,150 7,500
	1123 113 145 117 189 20	29 33 26 40 31 20 27 19	15 18 18 16 18 11 15 15	11 14 57 17 15 16 42 3	3 1 3 2 2 4 1	3 2 1	2933 2360 401 1278 1278	2 2 1 4	2 1 3	262 33 23 35 59 25 25 12 8	6233598477 22877	1 1 2 1		14 14 3 20 15 17 6 11 3	7 2.85 7 8.50 3 8.33 5 2.50 5 8.65 6 7.35 6 1.56 6 9.54 5 1.00	11 8 16 12 11 8 10 13	6,431 8,956 7,256 7,275 6,818 7,437 8,802 6,92
	2234567890 2234567890	31 37 21 18 29 17 38 25 1	21 20 11 9 7 11 23 16	10 14 9 11 11 4 13 7	211211211221	1 1 1 1 1 1	31 37 21 18 29 17 38 25	2 2 1	1 1 1	31 34 20 17 20 18 15 36 23	31 34 19 17 208 15 36 23	2		9 15 9 13 12 4 14 8	5611 46.00 63.88 48.11 82.61 59.33 47.50 66.64 58.75	16 12 8 9 5 9 19 13	6,375 7,041 6,250 6,712 9,000 5,900 8,777 7,315 7,500
	31 32 33 34 35 36 37 38 39 40	46 37 28 64 17 40 32 3 48	25 26 22 12 22 12 22 26	17 10 25 25 15 9 19	3 1 1 3 3 1 2	1 4 1 3 1	45 377 627 40 146 31 38	1 8 1 4 2	111	4267 25765561 316135 45	41 265 555 1556 1316 315 45	4		20 11 26 25 15 6 10 18	7 8.55 7 0.90 7 7.85 6 9.69 5 2.40 6 8.33 6 8.80 7 1.1 1	147 177 183 183 188 121 21	9.000 8.576 8.041 6.800 7.576 7.861 6.625 7.83 8.009
	41 42 43 44 45 45 45 46 47 48 49 50	25 24 34 35 38 37 30 135 25	15 18 143 29 12 12 792	6 7 10 3 16 13 11 47 12	3 11 16 1	8 8 8 8 8 8 8	25 25 24 34 35 37 30 132 132 24	1 1 3 1 2 4 5	1 1 1 20 5	215 224 3253 3253 3266 122 122	21 254 315 355 356 118 24	1		5 6 7 8 2 7 1 4 1 2 4 6 1 2	7 0.00 51.33 7 7.14 7 1.25 6 3.35 7 0.00 6 0.58 6 5.95 4 9.66	14 13 11 19 21 140 53 9	10.675 8.38 9.636 7.826 10.235 9.706 8.166 7.506 8.077 6.38
	51 52 53 54 55	12 19 16 43 29	11 7 8 21 14	1 11 6 16 14	1 1 6	1	12 19 16 43 29	2 1 9	2 1 9	12 18 14 37 28	12 18 14 36 28	3	7	1 11 5 19 14	8 5.9 0 7 9.0 0 8 0.8 4 6 3.4 2	10 5 7 19 13	8,800 9,100 7,500 11,410 7,73

¹For renter - occupied dwelling units and vacant nonseasonal not dilapidated units for rent. ²For owner - occupied dwelling units and vacant nonseasonal not dilapidated units for sale only.

Table 3.-CHARACTERISTICS OF HOUSING FOR CENSUS TRACTS, BY BLOCKS: 1950-Con.

		А	ll dwelling ar	units by o od tenure	ссиралсу	,	by co	welling u ndition a ning facil	ınd	Oc	cupied dwe	lling un	its		et monthly rent ¹	Value ¹ of o unit s	one-dwelling-
Census tract	Block				Vacant non-	Other		No	No		Persons		·		Average		A.v.o
		Total	Owner occupied	Renter occupied	seasonal not dilap., for rent or sale	and	Number reporting	private bath or dilap.	running water or dilap.	Total	Number reporting	1.51 or more	Occupied by non- white	Number reporting	monthly rent (dollars)	Number reporting	Average value (dollars)
C-70	5789012345 56666665	848 168 195 117 495 5111	3 5 8 9 14 2 4 2 6 6	4227 8001 335	9 1 1 7 1	1 2 1	84 27 16 37 49 5 11 11	1 6 1.	6 1	757 157 134 559 1	756 1564 1341 591	3	9	12888121845	8 8.5 3 7 9.3 1 8 2.0 0 5 7 3.9 5 7 9.6 8 7 3.7 5 4 5.0 0	2 9960 1042 53	7.916 8.833 14.416 8.700 7.900 8.600 6.000
	667 669 701 773 773 75	9235220 11220 1120 156	7 2996 148 152 12	1 4 2 9 2 2 7	1 2 1 1 1 5	5 2 2	9 35223 123 1255 1255	6 1	5	8 13 11 83 10 15 39	8 3 12 11 6 22 10 13 38	. 1		1 16 2 17 2 3 2 3	72.50 48.57 65.87	6 2 7 9 5 7 1 5 9	8.083 9.444 13.333 8.400 10.714 10.213 9.755
	76 77 78 79 80 81 84	10 14 19 7 11 20	2 8 5 7 4 8	4 5 5 1 1 3	3 1 1 3	1 1	10 14 11 19 7 11	1 1 1	1 1 1	6 13 10 18 4 11	6 13 10 18 4 11			5 5 1 2 3	102.00 76.00 71.80 72.91 57.00	4 3 3 7 8	10.750 6.500 6.666 7.333 8.300 7.962
	89 90 91	8 11 20	6 5 11	3 8	1	8 3	8 11 20	1 4 2	1 4 1	6 8 19	6 8 19	1		8 8	81.25	3 4 10	6.000 7.750 9.750
	92 93 94 95 96 97 98 99 100 101	70 22 22 124 28 17 13 13 13	3 16 28 4 11 14 8 9 8	3 3 13 5 12 13 6 4 5	1 1 1 2	1 1 2 1 1	7032138732 2138732	14	1 4 1	6 9 2 9 3 7 4 3 1 1 3	69219274 1 2 2 274 2 2 1112	1		4 3 13 4 12 7 4 5	92.50 58.33 65.76 43.75 71.25 87.33 73.57 72.50 68.00	2 1 2 3 3 3 5 5 5 5 5 5 5 5	8.461 10.666 12.100 11.111 8.657 9.200 7.200
	102 103 105 105 106 107 108 109 114	9 16 12 15 15 15 8 2 4	7 11 7 5 11 11 4 3	85787847 1	8	1	9 16 12 15 13 15 8 4	121	1 1	9 16 15 13 15 7 4	9 15 10 15 13 13 15 7 4	1		2 5 3 8 3 2 4 3 1	8 6.0 0 8 6.6 6 6 3.1 2 7 5.0 0 6 3.5 0 9 6.6 6	7 5 3 5 5 5 8 9 3 8	8,257 8,500 8,666 10,740 7,700 9,125 7,788 10,833
	115 115 117 118 121 122	135171	2 2 3	8	1 1		2 5 3			2 4 3	1 4 3			8		2 1 2 2	
C-71	1 2 3 4 5 6 7 8 2 3 1 3	34 329 113 87 65 3	29 19 15 17 27 14 4	10 11 6 2 4 8 11 2	132 3112 1	3 1 3	332 322 113 37 26 5	1 1 2 1	1	2000815564 2	2209815564 2212564 232	2 2 1 1		1 11 12 6 3 4 8 12	64.36 53.58 60.00 56.66 75.50 50.00 47.50	2 135 16 18 29 4 4 3	8346 8200 6790 6705 8532 7777 7500 9000 9100
	14567 1107 1990 123 223	3132345 12345 15624	2 6 5 9 7 10	1 16 16 5 3	1 1 1 2 4	1 2 1 1	3 32245 12245 12245 12245 1224	3 2 5 1	2 1	1 1 2 2 4 1 4 1 4 1 4 1 4 1 3	1 12 22 122 122 122 124 124 13		1	1 57 17 6 12	7 4.00 3 7.8 8 4 7.1 4 5 2,5 0	5 5 4 2 4 6 8 8	6.600 4.875 8.750 6.583 7.700 9.187
	24 25 26 27 289 30 31 32	18 28 15 12 5 20 12 6 4	9 11 8 5 13 4 2	865 154 6988	1 2 1	1	18 88 15 12 50 12 64	2 2 1	1 2	17732 12732 12592 19264	17 27 12 12 12 12 19 19 25 4	8	-	8 16 5 4 7 8 2 2	7812 7818 4420 5225 4328 41.50	79955985 9841	9314 8388 5166 4000 4000 6755 5875

¹For renter - occupied dwelling units and vacant nonseasonal not dilapidated units, for rent. ²For owner - occupied dwelling units and vacant nonseasonal not dilapidated units, for sale only.

Table 3.-CHARACTERISTICS OF HOUSING FOR CENSUS TRACTS, BY BLOCKS: 1950-Con.

		A	ll dwelling ar	units by oc id tenure	cupancy		by co	velling w ndition s ing facili	ind	Occ	cupied dwe	ling un ⁱ	its		et monthly rent ¹	Value ¹ of o unit s	no-dwelliny tructures
Census tract	Block	Total	Owner occupied	Renter occupied	Vacant non- seasonal not dilap., for rent or sale	Other vacant and non- resident	Number reporting	No private bath or dilap.	No running water or dilap.	Total	Persons roor Number reporting	per 1.51 or more	Occupied by non- white	Number reporting	Average monthly rent (dollars)	Number reporting	Averago value (dollars)
-71	3345 356 357 390 40 42	851980558 1183558 1851	9 9 10 9 20 28 13 7	120 10 7 29 12 31 4 11	3 12 2 2 2 2 2 2 2 2 1	1 1 2 1 2 2 2	2219205122 1205124 12122	3 2 4 10 6 2		21952829249 11135121 121	2195 195 1182 592 129 129	122 22 114 1		150621475 1147522 112212	4 6.66 4 8.00 6 9.1 6 1.3 6 4 65.3 3 6 9.0 8 4 7.9 1	5457612 12783	4.36 1.2,37 8.00 8.28 7.50 6.20 6.20 6.20 8.21 5.86 8.50
	434 456 467 490 512 52	16 117 24 25 30 25 32 53	10 57 15 115 115 15 13 13	6 6 4 11 12 8 2 15	4 12 3 3	4 2 2 4	16 127 224 225 25 28 28	7 4 1 15	1 1 11	16 123 117 27 27 28 28 28 28 28	16 139 1727 27 28 28 28	1 1. 2 1 3	16	5 6 9 5 6 3 5 6 3 1 5 8 1 5 1 5 9 1 5 6 3 1 5 8 1 5 5 6 9 5 9 5	5640 7916 75.77 52.00 61.50 761.5 53.50 661.5 53.50 641.00	7 127 9 127 9 122 10 12	8,90 8,20 6,83 7,41 6,00 9,74 6,50 5,66 5,66
	53 555 556 59 61 62	1 152 10 18 51 352 22	5 109 82 133 107	9 1 10 3 15 18 10 2	11122212	2 2 1 1	15 12 10 17 5 31 35 22 12	5	1	14 11 18 5 27 31 20 9	14 11 10 17 27 30 20 9	2 1		10 1 10 2 15 17 9 3	87.50 94.60 64.53 59.41 54.44 61.66	399 4 726 5	10,50 8,43 8,68 10,00 9,42 9,70 9,70 6,80
	63 645 667 689 70 71 72	13 17 11 18 7 8 28 28	956534 1720	4 10 5 9 3 4 9	1 3	1 1 1 1 1 1 1	13 17 11 18 7 7 88 87	21	1	13 15 14 8 26 27	135 151 146 8 242	1	24	4 11 5 12 3 3 10	55.00 52.45 75.40 54.33 65.00 39.30	9868333 B 889	7.61 9.83 9.14 6.14 5.50
	78 734 75 789 882 83 85 85	14 11 15 4 25 13 2 6 16	6 7 62 4 1 10 3	7 4 2 3 3 2 1 2 1 2 1 5	3	1 2 1 1	13 11 11 4 4 5 13 6 15	12		13 11 8 5 4 3 11 5 15	13 11 8 5 4 3 11 5 14			7 4 4 3 1 8 1 8 1 2	5 2.8 5 7 3.7 5 6 6.2 5 5 8.3 3 6 0.8 3	5 5 3 3 10 2	8.7 9.3 5.3 9.2
- 7 2(pt.)	87 123 45 67 89 10	2 161 216 28 37 82 28 28 28 28 28 28 28 28 28 28 28 28	4 2 3 2 2 9 1 3 2 1 1 3 1	127 182 266 168 13	2 2 1 1 1	1	160 321 226 377 271 25	5 1 2 1 3 3 3 12	1 1 2	691485714 122285714 223	15 29 21 28 35 27 224	1 1 4 3 1 2 8 4	5614 8814 8357 814 8357 84	878357718 2857771 11	27.50 39.03 34.44 42.60 48.08 40.44 41.05 43.88 41.46	1 2 3 1 2 9 8 2 1	4.5 3.8 3.7 4.6
	112 13 14 15 16 17 18 20	22 15 21 32 25 32 53 25 32 16 13	5987375384	16 6 11 22 15 15 50 24 8 8	2 4 4 3 8 5	1	225 15 321 25 32 15 32 15 32 15 32 15 13	11 5 11 7 5 10 22 5 2	2111111	2 1599825762 12825762	21 15 149 182 227 527 12	21 13 13 2 2 4 3	18	1 5 5 0 6 9 8 6 9 7 7	31,700 489,699 489,699 449,44 5781,7 388,67 440,44 5781,57 388,00 440,00	1 2847264373	4.7 4.7 2.4 4.0 2.6 2.5 2.3
	212 223 256 289 31	8 34 17 29 135 44 33 58	2 13 5 11 9 12 8 10 6	4 31 11 20 14 117 29 22 51	1128665111	1 1 2	8 71 17 29 135 42 55 55	5 12 19 19 32 121 27	4 10 10 10 11 15	6 54 161 23 129 37 32 57	6535129727 1329727 13355	5 3 1 5 1 1 9 1 5	1 5 3 1 5 1 5 1 2 8 5 1 3 8 5 3 2 9 4 9	5401978279 11178279	4 8 0.750 4 11.4 0.5 3 6 6 .5 3 7 8 6 .5 5 9 1 3 6 6 .5 5 9 7 4 3 .5 3 9 7 4 9 7 4 9 7	20 10 4 8 7 8 7 9 7 6	6 5 5 9 9 3 9 9 8 4 0 2
	32 33 34	87 19 31	17 3 7	64 10 22	622	4	86 18 31	23 11 12	10 7 2	81 13 29	60 12 29	14 3 4	68 12 28	69 10 22	54.37 35.50 47.22	1 2 2 8	5.5 5.2

For owner - occupied dwelling units and vacant nonseasonal not dilapidated units, for sale only.

.

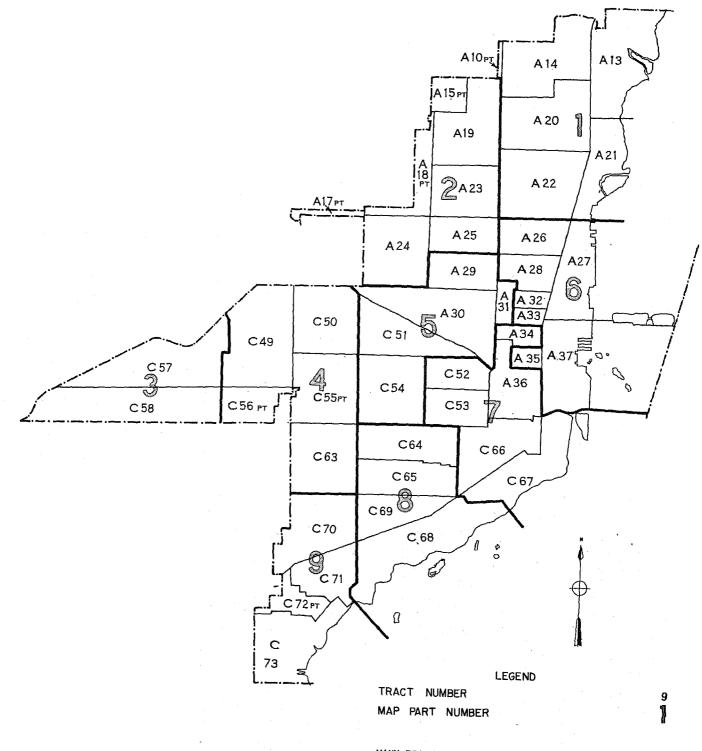
Table 3.-CHARACTERISTICS OF HOUSING FOR CENSUS TRACTS, BY BLOCKS: 1950-Con.

		A	ll dwelling ar	units by oo d tenure	ccupancy		All d by co plumb	welling u andition a bing facil	nits Ind ities	Oce	cupied dwe	lling un	its	Contra	ct monthly rent ⁱ	Value [‡] of a unit s	one-dwelling- tructures
Census tract	Block	Total	Owner occupied	Renter occupied	Vacant non- seasonal not dilap., for rent or sale	Other vacant and non- resident	Number reporting	No private bath or dilap.	No running water or dilap.	Total	Persons roor Number reporting		Occupied by non- white	Number reporting	Average monthly rent (dollars)	Number reporting	Average value (dollars)
C – 72(pt.)	35 36 37 38 39	32 2 2 2 2 1 2 2 2 2 2 2 2 2 2 2 2 2 2 2	1 6 1 2	2 14 4 18	8	8	22 5 21	2 11 4	8	20 5 20	20 5 19	2 1 2	19 5 1	2 14 4 16	4 2.9 2 3 2.0 0 6 6.7 5	4 1 1	4,900
C - 73	2 3 4 5 6 7 8 9 10	26 12 11 3 11 23 8 4	9 1 5 1 9 1 7 3	1 2 4 5 2 2 2 5 1	1	4 7 1 1	26 12 11 4 3 11 23 8 4	1		2 1 1 5 1 1 3 1 1 2 2 8 3	20 5 11 3 10 22 8 3			1 3 2 2 1 4 1	80.00 108.75	3 4 13 7 3	40.000 16.000 11.714 13.000 14.571 14.966
	1 2345678012	4 39 59 59 87 15 15 12 27	4 3 6 8 43 4 3 7 4 13	1 722 568	7 1 1 2	2 2 1 1 3 1 4	4 39 58 8 7 15 11 27			4 7 80 50 5 5 12 10 21	4 3 7 8 50 6 4 12 10 21			1 8 2 3 1 5 10	91.25 98.33 77.00 65.00	4 3 6 8 4 0 2 3 5 2 9	11,875 13,333 13,500 16,687 13,888 15,000 24,300 13,055
	245 225 225 207 207 207 207 207 1	714525222	6 23 72 2	1 1 4 3	2	1	7 4 5 1 2 5			7 2 4 11 5	7 8 4 11 5			152	106.00	6 4 3 6 2 2	14.000 15.250 15.666 16.166
	3 3 3 4 5 5 5 7 8 0 1 2 3 8 0 1 2 3 8 0 1 2 3 3 8 0 1 2 3 3 5 6 7 8 0 12 3 3 5 6 7 8 0 12 5 5 5 5 7 8 0 5 7 8 0 5 7 8 0 5 7 8 0 5 7 8 0 5 7 8 5 7 7 8 0 7 8 8 0 7 8 9 8 9	16 173 14 253 112 18 124 8	12 9 7 36 8 8 7 8	2 4 3 1 4 8 2 3 4	11	38 829 113	16 173 14 25 53 112 18 14 8			14 13 10 23 44 10 11 11 8	13 10 6 23 44 10 111 111 8	1	1	5 5 3 1 8 6 1 8 3	62.20 73.33 61.33 81.66 71.66	7 5 4 8 29 8 7 6 6	14142 20,300 12,200 11,287 22,037 16,375 13,714 13,716 20,66
	44 46 47 49 51 53 55 55 55	9 5 1 1 5 8 4 2 5 1 5 1 1 5 1 1 5	6 5 11 29 3 9 12 5	1 20 1 5 23	2 2 1	7	9 5 11 58 4 15 15 10			7 5 11 49 4 14 14 8	7 5 11 47 4 14 14 8		1	3 16 5 2 2	5 2.3 3 7 3 & 5 1 0 4.0 0	4 5 11 22 3 8 9 4	22,250 32,000 24,181 16,363 14,166 15,625 14,166 17,000
	5780 5780 612 65 65 65 65 65 65 65	10 50 17 8 15 20 15 20 10 21	7 35 11 7 13 10 17 12 10	1 1 2 4 1 4 1 2 9	1 3 2	2 2 2 1 1 1 1 1 1 1	8 50 16 8 18 15 20 15 19	1	1	8 47 15 17 19 19 19	8 47 14 87 11 119 12 18			1 9 4 1 3 1 8 1 9	96.55 71.75 90.66 88.88	7 32 6 12 137 12 5	1528 212683 20250 20085 12807 1432 15750 17200
	6890123456777777777777777777777777777777777777	17 7 4 5 14 26 13 10 17	12 6 2 3 9 10 10 8 12	411124442	11	1 1 1 1 2	17 7 4 5 14 16 13 10 17			16 7 5 13 14 12 8 16	16 7 35 12 14 12 8 16			2 1 1 3 4 2 2 2	85.00 110.00	10 5 2 7 9 11 7 11	35,150 16,500 12,666 14,428 12,111 14,500 14,572 12,045
	77 78 799 823 833 85 85 85	17 71 9 25 1 5 4 9 3	12 62 6 14 4 3 7 3	4 4 3 7 1	4 1 2	1 4	71 9 21 5 4 9 3	1	1	66 9 21 5 3 7 3	66 9 18 5 3 7 3	1		5333	120.00 61.66 86.00	64 5 6 4 1 9 3	11.734 14.300 16.833 13.250 12.222 12.000

¹For renter - occupied dwelling units and vacant nonseasonal not dilapidated units for rent. ¹For owner - occupied dwelling units and vacant nonseasonal not dilapidated units for sale only. 49

PO 181

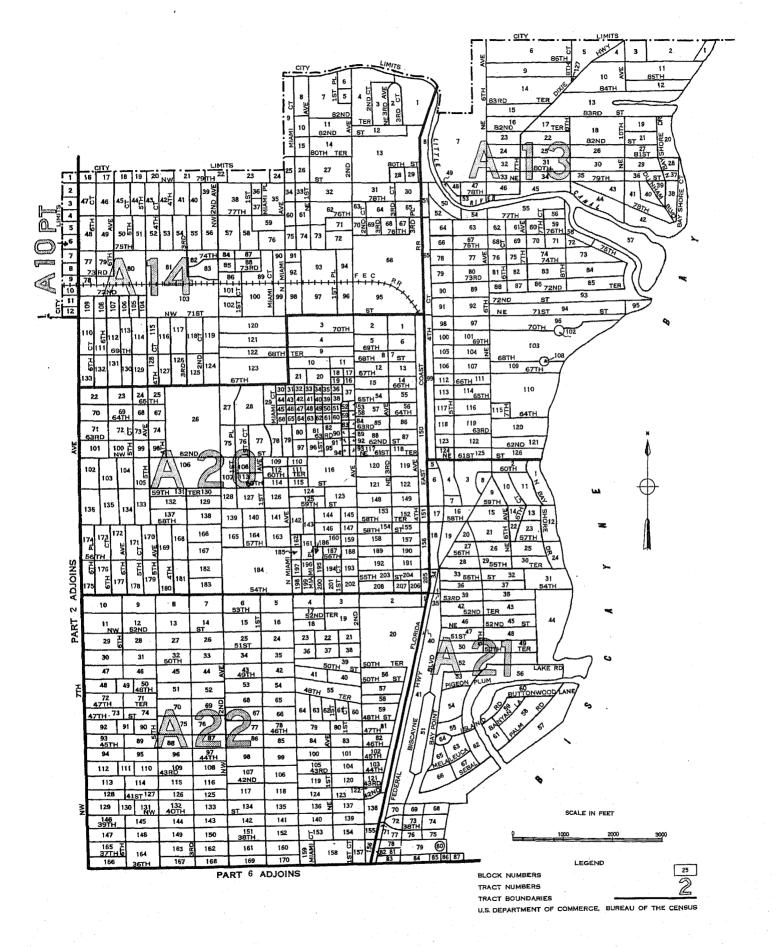
MIAMI, FLORIDA, BY CENSUS TRACTS: 1950 KEY MAP



MANY TRACTS CROSS THE CORPORATE LIMITS OF MIAMI. ONLY THE PARTS OF SUCH TRACTS WITHIN MIAMI ARE SHOWN ON THIS SET OF MAPS.

MIAMI, FLORIDA, BY CENSUS TRACTS AND BLOCKS: 1950

PART 1 OF 9 PARTS



MIAMI, FLORIDA, BY CENSUS TRACTS AND BLOCKS: 1950



INSET

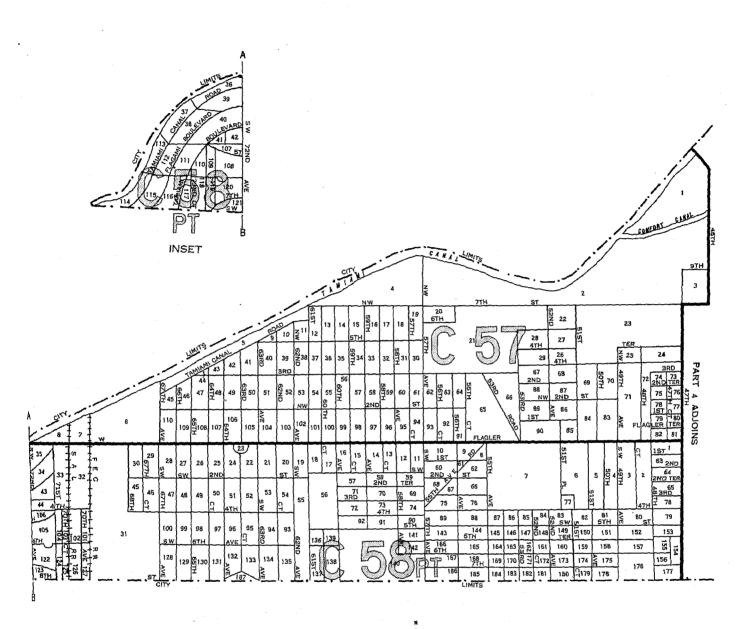
£

È 89 24

				27.0	- · ·	PART	2 OF 9	PARTS	3							1	
								1			,		LIMIT	s		İ.	
								_ [¹	4 W	UT 370	2			<u> </u>	2 H	1	
										7 _{TER}	8 69TH	⁹ ST		h	4	5	
								TIMITS	1 ³ 69TH	12 ST	TER II	10	3	, L	1		
								٦į.	14 15		8 _{68TH}	ST ¹⁹					
			,	1				i	67TH 23		-21	20		8 W	7	6	
]			1	İ.				i i i	24	26 🐺	27	28 E	9	667H ¥ 11		13	
ד:#יר	7		6	to to				ł	/ #	1 31	30	29	17 64TH	16 I	15	14	
15.	16 AITS		i7	គ				- <u></u>	្រាស		63RD		18	19 1	20 63RD	21	
			1	8				°! -	³³ 62ND 34	TER () 35	36 F	37	25	24	23	62ND	
								1	26 51ST ≩	27	28	29	30	31 Š	32 H 33	34	
								2	43 ^Z	42	41	40 60TH	39	38	37 36	35 17	
ET								ا نا ا	44	45 59TH	46	47 🛓	48	49	50		
								E	57	56	55	⁵⁴ <u>58тн</u> 61	62	52 TER	51 65	66 67 68 J	10
						Г			58	59	60 76	75	62 58TH	63	64 72 71	al a desided	SNIOLDA
						- i	5 56TH	4	78 79	77 80	57TH 81	82	74	73	83 84		ă
						ł	56TH		92 55TH	91	90 TER			م D			4
	Ņ					ŀ	10.		93	94	95 55TH	89 96 88	$ \Delta\rangle$		25	7 98	۲
	l)				ŀ	13	12	104	103	102 NW	101 54TH	$\sqrt{-1}$	ЦÌ	2/5T	100 99	PART
	Ī					ſ	14	15	105	106 53RD	107	108		110		E 112 113]
	4	ナ				í	17 0 52ND	16	120	119	118	117	109	116	- 111 52NC	115 114	
	9					:	18	19	121	122 51ST	123	124 TER		125		127	1
							21	20	132 51ST		ST 130	129 136	128 137	138	139	140	
	A					ŀ	22 I	50TH	133	134	135 12	8	4		<u> </u>	49TH	1
		l				İ	4974	24	16 15 17	14	12 211 10 9	10171615	20 N W	_	- 2 481H	1914 ST ²³	
						Ľ	29	27 28 TER		19 13	<u></u>	HCLER	29	28 27 47T		25 24 TER	1
						E E			- F	-	m m	12TH	30	31	47TH	ST 33	1
						ļ	33	46TH 32	48 47	46	45 44 43 4	12 4 1 40 39	3 ^B 37	T. T. T.	<u>≷</u> 35	34	1
						1	34 45TH	35	49 50		53 0 54	55 5 56	57 58	59 60 6		63	-
						i		тн 36	79 78	77 76	75 74	73 72	71 70		65	64 E 90	-
							38	39 43RD	80 81		84 85	$\left / \frac{\psi}{\psi} \right\rangle$		92	38 9	89 0 <u>43RD</u> 90	
						Ę	41 42ND 42	40 43	103 102	4	99 98 108王 109	/ /97 98	95 94	93 7 112 415		114	~
						ľ	44	45 40TH	124	123	122 121			117	116 40TH	115	
						ĺ	47	46	125 39TH	. 126	127 128			132	133	134 39TH	
62	60 G	· – ·	H٣			╷╴╴		48	143 N.W.		141 140	+	-l		AK AK	135	Ē
63	37TH	59	58	57 56 N	55 54	53 HLOZ	51	371H	144	145	146 147			151		100	F
	61	_						50	159	158 36TH	157 156	- A COLORIDA	100 				-
	7		¥	5	4 <u>357</u> H	3	2	1		12		E 10 35TH	ᅴᇍᄫ	1 1	HD1 4	3	-
9 34TH	10		8	12	13	14	15	- 16	14	15 134TH	16	의 17 18	H B B		Hon 4	the second second second second second second second second second second second second second second second se	SNIOLDA
24	23 33RD	22	EZ	21	20	19	18	17	21	<u>20</u>	33RD	₽ "₽	<u> </u>	29	H 32	T 34 35	36 0
25 H	26	27	T	28	29 🖉	30 32ND	31	32	22	10x	- seite	42 1	-)) 27		30 31	134 35 134 35 133 12	36 Q ₹ 0
41 N 31ST	40	39	9	$\overline{\mathbf{M}}$	1 36	34		33	31ST 46		43		41	40	1 39		
42 43	3 50TH	44	14	38 24			46 5	47	N.W.	[≥] 47	зотн	49	<u> 문 ST ⁵⁰</u>		5	38 52	15
55	54 ¥	5	1000	<u></u>	<u> </u> ≌b	45		48	60	59	58	57	291				
29TH 56	57			52 51	50 10 49	59	60	61	29TH			<u>ST 64</u> 73	65			67 61 0 6	~
; <u> </u>		28TI		5	66 2		+	+	61	02	/4		72 28TH			<u> </u>	<u> </u>
73 7	2 71	70	69	68 67	z z	65 27TH			4			PAR	T 5 A	DJOINS			
<u>├</u>	<u>0</u>		26	ᅖᆛ	74	75	76 77	7 78									
00	8 E 87 Z	86	85	0 8422 83	82		80										
	1 92	ц С			93	94 23RD	95	24TH 96	1								
1097/	06 105	104 - - -	103	102 10	22ND 11	99 1 118	98 ++-119	97 120	н								
8 110 1	11 112	113 21ST	114	115 11	5	123 TER	122	121	1								
137	136	135g	134	133 13	124 2 _NW	125 21ST	126	127	1			5	CALE IN I	FEET			
		33	, , 4	1.33 (3	131	215 130 20T	129	128			0	10	20	2000		900	
		PA	RT	5 AD	JOINS	2017										-	
										BLOC	K NUMBER		LEGEN	D		25	ŗ
,											r NUMBER T NUMBER					25	∽∕
										TRACT	T BOUNDA	RIES				G	-
										U.S. DI	EPARTMEN		MMERCE	al loc 41	05 70		~

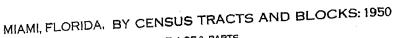
U.S. DEPARTMENT OF COMMERCE, BUREAU OF THE CENSUS

MIAMI, FLORIDA, BY CENSUS TRACTS AND BLOCKS: 1950 PART 3 OF 9 PARTS

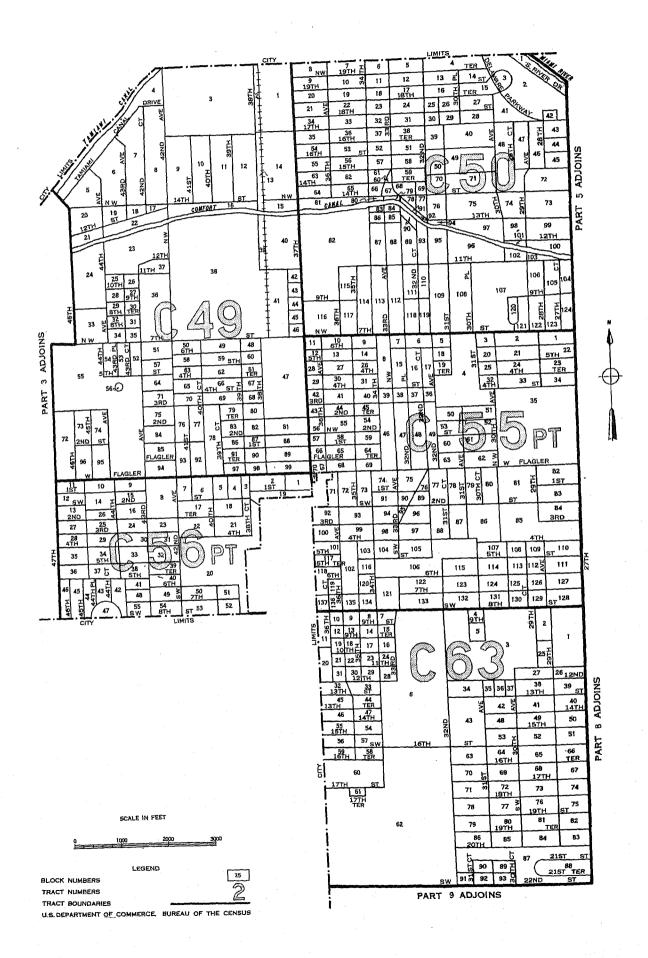


SCALE IN FEET

TRACT BOUNDARIES U.S. DEPARTMENT OF COMMERCE, BUREAU OF THE CENSUS

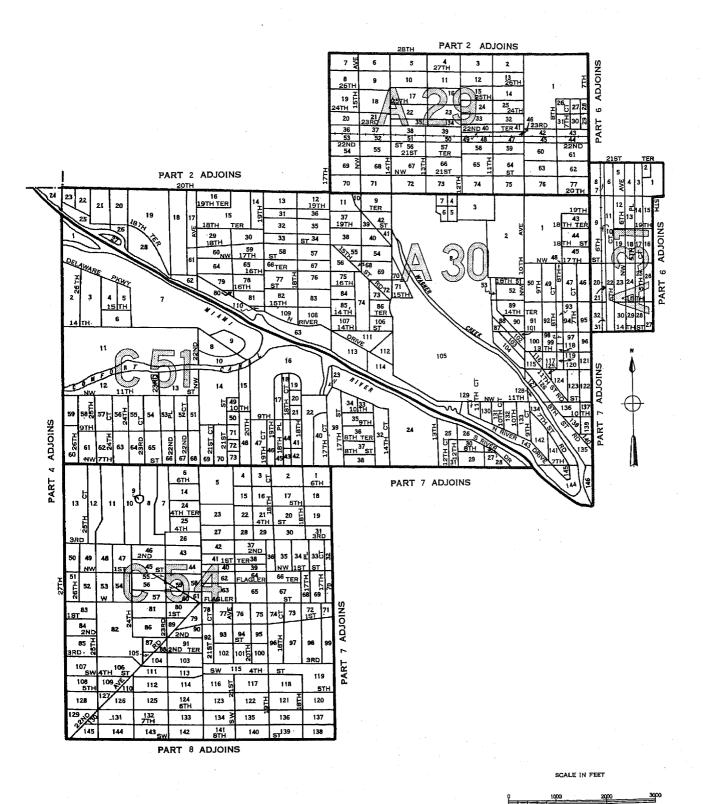


PART 4 OF 9 PARTS



MIAMI, FLORIDA, BY CENSUS TRACTS AND BLOCKS: 1950

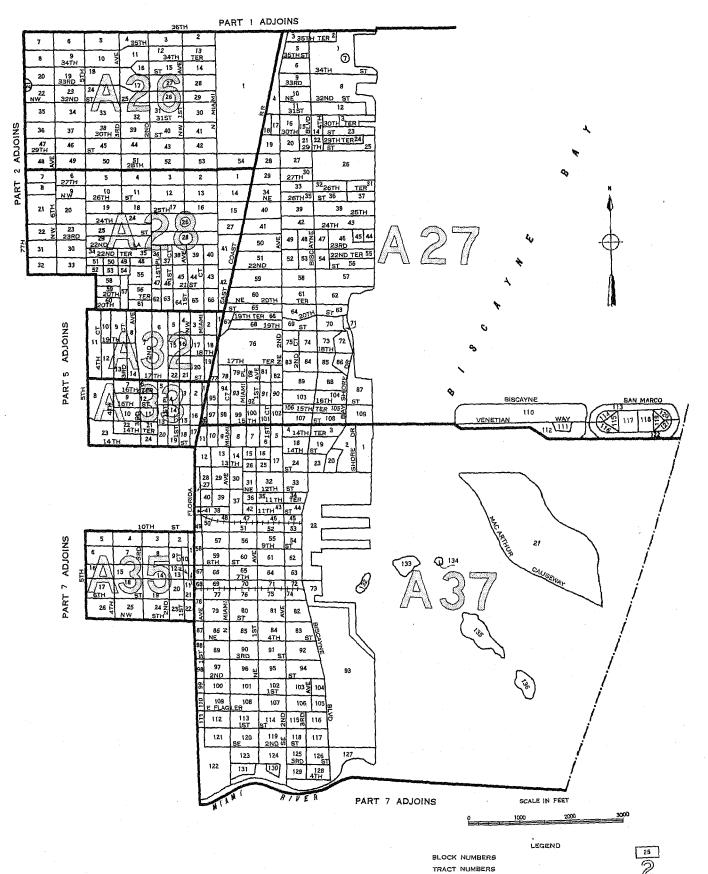
PART 5 OF 9 PARTS



BLOCK NUMBERS
TRACT NUMBERS
TRACT BOUNDARIES
U.S. DEPARTMENT OF COMMERCE. BUREAU OF THE CENSUS

LEGEND

MIAMI, FLORIDA, BY CENSUS TRACTS AND BLOCKS: 1950 PART 6 OF 9 PARTS



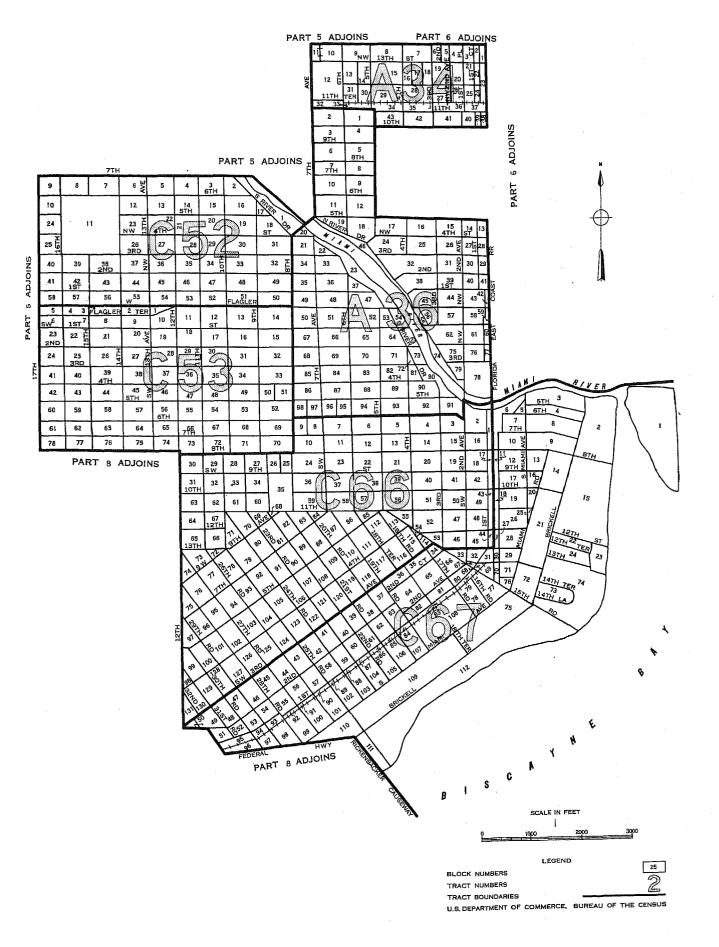
2

U.S. DEPARTMENT OF COMMERCE, BUREAU OF THE CENSUS

TRACT BOUNDARIES

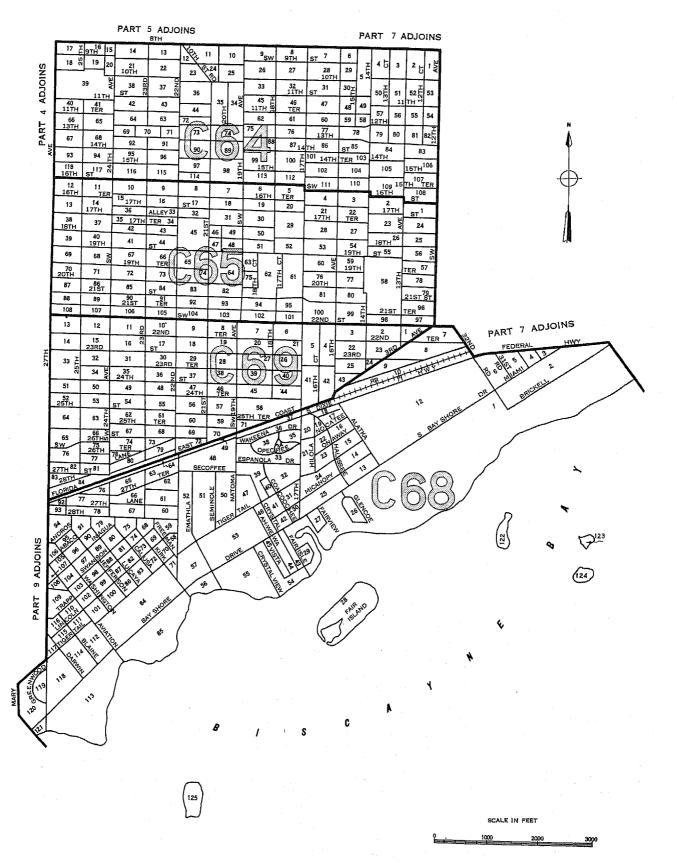
MIAMI, FLORIDA, BY CENSUS TRACTS AND BLOCKS: 1950

PART 7 OF 9 PARTS



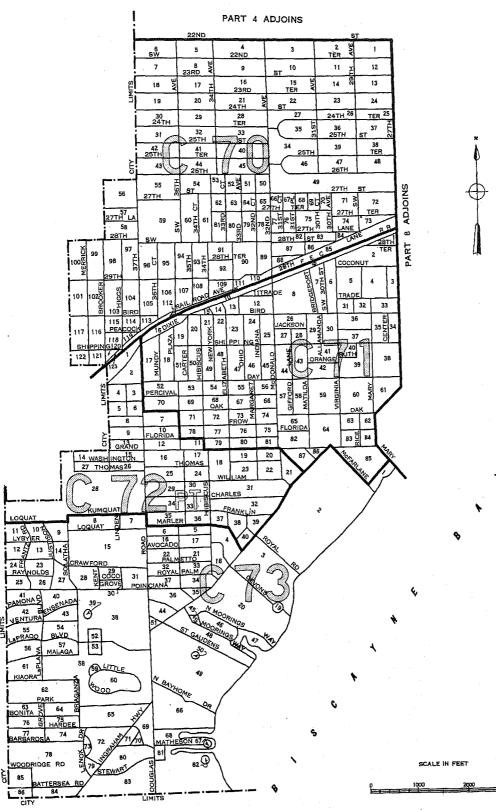
MIAMI, FLORIDA, BY CENSUS TRACTS AND BLOCKS: 1950

PART 8 OF 9 PARTS





U.S. DEPARTMENT OF COMMERCE, BUREAU OF THE CENSUS




LEGEND BLOCK NUMBERS 25 TRACT NUMBERS 2 TRACT BOUNDARIES U.S. DEPARTMENT OF COMMERCE, BUREAU OF THE CENSUS Roger (Stringer

H-E112

1950 UNITED STATES CENSUS OF HOUSING

U.S. DEPARTMENT OF COMMERCE . BUREAU OF THE CENSUS



MILWAUKEE, WIS. BLOCK STATISTICS

U. S. CENSUS OF HOUSING: 1950

Volume

I General Characteristics

II Nonfarm Housing Characteristics

III Farm Housing Characteristics

IV Residential Financing

V Block Statistics

Housing statistics for census tracts are to be included in the Population reports on census tracts.

U. S. CENSUS OF POPULATION: 1950

Volume

I Number of Inhabitants

II Characteristics of the Population

Succeeding volumes will cover the following subjects:

Census Tracts, Nativity and Parentage, Nonwhite Population by Race, Persons of Spanish Surname, Institutional Population, Differential Fertility, Labor Force Characteristics, Occupation, Industry, Income, Internal Migration, Education, Characteristics of Families and Households.

11

UNITED STATES CENSUS of HOUSING : 1950

U.S. DEPARTMENT OF COMMERCE CHARLES SAWYER, Secretary BUREAU OF THE CENSUS ROY V. PEEL, Director



BLOCK STATISTICS

MILWAUKEE WISCONSIN

Prepared under the supervision of


Howard G. Brunsman, Chief

Population and Housing Division

1950 HOUSING CENSUS REPORT VOLUME V, PART 112

UNITED STATES GOVERNMENT PRINTING OFFICE 1952

BLOCKS · CENSUS TRACTS





BUREAU OF THE CENSUS

ROY V. PEEL, Director

A. Ross Eckler, Deputy Director Howard C. Grieves, Assistant Director Conrad Taeuber, Assistant Director Morris H. Hansen, Assistant Director for Statistical Standards Robert Y. Phillips, Assistant Director for Operations Calvert L. Dedrick, Coordinator, International Statistics FRANK R. Wilson, Information Assistant to the Director

Population and Housing Division-

HOWARD G. BRUNSMAN, Chief WAYNE F. DAUGHERTY, Assistant Chief for Housing ROBERT B. VOIGHT, Assistant Chief for Operations HENRY S. SHRYOCK, Jr., Assistant Chief for Population EDWIN D. GOLDFIELD, Program Coordinator

Quality and Equipment Statistics—Robert C. Hamer, Chief Inventory Statistics—Carl A. S. Coan, Chief Developmental Programs—J. Hugh Rose, Chief Residential Financing—Junia H. Honnold, Chief Territories and Possessions—Joel Williams, Chief Statistical Sampling—Joseph Steinberg, Chief Statistical Procedure—Morton A. Meyer, Chief Processing Operations—Milton D. Lieberman, Chief

Administrative Service Division—WALTER L. KEHRES, Chief Agriculture Division—RAY HURLEY, Chief Budget Officer—CHARLES H. ALEXANDER Business Division—HARVEY KAILIN, Acting Chief Field Division—Lowell T. GALT, Chief Foreign Trade Division—J. EDWARD ELY, Chief Geography Division—CLARENCE E. BATSCHELET, Chief Governments Division—ALLEN D. MANVEL, Chief Industry Division—MAXWELL R. CONKLIN, Chief Machine Tabulation Division—C. F. VAN AKEN, Chief Personnel Division—HELEN D. ALMON, Chief

SUGGESTED IDENTIFICATION

U. S. Bureau of the Census. U. S. Census of Housing: 1950. Vol. V, Block Statistics, Part 112. U. S. Government Printing Office, Washington, D. C., 1952.

For sale by the Superintendent of Documents, U. S. Government Printing Office, Washington 25, D. C., or any of the Field Offices of the Department of Commerce - Price 40 cents

PREFACE

This report presents statistics on characteristics of dwelling units by blocks for the city. The tabulations are based on data from the 1950 Census of Housing, taken as of April 1, 1950. Authorization for the 1950 Census of Housing as part of the Seventeenth Decennial Census was provided by the Housing Act of 1949, approved July 15, 1949.

The major portion of the information compiled from the 1950 Census of Housing appears in Volume I, General Characteristics; Volume II, Nonfarm Housing Characteristics; Volume IV, Residential Financing; and Volume V, Block Statistics. Volume V consists of separate reports, issued as bulletins for each of the 209 cities which in 1940 or in a subsequent census had a population of 50,000 or more. These reports will not be bound into a single publication.

The subjects covered in both the 1950 and 1940 reports on characteristics of dwelling units by blocks are substantially similar.

This report was prepared under the direction of Howard G. Brunsman, Chief, Population and Housing Division, and Wayne F. Daugherty, Assistant Chief for Housing. Robert C. Hamer, Chief, Quality and Equipment Statistics Section, was in charge of coordinating the content and the format of the report with assistance from Carl A. S. Coan, Chief, Inventory Statistics Section; Floyd D. McNaughton, Chief, Equipment and Facilities Unit; Beulah Washabaugh, Chief, Tenure and Vacancy Unit; and Walter A. Hines. The compilation of the statistics was under the supervision of Robert B. Voight, Assistant Chief for Operations.

The collection of the information on which these statistics are based was under the supervision of Lowell T. Galt, Chief, Field Division. The geographic work, including the assignment of all block numbers and the preparation of maps, was under the supervision of Clarence E. Batschelet, Chief, Geography Division. The data were tabulated under the supervision of C. F. Van Aken, Chief, Machine Tabulation Division.

v

May 1952,

MILWAUKEE, WIS.

CONTENTS

INTRODUCTION

	Page	•	Page
General		Definitions and explanationsContinued	
Related reports	1	Condition and plumbing facilities	. 2
Census tracts	1	Persons per room	
Use of data	1	Color of occupants	. 2
Comparability with 1940 Housing Census data		Contract monthly rent.	
Definitions and explanations	1	Value of one-dwelling-unit structures	. 2
Dwelling unit		Number reporting	
Occupancy and tenure		Block identification	

TABLES

	Page
Table 1.—Characteristics of housing for the city: 1950	3
Table 2.—Characteristics of housing by census tracts: 1950	
Table 3.—Characteristics of housing for census tracts, by blocks: 1950	6

Map of city, by blocks, appears following last page of tables.

٧I

BLOCK STATISTICS

INTRODUCTION

GENERAL

Yolume V of the Reports on Housing consists of a separate report for each of the 209 cities which in 1940, or in a subsequent census prior to 1950, had a population of 50,000 or more. Each report presents for the city, by blocks, tabulations for a limited number of subjects obtained in the Census of Housing. The subjects in these reports are similar to those in the block statistics supplements to Volume I of the reports of the 1940 Census of Housing. The subjects in this report present the number of dwelling units classified by occupancy and tenure, condition and plumbing facilities, persons per room, color of occupants, average contract monthly rent of renter-occupied and selected vacant mits, and the average value of one-dwelling-unit owner-occupied and selected vacant structures. In table 1, the statistics for these subjects are summarized for the city. Table 2 contains the statistics for census tracts. In table 3, the data are presented by blocks within census tracts. Maps identifying the location of each block and the census tract boundaries are a part of this report.

Related reports.—Related statistics for this city are contained in the Reports on Housing, Volume I, General Characteristics; and in the Reports on Population, Volume I, Number of Inhabitants, and Volume II, Characteristics of the Population.

The Reports on Housing for each State in Volume I present data on the characteristics of dwelling units for the State by residence (urban, rural nonfarm, and rural farm), for standard metropolitan arens, urbanized areas, counties, for urban places, places of 1,000 to 2,500 inhabitants, and rural-nonfarm and ruralfarm dwelling units for each county. Each report includes the following subjects : occupancy, tenure, race of occupants, type of structure, year built, condition and plumbing facilities, water supply, toilet and bathing facilities, number of rooms, number of persons, persons per room, electric lighting, heating equipment, heating and cooking fuels, refrigeration equipment, kitchen sink, nadio, television, and, for nonfarm units, the contract monthly rent, gross monthly rent, and value of one-dwelling-unit structures.

Volume I of the Reports on Population shows the 1950 population of each county and of each minor civil division within the county. It also contains figures for each incorporated place, for each unincorporated place with 1,000 or more inhabitants, and for incorporated places of 5,000 or more by wards. A special series of tables presents data for each urbanized area giving the incorporated places and portions of minor civil divisions within it.

Volume II of the 1950 Population Reports contains statistics in the general characteristics of the population. Chapter A of this volume repeats the figures on number of inhabitants as shown in Volume I; Chapter B presents demographic, economic, and social characteristics of the population; and Chapter C gives more detailed cross-classifications for States and large cities and standard metropolitan areas.

Census tracts.—Census tracts are small areas into which certain large cities have been subdivided for statistical and local administrative purposes. In most cases the tracts are permamently established, so that comparison may be made from census to census. The boundaries of tracts are established so as to include aproximately equal numbers of inhabitants or equal areas; and each tract is designed to represent an area that is fairly homogeneous in population characteristics. Although the tracted areas of some cities extend into the suburbs, the data shown in this report are restricted to the tracts within the corporate limits of the city.

Use of data .- The tabulation of housing characteristics for areas as small as city blocks provides descriptive material of considerable value for technical studies of housing in the city. The statistics will be useful in compiling totals for special types of areas that may be defined to meet the requirements of individual investigators. Users of the data should bear in mind that in practically all cases the data for a given block represent the work of only one enumerator. Consequently, housing characteristics for blocks are subject to a wider margin of error than is to be expected in the figures for tracts or wards which represent returns made by a number of enumerators. Misinterpretation of instructions by one enumerator may cause a significant bias in the statistics for a block even though it may have a negligible effect upon the figures for larger areas. In particular, the enumeration of "condition" depended to a considerable extent upon the judgment of the individual enumerator. Also, failure to indicate the correct block number for a significant number of dwelling units may introduce errors into the block data.

Comparability with 1940 Housing Census data.—In the 1940 Census of Housing, reports entitled "Block Statistics" were issued as supplements to the first series of Housing bulletins. These supplements consisted of separate reports for each of the 191 cities which had 50,000 inhabitants or more in 1930.

• In the 1950 reports, the block numbers used are different, in most cases, from those used in the 1940 reports. Therefore, to compare 1940 and 1950 data for a given block, it is necessary to locate the block on the maps to obtain the corresponding 1940 and 1950 block numbers.

The subjects in both the 1940 and 1950 reports are substantially similar. However, data on number of structures, year built, and mortgage status have been omitted from the 1950 report. Furthermore, in the 1940 reports average contract or estimated monthly rent was reported for all dwelling units while in 1950 average contract monthly rent is reported for some, and average value for other, dwelling units.

DEFINITIONS AND EXPLANATIONS

More detailed and complete definitions are presented in Volume I of the Housing Reports.

Dwelling unit.—In general, a dwelling unit is a group of rooms or a single room, occupied or intended for occupancy as separate living quarters, by a family or other group of persons living together or by a person living alone.

A group of rooms, occupied or intended for occupancy as separate living quarters, is a dwelling unit if it has separate cooking equipment or a separate entrance. A single room, occupied or intended for occupancy as separate living quarters, is a dwelling unit if it has separate cooking equipment or if it constitutes the only living quarters in the structure. Also, each apartment in a regular apartment house is a dwelling unit even though it may not have separate cooking equipment. Excluded from the dwelling unit count are large rooming houses, institutions, domitories, and transient hotels and tourists courts.

In the 1940 Census, a dwelling unit was defined as the living quarters occupied or intended for occupancy by one household.

1

A household consisted of a family or other group of persons living together with common housekeeping arrangements, or a person living entirely alone. However, the enumerator was not explicitly instructed to define rooms as dwelling units on the basis of cooking equipment or separate entrance.

The number of dwelling units in the 1950 Census may be regarded as comparable with the number of dwelling units in the 1940 Census. Some living quarters may have been classified as separate dwelling units in the one census and not in the other. Further, in the 1950 Census, living quarters with five or more lodgers were not tabulated as dwelling units; generally, such quarters were included in the 1940 dwelling unit ccunt. However, the net effect of these changes is probably small.

Occupancy and tenure.—Dwelling units are classified by occupancy and tenure into four groups: owner-occupied; renteroccupied; vacant nonseasonal not dilapidated, for rent or sale; and other vacant and nonresident. A dwelling unit is classified as owner-occupied if it was owned wholly or in part by the head of the household or by some related member of his family living in the dwelling unit. All other occupied units are classified as renter-occupied whether or not cash rent was actually paid for living quarters. Rent-free units and living accommodations received in payment for services performed are thus included with the renter-occupied units.

A dwelling unit is considered vacant if no persons are living in it at the time of enumeration. New units not yet occupied were enumerated as vacant dwelling units if construction had proceeded to the extent that all the exterior windows and doors were installed and final usable floors were in place. The classification "Vacant nonseasonal not dilapidated, for rent or sale" is descriptive of the vacant dwelling units reported in this classification. "Other vacant and nonresident" units include all dilapidated and seasonal vacant units as well as the not dilapidated units which were not for rent or sale.

Because of changes in enumeration procedures, the counts of total vacant units in 1940 and 1950 are not strictly comparable. In 1940, vacant units were enumerated if they were habitable; units uninhabitable and beyond repair were excluded from the enumeration. In 1950, units were included regardless of condition if they were intended for occupancy as living quarters. Therefore, no comparison should be made between the data on "vacant nonseasonal not dilapidated, for rent or sale" units from the 1950 Census and data in the 1940 Census reports.

In both censuses, dwelling units occupied entirely by nonresidents were included with vacant units not for rent or sale. Trailers, tents, houseboats, and railroad cars which were vacant were excluded from the dwelling unit inventory in both 1950 and 1940.

Condition and plumbing facilities.—Data on condition of a dwelling unit are shown in combination with data for selected plumbing facilities and are, therefore, limited to units for which both condition and plumbing facilities are reported. Plumbing facilities include water supply, toilet facilities, and bathing facilities.

The category "with private bath" includes those dwelling units reported with both a flush toilet and a bathtub or shower inside the structure for the exclusive use of the occupants of the unit. The category "no private bath" includes those dwelling units not having private flush toilet or not having private bathing facilities. The "no running water" category includes units with only piped running water outside the structure or with only other sources such as a hand pump.

A dwelling unit is "dilapidated" when it is run-down or neglected, or is of inadequate original construction, so that it does not provide adequate shelter or protection against the elements or it endangers the safety of the occupants.

Persons per room.—The number of persons per room has been computed for each occupied dwelling unit by dividing the number of persons in the dwelling unit by the number of rooms in the dwelling unit. All persons enumerated in the Population Census as members of the household (including lodgers, servants, and other nonrelated persons) are counted in determining the number of persons that occupy the dwelling unit. The number of rooms in the dwelling unit includes all rooms available for living quarters throughout the year. Not counted as rooms are bathrooms, closets, pantries, halls, screened porches, and unfinished rooms in the basement and attic.

Color of occupants.—Occupied dwelling units are classified by color of head of household according to the definition used in the 1950 Census of Population. The group designated as "nonwhite" consists of Negroes, Indians, Japanese, Chinese, and other nonwhite races. Persons who are not definitely Indian or of other nonwhite race are classified as white.

Contract monthly rent.—Contract monthly rent is the rent, at the time of enumeration, contracted for by the renter regardless of whether it includes furniture, heating fuel, electricity, cooking fuel, water, or personal services.

Monthly rent for vacant dwelling units is the amount asked for the dwelling unit at the time of enumeration. The average monthly rent relates to renter-occupied dwelling units and vacant nonseasonal not dilapidated units for rent. Dwelling units which are occupied "rent-free" are not included with the units reporting rent.

Value of one-dwelling-unit structures.—Average value is shown for owner-occupied dwelling units and vacant nonseasonal not dilapidated units which are for sale only. Value is shown only if the unit is in a one-dwelling-unit structure without business and if it is the only dwelling unit included in the property. The value represents the amount for which the owner estimates that the property, including such land as belongs with it, would sell under ordinary conditions and not at a forced sale. For vacant units, value is the sale price asked by the owner.

Number reporting.—Occupancy and tenure are reported for all dwelling units, and color of occupants is reported for all occupied units. The corresponding distributions for these subjects in table 1 are based on all dwelling units and on occupied units, respectively. For all other subjects, the distributions are based on the units for which the specific characteristics are reported, that is, the "Number reporting."

The number of dwelling units for which the enumerator obtained no report on a particular item is shown for the city totals only; however, the number "not reported" can easily be derived for each area in tables 2 and 3 by subtracting the number reporting from the total number of dwelling units (or total occupied).

Block identification.—A map or series of maps is included in this report showing block numbers for each block, number and letter designations for tracts, and the names of principal streets.

Blocks are identified by serial numbers, a separate series of numbers being used for each tract. Thus, the location of each block for which data are presented in table 3 may be determined by referring to the tract and block number shown on the map. Similarly, data for a specific block may be located in the table by reference to the map for identification numbers of the tract and block.

If no dwelling units are reported for a block, the block number is not listed in table 3, although it is shown on the map. Dwelling units for which the block number was not reported are indicated in the table by the symbol "NR." Detailed data are no: shown for such dwelling units, nor for blocks containing fewer than three dwelling units. Average monthly rent is not shown when the monthly rent was reported for fewer than three dwelling units. Average value is not shown when the value of onedwelling-unit properties was reported for fewer than three dwelling units. All dwelling units are included, however, in the statistics for the city and for each tract.

Table 1.—CHARACTERISTICS OF HOUSING FOR THE CITY: 1950

Subject	Number	Percent	Subject	Number	Percent
OCCUPANCY AND TENURE All dwelling units Owner occupied Renter occupied Vacant nonseesonal not dilapidated, for rent or sale Other vacant and nonresident	79,945 105,789 1,753	100.0 42.3 56.0 0.9 0.8	PERSONS PER ROOM Occupied dwelling units Number reporting 1.50 or less 1.51 or moro Not reported	183,773 178,054 5,719	100.0 96.9 3.1
CONDITION AND PLUMBING FACILITIES All dwelling units	188,926 185,103 154,792 22,342 7,969 3,823 30,311	 100.0 83.6 12.1 4.3 16.4	CONTRACT MONTHLY RENT Renter-occupied, and vacant nonseasonal not dilap- idated units, for rent—Number reporting	103,109 4,732,563 45.90	· ···
No private bath or dilapidated COLOR OF OCCUPANTS Occupied dwelling units	185,734	100.0 97.4 2.6	VALUE OF ONE-DWELLING-UNIT STRUCTURES Owner-occupied, ¹ and vacant nonseasonal not dilap- idated units, for sale only—Number reporting Total value or sale pricedollars Average valuedollars	42,622 469,451,400 11,014	···· ···

¹Restricted to 1-dwelling-unit properties.

Table 2.- CHARACTERISTICS OF HOUSING BY CENSUS TRACTS: 1950

			z units by and tenure	occupancy		by co	welling uni ndition an ping facilit	d	Oc	cupied dwe	lling un	iits		ct monthly rent ¹	Value! of c unit s	ne—dwelling— tructures
Census tract				Vacant non- season al	Other		No	No run-		Persons roor		Occu-	, i	Average		Average
	Total	Owner occupied	Renter occupied	not dilap., for rent or sale	and non- resident	Number reporting	private bath or dilap.	ning water or dilap.	Total	Number reporting	1.51 or more	pied by non-' white	Number reporting	monthly rent . (dollars)	Number reporting	value (dollars)
TOTAL	188926	79945	105789	1753	1439	185103	30311	7969	185734				103109	4 5,9 0	4 2622	11,014
1234 5678 90	$\begin{array}{r} 490\\ 1244\\ 2086\\ 17265\\ 1488\\ 1488\\ 1447\\ 1055\\ 1257\\ 1486\\ 1486\\ \end{array}$	67 334 1533 223 151 195 303 284 480	418 1186 2018 1547 1641 1278 1208 737 954 985	107 1275 1235 28 110	4 15 7 11 8 36 19 7 8 11	477 1189 2035 1646 1855 1455 1420 1035 1234 1467	269 685 360 464 365 582 845 417 169 148	86 401 110 92 118 308 113 29 30	485 1219 2052 1700 1864 1429 1403 1040 1238 1465	478 1201 2010 1668 1833 1414 1383 1033 1226 1450	38760 21260 11232 1327 3530 30	18 4 1 2 16 3	392 1140 1399360 1399360 1288 1288 1288 1288 1288 1288 129 128 129 129 129 129 129 129 129 129 129 129	2911 4480 6304 7463 5541 3970 3030 5146 4914	9167143249 77443249 119	6.611 25.500 22.658 11.573 8.715 6.290 6.610 8.698 9.680
11234 1134 1156 117 119 20	1049 10263 1363 1073 488 591 1325 768 583	260 670 574 562 3199 103 103 425	770 342 777 499 164 471 290 1192 711 544	5749 38359 195	14 7 8 3 13 15 6 9	10221014135010624855692921299744570	15 55 55 135 1334 5479 268	54 12 10 51 204 72 22 22	1030101213514835703001295753569	1 0 1 1 9 9 5 1 3 3 5 1 0 4 1 4 7 6 5 5 4 2 9 4 1 2 6 9 7 4 1 5 6 6	8 6 7 1 120 17 209 117 40	3 8 3 13 138	720 3130 4922 1420 2799 1420 2799 11695 539	7872 7895 5942 5761 8797 4580 4844 4456 3873 3878	181 470 276 278 245 40 32 10 2	21.570 18.075 11.550 12.959 7.835 6.656 11.460
12745 828745 8288 8890 8890	969 1051 2800 1562 1716 1048 919 945 1290 921	153 2699 1866 314 307 257 217 162	809 7653 1368 1413 723 603 683 1058 739	26 128 19 7 4 16 3	5 116 58 4 5 4 9 17	9239 10539 12536 15638 10928 10928 12638 9928 12638 9928 1284 188	480 271 595 272 243 243 563 33	317 75 243 180 64 66 103 69 295 116	962 1034 2762 1549 1037 910 940 1275 901	940 1027 2722 1528 1661 1027 906 929 1250 837	73 51 378 174 105 20 27 118 90	45 14 7 4 3 26	7322 752202 123202 123202 13515 1035 1035	3 411 3 696 4 7 64 4 7 70 5 1.32 3 5.93 4 8.06 3 4 8.05 3 5.97 3 8.95	44 61 47 322 108 103 35 35	6.840 6.170 7.8123 8.526 6.487 6.328 7.305
12 33 34 35 56 35 57 89 39 4	611 1108 1004 929 1254 18175 1097 1150 865	162 377 351 249 344 531 400 360 414 308	436 709 638 6660 12693 725 724 554	47778 9738	9587249943	6003 19036 2090120 1275839 1275839 11357 857	163 223 303 376 577 573 159 239 176	66 18 168 49 186 307 223 13 88 20	598 1086 989 1234 1794 1259 1085 1138 862	596 1088 988 12772 1238 1082 1082 1132 859	54 328 24 501 403 100 250 30	24 40 416	429 689 617 8644 12245 696 706 547	3 8.58 4 0.223 3 7.79 3 7.79 9 9.02 4 17.72 5 1 5 7.51	42 142 143 67 1026 176 194 155 116	7:1 4 5 8:490 7:0 4 1 8:350 4 7:2 5 5 9:2 5 9:4 6 2 7:4 6 2 7:4 6 2 7:0 6 8
412 423 445 45 45 45 45 45 45 45 45 50	924 1178 1318 1334 819 868 1736 1440 1031 1108	258 1727 2211 2811 297 652 579 4637 447	$\begin{array}{r} 6 & 3 & 9 \\ 9 & 9 & 9 & 7 \\ 1 & 0 & 6 & 6 \\ 1 & 1 & 0 & 9 \\ 5 & 5 & 5 & 6 \\ 1 & 0 & 6 & 9 \\ 8 & 5 & 0 & 5 & 5 \\ 6 & 3 & 5 \\ 6 & 3 & 5 \end{array}$	14 4 14 8 5 8 8 4 6 11	1516 162777 15	908 1284 1304 1308 1308 1308 1698 1375 1098	194 4078 533 113 158 276 105 83 100	22 406 99 356 209 1956 209	897 11693 1320 8133 1723 1729 10182 1082	879 11579 13077 8077 8430 13900 13900 10078	25 63 75 10 123 198	3 9 1 4	634 953 1095 516 542 1045 827 541 629	4 1.60 4 8.31 5 1.85 5 2.37 4 0.57 4 0.57 4 0.57 4 0.57	77 61 79 64 108 91 231 182 169 135	8.019 8.6881 7.881 10.834 7.2828 8.557 8.911 8.29 6.29

 SO
 | 1108 || 447 | 635 |
 11 |
 15 |
 1098 |
 100 |
 15

 ¹For renter - occupied dwelling units and vacant nonseasonal not dilapidated units, for rent.
 *For owner - occupied dwelling units and vacant nonseasonal not dilapidated units, for sale only.

Table 2.--CHARACTERISTICS OF HOUSING BY CENSUS TRACTS: 1950-Con.

			g units by and tenure	occupancy	-	by co	welling un ondition au	ad	Oc	ccupied dw	elling un	its	Contra	act monthly rent ¹		one – d welling – structures
Census tract			1	Vacant	Other	prairie -	No	No run-		Person roo		Occu-		Average		Antonia
LIACI	Total	Owner occupied	Renter occupied	season al not dilap., for rent or sale	vacant and non- resident	Number reporting	private bath or dilap.	ning water or dilap.	Total	Number reporting	1,51 or more	pied by non- white	Number reporting	monthly rent (dollars)	Number reporting	Average value (dollars)
51234 5555 5555 557 890	1102 1489 1104 847 1135 1026 1058 1058 1045 1639	4331 432 4353 3642 378 4778 5480 5460 680	6419 5330 6530 6539 6539 756 6397 938	139 610 436 54 4	11 8 7 3 9 2 6 6 4 17	1093 1456 1086 823 1088 981 1042 1025 1620	1017 239 107 239 107 297 102 207 182 162	92 304 10 40 306 55	1078 1472 1091 786 834 1130 1014 1047 1037 1618	1072 1463 1070 784 1236 1025 1042 1025 1610	1582169484 12122189484 2	139 69 1	6310 8110 5200 4200 4420 6239 4523 5528 5528	439.58 439.58 459.58 459.65 375.51 376.53 45.09 357.53 75.09 357.53 45.09 35.43	14391488 18591 1847 14463 14463 14463 14463 144 8 4 8	8,555 7,623 7,507 8,141 9,150 7,153 7,153 7,153 10,943 7,872 9,986
61 623 645 667 669 70	1389114716601978142313751282102411541457	571 512 777 919 656 705 688 464 470 469	808 626 861 1042 759 663 582 549 677 969	2 4 10 2 5 8 5 3 14	852 127 624 464 5	1368 1132 1618 1953 13957 1266 1016 1118 1419	82 91 185 73 71 37 74 148 241	17632 1102 1102 555 55	1379 1138 1638 1961 1415 1368 1270 1013 1147 1438	$1 371 \\ 1129 \\ 1625 \\ 1940 \\ 1381 \\ 1361 \\ 1265 \\ 1000 \\ 1132 \\ 1426$	21047542N2 112 113	19 7 81851	76475 8013 8014360 5866 5566 964	4 4.4 3 4 4.0 4 8 4 3.0 4 8 4 3.0 4 8 4 3.5 7 4 3.5 7 4 3.5 7 4 3.8 5 4 3 8 5 4 3 8 5 4 4 8 5	895 1558 1558 1558 1459 1459 1459 1459 1459 1459 1459 1459	8,775 8,604 1,0,061 8,946 8,946 0,900 9,399 8,392 9,168 8,895
71 72 74 756 778 778 789 80	1493 2031 1654 860 761 1247 1481 1213 1598 1936	515 344 433 328 253 540 664 613 899 1043	963 1657 1208 526 499 684 806 593 682 876	6 18 3 9 14 4 3 12 4	9 12 7 3 9 7 4 5 13	1472 1989 1594 846 1255 1458 1194 1586 1915	167 636 126 173 72 68 23 43 31	13 16 44 7 4 10 3 9 12	1478 20011 654 752 1224 1470 1206 1581 1919	14701987162874512201459119915671905	30 150 112 89 46 113 13 13	23 106 12 12 11 11	952 1596 1183 590 675 790 576 570 852	4715 52802 47802 48802 46897 46875 4675 4900 5310 5316	1522 1522 1522 1522 1522 1522 1522 1522	9771 13622 8971 7597 10794 10386 9805 11169 11121 10792
81 82 83 845 856 856 857 859 90	1465 1433 1075 2221 1271 1407 '784 1560 1660 1722	764 505 1366 609 732 437 1049 1152 896	689 685 560 830 657 339 473 487 801	7 5 7 13 5 18 7 29 15 16	5 7 3 1 2 7 2 0 1 9 6 9	$1447 \\ 1412 \\ 1063 \\ 2197 \\ 1265 \\ 1392 \\ 776 \\ 1544 \\ 1645 \\ 1706$	38 49 40 10 164 32 81 44 13	17 20 12 50 133 21 8 7	14531425105591259913599152291522916397	1439 13959 10591 121252 1252 14258 14288 14288 1684	80 1 3 5 9 4 8 5 9 4 8 5 0 1 2 1 2 1	2 1 1 9	6774 6776 86746 86428 66280 768 468 468 478	50.71 46.37 48.57 61.93 55.95 47.48 48.39 49.22 49.22 47.24 47.21	47778 837778 837778 837778 83778 8379 868977 8797 8797	11067107039939135171194711188107831078313097
91 - A 91 - B 92 93 - A 94 - B 95 95 95 97 98	1910	1124560110011528621382836501512550	644 215 6739 257 312 2926 2926 2926	9 22 15 9 7 129 3 4 10	16 7 10 74 10 3 6 3	1776 796 1785 1895 1126 1857 1435 989 815 1175	16 34 11 12 11 21 21 9 46	62 73 107 103 26	1768 775 1775 1891 1695 1428 993 808 1172	1747 767 1762 1881 1117 1688 1418 980 801 1163	1 1 1 1 1 1 1 1 1 1 1 1 1 1 1 1 1 1 1	1 2	5315 2614 2787 5787 5787 4281 4281	5353 6253 64537 64537 64537 64537 58655 8655 58655 5684 5684 5684 5684 56	7894 6999 13226 13226 1996	13,324 15,988 14,838 14,838 14,3207 13,010 13,010 14,316 14,510 13,010 14,16 14,16
99 100 101 102 103 104 105 106 107 108	733 1079 1193 937 1391 798 921 762 986 706	351 675 680 560 504 504 458 712 444	370 396 367 752 267 291 267 257 257	4 5 70 5 5 3 4	124 439638 41	705 1064 1184 927 1366 793 905 756 974 699	4 1 1 1 5 6 2 3 5 7 4 0	2 5 9 1 2 7 8 3 4	$\begin{array}{c} 721 \\ 1071 \\ 1184 \\ 927 \\ 1372 \\ 786 \\ 913 \\ 749 \\ 979 \\ 701 \end{array}$	710 1055 1177 921 1368 773 904 745 968 697	1234825187 1187	171 18111	3781 3781 3781 3781 3788 3859 8859 8859 8859 8859 8859 8859 88	6128 556429 554429 55429 5949 5949 51232 47433 4629 51232 451232 451232 451232 451232 451232 451232 45124	1496 496 3561 3566 485 56 555 555	1 2 4 0 7 1 2 4 6 9 3 1 3 4 4 3 1 1 5 2 2 6 5 1 1 5 1 7 5 1 5 1 9 3 1 5 1 6 1 2 9 7 5 5 9 7 5 5 9 7 5 9
109 110 111 112 113 114 115 116 117 118	104811621158131212308802481568156815471684	503 475 392 433 4433 48 198 88 572 572 737	534 682 753 862 835 631 159 978 902 935	22 8 6 8 4 1 7 11 1	9 3 5 11 39 27 11 5 11	10321140113712841208870244153614711662	103 116 204 556 556 102 475 246 321	203 266 257 26 57 26		1028114212581177822245154115151670	9213576318 2761528	2 3 10 3 2 4 1	518 661 743 8021 551 9679 913	4 3.4 6 4 8.8 4 4 5.0 5 4 0.8 8 3 1.6 6 3 2.9 7 3 6.3 5 3 8.5 9 3 6.7 7	224 1555 1468 2821 2821 2821 255 355	80992 1937 7437 6592 6592 5928 5928 5928 5928 84 85 84 84 84 84 84 84 84 84 84 84 84 84 84
119 120 121 122 123 124 125 126 127 128 129	1023 1077 755 1749 1322 1511 1401 1263 1601 1375	487 611 433 878 620 630 531 496 640 664	527 461 314 861 684 863 852 932 690	3 1 2 5 7 5 8 10 13 10	6 4 5 11 13 10 6 16 11	100010687501718131114571371125015551355	1 2 1 57 2 16 3 2 3 5 4 17 5 4 6 4 5 8 5 8 5 8 5 8 5 8 5 8 5 8 5 8 5 8 5 8	2 5 22 16 97 66 92 124	747 1739 1304 1493 1383 1247 1572	1004 745 1729 11478 1378 1243 12554 13554 1345	884488 880488	1 1 2 3 2	511 447 296 833 664 844 835 733 904 672	4 1.9 1 4 1.9 1 4 1.4 5 5 .9 5 7 5 .9 5 .9 5	259 263 269 263 269 269 269 267 253 267 2540 331	9,506 8,3224 9,5284 9,5884 7,3284 7,3284 7,3284 7,328 6,058 8,568
130 131 132 133 134 135	135 1135 1016 1468 999 1207 796 or renter - occ or owner - occ	65 511 444 646 440 663 512 aupied dwe	70 614 557 805 553 535 278 Illing units	2 9 11 4 1 3 and vacant	8 6 2 8 3	1 3 3 1 1 1 7 9 9 3 1 4 2 8 9 8 1 1 1 8 5 7 9 0 Pal not dilapid	53 458 295 558 299 77 33 dated unit	18 32 8 10 4	1001 1451 993 1198	134 1118 1000 1431 976 1173 784	7 7 2 5 7 0 0 2 1 2 1 2	1	67 590 550 794 533 505 261	30.43 32.37 35.89 32.92 32.73 42.02 42.25	35 143 125 211 142 344 330	6,914 7,828 9,076 7,761 7,965 9,570 10,298

For renter - occupied dwelling units and vacant nonseasonal not dispidated units, for rent. For owner - occupied dwelling units and vacant nonseasonal not dilapidated units, for sale only.

Table 2.-CHARACTERISTICS OF HOUSING BY CENSUS TRACTS: 1950-Con.

te a	A	all dwelling	units by c and tenure	occupancy		All d by co plumi	welling unit ndition and ing faciliti	8 1 85	Oco	supled dwe	lling uni	ts		ct monthly rent ¹	Value ⁴ of c unit s	one-dwelling- tructures
Census tract				Vacant non- seasonal	Other vacant		No	No run-		Persons roon		Occu-		Average		Average
	Total	Owner occupied	Renter occupied	not dilap., for rent or sale	and non- resident	Number reporting	private bath or dilap.	ning water or dilap.	Total	Number reporting	1.51 or more	pied by non- white	Number reporting	monthly rent (dollars)	Number reporting	value (dollars)
PARTICULAR DESIGNATION		-														
11338901 1333444234 1114445	1490 693 1069 934 656 713 1086 731 774	1 191 323 515 471 501 394 607 456 481	239 250 541 453 1017 466 269	22 6 8 10 5 47 2 5 11	38 3 5 7 8 4	147753768810629186227031079711764	6 54 217 208 334 18 30 50 32 7	3 14 17 25 21 4 21	1 4 3 0 5 3 6 5 8 5 1 0 5 6 9 2 4 6 0 2 7 1 1 1 0 7 3 7 2 0 7 7 0	1 4 2 1 5 2 9 6 7 0 1 0 5 3 9 1 9 5 9 6 7 0 4 1 0 5 9 7 1 8 7 6 1	15 8 14 25 30 8 47 25		227 197 344 525 446 99 305 460 259 281	5343 3926 3038 3545 3113 4623 4228 4510 4640 5290	1072 185 122 188 202 430 273 376 336 331	13.087 9.631 10.418 8.3776 7.854 10.202 10.136 9.887 10.824 11.926
1467 1448 1450 1552 1552 219 219	136313461152103210004202439512272121408	853 1052 642 603 1009 324 838 151 808	501 247 267 382 392 972 56 363 47 217	6 31 6 3 1 7 10 17 5 357	36 163 54 36 59 99 26	1344 1338 1137 996 991 19889 1211 211 1226	58 316 106 72 38 7 23 31 134	40 9 13 27 17 24 13 43	1354 1299 1133 1024 995 1980 1201 198 1025	1347 1292 1995 986 1947 377 1190 197 1019	5 12 11 14 47 19 22 22	1	486 237 253 363 381 957 52 335 44 552	$\begin{array}{c} 4 & 8.8 & 4 \\ 4 & 8.9 & 1 \\ 4 & 7.6 & 7 \\ 3 & 9.4 & 9 \\ 4 & 2.1 & 2 \\ 4 & 7.3 & 5 \\ 5 & 2.1 & 7 \\ 4 & 5.9 & 6 \\ 4 & 4.0 & 6 \\ 5 & 5.0 & 1 \end{array}$	610 881 564 341 311 866 282 458 131 637	10.88710.92711.29810.4499.93511.58514.10011.77010.14010.313
220 221 227	591 185 519	284 153 421	266 28 75	3 1 17	38 3 6	584 181 510	144 19 104	119 9 61	550 181 496	548 181 486	26 1 18		264 24 72	36.43 4820 44.06	244 129 378	9,410 11.679 10,189

¹For renter – occupied dwelling units and vacant nonseasonal not dilapidated units for rent. ⁴For owner – occupied dwelling units and vacant nonseasonal not dilapidated units, for sale only.

Table 3.-CHARACTERISTICS OF HOUSING FOR CENSUS TRACTS, BY BLOCKS: 1950

[Detailed statistics not shown for blocks containing fewer than 3 dwelling units, nor for dwelling units not allocated by blocks (designated by NR)]

		A		; units by c nd tenure	ecupancy	r .	by c	welling u ondition oing faci	and	Od	cupied dw	elling ur	its	Contr	ract monthly rent ¹	Value [‡] of unit	one-dwellin structures
Census tract	Block				Vacant non-	Other		No	No	-	Person				Average		
		Total	Owner occupied	Renter occupied	seasona not dilap.,	vacant and non- resident	Number reporting	private	running water or dilap.	Total	Number reporting		Occupied by non- white	Number reporting	monthly	Number reporting	Averago value (dollars)
1	122 34 155 156 117 189 20	56 504 91 335 210 5 2	41329232	52 48 17 23 3 18 48 6		1	55 50 1 4 30 35 20 5 6	47 20 11 39 5	21 5 86 4	569 49 315 320 50 6	56 49 14 9 30 321 50 6	6 6 3 1 7		49 48 117 202 327 43 5	39.78	2 1 1	
	216 278 290 312 352 356	2 17 65 9 40 45 1 2	2 12 9 6	15 53 9 31 36		3	17 64 9 39 42	12 50 35 31	7 31	17 65 9 40 42	17 65 9 39 41	3 4 1. 4	5	11 50 29 35	3345 2596 2787 2513 29.77	1 1 1	
	37 38 43 44 45 47	1 21 4 5 1 2 1	6 1	14 3 5	1		20 2 5	13 1 4	1	20 4 5	20 2 5	5		1.4 2 5	2 8.5 0 2 3.4 0	8	
8	1 2 3 4 6 7 8 0 11 2 12	273 184 96 11 60 3 19 1	5 3 3 1 2 1	265 169 46 10 58 18	1	2 12	271 181 95 45 11 60 3 18	128 153 92 44 25 17	124 124 26 21	270 172 95 46 11 60 3 19	270 171 95 44 11 59 18	80 28 13 23 9 11	3 2 2 2 2 2 2 2 2 2 2 2 2 2 2 2 2 2 2 2	262 159 44 10 57 17	4 6 9 7 3 8 0 3 3 6 9 0 4 4 2 0 3 4 7 0 4 2 5 6 3 0 0 5 9 7 6	1	
	1156 1156 1190 1190 1289 286	5 16 113 105 93 35 16 3	1 2 2 2 2 2 1	5 10 111 103 90 1 33 5 3	5 3		5 14 99 101 92 3 22 3 3	11 69 69 1 18 2	7 61 11 2	5 11 113 105 90 35 35 6 3	5 9 112 105 90 33 33 6 3	27 14 7	1 1 2 4	5 12 107 103 93 32 52	4 5.6 0 5 2.2 5 4 6.4 4 4 9.9 9 5 0.3 6 3 9.0 9 3 6.4 0		
	27 290 312 323 35 35 41	26 26 30 3 8 31 2 1 40	1 1 1	24 25 29 3 8 30		1	26 26 29 3 8 31	25 4 23	17	3 25 26 30 3 8 31	3 25 26 30 3 8 31	11 2 1 1	1	2 2 2 2 2 2 2 2 2 2 2 2 2 2 2 2 2 2 2	5 5 9 5 3 7 3 9 4 4 5 7 3 9 0 0 5 4 7 5 3 9 5 8		
	42	3	4	36			32 2	1		40 3	33 8			30 1	4 5.4 3		
3	1 2 3 4 5 6 7 8 10 11	12 635 235 224 69 126 253 182	331311814	12 55 229 101 220 67 118 227 247 178	23 1125	1 1 1	11 59 232 100 219 66 126 126 251 175	9 22 32 16 31 7 2 7 2	1 2 18 29 2 2 2 2	128 2023 12269 1248 2184 2182	1542 2010 21019 21019 2102 2102 2102 2450 12450 12450	1 3 8 4 0 9 2 3 3 8 3 3 8	8 2 8	125 2290 2127 207 1257 207 1207 255	55.50 55.540 55.540 559.79 598.46 598.46 598.495 588.955 5553	3 1 1	27,56
	12 13 14 15 17	106 126 289 196 84	2 1 5 2 4	104 120 278 187 80	1 5 7	4	104 124 285 178 84	12 32 70 13 24	7 12 4 5 7	106 121 284 189 84	105 119 282 179 84	4 17 35 4 5	5	102 119 278 178 80	57.57 48.59 55.42 122.75 48.51	1	• *
4	12 4 5 6 7 8 9 10 11 12	1 139 699 116 573 8	558757694 7	7 34 612 5 9 27 8 9 27 8 9 31	1 2	1	12 36 55 10 16 37 21 37	2 2 1 6	1	129 599 106 137 123	165996273 1312			340 162 867 17	8 0.0 0 9 2.1 7 6 4.0 1 6 9.3 3 1 7 3.5 0 1 2 5.2 5 8 1.0 7 6 3.2 8 7 8.5 2	514646571	32.40 7.37 17.16 31.25 32.83 21.80 10.71

For owner - occupied dwelling units and vacant nonseasonal not dilapidated units, for rent. For owner - occupied dwelling units and vacant nonseasonal not dilapidated units, for sale only.

Table 3.-CHARACTERISTICS OF HOUSING FOR CENSUS TRACTS, BY BLOCKS: 1950-Con.

		A	ll dwelling an	units by or id tenure	coupancy		by eq	welling u ndition a ing facil	ind	Öc	supied dwe	lling uni	ts		et monthly rent ¹	Value ¹ of o unit s	ne-dwelling tructures
Census tract	Block	Total	Owner occupied	Renter occupied	Vacant non- seasonal not dilap., for rent or sale	Other vacant and non- resident	Number reporting	No private bath or dilap.	No running water or dilap.	Total	Persons roor Number reporting	n	Occupied by non- white	Number reporting	Average monthly rent (dollars)	Number reporting	Average value (dollars)
4	13 14 15 17 18 19	12 14 49 139 262	7 5 11 2 9	5 8 38 11 7 250	1.3	1	11 14 45 11 9 254	2		12 139 149 189 259	11 13 48 13 8 254	1		4 36 8 7 240	14625 15512 7900 5712 9814 9690	5 3 4 1 3	3083 2500 1567 2633
	201223	365 99 96 73	9 4 7 4 4	361 91 88 67	2	1 2 1	325 95 94 73	31 59 31 2	87 39 10 2	365 98 92 71	359 96 92 70	30 9	1 2	247 88 88 64	82.46 58.27 67.30 92.57	1 3 2 1	1033
	24 35 27 28	16 244 61 131 1	6 13 4 12	10 228 53 116	122	2221	16 244 61 126	4 158 44 96	21 14 7	16 241 57 128	16 241 57 124	32 13 20	1	10 226 53 111	51.50 58.66 57.45 41.45	1 5 3	37.70 39.00
5	1 2 3 4 3 4 5 6 7 8 9 1 0	155 438 1352 145 157 1450 1450 1400 1537	346 237 1237 178 187	1200 12209 11555 1201 1201 12939	2 2 2 2 2 1	• 1 1	1522 1322 15723 11574 11946 13946	464 144 127 5755 126	193 82 134 41 11	1543892298 14347409816 11953	148 45 137 148 141 1087 1851 1851 133	87 83 83 8 77 8 8 8		1 299 1 299 1 299 1 52 1 209 2 4 1 209 2 8 1 200 2 8 1 200 2 1 br>200 2 1 200 2 200 2 200 2 200 2 200 2 200 2 200 2 200 2 200 2	4611 3748 4097 3468 4961 4788 5398 5094 4513 4788	9 5 5 1 1 3 9 5 2 4 3	10,20 5,20 10,31 11,20 8,50 15,750 15,750
	11 18 13	172 121 286	13 16 12	158 105 269	4	1 1	172 114 284	26 37 55	4	171 121 281	171 114 278	5 4 2 3	1	156 101 271	49.50 51.89 90.29	8 6 3	11.62 1233 23.66
6	12334567890	50 459 555 48 117 25 135 87	164 146 183771	390789779 46489779 157	1 2 1 6 4 9	3 3 1 14	5434 5438 8488 1265 1285	1934022482 1622482 1253	626453 13 11	436 558 4126 1127 1	462448 54488 4054 10245 1225	216463556 11 241 241	1.	3075 357 487 1022 1125	64 87 64 43 39 48 45 29 48 45 29 48 45 27 6 45 27 445 27 445 27 445 27 445 27 57 445 27 57 57 57 57 57 57 57 57 57 57 57 57 57	6 5 3 4 6 4 2 9	825 820 766 750 825 750 900
	10 11 12 13 14 15	33 175 77 151 123	3 8 6 3	30 167 71 145 120			33 173 74 151 116	14 103 14 47 80	48 1 1	33 175 77 151 123	33 175 74 151 121	3 31 5 28 13	1	28 162 67 139 112	4 6.67 4 2.51 4 5.52 4 9.58 4 2.84	2 2 1	
	16 17	69 189	3 3 3	162		24	189	80 23 37	1	69 165	69 165	19 19 6		160 160	48.68 135.72	1	
7	4 5 7 8 9 12 13 15	42 93 69 43 19 66	18 26 13 13 13 13 13 8 14 8	246 661 5 9 102 5 5 5 5	1 1 2	1 1 1	42 89 68 67 42 18 68 65	8877 227 22 1727 27	7 16 7 14 5 17 5 5	422 924 69 42 166 5	37 87 74 66 42 17 66 65	8888 1 1 2 1	1	23 65 61 54 29 54 55	30.73 42.90 42.03 29.24 33.51 34.88 35.98 28.40	4 4 1 3 6 1 5 1	6,50 7,1 2 7,0 0 6,5 6 4,4 0
	10789 1289 12835 2885 888 888 888 888 888 888 888 888 8	9182211 56221 1261 95 1201 904 919	14266212421	77 44 53 109 29 129 128 128 128 11 8	8	3 7 2 1 1	90 58 61 119 21 40 14 95 14 9	37 22 39 111 6 35 14 81 10 8	23 1 39 100 34 14 8 8	9169 559 12194 8394 1839	89 55 59 114 29 14 39 148 139	1112426 913	1 5 1, 8 1	66 44 51 100 19 26 11 91 10 8	4 7 7 2 2 9 7 2 2 9 7 5 5 7 2 9 7 5 5 5 5 5 5 5 5 5 5 5 5 5 5 5 5 5 5	1 4 1 3 4 1 1	6 8 8 6 6 6 5 8 5
	30 31 32	126 136 178	7 7 6	117 124 167	2 5 4	1	125 136 177	79 62 152	5	124 131 173	123 131 172	1.7 9 23	1 1	113 128 169	4 1.7 8 5 2.25 3 7 9 2	1 1	
8	1567 890 112 13	133 24 63 110 132 78 75 75 39	3 8 6 8 6 8 8 6 8 8 8 8 8 8 8 8 9 9 9 1 1 8 1 8 8 9 9 1 1 8 1 8	91489659508 915638	1 1 1	3 4	128 24 63 110 130 74 74 74 39	7292674 182633 1185	59 R 1415MR	1 2 4 3 2 4 3 9 8 1 2 9 9 7 4 3 8 7 4 3 8	1304 639 125 788 743 38	922 7422 1		91678838 4678838 56272	25.48 27.81 25.91 25.45 30.15 31.87 34.33 55.70 29.09	6216984364	7.91 5.66 6.65 5.31 6.50 6.50 6.33 7.00

For renter - occupied dwelling units and vacant nonseasonal not dilapidated units, for rent. For owner - occupied dwelling units and vacant nonseasonal not dilapidated units, for sale only.

Table 3.-CHARACTERISTICS OF HOUSING FOR CENSUS TRACTS, BY BLOCKS: 1950-Con.

		Al		units by oc d tenure	cupancy		by co	velling un ndition a ing facili	nd	Occ	upied dwe	ling un	ite		et monthly rent ¹	Value [*] of or unit st	ie-dwelling- ructures
Census tract	Block	Total	Owner occupied	Renter occupied	Vacant non- seasonal not dilap., for rent or sale	Other vacant and non- resident	Number reporting	No private bath or dilap.	No running water or dilap.	Total	Persons roor Number reporting		Occupied by non- white	Number reporting	Average monthly rent (dollars)	Number reporting	Average value (dollars)
8	456789012N 115789012N	4422007597 1111 17	153275 1127 11576 16	279 205 235 109 81	12		43 34 312 30 175 17 17	52 94 237 11 66 13	831 317 856 13	43222 13507 1597 17	422 322 130 175 40 175 17 17 17	3 1 3 1		2000 2450 2000 2450 2000 2000 2000 2000	371,450 419,900 418,550 385,500 333,80 39,80 39,80 39,80	4 5 5 4 5 9 3 7 1 4	5.758 5.286 5.358 5.358 5.358 1.051 6.16 6.40
9	1 2 3 5 6 7 8 9 10 11	29 49 24 24 24 31 44 39 8 4 39 8	3 3 10 20 14 20 12 20 12	49 21 112 124 109 36			483 251 214 314 298 48	1 1 4 11 4	1 10 3	494 2614 214 349 34 38	49 24 21 14 34 38 48	4		46 21 111 109 34	56435 4785 5346 44188 45250 45558 465 5588 715	3 22 13 5 18 7	7.56 7.42 8.20 7.79 1 1.07
- - - -	12345678901 145678901 221	53 22 72 103 89 32 17 47 63 102	18 8 113 16 12 23 16 16	33 63 89 76 16 25 48 83	1	1	53 70 98 87 32 17 42 52 101	5 33 16 19 6 11 18 17	1 4 1 2	51 71 1000 89 32 17 47 61 99	51 69 99 88 32 17 43 61 98	1 3 4 7 5 7	1	32 60 8774 16 23 48 84	4815 5006 6348 56137 3568 5239 4895 5392	8 5 8 7 7 7 1 7	8,2 9,3 9,3 10,4 10,0 8,0 8,5
	2 2 2 3 2 4	81 272 63	14 55 3	66 211 59	4	1 3	81 268 63	1 17 4	1 5 1	80 266 62	80 264 62	3 6 1	5	66 213 58	53.59 43.34 51.37	21 1	7.6 9.0
10	1 22 3 4 56 7 10 11 12	53 46 44 153 63 39 131 83 83 25	17 12 18 3 14 16 16 37 10	36 33 25 150 48 21 35 35 46 12	1 2 1	1	52 45 45 150 99 138 825	11 18 22 116 4	2	53 45 453 1527 1513 2513 282	51. 44 41 153 61 362 12 513 82	1 2 1 1 2 2 2		34 33 25 149 48 21 7 33 40 21	61.02 58.45 56.08 580.08 38.47 532.47 53.45 29.63 51.35	5 4 6	115 128 130 76 67 76 74 79 109
	13 14 15 16 17 18 20 21 23	51 622 431 347 37 39 50 101	162 155 164 193 157 37	35 48 7 24 17 27 24 23 62	1	3	51 61 21 43 31 47 37 39 47 101	8 21 4 13 26	11	51 60 22 40 31 437 39 50 99	30 46 37 39 49		4 . L	357 477 246844 221 59	50.48 55.87 56.99 54.14 53.54 36.45 36.45 38.45	11 6 12 7 14	1 1.1 7.8 1 1.9 1 1.0 1 2.0 1 0.9 8 3 5.7 8.1
	24567 267890 3123 33123	40 48 40 21 37 35 45 22 32 1	17 17 9 6 18 16 15 8 9	22 31 35 19 30 14 23		1	39 48 40 21 35 45 22 32	1 2 1 1 3	1	39 480 21 355 422 35 222 32	388 480 215 355 422 3 255 222 3		1	20 30 30 19 99 19 94 21 20	4 5 9 5 5 2 9 3 5 5 5 6 6 3 9 0.0 7 4 0.7 8 3 6 3 6 5 7 1 7 5 6 9 2 4 0.0 8	6 2 1 7 10 5 1	5.6 8.5 8.5 9.6 1 2.5
	34 35 36 37 38 39 40	4 1 3 3 3 1 3 1 3 1 3	8 10 12 1	31 22 19 3	1 1 1	1	39 33 30 3 3	12 8 1	6	39 32 31 3	31			31 28 19 3 2	35.80 50.27 43.21 42.00	13	7.6 10.6
11	12 34 5 6 7 8 9 10	1 2 18 27 40 19 21 85 5 46	16 23 27 12 22 12 12 125	2 4 12 81 87 30	2	1 1	187 408 118 8345 45	Q Q 5	2	18 27 39 18 29 18 29 18 29 33 45	26 39 18 21 88 31		2	2 2 8 6 1 6 8 4 2 4 2 2 4 2 2 4 2 2 4 2 2 4 2 2 4 2 2 4 2 2 4 2 2 4 2 2 4 2 2 4 2 2 4 2 2 4 4 2 4	7 9.5 2 1 1 4 3 3 7 9.0 9 7 9.9 1 7 9.5 5 7 2 2 5	10 1 8	20,
	1 1 r renter - 0	31	13	18		.	31	1		31				18	7 3.6 6	7	14

-

¹For renter - occupied dwelling units and vacant nonseasonal not dilapidated units,for rent. ²For owner - occupied dwelling units and vacant nonseasonal not dilapidated units,for sale only.

8

3

题(等:CF书)

Table 3.-CHARACTERISTICS OF HOUSING FOR CENSUS TRACTS, BY BLOCKS: 1950-Con.

		A	l dwelling an	units by or ad tenure	cupancy	-	by co	velling w ndition s ing facili	ind	Oce	cupied dwe	lling un	its	Contra	ct monthly rent ¹	Value [‡] of o unit s	ne–dwelliag. tructures
Census tract	Block	Total	Owner occupied	Renter occupied	Vacant non- seasonal not dilap., for rent or sale	Other vacant and non- resident	Number reporting	No private bath or dilap.	No running water or dilap.	Total	Persons roor Number reporting	1.51 or more	Occupied by non- white	Number reporting	Average monthly rent (dollars)	Number reporting	Average value (dollars)
11	1 1 1 1 1 1 1 1 1 1 1	46 40 69 43	11 3 10 3	3 2 3 7 5 8 4 0		3	40 31 69 42	2 1 2	2	43 40 68 43	4 2 3 3 6 8 4 3 8	3		31 34 53 39	8312 6626 7237 7325	9 1 7	14.27
· .	16 17 18 20 21	9 53 99 17 72 93	7 17 17 15 9 6	1 36 80 1 62 87	1	1 1 1 1 1	9 53 98 17 71 91	· .		8 53 97 16 71 93	8 53 96 16 70 90	1	1	35 76 1 59 83	80,77 82,94 66,55 7614	7 10 12 15 6 1	19,71 19,15 21,75 28,93 11,58
	223	71 54 2	5 10	66 41	a	1	71 52	1		71 51	71 51			64 39	76.54 102.87	3 5	12.33 10.60
	29 29 29	89 83 83	13 14	15 8		1	29 22			2 2 2 2	28 21	1		14 2	9 6.6 4	5 10	25.20 20.95
12	1234 567890 10	117915666615 33555	17 10 17 22 19 15 26 26	3 13 17 81 25 29	1	1 1	11778 1112 15656 14 555 55	8		177805656 236556 23555 5555555555555555555555	16 17 17 20 34 35 24 55 51 52	. 1.		23 13 16 19 25 25	104.61 84.06 861.36 75.52 64.76	14 16 17 14 13 10 15 10 10 6	35.50 28.50 24.47 18.78 15.11 14.90 16.43 15.40 14.40 13.83
	1274567890	419 262 299 21 21 21 21 21	25 31 18 22 4 19 17 4 6 12	1.4 1.7 8 1.0 2 4 7 8 8	3	1	419 2229 2299 120 24 21	1,2	1	386 386 386 386 386 386 31 21 12 12 12 12	39 48 26 32 29 19 20 13 20	1		14 17 8 9 2 4 6 7 8	6657 6511 8037 77.44 84.50 147.83 129.85 89.00	17 21 13 16 22 18 14 10 18	13.29 14.38 15.23 14.84 15.95 22.66 20.00 30.00 24.18
		288 226 227 226 290 290 305 305	1469 1989 1989 1926 22	14 11 7 9 5 80 80 8 9 16		1	88574690 8874690 888574690 888774690 8890 890 890 890 890 890 890 890 890	1 2 1 1	1	87674690 88788 887674690 887 887 887 877 877 877 877 877 877 87	276 266 2746 290 355 38	1		10 95 5 8 10 7 8 14	9810 9511 7640 5122 65.02 72.50 80.71 73.14	9 12 12 14 16 10 17 19 20	16,354 14,37 17,42 15,50 19,10 17,252 15,90 15,90
	120145 101111	37 37 27 28 18	21 24 17 17 16	1.6 13 10 10 2		1	36 36 27 26 18	3	1	37 37 27 27 18	37 36 27 25 18	1.		16 10 10 9 2	6312 7580 7990 9855	15 14 12 13 12	14.86 15.53 17.66 16.58 18.66
13	1 2 3 4 5 6 7 8 9 0	89 39 576 42 42 40 39 99	25 24 31 29 28 31 84 20	6151 3453 1130 298		1	8392 572 442 442 49	5 1 5 2 2	1	869 576 411 441 438	837 52 76 39 41 40 43 8	1 1 2	1	51 15 315 122 9 8 10 77	61.40 69.25 60.60 63.66 53.50 46.77 57.72 58.98	6 11 9 8 214 25 8 11 7	13.33 15.27 15.11 9.17 11.61 11.31 1.78 3.45 11.59 9.62
	1274267890 11111111900	32253967092 5653967092 4592	125 273 237 192 29 19 5	97601 5155 1251 306	2	2	32 51 64 69 36 47 48 48 48	2 6 2 1 2 4 3	2	312 55 65 56 56 57 50 54 50 54 24 54 24 54 24 54 24 54 24 54 24 54 24 54 24 54 24 54 54 54 54 54 54 54 54 54 54 54 54 54	302 5531 6684 509 40 42	1	1	196 389 55 153 284 34	47.00 56.33 68.21 53.94 71.13 64.66 65.78 55.48 46.75 56.05	35 67 20 53 3 4	8.66 11.50 12.33 13.85 11.20 13.60 12.33 10.66 11.50
	23450 2822 282 289	17 51 49 56 71 53 31	9 25 26 23 24 22 24 22 24 23	8 25 23 48 27 8	1	1 3	17 519 592 592 1	3 4 3 5 1	3 1 2 1	17 50 49 55 71 51 31	17 50 49 54 70 51 31	1		7 25 23 31 48 25 4	3871 5924 4986 5396 6647 5208 8075	5 17 18 8 13 14 23	9.40 10,85 9.11 11,06 11,80 12.67 13,32
14	1 2 3	36 47 42	30 31 32	6 13 10	3		36 47 41			36 44 42	36 42 39			6 12 9	8 4.3 3 8 0.8 3 6 4.4 4	28 23 28	21.35 19.58 16.22

For renter - occupied dwelling units and vacant nonseasonal not dilapidated units for rent. For owner - occupied dwelling units and vacant nonseasonal not dilapidated units for sale only.

Table 3.-CHARACTERISTICS OF HOUSING FOR CENSUS TRACTS, BY BLOCKS: 1950-Con.

	1	A	ll dwelling	units by o nd tenure	ecupancy		by co	velling u ndition s ing facili	ınd	Oc	cupied dwe	lling un	its	Contra	et monthly rent ^t	Value [*] of c unit s	no-dwelling tructures
Census tract	Block	Total	Owner occupied	Renter	Vacant non- seasonal not dilap., for rent or sale	Other vacant and non- resident	Number reporting	No private bath or dilap.	No running water or dilap.	Total	Persons roor Number reporting		Occupied by non- white	Number reporting	Average monthly rent (dollars)	Number reporting	Averago valuo (dollars)
14	4 5 6	77 79 3	30 31	46 46	1	2	75 78 3	1	1	76 77 3	72	1		45 45	60.0P 58.7.	10 14 3	13.50 10.50 8.66
	6 7 8 9 11 12 13 14	3 8 61 34 52 52 63	3 38 19 38 39 38 28 28	5 22 14 18 20 30 34	1	1	3 61 34 51 52 52 62	1 1 1 3	1	8 603 51 55 62	3 59 33 51 51 56 61	1	1	5 234 180 29 34	4 6.0 0 5 4.7 8 4 2.7 8 5 9.1 6 4 9.3 5 5 3.3 7 5 4.5 2	1 81 9 88 19 13	10.61 10.86 10.86 10.68 10.68
	156890122945 11122222	55 58 49 70 48 38 30 20 20	182 26 24 37 24 15 14 15	364 312 377 114 115 11 12 12 12 12 12 12 12 12 12 12 12 12	1		55389 5589 753889 753889 889 889 889 889 889 889 88 88 88 88	142 14 14 66	4 2	5689 5589 468 5880 5880 580 580 580 580 580 580 580	557 527 48 538 538 538 538 538 538 538 538 538 53	2 1 1	ß	35 32 32 32 32 32 32 34 52 14 52 14 52 14 52	65.00 74.75 711.91 57.08 58.57 48.50 47.50 47.50 47.50 47.50 48.75	140 10 10 10 10 10 10 10 10 10 10 10 10 10	12,50 13,85 9,55 10,93 11,28 8,21 9,00
	26	20	11	9			20			80	20			و	69.77	8	1206
15	1 2 3 4 5 6	14 21 25 29 52 3	9 20 24 26 27	5 1 3 24 3		1	14 20 24 28 52 3	1 2		14 20 25 29 51 3	14 20 23 27 50 3	1		ୟ ୟ 4 ସ	8537	8 18 22 24 15	50.62 34.22 24.40 23.70 23.93
	7 8 9 10	33 27 25 20	22 20 21 14	11 7 4 6			33 27 25 20			33 27 25 20	37 25 20			11 7 3 3	85.90 94.71 195.00 81.00	14 14 21 12	18,17 21,21 22,38 30,58
	11 12 13 14 15 17 18 19 20 21	14515 3354 18981 11	11 22 24 20 6 8 5	3 29 10 13 15 12 12 6	1 1 1		14 55 35 25 89 18 11	2		1450 1553 1898 111	4503330 33330 981 11			3867242116	99.33 84.50 70.16 85.57 85.60 75.00 109.78 112.83	85 150 17 14 4 4 7 3 4	22.50 14.92 14.92 14.92 14.92 14.92 14.92 11.25 217.53 217.53 22 22 22 23 25 23 25 23 25 25 25 25 25 25 25 25 25 25 25 25 25
	85	3	3				3			3	3					ĩ	
16	1 2 5 7 8 13 14	1 1 18 20 1	2 2 4 17	16 18 7			16 20 9	11 10 1	1	18 20 11	16 18 11	3	б	15 16 7	36.93 31.12 4357		4 .8 3
	16 17 18 20	27 249 54 24	17 22 21 6	10 224 33	1	2	87 847 53	10 15 4	3 1	27 246 54	26 246 54	1 2 9 9 3	8	8 18 32	4 3.57 3 1.6 2 5 5.1 0 4 4.7 5	10 13 9	6,27 8,76 9,33
	224 246 278 282 355 35 38	2 1 2 8 3 0 2 4 5 0 4 1 2 2 4 1 2 2 4 1 2 2 4 1 2 2 1	6 9	18 21 27 37 20 10	1 2 4	7 2	21 27 34 47 23 10	3 24 28 13 4	21 9 5	24 21 33 46 20 10	20 19 33 40 20 10	1 2 2 2	-	17 20 28 37 24 9	49.29 32.00 31.21 31.70 39.29 20.00	3	5 .8 3
	8123 555555890 55555555555555555555555555555	15278112	1	4		1	5 3	1 3	1 3	5 ສ	5 2			8			
	58 59 60	2 4 11	1	3 10		1	4 7	2 3	23	1 0	3 10	1		34	31.66 38.25		
17	1 5 7 8 9 10 11 13	1 79215 151 37	112	7 18 21 68 14 35	1	2	7 19 22 70 15 35	8		7 19 22 70 14 35	7 18 22 69 14 35	1 5 1 1	1 1	7 17 20 67 15 34	37.85 34.64 68.65 46.86 62.66 65.44		

¹For renter - occupied dwelling units and vacant nonseasonal not dilapidated units, for rent. ¹For owner - occupied dwelling units and vacant nonseasonal not dilapidated units, for sale only.

Table 3.-CHARACTERISTICS OF HOUSING FOR CENSUS TRACTS, BY BLOCKS: 1950-Con.

		A	ll dwelling ar	units by o id tenure	ccupancy		by co	velling u ndition i ing facil	ind	Ûc	upied dwe	lling un	its		et monthly rent ¹		one-dwelling tructures
Census tract	Block				Vacant non-	Other		No	No		Persons				Average		4
		Total	Owner occupied	Renter occupied	seasonal not dilap., for rent or sale	vacant and non- resident	Number reporting	private bath or dilap.	running water or dilap.	Total	Number reporting	1.51 or more	Occupied by non- white	Number reporting	monthly rent (dollars)	Number reporting	Average value (dollars)
17	20	25		25			23			25	25			53	4 2.3 0		
	22	8 73 4 5	1	7 2 4 4	1.		23 8 71 5	2 8 1 3 3	8 3 3	25 8 72 4 5	25 8 72 4 5	132	1	23 7 70 4	33.14 43,60 41.75		
	84 85 32 33	2 15	4	11			11	7	6	15	12	1 2		4 9	62,50 28.88		
18	1 4 5 6	103 141 78	1	96 140 74	3	4	99 138 78	53 65 11	44 16 1	96 141 75	95 141 75	2 2 9 8		95 134 72	37.18 41.02		
	7	189 191 17	1 1 3 1	$ 184 \\ 183 \\ 17 $	1 1	1 1 6	186 191 17	41 48 17	1 16	187 184 17	186 172 172 175	42 38	2 7 2	181 178	4 9.56 4 7.3 7 6 2.3 9 3 5.5 0		
	10 13 14 15	110 145 82 100	7 17 18 24	101 128 64 75	1	1	105 143 81 97	35 93 39	1 4	108 145 82 99	105 145 75 97	1 10 31 17 14	1	16 97 125 64 71	47.82 37.26 37.67 37.67 37.32	2 7 3 9	6.67 6.43 6.61
	16 17 18	79 46 8	15 10	60 33 7	3 3. 1	1	76 44 8	53 23	1 4	75 43 7	75 43 7	7	1	61 36	36.77 34.00 55.00	6 4	5,88 4,05 (
	Ī9	36	6	зò	-		36	17	6	36	36	4		ຂອ	30.68	1	
19	2 3 4 5	13 35 68 29	2021	10 33 64 27	-	1	13 33 64	11 30 38	6 5 10	13 35 67	13 34 64	1 1 7 5	7 11 19	10 32 63	4 5.20 4 8.7 5 3 0.7 4		
	6 9 10	24 7 53	1 5 16	19 6 37	1	1	28 24 7 53 40	20 15 6 10	11 3 2	28 24 53	27 24 53	6	17 9 7	28 19 6 35	27.64 2815 20.66 45.14	7	12.657
	11 12 13	41 4 3	8	38 4 3	1		4 3	21 2		40 4 3	4 0 4 3	1 5 1	21	39 3 1	50.69 43.00	1	
	14 15 17 18	145 21 78 22	. 3 1	139 21 77 21	3		140 19 75 21	3 10 34 10	1 33 5	142 21 78 23	139 21 78 22	5 26 1	3 1 3 3 3 7	135 19 77 18	3436 31.05 28.72 37.55	1	
	19 81 83 87 31 38	20 4	ī	6 17 4	1	8	6 1.8 4	12 12 2		27 17 24 24	7 16 4	1 2	1	16 16 4	54.66 42.87 28.25		
	31 32	24 129 41	3 1	125 36	3	1 1	24 128 40	1 83 18	2	128 17 127	24 126 36	32 12	6 1	24 122 38	30,00 45,88 59,76	1	
20	2 3	38 45 29	32	35 43 28	-		37 43 28	18 25	6 16	38 45 28 195 36	38 45	89	35	343	41.67 31.44	1	Γ.
	4 5 6 7	200 38 15	6 3 3	189 33 12	1 4	1 2	197 36 14	18 25 1 32 13	1 1 38 13	195 36 15	27 194 36 14	2	24 160 32 13	28 190 33 11	37.57 40.54 39.15 45.27	1	
	8 9 10 12	27 28 15 50	1 1	27 26 14 46		1	27 28 15 50	25 16 9 43	25 10 6 39	27 27 15 46	27 27 15 46	2 1 3 4	23 23 11 41	27 26 14 46	4 4.1 4 3 0.8 0 3 4.7 8 3 2.7 3		
	13 14 15	51 9 11	6	45 9 10		1	4 B 9 1 1	41 7 10	37 7 10	51 9 10	51 9 10	3 1	4 8 9 8	44 9	38.65 40.00 53.88		
	16	87		27		-	27	ãŏ	19	27	27	3	3	25	4 2,3 2		
81	1 2 3 4 5 8 9	8 72 59 71	3 7 8 13	5 64 51 57		1	8 71 57	1 54 45	1 53 2°7 6	8 71 59 70	8 71 59 70	13 11	8 71 58	5 53 49	31.00 28.58 26.57	3	5,500
	5 8 9	40 14 75	11 1 9 8	29 13 66		1	62 35 13 73	23 16 10 45	1 8	40	39	6 1 2	42 13 10 62	5893557 1583	32,42 30,68 29,00 39,05	4 2 5	9,000 5,360
	10 11 12	41 82 31	12 2	33 70 29		ĺ	37 79 29	45 22 47 13	269	75 41 82 31	72 40 75 25	б	41 82 21	25 37 18	34.40 37.43 41.50	1 4	5,500
	13 14 15 16	32 59 73	9 5 14 8	2 2 5 3 5 4	1	1	29 55 69	15 24 10	24	31 58 78	31 58 70	540	17	81 54 55 23	2823 3651 4461	5 1 4	5,420 6,500
	17 18 19	32 56 66 41	15	24 52 50 32	1	1.	31 54 66 39	26 7 30 22	19 10 8	38 55 65 41	31 55 65 41	47050	9 19 47 36 15 7	51	35.52 36.15 37.68 24.96	8 8 8 8 8 8 8 8 8 8 8 8 8 8 8 8 8 8 8	7.000
	20 21 24	24 32 61	9 4 3 9	2 O 2 9 5 2			23 32 61	11 23 36	3 18 29	24 32 61	24 32 61	8 . 5	15 7 3	31 20 29 52	4 6.1 0 2 8.6 5 2 9.6 3	2	16,000
22 °	2	37	6	30	1		34	11	5	36	35	1		31	3 5.6 7	1	

"For renter - occupied dwelling units and vacant nonseasonal not duapidated units for rent. "For owner - occupied dwelling units and vacant nonseasonal not dilapidated units, for sale only.

Table 3.--CHARACTERISTICS OF HOUSING FOR CENSUS TRACTS, BY BLOCKS: 1950-Con.

******		A	ll dwelling ar	units by o id tenure	ccupancy		by co	welling u indition a ing facili	ind	Oc	cupied dwe	ling un	its		ct monthly rent ¹		ne-dwelling tructures
Census	Block				Vacant non-	Other	Prant.		No		Persons				Average		
tract	DIOCK	Total	Owner occupied	Renter occupied	seasonal not dilap., for rent or sale	vacant and non-	Number reporting	No private bath or dilap.	running water or dilap.	Total	Number reporting	1.51 or more	Occupied by non- white	Number reporting	monthly rent (dollars)	Number reporting	Average value (dollars)
88	3 4 6 7 8 9	13 64 77 84 51 3	6 21 26 19 7	7 42 51 62 43 3		1 3 1	12 61 72 82 51 3	2 4 7 30 22 8	2 19 10 1 3	13 63 77 81 50 3	13 63 75 81 50 2	4 5 5 1	2 5 2	7 41 50 62 43 3	3 0.5 7 3 2.1 2 3 7.3 6 3 5.2 0 3 8.2 0 3 2.0 0	7 8 4 1	6,85 5,87 5,80
	10 11 12 13	44 17 34 30	12 3 4 10	31 13 30 20	1	1	43 17 34 30	20 1 11 9	3 3 1	43 16 34 30	43 16 34 30	2 4 2	Ð	31 13 28 17	27.16 39.00 38.17 45.11	5 1 1 4	6,98 5,75
	14 1567 1890 120 22 22	42 12 40 70 85 101 49 121 77	10 3 15 17 24 14 17 32 23	31 85 52 52 55 85 85 85 87 53	1 2 1 1	1 1 2 1	41 12 40 70 85 101 49 120 75	13 4 7 22 16 23 12 22 22 22	3 1.6 8 3 1	41 40 69 85 98 48 119 76	41 11 40 693 99 48 119 75	311211282	8 3 3 3 6 4	30850 85084 182 858 852	39.36 37.50 35.44 35.12 40.48 36.15 38.45 36.61 43.21	1. 733 148 2	548 600 633 541 655
23	123456789 10	1153 94 66 105 105 107 207	21 23 12 25 12 25 12 14 10 15	96 126 74 43 76 160 45 90 62 191	1 2 3 1	1 3 2 2 3 4 2 1	117 150 91 104 173 57 64 176	50326229 15229 3179	4 25 55 18 8	117 149 601 168 57 104 206	117 149 63 101 168 100 168 100 71 205	2221 2221 42227 1 70	ุ 20 20 20 20 20 20 20 20 20 20 20 20 20	96 127 73 426 160 43 881 188	4 0.55 3 8.63 4 1.05 3 5.23 5 0.08 4 4.55 4 2.36 5 8.53	5854921338	4 4 4 7 4 (6 5 (7 4 (6 3 1 0 3
	11 12 13 14 15 16 17 18 19 20	276 145 153 231 106 364 45 53	9 14 11 8 9 6 2 1 3	267 1273 145 297 3563 88 50 50	2	116	250 1379 1477 2199 3567 875 48	91 92 935 935 837 147 14 2	5 24 30 15 82 41	27487 115316 21230 1530 15593 535	2117065 117506505 112065 1065 830 50	570410782 420782		2511 1743 2811 1128 285 285 45	$\begin{array}{c} 4 \ 6.1 \ 3 \\ 4 \ 0.7 \ 1 \\ 5 \ 0.7 \ 0 \\ 5 \ 3.7 \ 0 \\ 5 \ 3.7 \ 0 \\ 5 \ 3.7 \ 0 \\ 5 \ 4 \ 5 \ 6.6 \ 8 \\ 5 \ 1.0 \ 4 \\ 8 \ 0.9 \ 1 \\ 4 \ 5.6 \ 4 \end{array}$	5 2 1 2 1	8.7
24	1 2 4 5 6 7 8 9 10 11	340 485 165 1875 1319 312 12 312	5427 12072 27563	2851 849 1425 1175 1127 29	3 5	3	374 1485 1885 1388 387 1388 387 1	58 204 225 127 80 75 87 38	51 106 7 8 6 2	386 386 156 285 156 285 156 285 123 123 123 123 123 123 123 123 123 123	396884 3746884 16884 1388 1388 1	488 223 13 1 221 1	3 1 2 1	247 411 138 178 102 23 8 8	50.40 48.452 49.306 47.76 47.91 35.533 43.51 49.82 35.87	5 2 4 1 10 3 12	8.9 7.7 9.5 1.1.0 6.6
25	1 2 3 4 5 6 7 8 9 10	102 82 60 70 38 54 35 70 60 127	30 226 132 18 18 18 16 15	65 59 34 231 26 48 43 111	3 3 1 1	4 13 22 1 1	1022 559 545 755 57 57 127	1702 12 2 4 4 5 6 9 20 7 0	9 3 3 2 5 10 5 1	951 570 535 535 59 12	93149535692 1285 1285 1285 1285 1285 1285 1285 128	35642 1254 1254	3	677023951 23951 2410	39.14 47.35 45.80 41.38 52.78 46.30 35.80 43.33 48.41 51.20	10 8 2 5 3 7 2 5	9.1 8.0 8.7 8.7 8.8 5.8 5.8 5.8 5.8
	112 13 15 16 17 19	37 104 164 75 90 382 166	8 14 15 11 6 21	29 89 143 59 79 374 139	5 1 5	1 2 2 1	36 103 154 75 89 362 161	15 47 106 42 54 23 43	3 6 17	$ \begin{array}{r} 37 \\ 103 \\ 157 \\ 74 \\ 90 \\ 380 \\ 160 \\ \end{array} $	35 103 154 74 90 379 157	2 4 16 10 6 17 8	1	26 87 140 58 77 359 140	4 4.88 4 3.31 4 1.84 3 8.34 4 7.51 6 0.48 7 1.07	3 2 3 5 6 1	11.6 10.6 7.2 10.8
26	1 22 3 4 5 6 7 8 9 10	68 71 73 60 51 66 59 82 59 82 59	20 21 19 22 15 13 13 14 14	45 55 58 55 58 55 58 55 58 59 41 58 64 4 56 4	2 1 1 1	1	68 71 72 651 56 54 58 58 58 58 58 58	27 17 20 16 9 220 10 20 10	10 6 7 3 1 1 3	65120 77651649 5885 5908	650 7709 516 549 578 5787	า ฉาลางาน	3	4 4 9 1 8 6 8 0 8 5 3 3 6 8 0 8 5 3 4 6 8 5 3	36.75 36.75 36.48 35.00 35.00 89.67 37.84 37.84 37.84 37.84 37.84 37.84 37.84 37.84 37.84 37.84 37.84 37.84 37.90	765635627	477 43 56 66 66 66 59 59 70
	11 12 13	59 59 71	25 27 25	34 32 45		1	59 59 70	10 18 18	3 10 3	59 59 70	59 59 69	3	1	34 32 43	36.23 32.78 35.39	11 15 9	6.6 7.3 7.1

"For owner - occupied dwelling units and vacant nonseasonal not dilapidated units, for sale only.

Table 3.-CHARACTERISTICS OF HOUSING FOR CENSUS TRACTS, BY BLOCKS: 1950-Con.

		A	ll dwelling ar	units by o nd tenure	ccupancy	•	by ec	welling undition a	and	Oc	cupied dwe	lling un	its		et monthly rent ¹		ne-dwelling- tructures
Census	Block				Vacant non-	Other			No		Persona	e per n			Average		
tract		Total ,	Owner occupied	Renter occupied	seasonal not dilap., for rent or sale	vacant and non- resident	Number reporting	No private bath or dilap.	running water or dilap.	Total	Number	1.51 or more	Occupied by non- white	Number reporting	nonthly rent (dollars)	Number reporting	Average value (dollars)
26	14 15 16	75 78 63	22 15 24	52 62 38	1	1	75 74 62	23 19 17	477	74 77 62	73 77 61	1 2 1		53 63 38	39,42 3835 3639	9 3 8	8,722 7,000 7,425
27	1234567890 10	67 53 76 196 1196 116 54 65	19 30 23 18 48 27 27 27 18 21	4833 5688 6785 435 435 4	1 1 1	3	671 557 597 196 1172 564	22 15 8 21 17 45 20 18 27	15 11 1 27 8 15 12	67 536 64 1165 933 753 65	673 744 1953 175 505	21 51 142	1	4 2 3 3 4 9 8 4 5 4 6 8 8 4 7 4 7 4 3 4 3	4 1.8 3 3 8.7 3 3 9.60 4 9.06 4 5.95 5 7.4 4 3 5.1 2 4 2.0 4 3 5.9 4 3 2.4 6	6 13 7 9 86 65 8 7	8.415 6.800 6.815 7.008 5.576 6.415 7.600 7.600 5.485 5.485
	11 12	8 2 5 4	19 20	6 2 3 2	1	8	82 54	28 13	11 3	81 52	81 52	8		61 31	36.52 43.16	5 6	6,400 5,800
28	1 2 3 4 5 6 7 8 9 10	3577 771 7777 377 831 442 442	1217 1694 2726 2726 6	255 54 528 518 257 155 155 19	1	1	34583675105 724105	6664 164 148 1467 113	2 1 1 1 3 8 1 7	356 775 776 43 43 45	36 767 667 841 412	151118181	5 1 1 2 2 2 1	234 554 2727 1339 1339	3 4 2 2 2 3 9 2 1 2 8 3 5 5 5 5 9 4 3 5 5 5 9 4 3 4 1 2 2 3 4 1 5 8 3 4 4 5 8	49 845 1343 2	5,506 6,575 4,9009 6,506 6,2609 6,2609 6,260 5,233 10,333
	112 12 14 15 15 17 18	24 103 86 48 81 39 43	10 41 29 15 17 1	14 16 16 7 3 4 3 4 1		1	23 103 83 48 81 39 42	90 23 23 16 10 4	26 5 11 2	24 1023 868 81 39 42	22 102 85 48 81 38 42	6 8 8 8 8 8	1 2	14 50 156 33 54 32 40	27.42 32.10 27.31 31.37 42.27 29.62 34.00 45.40	2 20 4 9 6 9	6,280 6,375 4,388 5,666 7,277
29	1, 22 3 4 5 6 7 8 9 1 0	109 47 29 34 50 109 117 138 131 30	3 5 8 8 2 0 3 8 8 2 0 3 8 2 8 2 8 2 8 2 8 2 8 2 8 2 8 2 8 2 8	76 429 268 894 1108 1108	1 1 1	4	109 44 29 30 46 107 1132 125 29	579 28 11 378 28 28 28 28	14 18 30 14 81 15 27	108 294 50873 11731 1330	108 45 29 31 48 107 116 131 129 30	10 93 38 19 12 6	799 283 152 152 121 121 24	75 41 28 24 37 89 9106 106 7	3365 3258 2782 3189 3677 5156 3948 3948 4303	7 243 423 423 823	5.857 6.250 7.333 7.000 5.833
	11 12 13 14 15 16 17	76 376 55 79 98 39	8 15 8 5 10 20 5	67 47 68 60 68 74 34	1 1	1 1 3	74 61 72 63 76 94 38	41 36 16 47 33 45 13	35 26 25 12 12 12 2	75 62 76 55 78 94 39	72 57 74 64 77 93 39	4 6 9 8 8 3	50 29 58 67 93 39	65 46 66 68 74 32	3127 2995 3774 3115 3545 4817 3687	2 7 7 1 1 7	5,333 6,333 7,333
30	134 567 890 11	45 97 82 70 31 49 66 74 79	8 18 31 20 17 10 5 6 8 11	3744 5521 521 552 554 554	1 2	1 2 3 3 1 4	4 4 9 7 7 3 0 8 5 3 4 5 3 5 7 5 7 5 7 5 7 5 7 5 7 5 7 7 7 7 7 7 7 7 7 7 7 7 7	1219833574 2219833574	727272 27272 2422 2422 112 28	452580 97016335 775	45 94 75 60 463 74 74	5 8 7 10 6 16 11	1505078742 25078742	35 44 526 400 433 533 61	1 3 9 1 4 7 3 6 4 0 8 4 4 2 0 0 3 4 7 8 4 2 0 5 3 5 6 0 3 5 6 0 3 6 8 3 4 0 6 3 3 1 5 0	1 5 5 7 8 6 1 1	8,400 3,000 6,242 8,000
	18 13 14 15 16	62 67 19* 59 59	8 7 5 5 3	53 58 14 54 56		1	48 44 12 52 59	11 27 31 25	1 6 1 2	61 65 19 59 59	48 44 12 49 58	5 5 7 7	61 62 16 48 26	4 2 3 6 5 2 5 4	37.95 42.83 58.00 39.25 33.35	2 2 2 1	
31	1 2 4 5 6 7 8 9 10 11	5 6 8 7 8 8 7 8 8 8 8 8 8 8 8 8 8 8 8 8 8	25 3 10 13 10 17 14 19	3 13 127 5 14 8 4 12 3 14 3 1	1 2	2 111 12 1	576 188 712 956 47 50	137 137 142 12 12 12 12 12	112 122 131 131 131	566 177 14 95 86 50	56 16 37 44 93 86 50	1 1 86 14 15 6	5 8 4 13 7 10 10	3 1 1 6 0 9 3 0 9 3 0 3 1 3 1 5 9 9 0 9 3 1 3 1 2 0 9 3 0 3 1 3 1 2 5 9 9 0 9 3 1 2 5 9 3 0 9 3 1 2 5 9 3 1 2 5 9 3 1 2 5 9 3 1 2 5 9 9 3 1 2 5 9 9 1 9 1 9 1 9 1 9 1 9 1 9 1 9 1 9 1	3 4.16 4 4.00 4 5.36 3 3.86 5 3.58 5 7.1.4 5 3.1.4 5 1.4.2 3 5.4.8	6 , 2 1 4 6 8 3 6	8,166 6,875 7,166 7,900 8,600 5,566

*For owner - occupied dwelling units and vacant nonseasonal not dilapidated units, for sale only.

Table 3.-CHARACTERISTICS OF HOUSING FOR CENSUS TRACTS, BY BLOCKS: 1950-Con.

		A	ll dwelling ar	units by o id tenure	ecupancy		by co	velling u ndition a ing facili	und	Occ	upied dwe	lling uni	its	Contra	ent ¹	Value ¹ of o unit s	ne-dwelling ructures
Census tract	Block				Vacant non- seasonal	Other vacant		No	No		Persons		Occupied	Number	Average monthly	Number	Average value
		Total	Owner occupied	Renter occupied	not dilap., for rent or sale	and non- resident	Number reporting	private bath or dilap.	water or dilap.	Total	Number reporting	1.51 or more	by non- white	reporting	rent (dollars)	reporting	value (dollars)
31 •	13 14 15 16 19 20	4 23 20 67 4 1	1 10 7 5	3 13 13 61 3	1	1	4 23. 20 66 4	2 7 20 1	3 2 11	430 206 3	4 83 80 66 3	1 7 5 2	1 9 30	33 133 53 3 53 3	33.00 32.84 29.69 36.13 100.00	1 1 3	7.33
38	1 2 3 4 5 6 7 8 9 0	8 2 2 9 0 2 2 9 8 7 1 7 2 0 6 6 7 0	220 355 360 287 177 27	582 64 699 499 428 48 41	2 12	2 2 2 1	82 90 101 92 81 72 40 65 9	237 271 28 10 122 105 105	14132 1 1	89998598 89998598 87365 867598	80 97 998 698 698 698 658 68	4 7 2 1 1 . 1		5668894160 548894160	5 1.1 2 4 3.8 8 3 0.3 4 3 3 3.5 4 4 4 2.3 9 4 4 9.3 4 4 9.3 4 3 9.9 7	7 6 7 10 18 9 5 4 9	8.14 8.41 7.76 6.26 8.75 9.95 1.2.57 8.75 6.77
	1234 1334 1456 1003 203	30 33 60 42 71 2	9 12 10 14 15 3 11 27	20 14 25 25 36 18 42	1	1 1 1 3 2	295 30 54 20 44 20 71	8 4 17 4 22 6 12	3 1 1	2002 354 3099 60 80 80 80 80 80 80 80 80 80 80 80 80 80	2 6 2 9 0 9 9 3 5 4 3 9 9 6 9 6	3 1 7 3	1	204 203 203 203 203 203 203 203 203 203 203	4 1.50 5 2.64 4 2.85 4 4.67 4 5.91 3 1.23 4 5.80	4 5 3 4 4 1 3 1 1	6.5(6.3 11.8 10.7 8.3(5.1(11.1
33	1 2 3 4 5 6 7 8 9 10	670 550 550 47 554 764 5 254 25	2098409 28409 2252 19252 10	412 3357 2257 218 25 332 18 25 331	1	2	6855437648 5437648	145 152 134 26 21	4 22 14 21 1	6855413345 6855447642	6809713345	까석 있 _러 있 - 1 러	1 2 2	5007608685 45778608685	5 6.5 1 4 0.1 6 2 4 4 1.7 8 4 2.2 0 3 5 1.7 8 5 1.7 8 5 3 8 2 3 8 2 3 8 2 5 5 5 5 5 5 5 5 5 5 5 5 5 5 5 5 5 5 5	7 10 7 5 14 8 13 5 8	722 777 878 873 863 711 871 871 871 871
	123 124 156 178 129 20	3251 551 25827 425 5527 43 7	121 216 170 188 112 17	210 33 25 42 15 15	1	1 1 2 1	3250559743 5542559743	3612576006 121330006	1 31 15 28 30 18 10	3140580739 5542560739 826	3140480739 554856886 86	1 14221711	4 11 5 9	2007 272 137 151 154 154	33.95 41.900 39.400 380.72 41.900 380.72 41.97 36.56 37.27 40.70	4 9 1 7 4 2 5 5	5.2 6.5 6.5 6.5 6.1 6.7 6.7 6.1 5.1
34	1 2 3 4 5 6 7 8 9 10	591 9655 798 5659 5452 412 41	231 214 84 14 26 15 13 8	3504 57512 49212 132 132	1 11 2 1	1 1	90894554 5964554 114	9240649947 222222	4 10 11 1 3	5 1 8 9 6 9 9 7 5 6 5 1 4 0 4 0	58 97 40 780 786 555 11 39	1 2 3 4 1	1	368 521 520 520 811 31	4 4595 4 6595 4 4595 4 35175 4 37128 4 37128 4 37128 4 3758 3 4 77.3 8 4 71.3 8 71.3 8 71.3 8 71.3 71.3 71.3 71.3 71.3 71.3 71.3 71.3	11 4 1 2 4 9 3 5 1	11.7 9.0 11.5 9.0 8.6 7.5
	11 12 13 14 15	85 82 75 70 48	27 30 15 20 15	58 52 59 50 30		1 3	85 80 67 69 47	23 15 27 13 19	11 2 7	85 82 74 70 45	84 82 74 70 45	22 4 3 1	11 13 7 6	56 50 50 50 88	3 9.8 2 3 0.3 4 4 4.4 2 3 7.7 2 3 4.3 2	9 7 2 4 5	577 656 477 64
35	1234 56789 10	74 76 534 76 83 75 83 75 82 32	114 17 38 24 13 8 7	653528 55358 599 4 599 25	3 1	1 2	735 514 760 757 8057 57 32	491 11792 2356 6	7 6 11 4 7 5 9 1	775826327 5878727 53878727 538775 3	74 762 81 750 780 760 75 80 75 80 75 80 75 80 75 80 75 80 75 80 75 80 74 80 74 80 74 80 74 80 74 80 74 80 74 80 75 75 75 80 75 80 75 75 75 80 75 80 75 80 75 80 75 80 75 75 80 75 75 75 75 75 75 75 75 75 75 75 75 75	1 N 1 16 N 1 2	8988257 882257 6	63 51 348 477 580 550 83	3568 3696 36.38 37.87 39.57 35.10 37.84 36.17	10 43 66 23 3	6.7 6.3 6.1 8.3 6.3 3.4 5.8
	12 12 14 14 14 5 17 8 9	44 67 105 71 27 27 97 71	134851 22594 128 1294	29 41 76 55 25 21 74 5	2 1 1	2 1 1 3 2	43 66 100 67 64 27 27 94 64	9 219 159 29 102 109 11	5 86 13 13 26 4	44 65 104 70 71 27 26 93 69	411 461 1608 2762 295 697 697 697 699	2 243721155 1 155	14 22 71 45 31	2 2 2 4 7 4 4 2 2 2 4 7 4 5 2 8 1 2 2 6 5 2 7 4 5 7 4 5 7 8 1 2 2 6 5 7 8 1 2 2 6 5 7 8 1 2 2 6 5 7 8 1 2 2 6 5 7 8 1 2 7 8 1 2 7 8 1 2 7 8 1 2 7 8 1 2 7 8 1 2 7 8 1 2 7 8 1 2 7 8 1 2 7 8 1 2 7 8 1 2 7 8 1 2 7 8 1 2 7 8 1 2 7 8 1 2 7 8 1 2 7 8 1 2 7 8 1 2 7 8 1 8 1 2 8 1 2 7 8 1 8 1 2 8 1 2 8 1 2 8 1 2 8 1 2 8 1 2 8 1 8 1	3 9.07 3 41.05 4 1.05 4 7.02 3 47.60 5 6.95 4 0.85 4 0.85 8 3 8.20 3 3 8.20	, 58825 P	6,8 6,3 7,6 4,5 10,1 5,5 7,0

¹For renter - occupied dwelling units and vacant nonseasonal not dilapidated units for rent. ¹For owner - occupied dwelling units and vacant nonseasonal not dilapidated units, for sale only.

Table 3.-CHARACTERISTICS OF HOUSING FOR CENSUS TRACTS, BY BLOCKS: 1950-Con.

		A		units by oa ad tenure	cupancy		j by co	velling u ndition <i>t</i> ing facili	nd	Oce	cupied dwe	lling uni	its		ct monthly rent ¹	Value [‡] of o unit s	ne-dwelling- ructures
Census	Block			·	Vacant	Other	Frank	No	No		Persons				Average		
tract		Total	Owner occupied	Renter occupied	seasonal not dilap., for rent or sale	vacant and non- resident	Number	private bath or dilap,	running water or dilap.	Total	Number reporting	1.51 or more	Occupied by non- white	Number reporting	monthly rent (dollars)	Number reporting	Average value (dollars)
35	80	59	19	40			59	39	37	59	59	4	49	40	36.52	5	7,940
36	1 2 3 4 5 6 7 8 9	80 83 85 82 70 129 98 14 93	377 270 286 286 328 29 29	4255 5534 5534 5912 162	1	111	79 81 83 69 126 90 13 90	30 50 15 19 8 38 30 4 31	24 37 20 8 4 12	79 82 85 70 129 13 91	79 82 85 78 69 129 91 13 91	1 3 4 5 9 8 10	40 6	9402386 5548612 162	3617 3220 40.74 36.48 38.88 4214 48.03 38.00 43.03	20 9 11 10 11 10 16 7	9,490 7,277 9,363 6,500 8,954 7,100 6,268 8,885
	10 112 13 14 156 17 18 19	1 2 1 6 4 5 9 2 1 4 8 6 4 7 9 8 9 6 6	39 205 176 13 189 191 20	80 49 42 15 34 46 58 78 44	1	1	121 562 57 21 48 64 79 863	43 136 137 29 35 39 20 22	3 5 18 34 35 10 9	119 604 59 21 47 64 77 89 64	119 58 62 57 21 47 64 77 88 63	4 4 1 3 4 6 4 2	33 41	78899 3899 1349 4574 5743	37.43 36.89 36.04 41.69 31.75 37.72 36.86 333.37 37.58 33.52	18 61 5 2 3 8 7 2 5	5.088 4.500 8.100 6.666 4.000 4.857 4.100
	20 21 22 23 24 25	76 79 70 73 58 56	18 19 21 18 20 8	58 60 49 52 38 48	2	1	74 76 67 73 58 56	17 14 28 17 15 24	13 12 18 11 13 21	76 79 70 58 56	73 78 67 58 56	1 4 3 7 4 6	58 40 44	57 58 48 53 38 46	37.59 31.24 37.52 38.79 33.39 38.63	4 8 4 2 3 4	850 595 7,125 6,000 20,500
37	1 2 3 4 5 67 8 9 1.0	21 50 51 70 66 103 81 63 83	736059 19719 29319 2192	134 359 4937 602 602 642 6	1 2 1 2 1	1 2 2 1	21 50 51 68 60 65 20 80 80 80 80 80 80 80 80 80 80 80 80 80	24 44 19 27 34 18 97	4 10 2 7	20 47 51 69 58 66 991 61	20 47 51 69 57 64 980 80 80 80	3 3 1 7 2 1		143 3509 424 516 46516	47.92 43.82 42.82 42.84 42.95 42.90 42.90 42.90 48.54 39.54 34.24 47.83	1 7 4 13 7 6 7	5,9 2 6 6,2 5 0 7,7 0 0 7,6 5 7,6 5 1 5,6 4 1 0,2 5 0 5,8 5 7
	112 13 14 15 167 18 20 21	89 121 114 54 54 108	213364 33364 1255 1 255 25	67 58 81 34 44 30 83 83 83		1 1 1	8 88 119 112 60 36 43 47 54 108	6 40 75 326 5 9 19 5 28	65 359 74 36 41 31 2	8 88 121 114 60 8 36 49 53 54 108	88 119 113 60 35 39 52 54 108	54 42 3 3 3 3	1 4 2	55 86 80 33 24 30 25 37 80	4 3.40 3 6.30 4 2.91 3 5.87 4 1.75 3 1.00 3 8.75 2 9.46 3 5.8 3 3 5.8 3 3 8.3 3	7 10 7 12 3 6 6 3 10	750 7508 766 658 646 548 600 680
38	1 2 3 4 5 6 7 8 9 10	75 81 82 57 80 53 74 65 98	1894026172 7222222222222222222222222222222222	4333 55300 447 71	1	4	751 811 57 803 73 65 73 657 102	10 4 10 8 13 11 8 17	1 1 2 4	75 812 57 802 574 65 903	79 81 57 80	1		411 55389 45446 67	4 3 3 1 4 7 6 2 4 0 0 6 4 0 5 4 6 3 4 4 6 3 7 9 3 4 0 6 5 4 9 6 6 4 8 6 6	9739499727	2233 847 8831 837 837 837 837 837 735 735
	12 12 14 15 15 17 18 19	30 26 38 34 11 35 8 57	16 8 12 11 2 1 1 14 9	14 16 26 21 6 10 21 47	1	8	30 22 38 32 8 10 34 57	2 4 8 8 3 3 17	1 2	30 24 38 32 8 11 35 56	24 38 32 8 11 35 56	1		14 16 24 20 6 9 20 47 30	39456 3456 3755 2955 3456 455 456 458 886 3126	3 3 4 3 1 3 1 4	7,43 7,00 7,17 5,00 8,90
	20	44	13 14	31. 28	1.		44	4	8	44		3	5	27	4 5.88	6	6.550
39	1 23 45 67 89	70 82 71 59 45 14 118 29	31 33 29 19 10 6 2	38 47 41 37 35 81 16 15	2 1 3	1	69 82 70 58 45 14 117 29	11 92 25 93 32 8	2 8 2 3 2 7	69 80 70 56 45 14 11 18 28	79 69 56 45 14 11		L 5	38 47 42 39 34 11 16 15	3 4 8 9 3 6 21 3 8 42 3 3 7 6 5 4 8 5 5 4 8 5 5 4 8 5 5 0 3 6 5 8 4 3 4 4 8 6	8	7,95 7,98 8,10 6,17

¹For renter – occupied dwelling units and vacant nonseasonal not dilapidated units,for rent, ¹For owner – occupied dwelling units and vacant nonseasonal not dilapidated units,for sale only.

Table 3.-CHARACTERISTICS OF HOUSING FOR CENSUS TRACTS, BY BLOCKS: 1950-Con.

		A	ll dwelling aı	units by o nd tenure	ccupancy	,	by co	welling un ndition a ing facili	und	Oc	cupied dwe	lling un	its		ct monthly cent ¹		ne-dwelling- ructures
Census tract	Block	Total	Owner occupied	Renter occupied	Vacant non- seasonal not dilap., for rent or sale	Other vacant and non- resident	Number reporting	No private bath or dilap.	No running water or dilap.	Total	Persons roor Number reporting		Occupied by non- white	Number reporting	Average monthly rent (dollars)	Number reporting	Average value (dollars)
39	101 123 133 145 156 177 180	494 131 554 604 607 612 602	25 10 17 14 27 26 20 20	234 21 40 397 377 352 42	1 1	1	484 307 574 560 774 612 86	19237 101516 12516	17 1 7 9 23 4	9411739412 555941287 687	4417 559413 7687 87	2		21 14 277 376 345 454 41 62	35.001 35.001 35.35 35.351 35.451 35.459 35.59 3	11 5 8 7 11 2 10 6 4	7.681 6.700 7.250 8.842 7.681 7.130 7.250 7.250 4.375
	19 20 21 22 23	87 4 70 72 55	23 36 23 26	64 34 49 28		1	4 69 71 54	20 14 9 13	1 2	4 70 72 54	4 69 72 53	1		3 32 46 27	29.56 40.21 38.41 33.40	15 7 13	6.500 6.171 7.692
40	1 2 3 4 5 6 7 8 9 10	56 72 58 599 116 80 54 41	2 9 6 4 8 2 2 4 9 6 4 8 0 7 6 6 1 1 1 1 1 1 1 1 1 1 1 1 1 1 1 1 1	31 432 301 559 548 30		1	54 56 51 799 160 864 41	1128 84 1315 1518 1518	167 222 21 7	528 528 5599 5599 1854 1854 1	52754995 577995 116974 154995 116974 141	1 3 1 2 3 5 4		0129198389 5589 5389	3 5 4 3 3 5 4 3 3 9 5 4 2 3 9 5 5 0 3 5 5 5 0 3 7 6 4 3 5 5 6 3 7 6 4 3 5 0 4 3 5 0 5 0 5 0 5 0 5 0 5 0 5 0 5 0 5 0 5 0	12 11 11 10 11 17 10 11 17 20 2	6.300 7.445 6.457 7.818 9.045 6.0545 6.255 6.333
	11 12 13 15 16	30 49 19 55 3	7 14 3 13	23 34 16 41 3		1	30 49 19 55 3	21 3 19 1		30 48 19 54 3	30 48 19 53 3	1 7 2 1		23 34 16 41 3	4 4.5 6 3 5.5 0 3 8.6 8 3 7.9 0 3 7.3 3	3 2 5	5,833 5,700
41	1234 567890 10	59 764 551 797 518 578 5186	27 27 23 18 15 14 5 14 5 18	30 542 433 455 65 403 46	1 2 2	2 1 1 1 2	5944 659 787 518 5186	4286938920 18920	1 1 4 8 3 3	5773510848 577510848	590110838 6567751	2 1 12 14	1.	998136413 8443456413	9 8 8 6 9 9 4 8 6 9 3 4 5 8 6 0 9 3 4 5 8 4 4 1 8 3 4 4 4 1 8 3 1 4 6 5 3 8 9 4 4 5 3 8 9 3 4 6 5 3 8 9 3 4 8 3 3 8 9	13 7 6 11 5 2 3	7 & 3 0 6 & 5 7 8 & 4 2 6 & 5 0 7 & 5 4 5 5 7 0 6
	11 12 13 15 16	75 58 54 63 65	15 21 16 10 15	40 58 34 36 51 44	1 3 2 2 1	ء 1 5	71 57 52 62 64	16 26 12 22 21	1 1 1 5	64 73 55 52 61 59	64 72 55 52 61 58	4 4 11 7 2	1	43 54 36 37 53 43	5227 4622 4610 4658 4500	4 3 3 7 8 3 8 3	9250 11666 7500 10857 10000
42	12345678911	45 38 44 76 380 990 1132	8 13 15 11 4 19 18 9	3391 4617 888 888		3	4479 1930 788999 1029	1355949634 156834	2 1 1 2 3 1	458 489 447 8097 132 132	4794289961 7994289961 79961	2 2 2 3 3 3 3 3 3 3 1 1 2 2	2	31 22 40 626 70 77 86	6015099 46015099 45036699 45036670 36670 36670 4670 4670 4670 4670 4670 4670 4670	1 5 4 8 8 4	10.700 8.875 12.125 7.437 5.575
	12 13 14 15 17 18 19	51 66 79 51 64 118 85 83	67 17 18 5 5 6 9 6	43 49 61 45 57 111 76 77	2 1 1	1 1	49 66 70 51 62 111 80 75	23585562 23585562 23562 2409	11 12 6	49 66 79 50 62 117 85 83	49 65 78 50 60 114 82 82	94 7 56 4 7		23 43 47 60 44 54 107 72 73 73	4 2 5 5 5 5 5 5 5 5 5 5 5 5 5 5 5 5 5 5	1 40811848	9.875 7.916 6.581 9.125
43	1 2 3 4 5 6 7 8 9 10	255 88 88 60 46 23 34 57 116 89	14 7 135 7 10 28 13 12	2383 830 471 122 987 77	3 2 1 3	2 1 3 2	2397 8899 459 35147 187	2685482289 11289	8 13 4 6 3 4 7	252 86 87 60 40 326 111 89	244 866 860 460 316 118 8	25 12 10 10 11 14	1	238194033986 74033986 794033986	26 26 26 26 27 14 28 26 25 25 25 25 25 25 25 25 25 25	4 1 3 3 2 2 2 5 3 1 5 3	6.875 8.166 7.666 8.232 7.066
	11 12 14 16 17 18 renter-occ	43 137 63 42 15 49	22 15 10 11 3 19	20 116 530 12 30	5	1 1 1	43 132 62 42 15 49	3 81 13 4 12 15	1 3	42 131 63 41 15 49	41 129 63 41 15 49	8 2 1 2		19 120 52 30 12 29	39.57 49.15 48.51 48.99 41.99 41.99 59.96	14 8 4 3 1 11	6,264 8,275 6,766 6,845

¹For renter - occupied dwelling units and vacant nonseasonal not dilapidated units for rent. ¹For owner - occupied dwelling units and vacant nonseasonal not dilapidated units for sale only.

Table 3.-CHARACTERISTICS OF HOUSING FOR CENSUS TRACTS, BY BLOCKS: 1950-Con.

		A		units by o d tenure	cupancy		by co	velling u ndition s ing facili	ınd	Occ	upied dwe	ling uni	its		ent ¹		ne-dwelling- tructures
Census	Block				Vacant	Other		No	No		Persons roon	per			Average		
tract		Total	Owner occupied	Renter occupied	seasonal not dilap., for rent or sale	vacant and non- resident	Number reporting	private bath or dilap.	running water or dilap.	Total	Number reporting	1.51 or more	Occupied by non- white	Number reporting	monthly rent (dollars)	Number reporting	Average value (dollars)
4 3	19 20	72 41	18 17	54 24		1 1 1	72 41	16	7	72 41	72 41	4	б	53 23	39.62 3530	55	7340 5900
- 4 4 *	1 2 3 4 5 6 7 8 9 10	59 55 86 33 100 193 131 83	19 25 16 147 210 11	399 662 5265 852 1489 1172	1 1 2 1	1	59 55 85 30 10 73 19 18 3	. 9473152657	3 1 4	584 588 68299 1909 7293 183	58 55 68 399 199 727 282	2 1 9 6 11	-	39 28 526 852 129 1499 171	51.51 39.71 51.77 57.42 53.01 53.00 48.22 48.22 46.91	8 13 2 3 1 1 2 9 4 2	10.625 9.765 13333 9.333 11.625
	11 12 13 14 16 17	85 101 120 138 101 82	9 2 2 2 2 1 6 14	74 99 111 114 95 68	3	5	83 100 116 137 96 78	33 53 58 77 56 47	1	83 101 120 135 101 82	83 101 118 135 101 76	6 2 2 5 1 0 8	1	73 99 109 114 92 64	50.60 50.71 46.71 55.67 52.77 40.39	4 2 8 1 4	11750 10750 13979
4 5	1 2 3 4 5 6 7 8 9 10	55074 55074 5424 524 494 44	835130012 2212 2012 125	124 324 732 232 312 312 31 32 31 32 9	2	1	555 550 554 411 5283 443	6 10 14 14 7 9 7 9 7	1 1 1 2 1	55974243 55974243 5297424 5297424 44 44	559732539 8548539 45393 45393 443	21 1 21		29521241 52752 7325 7325 7325 7325 7325 7325 732	39.62 352.36 404.23 441.37 33.99 33.98 33.98 341.32 41.32	7 12 11 7 10 12 11 5 6 1	6337 77981 6000 56000 6387 5500 56837 56832 56832
	11 12 13 14 15 16	34 10 94 70 43 50	4 5 23 22 15 26	28 5 71 47 28 24	1	1	34 10 94 69 41 50	2 1 16 3 14	12	38 10 94 69 43 50	32 10 94 69 42 49	1 1 2	l	28 5 70 44 28 21	48.39 34.80 46.47 48.59 47.85 55.42	1 1 4 11 7	637 9,31 9,71
4 6	1234567801 111	64 88 66 759 809 497 50 97 52 80 97 52 80 97 52 80 80 80 80 80 80 80 80 80 80 80 80 80	2020 2020 2020 2020 2020 2020 2020 202	1359856455 4558856455 8885	1 2 1 2 2 2	2111	64 66 759 886 759 808 86 32 22	7 23 15 16 14 8 7 10	5	52725995 575995 4432 22	3130699632 68675574432	4 2 1 1 1 1 2 4	[13 4 9 4 5 4 4 4 4 4 5 4 4 9 5 0 0 0 1 4 1 5 0 0 0 1 1	48.12 40.69 44.77 43.655 39.03 41.08 350.80 350.78	5157556834	8659 9042 1030 97756 7796 550
•	12 13 14 15 16	32 79 50 63 60	15 17 23 19 18	16 62 27 44 42		1	31 78 50 63 60	8 24 7 2 12	21 21 2 1	31 79 50 63 60	31 79 49 63 59	1 2 1 1	1	1998 1998 1998 1998 1998 1998 1998 1998	45.35 37.01 35.11 36.19 35.56	3 6 12 5 6	5.660 7.410 7.000 7.800 6.910
47	1 2 3 4 5 6 7 8 9 10	85399 23399 7810 780 77 7	1032244 2322444 3251 2312 2314 2311	7 20 37 1 7 8 7 3 8 7 3 4 3 4 3 4 5 2	2	1 .	65 251 57 47 20 70 70 71	423343572 15723	41112	8 25 359 492 781 59 781 77 73	8 24 339 490 701 59 73 71	1		7506677349 23134344 344	2 9 28 3 7 20 2 9 .9 4 4 3 2 9 3 8 4 4 3 9 8 3 8 4 4 1 8 4 3 .0 4		7.765 8.37 8.800 7.805 9.750 11.57 8.200 9.61
	1123 1134 11567 1157 11990	4 2 5 5 5 5 5 6 2 2 5 5 1 9 5 5 1 2 1 2 1 2 1	16 19 19 18 19 18 18 12 13 17 1 40	26 35 26 32 44 36 15 38 121 81	1 1 2 1	8	41 544 560 529 599 189 119	3 6 5 5 5 5 5 5 5 6 5 5 8 7 3 7	5 2 6 1 5 11	42 53 453 52 52 52 192 121	42 515 452 551 551 27 191 120	1 2 1 2 5 8		27 27 27 27 27 27 27 27 27 27 27	40.54 3818 4407 48292 41.52 3720 47.87 4518	5698632435 215	9,56 6,58 7,88 8,97 8,68 8,00 8,00 9,1,69 8,94
	21 22 24 25 26 20 20 20 20 20 20 20 20 20 20 20 20 20	109 64 49 51 60 69 62 32	8 8 8 9 9 9 9 9 9 9 9 9 9 9 9 9 9 9 9 9	76 384 29 39 430 406	1	4	108 62 48 51 57 67 62 32	19 8 4 7 10 6 11	3 7 3 2 2 2 1	104 64 49 51 60 69 62 33	1034 499 499 552 3 662 3	9 1 2 1 2		74 38 24 29 39 43 40 26	3981 37179 353397 38825 38825 4307	6 8 10 10 7 7 7 1	8,50(8,87; 7,24(8,60(7,78; 7,64; 8,57;

¹For renter - occupied dwelling units and vacant nonsensonal not dilapidated units for rent. ²For owner - occupied dwelling units and vacant nonsensonal not dilapidated units for sale only.

Table 3. -- CHARACTERISTICS OF HOUSING FOR CENSUS TRACTS, BY BLOCKS: 1950-Con.

		A	ll dwelling ar	units by ou ad tenure	ccupancy		by co	welling u ndition a ing facili	nd	Occ	upied dwe	lling un	its		et monthly rent ⁱ		ne-dwelling- tructures
Census tract	Block	Total	Owner occupied	Renter occupied	Vacant non- seasonal not dilap., for rent or sale	Other vacant and non- resident	Number reporting	No private bath or dilap.	No running water or dilap.	Total	Persons roor Number reporting		Occupied by non- white	Number reporting	Average monthly rent (dollars)	Number reporting	Averago value (dollars)
48	123456789	6584367 65776511 11	2 3 3 4 3 0 6 3 2 2 3 6 3	38 355 40 49 43 27 4 12		1	469 588 715 57 105	1 1 3	1	6583 736 570 15	596 757 557 105	1		3350713 4442 12 12	51.73 38.54 40.02 40.02 43.51 42.52 36.00 41.91	891-36521	7875 9782 9149 8000 1566 8700
	10 1123 1123 115 115 115 115 1129 1129 1129 1129 112	85 4007 5687 5571 414 479	25 247 2217 2299 155	60 250 34 400 312 225 324 40 312 225 322 42	1	3	84 49 58 67 57 404 47 68	5 1 736 4 77 76	1 4 7	85 497 5577 676 541 247 67	85 497 566 655 404 47 66	2 1. 2		5 5 5 5 5 5 5 5 5 5 5 5 5 5	4 3 20 4 1 7 2 4 2 7 0 4 4 6 2 3 9 5 6 3 8 7 1 4 0 9 5 5 1 0 9 6 5 1 0 9 6 4 7 0 7 4 7 0 7	2 110 64 106 22 5	10545 99990 8555 8583 8980 8200 7416 8400
	2 2 3 4 5 6 7 8 9 0 2 2 2 2 2 2 2 2 2 2 2 2 2 2 2 2 2 2 2	458 788 4425 83 83	14 31 14 14 13 17 14 10	28 34 46 30 29 18 13 23	1	1	43 54 768 425 283 283	5 4 16 1 3 3 10	2 1 2 1 1	425 7784 425 784 425 73 37 3	42 65 76 442 35 27 3	1		8464958 3464958 1112 128	40.96 34.88 39.34 43.00 44.75 46.88 39.83 37.69 42.77	4 15 11 6 29 6 4	9750 7200 7785 11281 10500 7555 8083 6785
4 9	1 2 3 4 5 6 7 8 9 0	69 52 50 58 79 79 63 77 4	3365919978 31878 318978 2888	30 336 128 398 134 398 43 43	2	1	65 65 160 41 39 33 70 74	7715333565	1 5 & 3	662 557 777 670 71	664 510 557 697 670 70	1 1 1 1		9364888403 2364888403 13403	3893 36645 38645 38356 43336 43338 4194 39932	164 141 221 164 10 10 5	7,731 7,245 8,945 8,956 9,250 8,460 8,460 8,466 8,466 9,00
	11 12 13 14 15 16	73 65 70 79 64 69	25 29 34 25 27	47 35 36 49 38 41	1 1	1 1 1	37 64 69 79 63 67	6 5 13 7 6 1	5	72 6.4 70 77 63 68	72 64 70 77 62 68	1 2 1		46 34 37 47 38 39	38.10 44.08 41.17 37.14 44.89 38.12	8 6 13 6 11 8	13,500 9,500 10,246 8,666 8,318 8,250
50	1234 567 890	697 699 742 600 77 8600 77	301 355 132 132 314 132 297 227	7513769913 3342424913	1111	2 2 1 1 1 1	677 677 375 402 860 702 72	764 1489 565	1 3 1 1 2 1 2	67 66 38 75 40 85 70 70	67 66 58 74 40 805 70 68	1 1 2 1 1 1 1 1 1 1 1 1 1 1 1 1 1 1 1 1		5324341703 33424941703	4 4.0 8 3 5 2.8 8 4 1.0 4 4 3.0 0 3 0 3.1 9 3 9 5.4 3 9 5.4 3 8 1.6 4 6 1.6	13 14 8 7 9 4 5 7 10 6	8561 7825 78325 78335 88353 58325 78355 8325 72116 8916
	11 12 13 14 15 16	68 65 79 83 96 5	28 31 26 32 37 3 3	37 34 53 47 56 31	2	1 2 3 1	66 65 79 82 95 65	7 4 7 11 6 10	4	65 65 79 79 93 64	65 65 79 79 92 64	1		36 343 59 54 54 54 54 51	41.69 45.61 38.81 41.16 39.18 37.32	8	8.142 9.708 9.800 7.625 8.736 8.111
51	1 2 3 4 5 6 7 8 9 10	56004833289 142513289	228 111 77 27 30 21	3896 12990 128 128	1.2	1	555 200 200 258 122 512 121 57	833125 25 23		5460 2003 1286 1326 1429	53 46 20 10 23 56 13 12 59	1		3269 6769 12890 12890 1185	4 99.11 3 99.11 3 99.11 3 90.67 4 02.70 3 90.67 3 93.50 3 95.50	14 14 1 8	7,650 9,625 10,557 7,350 8,875 8,000
	112 112 112 112 112 115 115 115 115 115	432 6230 1070 834 2892 52 52	163 156 368 325 14 102 2	245 457 460 469 11399 1199	1 3 2 2 2	2 4 1	432 622 1059 79 34 289 52	3 5 13 10 3 4 1 4 1 7	4 2 1 1	40 18 62 99 68 78 34 29 51	40 18 68 68 68 73 68 73 68 73 68 73 68 73 68 73 68 73 68 73 68 73 68 73 68 73 68 73 68 73 68 73 68 73 74 69 73 74 74 75 75 75 75 75 75 75 75 75 75 75 75 75	1 1 1 1 1		25 15 45 40 46 19 147 29	38.48 55.80 50.08 42.75 39.12 50.05 40.63 51.00 51.00 42.37	212047052 12052	8.666 7.875 7.901 6.900 8.700 8.250

¹For renter - occupied dwelling units and vacant nonseasonal not dilapidated units for rent. ¹For owner - occupied dwelling units and vacant nonseasonal not dilapidated units for sale only.

18

Table 3.-CHARACTERISTICS OF HOUSING FOR CENSUS TRACTS, BY BLOCKS: 1950-Con.

=

											00 I KV	<u></u>		.00083:	1950 – Co)11. T	
-	2	A	ll dwelling aı	units by oa ad tenure	ccupancy		by co	welling u ndition a ing facil	and	Oc	oupied dwe	lling un	its	Contra	et monthly rent ¹	Value ¹ of o unit s	one-dwelling- tructures
Census tract	Block	Total	Owner occupied	Renter	Vacant non- seasonal not dilap., for rent or sale	Other vacant and non- resident	Number reporting	No private bath or dilap.	No running water or dilap.	Total	Persons room Number reporting	1.51 or more	Occupied by non- white	Number reporting	Average monthly rent (dollars)	Number reporting	Average value (dollars)
51	88 83 84 85	45 48 75 71	20 22 30 33	2 2 2 6 4 5 3 8	1	2	45 48 74 71	2 5 6 10	1	42 48 75 71	42 48 72 71	1	1	21 254 37	4 3.00 4 9.60 4 2.86 3 7 4 8	9 6 11 13	8277 99916 7954 10892
52	1 3 3 4 5 6 7 8 9 0 10	819 708 74566 355	5885465590 33122590	463 414 444 423 4163 4163	1	8 S	318980864 569864 5635 55	23 6 15 4 11 4 7	8 6 1 2 1 3	81 199 70 456 55 55 55	118880 1667 45655 552 552	ง 12 11		4 3952 835 835 835 835 835 835 835 835 835 835	3665 37305 37305 4338 4386 486 486 486 4 367 4 377 4 377 5 5 5 5 5 5 5 5 5 5 5 5 5 5 5 5 5 5	14 8 9 11 13 9 10 7 11 10	5068 3068 84.1477 5084045 684040 8908 780 8005 780 8005 780 8005 780000000000
•	1234567890 1111112	7263 9460 5567 647 87	312892 34192926 1316 29	402 455 267 39 41 54 56	1 1 1	1	7031 9419 764 5716 87	8 6 12 11 5 8 6 14	1 3 5	714 935 4498 5764 85	713359 9459 5764 84	24 212	1 4 15 8 10 11 20	36 324 265 346 256 453 453 54	595 7257 7077 607 7077 607 807 807 80 80 80 80 80 80 80 80 80 80 80 80 80	14 13 23 8 12 9 10 3 9	6.164 5.269 7.278 8.0621 7.291 8.388 8.280 10.500 9.144
	81 82 83 85 85	63 74 73 49 45	31 29 30 26 22	୬ 4 ର 4 4 ର ର ର ର	1 1 1	1	62 72 72 45 45	5 8 13 2 13	1 1	63 73 72 48 44	62 73 72 47 43	35 35 35	20 21 24 3 11	32 43 38 21 22	5221 3958 4257 3733 3736	7 10 9 13 11	11714 8810 7855 6115 6372
53	1 2 3 4 5 6 7 8 9 10	6927 773226 1151 26	257144 3144 29868	33588677557 4243355 51	1	1 2 1 1	69262815516 77815516	15 17 224 20 20 10 8	2 12 11 3	8062226515 6477881152	60629 779155 1155 1525	5 4 1	8 4 2	43 22 40 38 76 77 57 75 16	7 8) 980 96 8 0 9 8 0 9 7 8 0 9 8 0 9 7 8 8 8 8 8 9 7 8 8 1 8 8 8 8 8 1 9 7 8 0 8 8 8 8 8 1 9 7 8 0 8 8 8 1 8 9 1 8 9 1 8 9 1 8 9 1 9 1 8 9 1 8 9 1 8 9 1 8 9 1 8 1 8 1 8 1 8 1 8 1 8 1 8 1 8 1 8 1	129 195 1489 55 71	7.483 7.160 8.285 7.535 7.550 6.200 9.071
	11 12 13 14 15 16 17 18	59 759 98 383 78 81	1791 2310 1374 248 148	41 458 50 45 50 45 50 51	1 1 2 1	1 1	59 759 90 382 78 80	211254698 1254698	10 6 21 24	58 74 59 82 79 79	58 709 88 38 88 75 75	1 1 22 1	2 9 11 9 16 2	39 47 57 145 59 59	4 0.7 1 3 8.45 3 9.33 3 7.03 3 9.23 4 2.20 4 1.87 4 3.30	13 137 177 14 85	6.946 80317 8.364 8.365 6.342 6.500 8.200
54	1 2 3 4 5 6 7 8 9 10 11 12	9549 6594 7831 5869 791 690	381704 81704 18217 1828 11 187	8567876370 713586 45	2 1 1 1 1 2 1	21	5394317690 8957835737 67	6 6 3 5 7 1 3 8 4 13 8 4	3 6 1 4	93774 8318 57391 578 78318 57391 578	96574217591 57835737 67	1 1 3 3 3 1 2 4 4	1	01167274447 355135447 451	4 9.88 4 0.51 4 7.16 3 3.45 2 7.35 5 6.61 4 7.54 5 2.25 4 7.54 5 0.00 4 8.25	12 15 54 12 76 34 1 12	$\begin{array}{c} 7.308\\ 7.340\\ 7.500\\ 7.500\\ 6.416\\ 4.928\\ 11.616\\ 10.333\\ 10.250\\ 10.833\end{array}$
5 5	1 2 3 4 5 6 7 8 9 10	58095318 65318417	8966623479 2212322479	9129465048 2423455048 14234145048	3	1 1 3	57365398297	3715569343	1	57 37 60 50 50 58 65 41 37	5085088317 5685437	15 12 1		8119465927 2423465927	37.64 397.64 397.64 37.64 37.65 37.55 40.55 37.80 37.80 35.09 43.70	7 8 6 1 8 5 9 7 4	824625 83625 83006 73725 94665 9.4066 86282 1065
	11 12 13 14 15	49 43 47 68 64	20 25 23 27 29	27 18 22 41 34	1	S S	47 42 44 60 63	6 6 7 9	4 3 1	47 43 45 68 63	46 43 45 66 62	1		26 12 21 36 33	4 4 2 1 4 4 0 0 4 6 4 2 4 4 2 7 4 3 9 0	6 12 5 9 12	10,333 9,958 9,500 6,966 10,041
56	1	88	3.0	58			60	25	17	88	88	З		56	32.71	6	7.833

¹For renter - occupied dwelling units and vacant nonseasonal not dilapidated units, for rent. ¹For owner - occupied dwelling units and vacant nonseasonal not dilapidated units, for sale only. Tion.

Table 3.-CHARACTERISTICS OF HOUSING FOR CENSUS TRACTS, BY BLOCKS: 1950-Con.

. Mari

		A	ll dwelling ar	units by o id tenure	ccupancy		by co	welling u indition a ng facil	ind	Oc	cupied dwe	lling un	its	Contra	et monthly rent ¹	Value [*] of o unit s	ne-dwellin tructures
Census tract	Block				Vacant non-	Other		No	No running		Person		Occupied		Average		Average
L1801		Total	Owner occupied	Renter occupied	seasonal not dilap., for rent or sale	vacant and non- resident	Number reporting	private bath or dilap.	water or dilap.	Total	Number reporting	1.51 or more	by non- white	Number reporting	monthly rent (dollars)	Number reporting	value (dollars)
56	2345678	77 65 70 69	30 33 32 28	46 32 38 41	1		76 65 68 67	19 5 1 7	1.1 2	76 65 70 69	76 64 69 69	22		47 32 37 41	37.91 37.59 41.94 40.21	8 1.6 4 8	6.68 7.75 7.35 8.77
	6 7 8 9 10 11	69 48 81 83 70 61	33 21 28 31 32 23	41 347 532 38 38	8	-	68 48 80 83 68 61	14 29 21 13 10	4 1 1	67 48 81 83 70 61	67 48 80 83 68 61	2	-	7157 2056 357 3056	32.94 34.85 38.86 35.02 39.11 35.27	11 2 12 10 9	6.7 4 7.0 7 7.9 5 9.2 2
	12 13 14 15 16	67 64 62 51 110	26 31 35 24 35	41 32 27 27 74		1	54 64 63 49 105	9 5 5 13 48	1 3	67 63 62 51 109	66 63 62 51 108	2 1 1 3 3	1	39 32 25 27 73	57.46 36.93 33.52 41.51 30.89	11 13 21 5 9	7.36 7.8 6.7 6.3 7.3 1
57	12345689	74 70 94 105 43 13 70	11 26 35 45 18 23	63458857 458857 47	3 1	1 1	72 69 92 105 43 13 64	8 11 32 17 6 19	1 4	74 70 90 103 43 13 70	73 70 90 103 43 13 68	4 2 4 1	1	63 43 58 58 58 58 58 58 58 58 58 58 58 58 58	54.25 43.44 31.68 403.14 56.60 39.60 39.31	4 10 11 4 1 4 7	7.7 5 7.5 0 5.7 2 5.7 5 7.3 7 8.9 2
	10 11 12	66 84 69 57	23 23 35 21 22	43 47 48 32	2	2	47 75 68 56	19 30 18 11 26	4 5 6 3 1 9	66 82 69 54	63 82 69 53 50	1 1 2 5		41 45 44 33	31,31 35,08 49,50 34,90	7 14 11 4	7.50 5,14 7,81 6,11
	13 14 15 16 17 18 19	50 79 156 53 23	19 1 27 8 29 21 9	31 52 55 26 34 14		1	49 79 136 523 23	26 33 56 16 10 6	9 5	50 793 155 253	50 79 13 54 55 23	5 3 2 2 2 2 2		29 4 51 24 33 14	24.75 35.50 20.750 320.750 322.65 322.65 322.65 322.65 327 327	8 1 1.2 3 1.0 2 3	5.8 5,9 1 8,0 7,7 9,0
58	1 2 3 4 5 6 7 8 9 10	44555977247241	30672 2272 400 307 202 202 202 202 202 202 202 202 202 2	1 2 2 3 7 0 6 9 7 2 1 2 2 2 7 0 6 9 7 2	1	1	4 4 4 5 5 1 6 5 5 7 7 4 5 2 6 4 5 5 6 4	2 663 47	τiα	44 509 551 62 47 47	4 4 0 5 5 8 5 5 1 5 7 4 5 7 7 5 7 7 7 7 7 7 7 7 7 7 7 7 7 7 7 7	111		1 2 3 5 7 4 7 7 2 1 2 2 2 5 7 4 7 7 2	5 8 8 6 1 5 8 9 9 9 5 5 8 8 6 7 7 7 5 9 8 4 7 9 9 8 4 4 7 9 9 8 4 4 4 7 9 9 8 4 4 4 4 4 4 4 4 4 4 4 4 4 4 4 4 4	1938 1980 1980 1980 1980 1980 1980 1980 198	1 8.0 1 6.8 1 1.4 1 1.5 9.0 7.4 9.7 8.7
	11 12 13 14 15 15 17 18 19 20	52 40 33 13 34 11 58	16 21 23 21 18 10 14 8 29	362 177 153 203 8	1	1	9 2 0 9 3 3 9 4 4 4 0 9 3 3 9 4 1 5 4 1 5	475 5 24	3	523 4408 333 339 41 57	1307339410 54433139410	3 1 2		5276554924 111 21 22	36.74 39.361 465.866 50.60 57.7 37.0	3 136 8 6 8 7 6 15	8.5 8.2 9.9 1.20 1.5 8 1.0 9 1.2 5 8 1.2 5 3 8 1.1
	23 25 26 27 28 29 30 31	29 65 73 4 5 5 5 5 5 5	12 25 26 39 41 11 5	17 40 24 31 10 4	S	. 3	93024455 8657 8 55	2 2 2 2 2 2 2 2 2 2 2 2 2 2 2 2 2 2 2	1	29 65 50 70 4 21 5 5	29 50 70 21 55 55 55	1 2 2		16 39 24 30 10 4	40.50 41.10 57.91 52.43 52.40 58.25	10 10 17 4 7 5	9.0 7.9 13.4 11.0 13.7 10.8
59	1 2 3 4 5 6 7 8	62 32 22 760 10 10 10	38 20 12 14 31 52 27	294 1137 291 5 5	1	1	6322 8322 766 90 10	8 5 10 4 12 7 2	1 3 1 6	61 34 22 24 71 60 103 10	61 34 22 70 101 10	1		23737924 137924 4	2645555 7711755555 47255766557 7855786 78578 786578 786578 786578 786578 786578 786578 786578 786578 786578 786578 786578 786578 786578 786578 786578 786578 786578 786578 7875778 777778 7875778 787578 7875778 7875778 7875778 7875778 7875778 7875778 7875778 7875778 7875778 7875778 7875778 7875778 7875778 7875778 7875778 787577777777	8 1 2 4 2 8 17 16	1 0 .3 7 .4 7 .8 7 .2 7 .2 7 .4 8 .3
	9 10 112 14 16 17 18 19 21	63 4 9 4 5 9 14 5 3 29 7 5 1 4 7 1	27 21 26 10 30 38 43 29 26	36 55557 1677 384 343	1	12	647 8144305139 75139	46 322 961654	1 5 6 2 1	1037 4 9145315139 7869	1627 1145085039 9132878659	3 1 2 1	1	466 464795821 32 6 21535821	37867 9399 50377 5037707 505077354 305077359 50714953 3140953 3150953 3140953 3140953 3140953 3140953 3140953 3140953 3140953 3140953 3140953 3140953 3140953 3140953 3140953 3140953 3140553 3140553 3140555 31405555 3140555555555555555555555555555555555555	15 5 23 14 18 63 7	9.7 7.3 10.3 6.7 6.4 7.3 7.3 5.9 8.9

For owner - occupied dwelling units and vacant nonseasonal not dilapidated units, for sale only.

Table 3.-CHARACTERISTICS OF HOUSING FOR CENSUS TRACTS, BY BLOCKS: 1950-Con.

		A	ll dwelling ar	units by o nd tenure	cupancy		by co	velling u ndition f ing facil	ınd	Oco	cupied dwe	lling un	its		ct monthly rent ¹		ne-dwelling- tructures
Census tract	Block	Total	Owner occupied	Renter occupied	Vacant non- seasonal not dilap., for rent or sale	Other vacant and non- resident	Number reporting	No private bath or dilap,	No running water or dilap.	Total	Persons room Number reporting		Occupied by non- white	Number reporting	Average monthly rent (dollars)	Number reporting	Average value (dollars)
60	1 2 3 4 5 6 7 8 9 10	6 6 4 4 0 0 9 4 8 6 5 8 7 8 9 4 8 6 5 8 4 8 6 5 8	8732228557 22431122857	4445 3357711080 125		23 23 1 1	6 4 3 9 9 8 4 8 4 5 9 7 6 8 8 4 8 4 5 9 5 8 3 5 8 3 9	8131 1273 2	1	8189938658 667688358	8878838651 68768838651	1		344 375 110805 125	4 5 5 8 4 0 9 5 6 4 2 9 5 6 4 2 2 5 7 3 4 2 2 7 3 4 2 2 7 3 4 2 2 7 4 3 3 5 4 0 8 6 4 2 8 4	4 4 19 12 1 3 12 10 6 4	10125 10250 10210 12500 13000 9.775 9.500 10000 700
	11 13 13	47 30 2	18 9	29 21			46 29	1 4	1	47 30	47 30	1		29 21	45.24 46.85	10 6	7,900 7,916
	14 156 19 19 20	49 56 32 51 71	15 10 57 17 11 30	34 46 3 15 20 40		1	49 54 32 31 71	4 30 1 5 1 7 9	2 27 1 7	49 56 32 31 70	49 56 32 6 30 70	5		33 46 34 14 20 39	40.75 37.21 54.33 45.50 46.20 34.92	6 3 6 2 1 12	8,750 6,166 8,666 9,500 9,708
	21234567890 222822223	745 6035 6901 41	350314 33233 33480 33480 11	4005200 35200 35200 36292 4	1 1 1 1	1 4 1	79603599 669599 669595 796	6764395 1395712	1 4 1	735 655 6499 50 41	735 665 614 999 500 41	8 1 1 3 2 1		39 53 53 11 62 51 2 72	39.79 44316 380.74 380.74 381.74 351.08 351.05 435.05 438.1	10 15 8 13 15 11 14 8 9	7.000 9.540 7.786 8.423 8.553 8.635 8.635 14.552 14.552 11.044
	3 k 3 2	38 49	14 20	24 29			38 49	4 4	4 3	38 49	38 49	1 1		24 28	39.00 42.71	3 7	8,333 8,885
61	1 2 3	19 9	, 9 3	9 6		.1	18 9	4	ຂ ຂ	18 9	18 9			8 6	34.75 35.66	2	
	3 4 5 6 7 8 9 10	19486909 44385909	2 80 10 2 8 2 10 2 2 9 7 1	2668 215 379 21 29 21	-	1 2	4847 887 889 8599	9 1 3 3 8 1	4	48 44 38 59 48 29	4 8 4 4 8 6 9 8 9 5 9 8 9 8 9	1		26 25 18 58 36 28 11	4026 5024 5286 5286 3972 39.07 4718	8 11 18 16 4 1 4	7812 9136 9105 8437 9.625 11.375
	1234 14567 1158 190	26 62 82 107 98 67 76 76 62	5 2 2 3 4 4 17 5 19 2 3 2 9	210342 4257995 7452	1 1	1	2615 80663 9634 774 61	85 8 1 1 1 1 1 1 1 1 1 1 1 1 1 1 1 1 1 1	1	22 52 52 52 52 52 52 52 52 52 52 52 52 5	262 62 815 1057 664 765 765	2 5 1 2 3		21 40 440 538 58 58 58 54 42	4952 459086 459086 43559 43759 43790 43890 58050 44055 40015	172 1640 1782 1078 182	9785 9538 8181 8535 9670 7717 8750
	2123,45 2223,45 26789 20222 2022	52 71 69 16 27 10 24 49 28	2 4 8 3 1 8 1 7 6 9 1 4 5	847 844 1455 844 155 8		2	57967 57967 12128 1288	471 112 8	1	5718670498 1212498	500 576 167 1239 28 28	2 1 3 3	1	26 43 77 14 15 35 22	40.384 415.08 425.14 424.20 424.20 424.20 424.20 412.20 528 38 38 38 38 38 38 38 38 38 38 38 38 38	9 5 7 3 5 5 4 5 1	8,888 97,857 9,666 9,000 7,600 7,875 9,200
68	1234567901 111	179 36 110 110 80 68 56 79 56 73	27 2 2 97 4 2 8 1 7 1 5 4 7 2 2 9 7 4 2 8 1	1 0 1 5 0 7 5 8 8 1 1 5 8 8 1 1 6 8 8 1 1 6 8 8 1 1 6 8 8 1 1 6 8 8 1 1 6 8 8 1 1 6 8 8 1 1 6 8 8 1 1 6 8 8 1 1 6 8 8 1 1 6 8 8 1 1 6 8 8 1 1 6 8 8 1 1 6 8 8 1 1 6 8 8 1 1 6 8 8 1 1 6 8 8 1 1 6 8 8 1 1 6 8 8 1 1 6 8 8 1 1 8 8 8 1 1 8 8 8 1 1 8 8 8 8	2	1 2 1 1	175 306 110 68 56 78 67 76 73	165 214 340 159	9	1776 10907 1107 558 7685 7685 7685 7685	176 36 105 110 77 684 76 54 76 75 73	1 1 3 1 2 2	1	100 19 56 68 37 40 31 45 38 42	1 2 2 2 2 2 2 2 2 2 2 2 2 2 2 2 2 2 2 2	20 9 11 8 16 10 7 6 10 16	9.425 7.82187 9.10930 9.65570 13.85750 1.3.8570 8.7550 7.906
	18 13 14 15	75 87 61 67	36 46 27 39	39 40 34 28	1		74 86 59 66	6 11 8 4	4 1 1	75 86 61 67	75 86 61 67	1	7	39 41 33 28	39,79 39,68 39,21 34,89	11 15 9 21	7200 6893 6388 8676
6 3 IFoo	1 2 3 4 5	66 99 77 103 90	18507 47 48	47 61 37 55 41 and vacan	1 1	1 3 sonal no	63 99 76 95 89	7 6 4 4	4 1. 1	65 96 77 102 89	65 96 777 102 86	1 3 1		46 61 36 52 41	39.60 42.14 39.77 41.21 36,39	10 8 26 18 19	16500 9525 8380 9611 9394

¹For renter - occupied dwelling units and vacant nonseasonal not dilapidated units for rent. ¹For owner - occupied dwelling units and vacant nonseasonal not dilapidated units for sale only.

Table 3.-CHARACTERISTICS OF HOUSING FOR CENSUS TRACTS, BY BLOCKS: 1950-Con.

		A	ll dwelling ar	units by o nd tenure	ccupancy	· · ·	by co	welling u ndition a ing facil	ind	Oc	cupied dwe	lling un	its		ct monthly rent ¹	Value [*] of o unit st	ne-dwellin tructures
Census	Block				Vacant	.Other	prume		No		Persons				Average		4
tract		Total	Owner occupied	Renter occupied	seasonal not dilap., for rent or sale	vacant and non- resident	Number reporting	No private bath or dilap.	running water or dilap.	Total	Number reporting	1.51 or more	Occupied by non- white	Number reporting	monthly rent (dollars)	Number reporting	Avorago value (dollars)
63	6 7 8 9 0 11 12 13 4 15	91 99 95 71 89 84 87 82 5	41 49 44 46 45 403 12	4379754338433 43754334433 413	1	2 2 1 1	5941 7798343 8821	375 1 14 1	2 2 1	9631193635 7863635	962119 88971 6834 8823 13	1 2 1		979544 379544 4223 84412 11	35934 35934 33934 479941 5542 5550 41250	185 24 221 221 224 24 24 24 24 1	1052 9051 9089 1087 1989 1087 975
	16 178 190 21 22 24 5	3661 315 4437 554 554	15 128 17 17 18 18 20 18	214 142 12255 839	1 1 1	1	3261 3254 3440 354 407 354 40736	88 M5484M6	ß	36 30 33 44 36 53 47	3 2 6 3 0 0 3 4 4 3 4 4 3 5 3 4 7	2 2 1		1 1 4 2 3 2 4 4 9 2 9 1 3 2 4 4 9 2 9 1 3 2	5 5 5 5 5 5 5 5 5 5 5 5 5 5	2 6 9 7 1 9 6 9 7 3	8,5 9,1 10,5 7,8 9,5 9,4 9,5 9,4 7,1
	26 27 28	59 40 28	21 20 7	37 19 20	1	1	56 40 28	10 4 3		58 39 27	58 39 27	1		38 18 21	41.57 43.16 48.19	4 10 3	250 150 88
64	1 3 4 5 6 7 8 9 10 11	289338 5338 5305 1589 1589	136 2747 185 1597 27	153 234 29 29 10 29 10 29 42	1	1	2323769478 13529478	1233476694	н 1 1 1 5 6 8	8913870589 513870589	859376958 41352148 146	2 3 1		11149975099 1275099	38.18 35.42 344.45 345.78 35.14 53.20 38.70 38.70 38.70 340.05	8 8 15 4 7 6 3 7 5	9.1 8.2 8.2 7.2 7.2 7.5 9.5
	12 13 14 15 16 17 18 20 21	72 39 128 95 91 94 113 107 51	30 139 526 44 38 49 45 30	405976759765320	11	1 1	71 355 951 951 993 1436 1105	6 10 1 2 8 9 10 8	1 10 1 1 1 3	70 388 992 591 992 1107 50	70 387 992 992 914 106 48	1 1 1 6	2	42575645300 42425000	3 5 .8 4 4 2 .3 6 4 2 .9 .9 3 4 08 5 4 8 .3 8 4 3 .9 8 4 3 .9 8 4 2 .4 0	9 34 216 135 150 13 130 13	83 71 95 102 82 82 83 83
	234 224 2267 8901 31	42 451 542 512 514 455 46 346 16	23 24 29 19 12 89 12 28 29 20 20 20 20 20 20 20 20 20 20 20 20 20	8291277534 222277534	1 1 2 1	1	405 501 501 503 40 346 16	6513104753 104753	3 5 6 1	446 50 445 50 459 50 50 50 50 50 50 50 50 50 50 50 50 50	3931 451 455 5536 6	1 1 2	1	12286288624 122812721221	57380 485 480 4077766 377766 37766 37766 455 455 455 455 455 455 455 455 455 4	6 4 7 5 5 2 1 9 8	7,9 7,3 10,6 8,8 9,3 7,7 7,8 8,2
	32 33 34 35 36 37 38 39	40 36 28 43 50 30 22 47	16 19 15 21 28 12 11 21	24 17 22 22 17 126	ı		40 28 41 50 22 47	2 1 2 5 4 16		40 36 43 43 50 22 47 47	40 36 28 43 50 29 22 47	1 3 1 1	4	272227 112227 112	37.69 37.26 37.26 43.63 43.63 45.58 45.58 45.58 41.65	9 * 9 * 7 11 9 7 4 10	7,3 7,4 7,0 8,1 7,3 7,7 1 0,2 7,3
65	1234567890 10	158255811688 76887	7 2 1 6 2 4 9 6 9 5 6 3 5 6 3 5 6 3 5 6	8362425621 3362435621 4354	1	1 1 1 1	158 5514 551 658 767 673 767 7	200 8 8 4 8 4 8 4 8 4 8 4 8 4 8 4 8 4 8 4	1	156 524 554 551 75 667 77	15624699567 555659567	1		8343315480 3343315480	39.81 387.44 42.009 442.09 546.66 442.018 42.18.09 548.00 42.18.09 40.09 40.00 50 50 50 50 50 50 50 50 50 50 50 50 5	35318804 18804 119	75 93 78 928 998 998 998 998 998 998 998 998 99
	112 134 156 178 199 20	632 652 649 655 649 65 617 77	28 346 3046 282 3046 282 3283 283 283	35 29 42 33 33 33 4		1	60 58 63 76 69 67 65 17 77	6 2 3 2 3 1 1 0 8 4 4	1 1 1 1 4	631524995 6624995 66517	630272787 6527268317 66577	11 121 121		345910361224 329434361224	4 3.6.2 8 3 6.7.0 8 3 7.7.0 5.4 7.9.4.7.4 8 4.1.2 4 4.1.2 4 4.2.8 8 7 8 4 4.5 8 7 8 4 4.5 8 7 8 4 4.5 8	9525 125695870 1110	1 1.0 8.5 7.7 7.6 7.8 8.1 7.1 8.7 7.7 8.7
	2 1	44	16	28			43	2		44	44			86	38.11	8	10.9

в

For renter - occupied dweiling units and vacant nonseasonal not dilapidated units, for rent. For owner - occupied dwelling units and vacant nonseasonal not dilapidated units, for sale only.

Table 3.-CHARACTERISTICS OF HOUSING FOR CENSUS TRACTS, BY BLOCKS: 1950-Con."

		A		units by ou id tenure	scupancy	<u></u>	by co	velling u ndition s ing facili	ind	Qeo	upied dwel	ling uni	ts		ct monthly rent ¹	Value ¹ of o unit s	ne-dwelling- ructures
Census tract	Block	Total	Owner occupied	Renter occupied	Vacant non- seasonal not dilap., for rent or sale	Other vacant and non- resident	Number reporting	No private bath or dilap.	No running water or dilap.	Total	Persons room Number reporting		Occupied by non- white	Number reporting	Average monthly rent (dollars)	Number reporting	Average value (dollars)
65	8 8 8 3	64 56	30 30	34 25		1	• 5 6	3		64 55	64 54			34 25	4 2.5 0 4 6.8 8	15 15	10.166 10.033
66	1 2 3 4 5 6 8 9 0 1 1 1	31 429 490 421 268 68	20 26 20 20 20 10 10 10 34	1430 1230 1231 1231 1234 1234 1234	1	1	12809 4433168 3664	3142 21121	1 1 1	3409 4402 441 267 68	3409 499 422 41 276 66	1 1 2 1 1		10429 2057770 2057770	41.10 44.04 44.86 32.71 58.83 48.00 49.23 42.50 38.80	6 3 13 8 5 2 2 8 14 15	9.083 7.000 9.038 8.250 10.940 10.940 9.714 10.466
	2745678901 11111122	73 28 44 70 94 79 68 61 40 43	9333967499 3123544289 282	34 15 21 370 325 37 14	1 1		7 8 3 9 4 9 8 0 0 3 4 4 9 4 9 8 0 0 3 4 4 9 8 0 0 3 4 9 8 0 0 3 4 4 3 4 4 5 8 0 0 3 4 4 5 8 0 0 3 4 4 5 8 0 0 3 1 0 0 0 3 1 0 0 0 0 0 0 0 0 0 0 0	1 293 28 8 23	2 1 1 1 1	738 44 703 768 61 403 43	72 28 44 703 78 61 61 40 42	1 2 1 1 3 1	1	35108047 38047 5311 38047 5311 113	43.28 422.28 47.28 47.26 47.94 41.90 44.95 375.87 45.38	1850 105278 125278 14 14	10333 8406 8550 9036 8870 7812 7678 8571
	2 2 2 2 2 2 2 2 2 2 2 2 2 2 2 2 2 2 2	75 72 59 75 61	34 33 31 38 30	41 39 26 37 31	1	1	72 72 59 75 60	3 8 5		75 72 57 75 61	75 71 56 75 61	1		40 39 24 37 29	44.32 42.97 44.83 4013 49.68	11 14 14 17 9	9,409 9,464 8,928 9,617 10,222
67	12456780112 1112	56539868652	0958824490 33582743323	2 4 4 1 2 2 2 9 2 7 4 3 6 2 4 2 7 4 3 5 6 2 3 3 6 2	2	1 1 1	56357 5557 16656 6652	2 1 1		4367098758 16658	4366798753 106758 106758	1		22419364462 4264462 35262 35262	53,95 472,23 472,23 472,886 422,422 477,024 477,024 475,400 454,00 444,27	24 125 24 42 19 15 12 15 12	1022 292 82169 87469 98052 105520 95583 95583
	4578901274 1111222274	5 603936765 854 8 66	25 1781 281 8363 363	3 3 2 5 8 3 8 5 8 3 8 4 0 8 1 4 0 8 3 8 4 0 8	1	1	5 6 8 1 5 4 8 6 7 5 5 6 6 5 6 6 6 6 6 6	5 3 3 4 1	1.	586939 1539 367 65 65	5693936764 153936764 664	1	1	33 22 22 27 3 18 4 30 32	41.93 38.33 44.31 43.33 41.66 39.66 43.75 44.03 39.96	8 13 11 1 1 1 1 1 2 2	8,237 9,038 9,318 9,000 8,553 10,208
	25 26 27 28 29	65 66 67 11	29 33 29 38 6	33 33 28 5	3		65 68 67 11	6 1 7 3	1	62 66 67 66 11	62 66 66 66 11			35 33 33 28 5	4297 43.30 43.39 40.03 28.80	10 12 7 11 3	9.820 9.758 10.714 9.227 7.333
6 8	124 6789 103 113	4235386376536 76735361	194 4830 3321 52	2914467589 14467589	3	1 1 1	41 353862530 767536	2224 224 1383	3	41352769631 37669631	4135 377686 538 538	1		2 9 1 1 2 4 3 9 5 3 9 5 2 1 8 3 8	4 3.36 6 0.3 3 3 7.3 3 3 9.9 0 4 3.6 8 4 9.8 2 4 1.5 6 3 7.1 6 3 6.1 0	6 2 7 5 8 8 10 4 7	5.850 8.357 9.800 8.625 9.162 8.350 5.455 8.285
	111890128756 2012828 2012828	16524558865 67661865 475	8 34 35 22 31 37 7 26 4	816134 376134 37109	1 1	8	164 70255 688 185 75	846 11 347	2	165 713558 668 1463 7658	16390558 67558 1453 73		2	8 31 35 39 41 31 30 10 20 48	42.50 41.00 35.82 45.82 38.048 37.26 33.50 43.15 43.47	5 10 10 10 15 15 11 9	8,800 7,050 9,071 8,833 8,0566 9,166 8,227 6,833
69	1 23 4 56	66 73 722 51 53 57	2 8 7 2 7 6 3 1 8 2 9 2 8 9	8663755 147725		3	66 722 531 551	2	1	66 738 554 54	66 72 72 51 53 47	2	3 1	38 46 36 33 26 24	36.89 38.47 43.94 46.12 42.50 42.50 44.75	11 7 6 3 10 5	6.800 10,571 8,833 7,366 8,800 9,100

¹For renter - occupied dwelling units and vacant nonseasonal not dilapidated units, for rent. ¹For owner - occupied dwelling units and vacant nonseasonal not dilapidated units, for sale only.

Table 3,-CHARACTERISTICS OF HOUSING FOR CENSUS TRACTS, BY BLOCKS: 1950-Con.

		A		units by o d tenure	ccupancy		All dy by co plumb	velling u ndition a ing facil	nits ind ities	Occ	upied dwe	lling un	its		ent ⁱ	Value ² of or unit st	uctures
ensus tract	Block		0	Renter	Vacant non- seasonal	Other	N	No	No running		Persons roor		• Occupied	Number	Average monthly	Number	Average
		Total	Owner occupied	occupied	not dilap., for rent or sale	and non- resident	Number reporting	private bath or dilap.	water or dilap.	Total	Number reporting	1,51 or more	by non- white	reporting	rent (dollars)	reporting	value (dollars)
69	7 8 10	31 9 18	9 2 8	22			29 9 17	4 2 2	1	31 9 18	31 9 16	1		22 7 10	32.04 29.42 47.90	5	8,900
	11 12 13	59 9 8	19 5 3	40 4 5			59 9 8	2 5 3		59 9 8	59 9 8			39 4 4	46.61 31.50 52.75	1 4 3	10000
	14 15 16 17	22 41 55 43	10 16 18 16	12 25 36 26	1	1	19 41 49 37	2 4 22 11	1 1 14 11	22 41 54 42	20 41 53 41	1	. 1	11 25 36 24	41.00 45.52 52.25 45.70	3 7 3 8	923 1014 1016
	18 190 223 223 25 256	4 4 4 26 5 0 5 5 5 5 5 5 5 5 5 5	2031 2210 2259 2059 205 205 205 205 205 205 205 205 205 205	24 195 40 30 41 30 23 32 41	1		40 406 764 55 55 55 55	9 8 7 16 17 6 3 12 10	. 9 6 9 8	4 260 7 65 28 4 55 5 4 5 5 5 5 5	4 2 6 0 4 5 2 2 7 6 5 2 7 6 5 2 7 4 5 5 4 5 5 4 5 5 4 5 5 5 5 5 5 5 5 5	1 2 1 1 2 1 1 1 1 1 1 1 1 1 1 1 1 1 1 1	-	24 19 34 499 29 22 23 38 38	4 8 5 4 4 3 8 9 5 4 3 2 4 4 8 2 3 8 3 8 4 6 2 4 4 0 0 4 2 4 6 4 5 7 3	8 9 7 5 10 10 8 4	1 0 355 8 55 8 5784 8 558 8 558 8 55784 8 55784 9 757 1 1 5 757
70	1 2 3 4 5 6 7 8 9 0	532739673 1339673 472	18 237 127 122 139 121 21	38 55 45 20 30 30 27 17	1	. 1	2117393572 5861335462	27 377 45 59 714 24	311 1 1 1 5 2	5867296731 54729729 54721	2117194721 58613354721 22	8 2 1 2 3 1		35431 54431 8570 3527 3527	47.79 42.67 47.00 36.28 37.57 43.78 42.76 42.76 44.88	8 7 9 3 6 3 8 7 3	98745306 874556 11773 11773
	12 12 14 15 16 18 19 12	206 306 335 59 335 555 355 355 355 355 355 355	6 12 12 16 20 7 9 16	1334 234 162 264 264 264 15	1 2 2	1	155623933 35593326 3535353	1 7 4 11 10 11 4 10	1 1 1	13562273356 13562273355 15553556	95622633326	2		4346306485 213366485	4 2 .7 8 4 6 .5 0 3 9 2 .4 3 6 4 5 .5 0 4 2 .5 0 4 2 .5 0 4 3 9 .4 3 4 0 .5 0 3 5 .0 0 3 5 .0 0 3 5 .0 0	ณ 4 ท 4 5 ทณณ	1138 683 918 940 983
	22345 245 227 257 257 257 257 257 257 257 257 25	50 390 555 563 37 11 71	97742 12122 2222 23254 2222 24	41 216 701 39 165 45	1 1 2	1	50 38 53 47 55 35 35 11 70	14 33 46 2 39	4 16 4 2	50 589 494 5637 370 109	50 389 832 522 377 109	142		410 206 307 164 46	47.34 57.70 54.24 54.22 42.72 425.73 425.73 425.73 50.25 50.25	1 3 7 3 6 7 8 1 2 1 5	7.66 9.50 8.66 9.63 9.31 8.20 8.90
	33 34	61 63	19 16	4 2 4 4	3		61 62	8 10		61 60	61 59	. 1	1	4 2 4 5	39.57 44.33	52	8,40
71	1234 678901 111	661 49 466 45 45 51 51 48	204 2207 255 256 276 16	455 299 1098 132 333 333	1 1	1 1 1 1	517 45 161 545 547 48	141761122884 1122884	1. 1 1 1 3 1	6599 466 450 450 558	64 59 48 46 14 64 45 5 49 48	1	•	4589008931 4589008931	41,23 39,48 39,39 42,60 37,06 49,46 41,00 44,45	2757174775	1 0,0 0 8,9 0 7,3 3 8,8 7 9,0 0 8,4 6 8,4 7 8,5 7 8,5 7 8,5 7 8,7 7 7,7 7 8,7 7 8,7 7 7,7 7 8,7
	12 13 14	15 2 27	7	8 1.3			1.5 26	1	1	15	15			8 13	42.00 48.00	2	9.01
	156 167 189 20 21	58 48 64 55 57 49 44	14 17 20 18 13 13 9 17	41 28 48 42 43 29 26	1	1	58 48 64 55 57 49 42	3 5 10 4 7 10 8	1	58 48 55 56 48 43	58 48 64 55 56 48 42			1 1 1 1 1 1 1 1 1 1 1 1 1 1 1 1 1 1 1	43.36 44.15 37.73 42.83 53.61 49.12 44.65	4 8 7 5 1 1 5	6.7 9 8.0 0 9.8 0 1 2.9 0
	2 2 2 3 2 4 2 5	48 38 53 22	16 18 24 8	30 20 29 13	1	1	48 38 53 22	4 1 3	1	46 38 53 21	46 38 53 21		. 1	29 20 29 13	46.82 50.35 55.34 46.00	3 8 9 3	8.5 11.5 9.2 1.1.6
	27 29 30 31 32 33	2 35 57 70 43 44	18 18 17 21 15	17 38 52 29	1	1.	35 56 70 41 44	3 8 2 5		35 56 69 43 44	35 55 69 43 44		1	1787 1938 288	4 4 8 8 4 9 1 5 5 5 7 9 5 5 8 6 5 4 6 0	6 7 8 13 5	9.0 1 0,0 1 1,1 1 0,5 1 0,0
	34	52	17	34	1		51	11	1	51	51			35	64.28	6	14.0

For owner - occupied dwelling units and vacant nonseasonal not dilapidated units, for sale only.

Table 3.-CHARACTERISTICS OF HOUSING FOR CENSUS TRACTS BY BLOCKS: 1950-Con.

	•	A	ll dwelling ar	units by o d tenure	ccupancy	· .	All dy by co plumb	welling u ndition a ing facil	nits Ind ities	Occ	upied dwe	lling uni	its	Contra	ct monthly rent ¹		ne-dwelling- tructures
Census tract	Block				Vacant non-	Other		No	No		Persons				Average		A
		Total	Owner occupied	Renter occupied	seasonal not dilap., for rent or sale	vacant and non- resident	Number reporting	private bath or dilap.	running water or dilap.	Total	Number reporting	1,51 or more	Occupied by non- white	Number reporting	monthly rent (dollars)	Number reporting	Average value (dollars)
71	35 36	40 68	14 16	26 52			39 66	5 12		40 68	4 0 6 8	4		25 51	5692 52.56	5 5	12.000 1\0.760
72	1 3 4 5 6 7 8 9 10	63 107 66 86 86 56 56 59 62 77	3542 23542 10030 1120	3726 4457 6479 545 545	2 1 2 1 3	5 1. 1	62 107 666 860 852 64 607 77	91 140 227 32 32 32	2 1	587 107 664 884 562 662 74	587 10664 883 562 74	19 1 7 2 7 3 8		3654 644 6688 457 454 547	6036091 6036091 6036050 602937 62937 472081 472081 52201	15 133 4 10 3 3 7 4	14.261 15.461 16.50 16.30 16.30 18.00 18.00 11.42 12.75 12.75
	118345567 11834 1171 11890	429 562 241 241 275 1099	5 18 18 10 10 23 13 6 4	371 367 4140 2160 2025 1025	4 1 2 1	5 2	44862491 5624919 26918 138	97 120 187 187 39 50 20 39 20 20 20 20 20 20 20 20 20 20 20 20 20	1 217	494 58 58 409 27 8 7 8 9 10 39	4.2 49 58 23 40 238 73 108 38	3 1 2 2 2 2 3 8 3 8 4	1	318 359 4931 308 505 105	59.61 59.57 54.80 63.41 51.40 51.07 50.691 48.57	1050555 5555 88	12,900 9,780 13,633 14,500 11,400 17,140 13,800
	22234556 2234556	29 49 143 138 113 95	997 1257 7	19 40 136 125 108 88	1	1	29 49 138 135 113 92	7 24 37 39 6 15	1	28 49 143 137 113 95	28 49 140 135 113 91	1 6 7 2 4 4		17 39 128 121 105 84	45.82 58.02 51.00 56.08 57.53 48.79	4 3 2 4 2	9.500 13.000 13.500
73	1274507890 1	3115 11593 1555 4722 166	4 18 18 18 14 17 14 12	73309 5095172 13551724	1	1.	871731 515315 47224 64	8 16 38 17 39 32 19	า ณ 4 เม	3115 1683 15555 4712 6	30 1105 1153 525 471 12 64	4 9 11 3 9 1 4	1	27720959723 1332515	4488 4295588 431885 58897 4887703 558897 653 653 653	2 7 4 7 4 7 6 5	6.1 4 2 8.2 5 7 1 2.3 5 7 1 0.5 7 1 1 4,0 0 0 1 0 6 6 6.8 0 0
	1234567890 1111112	50122 5528 5558 445 555 555 555 555 555 555 555 5	19 223 14 21 17 10 12 15	34 378 377 347 3437 223 250	1 1 1	1	519 5912 540 5497 4064 364	8 18 17 15 17 29 54	2 1 1	5911277 5557 4065 655	591 591 590 509 509 509 509 509 509 509 509 509	6 2 M 4 M 2 1 5	1.385	34 378 387 300 334 324 47	39,94 47,00 52,83 46,13 450,20 50,20 37,45 47,83 47,83 45,93	7 8 3 4 8 2 5 5 4 7	6,942 98100 87758 9,600 9,600 9,600 9,571
	1 2 7 4 5 6 7 8 9 0 2 7 8 9 0 2 8 9 0	5755821373 45457435 355	146 117 1138 114 114 114 114 114 114	17 62 4 16 7 9 2 22 7 7 7 7 8 4 16 7 9 2	1	2 1 1	352542 5542 53052 13 55 55 55 55 55 55 55 55 55 55 55 55 55	115 1332 122 1581 1581	12 6 1	5375220253 545320253 555355	3 5 3 3 4 Q 10 1 4 3 5 4 5 5 3 5 4 Q 10 1 4 3 5 5 4 5 5 5 5 5 5 5 5 5 5 5 5 5 5 5	Დ 15 Დ 4 8 1 4 1 5 Დ	2 64275402 202	21 26 31 21 21 20 20 20 20 20 20 20 20 20 20 20 20 20	42.52 401.13 39.25 405.46 405.42 35.26 355.20 355.20 41.10	64 6 55 4 1 4	8,082 7,875 6,416 8,500 7,750 8,425
	31 32	24 82	11 10	13 72			2 3 8 2	5 6 5 6	11	24 82	24 82	1 10	2 B	12 72	39.58 34.43	4 2	8,375
74	2456789012 1112 1	1767 12757 19760 7064 22 2	1106368540 2168540 10	1 4693923 7 423 1 2	1	нц	11275440642 2007 2007 2007 2007 2007 2007 2007 200	14 2 1 3 8		10650 10650 10650 10650 10650 10650 10640 20600 20640 206500 206500 206400 206400 206400 206400 206400 206400 206400 206400 206400 206400 206400 206400 206400 206400 206400 206400 206400 20640000000000	1000555300648 v	1 10 00 1 1		17 4 17 71 49 42 3 9 26	55.58 73.75 431.77 45.39 47.51 28.42 41.00 35.44 31.57	6 5 4 6 4 11 1 3 3 8	6.750 5.500 6.875 10.166 6.250 5.909 5.833 5.333 5.323 5.625
	1456789018 11111888	45738761837 11122333 33	19546676958 112 1958	2372135989 1135989	8		4938761837 1118337 337	19 17 17 21 7 3		401876183 11187 337	44718761837 11123337 33	1 1 3 1 2		8558185989 1125989	31.57 36.26 39.58 38.09 46.86 42.57 38.00 40.89	84 132 40 99 69	5.825 7.375 8.884 9.000 8.500 7.1600 7.833 7.833 7.833 7.833 8.833

¹For renter - occupied dwelling units and vacant nonseasonal not dilapidated units for rent. ¹For owner - occupied dwelling units and vacant nonseasonal not dilapidated units, for sale only.

Table 3.-CHARACTERISTICS OF HOUSING FOR CENSUS TRACTS, BY BLOCKS: 1950-Con.

		A	ll dwelling ai	units by o ad tenure	ccupancy		by co	welling u ndition a ing facil	ınd	Oc	cupied dwe	elling un	its	Contra	ot monthly rent ¹		no-dwelling tructures
Census tract	Block				Vacant non-	Other vacant		No	No running		Person root	s per m	Occupied		Average	N. 1.	Average
		Total	Owner occupied	Renter occupied	seasonal not dilap., for rent or sale	and non-	Number reporting	private bath or dilap.	water or dilap.	Total	Number reporting	1.51 or more	by non- white	Number reporting	monthly rent (dollars)	Number reporting	(dollars)
80	5 6 7 8 9 0 11 12 12 14 14	47423 47648866633 46633 46534	5373536871 2222222222222222	1534 2534 234 234 235 231	1	2 1 1 . 1	5323655 4764656565 465652	12111	1 1 1	34 13876538 47 5 4 4 5 4 653 4 6 5 4	3313866538 47634646538 54	1	1	8979218761 14712417251	4 0 9 9 7 5 1 8 9 9 7 5 7 7 9 8 9 1 5 7 7 9 8 9 7 5 3 3 9 8 5 5 7 0 8 4 5 0 5 4	1320792 1107 1111 15105 5	10.166 10.585 11.955 11.466 11.466 1.3.40 1.1.40 1.2.00 1.1.60 1.50 1.50 1.50 1.50 1.50 1.50 1.50 1.5
-	1112 112 22 22 25 25 25 25 25 25 25 25 25 25 25	7 40 38 39 50 67 44 57 58	6 122 300 27 29 35 35 35	1762820543 1243 243	1	1 1	79839 39439 5537 6337 58	1 2 1	1	7082897478 4343467478 55	708289 4389 4647 558	2		1668880488 811 871488	51.73 51.25 57.129 46.40 49.72 46.72 46.79	5 8 1 2 2 5 3 1 3 8 5 7 1 3 8 0 7 1 2 7	12300 10212 10750 11601 11200 108461 108461 10805 9945 9725
	27 28 29 30 31 33 45 36 37 37	26 341 29 44 45 33 30 31	18 25 17 29 28 28 12 29 28 26 4 21	82 152 123 176 10	1		2 6 3 41 2 9 4 4 2 3 5 3 0 3 1	2 3 1	1	8319445 88445 801	0 19 40 44500 1 3 3 3 3 1 1 3 3 3 3 3 3 3 3 3 3 3 3	1		8 2 5 1 3 5 1 3 5 1 5 1 5 0 1 5 0	49.37 5254507 4045507 4665460 465560 455560 465560 465560 465560 465560 465560 465560 465560 465560 465560 465560 465560 465560 465560 465560 465560 46560 465560 46560 465560 465560 465560 465560 465560 465560 465560 465560 465560 465560 46560 4655600 465600 465600 46560000000000	1 4 4 2 5 0 1 2 2 2 2 2 2 2 2 2 2 2 2 2 2 2 2 2 2	9.464 10.085 11.041 11.966 10.456 9.255 9.718 9.791 10.176
	389 423 445 456 47 8	196 5296 596 57496 57556 5756 575657 575657 575657 575657 575657 575657 575657 575657 575657 575657 575657 575657 575657 575657 575657 575657 5757577 5757577 575777 575777 575777777	854405991288 23592288	1 1 28 25 38 44 13 16 13 16		1 12 1	19 52 56 57 82 79 54 54	2 3 1 1 1	1	196295337554 5595337554	19629523755 558523755 558523755	1		1 1854846 231846 118 14 11 11	51.18 44.10 40.84 40.17 46.05 43.81 40.43 45.23 49.07	242549 11211512 112112	12125 9075 91562 92562 120562 120562 120562 111754 111751 116513
,	49	53	36	17			53	2		53	53			17	4 8,8 8	88	11.01:
81	1234 56890 11	43 46 32 75 20 55 38 47 49	2339 290 17 267 33 33	162 127 157 291 4 14	1	8	3 5 5 6 8 5 7 8 5 8 7 8 5 8 7 8 5 8 7 8 5 8 7 8 7	1	1	4456 4457 72587 47	44551405874 72058744	2		6071879044 1111910044	51491 55447 6136 5500 45540 5567 8678 46535 46535	879195 1957 157 157 157 199	11.685 9500 13.66 12.85 10.93 10.785 10.785
	12 13 14 15 16 18 20 21	43 47 28 63 59 75 35 35	305 138 213 286 15 187 17	13 22 13 35 7 13 57 18 18	1	1	4738 4738 1307 46139 374 3934	พญ ปญ ป ป	1	3737334265 4424613935	4 7 7 3 7 7 3 7 7 3 7 7 3 7 7 3 7 7 3 7 7 3 7 7 3 7 7 3 7 8 5 5 5	3		1015553486 * 15486	4 2 9 2 5 5 2 7 9 9 1 4 7 8 5 4 3 3 0 5 5 5 5 5 5 3 1 6 4 8 8 1	17 19 9 11 15 25 5	12,58 111,72 16,68 14,27 9,33 9,33 11,20 11,20 11,20 10,10
	22345678901	311 314 46 31 314 314 314	17 17 18 16 19 16	14 12 27 14 11 17	1 1 1	1	29 31 13 46 32 31 34	1 11 1	10	31 31 14 45 30 30 33	31 31 13 44 30 30 31	1		14 11 17 14 12 12 12 17	4 6 0 7 4 4 3 5 6 2 7 2 4 3 5 7 4 1 5 1 4 0 8 5 4 2 2 5 4 2 2 5 4 2 7 6	9 11 5 8 9 9	10,444 11,090 9,150 9,777 8,888
	31 32	22	17	5		:	22	ъ.		22	88			5	4 4 . 4 0	15	10.633
	32 334 356 37 38 39 40 41	27 337 506 51 44 10 41	220 225 24 324 22 24 24 21	5 18 16 25 4 1 20 20 20 20			27 38 37 50 26 51 43 10 40	2 4 1 6	1 1 2	27 37 506 51 40 41	27870659400 4400	1		57 13 2 19 06 0	57.40 47.94 42.46 42.29 53.33 45.84 45.40 36.16 47.60	2 1 1 1 2 4 1 1 2 3 7 1 1 7 7	9,995 9,622 10,000 11,111 9,333 9,522 10,68 1,0,000
82	1	15	8	6	1		15			14	14			6	56.00	3	7.568

Table 3.-CHARACTERISTICS OF HOUSING FOR CENSUS TRACTS, BY BLOCKS: 1950-Con.

		A.		units by o ad tenure	ccupancy		by co	velling u ndition a ing facil	and	Oc	cupied dwe	lling un	its		et monthly rent ¹		ne-dwelling tructures
ensus	Block				Vacant	Other			No		Persona				A 10-000		
ract	DIUCK	Total	Owner occupied	Renter occupied	seasonal not dilap., for rent or sale	vacant and non- resident	Number reporting	No private bath or dilap.	running water or dilap.	Total	Number reporting	1.51 or more	Occupied by non- white	Number reporting	Average monthly rent (dollars)	Number reporting	Average value (dollars)
82	2 3 4 6 7 8 9	207 273 47 61 70 61	154 142 318 344 33	5 121 16 24 26	1	2	20536190 24600	2 2 1		2063 2637 4663 59	20 22 20 20 20 20 20 20 20 20 20 20 20 2			57067 11067 227	39.60 36.38 39.40 46.31 53.60 46.95 49.59	12 6 19 28 24 18	1083 1125 1191 1090 1890 1160 1075
	10 11 12	38 20 9	· 6 5 6	32 15 3			36 20 9	4 5	1 3	38 20 9	59 37 20 9	2		31 14 3	5435 52.85 52.66	18 3 3 3	10,00 7,56 11,66
	1456789012 222	21 30 41 60 56 51 11 37 64	1543534 25340 30650	6686720 1186720 220524 244	1		2010961 440961 136	1 1 1	1 1	2011060 44050 136	2101 3190 555 117 55	1		5 17 17 17 20 5 22 25 24	59.20 50.25 47.05 49.81 45.03 44.90 49.90 36.80 50.18 55.11	12 6 13 13 13 17 16 26 13	1154 1200 10,38 110,3 944 10,4 11,12 11,25 10,38
	н 4 50 9 0 н 2 м 2 2 2 2 2 5 5 5 5 5 5 5 5 5 5 5 5 5 5 5	47 54 78 55 55 55 4 8	4 ท 9 9 9 9 9 9 9 9 9 9 9 9 9 9 9 9 9 9	22222222222222222222222222222222222222		1	46 51 94 58 51 51 33 3	1. 4 4 2	3	461 554 553 553 4	40 48 77 58 55 55 57 4	21		2055 2055 2055 2055 2055 2055 2055 2055	5390 4875 3940 4662 4512 4512 3618	14 10 14 19 12 7 6	944 1570 788 920 1071 1108
-	34 35 36 37 38	48 86 25 51 42	25 43 9 31 12	23 41 14 20 30	1	2 1	48 84 23 51 42	3 9 3 2	7	48 84 23 51 42	47 84 22 51 42	1	-	23 41 14 19 27	4313 39.48 48.78 39.84 35.51	10 24 2 17 2	9,20 9,58 11,20
83	1 Q M 4 5 6 8	N 100 1	2 4 3	1 1 3			ន ស	. 1		3 5 6	3 5 6			1 1 3	51.66	4 3	13,00 10,00
	8 9 11 12	1 2 13 11	6	7			13 11	1	1	13 11	13 11	1		7	36.71 45.12	3	8,50
	13 14 15 16	20 19 13 1 2	9 8 5	11 11 8			20 18 13	1 3		20 19 13	20 19 13			11 11 8	43.45 43.00 44.50	5 3 3	9,50 9,83 7,66
	17 18 19 21 23 24	5 7 3 1	3 4 2	2 3 1			573	2 3	8	573	5 7 3 63			2 3 1 55	40.00 61.12	2 3 1 3	5.93
	25 26 27 29	65 18 21 3 34	9 11 12 9	54 7 9 1 25	1	1	64 18 21 32 32	3		63 18 21 3 34	09 18 21 32 32	1		23	68.28 51.11 59.47	8 7 1 1	1381 12,78
	3134 334 357 37	3 10 5 5 2	1 5 1 4	2 5 4 1			3 10 5 5	3		3 10 5 5	3 10 5 5			2 5 4 1	75.00 22.75	5 3	9,80 8,66
	38 39	37 19	25 10	12			37 19	2 1	1	37 19	37 19			10	41.10 49.55 51.09	11	10,18 9,00 8,83
	40 41 42 43 44 45 46 47 48	34 53 29 356 103 1109 25 25	1247918857 2418857 117	2020459N8 221 6459N8	1 2 1	1	34 59 303 103 109 1109 24	3 1 3	2 1 2	343955537785 109085 111	34 53 34 105 97 207 205 25			229 116 624 57 128	51,099 54,790 44,30 44,370 44,370 44,370 46,85 43,16 53,00	6 19 2000 200 200 60 10	9,58 9,44 10,08 10,00 1,1,00 9,52 9,53 9,35
	49 50 51 52	23 33 61 63	13 19 26 29	10 14 35 32	1	1	23 32 61 61	2 1	1	23 33 61 61	23 33 60 60		· · ·	9 14 35 30	39.00 37,57 42.37 42.10	7 14 14 20	9,35 10,35 10,67 9,47
	51 52 53 55 55 56 57 57	1 6 4 23 10	3 3 1 5 3	3 8 7	1		6 4 23 10	1 • 1		6 3 23 10	6 32 22 10			3 1 8 7	26,66 31,50 42,14	2 3 11 1	7,33 9,29

For renter - occupied dwelling units and vacant nonseasonal not dilapidated units, for rent. For owner - occupied dwelling units and vacant nonseasonal not dilapidated units, for sale only.

Table 3.-CHARACTERISTICS OF HOUSING FOR CENSUS TRACTS, BY BLOCKS: 1950-Con.

		A	ll dwelling a	units by o nd tenure	ccupancy		by co	welling u andition a bing facil	ınd	00	cupied dwo	elling ur	lits		et monthly rent ¹		one-dwelling structures
Census tract	Block	Total	Owner occupied	Renter occupied	Vacant non- seasonal not dilap., for rent or sale	Other vacant and non- resident	Number reporting	No private bath or dilap.	No running water or dilap.	Total	Person roo Number reporting	m 1.51	Occupied by non- white	Number reporting	Average monthly rent (dollars)	Number reporting	Averago value (dollars)
84	1	47	42	5			46	42	41	47	46			5	38.20	1	
	1345 6789 101	1 57 413 276 572 572	1 335 285 255 429	4 53 5 2 1 1 3 3	ß	1 1	5713 84376 2157 252	4	1	5 80 40 37 15 52 82	560 843 843 843 865 8 158 8	1		4 35 5 5 4 28 H 4 3 H 4 3 H 4 3	4 1.5 0 9 8.1 8 4 8.0 0 5 1.7 5 7 2.8 5 6 4.0 0	181 315 85496 196	15333 13014 1418(12596 10757 13141 12243
	134 14567 1789 212 222	26 11 14 31 45 28 5 65	16 8 13 20 22 15 26 46	10 6 7 13 13 13 19	1	2	26 14 23 41 35 27 28 63	1	1	26 140 45 289 65	24 14 20 40 35 27 29 65			10 67 212 13 13 18	50.80 41.50 44.71 45.66 59.16 61.53 4.8.66 60.72	8 38 15 16 10 24 32	10.06; 14.568 18.433 10.993 10.423 14.400 14.395 14.887
	23 24 25 26 28 29 31 32	413 5267 522103 803	338 317 1342 1232 2003 2003	15 13 19 8 9 11 65 37 1	1	8	47 51 536 27 422 75 83	3 1	1	8195558103 455884886 4886	4 1 1 5 5 2 0 9 3 8 2 4 2 0 9 3			153 198 88 635 1	7 2 20 6 9 3 0 5 8 3 6 6 8 7 5 5 7 7 5 7 6 0 0 6 7 5 4 6 5 3 4	8992551885501	14,652 $15,850$ $14,909$ $15,1299$ $15,933$ $14,950$ $14,950$
	33 34 35 35 37 39 40 42 42 42 43	5960 1066 1422 4452 252	30 44 12 7 38 39 39 37 10	29 31 14 7 4 32 6 12	1	1 1 2	58 70 106 19 22 44 52 22	1	1	595064821 7064821 44522	5740641 7740641 140032 40032		1	280 30 177 280 177 280 177 280 120 120	52.53 49.36 54.33 57.92 53.85 45.00 60.00	1849 1849 354 354 354 354 35 35 35 35 35 35 35 35 35 35 35 35 35	11,931 9,822 12,500 11,11 12,07 16,138 16,138 14750
	4 4 5 4 4 7 4 8 5 0 1 5 5 3 5 5 5 5	37 18 14 26 14 14 17 53	24 11 10 20 11 10 11 6 22 28	12 7 4 6 8 4 5 14 25	1		37 184 29 14 17 53	4		36 184 146 146 146 146 353	5 5 1 1 1 6 9 4 6 9 4 6 6 6 8 8 1 1 6 6 6 8 1 1 1 6 9 4 6 8 9 4 6 9 4 6 9 4 6 9 4 6 9 4 6 9 4 6 9 4 6 9 4 8 9 4 6 9 4 6 9 4 6 9 4 8 9 4 6 9 8 9 8 1 1 1 9 9 1 1 1 1 1 1 1 1 1 1 1	1	1	1 1 1 7 4 6 8 4 5 4 5 1 2 3	101.83 48.81 65.85 39.00 54.00 48.00 40.25 32.00 48.64 49.78	8 1.4 6 7 1.7 5 5 5 5 1.8 1.7	15,500 14,857 19,000 11,878 10,200 9,080 9,080 9,080 9,080 9,080 9,080 9,080 9,080 9,080 9,080 9,080 9,070
	5567 557 5590 123 6623 6 6	28 29 29 29 29 29 29 29 20 20 20 20 20 20 20 20 20 20 20 20 20	21 4 12 13 11 23 25 26 27	7 2 6 10 11 11 23 20 12 6	1	1 1	28 231 231 245 455 33 33	2	1.	8638486583 24486583	2 8 6 3 0 4 8 6 5 8 6 5 8 6 5 5 5 5 5 6 6 5 6 6 6 6 6 6 6 6 6 6 6 6 6	1		2 7 2 6 7 1 0 3 0 7 1 0 3 0 3 6 7 1 0 3 0 3 6 7 1 0 3 0 3 6 7 1 0 3 0 5 1 6 7 1 0 3 0 5 1 6 7 1 0 5 1 6 7 1 0 5 1 6 7 1 1 7 1 6 7 1 1 1 7 1 6 7 1 1 1 1	4 7.5 7 4 4.00 4 9.00 4 5.36 5 8.50 5 7.65 5 8.75 4 8.07 1 9 2.50	184 184 194 100 106 28	9,305 9,000 10,071 9,125 13,000 12,500 13,500 15,500 14,568
9	65 66 67 68 69 70 71	335 48 39 49 26 5 5	24 22 31 29 2 2	9 13 21 28 26 62	1 1 1 1		3357 357 388 426 5	26	2	33 35 48 39 48 25 64	3 5 5 7 5 7 5 7 5 7 7 8 7 8 7 8 7 8 7 8 7	1		8 139 22 17 61	53.12 58.07 59.73 57.83 58.36 44.35 68.54	21 14 18 25 13 17 1	17.033 16.892 12.138 11.596 10.807 10.357
85	1 2 3 4 5 6 7 8 9 10	8512264908 87512264908 87532	41 2266 2661 827	40 33 14 31 30 31 11 28 15	1		80 55 42 53 53 64 90 23 2 23 21	1 3 1 1	1	85 50 53 50 50 50 50 50 50 50 50 50 50 50 50 50	805 359 356 490 1 801	1 1 1		9145093075 18075	67341 5341 4750 57666 57866 57866 57866 4788 53660 5788 608	25 9 183 13 13 13 13 15	12.284 11.111 10.750 10.130 6.984 10.930 11.860
	11 12 13 15 15 16 17 18	5 60 27 18 6 32 16 17	10 13 9 25 16 14	5 50 14 9 4 7 3			5 59 26 18 32 16 17	8		5 60 27 18 32 16 17	59 297 186 386 17	1		5 48 14 9 4 7 3	4 2.20 5 6.20 6 6.21 5 6.6 6 4 1.7 5 5 4.0 0 5 3.0 0	5 5 1 5 1 5 1 5 1 5 8 8 6 1 1 5 1 5 1 5 8 8 6 1 1 5 8 8 6 1 1 5 8 8 6 1 1 5 8 8 6 1 1 5 8 8 1 1 5 8 1 1 5 8 1 1 5 8 1 1 5 1 1 5 1 1 5 1 1 5 1 1 5 1 1 5 1 1 5 1 1 5 1 1 5 1 1 5 1 1 5 1 1 5 1 1 5 1 5 1 5 1 5 1 5 1 5 1 1 5 1 1 5 1 5 1 5 1 5 1 5 1 5 1 1 5 1 5 1 1 5 1 1 5 1 5 1 5 1 1 5 1 5 1 5 1 5 1 5 1 5 1 5 1 5 1 5 1 1 5 1 1 5 1 1 5 1 1 5 1 5 1 5 1 5 1 5 1 5 1 5 1 5 1 5 1 1 5 1 5 1 5 1 5 1 1 5 1 1 5 1 1 5 1 1 5 1 1 5 1 1 1 1 5 1	11.840 11.463 10.980 11.494 11.843 10.763

30

Table 3.-CHARACTERISTICS OF HOUSING FOR CENSUS TRACTS, BY BLOCKS: 1950-Con.

		A	ll dwelling an	units by o ad tenure	cupancy		by co	velling un ndition a ing facili	nd	Occ	upied dwel	ling un	its		ct monthly rent ⁱ	Value ² of o unit s	ne-dwelling- tructures
Census tract	Block	Total	Owner occupied	Renter occupied	Vacant non- seasonal not dilap., for rent or sale	Other vacant and non- resident	Number reporting	No private bath or dilap.	No running water or dilap.	Total	Persons room Number reporting		Occupied by non- white	Number reporting	Average monthly rent (dollars)	Number reporting	Average value (dollars)
85	190234 190234 290334 290234 29034 29024 290234 290234 20020000000000000000000000000000000	3 8 9 8 5 9 8 8 5 9 8 5 9 8 5 9 8 5 9 8 5 9 8 5 9 8 5 9 8 8 5 9 8 8 9 8 9	2 2 2 57 8 1 2 3	16 3 14 47 19		1	38 9 83 58 42			38 8 8 22 59 42	38 8 8 22 59 42	1		16 3 1 14 47 18	5518 54.00 53.07 58.10 53.27	15 5 1 10	11.533 14.600 11.700 16.600 12.550
	26 27 28 29	32 61 48 41	28 15 33 26	2 46 15 13	8	2	32 61 48 41			42 30 61 48 39	30 61 48 39	1		4 46 15 13	48.00 55.36 50.00 54.76	10 22 11 24 17	11,368 13,818 13,687 14,500
	30 31 332 345 356 37	31 77 70 59 69 69 41	21 4 8 41 38 36 16	10 13 120 53 23 23	- 1.	1 1 1	31 25 7 80 61 92 69 41	3	3	31 25 20 61 91 68 39	31 25 7 20 61 91 68 39	1		9 18 12 19 53 32 24	47.33 54.16 37.33 55.25 42.57 61.00 59.06 60.00	8 5 4 31 19 20 13	12,062 12,440 14,000 11,693 12,552 12,575 11,669
86	1234 5678 9	19550 16550 82524 124	28 28 19 214 123	11 58 1155 70 18 11 70 18	12	1	134 944 1630 823 422 122 24	10 3 1 1	7111	1955 11559 2224 124	13 95 1155 79 222 422 24	2		1655 1655 691 81 1	24.54 31.15 55.46 56.61 56.52 85.75	2 19 19 30 9 23	10.489 11.277 13.226 12.123 12.888 14.882
	1011234156789	246 5150898 28450 310	238 4815 2715 253 10	7 23 3 1 7 3 1 3 5	1 2 1 2	1	23 504 28 28 27 44 30	1 1 1	1	24 50 128 28 28 28 35 10	241 514887 284 287 284 310	1		16 233 7315 35	47.50 38.33 56.66 48.57 51.66 30.00	25 45 23 17 23 17 23 3 9	10,160 11,975 10,914 10,934 11,300 10,882 11,127 11,833 11,188
	201234567890	1 135 857 857 8091 83991 839	528554 12554 1254 22023	1 1 8 1 8 4 9 8 1	. 6 2	1 2 1 1 5	158572 158572 130923 2913 39	1 2 9 8	2 1 2	638 183 162 309 309 34	6 138 23 16 30 30 30 34	1		41 7183 888	101.25 43.85 38.12 49.66 43.75 46.52 30.37	7 11 8 13 13 17 23 16 21	10,57 10,36 10,75 12,38 10,288 10,408 10,408 11,968 10,196
	313 334 356 378 39 41	4 1157 8619 127 127 126 126	4 187 137 156 222	115 7 12 2 2 4 1 1 4	1.	2 1 1	4 115 27 16 19 17 26	115 2 1	115	4 1155 155 159 19 17 26 16	4 115 25 15 15 19 18 17 26 16	29 1 1		1157 1224 113	37.78 52.28 36.50 85.00	4 13 4 11 16 11 16 24 10	1 2.00 (11.88 / 13.00 (12.77 2 10.68 11.16 10.55 (9.76 (10.13 (
	423446 434467 447 499 5012 552	100 1000 1000 1000 1000 1000 1000 1000	119 9 1327 227 227 227 227 3	3157859541	1	2	16 10 20 32 32 33 22 4 4	1 1 2 1	1	14 10 20 30 32 31 22 4 4	14 10 8 20 30 32 32 22 4 4			3137859541	35.33 29.33 53.28 65.00 64.80 49.00 67.20 39.75	10 8 9 19 24 17 14 3	12,980 12,250 8,666 9,162 11,054 11,582 11,857 10,500
87	1345670	72 34 9 29 29 7	* 39 2 3 5 8 3 5 8 3	33 11 6 4 21 4	1	1 	71 33 9 9 89 7	1 2 2	•	72 33 99 29 7	71 31 9 8 29 7	1	1	31 9 6 4 21 4	67.48 41.55 58.83 47.75 41.19 46.00	36 13 3 1	1351: 907(5,33
	8 9 10 11	1 5 27 30	4 13 22	13 7	1.	1	5 26 30	1 1 3		5 26 29	4 26 27			12 12 7	38.08 3314	2 7 15	8.28 7,79
	12 14 16 17 19	9 23 34 25 3	4 9 27 21 2	5 14 5 4 1	8		9 2 2 3 2 3 2 3 3 3 3 3 3 3 3 3 3 3 3 3	8	1	9 8 8 8 8 8 8 8 8 8 8 8 8 8 8 8 8 8 8 8	8 23 32 24 3	1		14 5 3 1	40.00 33.57 38.60 46.66	3 4 22 18 1	9,500 10,425 14,240 20,788

¹For renter - occupied dwelling units and vacant nonseasonal not dilapidated units, for rent. ¹For owner - occupied dwelling units and vacant nonseasonal not dilapidated units, for sale only.

Table 3.-CHARACTERISTICS OF HOUSING FOR CENSUS TRACTS, BY BLOCKS: 1950-Con.

		A	ll dwelling ar	units by o nd tenure	ccupancy		by co	welling u ndition a ing facil	ind	Oc	cupied dwe	lling un	its		et monthly ent ¹		no-dwellin ructures
ensus	Block				Vacant	Other		No	No		Person				Average		Average
tract	21004	Total	Owner occupied	Renter occupied	seasonal not dilap., for rent or sale	and non-	Number reporting	private bath or dilap.	running water or dilap.	Total	Number reporting	1.51 or more	Occupied by non- white	Number reporting	monthly rent (dollars)	Number reporting	(dollars)
87	20 21 22	10	6 2	4			1.0			10 6	10			3 4	46.00 56.25	4	11.37
	223 234 25 26 30 31	1 15 20 4 4 5	10 7 2 3 3	13 2 1 1			14 20 4 4 5	1 2 4	2 1	15 20 4 4 5	14 19 4 4			3 12 2 1 1	32.00 35.58	4 ม ม	8.00
	32 36 37 38	8 9 37 4	4 23 23	1 8 5 14 2			8 9 36 4	5	1	9 37 4	5 8 9 36 4	1		8 5 1.4 2	39.25 34.60 41.71	2 14 1	12.50 8.76
	41 42 44 45 46 48 49	12 40 46 22 7 54	5 32 28 14 3 12	7 18 8 4			12 40 46 22 7	3		12 40 46 22 7	18 40 46 22 7	1		7 8 1.8 8 4	35.42 54.62 42.50 52.12 51.75 60.47	27 27 20 6 1 7	10.2 10,4 9,5 10,5
	4 9 50 51 52 53 56	54 47 44 24 36 6	1 2 3 2 2 2 2 2 1 1 5	41 13 22 25 25	1 2		54 47 42 24 36 6	1 1 1	1 1	53 45 44 24 36 6	53 45 43 24 36 6			4 2 1 5 2 1 2 1 2 4 1 1	50.47 50.06 58.50 51.08	23 12 20 5 4	10.50 10.10 9.41 10.5 9.40 8.31
88	1 2 3 4 5 6 7 8 9 1 0	0 8 8 9 3 4 8 3 6 6 3 8 9 3 4 8 3 6 6	2799507842 22222222	28 5 10 14 5 15 12 12			0889348366 38793748366	1 2 2		0889348360 303348360	3868348144 333348144 34	1		2590736424 11424	55050200 55020200 55020 405520 405520 405520 500 40520 500 500 500 500 500 500 500 500 500	2 222 222 232 232 232 245 25 25 25 25 25 25 25 25 25 25 25 25 25	1134 1144 1144 1140 1140 1014 1014 100
	11 12 13 14	37 35 16 2	30 21 12	6 13 3	1	1 1	37 35 16	2 2		36 34 15	36 34 15			6 14 3	51.66 41.57 28.00	88 14 8	10.3 11.4 11.5
,	16 17 18 19 20 21	4 36 41 42 38	3 31 30 21 27 28	1 4 7 20 15 10	2	1 2	4 36 41 39 37	ୟ ଏ ର ର		4 35 37 41 42 38	4 35 37 40 41 37	1	1	1 4 8 20 15 10	39,50 45,62 46,25 50,93 46,00	29 23 15 18 18	10.89 9.48 10.8 10.51 9.3
	223 237 290 311 323 332	303330 2330 2397 2397	223 236 24 31 31 26	17 7 6 5 6 2 10 8		1	390390 22905 21953 23953	14 22		39 30 23 10 5 21 39	902805197 297	Я		16 7 63 6 2 10 8	54.43 52.42 55.83 22.33 285 50 35.70 43.50	15 15 24 38 85	12.3 12.8 10.4 11.2 6.8 12.5
	14 5689012567 44567	3 3 3 8 0 6 5 5 8 3 8 5 8 3 8 4 5 8 3 8 4 5 8 2 4 4 8 1 8 1 8 1 8 1 8 1 8 1 8 1 8 1 8 1	201 1838033520 1203520 12014	212 1551611714 11714 7	1	1 1	45 3 3 3 8 0 6 4 2 8 4 2 8 4 2 8 4 2 8 4 2 8 4 2 8 4 2 8 4 2 8 4 2 8 4 2 8 4 2 8 4 2 8 4 8 8 1 8 1 8 1 8 1 8 1 8 1 8 1 8 1 8	1 3 3 8 3 1 1	1	473 378964 37374 374 374 474 41	47 3 3 3 7 8 5 4 8 3 3 4 3 3 4 3 3 4 2 3 4 2 3 4 2 3 4 2 3 4 2 3 3 5 4 2 3 3 5 4 2 3 3 5 4 2 3 3 5 4 2 3 3 5 4 4 3 3 5 5 4 4 3 3 5 5 5 4 4 5 5 5 5	12		202 15405 11722 437	46.65 39.75 51.46 49.28 55.75 41.86 49.09 390.68 52.25 40.28 40.28	164 65125151 112515712 15712	10,90 12,00 12,00 11,42 11,42 10,50 10,50 10,050
	4990 551 5534 556 557	16 8 5 168 28 37 35 35	7 3 10 27 27 27 27 27	91 1322 456	4 2 8 6 1 2	1	16 8 35 15 127 28 37 32 35	2 1 20 3	21 • 1 9 1 2	16 35 120 81 322 33	16 16 35 130 28 31 31 33	1 1 2 1		7 9 2 1 3 2 8 6 6 6	40.28 39.55 55.00 57.50 51.33 56.33 82.50	8 4 8 9 9 9 9 9 8 8 8 8 8 8 8 8 8 8 8 8	9.7 10.5 10.5 9.3 9.5 12.5 9.5 12.5 9.5 12.5 9.5
	58 59 60 61 62	19 6 4 17 1	18 3 3 15	1 2 1 1	1 1		19 6 4 17	2 4	3	19 5 4 16	19 5 4 16	3		1 2 1		16 2 2 14	1 0`\5 S 9 \8 s
89	23	30 31	2 2 2 2 2 2 2 2 2	8 9			30 31	1 1	1	30 31	29 31	1		8 9	41.62 41.11	17	9.8 10.7 :

Table 3.-CHARACTERISTICS OF HOUSING FOR CENSUS TRACTS, BY BLOCKS: 1950-Con.

		A		units by oa d tenure	cupancy		by co	velling u ndition a ing facili	nd 👘	Occ	upied dwel	ling uni	its	Contrac	ent ¹	Value [*] of or unit st	ne-dwelling- ructures
Census tract	Block	Total	Owner occupied	Renter occupied	Vacant non- seasonal not dilap., for rent or sale	Other vacant and non- resident	Number reporting	No private bath or dilap.	No running water or dilap.	Total	Persons roon Number reporting		Occupied by non- white	Number reporting	Average monthly rent (dollars)	Number reporting	Average value (dollars)
6 8	4 6 7 8 9 10	7 885 13 13 1	14 22 13 27	6 4 3 1 2			785 285 19	2		7 28 25 14 39	77 275 14 39			643 12 12	5716 5125 7500 5525	22 21 21 21 21 21	10,645 10,633 10,950 9,738
	11 12 13	38 33 1	20 28	9 13	1		37 33	1		37 33	36 33	2		9 12	4311 32.00	21 13	9.333 10.200
	16 17891 2234 2256 227	206232042719	13 25064 1099 2936 24	7 1.12 7 805 15 34 55			20 361 21 524 227 231 29	1 2 1		20 342320422719 2222719	20 52 42 52 52 20 42 52 20 42 52 20 52 52 52 52 52 52 52 52 52 52 52 52 52	5		5 11 12 7 8 40 15 3 4 5 5	51,20 42,45 47,91 43,76 336,73 45,33 45,33 75,80 59,60 43,60	9 205 122 9 7 190 20 20 20 20	8.333 9.680 10000 8.733 10.822 12142 12578 12450 12450 12804 11.925
	28 290 31 32 33 35 35 35 37	36892519 855198 1185	166 2005 2567 31	15 10 169 286 13 11 4	1	1	3168915 32915 551984 3	2 3 4 5 1 2	2	316 379 523 119 18 35	3167913319 55319 119 35	12		15 10 17 9 19 28 6 12 10 4	48.53 31.30 40.35 36.11 37.68 42.05 40.50 40.50 53.50 50.25	10 26 15 20 9 1 3 4 27	9,950 9,956 9,166 9,325 8,833 11,666 12,000 9,925
	38 39 41 42 43 445 445 445 47	38 31 159 152 123 36 34 48	2062741550 141550 3	9 4 1 2 1 1 8 11 4 17	1 2	•	38 29 15 15 12 33 36 34 47	2 1 3	1	38 30 13 9 15 15 33 36 34 48	38 29 13 15 15 12 33 36 34	1		941 211 1813 137	51.88 46.50 40.50 50.36 50.66 52.64	253 22 16 14 221 221 227 18	9.880 12.269 14.333 14.762 11.528 13.040 12.470 12.470 11.537 10.227
	48 490 55 55 55 55 55 55 55 55 55 55 55 55 55	4 1 7 1 3 1 8 4 5 3 5 3 5 3 5 3 7 3 0	3 5 1 1 7 1 9 5 9 7 8 8 8 8 8 8 8 8 8 8 8 8 8 8 8 8 8 8	9 22 2 2 4 5 9 6 4 2 4 2 4 2 8 4 2 8 4 2 8 4 2 8 4 2 8 4 5 9 6 4 8 2 8 8 8 8 8 8 8 8 8 8 8 8 8 8 8 8 8		1	41 713 18 45 33 35 35 37 30	1	1	40 7 13 45 34 35 37 30	40 7 13 18 45 34 34 34 33 36 30	1		812 259622 12	39.87 89.45 51.60 43.88 50.83 46.66	24 7 17 134 22 21 28 28	9,775 10,500 9,714 11,294 10,769 10,729 11,545 11,528 12,750 13,089
	58 59 601 623 653 655 667	11 15 114 202 28 312 28 32 28 28 28 28 28 28 28 28 28 28 28 28 28	9 12 107 200 23 29 1	2 11 1 2 3 8 10 11	2 6 1	2	1514027012 227012 42	7		11 13 118 20 228 319 322	11 13 11 20 22 28 319 21		2	1 1 2 3 5 9 11	41.66 65.40 51.88 57.36	9 13 9 19 20 18 22 17 16 9	13,50013,49215,24412,23111,2,11611,75010,17010,0009,444
90	1 3 5 6 7 8 9 10 11	131 49 17 11 11 11 10 18 21	71 32 16 8 10 9 15 15 21	58 17 1 3 2 1 2	2	1	131 49 17 11 9 11 10 16 21	2	1	129 49 17 11 10 15 17 21	128 49 17 110 111 15 17 21			212	60.24 50.58 26.66	16	12,172 10,916 10,714 9,692 11,67 9,04 9,04 12,695 12,769 12,895
	11156789012 2012 2022	14 519 24 16 20 31 24 28 15 10	124 23 168 24 26 24 26 12 9	511 1 1 2 1 3 1	4 1 4	1	14 51546 100 24 201 24 25 10	1	1	14 515 24 16 19 26 24 27 15	14 5114 19 264 27 15 10		2 6	506 1 2 1 2 1 3 1	37.48	3 21 12 24 24 24 11 8	11.16610.69010.1088.00010.73713.49511.91614.63612.650
	23 24 25 26 28	27 24 18 1 1	18 18 12	9 5 6	1		27 24 18	1	1.	27 23 18	27 23 18			9 5 5	70.11 65.60 42.00	. 15	13,350 13,700 12,636

For renter - occupied dwelling units and vacant nonseasonal not dilapidated units for rent. For owner - occupied dwelling units and vacant nonseasonal not dilapidated units, for sale only.

33

Table 3.-CHARACTERISTICS OF HOUSING FOR CENSUS TRACTS, BY BLOCKS: 1950-Con.

			I dwelling				All dy	velling un ndition a ing facili	uits nd		upied dwel				et monthly rent ⁱ	Value ¹ of or unit st	10-dwelling ructurøs
Census tract	Block	Total	Owner occupied	Renter	Vacant non- seasonal not dilap., for rent or sale	Other vacant and non- resident	Number	No private bath or dilap.	No running water or dilap.	Total	Persons room Number reporting		Occupied by non- white	Number reporting	Average monthly rent (dollars)	Number reporting	Averago value (dollars)
90	001101140078 01101111111111111111111111111111111	24924797538 24923322338 22338	1274870155	5759927463	1	1 1 1	4923797517 2233222517	1 1 2	1	3923797518 242332233	898 4235797 2877 28577 377			8 8 8 8 8 8 8 8 8 8 8 8 8 8 8 8 8 8 8	005 9640 775 5775 5775 5774 65 5745 65 61 6	179 8 1522 24 149 201 31	14783 17351 17351 17386 12386 12389 12389 11339 11339
-	39 40 41 42 43 45 45 45 47 8	9823071607 12229312221	16 152 98 151 25 125 13	3 130 24 2 2 2 3 3	1	1	19 28 22 30 17 21 26 20 16			19 28 330 11 25 20 16	19 282 330 11 25 25			り 30 4 2 2 2 2 2 2 2 2 2 2 2 2 2 2 2 2 2 2	48.33 69.76 70.20 59.62 61.18	13 4 27 15 121 24 13 13	13.50 14.85 17.14 17.48 15.56 13.95 14.45 18.85
	49 50 52 53 54 55 55 59	19 27 28 4 12 1	18 21 20 4 6 10	1 6 8 1 2 1		1	19 25 28 4 4 8 12	1	1	19 27 28 4 8 11	19 25 28 4 4 8 11			15 81 1	52.60 66.87	17 16 14 8 38 8	131 121 117 115 103 104
91 - A	1234567890 10	894 134096 7728 81	6 10 15 20 306 356 152 17 17	29 18 106 20 32 96 4	2	1 1 4	8 19 33 30 48 56 69 27 20	1	1	8 19 33 46 56 68 28 28 28 28	893939365471		1.	29 18 107 190 96 3	7 1335 6 7 130 6 8 0 130 7 1 3 3 5 7 1 3 3 7 1 7 3 3 4 7 3 4 7 1 7 1 7 3 3	468 1226 1226 1967 11	1712 434 1342 1257 129 14 1179 14 1179 14
	1123 1123 1156 1156 1189 20	623 43 316 41 52 23 316 41 52	431951635 1151635	299 127 155 5	1	4	6 22 40 30 31 16 40 5	5	1	6 22 43 26 30 16 41 5	6 22 40 26 30 6 30 6 40 5	r 1 2		29 11 15 5 18	66.88 47.54 62.14 59.46 51.00 61.72	3 80 15 10 7 6 18 4	9.63 1137 137,1 137,1 130,5 146,0 130,5 15,5
	2222 2222 2222 2222 2222 222 222 222 2	39 18 31 32 30 30 30 22	19 14 16 22 23 21 23 21 23 15	20 4 14 10 1 8 9 7 6 7	1	1	39 18 30 31 14 32 30 30 30 22	1		39 18 30 14 14 31 30 30 27 22	14 31 30			18 4 14 10 1 9 9 7 6 6	6211 63.75 60.64 56.30 70.22 86.00 66.57 59.00 58.00	122 1177 1177 1197 1100 1000	148 157 109 128 109 128 104 128 104 128 144 128 144
•	31567 3367 3390 4123 4423	14 328 17 116 29 49 34 26	12 14 15 15 15 11 14 8 30 18 9	2 14 13 2 2 21 18 16 17		2	14 308 1169 49 45			14 288 17 16 29 48 34 26	27 17 15 29 48 33			2 1 1 1 2 1 2 1 2 1 8 1 1 6 1 6	56.69 58.30 73.95 54.16 62.37 56.62	9 8 15 10 6 4 17 12 4	1255 1115 1249 1601 2017 147 119 138
	4456 445 447 448 501 55 55 55 55	18 239 41 53 39 35 16 17	13 9 20 27 35 23 25 25 14 1	5 4 19 14 18 8 3 10 2 6		1	18 239 413 31 51 28 516 7	1	1	18 23 39 41 53 31 28 35 16 17	2360 360 531 27 36 16			5 39 13 18 8 3 10 2 6	57.60 52.66 52.99 59.92 55.12 66.33 61.60 51.00	11105 1105 105 100 100 100 100 100 100 1	1322 1212 1222 1220 1220 1220 1220 1220
	54 55 56 57 58 59	16 22 15 30 41 37	12 18 14 228 18 21	23	2	1	16 22 15 30 41 36	2	1 2	16 22 15 28 41 36	2 2 1 5 2 8 4 1		1	4 4 1 6 23 15	52.50 71.25 58.00 59.13 51.20	10 12 14 19 12 11	10,4 11,0 11,1 12,2 11,2 11,5

For renter - occupied dwelling units and vacant nonseasonal not dilapidated units for rent. For owner - occupied dwelling units and vacant nonseasonal not dilapidated units, for sale only.

Table 3.-CHARACTERISTICS OF HOUSING FOR CENSUS TRACTS, BY BLOCKS: 1950-Con.

Census tract				units by o	cupancy		All di	velling w	nits	0.				Contra	ct monthly	Value ² of o	ne-dweiling~
	· •		an	d tenuro	1		plumb	ndition a Ing facili	ties		Persons		its		rent ¹		ructures
<i>\$1000</i>	Block	Total	Owner occupied	Renter occupied	Vacant non- seasonal not dilap., for rent or sale	Other vacant and non- resident	Number reporting	No private bath or dilap.	No running water or dilap.	Total	Number		Occupied by non- white	Number reporting	Average monthly rent (dollars)	Number reporting	Average value (doliars)
91 - A	601 662 655 655	4 4 4 4 4 5 5 5 5 5 5 5 5 5 5 5 5 5 5 5	224 224 226 122 15	18 19 14 27 19			40 430 333 333 17	2	×	40 43 40 39 3 34	40 43 40 39 34	•		18 19 13 27 18	51.05 53.42 59.23 83.48 53.44	14 14 16 27	11,985 12,500 12,812 8,375 14,928
	67 68 69	33 17 6	18 15 4	1522		-	33 17 6			33 17 6	33 17 6			15 2 2	65.00	11 4	10,442 13,772 14,450
91 - B	1	1 14	14				14.	1	1	14	14					11	11.590
,	3 4 7 8 9 10 11 16	488568885 11	2 5 5 10 12 3	2 1 2	1.	· · · · ·	3 5 5 11 13 5	1		8 3 5 6 1 2 1 3 5	2 5 6 12 13 5	2		2 1 2		2 5 6 11 2	7,500 11,900 9,333 9,312 9,636
	18	3 15	2 12	1 30	3		3 15 34			3 12	3 11 35			1 28	78.67	1 12 2	12,383
	201 223 225 225 225 25 267	35 153 25 28 41 26	5 3 1 3 1 5 8 1 8 1 2 0	1 2 8 6 16 24 6	1.	-	4 15 25 28 41 25			35 4 15 23 24 28 41 26	53 4 1,5 22 34 28 40 24			2 1 2 8 6 6 4 6 2 4 6	62.87 64.66 70.31 69.37 62.50	2 11 12 13 8 2 15	15000 16625 16038 14800 15700
	8902545678 2255555555555555555555555555555555555	1505682845 112845	1395 295 148 1221 222 222	2 4 5 3 2 6 2 1 3	1 4	1	155 305 182 127 45	1	1	15 330 21 68 127 335	152 301 26 182 182 182 35	1		2352 2012 112	63.33 106.20 83.33 64.09 63.41	1359 1359 1359 163 162 204 17	15.307 16.796 11.906 123.687 16.941 15.900 15.900 15.885 16.785
	39 40	36 36	30	1 J 4 1 0	2		36			34 36	34 35			59	68.40 89.00	22 16	15863 13687
	412 443 445 456 78	30298720 298720 39877200 398720 398720 3987200 3987200 3987200 3987200 3987200 3987200 39872000000000000000000000000000000000000	25 19 23 24 18 14 13	4 9 5 12 13 4 5	1. 1 2 2	1 1 4	30 29 28 37 32 20 24			29 28 36 31 18 18	29 28 36 31 18 18			5 9 4 12 13 5 6	69.80 73.66 68.25 73.50 102.76 117.00 113.00	21 11 17 22 15 6 8	16.976 18.136 18.441 15.340 16.556 14.566 11.450 13.275
	49	1.2	10	2			12			12	12			2		0	TJUCIO
92	123 345679011	2793586374 22922211 374	16 20 267 121 135 28	5 6 8 7 8 6 5 2 2 2	1	1	20 27 29 35 17 14 7 34	1	. 1	21 26 38 335 18 16 37 34	20 24 27 325 18 15 3 7 34			56 87 86 5 2 1 2	60.60 6916 7212 6257 70.50 7016 57.00 69.83	8 13 18 13 19 3 19 3 15	19000 15384 17346 15555 15384 16800 19111 10330 19933
	1 1 2 3 4 5 6 7 8 9 0 1 1 2 2 1 1 2 5 4 5 6 7 8 9 0 1	* 5409541252 34412545 4545	2 1153801256 23211332256	11 13 14 5 4 10 18 26	1		5 3 4 5 9 9 5 2 2 2 2 2 2 2 2 2 2 2 2 2	1 1 1	1	32 44 39 12 34 42 34 42 34 52	32 44 39 19 23 34 41			11 13 12 4 5 4 10 9 18 26	65.81 71.23 66.41 74.00 76.20 65.75 61.30 80.55 76.22 58.65	1070 2151 122 1251 122 155 1156	19,300 16,907 16,800 17,250 15,000 17,331 16,533 18,533 18,533 14,187
-	1 ~~~~~~~~~~~~~~~~~~~~~~~~~~~~~~~~~~~~	2 7382859168 4224343532	2 2 1 2 0 7 6 1 0 7 2 5 6 3 8 2 8 5 6 7 6 1 0 7 2 6 3 8 5 8 6 7 6 1 0 7 8 6 7 6 1 0 7 8 6 7 6 1 8 7 6 7 6 7 6 7 6 7 6 7 8 7 8 7 8 7 8 7	20 20 7 11 11 11 11 20 11	1 2 2	S	463 288 428 428 428 395 351 356 28	1	1	47 23 28 41 38 43 37 49 36 28	43	-		20 7 11 11 11 11 27 9 11	5950 6000 6133 7672 5963 8172 7336 7292 5666 6290	17 105 183 26 184 160	15,100 16,333 19,0804 17,942 20,0571 16,25 19,125 16,700
	323	34 25	17 15	16 10	1		34 25			33 25	33 25			16 10	62.37 58.90	12	16,750 15000

¹For renter - occupied dwelling units and vacant nonseasonal not dilapidated units for rent. ²For owner - occupied dwelling units and vacant nonseasonal not dilapidated units for sale only.

장 집년 총 급

3.-CHARACTERISTICS OF HOUSING FOR CENSUS TRACTS, BY BLOCKS: 1950-Con.

			l dwelling	units by oc d tenure			All dw	velling u ndition s ing facili	nits nd		upied dwel			Contrac	t monthly ent ¹	Value [*] of on unit str	e-dwelling- uctures
Census tract	Block	Total	Owner occupied	Renter occupied	Vacant non- seasonal not dilap., for rent or sale	non-	Number reporting	No private bath or dilap.	No running water or dilap.	Total	Persons room Number reporting		Occupied by non- white	Number reporting	Average monthly rent (dollars)	Number reporting	Average value (dollars)
92	456789012 3355789012	13514 514 541 87 4287	7043408301 222222222222222222222222222222222222	5 2460 222 222 21 57 240	1	1 1 1	1451 4514 5401 4177 6	21	1	14030 44030 418 871 6	249391 1449391 447770			5769618470	03043559 5500983559 55076683559 665564 65564 5564 5564 5564 5564 556	4 12 7 9 18 18 14 5	15000 12458 13142 14000 154288 120750 102850 102850 11400
	43 45 46 47 48 50 51 52	61 46 422 529 45 45 45 45 45 45 45 45 45 45 45 45 45	21 294 285 231 27 23	40 16 18 22 24 13 11 20 17	1 2		45 41 52 45 45 42 48 41	1	1	45 42 50 49 45 42 47 40	45 41 50 49 45 42 47 40			16 16 234 13 111 21 18	52.06 59.31 56.00 55.75 56.30 62.18 60.14 74.00	11 12 5 9 19 19 7 7	12.181 12.583 13.000 12.777 16026 14.421 11.857 15.420
93	1 2 3 4 5 6 7 9 10 11	25 58 51 438 318 289 20	1364 2237 2237 225 125	121 313 28 18 20 7 4 4 4	11111	1	257 377 513 318 328 20			25 67 37 50 41 37 308 29 19	25 67 370 41 37 308 29 19	1		2979877423 121214	7416 7310 8807 7837 7544 8947 8814 6550 11333	7 11 10 9 12 18 18 18 11 14	12826 1854 14700 184700 184111 1608 1387 1342 1652 1578
	1234 1134 11567 1189 1201	24 35 21 21 35 367 37	16 16 11 25	8 18 5 10 10	1		24 34 20 21 35 367 37		1	24 34 21 21 35 36 27 36	36			7 19 3 10 10 9 3 4 10	5425 8115 78.00 60.50 72.50 60333 86233 86240 72.40	117 135 169 199 129	16.81 22.14 22.30 15.90 16.69 16.94 13.07 19.55
	2 2345678901 222222223 22333	216 551 372 300 54 56 26	2 3 136 300 288 177 214 145 16	8 30 21 9 5 139 19		1	21 53 50 37 21 29 50			21617200356 5372300356 5372800356	21 56 50 37 22 50 30 35 50 33			7 300 8 5 138 19 9	6600 6833 6035 6287 5087 50884 6500 6605 6933	7 8 15 21 13 9 6 7 5 10	18377 2937 1937 1937 1935 1935 1935 1935 1935 1935 1935 1935
	32 33	40223	27	13			39 22 3			40				189	92.16 67.33	18 5 2	18.69 17.33
	34 35 36 37 38 39 40 41	1 30 27 26 25 35 27	17 19 13 10 25	8 9 15 10		4	30 27 26 25 35 27			2 2 2 2 2 2 2 2 3 2 3 2 3 2 3 2 3 2 3	27			13 8 15 10 7	55.53 55.62 54.87 49.53 55.70 38.71	10 4 16	1833 1849 1800 1350 980 1064
	42 43 445 45 46 47 49 50 51 52	3 1 299 3 9 4 5 3 0 4 4 4 5 3 7	22 22 22 22 23 24 5 5 22 22 22 22 22 22 22 22 22 22 22 22	7 15 16 12 18 17 13 25	1		3 1 2 9 3 8 4 4 3 0 4 4 4 5 3 7			4 1 3 5 3 (4 4		3 5 5 5 1 5	1	107 15 14 127 14 127 14 25 14	5 2 5 0 4 7 8 5 5 0 4 6 0 4 5 0 4 6 5 0 1 4 4 9 8 8 8 6 1 0 1 5 0 1 4 4 7 6 0 5 5 5 5	17 16 16 16 18 18 7	1133 1224 1224 1224 1225 1225 1225 1225 1235 1235
	53 54 55 56 57 58 59 60	28		5 10 18 17 24 26 26 27 10		1	4 1 2 5	5 1 3 1 5 1 7 1 7 1	2	4 3 4 4 2 2	6 30 8 41 3 4 1 4	5 8 3 1 8 7	1	14 9 18 17 24 26 29		20 11 16 5	10.0 11.8 10,1 12,0
94 - A	61 4 5 6 7 8 9	50 17 24 18 27 24 38			3 1 5 1 3 1 7	•		7 4 8 7 4 8 8 8 8 8 8 8 8 8 8 8 8 8 8 8	1	4 1 1 1 1 1 2 1 2 1 3	8 4 7 1 3 2 7 1 8 2 7 2 8 2	8 7 3 7 6 4	1	8 8 3 8 1.7	43.60	16 14 14 22 15	1 1.7 1 0.8 1 1.1. 1 2.2 1 1.0 9,5

For renter - occupied dwelling units and vacant nonseasonal not dilapidated units for rent. For owner - occupied dwelling units and vacant nonseasonal not dilapidated units, for sale only.

Table 3.-CHARACTERISTICS OF HOUSING FOR CENSUS TRACTS, BY BLOCKS: 1950-Con.

			l dwelling				All dy	velling un ndition a	nits nd		upied dwe			Contra	ct monthly	Value ² of o	ne-dwelling- ructures
Census tract	Block	Total	Owner occupied	Renter occupied	Vacant non- seasonal not dilap., for rent or sale	and	Number	No private bath or dilap.	No running water or dilap.	Total	Persons roor Number reporting	1.51 or more	Occupied by non- white	Number reporting	Average monthly rent (dollars)	Number reporting	Average value (dollars)
94 - A	10 112 13 15 15 16 19	90 14 45 35 30 50 30 50	7405 2405 25770 25 25	2 6 4 9 10 6 8 10 8 10 2 11		1	904 314 343 343 30 59 36	1 1 1	1	90 11 34 34 35 35 35 36	90 114 345 335 25 25 36			263905 1905 120 10	50.83 38.33 60.22 47.60 86.20 86.20 67.12 57.20 78.50	4 1796291 291117 23	11500 108200 118200 116258 116558 116558 116558 11500 17369
	0123456789	9802268753 4352753	1349531 23531 225454 1153	16 4 11 17 8 15 3	1		2892 2892 422 5 5 7 5 7 2 7 5 7 8 7 8 7 8 7 8 7 8 7 8 7 8 7 8 7 8	1	1	29 280 452 257 167 15 27 153	29 28 49 316 27 15 23	1		16 4 11 17 8 15 2 3	8250 6000 8318 7405 5312 8613 74.66	1219 200 200 200 124 21	16.608 16.035 17.1550 154.10859 13.0859 12.914 13.952 13.952
	0120456790	25017 1370 130 121 251 29	25 109 170 300 311 20	31 1 9	1	,2 1	20170 3170 301 302 12 302 128	1	1	25 10 29 17 30 51 30 32 11 29	25 10 29 17 50 61 30 32 11 29			30 1 9	7613	25 10 29 17 30 49 29 11 14	17200 16605 172865 178866 178866 16200 19550 195545 18545 14714
	4434567890	13 54 10 12 8 4 10 10 10 14 10 14 3	9 32 6 10 7 4 5 10 13 3	4 19 4 2 1 2 1	1	3	13 54 10 12 8 4 8 10 14 3			13 51 10 12 8 4 7 10 14 3	13 51 10 12 8 4 7 10 14 3	1		3 18 4 2 1 3 1	83.33 68.00 94.00 108.33	7 15 97 4 5 10 12 3	12,428 17,300 18,166 15,600 19,000 18,100 16,930 17,708 20,000
	51 52	5 4	5 4				5 4			5 4	5 4		2°			5 4	19600 18625
94 - B	4 5 6 7 8 101 122 13 14 15	4 1 2 1 6 6 2 4 7 5 5	2 5 4 3 1 4	2 1 4	З	1	4 6 6 4 3 5 5			4 6 4 3 5 4	4 6 4 3 5			2144	87.00	2 4 6 4 3 1 4	12875 15083 14000 15000
	1079345567 1112223567	2 2 3 2 3 3 3 5 5 1 1 1 1 1 6	32 29 1 11	35	58 1	1 2	31 32 90 11 16	2	2	32 29 36 11 14	29			93	7 3.49	32 31 11 14	15.437 13.270 10.454 13.378
	38 40 41 42 43 43 45 45 46 47 48	19 26 99 20 21 24 36 9	11 2 4 19 10 24 3 4	1 2 8	1 1 5 7	7 2 1 2	13 67 19 21 23 3 6 9	1	1	11 3 4 19 12 24 3 6 9	19 12 24 3			2 2 8	110.00	11 2 4 18 8 23 3 4	12045 13125 12922 15600 13969 10333 13875
	4912555555555555555555555555555555555555	257 2727 257 25 362	5 5 5 3 2 4 7 8 4 8 4	1 5 2 4	1 1 1 2	3 3 3 3 1 2	5 7 21 17 78 5 3 6	1	1	5 6 18 14 78 3 8 4	6 18 14 78 3		1	1 8 3 3	110.00 68.66	1.0	13,200 11,600 12,461 12,900 9,958 11,000 11,125
	63 63 64	2 5 5	3 4		1 1	1	55			34						34	13,333 11,500

¹For renter - occupied dwelling units and vacant nonseasonal not dilapidated units for rent. ²For owner - occupied dwelling units and vacant nonseasonal not dilapidated units for sale only.

5

同時後後後國

Table 3.-CHARACTERISTICS OF HOUSING FOR CENSUS TRACTS, BY BLOCKS: 1950-Con.

		A	l dwelling an	units by ou d tenure	cupancy		by co	velling u ndition a ing facili	nd	Occ	cupied dwe	lling un	its	Contra	et monthly rent ¹	Value ^a of on unit st	ne-dwelling ructures
Census tract	Block	Total	Owner occupied	Renter occupied	Vacant non- seasonal not dilap., for rent or sale	Other vacant and non- resident	Number reporting	No private bath or dilap.	No running water or dilap.	Total	Persons room Number reporting		Occupied by non- white	Number reporting	Average monthly rent (dollars)	Number reporting	Average value (dollars)
94 - B	656890 771 72	1 12 5 12 6 9	7 3 5 11 6 8	1	5		12 3 6 12 9	1	. 1	7 3 11 6 8	7 3 6 11 6 8	1	•	1		10 3 4 12 5 8	1049 1131 1458 1408 1200
	73 89 90 91	1 4 9 9	4 9				4 9 9	1		4 9 9 3	4 9 9					4 9 9 3	1379 8171 1400 1700
	92 93 94 101 102 103 104 105	4 5 1 4 8 3 3 1 3	9 3 5 4 7 3 3 10		1	1	3 5 4 8 3 3 13			3 5 4 7 3 10	3 5 4 7 3 10					5 4 7 3 3 9	153 803 151 151 115 103
	106 107 108 111 114 115 116 117	11 52 11 31 5 14 12 7	8 25 5 13 12 2	3		3 3 3 1	11 4 30 5 14 12 7		1	8 2 28 5 13 12 6	82 28 13 12 6			3	82.56	8 2 33 4 12 12 2	208 118 118 139 145
	118 119 120 130 132 133	1 2 4 4 2 17	4 3 17		1		43	1		43	43					4 3 16	40.0 14.3 13.6
	134. 135 136 137 138	15 12 10 5	14 9 8 3	1 1 1		311	15 12 10 4			15 9 9 4	15 9 9 4				i.	14 9 8 3	15.6 131 145 166
	139 144 1412 142 1443 1443 1445 146 147 148	2 4 1 9 1 0 0 0 0 2 2 5 4 1 9 6 0 0 0 2 2 5 4 1 9 6 0 0 2 2 5 4 1 9 6 0 2 2 5 4 1 9 6 0 2 2 5 4 1 9 5 0 2 2 5 4 1 9 5 0 2 5 1 1 9 6 0 2 5 1 1 9 6 0 2 5 1 1 9 6 0 2 5 1 9 1 2 2 5 1 9 1 2 2 5 1 9 1 2 2 5 1 9 1 2 2 5 2 5 1 1 9 5 2 5 2 5 1 1 9 5 2 2 5 2 5 1 9 5 2 5 2 5 2 5 2 5 2 5 2 5 2 5 5 2 5 5 2 5 5 2 5 5 2 5 5 2 5 5 2 5 5 2 5 2 5 2 5 2 5 2 5 2 2 2 2 5 2	12 11 15 20 20 21 12	8 8 13 2 2 3 1	2 1 3 2	3 2 1	24 14 19 15 26 225 19 13			20 11 195 203 223 19 13	19 22 23 19			7 8 14 3 3 1	9714 9375 9471 10000 67.56	120 111 209 120 120 121 120	17744472 7744472 1144472 114472 11447 1128 1128 1128
	149 150 151 152	26 27 23 26	10 26 23 26	15 1	1		25 27 23 26	1		25 27 23 26	27			16 1	8856	8 25 22 26	153 148 150 138
	153 154 155 156 157 158	26 23 8 17 11	21 18 8 13 11	34	a	1	25 22 8 16 11			24 22 8 13 11	22 8 13			3	85.00 110.00	17 16 8 13 11	164 174 185 164 164
	159 162 163 165 165 166 167 168	19 17 129 13 13 82	4 15 129 13 13 8		5	2	9 17 12 9 13 12 8			4 15 12 9 13 13 8	15 12 9 13		L	1		4 15 18 9 13 13 7	134 154 156 166 17
	169 170 171	12 9 2	11		1 2		12			11		Į				12	134
	172 173 174 175 176 177 178 179	10 29 40 26 28 27 27	28 39 24 28 27	1	1	1	10 29 40 26 28 27 27		2	10 28 40 7 25 28 27 26	28 40 24 28 27			1		10 29 39 7 23 28 27 26	144 153 153 154 154 155
	180 181 182 183 184 185 186	57 27 31 28 28 38	87	33 5 20 5 1 8		ľ.	55 27 30 19 28 38			56 27 28 19 28 35				34 5 20 5 1 8	88.75 85.00	27	

For renter - occupied dwelling units and vacant nonseasonal not dilapidated units for rent. For owner - occupied dwelling units and vacant nonseasonal not dilapidated units for sale only.

<u>,</u> ,

Table 3.-CHARACTERISTICS OF HOUSING FOR CENSUS TRACTS, BY BLOCKS: 1950-Con.

·.		A	ll dwelling an	units by oo ad tenure	cupancy		by co	welling un ndition a sing facili	.nd j	Occ	cupied dwe	ling un	its		et monthly rent ¹	Value ³ of o unit s	ne-dwelling- ructures
Cerisus tract	Block	Total	Owner occupied	Renter occupied	Vacant non- seasonal not dilap., for rent or sale	and	Number reporting	No private bath or dilap.	No running water or dilap.	Total	Persons room Number reporting		Occupied by non- white	Number reporting	Average monthly rent (dollars)	Number reporting	Average value (dollars)
94 – B	187 190 191 192 193 195 195 196 197	9 1 9 5 5 6 0 1 0	9 1 8 5 8 6 5 4 7 10	1 1 1 3 1		2	9 119 5 6 5 6 10 10			9 12 9 5 8 7 5 6 8 10	9 129 5 8 7 56 8 10			1 1 2		9 11 85 7 65 37 10	16277 15136 14975 13840 15714 15500 16800 13333 17714 17800
	198 202 203 203 208 209 210 212 212	514 4215 115451 1151	5 4 15 1 2 2 1	9 10 13 12 9	1 1 1	1	5 4 11 15 14 15 11		-	5 4 10 13 14 14 14	5 4 10 13 14 14 11			10 10 13 12 9	118.00 95.30 90.23 96.50 103.88	5	16400
	213 214 217 218 219 220 221	10 12 4 12 6 3	1 2 3 4 3	9 10 3 4 9 2		1	10 12 4 12 5 12 6 3	1	1	10 12 12 12 6 3	10 12 5 12 6 3			9 10 3 4 9 2	91.55 87.30 115.00 116.25 81.77	2 1 4 3	10275 15333
95	1234567812 112	744 374 3386 3386 257	0267396 2267396 265 165 40	172 80 116 120 117 17		1	5447358677 3433358677	3 1 3 1 4	3	374 374 3374 3586 857	36 44 37 34 35 8 6 57	1		17 20 10 115 152 10 117	55.70 59.62 59.70 50.72 47.60 50.41 47.20 50.41 47.20 50.41 47.23 50.41	10 729 182 182 182 182 182 182 19 30	11250 13718 14552 11777 19189 1092 10921 10816
	134 155 1789 190 222 22	162 53 5398 128 133	12 11 29 31 10 15 10 18	4 11 22 23 8 6 8 3 15	2	6	16233 55398 208 133 33	1 1 1	1	16 22 47 537 28 21 8 21 13 33	16 22 47 537 18 21 13 32	1		4 11 17 21 25 8 6 8 3 15	72.25 76.00 71.35 9595 89.40 81.50 47.16 59.25 45.00 52.33	7 11 14 27 27 9 3 12	10,785 12,381 17,928 12,325 12,785 12,785 12,444 9,766 14,500
	N 4 5 6 7 8 9 0 1 8	319442794442794464447934165331	2090 120 218 2218 224 14 22414	1196 214 221 221 1192 1157		1	30 39 46 426 29 46 29 1 36 31	3 1 1	2	31 38 46 425 291 36 31	31 38 46 41 28 41 36 36 29	111111111111111111111111111111111111111	-	11 17 26 204 10 18 12 14 17	5690 47.17 54.65 58.80 59.50 43.69 43.691 46.91 47.35	13 10 10 9 7 11 16 19 11 4	9,530 10,310 12,900 13,666 9,571 9,800 10,342 10,340 9,750
	36 399 49 44 45 45 47	152 320 317 712 330	10 143 10 31 23 24 29	5 187 171 151 408 1			15 32 40 31 17 41 320			152 30 317 732 732 30	15 32 40 31 17 47 32 30		-	5 18 17 21 15 40 8 1	5340 5911 6276 6919 6500 5475 5612	7 4 12 2 8 17 29	11142 13750 13708 14625 12470 10596
	478 490 551 554 557 557	104 2751 293 43	25 17 4 10 18 34	8 5 1 1 4 11 9	1		30 34 22 7 5 11 5 28 43	1		30 33 22 7 5 11 59 43	33 22 7 5 11 5 28 43	1		8 5 1 4 10 9	57.75 44.40 57.50 40.90 52.33	23 17 6 7 11 23	11.173 10.294 10.083 7,357 9,681 10.778
96	1 2 3 4 5 6 7 8 9 10 renter - 00	1 7 8 1 1 4 8 4 4 6 5 5 5 5 5 5 5 5 5 4 5	3 1 1 2 8 8 8 377 6 0 8 2 2 2 2 2 2 2 2 2 2 2 2 2 2 2 2 2 2 2	0 2 6 2 2 14 3 2 3 2 2 3 2 2 3 2 2 3 2 2 3 2 2 3 2 2 3 2	1 1	1	6081140 5551440 555546	1 1 1 4	1	61 53 550 550 54 513 54 513 54 55	61 53 59 54 51 51 55 56	1		3014 274 2031 2031 2031 2030 2010 2000 2000 2000	6645 584910 57504665 57506 575001 5803 5803 5803 5803 5803 5803 5803 5803	1 10	11250 12900 12312 13527 12500 11333 11200

IFor renter - occupied dwelling units and vacant nonseasonal not dilapidated units, for rent.
IFor owner - occupied dwelling units and vacant nonseasonal not dilapidated units, for sale only.

39

中的问题的考

Table 3.-CHARACTERISTICS OF HOUSING FOR CENSUS TRACTS, BY BLOCKS: 1950-Con.

		Al	l dwelling an	units by oc d tenure	cupancy		by co	relling ur ndition a ing facili	nd	Occ	upied dwel	lling uni	ts		ot monthly rent ¹		ne-dwelling ructures
Census tract	Block	Total	Owner occupied	Renter occupied	Vacant non- seasonal not dilap., for rent or sale	Other vacant and non- resident	Number reporting	No private bath or dilap.	No running water or dilap.	Total	Persons room Number reporting		Occupied by non- white	Number reporting	Average monthly rent (dollars)	Number reporting	Averaga value (dollars)
96	11 12 13 14 15 16	4005389 4505389 149	1007539 2007539	230 39 28 20 20		2	4364 564 53295	1 2 1 1		8005 4505 1455 55	42 56 52 14 51	1		200 200 200 200 200 200 200 200 200 200	5543 5206 5368 5867 5850 45175	3 1 3 5 1 4 2 2	1333 1700 1100 1149
	17 18 19 20	55 59 41 30	26 30 27 25	29 29 14 5			55 57 41 30	1	1	55 59 41 30	58 41 30		1	29 29 14 4	5175 5103 6035 6075	13 17	1292 1670
97	1 2 3	20 24 31	15 21 19	5 1 12		2	20 24 31	1		20 22 31	20 22 31 52			4 1 1 2 2 6	71.00 85.33 57.30	9 21 8 10	1121 201 23.01 14.01
	34567890 10	52 56 15 42 48 40	25 224 26 28 28 18	27 34 17 12 19 22	1 1 1	1	52 56 15 44 42 48 40	3		52 56 15 43 40 47 40	56 15 43 40 47 40			33 18 11 19 22	59.90 57.33 59.27 55.68 66.36	2 13 14 18 8 4	133 151 157 120 117
	112 123 1467 1890	20 40 21 54 49 27 41 53	19840161561 8840161561 8888	12 16 13 18 17 23 18	1	1	1909 391 554 497 417	1 1 2 1	1	19 40 21 54 48 48 48 47 40 53	18 40 39 21 53 43 427 40 53			141 241 217 254 1854	55.41 60.64 55.26 59.05 52.23 50.46 54.12	18 16 13 20 13 13 18 18 18 10	1976 1758 1287 1387 1438 1438 1135 1135 1135 1136
	21 23 24	19 38	17 18 21	26 1 16		1	53 19 38			19 37	18 37			1 13	56.30	18 11	22.7 18.8
98	1 2 3 4 5 6 7 8 9 10	92745501 4553348 4683	10748655554 2222222554	18 23 28 17 4 69 41 19	1		327 527 54 50 45 30 46 45 45	2 3 4	3	39 226 54 45 30 31 466 43	9 2 6 3 4 9 2 6 3 4 5 4 4 0 3 1 4 5 4 5 3			1713 2874 182 142 142 142 142	50.47 582,561 592,525 600,526 400,526 528,52 400,528 528,52 400,528 528,528,52 528,528,52 528,528,528,528 528,528,528,528,528,528,528,528,528,528,	109 100 110 200 100 100 100 100	187 197 133 138 138 138 138 138 138 148 107 117 107
	123456790 119790	249 526 256 283 15	18 25 20 7 13 5 25	240606210 132252 225210	2	2	492 55 425 52 15	1 3 20 3	1 5 2	209 5567 4679 2479 23 15	27			229697219 1222192	53.83 46.24 50.55 51.05 49.63 49.63 49.63	194 148 93 42 1	214 179 81 126 183 73
	21 22 23 24 25	70 81 75 5 29	37 28 22 16	33 53 52 4 13	11		70 81 74 5 28	1		70 81 74 4 29	68 81 74 4 29	3	5	31 52 53 53 13	52.25 53.40 51.88 76.40 59.92	13 11 5 7	11.2 9.8 10.5 12.5
	26 27 28 29 30 31	7 38 42 29 60 41	5 18 18 30 15		1		7 38 41 29 60 41	1 1 3	1 1 3	7 38 42 29 60 40	41 28 59			355 255 119 26	65.20 58.95 49.90 49.55 56.07	3 6 1.0 8 4	12.1 11.4 13.5 9.4 9.4
99	1 2 3 4 5 8	30 38 53 39 19 96	26 22 20 15 2	31 18		1	30 38 51 38 19 77	1	1	30 38 53 38 19 91	38 52 38 18			4 16 30 18 4	56.25 52.56 55.56 58.00 67.00 67.00	23 18 2 1 9	13,
	9 12 13 14	2 16 27 35	11 18 15	4 8 20		1 1	15	1	1	91 15 26 35	15		1	88 4 6 19	74.20 54.25 64.00 47.78	8 15 7	13. 13. 13.
	15 167 190 223 23	33026957 557	1319 219 1523 20 4	2221116459		1	35 33 30 32 56 58 55	1		35 330 32 56 58 55 55 75	35 32 39 30 55 55			2 11 11 12 2 4 2 11 15 2 4 2 9 5	4 9.4 5 6 6.63 7 8.3 6 5 7.4 0 5 5.6 6 6 2.8 3 5 4.7 2 5 7.3 1	2 12 12 6 14	102

For renter - occupied dwelling units and vacant nonseasonal not dilapidated units for rent. For owner - occupied dwelling units and vacant nonseasonal not dilapidated units for sale only.

40

Table 3.-CHARACTERISTICS OF HOUSING FOR CENSUS TRACTS, BY BLOCKS: 1950-Con.

		Al	l dwelling an	units by oc d tenure	cupancy		All dy	velling u ndition a ing facili	nits nd		upied dwel			Contra	et monthly rent ¹		ne-dwelling- ructures
Census tract	Block	Total	Owner occupied	Renter occupied	Vacant non- seasonal not dilap., for rent or sale	Other vacant and non- resident	Number reporting	No private bath or dilap.	No running water or dilap.	Total	Persons room Number reporting		Occupied by non- white	Number reporting	Average monthly rent (dollars)	Number reporting	Average value (dollars)
100	1 8 3 4 5 6 7 8 9 1 0	261547 353547 35131 35131 35131	1227307851 222222222222222222222222222222222222	25 97 11 96 38 10		1	361 344 373 311 331 330	1 3 3 1	1	334 334 333 333 331 331 331	36 31 34 37 31 32 31 32 31	1		24 97 10 75 38 9	5916 6411 5871 5142 37.00 4537 49.75 62.00	69 1210 24 280 14	9,166 9,894 1,595 9,300 9,154 1,0,075 1,0,500 1,3,100 1,6,571
	1234 14567 1490	3 2 9 2 4 2 9 0 4 2 9 0 4 2 9 4 3 3 5 3 9 8 3 8	19 126 219 125 219 15 24 7 16	200 139 182 132 122 22	2	1	32807 42807 235 297 37 37	1 1	1	32 429 427 342 33 3 3 3 3 3 3 3 3 3 3 3 3 3 3 3 3	39 42 29 40 27 31 34 31 37	1	1 2	199 139 189 161 317 21 21	53.21 63.62 54.61 54.77 53.33 50.50 90.32 47.41 44.28	3 5 9 13 8 5 8 7 7	16.300 16.800 14.880 13.923 14.262 10.500 14.375 19.000 12.714
	1 2 3 4 5 6 7 8 9 0	9 2 2 8 8 4 5 7 8 5 7	18704 1204 1386 166 36	21 84 32 54 80 20	1	1	9288453 2288453 2457 2417	1		322 288 212 25 20 20 20 20 20 20 20 20 20 20 20 20 20	991 278 1835 125 2015 2015			205842155 2 2 2 2 2 2 2 2 2 2 2 2	5670 5060 5850 5375 5300 7533 6571 5520	3 3 1 1 1 1 1 1 2 8 2 1 2 8 2 1 2 8 2 1 2 8 2 1 2 1	11000 12461 133180 14091 14541 15117 14505 12785 12785
	31 32 33 34	44 44 19 50	28 36 19 28	16 8 22			42 44 19 49	1	1 1	44 44 19 50	43 44 18 48			15 8 21	51.40 56.75 54.23	16 29 17 13	11006 11472 14000 16153
101	12345 6789 10	201854290 3243454290 434542490	2 6 7 8 1 4 0 7 4 5 0 2 2 7 8 1 4 0 7 4 5 0 2 3 5 0	633714 11225 11225 1026	2		201854 3201854 43542 496	1	1	320 24 25 24 25 24 25 24 24 24 24 27 26 27 26	32 19 40 38 45 54 42 34 17 46			6 3 2 3 2 5 1 5 5 1 5 5 1 5 5 5 5 5 5 5 5 5 5 5 5 5	65.83 52.00 54.91 50.60 53.00 61.60 73.25 61.45 61.42	23 16 210 121 10 11 12 21	13,739 15,212 11,238 10,900 10,916 10,550 10,790 26,333 16,190
	1234 1134 1156 1157 1190	532 568 580 454 44 235 10	32 38 35 25 25 15 15 11 18 6	204 222 119 109 129 17 4	1	1	111 565 2054 443 2054 423 10	1	1	58270444 56570444 8350 11	52 61 57 204 44 24 23 35 10			20 23 22 19 14 9 9 17 4	5385 6017 6409 477551 67551 67521 69200 5541 6250	18 15 18 18 18 14 24 24 85 5	11.805 12.566 12.8330 12.8300 11.428 15.595 17.25 17.25 17.25 1.500 18.200
	21 22 23 24 67 890 20 31	1379 27989 3897 420 420 34	6 14 18 18 18 26 8 9 85 17	7 11 117 15 19 15 19 15 17	1.	2	13 27 26 39 37 42 29 34 39 34	3		135989 2989399 38955 205 205 240 34 34	13 25 26 29 36 45 29 36 45 20 45 20 40 34		1	5 10 27 11 15 18 13 14 16	79.00 55.70 63.30 68.25 48.18 48.20 56.72 50.07 59.21 49.37	2 1193 146 146 14 12 4	15,000 14,000 14,666 12,892 13,406 14,107 12,000 11,750 9,950
· · ·	38	54 79	28 38	26 41			54 78		n de la composition de la comp	54 79	54	:	L	26 37	49.30 57.21	17 21	12117 11342
102	1 2 3 4 5 6 7 8 9 10	48 49 36 37 44 38 49 50 51	9878449597 2222123449597	19 20 9 17 20 4 19 23	1	3	48 49 36 35 44 37 37 31 50 51	23	3	48 48 35 44 38 48 31 50 50	48 48 36 34 44 48 36 34 38 46 30 50 50			19 20 9 15 18 4 17 8 21 22	56.730 56.22 56.22 53.20 61.22 46.23 60.62 54.71 62.31	16 14 21 19 30 18 16 15	13968 13390 21041 14315 204468 15312 15500
	11 12 13 14 15 16	2363 2363 23783 63	28 18 38	7 11 9 8 10 25	1		2 3 2 6 2 7 2 8 6 0 6 0	1	1	23 25 23 36 63 63	28		2	7 10 9 8 9 25	59.00 56.70 63.11 47.87 68.11 53.64	31	16,428 12,850 14,111 14,309 19,181 13,250

¹For renter - occupied dwelling units and vacant nonseasonal not dilapidated units for rent, ²For owner - occupied dwelling units and vacant nonseasonal not dilapidated units for sale only. 。1949年日本部

Table 3.-CHARACTERISTICS OF HOUSING FOR CENSUS TRACTS, BY BLOCKS: 1950-Con.

5.1

		A	ll dwelling ar	units by or id tenure	cupancy		by co	welling undition a	und	s Oce	upied dwe	lling un	its	Contra	ot monthly rent ⁱ		ne-dwelling- ructures
Census tract	Block	Total	Owner occupied	Renter	Vacant non- seasonal not dilap.,	Other vacant and non-	Number	No private bath or	No running water or	Total	Persons roor Number	n per n 1.51 or	Occupied by non- white	Number reporting	Average monthly rent (dollars)	Number reporting	Averago valuo (dollars)
				 	for rent or sale	resident		dilap.	dilap.		reporting	more	 				
102	17 1890 212 233 24	43 55 334 30 36 44	33 34 20 20 14 11 18 14	10 14 15 14 18 18 30	8	1	40 53 330 330 30 4 4	2 1 1 3 1	1 2 1	4 8 5 4 2 9 6 4 3 3 4 2 9 6 4 3 4 4 5 4 4 5 4 4 5 4 4 5 4 4 5 4 4 5 4 4 5 4 4 5 4 4 5 4 4 5 5 4 5 4 5 4 5 4 5 5 4 5 4 5 4 5 4 5 5 4 5 4 5 5 4 5 5 4 5 5 4 5 5 4 5 5 4 5 5 4 5 5 4 5 5 4 5 5 5 4 5 5 4 5 5 4 5 5 5 4 5 5 5 4 5		1		8 12 14 17 18 18 20	45.87 51.29 50.39 509.34 599.4 599.4 59.94 459.98 456.28	28 19 12 9 5 5 8 6	13842 18842 18832 11823 12833 12833 12833 12833 98633 11833
103	1 2 3 4 5 5 7 8 9 10	55 114 891 71 256 49 27	31 39 42 41 31 41 31 41 31 41 9	21 72 44 20 28 393 1931 30 8	3 3 1 1 1	3 1 1	53 110 86 61 709 254 15 49 26	8 2 2 2 2 2 2 5	1 1 5	5161 1861 6904 2559 2559 27	52 110 86 69 704 15 49 27	1		22 66 43 199 240 189 29 29 7	60272 697698 5157827 409287 45708 55027 457057 5057	16 25 20 25 20 12 48 11 17	1331; 1094; 1057; 11710; 1500; 1500; 1175; 1254; 1254; 1117;
	11 12 13 14 15 16 17	29 51 53 40 27	16 37 32 24 25	11 14 20 15 2		2 1 1	29 51 53 40 26	1 1 2		27 51 52 39 27	27 51 52 39 27	1	1	7 12 19 14 2	49.71 48.16 49.15 43.28	13 31 18 18 23	1007 1067 1125 1065 1286
	17 18 19 20	24 39 48 18	15 24 22 7	8 15 26 11	1		23 38 47 18	1 2 6	23	23 39 48 18	23 39 48 18	12		8 14 23 11	43.25 35.28 33.17 34.09	10 17 9 3	7,88 6,10 6,88 6,86
	21 22 23 24 25	12 11 55 22	5 5 24 25 12	7 6 31 27 10			12 11 54 51 22	2		12 11 52 22	12 10 52 22			7 6 31 27 9	38.28 50.00 53.16 54.25 47.22	1 5 9 4	1500 1333 1537
	26 27 28	1 64 36	3 14	61 22			60 36	11		64 36	62 36	1		56 22	76.94 41.59	6	9.00
104	1 26 9 10 11 12 13 14 15	8 72 80 159 11 57 1	6 2 59 15 8 10 1 4	8 10 21 1 4 3			8 7 12 80 15 9 11 5 7	4 3 1 1	3 2 1 1	8 7 80 15 9 11 5 7	8 7 12 80 15 9 11 5 7	1		8 10 18 1 1 4 3	33.12 62.50 59.00 55.00 45.66	5 41 14 ? 9 2	5,56 10,59 16,23 21,57 11,27
	16 17 18 19 20 23 23 23 23 25	24 37 34 37 5 8 4 4 17 49	11 12 15 20 34 12 34 45	13 24 18 17 4 3 2 14 2	1	1	24 37 347 37 57 4 4 16 49	2 1 2	1	24 36 33 37 48 44 17 47	24 36 33 37 4 8 4 17 46	1.		134 248 17 13 248 127 13 24 24 24 24	65.84 60.08 70.05 57.76 43.33 28.66 70.07	5 4 5 1 1 2 4 8	13.06 12.51 16.16 13.90
	26 27 28 29 30 31 32	34 36 39 32 40 58 1	31, 23 24 25 21 3	3 11 15 9 19 25		2	34 36 39 32 40 57	2		34 34 39 32 40 58	30 34 39 32 32 57	1		2 11 15 9 18 24	6127 5380 4088 6111 5150	30 14 15 19 15 17	168 1499 12260 108 109 109
	33 34 35	23 21 14	21 21 13	2			23 21 14			23 21 14	23 18 13		1	2		19 21 12	20.83 18,23 17,93
	36 37 38 39 40 41	15 11 10 29 52	11 6 10 27 6 12	5 1 3 40	3	1	15 9 10 29 52	1	11	11 11 10 28 9 52	11 11 26 9 52	1		5 1 3 40	30,40 49,66 66,52	11 10 27 1	20,4 21,4 19,9
105	1234578	2 21 11 19 4 9 12 67	6 4 9 3 8 10	14 7 9 1 2	1		20 11 19 4 9 12	3		20 11 18 4 9	19 11 18 4 9	2		13 7 9 1 1 2	6323 4185 5266	31 7867	8,3 9,2 8,4 8,4
	9 12	67 28	55 25	123			67	21	1	67	65			12 3	50,83 40,00	46	8.6 9.7

•

For renter - occupied dwelling units and vacant nonseasonal not dilapidated units, for rent.
For owner - occupied dwelling units and vacant nonseasonal not dilapidated units, for sale only.

Table 3.-CHARACTERISTICS OF HOUSING FOR CENSUS TRACTS, BY BLOCKS: 1950-Con.

		Al	ll dwelling ar	units by ou d tenure	ccupancy		by co	velling u ndition s ing facili	nd	Oci	upied dwel	ling un	its	Contra	ct monthly rent ¹		ne-dwelling- ructures
Census	Block				Vacant non-	Other	prumo		No		Persons				Average		
tract	DIOCK	Total	Owner occupied	Renter occupied	seasonal not dilap., for rent or sale	vacant and non-	Number reporting	No private bath or dilap.	running water or dilap.	Total	Number reporting	1,51 or more	Occupied by non- white	Number reporting	monthly rent (dollars)	Number reporting	Average value (dollars)
105	1161234567 12834567	4424620733 322230733	12 27907 127 1152 29	3 2 5 5 5 5 5 5 5 1 1 2 0 3	1	1	44 32469 10790 30790	3 1 2	2	4424629722 7222222222	44 Დ Ა Ს Დ Დ Დ Დ Დ Დ Დ Დ Დ Დ Დ Დ Დ Დ Დ Დ Დ	1		7855659803 113	3 4.0 0 6 9.0 0 7 4.3 3 5 5.6 0 3 7.7 7 4 7.8 3 3 9 1.0 4 8.3 3	1 2 2 1 2 7 7 5 6 0 1 1 5 0 1 1 5 0 0 1 1 2 0 1 2 1 1 1 2 7 5 1 1 5 1 1 1 1 2 7 7 5 1 1 1 1 1 1 1 1 1 1 1 1 1 1 1 1 1	1 11.291 1 291 1 291 1 297 1 297 2 310 2 56 2 56 2 56 2 0.42 2 0.42 1 0.42 2 0.42 00000000000
	890 3367 33767 39 39	3259 3196 4437 55 55	2930 200 1306 17753 2253	3 6 5 8 14 15 10 10 2 3	1	1	3259 3195 442 355 55	21 11 11	1.	325 25 25 25 25 25 25 25 25 25 25 25 25 2	3295 325 461 3755 55	1		36 58 14 15 103 103	35.00 42.83 46.00 55.78 37.14 45.66 38.90 53.20 41.21	27 207 277 209 17 210 1201	10.648 9.625 9.1071 9.528 9.528 9.628 8.4550 9.272 9.272
	40 41 42 43	4 0 2 8 4 2 4 0	27 20 23 28	13 7 19 12	1		40 27 42 40	1 1 1	•	40 27 42 40	40 27 42 40			13 8 19 12	4638 3937 3926 5708	17 16 11 19	9,647 7,656 10,000 9,236
105	1 2	41 11	16 7	83 3	1	1	41 11	1		39 10	39 10	1		22	53.72 42.00	7 4	10,928 11,500
	1 2 3 4 5 6 7 9 10 11	1 66 18 25 25 9 14	2 13 20 18 3 8 8	64 4 7 1 1 4		1	66 18 25 4 9 14	2		667 24 25 4 9	66 17 24 25 4 9	1		64 4 7 1 1 4	35.73 77.50 61.25 39.42 42.75	1 11 19 13 7 6	11,181 11,405 10,684 8,166 9,214 8,766
	1234 134 1567 8901 221	19190069 1290069 12665 1285	17977 1977 1273 1273 2263	2 2 1 2 2 1 2 2 2 2 2 2 2 2 2 2 2 2 2 2	1 1	1	19 21 29 19 29 59 29 29 20 20 20 5	1 1 5 1	1	191 2189 199 258 258 266 1 2665	18 218 199 258 266 15	1	1	2211 1775 222 2	80.57 40.57 41.00	17 18 15 16 8 36 28 13 28 13	1000773 100070178 1000701737 1004333 1004333 10268 10203 10200 10203 1000 1000
	2367 2267 2212 312 312 314	10 14 53 6 4 4	10 3 5 5	11 46 1 4 3		1	10 13 51 6 4 4			10 14 52 6 4 4	10 13 52 6 4 4	2		11 46 1 4 3	76.81 51.17 85.00 100.00	10 1 4 4	11,790 16,250 12,625
	35 36 39 407 489 513 513 513	1 3 5 4 3 3 4 1 1 5 7 6 3	3 4 4 3 3 4 4 1 1 5 6 3 3	1 16 4 ¹ / ₃		. 1	3 5 4 3 3 4 21 11 5 7 116 3	1	1	3 5 4 3 3 4 20 11 5 7 116 3	3 5 4 3 4 20 11 5 7 116 3	s t		1 16 12	5418 60.38	24 4 3 3 3 4 1 5 5 12 5 12	16750 16875 10333 14033 14033 14833 14833 14833 135045 138045 13800 128844
	55 56 57 58 59 60	5 77 7 8 26	2 5 3 4 5 19	3 2 4 3 3 6	1		5 7 7 8 26	2 3 4 3	2 2 1 1	5 7 7 8 25	5 7 6 7 8 25	1		2 2 2 2 2 2 2 2 2 2 2 2 2 2 2 2 2 2 2	35.66 40.42	2 5 1 3 3 1 4	8740 5733 8666 10150
107	234 567 89 10	243 286 252 128 253 100	13 9 17 4 17 4 22 27 8	11 4 11 8 8 4 1	1	21	24 13 28 25 12 25 12 20 10	1 1 2 1 1	1 1 1 1	24 13 28 6 25 12 26 7 9	243 238 252 252 203 79	E Z		9 4 11 8 8 4 1 1	4477 4675 4309 3600 4212 5575	10 6 12 12 12 12 12 18 7 7 7	7,000 9,583 7,275 9,250 6,958 8,611 10,142 11,357
	12 13	22 18	18 13	4 5			22 18			22	2 2 1 8			45	60.25 38.60	15	10,233 9,812

¹For renter - occupied dwelling units and vacant nonseasonal not dilapidated units,for rent. ⁴For owner - occupied dwelling units and vacant nonseasonal not dilapidated units,for sale only.

ble 3.-CHARACTERISTICS OF HOUSING FOR CENSUS TRACTS, BY BLOCKS: 1950-Con.

			dwelling	units by oc			All dw	elling ur	lits nd		upied dwel			Contra	t monthly	Value ¹ of 01	10-dwelling- ructures
			an	d tenure	Vacant		plumbi	ng facili	ties		Persons roon				Average		
Census tract	Block.	Total	Owner occupied	Renter occupied	non- seasonal not dilap., for rent or sale	Other vacant and non- resident	Number reporting	No private bath or dilap,	No running water or dilap.	Total	Number	1.51 or more	Occupied by non- white	Number reporting	Average monthly rent (dollars)	Number reporting	Average value (dollars)
107	1456 156 1789 2012 227	114 MM M M M M M M M M M M M M M M M M M	85011387682 111387682 12	364 2052032 1032			1043339514	1 273211	1 82 7 1 1	11433396614 1213223514	1043339 143839 214 14	я		76420528978 2152978	42.66 622.06 40.05 45.00 45.00 45.00 47.40 47.41 38.33 43.33	5 11 8 7 13 10 19 7 11	108345 845 7,915 9,25 9,25 9,25 7,04 7,04 7,04
	23456 2456 2867 2890 3323 333 333	1 9765373172 2232313272 224	1 2 2 2 2 1 2 2 2 1 2 2 2 2 2 2 2 2 2 5 1 2 9 0 6 1 2 2 0 5 1	5 5 5 5 8 6 1 4 1 10		1	976 2976 2377 321 3217 3217 3217 3217 3217 3217	3123125	3 1 1 1	297 265 237 337 331 27 41	9745371 225317116 2245 1716 4	11	{	4 5 4 5 4 1 4 1 1 0	4 1.5 0 5 3.6 0 4 5.0 0 4 9.8 3 3 6.0 0 4 4.8 0	21 19 12 24 24 24 29 24 20 24 20 24 20 24 20 24 20 24 20 24 20 24 20 24 20 24 20 24 20 24 20 24 24 24 24 24 24 24 24 24 24 24 24 24	890 9555 8955 8996 8596 8598 8598 8598 8598
	34 35 36 37 38 39 402 403 443 44	27 122 311 34 410 45 54 8	18 9 24 25 21 29 4 28	9 8 9 7 20 17 1 2	2		27 11 32 31 32 416 5 46 5 48	1 4 3 2 2 4 1	1	27 11 32 31 32 46 5 46 5 48	87121312 3121312 44654 8	3		9 8 9 9 6 9 6 9 1 9 1 7 8	43.88 4612 4133 3816 4410 4023	157 18 17 20 12 12 12 8	1 272 8,28 9,50 7,70 6,42 9,05 8,31
	45 46 47 48 49 50	16 10 11 10 7	9 9 6 8 6	7 15 2 1			15 10 11 10 7	1 1 5 4 1	1 1 4 4 1	16 10 11 10 7	15 8 11 9 7	s t		71521	41.42 31.50	584 66 6	8,00 8,75 7,07 9,93 6,41
108	1234567890	33 4 84 63 45 48 82 82 83 31	1 159 26 32 165 17 23	31 9 44 18 16 1 6 1 8	1	1	31 24 63 455 47 28 831	2 4652 52 44	2	3 2 4 2 4 4 2 4 4 8 2 4 4 8 2 8 3 3 1	63 44 48 22 6 23	211		31 29 44 18 14 5 16 8	6 1.87 3 7.88 4 1.61 4 1.88 3 5.42 5 5.60 4 3.66 4 2.37	6 12 23 1 1 5 1 3	851 83 83 79 75 84 84 90
	11 12 13 14 15 16	31 25 36 20 7	22	9 3 10 5 5	111		31 25 36 20 7	1	1	31 25 35 19 7	31 25 35 19	1		8 3 1.0 5 5	37.00 73.33 43.50 54.40 33.20	88	9.0 113 9.5 9.7
	17 18 19, 20	9 19 114 26		6 11 16 6			9 18 114 26	2 1 2		9 19 114 26	19		3	6 9 16 6	4 4.5 0 3 0.8 8 4 7.6 8 4 6.0 0	93	9.3 10.4 8.8
	21 23 25 25 25 27 28 30 31	9 12 3 100 206 13	3 2 6 15 11 7	4 1 4 5 14 10	1		9 12 3 6 9 20 25 17 12	2		9 1 2 3 3 6 10 20 2 5 17 1 3	12 3 6 9 20 24 17		3	3 4 4 5 15 10 10	39.50	4 7 10 6 7 6	10.6 5.6 7.6 10.2 9.0 9.9 8.1 5.3 7.3
109	1 2 3 4 5 6 7 8 9 10	789 390 386 386 47 40 42 40 42 40 40 40 40 40 40 40 40 40 40 40 40 40	16 25 15 30 24 31	22 21 20 18 25 22 43 28	1	81111	37	6 5 4 16 5 18	2 13 3 3	37	38 39 39 39 39 39 39 39 39 39 39 39 39 30 30 30 30		1	5101 20188600 1188600 2017 117	4 4.05 3 6.00 3 4 6.1 4 2.4 4 4 1.3 4 4 5.7 0 4 3.8 7 5 2.4 2		6.8 7.0 8.0 7.7 7.4
	11 12 13 14 156 17	42 80 85 91 94 75 91	4 6 4 2 4 1 4 6 4 1	34 42 49 48 33		11	91		1111	94) 80 84 90 93		3 1 1	19 34 40 49 47 31 46	4 1.89 4 0.55 3 9.82 3 9.48 5 4.00 4 3.25	19 14 20 26 18	8,7

¹For renter - occupied dwelling units and vacant nonseasonal not dilapidated units for rent. ¹For owner - occupied dwelling units and vacant nonseasonal not dilapidated units, for sale only.

Table 3.-CHARACTERISTICS OF HOUSING FOR CENSUS TRACTS, BY BLOCKS: 1950-Con.

		Alle 5	l dwelling 1				All dy by co	velling un ndition a ing facili	nits nd		upied dwel				ct monthly rent ¹		ne-dwelling- ructures
Census tract	Block	Total	Owner occupied	Renter occupied	Vacant non- seasonal not dilap.,	Other vacant and non-	Number reporting	No private bath or dilap.	No running water or	Totai	Persons roon Number		Occupied by non- white	Number reporting	Average monthly rent (dollars)	Number reporting	Average value (dollars)
110	123	69 62	20	49 44 30	for rent or sale	resident	69 60	9 11 3	dilap.	69 62	6 9	more 1		47 43 30	47.10	6	10250 9000
	2345 6789 10	5436 4261 6020 50	245 153 282 200 40 28	32335022 1335022		-	44 40 26 51 67 60 82 49	3 12 1 1 2 1	3	69243 54361 662 662 50 850	69 61 53 26 60 60 82 50	1 2 1 2 2		3073129001 37342	50.80 50.88 37.38 47.58 51.53 52.02 51.00	11 8 6 13 6 13 15	10272 9275 9250 9750 10038 9333 14600 11633
	123 123 14 15 10 190 21	87883945886 55562886 666	4 02 4 12 1 1 6 9 1 2 9 2 8 2 8	43468345907 4413907	1	1 1 1	346293487 555526 8666	3 14 22 6 21 2	4	834 781 553 555 65 65 65	834 78 4592 562 667 65	2 1 1 4 1 3 1		3369 3169 414 706 36	4912 5699 4281 51.86 57.58 44.50 37.67 43.57 40.72 40.72	18 16 24 25 6 14 10 15	13.166 14.718 6.050 7.400 10.166 7.107 7.450 9.753
111	1 2 3 4 5 6 7 8 9 10	997 857 552 461 345 45 137	1557945579 14554 1421 5	753 7037 347 380 380 386	11	21	82 39 87 51 533 58 34 44 136	26 48 122 122 55 155	20 1 1 1 2 1	90 38 87 53 51 42 61 34 45 137	75 38 87 51 40 33 45 136	3555 2888 1588 2881 1588	1	73 239 369 368 388 380 383 833 833	46261 38012 43012 43012 46115 64893 64893 480 480	3 25	11.000 7.050 8.750 9.166 10.725 18.500 15.666 10.924
	1123 1123 114 156 167 1890 .21	34 22 66 32 87 46 84 24 47 40 33	10 5 24 14 30 35 9 23 17 10	460875583333 14152243333 241222 2	1 1 1 2 1	1	34 2266 327 484 237 40 31	1034 1427 15224 2	21	34 21 64 32 87 45 83 22 46 40 33	82 22 46 40	1 2 2 2 2 2 2 2 2 2 2 2 2 2 2 2 2 2 2 2	L	2460 2460 2739 45 294 122 20 20 20 20 20 20 20 20 20 20 20 20 2	4095 4006 41222 4057 4530 476530 4765 3814 4147 3756 4430	1 9 5 16 8 10 4 14 11	9,250 8,722 8,600 7,862 9,312 8,600 8,875 8,071 7,954 6,333
112	1 2 3 4 5 6 7 8 9 10	, 4918654473 14554473 934753	4 98 27 17 18 18 13	20 23 19 24 74		222	21 28 31 18 45 32	21 23 18 29 19 52 5	213 231 136 23 44 44	24 29 18 46 33 46 33 93 46 53	24 29 31 130 29 814 44	;	2 1 5 1 7 1 2	23 16 29	31.47 37.25 32.34 53.25 3.95 46.70 46.9.90 46.9.90 40.89 40.89	5 4 6 4 5 6	6.333 6.100 4.900 6.500 7.750 7.960 7.850 7.783 6.128
	11 12 13 14 15 17 19 20	36 44 62 69 31 74 69 34 83 49	15 18 12 9 28 27 16 21		1	1	41 83	6 7 24 11 5 22 9 13 22	1 1 2 1	3 6 4 4 6 2 3 1 7 3 6 8 4 2 8 2 4 8	44 62 67 31 72 68 40 82		1 3 4 1 1 2 3	18 43 56 22 44 40 26 60 31	4 4 2 7 4 0 4 3 3 4 5 2 4 2 0 0	7 4 1 5 15 15 15 8 3	6,958 8,314 8,000 10,000 6,000 7,512 8,333 8,166
	234 224 2267 290 31	48 46 31 41 345 21 39 33	17 18 17 12 17 12 17	29 13 24 21 24 21 24 9 17	3	1	46 31 40 33	5 7 10 19 19	4 3 3 1 2	81 39	4 6 3 1 4 0 3 3 4 1 4 1 2 0 3 9		2 1 1 1	278 122 20 24 20 24 120 24 20 24 20 20 20 20 20	68.91 37.04 38.40 32.45 35.62 37.82	5 9 1 12 7 5 6 5 6 2 5 2 15	11,833 7,667 8,075 8,071 9,412 6,000 7,300 7,053 4,857
113	1 2 3 4 5 6 7 8 9 1 0	1 7 1 5 1 7 4 5 4 5 4 5 4	6 28 51 7 12 8 11	364220999991 1422699991	211111111111111111111111111111111111111		1 70 50 36 78 54 50 40	9 39 51 19 36 20 39	5 19 14 6 31 5 15 8 39	92 163 49 49 71 40 40 39	9 39 91 3 162 9 49 1 41 1 70 5 46	1	478610523	8 61 105 41 29	39.29 295 3333 2536 4466 42.40 31.41 36.8	9 7 16 3 17 6 8 8 8 8 8	100 C

For renter - occupied dwelling units and vacant nonseasonal not dilapidated units for rent. For owner - occupied dwelling units and vacant nonseasonal not dilapidated units for sale only. 化化二乙 后语

HOUSING-BLOCK STATISTICS

Table 3.-CHARACTERISTICS OF HOUSING FOR CENSUS TRACTS, BY BLOCKS: 1950-Con.

		A	ll dwelling a	units by o nd tenure	ccupancy		by co	welling u ondition a bing facil	and	Oc	cupied dwe	elling un	its		et monthly rent ¹	Value ¹ of c unit s	no-dwelling tructures
Census tract	Block				Vacant non-	Other		No	No		Person				Average		· ·
		Total	Owner occupied	Renter occupied	seasonal not dilap., for rent or sale	and non-	Number reporting	private bath or dilap.	running water or dilap.	Total	Number reporting	1.51 or more	Occupied by non- white	Number reporting	monthly rent (dollars)	Number reporting	Average value (dollars)
113	112 112 113 115 115 115 118 119 20	45 120 38 487 50 455 458 482	7 4 67 139 193 14 25	3873 231 328 3186 3166 266	1	- 1 - 1 - 3 - 1	412888505 4123455058 441 441	4287450085 1150085	4 2 5 7 2 5 0 3 5 0	412345795 44444 441	41285695 4423448 4444444	1 1 3 4 15 22 2	2	3 22002020000 3 220020 3 20020 3 20020 3 20020	8800608678 64800608678 776888770 75598770 77688770 77688770 77688770 7768778 77687778 776877778 776877778 776877778 7768777778 77777777	2 2 1 3 5 1 2 8 7 1 0 7	6.700 7.020 6.650 4.750 7.857 7.900 7.114
	21 23 23 24 25	35 57 37 19 47	20 14 19 13 21	15 42 18 5 25		1 1 1	34 56 37 19 47	14 28 8 2 2	5 1 3 2	35 56 37 18 46	35 56 36 18 46	3 3 3 1	1	15 39 14 4 24	4 1.00 4 1.00 3 5.92 2 9.7 5 3 9.7 0	11 6 12 8 9	6.990 6466 6375 7062 6344
114	1 3 4 5 7 10 11 14 15	35382580 15382580 2224 1224	2 5 4 3 6 4 1 7 3 3	1060 308 308 307 90	3 7 10 1	3 2 11 1 6	3536257924 1336257924 122	1 8 1 8 1 8 9 1 7 3 1 2 1 2 1 2 1 2 1 2 1 2 1 8 1 1 8 1 8 9 1 8 1 7 3 3 1 2 1 8 9 1 9 1	1 7 2 1 3 1 1 5 1	350345774 335457483 1883	. 75088577989 19988577988	8878 N9.18	. 1	1941457579 23622919	37.00 39.20 304.091 200.20 304.091 200.20 200.20 200.20 200.20 200.20 20 20 20 20 20 20 20 20 20 20 20 20 2	8 8 8	
	16 17 19 21 22 23 24 25	10 25 46 33 41 30 10 310	4 7 9 2 9 14 14 15	5 137 28 27 28 27 28 27 26 10		1 2 1	10 245 36 45 49 30 10	10 24 41 15 29 38 39 27 14 1	10 23 40 15 28 34 38 24	9 2564 1372 4010 310	9 5 6 4 1 5 7 2 6 4 1 5 7 2 6 4 1 5 7 2 6 4 1 5 7 2 6 4 1 5 7 2 6 4 1 5 7 5 6 4 7 5 6 4 7 5 6 7 5 6 6 4 7 5 6 6 4 7 5 6 6 4 7 5 6 6 4 7 5 6 6 4 7 5 6 6 4 7 5 7 6 7 6 7 7 7 7 7 7 7 7 7 7 7 7 7 7	846 8M811	1	5 5 5 4 4 1 8 5 6 4 1 8 8 8 8 8 8 8 8 8 8 8 8 8 8 8 8 8 8	37.80 30.87 32.36 345.36 341.90 29.76 35.71 29.76 39.06 39.52	ភ ាឌ ភេសម ភេសម ភេស	7,333 7,000 6,840 6,916 4,150 6,250
	26 27 28 29 30 31	39 22 47 45 22 22	18 11 12 14 8 6	21 11 32 32 17 16	,3	•	39 22 47 45 25 22	11 7 13 8 5 4	3 1 1	39 24 46 22 20 20 20 20 20 20 20 20 20 20 20 20	5 9 2 4 4 4 4 4 2 2 2	112422		21 92 29 16 16	39.14 31.56 44.78 33.65 33.60 30.50 30.50	10 4 6 4 6 3	6750 8250 7416 7950 7633 6333
115	8 9 10 11 13 14 15 16 17	6 59 13 24 18 14 10 6 1	2 4 5 4 9 5 8 7 2	4 1 4 9 15 13 6 3 4			6 59 133 183 13 10 6	2 1 7 15 8 4 5	1 3 9 4 1	6 59 13 24 18 14 10 6	659 133 140 6	1. 1	з	4 139436 11 10 33	57.50 56.66 23.22 24.21 27.00 26.16 21.00 56.66	1 4 2 4 6 1	6750 6500 5375 4300
-	18 19 20 24 25 27 28	1 11 37 23 29 37	2 5 8 10 17	9 32 4 15 18 20	1		11 37 42 29 36	3 27 22 12 8 8	2 5 1	11 37 43 28 37	11 37 23 28 36	3 9 1 1		9 31 15 19 19	52,77 27.00 48.25 28.60 29.31 40.00	2 3 5 6 1.0	9566 6500 4716 6510
116	1 2 3 4 5 6 7 8 9 10	6115045569 225569	7 15 18 6 15 14 17 20	64 157 180 198 29 489		1 2 1	610 430 494 453 67 453 67	5 28 18 7 15 5 8 14 19	5 16 71354	6 1 3 4 0 4 5 0 4 5 5 5 5 5 5 5 5 5 5 5 5 5 5	610504 4364 8845359 45369	1237141115		6745289679 312112142	333 31.87 39.36 86.83 86.83 36.83 36.83 36.83 40.84 40.44	317 364 50	3,833 8,909 6,357 4,666 7,750 9,080 7,080 7,530
	11 12 13 14 15 16 17	46 42 38 42 24 24 31	13 15 14 19 8 10	29 27 23 23 15 19	4 1	1	44 41 37 42 24 31	16 12 15 5 8	1 1 2	42 42 37 42 23	4 2 4 2 3 7 4 2 2 3 2 3	2 1 3		33 27 21 23 15	46.27 39.33 35.04 40.82 24.73	5 5 11 6	9,500 6,800 7,437 7,009 7,416
	18 19 20	43 58 69	14 24 15	28 34 53	1 1	ت ا	31 43 56 69	7 21 18 10		29 42 58 68	29 42 58 68	1 1 1		19 29 32 53	39.21 32.41 35.12 36.75	4 7 9 8	6250 6228 6500 6412
	21 22 enter - occup	47 51	20 10	27 41			47 51	10 24	1	47 51	46 51	RN	1,	26 41	34.00 39.85	9 3	5,955 5,600

For owner - occupied dwelling units and vacant nonseasonal not dilapidated units, for sale only.

Table 3.-CHARACTERISTICS OF HOUSING FOR CENSUS TRACTS, BY BLOCKS: 1950-Con.

,		A	ll dwelling ar	units by o id tenure	ccupancy		All dy by co plumb	welling u ndition a ing facili	nits and ities	Oce	cupied dwel	ling un	its	Contra	et monthly rent ¹	Value ¹ of o unit s	ne-dwelling tructures
Census tract	Block	Total	Owner occupied	Renter	Vacant non- seasonal not dilap.,	and non-	Number	No private bath or dilap.	No running water or	Total	Persons room		Occupied by non- white	Number reporting	Average monthly rent (dollars)	Number reporting	Average value (dollars)
	<u> </u>				for rent or sale	resident			dilap.		reporting	more			(uonars)		
116	34567 888888888888888888888888888888888888	458 225 1457 89	18 10 61 27 33	27 18 24 39 56		1	457 27 123 45 57 89	11 85 6 14 35	1	45 28 123 45 56 89	44 27 123 44 56 89	1 2 7	1	2780 1629 56	38550 898815 398917 39935 39930	7 2 32 10 6 15	8.000 8.256 8.010 9.832 8.512
	29 30 31 32	92 82 82 70	31 39 32 87	58 43 50 43		3	92 82 80 53	35 303 26 24	1. 3 8	89 82 82 70	46998 8898 798	1 1 6	3	56 42 48 42	3269 3659 3429 3297	19 29 16 14	7.368 6.268 6.84 6.15(
117	12345 67890 10	934095999 7485499 854937	1109825744 1228325744	3759524233 2223253261	2	8 1	9230746996 34474854896 83	84 1728 116 82 128	18 4 , 1	334 467 85997 837 85997 837	393 448 467 848 549 859 87 87 37	112111111111111111111111111111111111111		37 2 65 13 1 4 3 2 2 2 5 3 2 6 1	6545668768 85598051997 868840987897 868840987897 8778497 87885 87885 87885 87885 87885 87885 87885 87885 87885 87855 87855 87855 87855 87855 87855 87855 87855 877555 877555 877555 87755 877555 877555 877555 87755 877555 877555 8775557	8 11 13 9 9 15 9 14 12 15	65311 604711 604711 604711 604711 8041 80916 740716 80916
	112 13 14 156 14 18 19 20	5226334595 263344597 263344597	202 112 122 134 15 15 138	275 161 124 280 29	4		522673080827 308080827 3080827	9538 18377 746	1 1 2	477 277 6308 495 27 297	4 2 3 8 6 7 9 5 9 7 4 2 3 5 2 3 4 4 5 9 7 8 8 8 9 8 9 7	1 2 1		3753 15327 12489 257	45.06 45.07 45.77 47.75 59 59 55 51 42 82 55 51 4 4 6 4 6 4 4 6 4 1	9657667525	7,74 7,66 7,30 6,78 8,78 6,78 6,75 6 7,90 7,90 7,80
	212 223 256 256 28 28 28 28 28 28 28 28 28 28 28 28 28	48 79 87 87 72 54 73 89	25 330 28 39 26 21 34	2 4 4 6 7 8 7 5 4 6 7 8 7 7 8 7 8 7 8 7 5 5 5	1	8	48 79768 684 738 9	2 11 18 18 15 18	5 3 4 2	48 784 84 72 54 73 89	488432428 7832428 7578	니니 & 니니니 		2 2 4 2 5 6 3 2 7 4 8 5 4 5 4	4 4 9 5 3 4 6 5 4 3 7 5 6 8 3 3 7 4 6 8 3 3 8 9 9 6 3 8 9 9 6 3 8 9 7 5 3 7 5 3	14 133 257 14 19	9.07 7.02 5.93 8.600 7.80 8.52 7.89 13.91
118	1 2 3 4 5 6 7 8 9 10	82 86 89 89 57 24 24 36	7956122236 2353322111	547276557210 54563112		1 23 2	815 8593 88957442 89574423	109 15964 122	1	816738897784 8877788 8895889588 889588 88958 88958 88958 88958 88958 88958 88958 88958 88958 88958 88958 88958 88958 88958 88958 89578 89578 89578 89578 89578 89578 89578 895777 89578 89577778 89577778 89577778 89577778 895777778 895777778 895777778 895777778 895777778 895777778 895777778 8957777778 8957777777777	88873778 897778 89588 89588 89588 89588 89588 89588 80588 80588 80588 80588 80588 80588 80588 80588 80588 80588 80588 80578 80578 80578 80578 80578 80578 80578 80578 80578 80578 80578 80578 80578 805777777 80588 8057777777 80588 80577777777 80588 80577777777 80588 8057777777777	ハ		5 4 6 2 7 2 5 5 4 5 2 7 2 5 5 1 1 1 0 1 2 1 0 1 2 1 0 1 1 0 1 0 1 0 1	1 1 2 2 2 2 2 2 2 2 2 2 2 2 2	7 16 12 15 13 19 8 10	7.10(7.09) 7.27! 7.16(1.1.21! 9.10(8.44 7.58) 8.65(
	112 123 145 156 178 90 20	48 14 48 21 34 35 46 7 81	272533369347 11369347 12237	21230885274 1128 4	1	1	48 14 47 23 20 34 35 46 76	13 11 10 3 12 10 29	6 1 7 6 5 5	48 148 31 44 34 57 8 1	484 1483 144 84 81 81 81 81	1 1 1		21 12 10 17 15 23 44	387,56 387,50 397,50 44,77,35 44,77,56 31,7,7,65 31,7,7,56 31,7,7,7,7,7,7,7,7,7,7,7,7,7,7,7,7,7,7,7	13 26 8 7 9 12 18 18 4 13	679 927 65562 7980 13700 7,500 6700 6700 6700
	21 22 34 25 27 82 28 28 28 28 28 28 28 28 28 28 28 28	74 77 59 51 867 74 47	35 37 22 30 33 36	39 40 37 27 57 38 38		1 1	74 77 59 51 85 67 73	17 12 28 10 32 11 19	3 6	74 779 5507 74 79 507 74	74 77 59 50 87 67 74	2 M 2 1 1 1 N	1.	39 39 37 26 53 38 27	38.66 35.25 31.81 35.44 31.96 55.2 55.2 55.2 55.2 55.2 55.2 55.2 55.	16 20 5 6 16 25	8087 7425 6380 79940 79900 8300 7300
	30 31	44 57	20 19 24	27 25 33			47 44 57	6 9 8		47 44 57	45 44 57	1 4 3		22 32	3455 3368 32.28	15 12 13	7,266 6,641 7,076
	32 33	135	5 1	8 4			135	8 •		13	135			84	2912 4250	1	
119	1234 567 8910	6 8 7 5 4 5 5 5 8 8 8 1 1 8 8 8 1 1 1 5 5 8 8 8 1 1 1 5 5 8 8 8 8	181618316 3618316 371627	453 40937 1729 120 5	1	3	6243110358 75403580	8 11 10 3 1 4 1	2	6346010352 875455552 11	63 84 750 89 538 538 538 10	2 1 1		45 50 16 29 16 29 16 29 20 3	5655 3991155 44681 59475511 44820 5544820 533 44705 477 477	1 4 5 3 9 0 9 2 6 6	7,334 8,348 6,890 14,730 122,053 10,233 10,233

For renter - occupied dwelling units and vacant nonseasonal not dilapidated units for rent. For owner - occupied dwelling units and vacant nonseasonal not dilapidated units for sale only.

48

HOUSING-BLOCK STATISTICS

Table 3.-CHARACTERISTICS OF HOUSING FOR CENSUS TRACTS, BY BLOCKS: 1950-Con.

•		A	ll dwelling a	units by c nd tenure	occupancy	,	by co	welling u Indition a bing facil	and	Oo	cupied dwo	elling ur	iits		ct monthly rent ¹	Value ¹ of unit	one-dwelling structures
Census tract	Block	Total	Owner	Renter	Vacant non- seasonal not	Other vacant and	INumber	No private	No running water	Total	Person roo	m	Occupied by non-	runner	Average monthly	Number	Average value
			occupied	occupied	dilap.,	, non- resident	reporting	bath or dilap.	or dilap.	rota	Number reporting	1.51 or more	white	reporting	rent (dollars)	reporting	(dollars)
119	12 13 14 15 16 17 189 20 21	27 37 86 89 48 94 18 67 35 55	140 166 310 235 25	23 17 30 54 30 32 41 15 21	1	1 1 1	37 386 41 66 20 708 53	3 4 14 12 17 8 6 8 11	1 8 2	377 400 671 56 56	377 400 663 718 55	.2		070103010 213533010	4 1.80 3 89.94 3 95.92 3 7.40 3 66.32 4 1.72 4 1.30	4 15 44 120 14 9 13 21	1 0.3 5 0 7.6 2 6 8.1 2 5 7.8 9 2 6 & 7 0 7.2 8 5 1 3.1 1 1 8.7 5 3 8.3 0 9
120	123456789 10	392 3567 6554 36 554 36	4217 3414 39309 19	4069626937 12236937 7	1	1	9286654336 56654336 12	20 20 20 20 20 20 20 20 20 20 20 20 20		3727 576 576 523 16 523 18	8276754135 3735665513 12	13		1979595637 122979795957 12277	37.61 37.55 40.64 40.64 43.34 47.03 44.33 44.33 49.28	18 9 13 24 19 26 11 8 13	$\begin{array}{c} 6.638\\ 8.166\\ 7.268\\ 7.258\\ 9.921\\ 9.125\\ 10.65\\ 10.65\\ 10.346\\ 10.346\end{array}$
	11 12 14 15 17 18 20	12 19 20 40 27 52 8 1	4 7 13 18 17 30 31	8 10 7 25 25 22 24 26		1	127 199 200 21 57 51 40	4 2 2 3 7 6 7 7 2	1	12 19 20 20 22 52 47	12 17 19 20 40 22 57 51 47	3 1 1		8 10 6 8 2 5 2 4 2 1 6	34.12 28.90 39.66 40.66 45.95 39.20 38.37 37.90 39.56	1 25 8 17 15 19 19	9%00 10525 9916 10458 9033 8538 9815
	21 23 24 26 7 89 30 30	4029321405 229321405	14 12 14 16 18 17 15 19	27 18 13 9 14 14 10 5			400 229 229 31455 225	4 3 1 4 1 1		1029321465 229321465	4 5 2 2 9 5 2 9 5 2 1 4 5 5 5 5 5 5 5 5 5 5 5 5 5 5 5 5 5 5		1	278 188 194 199 6	4 1.7 5 4 0.1 5 4 0.1 25 4 2.2 5 4 2.2 5 4 2.5 5 7 4 0 6 5 9 4 7 2 7 0 0 4 7 0 0	87 102 81 122 81 122 125	7911 9000 9466 10166 7506 9472 8650 10458 9693
121	1234567901 234678. 11 111111	57252235472 20122692	282 226 212 12 13 59 10 85 50 25 0	299 199 100 10 10 10 10 10 10 13 11 4 12 14 2	1	1 2 1 1	5452224476 2025824476 202582	222157 5 6 22	211	54352125455 1252169	5458125455 0.158 12 2 265	1		25 17 8 19 10 4 10 6 9 12 14 14	36.84 41.76 42.30 33.11 39.30 41.00 49.10 64.66 34.77 45.08 41.07 35.85	15 14 20 15 15 12 14 5 14 5 14	9733 10331 19330 9325 10300 9325 12562 12562 12562 12562 12582 12821 12821 12821 12821 12821 12821 12821 12823 12930
	20 21 23 24 25 26 27 28	4 37 49 62 21 32 51 46	21 28 43 14 21 23 27	4 15 21 19 7 11 28 19		1	24 37 49 62 21 32 50 46	2 2 7 1 5		12 4 36 49 62 23 51 46	1 2 4 6 4 6 9 6 2 1 3 5 1 4 6 4 6 3 1 2 5 1 4 6	1		2 4 14 20 18 6 11 27 18	34.00 41.92 46.55 42.22 50.83 46.36 37.66 40.33	9 12 16 28 11 12 12 15	9,988 10,566 8,437 8,621 11,500 10,750 9,709 10,100
122	234 567 890 11	4 5 5 9 6 0 9 4 5 5 9 6 0 9 4 4 4 9 5 5 9 6 0 9 4 8 1 9 0 0 0 0 0 0 0 0 0 0 0 0 0 0 0 0 0 0	27 20 28 20 28 20 28 20 28 20 28 20 20 23 20 20 20 20 20 20 20 20 20 20 20 20 20	2191234074 121222074	1	1	493 395 408 448 531 55 55 55	9 10 3 4 5 7 1 4 7	1 2 6	492950945094819 5354953819	4919 5395094 54819 569	2 1 1 2 1 4		2280133878 2280133878 122128	337565 372955 36136 3613 3855 3855 3855 3855 4950 4864 466	18 16 7 19	7.600 9.000 10.576 11.658 9.375 14.857 14.357
	12 13 14 15 16 17 18 Neter - occupi ner - occupi	40 46 59 549 55 35 3 3 3	24 21 245 192 17	15 25 34 27 23 16	1		44 55 32 33	4 8 14 5 14 .0 3	6 1 2 2 2	39 46 58 59 56 35 33 33	38 45 588 546 555 35 35	1		2 6 5 4 7 7 7 7 7 7 7 5	4 6.0 4 3 1.18 3 3.3 6 3 3.3 6 3 3 4.4 0 3 3 4.4 0 3 3 4.4 0 3 4 4.4 3 4 2 1 4 1 4 1 4 1 4 1 4 1 4 1 4 1 4 1 4 1 4		13033 18412 8643 4466 6311 7333

sonal not dilapidated units, for sale only.

Table 3.-CHARACTERISTICS OF HOUSING FOR CENSUS TRACTS, BY BLOCKS: 1950-Con.

•		-	ll dwelling	en producente da com			All dy by co	velling un ndition a ing facili	nits. nd		upied dwe			Contra	t monthly rent ¹	Value [*] of o	ne-dwelling- ructures
Census tract	Block	Total	Owner occupied	Renter occupied	Vacant non- seasonal ' not dilap.,	Other vacant and non-	Number	No private bath or	No running water or	Total	Persons room	n 1.51	Occupied by non- white	Number reporting	Average monthly rent	Number reporting	Average value (dollars)
					for rent or sale	resident		dilap.	dilap.		reporting	or more	wince		(dollars)		(001878)
122	1901 2234 2256 28 28 28 28 28 28 28 28	181 4653 535 104 31 13	1224 1224 1222 1222 1228 1228 1221 1221	472 222 2259 15 58 50 1150	2	1	18 60 52 55 55 10 33 13	7 5 9 1 5 4	1	19963247 553247 1433 131	189 452 553 170 31 143 1	1		4723945850 2222945850	34.75 35.74 40.77 42.058 54.50 34.50 34.55 39.53 51.30	10 14 13 6 12 12 10 9 3	1 1.20 8.9357 10.4850 9.4450 9.1660 7.100 7.266
•	290 312 334 355 356 356 357 35 357 35 357 35 357 35 357 35 357 35 357 357	279 358 364 707 553 538 53	10879 19676398 2898	1689830804 198330804 8830804	1	1	2947 547 551 551 551 551 551	7 22 7 8 12 10 4 4 3	1	2785 3584 75592 5592	2784 383954 492 5495	4	1	16079 1981 2999 1993 29993 2099 200	38.00 33.10 32.41 35.85 36.35 45.17 47.52 45.05 45.13	6966025022 215022 1122 9	7.666 9.311 7.333 7.750 8.083 9.860 15.1075 11.325
- - -	39	48	25	23			48		÷.,	48	48			50	43.60		10,333
123	1 2 3 4 5 6 7 8 9 10	67 72 76 79 31 30 42 13 34	32 31 41 25 30 10 13 21 4 18	35 40 33 41 46 20 17 20 9 16	1 1 1	1 1 2 1	66 71 75 68 31 29 42 33 13	19 192 31 15 36 96 9	1 1 1 3 2	67 71 76 30 30 41 13 34	67 703650 70650 301 134 134	1 2 1 2	1	29 37 33 40 46 21 19 19 16	37.96 34.10 295.9 40.52 41.61 36.70 34.21 42.66 34.87	15 19 24 12 10 6 5	7733 7152 6779 6779 7750 6.633 7.416 6.777
	112 123 145 156 178 19	72 61 57 100 40 73 45 12 5	328 231 434 369 198 2	4004665 858564 3864 3	121	8	71 60 99 40 72 45 12	7 16 27 10 220 1 1	2	72 58 55 99 40 71 45 5 1 5 74	72 58 55 99 40 70 45 12 5 74	1 1 2 1 3		37 304 556 345 264 23 340	3121 3256 3091 3398 3058 32058 32056 32056 32056 32055 3515	12 17 19 4 3 6 9 6	8.600 7.256 8.855 8.430 6.93 6.93 7.550
	20 21 22 23 45 24 56 22 26 28	74 46 3 9 49 75 73 13	33 28 1 3 21 44 40 9	41 18 4 88 29 33 4		8	74 46 5 9 49 75 73 13	13 133 14 98 12 282	1 2 2	46 5 3 9 49 73 73 13	4 6 5 3 9 4 9 7 3 7 3 1 3			17 4 6 27 28 33 4	3 4 11 3 9 5 0 4 5 .66 3 9 .81 3 6 .89 3 6 .81 4 5 .50	16 2 20 25 3	7,843 7,166 7,450 7,700 8,333
124	1 2 4 5 67 8 9 10	58 54 46 36 30 43 30 43 56 36	21 24 13 20 13 17 15 15 33	793676168 383118168		1.	5 5 5 4 5 9 8 4 9 8 4 9 7 8 8 9 7 8 9 8 4 9 9	19 836 15 17 25	11 11 16 8 14 18	58 53 46 30 43 26 33 26 33 34	30 39 25 33		5	379 379 3767 375 1175 11670 30	36.83 37.55 335.7 40.81 31.94 30.12 38.54 32.37 34.70 24.70	20	8,227 7,8083 8,2083 8,237 8,837 8,837 7,242 5,755 7,465
	11 123 114 1567 167 1990	34 67 9 11 58 30 28 43 87	34	30 477 6347 147 185 23 25 23	1	\$	33 65 11 15 18 28 28 28 435 60	16 272324211 1111273	1.0 6 8 6	67 9 10 5 18 30 28 435 859	67 9 10 5 18 30 28 43 85		L 3 L	47 6 3 14 17 18 29 23	28.55 52.83 42.50 32.00 34.14 27.52 34.33 29.64 29.97 31.39	6 1 4 6 9 14	B.000 7.000 5.383 5.611 6.771 6.550
	81 8234 82846 827 829 301 829 301	60 107 83 54 10 30 78 76 58 67 85	36 3889 389 33 417 824 835	25 55 25 25 25 25 25 25 25 25 25 25 25 2	1	3	104 82 52 10 30 75 74 56	2 35 435 1 48 3156 52 2	3 8 2 2 1	103 83 54 10 300 75 566 83	103 83 54 10 30 72 58 66		3 2 2 2	62 43 23 77 16 46 34 38 46	31.47	14 7 18 11 9	7,033 7,666 8,514 6,785 6,785 6,755 8,454 7,077 9,381 7,500
	33	81	36	40	1		80	36	1	80	80		3	43	2 6.3 2	10	7,550

¹For renter - occupied dwelling units and vacant nonseasonal not dilapidated units for rent. ²For owner - occupied dwelling units and vacant nonseasonal not dilapidated units for sale only. 「湖京」「江道。

Table 3.-CHARACTERISTICS OF HOUSING FOR CENSUS TRACTS, BY BLOCKS: 1950-Con.

		<u></u>	II dwelling				All du	velling u ndition a ing facili	nits Ind		cupied dwe		its		ct monthly rent ¹		ne-dwelling- tructures
Census tract	Block	Total	Owner occupied	Renter occupied	Vacant non- seasonal not dilap., for rent or sale	Other vscant and non- resident	Number reporting	No private bath or dilap.	No running water or dilap.	Total	Persons room Number reporting		Occupied by non- white	Number reporting	Average monthly rent (dollars)	Number reporting	Average vatuo (dollars)
125	1234567890 10	90 757 64 43 58 3 3 3 3	27 25 31 18 12 12 8 13 13 13 13 13 13 13 13 1	6004 554 5369 1485 29 1485 20	2	2	9056 7626 411 557 3	28146687172 216687172	146148	975598135543 7698135543	85577935543 55335543	1122 21121		00 70 78 4 78 6 R	36805 36605 366420 366420 45664 397 397 393 3930 3930 3930 3930 3930 39	10 10 12 2 2 2	8020 9625 6530
	11 12 13	66 38 40	16 17 16	50 21 22	2		66 38 39	14 14 7		66 38 38	66 38 38	3 1		49 20 24	42.59 34.15 30.75	5 6 4	7.000 6.916 7.575
	145 167 189 20	25 37 40 67 28	15 16 16 41 32 12	10 21 24 49 35 16		1	25 36 39 88 67 28	10 15 13 36 24 6	2 8 3 4	257 370 907 28	25 37 40 90 67 28	1 1 1 2 1		10 21 24 49 35 16	25.70 35.33 34.41 30.30 45.88 3218	7 5 14 16 6	9,857 8416 7,200 7,571 9,135 7,166
	222 223 245 267 90 20 20 20 20 20 20 20 20 20 20 20 20 20	3995 995 715 11 31 1 31	19 39 34 323 9 10 13 5	17 52 39 41 6 7 9 8	2	1 1 1	324935723 94935723	7 49 44 21 18 5 12 2	5 1 1 2	361 992 745 132 133	34 91 890 735 157 23 132	1 521 1		1526 556 39 67 18	5 1 4 4 3 1 4 8 2 3 1 3 0 6 4 3 4 0 0 5 3 4 9 0 0 5 4 2 0 5 3 1 2 3 1 2 3 2 2 3 2 0 5 3 2 0 5 3 1 2 3 2 2 3 2 2 3 1 2 3 2 2 2 3 2 2 2 2	50 18 12 56 43	9200 73325 73227 72291 6220 82750 82753 6250 82753
126	1234567890	85712253849 753849	2046 246 3222 2210 2210 222 223	4351851 64305451 835 835	171	1 1 1	867 412 8753 7537 45	55227260726 27260726 1126	47 20 5 4 3 2	471207284 649865844 55445	847 6120 8072 80727 474 8	511 80 88		5 2 5 7 9 0 1 7 3 5 5 5 5 5 1 7 3 5 8 8 5	5 2 2 3 3 2 3 3 5 5 5 5 5 5 5 5 5 5 5 5 5	136 8746 455 169	5.693 5.795 6.895 6.875 5.75 5.495 5.716 5.717 5.912 25.912 77.7
	112 12 14 15 15 15 17 19 20	128 449 611 1199 565	65 25 23 33 37 37 8 37 8 39	6 23 132 38 45 75 11 28 34	1	1	11 47 34 60 78 119 59 65	47 48 2 3 3 3 5 9 7 2 3 3 3 5 9 7 2 3	2 5 1 3	1284 3611 7792 11563	1283 433 67792 11992 11992 62	3 & 4 -1 & M -1 M		532152 3121 334 7 87 87 87 87 87 87 87	1 83.82 83.866 31.258 2 4.258 2 4.255 3 0 5.55 2 4.77 2 7.53	4921082116 1111111111111111	7.000 5.411 7.791 6.790 7.250 7.016 7.133 7.218 6.043
	21	56	23	33			53	27		56	56	2		31	32,58	11	7.481
127	1 2 3 4 5 6 7 8 9 10	64 45 94 76 50 53 39 61	667 47 43 265 256 25 25 25 25 25 25 25	57 19 40 52 33 25 27 24 34 34	1	1 4 1	61 45 91 75 50 53 53 53 53 53 53 53	3 159 40 38 96 103	156 166 27 2	63574690397 55535535 55357	6357967 889 7570 5570 5597 5597	4 2 4 4 5 2 N		598032474 598032474 80324744	400 400 300 40 40 40 40 40 40 40 40 40 40 40 40 4	4590834683 114683 114683	7,000 7,366 7,793 8,195 7,594 8,199 8,199 7,594 7,212 7,212 9,000
4.	11 12 13	49 27 1	25 19	24 8			49 27	3 3	1	49 27	49 26	. 1		24 8	33.29 36.75	15 10	7,140 7,700
	14 15 16 17 18 19 20	2 2 2 4 3 3 4 4 5 6 3 4 4 5	15 19 14 17 8 18 17	7 13 20 27 17 28 24		2	221 32 43 43 42 42 42 42	4 7 3 9 8 2 8 8	3 4 1 9	22 324 425 45 41	2 2 2 4 4 5 6 1 2 7 7 4 4 5 6 1	2 1		7 119 26 .157 23	40.14 32.18 36.21 39.92 58.06 45.62 32.78	9 12 8 10 4 6 5	8,111 8,950 9,750 7,800 8,500 7,33 7,250
	21 223 224 25 27 289 31	44 179 529 136 743 143	23 14 16 10 13 5 7	20 157 36 14 9 22 6 8 16	1 2 2 1	1 1	44 167 54 19 36 7 14 23	10 10 8 12 5 28 5	6 2 1	43192295 522957 33733	460912957 10521357 1057 1257	3 40 1 3 1		17 155 36 14 23 8 14	41.470 41.470 26.41 26.41 26.41 26.41 26.41 26.41 26.41 26.41 26.41 26.41 26.41 26.41 26.40 27.77 20.55 20.40 20.55 20.55 20.40	15416264 95	8.9 20 7,7 0 8,3 3 9,9 6 7,7 5 8,1 6 9,0 0
	32 33	40 19	14 7	25 11		1 1	40 19	- 3	S	39 18	39 18			22 10	36.27 42.70	4 3	9.75 8.33

For owner - occupied dwelling units and vacant nonseasonal not dilapidated units for rent. For owner - occupied dwelling units and vacant nonseasonal not dilapidated units, for sale only.

Table 3.-CHARACTERISTICS OF HOUSING FOR CENSUS TRACTS, BY BLOCKS: 1950-Con.

		Al	l dwelling an	units by or d tenure	cupancy		by co	velling ur ndition a ing facili	nd	Occ	upied dwel	ling uni	its	Contra	et monthly rent ¹		ne-dwelling ructures
Consus tract	Block	Total	Owner occupied	Renter occupied	Vacant non- seasonal not dilap., for rent or sale	and non-	Number reporting	No private bath or dilap.	No running water or dilap,	Total	Persons room Number reporting		Occupied by non- white	Number reporting	Average monthly rent (dollars)	Number reporting	Average value (dollars)
127	345 356 37 38	4157 202 202 202	20 10 12 13	21 15 14 13	1	1 1 1	40 23 26 27 30	93 4 2 6	3 1 1 2	41 25 26 26 29	41 24 26 26	22		20 14 14 13 11	33.85 51.07 33.85 37.53	13 2 7 10 7	7,30' 11,57: 8,30 8,14:
	39 40	31 29	18 22	11 6	1	1	28		A	28	29 27			6	4918 37.66	19	7.39
128	23467890112 10112	15817 114759 28833 65463	107 18 108 337 277 28 38	5 11 237 76 422 319 31		3	157 416 157 60 57 43	2327 1799 1992 1	2 1 4	158 41 1759 558 3 6 3	1817 1117 17587 5532 6	1111	2	5026752990 1226752990 42990	39445 59445 44405 44482 442268 49419 37293 423268 3974 3779 4237 4237 4237 4237 4237 4237 4237 4237	53 632 859 11 11	750 858 606 8350 1944 1631 1654
	13 14 15 15 17 18 19 20 20 22 22	319741238 445428 86380	162 122 127 254 354 245 245 240	175 125 297 1297 1297 1297 1297 1499 14	1 1 3	1 1 1 2 2	33 51 297 474 541 811 377 10	53 52 11 16 1 16 1	3	31 51 27 452 51 77 63 38 10	31 51 276 452 41 77 637 10	1		1255977263 1421 1421	3841 3436 3586 47.00 43.70 48.02 38.84 31.30	131 18 140 140 106 9	7.75 9.503 9.503 10.2360 10.300 10.300 7.31 7.91 7.91 7.4
	83456789018 888889018 733	1122787417565	7 13 9 13 38 37 16 39 23	4 8 3 3 9 6 6 5 4 2 8 2 8 2 8	1 1 1 2	1	11 21 27 795 14 85 51	2 2 97 1225 3	69	11 212 367 777 15051 551	11 212 36 77 97 13 65 51	1		38339887 835 8363 835 886 835 835 835 835 835 835 835 835 835 835	21.00 3425 3733 4356 5297 3597 84.33 3836 35.00 44.03	4 3 25	5.335 6.7207 6.07 9.1.0 9.1.5 9.7.5 8.0 7.65 7.65 7.65 7.65
	334 35 36 37	1 2 3 6 1 1 4 5	9 3 6 9 2 8	3 2 17			12 3 6 11 45	1	1	1.2 3 6 11 45	11		L	3 2 16	25.33 38.31	3 4 8	743 916 925 768 938
129	1	45	19	26			44	21	8	45	458	.	\$	2 3 8	31.47 17.87	12	4.7 9
	1 2 3 4 5 6	2 34 35 11	26 15 5	80			33 35 11	4 14 6	1	34 35 11	35		1	20 6	3637 3315 2633	3	7.53
130	123 467 89	95 64 66 52 82 37 14	31 19 31 15	36 37 34 51 22	1		923 633 653 652 87 14	49 29 25 21 22 40 6	1	954 63 652 852 874 14	64 62 64 52 81 36		2 1 1 1 1	59 32 33 33 48 21 1.1	2911 2896 3515 3084 3131 3857 3805	10 9 6 8 2	7,3 4 7,3 9 8,3 9 7,0 9 6,6 0 6,8
	10 11 12	27 100	n	1		2	27 100	53		27	98		3	16 48	4 3.9 3 3 4.6 2 2 8 0 9	12	8.0 7.4 6.9
	13 14 15	97 32 73	49 12 29	44	1	8 3 1	96 31 73	51		92 31 72	. 31		2 1 4	42 18 44	39.88 35.93	3 3 4	8,5 9,1
	17 18 19 20 21 22	2 43 48 63 56	2 1 2 4 2 8 2 8	24 35 28		1	4 2 4 8 6 3 5 6 4	8 23 28	1	4 2 4 8 5 6 5 6	48 63 56 56		1 6 1 2	21 24 34 28 1	28.50) 6) 11	9,1 11,6 7,2 7,7
	23 24 26 27	8 3 2 5 9 1 5	21	. 1 11		1	7 29 59 13	23	1 19	58	31	2	2	1 11 30	30.45		7.7
131	1.3 4 5 6 7	43	2 6 2 7 2 7 2 7 7 7 7	40 7 16 5	2	: a	45 72 43 75 16	4		4 6 4 7	6 E 6 E 6 E 6 E 7 E		122	19 41 16 46	41.7 47.3 46.8	0 6 1 19 6 2 5	111 92 60 130

For renter - occupied dwelling units and vacant nonseasonal not dilapidated units for rent. For owner - occupied dwelling units and vacant nonseasonal not dilapidated units for sale only.

Table 3.--CHARACTERISTICS OF HOUSING FOR CENSUS TRACTS, BY BLOCKS: 1950-Con.

		A		units by o ad tenure	ccupancy		i bv co	welling u adition a ing facili	ind	Oc	cupied dwe	lling un	its	Contra	et monthly rent ¹	Value ¹ of o unit s	ne-dwelling tructures
Census tract	Block	Total	Owner	Renter	Vacant non- seasonal not	Other vacant and	Number	No private	No running water	Total	Person		Occupied by non-	Number reporting	Average monthly rent	Number	Averago valuo
			occupied	occupied	dilap., for rent or sale	non-	(· · ·	dilap.	or dilap.		Number reporting	or more	white		(dollars)		(dollars)
131	8901234567 11234567	67 46 58 48 54 83 84 104 78	287311 2212 22117 33984 33384	968553 323553 4453 4 464	12111	1 1 - 3	645881 6545881 798 797	115 2490 3195 245 245 21	า ธุรานชน	65 44 65 58 46 58 58 88 4 58 88 4 101 78	654 558 558 558 544 558 824 820 800 78	5 24 ·4 3 22 1		9084625111 3233225111 4642	632595561 632951445561 750242595361 7621445561 764145 7614 7614 7614 7614 7614 7614 7614 7614	5 5 8 5 8 11 10 7 8	970 1723 1137 788 818 7568 818 7564 9,55
	18	71	27	43	1		70	28	4	70	70 :	1		44	31.47	9	8-66
132	1 2 3 4 5 6 7 8 9 10	82 24 60 81 64 64 66 73 24	33 830 31 30 27 26 31 12	49 15 30 49 34 35 37 40 41 12	1 1 1	1	79297 2977 597 771 6764 663 734	8 2 2 2 2 2 2 2 2 2 2 2 2 2 2 2 2 2 2 2	8 1 1 8	8230 800 677 667 24 724 84	761 290 8034 652 652 84 852 84	11125 1443		4 8 1 4 9 5 7 3 4 7 3 7 9 4 7 3 7 9 1 2	3 9 6 8 5 5 3 8 8 5 5 8 3 8 2 8 7 3 8 2 8 7 3 8 2 8 7 3 8 2 8 7 3 8 2 8 3 8 2 7 8 8 5 3 8 2 7 8 8 5 3 8 4 6 3 9 4 6 3 9 4 5 5 8 3 9 4 5 5 8 3 9 4 5 5 8 5 9 5 5 8 5 9 5 5 8 5 8 5 8 5 8 5 8 5 8 5 8 5 8 5 8 5	10 13 6 14 9 8 8 11 6	970) 750) 642 7722 621 850) 859) 671
	11 12 13 14 15 16 17 18 19 21	20 50 55 42 50 50 62 100	8 28 28 28 23 16 24 20 43 20 43	11 252 30 19 26 .5 40 54	1 1 2 1 1	1	18 48 55 41 38 50 8 61 98	4297178652 11218652	1 3 2 1 3	19 50 54 435 50 60 97	1937 574 554 50 60 95	-141N 111 NS		1229906515 12299065 15	35,90 428,34 334,34 355,40 354,15 354,15 394,5 31,50 31,50	3 17 11 5 8 5 9 6 9	546 539 840 672 725 654 890 650 636
	22 23 24 25 26 27	25 32 82 70 70 85	13 17 38 29 29 43	11 15 44 40 40 42	1 1	1	25 32 81 70 69 82	4 13 34 21 31 44	8	24 32 39 5 5 5 5 5 5	2 4 3 2 8 2 6 9 8 4 8 4	3 2 3 2 3 2 3 2 3		1/1 15 42 41 40 40	37.78 28.33 28.78 36.34 34.80 27.62	7 5 12 7 10 12	1007 612 912 871 737 707
133	1 2 3 4 5 6 7 8 9 10	689 81 364 222 125 294	27 352 104 86 44 13	40 33 49 160 126 15 15 15	1	1	67 84 649 1215 24 125 24	28 19 19 17 17 10 4 2	1	66816402694 116402694	650540 6826401 1684 1884	2 1 1		40 32 45 38 15 13 13 14 1	30.48 3459 3453 3.73 34.10 39.27 37.68 29.00 41.71	2 15 8 10 31 7 2	6.92 8.41 6.69 8.83 8.85
	11 12 13 14 15 16	99 87 93 82 66 73	47 39 35 37 31 28	52 48 57 44 35 43	1 2	1	95 85 92 86 72	16 43 37 34 33 32	1 1 4	99 87 981 66 71	95 87 91 80 62 71	2 2 4 4 2 1	. 1	48 46 56 43 34 43	33.97 30.00 31.14 29.62 30.02 29.18	23 5 10 8 11 10	7,99 6,90 7,06 9,12 7,16 9,59
134	1 2 3 4 5 5 7 8 9 0 1 0	49 71 446 405 455 4 554	89696831554 2232223354 13554	23 41 27 120 1 7 4 30 20		112	4914163 764163 463 41544 41544 41454	7 14 12 6 1 2	1	4903 764630554 442554	9029530512 4763450512 464	5		2374 12857 1280 1280	435.58 437.788 459.00 459.00 35.71 395.50 395.50 389.55 389.55 389.55	12291474 1191474 11711 11712	710 7.45 6.85 1.92 1.327 1.211 1.152 7.64 8.08
	11 12 13 14 15 16 17 18 20	537 555 555 23 518 518 47	29 230 35 20 32 27 29 29	2449 232 132 241 241 27 241 27	1	1 2	53 504 521 521 54 44 44	8 7 3 2 1	333	537 436 526 526 51 46	51673623 473623 5223183 483	1 3 1 1		3475211 2112311 2215 2115	4 5.82 6 3.00 4 2 .46 4 3 .9.9 4 3 7.9 3 9.0 8 9.4 3 7 .9 3 9.0 6 6	1676 176 173 100 103 22	$\begin{array}{c} 10.21\\ 9.46\\ 12.10\\ 8.00\\ 8.19\\ 10.00\\ 8.80\\ 10.55\\ 10.19\\ 8.86\\ 8.86\end{array}$
	21 22 24 25 26 27	47 51 53 41 13 15 4	2 8 2 5 2 6 2 4 6 3	19 25 27 17 7 1		1	47 49 52 40 13 15 4	5 2 4 2 1	1	47 50 53 41 13 15 4	46 49 50 40 13 15 4			16 24 23 16 7 7 1	39.62 40.00 42.55 52.50 51.57 37.00	16 12 15 14 2 3	1 0,3 1 9,5 0 8,4 6 8,3 5 7,3 3

For owner - occupied dwelling units and vacant nonseasonal not dilapidated units, for sale only.

Table 3.-CHARACTERISTICS OF HOUSING FOR CENSUS TRACTS, BY BLOCKS: 1950-Con.

		Al	l dwelling an	units by oo d tenure	cupancy		by co	velling w ndition s ing facili	nd	Occ	upied dwe	ling un	lts		ct monthly rent ¹		ne-dwelling- ructures
Census tract	Block	Total	Owner occupied	Renter occupied	Vacant non- seasonal not dilap., for rent or sale	Other vacant and non- resident	Number reporting	No private bath or dìlap.	No running water or dilap.	Total	Persons roor Number reporting		Occupied by non- white	Number reporting	Average monthly rent (dollars)	Number reporting	Average value (dollara)
135	1 2 3 4 5 6 7 8 9 10	539 49 40 41 37 16 28 34	387 887 806 97 11 81	20 21 11 10 10 6 8 13	1 1 1	1 1 1	5396 496 440 441 376 168 168 34	6 1 2 1		53 49 49 439 40 51 151 127 34	539 498 489 403 404 131 126 34	12		19 11 20 19 85 4 85 4 85 4 85 4 85 4 85 4 85 4 85	4 2.7 3 4 2 1 1 4 0.7 0 4 6 .8 1 4 5 .6 6 4 1 .0 0 3 8.7 5 4 0 .3 7 3 9 1 5	5060278530 1221821 10	9.800 9.725 14212 9.050 10500 12000 8.900 11200 10.930 9.880
	123 14 15 17 19 20	39 461 281 555 464 135	231 27 136 22 322 14	1654 115 141 151 12 12 12 12 12 12 12 12 12 12 12 12 12			39 461 251 54 455 455 433 135	21 11 22 4 1	1 1 1	39 461 28 55 461 55 55 44 44 13 5	39 461 28 55 55 43 13 5	1		16 14 11 14 29 11 11 31	3850 4392 4507 3736 37.71 5303 4127 35.36 37.33	1076 110 1050 93	1081888941305092818895804314540813510558000
	21 22	4 0 3 0	23	17 5			39 30	8 1		40 30	40 30	1 2		17 5	36.70 46.00	9 21	8,333 8,095
136	23456780 1112	30 16 10 10 10 10 10 17 19 1	27 96 83 127 4	2 1 10 1	3	.7 1 2 1	30 16 8 10 3 10 12 12 12 9			279 893 821 175	27 9 8 93 8 12 17 5			2 1 10	5690	279 683 83 1264	9374 9355 10800 10833 13785 13791 8333 24000
	1346 167 1990 122 223 223	1 2 7 5 9 9 4 2 5 5 2 2 2 2 2 2 2 2 2 2 2 2 2 2 2 2	165 1887 237 237 24 24	5 2 1 1 1 1 1 2 1	1 1 1 1	1	2 17 159 2 28 4 25 2 25			27 129 28 29 29 29 29 29 29 29 29 29 29 29 29 29	2 1 139 28 28 28 39 25 24	1		6 2 1 1 1 1 1 1 1	76.56 51.45	13538633 1386334 2243	18076807020769118921319571307211372112721128549,943
	84567890188 8888890188 8888890188	2666903310 32666903310	50412794011 1222222	2 3 10 6 1 9	12	1 3 1 2 1 3 1	866590831 885908310 885908310	2	2	30 24 13 257 290 21 20 21 30	30 24 135 279 30 21 20 21			1 3 10 6 2 9	50.66 63.60 52.1.6 48.22		9265 8015 103265 11032670 1135268 11588 11588 145888 145888 145888 145888 145888 145888 145888 145888 145888 145888 145888 145888 145888 145888 145888 1458888 145888 145888 145888 145888 1458888 145888 145888 145888 145888 1458888 145888 145888 145888 145888 1458888 145888 145888 145888 14588888 145888 145888 1458888 14588888 1458888888888
	4567890128 3333333334444	2577 277 224 404 107 107	22857214 22857214 2147516	3 6 1 5 2 9 3 9	2	1	25 55 27 22 40 40 417 18 27	1	1	25 34 26 22 40 24 40 24 177 25	25 326 2240 240 240 247 177 24	10	1.	3 5 1 5 1 3 9 8 8	40.00 70.00 53.00 46.10 37.75	22 25 16 19 24 17 13	14.57114.43116.99210.31811.1738.5458.64710.52313.900
	43 445 456 477 480 551 551 553	27 32 29 31 16 25 28 9	22 22 22 12 28 12 28 12 20 12 20 20 20 20 20 20 20 20 20 20 20 20 20	9 5 4 12 4 6 5 4	1	8	2 - 329 311 318 65 289 14	1		2 3 3 1 2 9 3 2 3 1 6 2 5 2 8 9 1 4	31 29 32 31 16 24	;	1	8 5 4 11 4 6 5 4 2	4 8.62 5 3.00 5 6.50 6 3.54 7 1.75 4 3.33 4 8.60 5 2.00	17 25 15 10 5 15	11441 13888 15620 14320 13880 13953 11853 12000 13888
	54 55 56 57 58 59	14 25 28 15 11 17	12 23 25 12 9 14	8 8 8 8 8 8 8 8 8 8 8 8 8 8 8 8 8 8 8	1	1	14 25 27 14 11 16	1		25 28 14 11	24 28 14 10			2 7 2 2 2 2 2	5 3.3 3	23 20 11 6 12	13,300 13,340 13,236 14,583 14,875
	60 63 64 65	27 10	159	12			27			27 10			1	10	48 <i>9</i> 0 85.00	8	11,125 11,750 18,750
	66 67 68	1 7 16 21	4 13 20	3			6 16 20			16 21				3			15790 18164

For renter - occupied dwelling units and vacant nonseasonal not dilapidated units for rent. For owner - occupied dwelling units and vacant nonseasonal not dilapidated units for sale only. 制法监禁需额的

HOUSING-BLOCK STATISTICS

Table 3.-CHARACTERISTICS OF HOUSING FOR CENSUS TRACTS, BY BLOCKS: 1950-Con.

			l dwelling	units by oc d tenure			All dw	velling ur ndition a ing facili	nits nd		S IKA				ent ⁱ		ne-dwelling- ructures
Census tract	Block	Total	Owner occupied	Renter occupied	Vacant non- seasonal not dilap., for rent or sale	Other vacant and non- resident	Number reporting	No private bath or dilap.	No running water or dilap.	Total	Persons room Number reporting		Occupied by non- white	Number reporting	Average monthly rent (dollars)	Number reporting	Average value (dollars)
136	69 70 72 73	15 18 21 28	15 18 20 27	1			15 18 21 28		Ļ	15 18 21 28	15 18 21 28			1		15 16 18 27	17093 14,850 15,855 14,870
	72 73 74 75 76 77 78 79	1 25 5 7 13 29	21 4 7 7 25	3 1 6 4		1	25 5 7 13 28			24 5 7 13 29	24 5 7 13 28			3 1 5 3	70.00 38.60 53.66	17 4 7 6 34	13882 14000 11000 12916 13429
	80 81 82 83 84 85 86 92	3 4 2 2 2 2 2 2 2 2 2 2 2 2 2 2 2 2 2 2	3	4 1	1	1 3	3 4 25 20			3 4 24 16	3 4 24 16			31	5 4.3 3	3 4 14 14	14,100 11,575 11,578 10,571
137	1 2 3 4 5 6 7 8 9 0 1 0	49 70 28 133 24 41 41 4	28 36 1 14 4 11 30 29	194 34 149 12 12 4	1	1	49 67 28 13 22 41 41 4	9 10 1 2 7 4 4	2 1 2 5 1 1	47 70 5 28 13 23 41 41 41	47 69 28 12 21 40 40			17 313 13 10 10 12 4	36.41 37.93 35.66 41.61 30.44 3300 32.70 42.41 56.00	15 12 4 3 85 21	13,606 13,975 8,250 10,666 7,324 7,723
	1234 1134 1156 1182 224 26	3 47 476 39 51 13 15 84 22 1	8 9 3 19 16	16 14 24 6 3 4	1 1 1	1	37 46 39 49 13 14 84 22	141422 3	11	3 47 46 38 50 12 15 83 22	36 466 380 125 222 222 222		1	256234 16234 24634 6346	4 0 26 3 9 5 6 4 0 1 6 4 0 3 0 3 7 5 0 4 1 6 3 5 8 7 5 3 3 0 3 3 0	. 3	9208 9376 9456 10300 9466 808 1022 858
138	1 23 4 5 6 7 8 10 11	149 69 81 68 54 38 98 45 39	27 42 30 31 20 44 24	38 38 22 18 54 21			147 69 80 68 54 37 45 39		1	1 4 5 6 8 8 0 6 8 5 3 9 8 4 5 3 9	68 78 64 51 36 97 45		3 2 2 2 1 2 2	93787 33787 2387 2884 1587 287	2937 3089 2747 3172 3218 3218 31959 33914	4 14 5 15 5 12	
	12 13 14	21 17 8	9	8			21 17 8	3		20 17 8	17		1	3 8 5	34.00 38.87 31.80	5	
139	1 22 3 4 5 6 7 8 9 10	5 2 5 9 6 7 3 0 3 6 1 7 2		39 39 37 14 15 32 36 36		1	60 66 59 66 30 36 30 36 72 72 57	21 3 11 17 2 4 14 11	1	5 2 5 9 6 7			21	40 340 37774 12984 33774 12983	3 4 1 2 9 3 4 1 2 9 4 5 5 6 5 2 7 9 5 3 5 6 5 3 5 6 5 3 5 6 5 7 5 7 5 7 5 5	5 11 5 10 7 9 5 9	7.67 1080 8.80 6.87 11.63 10.88 9.44 7.38
	11 12 13 146 17 18 90 21	5 (1 6 3 5 3 8 1 5 6 3 0		5 24 5 6 1 5 7 18 8 10 5 7 28 8			49 50 16 35 37 55 30 36		1	49 49 16 33 45 37 50 30 30			1 1 1 2 3 1 1 4	17 21 5 18 14 5 26 7	25.16 51.40 31.3 36.00 33.00 32.8 27.5	0 1 6 5 8 5 8 5 7 6 8 7 8 7 8 7	7,26 7,00 5,45 7,62 8,50 1,0,00 7,70 6,06
	2 2 2 3 2 4 2 5	7	L 3	5 35	5	. 1	4 3 6 8 5 2	3 6	5	4 : 7 (5 2	69		4	17 35 27	3 3.21	3 6	5 6.00
140	1 For renter -			•	•		71		•	7:	1 7:	1	1	4 4	28.8	4	5 7.40

"For owner - occupied dwelling units and vacant nonseasonal not dilapidated units, for sale only.

Table 3.-CHARACTERISTICS OF HOUSING FOR CENSUS TRACTS, BY BLOCKS: 1950-Con.

į

			l dwelling				All dy by co	velling ur ndition a ing facili	nits nd		upied dwel			Contra	ty 50 Co	Value ² of o	ne-dwelling- ructures
Census iract	Block	Total	Owner occupied	Renter occupied	Vacant non- seasonal not dilap., for rent or sale	Other vacant and non- resident	Number reporting	No private bath or dilap.	No running water or dilap.	Total	Persons room Number reporting		Occupied by non- white	Number reporting	Average monthly rent (dollars)	Number Feporting	Average value (dollars)
140	274 567 89	653519 6549 649	2748 2288 271 287 123	36 31 33 37 34 8 18 16	3	2	6055 655 655 651 122 427	20377 22772 295 15	1 100 พาวณ	635 651 655 619 40 49	62 55 65 65 65 19 40 48	1331 8316		331274 333374 334 33574 336 110	28.02 27.16 30.62 31.58 32.06 280.66 39.81	8 5 8 8 2 9 17	5.1 1 2 7.7 5 0 8.4 3 7 7.3 7 5 8.2 7 7 7.8 0 5
	10 11 124 156 181 210	64 55 60 18 29	28 30 27 11 11	36 25 31 7 18	2		63 55 58 18 28	20 13 15 5 17	1 5 2	64 55 58 18 29	64 55 56 18 29	16		36 24 30 7 16	30.27 32.45 31.33 31.00 25.81	11 14 8 6 5	6.636 7.278 7.400 6.716 7.700
	122345 22345	1.5 50 46 47 28	9 31 31 27 19	6 19 15 20 8	1		1,5 50 44 47 28	5 16 11 17 7	3 1 1	15 50 46 47 27	15 50 45 47 27	1 2 1		6 19 14 20 8	28.66 26.36 40.64 40.85 40.00	5 18 23 19 10	8400 7583 8478 7826 11050
	26	28	20	8			26	5		28	28	2		8	30.12	15	8.333
141	1 4 5 6 7	25 25 26 1	13 22 18 5	11 2 3 1	1 1	1	25 24 21 6	4		24 24 21 6	24 24 21 6	3		11 2 3 1	25.54 41.66	9 18 16 4	9.000 9.316 9.343 8.650
	8 9 10 11 12	18 12 9 4 10	18 9 9 2 10	3			18 12 9 4 10	1	1	18 12 9 4 10	18 12 9 4 10			3 2	3 2 .0 0	18 7 9 2 10	7,938 8,485 8,855 8,900
	1345 145 1156 1990 222 22	31 10 22 18 25 22 2 2 2 2 2 2 2 2 3 7	201155015 1155015 20 20 20 20 20 20 20	2 1 2 1 1 5 10	9 8 11 1 7	. 1	23 21 117 256 262 296 296	1	1.	22 11 17 262 68 79	17 25 26 22 6	1		1 1 2 1 1 5 10	59.00 70.50	20 11 14 23 24 19 21 65	9.835 7.936 10.321 9.434 8.129 8.236 10.125 9.342 12.547
	2 2 2 2 2 2 2 2 2 2 2 2 2 2 2 2 2 2 2	220 16 11 210 18 15	17 14 10 6 14 11	40012 2301	1	1	229 195 161 210 175	41		21 206 16 11 210 17 15	190 122 161 111 120 17			466 12 23 51	45.75 41.00 38.50 34.00 70.00	11 4 6 14 10 17 5	121727 11527 68000 12678 113006 123006 1214760 121466 121416
· · ·	335678 335678 3390 413 443	14 26 5 7 65 5 10 4	11 17 4 4 3 4 3 4 2	3 8 1 3 1 1 2 6 1	17	1	14 26 5 6 5 5 10 4 10			1 4 2 5 5 4 5 5 1 0 3 3 3	25 5 7 4 5 10 3		1	3 8 1 3 1 1 2 6 1	42.83		11,111 10,000 11,666 6,500
142	1 23 4 5 6 7 8 9 10	4 4 8 6 4 4 8 6 1 2 7 8 4 3 1 5 4 3 1 2 1 3 1 3	29 14 75 37 25 23 12	12 52 21 19 10 9			4 8 6 8 2 9 8 8 2 1 9 4 4 8 6 8 1 9 8 8 2 1 9 5 4 8 2 1 9 8 1 1 1 1 1 1 1 1 1 1 1 1 1 1 1 1 1 1 1	1 5 2 4		3 8 6 8 7 8 4 9 1 1 5 4 9 1 1 1 5 4 9 1 1 1 5 4 9 1 1 1 5 4 9 1 1 1 1 1 1 1 1 1 1 1 1 1 1 1 1 1 1			1	15 182 52 216 89 8	55.94 55.50 48.20 37.4 39.00 34.8 40.4	4 14 10 10 4 13 7 18 0 18 7 19 4 12	13,100 11,071 13,200 13,750 11,000 9,916 8,388 8,526 8,733 6,250
	11 12 13	2 2 2 5 3 1	9 15 12	13 10 19			2 2 2 4 3 0	5 2		2 2 2 5 3 1 6 2	25		1	13 8 19 31	31.50	5 13 5 7	7,562 8,538 7,500 9,814
	14 15 16 17 18 19 20	55 61 26 22	40 2 18 20	15 59 8			61 55 59 22 24	1		55	5 54		1	1 4 5 6 8 2	47.9	8 2	8.756 9.818 12.000 11.125
	21						17			1	7 17					15	11.753

¹For renter - occupied dwelling units and vacant nonseasonal not dilapidated units, for rent. ¹For owner - occupied dwelling units and vacant nonseasonal not dilapidated units, for sale only.

Table 3.-CHARACTERISTICS OF HOUSING FOR CENSUS TRACTS, BY BLOCKS: 1950-Con.

		А	ll dwelling BI	units by o id tenure	ccupancy		by co	welling u ndition a ing facil	ind	Oc	cupied dwe	lling un	its		et monthly rent ¹	Value [*] of c unit s	ne-dwelling tructures
Census	Block				Vacant	Other		No	No	۲	Person rooi		Opport		Average		Average
tract		Total	Owner occupied	Renter occupied	scasonal not dilap., for rent or sale	vacant and non- resident	Number reporting	private bath or dilap.	running water or dilap,	Total	Number	1.51 or more	Occupied by non- white	Number reporting	monthly rent (doliars)	Number reporting	value (dollars)
142	22	50	11	39			50			5 0	49			39	60.56	8	10.50
143	123456789	12 28 41 339 50 40	7 1227 2911 21	5 14 23 14 5 13 17 29 19		1 1 1 1	12 28 46 10 33 50 40	Q Q 14		127 45 40 38 50 40	127 45 410 338 50 40	1		5433 1235 1799	4 4.40 4 1.78 4 4.04 4 1.46 5 0.60 4 9.76 4 6.52 3 9.21	7 14 16 12 11 7 11	957 942 1064 1140 900 1262 1040 1131 950
	10 11 13 14 15 16 17 18 19 20	17 108 166 296 365 455	97 75 153 18 15 21 25 24	83 11 12 14 14 18 25	1 3	1	17 10 16 26 29 36 41 52	1 1 2 1 14	1	1086569539 1322344	17 10 16 15 16 12 16 35 29 35 29	1.		8 3 1 1 8 14 14 18 7	4 0.8 7 5 5 3 3 4 4.6 6 4 4.1 2 5 4.5 7 4 6.0 7 5 7 .7 2 4 0 3 3	677498111 1498111 1181 1181	1233 850 664 1139 1097 1035 1436 1209 987 754
	21 23 24 25 67 890 20 20 20	29 26 724 489 491 207	201 2120 3251 2351 237 17	9 7 42 17 117 41 13 20		2	29861489197 74489197 137	3 4 4 1 1 4	1	29862289 162289 4469 407 37	29861 212 72891 44691 197	1		8 7 4 2 7 5 1 1 5 1 1 3 9	47205 59717 48551 34551 57030 4605 5605	17 17 8 13 18 28 28 24 6	884 785 897 987 987 985 985 985 985 985 985 985 895 895 895
	31 32 33 34	32 29 27 21	22 16 13 15	10 12 14 6	1		30 29 27 21	1 1 3	1	32 28 27 21	32 27 27 21			10 10 13 6	38.00 3710 3915 51.66	14 14 5 7	8.67 8.39 11.30 15.42
144	2345679011 111 111	9693460783 117783	5 18 20 16 16 8 7 14 18 21	4 16 28 17 8 7 3 3 3 8	2 1 1		8 1534507 11782 122	219111	1	9483450783 11183	94 34 32 450 11 12 2 2 2 3 4 50 7 8 2 11 2 2 2 3 4 50 7 8 2 11 2 2 3 2 4 5 5 2 4 5 2 4 5 5 2 4 5 5 2 4 5 5 2 4 5 5 2 4 5 5 2 4 5 5 2 4 5 5 2 4 5 5 2 4 5 5 2 4 5 5 2 4 5 5 2 4 5 5 2 4 5 2 2 4 5 5 2 4 5 2 4 5 5 2 4 5 5 2 4 5 2 4 5 5 2 4 5 2 4 5 5 2 4 5 5 2 4 5 2 4 5 2 4 5 5 1 1 2 2 4 5 2 4 5 1 1 1 1 2 2 2 4 5 2 4 5 2 4 5 2 2 4 5 2 2 4 5 2 2 4 5 2 4 5 2 4 5 2 4 5 2 4 5 2 4 5 2 4 5 2 2 2 2			4667 121 8733 1	50.50 43.50 40.45 44.57 44.57 67.00 30.33	4 132 18 132 133 50 107 121	7.00 9.49 8.30 8.36 8.36 8.36 8.45 9.79 12.71
	134 15 167 189 212 22	324 320 327 229 237 229 237 130	16 20 13 14 13 21 29 26	16 14 14 13 18 4 13	1 1 1 3	-	32 34 20 31 29 27 29 27 30 40	2 3 2 1 1		324 39 30 66 22 39 20 23 39	32 34 19 30 86 26 27 13 9	1		19 19 19 19 19 19 19 19 19 19 19 19 19 1	4 2 3 1 4 4 3 8 4 0 5 0 4 8 7 8 4 5 4 1 5 7 0 0 5 4 7 0 5 4 6 3 3 3 2 8 5 3 2 8 5 5	9 16 12 7 16 9 21	10.36 10.16 10.16 11.50 12.35 10.4 10.4 10.0
	23 24 25 26 27 28 30	80 39 24 29 26 20	52 34 20 21 17 14	28 5 4 8 9 6			75 38 23 29 26 20	1		80 39 24 29 26 20	79 39 24 29 26 20	1		27 5 4 8 9 6	47.55 61.60 44.25 53.25 50.66 50.00	35 32 19 15 10 12	$10.74 \\ 11.09 \\ 10.56 \\ 12.46 \\ 13.60 \\ 8.35 $
145	2 3 4 5 6 7 8 9 0 11	1308273866400 4466400	92245 1245 2845 28411	97 168220222 2222222222222222222222222222222		1	18 308 327 438 46 54 56 58	1 1 1		1898 282 37386 465 70	18973 44638 69738	1 1		9758210029	45.66 49.00 55.26 47.12 47.12 952.45 63.60 95.00 50.75	77502455 234556	1355500 11135500 1125500 1126091 112691 110081
	12 134 15 167 19 20	54 50 59 28 24 50 20 24 50 20 24 50 20 20 20 20 20 20 20 20 20 20 20 20 20	30 28 29 19 195 55 3	19 10 9 7 13 5 13		11	54 38 19 39 81 81 87 87 7	3	1	54 30 37 18 28 32 4 30 48	54 29 37 18 37 18 37 28 37 47	1.		19 109 97 1952 129	512,52 524,8357 518,558 518,558 558,528 57,91 522,91	26 14 26 15 12 12 24 25	10095 11497 14977 1288 1288 1288 1288

For owner - occupied dwelling units and vacant nonseasonal not dilapidated units, for rent, For owner - occupied dwelling units and vacant nonseasonal not dilapidated units, for sale only.

		A	l dwelling ar	units.by o id tenure	ccupancy		by co	welling u ndition a ing facil	nd	Occ	cupied dwe	lling un	its		ct monthly rent ⁱ		ne-dwelling- tructures
Census tract	Block				Vacant non-	Other		No	No		Persons				Average		
		Total	Owner occupied	Renter occupied	seasonal not dilap., for rent or sale	vacant and non- resident	Number reporting	private bath or dilap.	running water or dilap.	Total	Number reporting	1.51 or more	Occupied by non- white	Number reporting	monthly rent (dollars)	Number reporting	Average value (dollars)
145	21 22 23 24 26	39 8 7 25 16	26 4 20 12	13 4 2 5 4			34 8 7 24 16			39 8 7 25 16	36 8 7 25 16			1 2 M N S 4	55558 52.00 44.40 86.75	16 4 17 10	10,193 8,625 11,375 13,047 20,300
146	234 56 78 90 10	2201 341 320 11 327 890 11 30	15 2263 2203 139 21	6 83 16 9 8 4 5 10 9	1 2		229 419 328 127 119 328 119 30	21	1	21099 3399 3287 1190 30	20 30 39 39 28 17 19 30			5 8 12 14 9 8 4 5 10 9	495148 5544288 55576885 576885 4168 576840 4168 4168 466	12 18 19 16 13 14 10 8 3 13	17.983 14.327 10.842 9.968 9.423 11.000 11.000 14.833 12.115
	123 145 157 189 201 221 222	31 6 18 62 15 108 37 47	197 54 432 124 124 196	11 1 3 18 3 74 17 17	1	1 1 1	30 7 18 18 13 103 37 47	6 1 3 1 4 5 1	6 1 3 2 0 1 2 1	30 7 61 15 108 36 47	30 7 60 17 60 15 108 35 47	111		11 1 3 17 3 73 16 11	5 2.3 6 3 5.6 6 3 7.0 5 5 6.3 3 5 1.6 8 5 5.0 6 4 2.9 0	13 5 11 36 8 6 2 2 2 8	9.192 8.266 7.100 9.090 9.436 10.775 9.033 12.500 9.696
	0450789010 2222220789012	45 41 39 26 19 30 45 38 38	2757 2757 17430 2022 2022 2022	18 15 18 18 5 7 15 10 15	1		45 419 299 299 457 8 38	12	1	4096990587 34387 3587	45 409 29 19 30 44 38 37	×		18 14 12 18 15 7 15 10 15	4 2.50 51.28 60.83 6 1.61 4 7.40 4 2.42 5 8.20 4 4.10 4 4.60	19 19 19 17 8 17 4 20 18 23 18	$10.789 \\ 10.157 \\ 11.063 \\ 11.600 \\ 17.323 \\ 10.250 \\ 10.178 \\ 10.947 \\ 10.594$
	94567801044	20429 1329 13427 15753 33	13175 1175 1120 2334 2234	7354 1162 2529 119			20429 1429 1307 1555 33	3 8 1 3 1 1	3 8 8	0429742753 21321533	204 329 132 134 11 55 33	1		7354 154 22327 217	45.85 67.00 48.66 60.78 51.50 55.45 41.86 44.83 48.71	9 8 5 9 1 1 1 7 2 2 1 2 0	11.688 13.125 12.900 18.090 9.363 5.714 8.380 11.250
	45 46 47 48 51	ភ 4 4 5 ១ ខ ខ ខ	23 28 25 7 17	9 16 10 2 5			31 44 35 22	1		32 44 35 22	32 44 35 9 21	1		8 16 10 2 5	46.87 47.18 37.90 42.60	14 16 19 7 13	10742 11116 12000 8714 8769
147	1234567890 10	010 1010 1859 102 102 102 102 102 102 102 102 102 102	1024767164 12224767164	6 5 7 6 9 12 11 15 6		1 1 1	91008592 33028592 39289	1	1	2019 2075 2075 2075 2075 2075 2075 2075 2075	20 39 30 30 35 39 30 30 30 30			657 609 111 115 6	65007 59.80 59.87 455.73 46.57 43.55 47.33 47.33 57.18 71.60 49.16	11 18 19 20 10 22 17 20 17	10,909 10,688 11,315 10,500 9,720 10,318 14,911 13,000 14,000
	11	13	12	1 2			13 14	1		13 14	13 14	5		3		12 8	15400 11812
	14 15 16 17 18 19 20 21	2 4 9 7 4 15 15 15	4 76 48 13 8	2 1 3 2 7			4 97 4 11 15 15	1. 1	1	4 9 7 11 15 15	4 9 7 4 11 15 15			2 3 2 7	35.33 36.42	4 6 5 4 5 11 4	$ \begin{array}{r} 11.750\\ 11.333\\ 10.600\\ 11.000\\ 9.340\\ 9.309\\ 10.375\\ \end{array} $
	899400888888888888888888888888888888888	1209001048 220901048 201048	1 8 9 9 8 2 0 6 3 5 1 8 2 0 6 3 5	4 1 7 6 21	1	1 1 1	12209681 1109681 222168 140 78	1 4 1 3	1	12 12 10 25 28 28 28 16 76	12 12 10 25 28 20 16 76			4 1 5 1 2 2	36.75 45.83 57.60 45.31	7 8 9 14 21 19 16 42	9.714 9.312 10.500 10.000 8.528 8.376 9.373 9.137 10.854
	33 34	8 8	4	1		1.	6	2	1	5	5			1		3	9166

For renter - occupied dwelling units and vacant nonseasonal not dilapidated units for rent. For owner - occupied dwelling units and vacant nonseasonal not dilapidated units for sale only.

Table 3.-CHARACTERISTICS OF HOUSING FOR CENSUS TRACTS, BY BLOCKS: 1950-Con.

14. Å

		A	ll dwelling aı	units by o 1d tenure	ccupancy		by co	welling u ndition a ing facil	ind	Oc	cupied dwo	lling un	its	Contra	ct monthly rent ¹		ne-dwellin tructures
Census	Block			T	Vacant	Other		No	No		Person roo	s per m	Desuried		Average		Avarama
tract		Total	Owner occupied	Renter	seasonal not dilap., for rent or sale	vacant and non- resident	Number reporting	private	running water or dilap.	Total	Number reporting	1.51 or more	Occupied by non- white	Number reporting	monthly rent (dollars)	Number reporting	Average value (dollars)
147	35 36 37	28 14 6	17 9 4	10 2 2	1	2	28 12 6	2	<u>1</u>	27 11 6	27 11 6	1		91 25 1	4 2.23	13 9 8	9.69 10.83
	3678901233 333344444	36 28 35 39 39 17 30	19236 19236 168	14 4 2 5 2	3 2 2 1	3 1	367 275 399 399 170	21	1	33638 3838 3660 130	33 26 37 36 16 30			15 3 2 2	62.60 69.66 50.60	14 19 38 34 89 15 87	11.11 9.51 10.78 11.32 11.25 11.03 10.56
	45 467 49 50 512 512	33 20 38 29 23 6 3	24 11 36 21 2 5 2	9 9 2 1 1 5	2 1	1.	31 20 38 29 23 6 3	2	1	330 38 28 28 28 28 30 30 30 30 30 30 30 30 30 30 30 30 30	33 20 36 28 22 6 3			9 9 1 1 1	45.33 4611	19 56 26 16 5	10.94 10.80 8.22 11.57 9.19 11.50
	53	23 36 15	14 32 15	6 4	3		23 36 15	4		20 36 15	20 36 15			6 4	4833 5025	9 28 15	1077 1125 1226
	556 569 601 603 653 65	9 19 24 37 10 15 13 3	2921564491 12221	2 11 6 6 4 2	7 1 1		9943720533 10533 11533	1 1	1	2942620433 123211143 11143	294252043 12321111 113	7		2 11 5 6 4	70.72 39.00 38.50 57.00	2 19 14 25 18 31 18 31	1259 1102 1003 1123 1030 1135 1366
	66 67 68 70 71	11 20 16 4 6	11 18 14 2 3	1 3	2 Q 2 2	1	11 20 16 4 6	1	1	11 18 14 3 6	18 14 13 6	1		1 3	35.00	11 18 13 3	1122 1144 1193 1500
148	1 2 3 4 5 6 7 8 9 0	36 37 39 40 30 40 30 30 30 30 30 30 30 30 30 30 30 30 30	5638995446 2222 122446	11 116 155 1996 104	1	1	36 37 30 40 138 30 148 340 30 30	2 1 3 2 3 6	1 1 2	36 379 434 34 304 304 30	6793484040 1334133040	2 2 1 1 1		11 16 15 20 60 10 3	51.63 50,350 44,400 44,00 54,40 42,40 42,00 42,00 45,00 45,00 45,00	17 18 19 9 19 29 29 29 29 29	1141 1308 1636 1005 716 877 1013 10500 1287
	112 123 145 117 118 223	267 264 422 336 29 19	255 1223 218 231 18 18 18 18	2 10 20 1 1 1 8 11 8 7 1	1	1	267644 2644 23265 29	5	8	2 7 6 4 4 1 8 6 5 7 6 4 4 1 8 6 5 7 6 4 4 1 8 6 5 9 1 8 1 8 18 18 18 18 18 18 18 18 18 18 1	25562411 24241 2262 2421 22659	1		1 28 18 17 10 7 7	40.62 38.44 56.71 51.80 54.37 54.71	243 81 2069 1220 19 17	10.19 8.66 8.37 8.58 127.25 11.66 12.85 11.66 12.81 10.79
-	24 25 26 27 28 29 30 31 32 3 3 3 3 3	4 19 5 17 12 20 10 8	2 19 12 11 15 15 9 4	2 4 5 6 5 1 3	1	1	2 19 16 12 20 10 8			4 19 5 17 11 20 10 7	2 19 16 11 21 20 10 7	1	1	1 4 5 6 5 4	48.25 49.60 54.00 37.80 51.25	18 411 122 93	10.86 11.00 10.66 9.70 9.80 9.26 11.66
	34 35 38 39 40 41 42 43 44	18 17 35 21 7 6 5 22 26	17 14 15 30 21 7 5 5 92 22	1 3 1 3 4		1 2 2	18 157 34 8 7 6 5 22 25	5	2	1453176526 22	18453176528 226			1 2 1 3 4	62.00 38.75	16348075570 12075570	11763 11866 11866 11165 11165 11165 11165 11165 11169 10836 10836
	456 47 48 50 51 556 59	16 123 15 26 99 48 8	12 8 10 14 18 8 8 8 2 6	3 4 3 1 2 2	1 1 1	1	16 12 13 15 26 9 9 4 8	1	1	15 12 13 14 18 9 8 4 8	20 15 12 13 14 18 5 8 8 7	1		4 3 4 3 1 1 2 2	55.00 47.00 40.00	20 1562967843	100 100 100 100 100 100 100 100 100 100

ø

Table 3.-CHARACTERISTICS OF HOUSING FOR CENSUS TRACTS, BY BLOCKS: 1950-Con.

		A		units by o d tenure	coupancy		by co	velling u ndition a ing facil	ınd	Oad	cupied dwe	lling un	its		ct monthly rent ¹		one-dwelling- tructures
Census traci	Block	Total	Owner occupied	Renter	Vacant non- seasonal not dilap.,	Other vacant and non-	Number reporting	No private bath or	No running water or	Total	Persons roor Number	n 1.51	Occupied by non- white	Number reporting	Average monthly rent	Number reporting	Average value (dollars)
					for rent or sale	resident	· · · · · · · · · · · · · · · · · · ·	dilap.	dilap.		reporting	or more	WIILE		(dollars)		(donara)
148	61 62 63 65 65	21 56 51	17 43 36	4 13 14		1	21 56 49	3	1	21 56 50	21 55 48			4 12 13 3	36.25 48.75 54.00	14 30 26	11,485 9,993 13,796
	64 65 66 67	15 6 4	3 11 5 4	54		1	8 15 6 4			8 15 5 4	8 15 5 4			3 4	52.00 42.50	1 11 5 4	9 8 3 6 9 9 0 0 9 9 5 0
149	1 2 3 4	51 55 43 57	35 37 27 29	15 18 16 28		1	49 53 41 57	7 9 11 7		50 55 43 57	49 54 37	1		14 18 15 27 36	37.07 38.33 35.86 34.03	19 24 16 10	10.105 8.762 9.206 9.250
	4 5 8 9 10 11	67 50 45 57 44 63	31 34 30 33 24 35	36 16 15 20 27		1	67 49 45 56 43 63	16 7 2 7 1 4		67 50 45 56 44 62	52 67 48 45 56 44 62	1 1 1		2 5 6 6 5 7 5 7 9 8 9 8 9 8 9 8 8	35.50 41.31 37.26 36.91 47.73 34.26	10 22 14 17 15 7	15.600 8,786 10.821 9,264 10,320 8,714
	12 13 14 15	35 223 33 43 7	26 16 24 23	9 6 8 19	1		34 16 29 39	1 3 7		35 22 32 42	35 21 30 41	3		9 1 5 19	38.55 37.20 42.05	15 13 18 7	10,466 9,623 11,138 10,142
	156 17 18 19 20 21	37 44 41 47 41	3536987 22228 2287 2357 2357 2357 2357 2357 2357 2357 235	11 21 14 15 9 14	1.	1	36 44 41 37 36	3 7 1 2 3 8	1	36 44 40 44 37 41	36 44 39 44 37 40	1		11 21 13 14 9 12	43.09 40.76 45.92 49.28 48.11 36.25	13 15 12 13 19 15	10,153 12,933 12,291 13,576 12,315 9,146
	22 23 24	44 38 41	26 27 27	18 10 14		1	4 2 3 5 3 9	5 5	1	44 37 41	4 4 3 6 3 4	1 1		18 8 14	39.27 43.87 43.00	15 16 16	8166 10743 11125
150	1234567	57 40 35	30 19 21	26 21 14 17	1		57 40 35 51	23 8 2	1	56 40 35 51	56 40 35 50 58	1		27 20 14 16	33.66 40.90 42.00 42.1	12 6 6 20	9.000 8,300 10,500 9,840
	5 6 7 8 9 10	51 59 40 40 40 45	349 399 30 30 30 30 29	2050 10 10 10 10 10 10			540 540 445 445 450	1142		59 44 40 47 40 45	58 42 40 47 40 45	102 N		100 159 150 16	38,31 36,95 39,93 41,77 38,13 56,00 43,87	17 20 19 17 9 18	8,970 9,460 8,463 10,323 8,388 9,555
	11 12 13 14	33 42 56 40	18 25 20 17	15 17 33 23		3	33 42 55 40	1 3 4 1	1	33 42 53 40	30 42 53 40	1 1		14 15 32 22	47.14 40.53 42.96 45.27	4 13 4 2	10,750 9,307 11,250
	145 145 167 18 19 20	26 45 27 25 45	175 150 200 180 30	11 14 9 7 15			245 45 25 4 45 22 4	<u>๚๛๚๚๛๛๚๛</u>		24 45 27 25 45	24357 225 25	1 3		11 13 9 7 15	41.81 36.84 39.00 50.14 36.00 42.53	2 7 19 19 14 12 19	9.357 11,573 10.078 11.785 10.791 10.052
	21 22 23 24	54 40 28 47	33 23 15 1	81 17 13 15		1	53 39 28 46	6 3 2		54 40 28 46	54 40 28 45	1		21 16 13 14	39.00 38.93 59.23 45.00	18 14 6 16	9.755 9.928 12.216 10.218
151	120	34 16 37	12	34 4 33		1	34 16 36	1 2	1	34 16 36	34 16 36	3 1		34 3 33	3 0.0 0 4 0.3 3 3 3 3 3 4 5 0 0	5	8.000
•.	11234567 12111115	16 23 30 34 37 4 51	114 140 240 10 49	5 90 10 26 1 2		1	16 23 30 34 37 4 51	2 2 2 1	1	19704641 51975	10704 10704 1077 1074 1074 1074 1074 107	2 3 1 0	-	4 9 10 25 1 2	45.00 45.44 47.44 39.30 30.72	8 9 14 14 10 3 49	11,437 11,944 11,735 11,314 11,550 10,566 10,518
÷ .	18 19 20 21	20 29 37 28	19 26 23 23	1 2 1 4 5 3	2	1	20 29 37 28	1		8 8 7 8 7 8 7 8 7 8 7 8 7 8 7 8 7 8 7 8	20 20 30 30 20 30 20 20 20 20 20 20 20 20 20 20 20 20 20	1		1 2 14 5 3	56.14 59.00	18 25 15 19	10.944 12.140 13.833 15.010
	22 23 24 25 26 27	179 255 227 22	177 22261	3 22 1	1	3 1 1 1	179 255 227 22 22			14 75 84 81 82	1775470 2022			3 2 2 1	53.00	19 57 20 20 20 20 20 20 20 20 20 20 20 20 20	14.600 12.571 12.613 12.725 12.458 11.630
	89 30 31 33 34 36	1 5 37 37 34 28	2 2 2 2 2 2 2 2 2 2 2 2 2 2 2 2 2 2 2	3 14 9 28		1	5 37 37 34 28	1 1 1	1	57 576 364 88	4 37 36 38 28	1		3 14 7 8 28	38.66 5214 47.42 46.75 54.14	14 20 22	11842 12625 9,145

For renter - occupied dwelling units and vacant nonseasonal not dilapidated units for rent. For owner - occupied dwelling units and vacant nonseasonal not dilapidated units for sale only.

Table 3.-CHARACTERISTICS OF HOUSING FOR CENSUS TRACTS, BY BLOCKS: 1950-Con.

		A	ll dwelling a	units by o nd tenure	ccupancy	,	by co	welling u indition i ing facil	and	Oc	cupied dwo	elling un	its		ect monthly rent ⁱ		one-dwelling. structures
Census tract	Block			<u> </u>	Vacant non-	Other		No	No		Person roor		[Averago		
£12(6		Total	Owner occupied	Renter occupied	seasonal not dilap., for rent or sale	l vacant and non- resident	Number reporting	private bath or dilap.	running water or dilap.	Total	Number reporting	1.51 or more	Occupied by non- white	Number reporting	monthly rent (dollars)	Number reporting	Average value (dollare)
151	37 38 39 41 42	74 55 51 3 1 51	8	74 55 51 1			74 55 51 3			74 55 51 3	74 55 51 3			74 551 51	56.05 56.30 56.25	1	
	44 45 46 47 48	51 49 23 13 23	13 15	51 49 23 8			51 49 23 10 23	1		51 49 23 13 23	51 49 23 12 23	-	1	51 49 23 7	56.27 56.44 56.86 49.71	12 10	8.025 11.650
	49 501 522 53 54 62 62 64 65	41 26 37 27 109 12 30 1 3	31 20 15 30 21 91 27	10 6 11 7 5 15 1 1		13 18 3	41 26 36 37 109 12 30 30	112 59	29	41 26 37 26 106 11 28	41 26 37 26 105 11 27	1 1 2		10 6 11 7 4 14 1	3820 4733 5572 4485 4800 5442	24 19 25 77 27 27 27	11729 12437 13822 11912 12142 11366 1050 11792
	667 68 69 71 72 73 75 75	125989999370 289999370	10 107 238 28 25 18 28 25 18	1 1 1 1 1	1	2 5 2 3 1	11598999370 1298999370			10075999369 22999369 2299	1007599936 117899936 2289	1 1 1 1	•	11111		109 175877255 272255	11.050 12067 13.142 11.284 11.284 11.248 11.259 11.480 11.480 11.773
	76 77 78 79 81 82	25 23 23 7 380	22 23 22 7 7 7	1 1 369	3	2	25 23 23 7 7 349	1 4	1 2	23 23 23 7 376	82 23 23 7 7 349	2 1 1 4		1 1 364	4 2.0 0	21 20 20 5 7 6	9.666 9.937 10.830 11.000 11.442 11.666
152	134 56890 112 12	30 163 58 116 116 110 105	24 11 10 4 12 11 13 8 7 13	65316 2321	1 1 1		30 16 13 5 17 11 15 10 10 15	1		30 13 58 115 151 9 14	306 1835 1915 194	1		65316 8881	33.33 36.60 63.33 43.83	20 7 8 4 0 11 12 7 13	12845 10842 10875 9.775 10.687 12.525 11.436 12.525 11.000 10.571 15.615
	13 14 15 17 18 20 21 22	10 18 28 17 8 15 18 15 8 3	8 15 25 14 6 10 17 8 5 3	2 2 2 2 5 1 2 1 2 1	3	1 1 2	10 18 26 13 13 13 13 5 3	1		10 15 27 16 8 15 18 10 6 3	1057 157 183 180 1063			R 2R24 11	49.25	75 193 15 15 15 15 5 5 5 5	18457 16133 15536 155498 15800 15800 14888 15000 14888 15000 26000 2666
	45 67 89 0 87 89 0 87 89 0 87 89 0 87 89 80 87 80 80 80 80 80 80 80 80 80 80 80 80 80	2 3 15 16 4 3 1 6 1 0	3 12 14 23 26 6 10	3 2 1 1	. 3	1.	3 15 16 24 31 6 10	1	1	3 15 16 24 27 6 10	3 15 16 24 27 6			3 2 1 1	5 3.3 3	30 103 203 203 203 5	13333 15700 14346 14847 14804 16400
153	38	17	4	8			6	2	1 1	6	10 6	1		8		103	9,400 9,166
	2 3 4 5 6	17 41 40 35 1 17	28 28 22 13	3 13 12 12 12	1		17 41 40 35 17	2 1		16 41 40 34	16 41 40 34	1 2		4 12 11 11	73.75 4916 45.54 51.72	12 19 22 18	10233 9194 10159 9822
	7 8 9 10	41 48 43 33	25 33 26 21	16 15 17 12			39 48 43 32	1 1 4		17 41 48 43 33	17 40 45 42 33	1		4 12 13 16 12	32.50 44.50 52.15 42.50 39.08	7 9 18 13 7	15,571 14,200 12,755 11,961 11,571
	112 123 145 17 17	4 3 1 2 4 0 2 8 3 2 3 1 3 3 pied dwelli	27 28 23 23 24 20 22	16 4 12 5 8 10 11		1	43 12 40 28 32 31 31	3 1 2		43 12 40 28 32 30 33	42 129 28 30 30 30 30	1		14 4 10 5 7 10 11	40.28 52.75 47.10 40.00 38.57 68.50 55.63	15 81 18 19 11 12	11.666 11.500 9.904 10.766 10.473 10.954 14.583

For owner - occupied dwelling units and vacant nonseasonal not dilapidated units, for sale only.

Table 3.-CHARACTERISTICS OF HOUSING FOR CENSUS TRACTS, BY BLOCKS: 1950-Con.

		. A	ll dwelling an	units by o id tenure	ccupancy		All dy by ec plumb	welling u ndition a ing facili	nits und ities	Oce	cupied dwe	lling un	its		et monthly ent ⁱ		ne-dwelling tructures
Census traci	Block	Total	Owner occupied	Renter occupied	Vacant non- seasonal not dilap., for rent or sale	Other vacant and non- resident	Number reporting	No private bath or dilap.	No running water or dilap,	Total	Persons roor Number reporting	1,51 or more	Occupied by non- white	Number reporting	Average monthly rent (dollars)	Number reporting	Average value (dollars)
153	1890 1890 223 234	43750 43750 438 1	2597 297 222 22 22 23 2 2 2 2 2 3 3	14 8 12 11 66	1 2 1		39 35 33 40 34 80	1		39 375 38 34 79	39 36 34 38 34 79	1		14 8 7 12 11 63	5328 5062 5185 4808 3418 3353	14 19 21 17 16 12	1382 1286 1130 1221 1043 11043
	25 26 27	1 5 6 5	2 5 4	3 1 1			5 6 5	4	3	5 6 5	565			2 1 1		1 5 4	9.70 12.25
•	8011234567 273737357	11 26 17 27 87 14 17 24	7 17 10 18 75 13 16 84	7 6 9 8 1	41	1	964 1778 11774 11743 23	1		7 24 167 83 17 24	74 24 16 82 13 17 24	1		6 5 7 6 1	4 516 4 880 5 714 6 6.6 6	11 13 2 4 9 1	11.92 12.76 12.87 12.82
	3 90 44 45 56 8 46 8	24 327 167 167 1822	13 21 23 23 11 13 7 9 18	7 8 3 2 3 5 4	1	3	23 24 32 116 7 128 23		· ·	20 24 31 26 136 16 7 14 22	20 24 31 26 13 16 7 22	1 1 1	с. 	7 3 8 3 2 3 5 4	51.00 86.33 52.50 51.66 47.33 48.40 43.50	11 14 13 21 1 9 13	15,59 13,11 13,50 11,94 12,33 11,25
818	13356789	1 6 7	3 6 3	1 1 1	1	1	6 7 3			4 7 4	3 7 4			1 1 1		4 4 2	13.37 14.75
	8 9 10 13	4 1 16 37 76 2	11 24 50	5 13 24	ľ	1	16 37 76	5 12 14	1 6 6	16 36 74	16 36 74	2		5 10 23	37,80 32,40 50,39	8 20 42	8,81 8,54 9,99
	15 16 17 18	8) 9 31 13	7 9 29 7	2	8	1	8 9 31 13			7 9 29 9	7 9 29 9			2		7 7 29 7	13,28 10,78 9,72 9,74
219	13745678901 11	311 319 326 17 188 25 7	80 115 180 15 19 15 115 115 115 115 115 115 115 11	2 1 2 1 2 2 6 3 1	1	2 11 1	300 199 316 178 187 87	12 1 3 7 5 3	4 14 2 2	3117067 227 18757 7	30 10 17 20 26 17 18 17 25 7	2 1 2 1		19 1 2 6 2 1	4421 3850	4 82 15 16 14 18 12 22 7	1087 1081 1076 1840 1084 803 691 1807 952 1100
	илсвоонам нини накам а а а	2712370283 43756883 6556	2567333 1673334 5525 55555	2 4 2 5 1 4 7 6 8	358	1 1 1	207 248 136 509 558 558	1 3 2 4 1 4 3 4	2 1 3 2 4	2 5 3 1 5 5 6 5 5 1 5 5 6 5 5 1 5 5 6 5 5 1 5 5 5 5	18 7 58 137 57 60 58 51	1 3 1		2 394 5 12 5 6 5 6	5 6.8 2 3 2.4 0 7 3.0 8 3 9.8 0 5 2.8 3 4 9.8 0 4 9.3 3	20 26 26 11 36 45 47 47 44	8.16 9.78 10.84 10.18 10.31 10.92 10.64 9.55 9,23
	8888890 88889 8889 8889 889 889 889 889	5 2 2 2 2 2 2 2 2 2 2 2 5 2 2 2 2 5 2 2 2 5 2 2 5 2 2 5 2 2 5 2 2 5 2 2 5 2 2 5 2 5 2 5 2 5 2 5 2 5 2 5 2 5 2 5 5 2 5	72 21 59 18 14 15 14 8	0 0 0 0 0 0 0 0 0 0 0 0 0 0 0 0 0 0 0	1 1 1	3 1 2 1 1	85 88 684 28 18 19 13	6 1 1 1 1	3	81 2783 279 1194 5	81 27 68 23 17 19 12 5	1 1		9 5 10 5 8 1 5 3 1	5 5.1 1 4 0.8 0 3 6.5 0 5 2.6 0 5 2.8 7 4 0.4 0 4 4.6 6	63 15 47 16 11 13 10 6 4	10.26 14.14 9.66 11.50 11.84 10.57 9.58 10.18 11.25
	34 36 42 43 44	5 88 26 9 8	4 67 19 7 4	1 21 7 2 4			87 26 9 7	63 5 2 1	8 3 1 1	88 26 9 8	88 26 9 8	7		1 21 7 2 3	7 6.8 5 4 7.0 0 4 5.3 3	19 7 2	8.54 8.42
220	1 2 3 4	18 22 83 86	11 18 62 64	7 2 19 19	1	2 1 3	17 22 83 85	5 9 26	3 4 16	18 20 81 83	18 20 81 83	1 1 1	1	7 2 19 19	4 4.1 4 5 5.6 8 3 3.6 3	7 16 47 55	9,14 8,26 9,21 8,05

¹For renter - occupied dwelling units and vacant nonseasonal not dilapidated units, for rent. ³For owner - occupied dwelling units and vacant nonseasonal not dilapidated units, for sale only.

Table 3.-CHARACTERISTICS OF HOUSING FOR CENSUS TRACTS, BY BLOCKS: 1950-Con.

		A		units by ound tenure		1	All du by co plumb	velling u ndition a ing facil	nits and ities	Oc	upied dwe		its 1	Contra	ct monthly rent ¹	Value [*] of c unit s	no-dwelling. tructures
Census tract	Block	Total	Owner	Renter	Vacant non- seasonal not	Other vacant and	Number	No private	No running water	Total	Personi roor	m T	Occupied by non-		Average monthly	Number	Average value
		1011	occupied	recupied	dilap.,	non- resident	reporting	bath or dilap.	or dilap.		Number reporting	1.51 or more	white	reporting	rent (dollars)	reporting	(dollars)
220	5 6 8 9 1 1 1 2 1 3	12 14 17 28 6 13 1 27 1	10 2 4 4 6 8 95	2 12 12 24 24 21 4 144	R	1 30	11 14 17 26 20 13 268	2 1 101	1 95	124 146 26 128 12 239	124 1468 212 237 237	1	4	2 12 12 24 20 4 143	31.75 89.33 30.12 33.85 44.75 36.19	9 1 3 4 6 7 89	6.777 8.000 9.000 1.3.583 9.757 10.707
221	1 2 3 4 5 6 7 8 9 1 0	4 115 80 164 3 11	4 10 13 8 18 16 3 1	1 2 2 1 1	1		4 10 15 8 20 16 4 3	1 1 1 8	1	4 15 80 16 80 16 80	4 11 15 80 16 8			1 2 2 1 1		4 10 12 8 18 16 2	9750 10000 10750 10100 11686 11631
	11 16 17 18 19 23 24 30 31	6 13 4 6 3 5 1 1 1	3 4 6 3 1	2 1 3		1	6 3 4 6 3 3	1	1	5 34633 3	5 3 4 6 3 3 3			2 1 2		1 2 4 5 1	10625 13000
	37 37 39 40 43 49 51 52 52	1522111 122	5				5			5	5					5	12700
	53 54 555 58 65 65 67 68 69	3 1 2 2 6 2 1 1 1 1 1	5	1			3 6	1		3 6	3	ı		1		1	16750
	70 71 76 78 80 81 83 83 84	221241NN21	3 3 8	1			4 3 3	1		4 3 3	4 3 3			1		2 3 1	7.500
	85 86 87 88	5 5 1 3	5 4 1	1 2			5 5 3	1 2	1	5 5 3	5 5 3			1		4	9.62
222	2 3 4 5 6 7 8 9 10 11	5 26530 197 170 177 15	5 21 5 13 20 14 16 53 9	15	5 5 1 1 1	1	5 26 53 20 19 70 14	16	11	5 21 5 13 20 14 16 68 13	5 21 53 25 130 14 16 8 13	6		1	38.53	5 35 100 105 107 107 107	1 1 4 2 0 1 1 9 4 2 1 1 9 4 0 1 1 9 6 0 7 1 1 9 8 0 1 2 9 5 1 9
	125 15 19 20 23 23	11 3 1 1 8 6 37	6	3			2	8	2	3	3	1		3	36.66	8	12.812
	24 25 26 27 27 miter - occup	9	4 36 6 7	2	1	1	8 6 37 9 8	4 3 5 4	2 1 2 2	8 6 36 7 9	8 6 36 7 8	:		2 2 1 2		6 3 3 7 5 4	7.33 7.66 10.90 7.20 6.45

For renter - occupied dwelling units and vacant nonseasonal not dilapidated units for rent. For owner - occupied dwelling units and vacant nonseasonal not dilapidated units, for sale only.

•

Table 3.-CHARACTERISTICS OF HOUSING FOR CENSUS TRACTS, BY BLOCKS: 1950-Con.

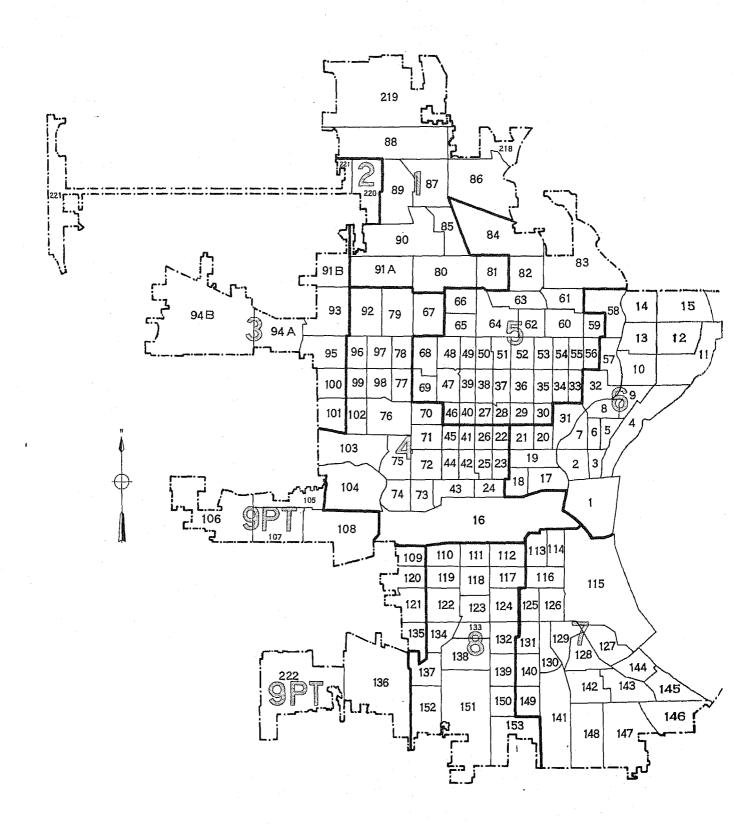
		A	ll dwelling an	units.by od d tenure	cupaņcy		by co	velling u ndition s ing facil	ind	Oco	upied dwel	ling un	its		ct monthly rent ⁱ		me-dwelling- tructures
Census tract	Block				Vacant non- seasonal	Other vacant		No	No		Persons roon		Occupied		Average		Average
		Total	Owner occupied	nenter	dilap., for rent or sale	and non- resident	Number reporting	private bath or dilap.	water or dilap.	Total	Number reporting	1,51 or more	Occupied by non- white	Number reporting	monthly rent (dollars)	Number reporting	value (dollars)
222	28 29 30 31	17 10 10 2	11 9 9	6 1 1			17 10 9	5 1	.4	17 10 10	15 10 10	1		5 1 1	4 8.8 0	7 8 8	8,142 9,150 10,425
	12234 334 356 37	15 5 17 12 4 12	15 4 13 10 3 10	1 4 3 2		1.	15 5 17 12 4 12	6 8 1 6	4 5 1 2	15 5 17 12 3 12	15 17 12 12 12	1 2 1	1	1 4 1 3	5 3.2 5	15 3 8 9 3 8	11.653 9.000 5.750 5.855 8.166 8.612
	38 39 40 41 43 45	10 15 9 20 7 4 3	10 103 56 64 86	5 1 4 3 1	- -	1	10 15 9 20 7 4 3	3 4 1 7 5 8	2 1 4 3 2	10 15 49 19 7 42	10 14 9 17 7 4 8 6	1 1 1 2		5 1 4 2 1	51.00 29.75	10 8 2 10 5 4 2	7.630 9.250 4.866 9.110 6.040 5.625
	46 47	6 8	6 7	1			6 8			6 8	6 8	1		1	r m	6 7	9,916 9,400
	48 49 50 51 52	5 16 21 4 14	3 13 14 4 13	8 3 7 1			5 16 17 4 14	37	3 4	5 16 21 4 14	5 16 18 4 14			2 3 7 1	3 3.3 3 5 7.2 8	1 12 10 4 13	11541 10630 12975 12292

For renter - occupied dwelling units and vacant nonseasonal not dilapidated units for rent. For owner - occupied dwelling units and vacant nonseasonal not dilapidated units for sale only.

PO 200

MILWAUKEE, WISCONSIN, BY CENSUS TRACTS: 1950

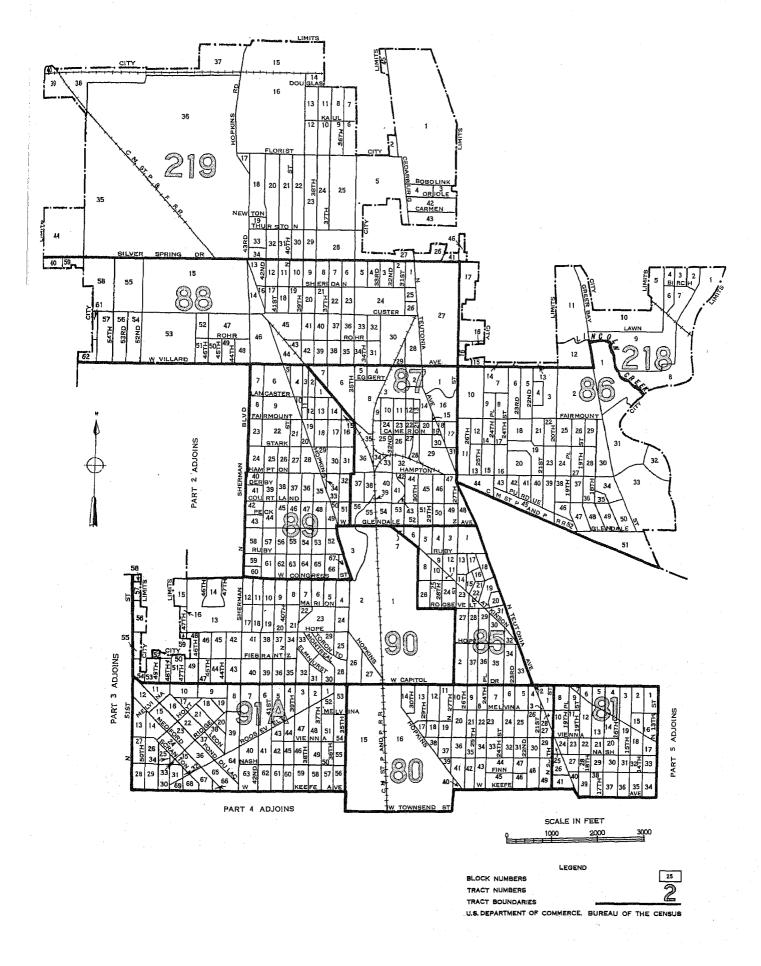
KEY MAP



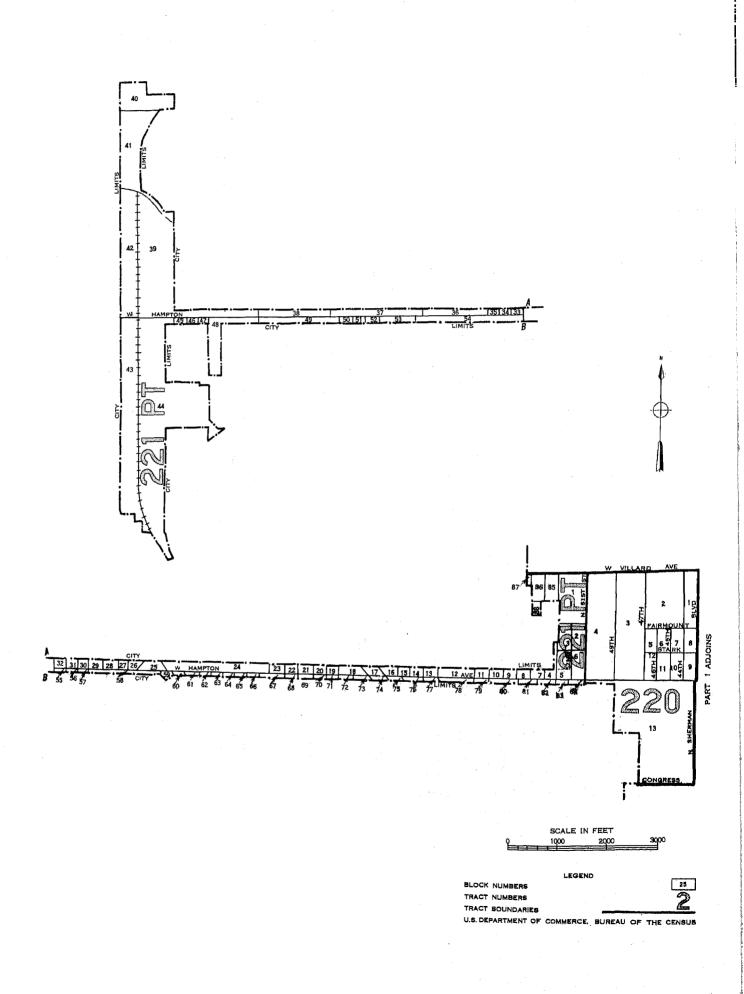
LEGEND TRACT NUMBER PART NUMBER

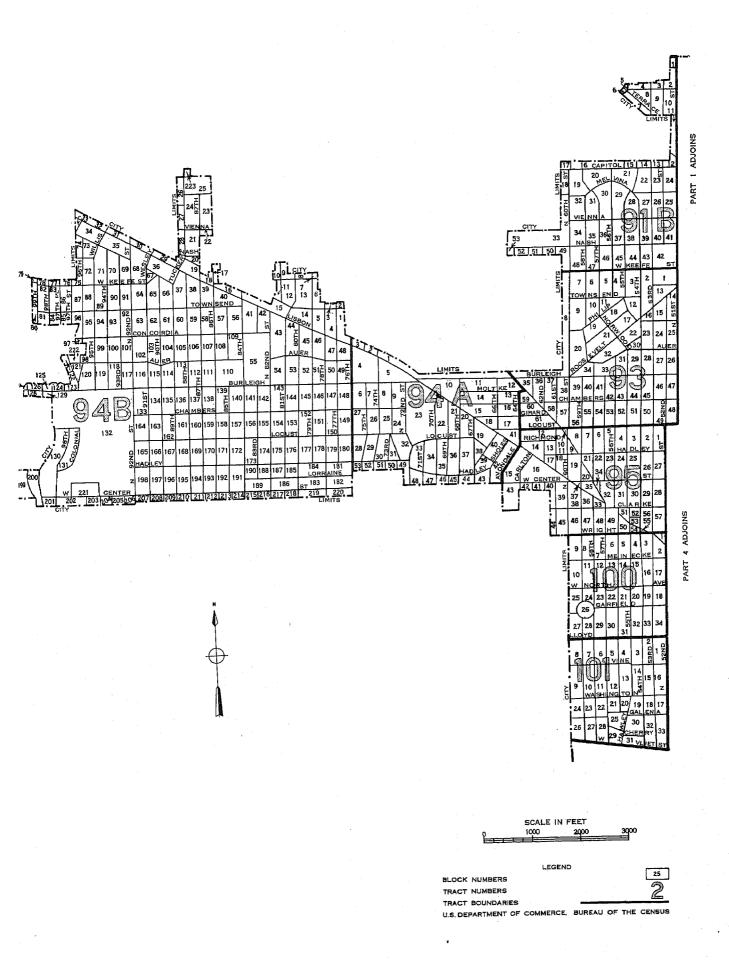
9 ¶

PART I OF 9 PARTS

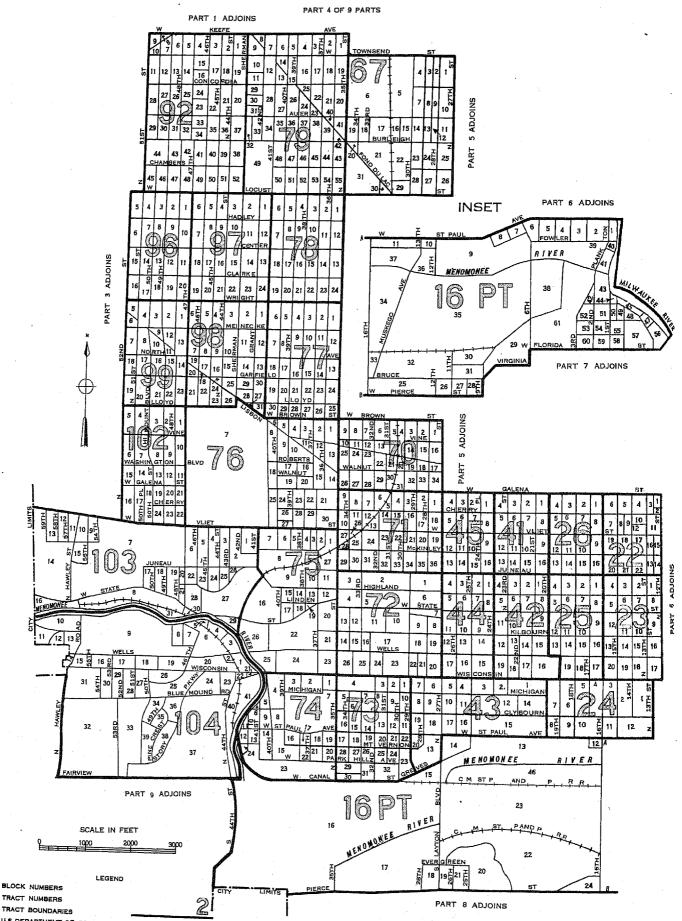


PART 2 OF 9 PARTS



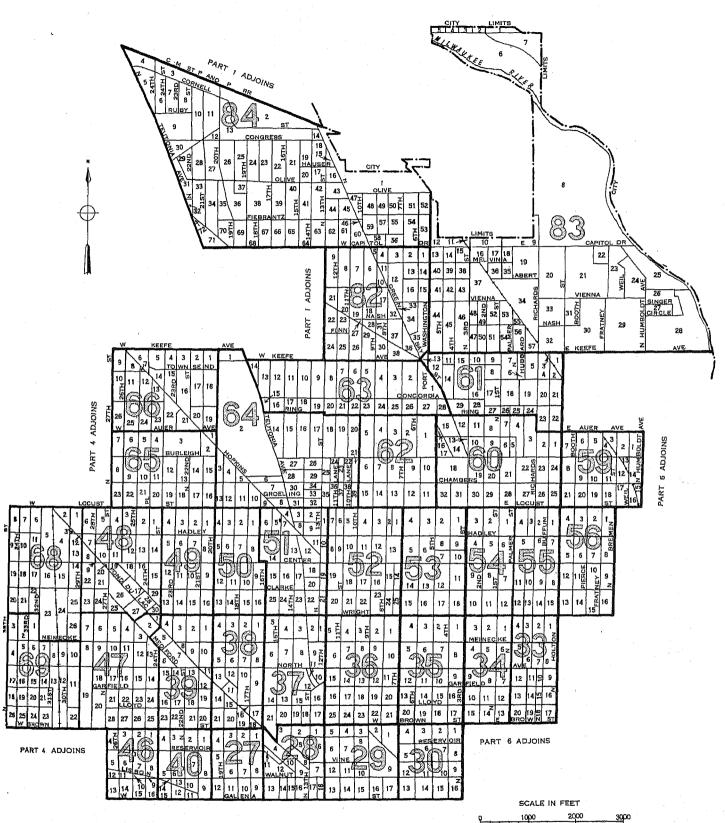


PART 3 OF 9 PARTS



U.S. DEPARTMENT OF COMMERCE, BUREAU OF THE CENSUS

PART 5 OF 9 PARTS



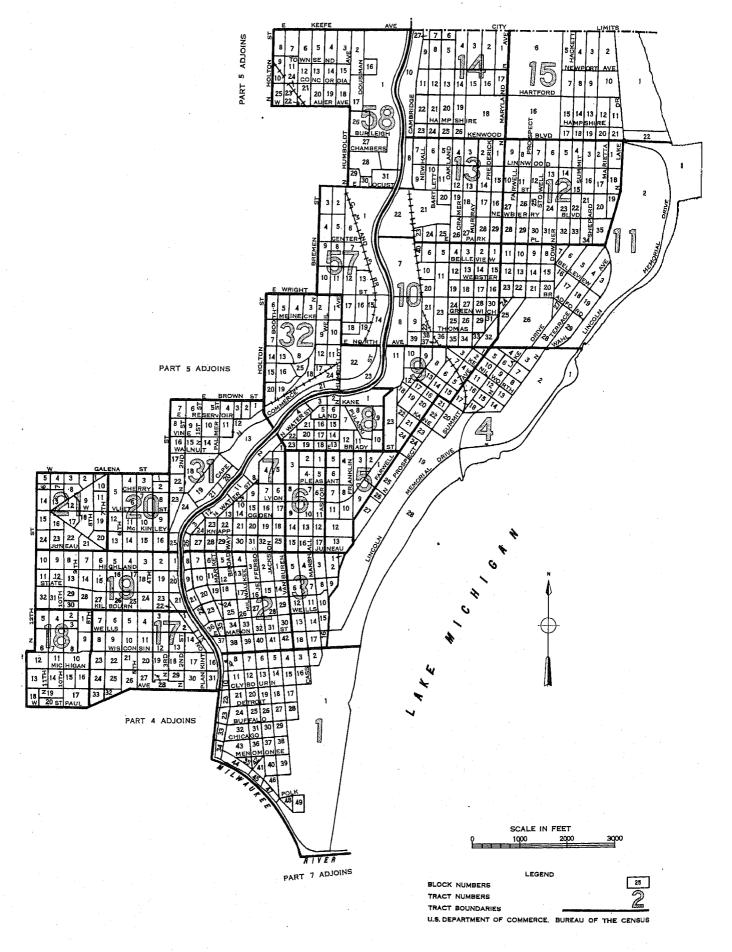
LEGEND BLOCK NUMBERS

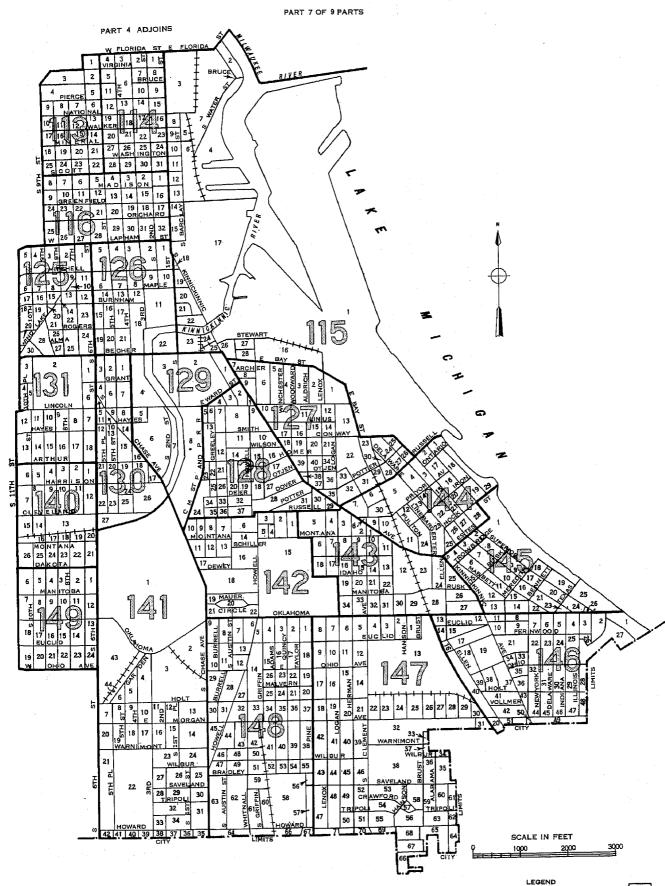
TRACT NUMBERS

25

TRACT BOUNDARIES U.S. DEPARTMENT OF COMMERCE, BUREAU OF THE CENSUS







2 TRACT BOUNDARIES U.S. DEPARTMENT OF COMMERCE, BUREAU OF THE CENSUS

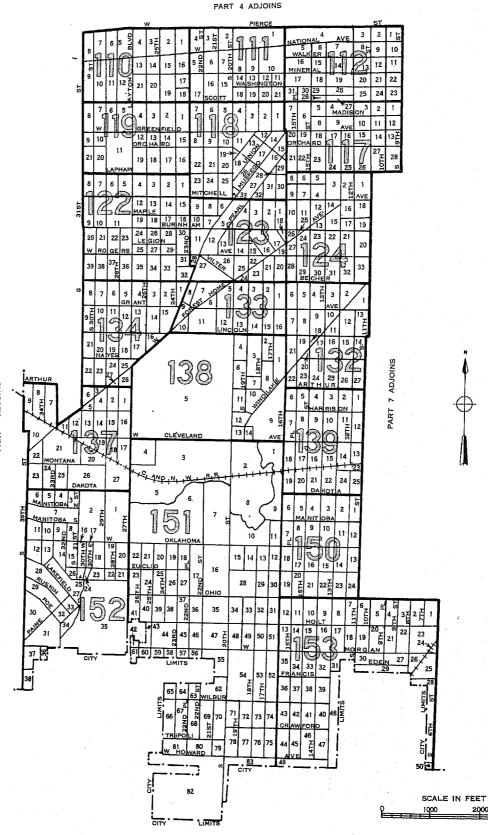
BLOCK NUMBERS

TRACT NUMBERS

25

PART 8 ADJOINS

PART 8 OF 9 PARTS



PART 9 ADJOINS

LEGEND

BLOCK NUMBERS

TRACT NUMBERS

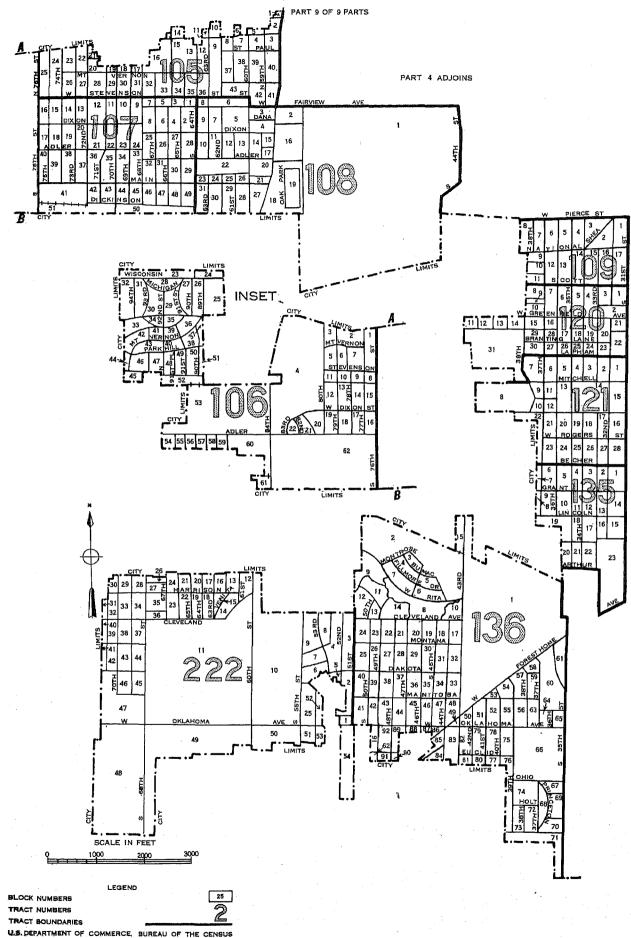
TRACT BOUNDARIES

2000

25 2

3000

U.S. DEPARTMENT OF COMMERCE, BUREAU OF THE CENSUS



PART 8 ADJOINS