
1950 UNITED STATES CENSUS OF HOUSING

U.S. DEPARTMENT OF COMMERCE - BUREAU OF THE CENSUS



SIOUX CITY, IOWA STATISTICS

U. S. CENSUS OF HOUSING: 1950

Volume

- I General Characteristics
- II Nonfarm Housing Characteristics
- III Farm Housing Characteristics
- IV Residential Financing
- V Block Statistics

Housing statistics for census tracts are to be included in the Population reports on census tracts.

U. S. CENSUS OF POPULATION: 1950

Volume

- I Number of Inhabitants
- II Characteristics of the Population

Succeeding volumes will cover the following subjects:

Census Tracts, Nativity and Parentage, Nonwhite Population by Race, Persons of Spanish Surname, Institutional Population, Differential Fertility, Labor Force Characteristics, Occupation, Industry, Income, Internal Migration, Education, Characteristics of Families and Households.

UNITED STATES CENSUS of HOUSING: 1950
U.S. DEPARTMENT OF COMMERCE
CHARLES SAWYER, Secretary

BUREAU OF THE CENSUS
ROY V. PEEL, Director



BLOCK STATISTICS


SIOUX CITY

Prepared under the supervision of Howard G. Brunsman, Chief Population and Housing Division

1950 HOUSING CENSUS REPORT
VOLUME V, PART 180

UNITED STATES GOVERNMENT PRINTING OFFICE 1951

BLOCKS





BUREAU OF THE CENSUS

ROY V. PEEL, Director

A. Ross Eckler, Deputy Director
Howard C. Grieves, Assistant Director
Conrad Taeuber, Assistant Director
Morris H. Hansen, Assistant Director for Statistical Standards
Robert Y. Phillips, Assistant Director for Operations
Calvert L. Dedrick, Coordinator, International Statistics
Frank R. Wilson, Information Assistant to the Director

Population and Housing Division-

HOWARD G. BRUNSMAN, Chief
WAYNE F. DAUGHERTY, Assistant Chief for Housing
ROBERT B. VOIGHT, Assistant Chief for Operations
HENRY S. SHRYOCK, Jr., Assistant Chief for Population
EDWIN D. GOLDFIELD, Program Coordinator

Quality and Equipment Statistics—Robert C. Hamer, Chief Inventory Statistics—Carl A. S. Coan, Chief Developmental Programs—J. Hugh Rose, Chief Residential Financing—Junia H. Honnold, Chief Territories and Possessions—Joel Williams, Chief Statistical Sampling—Joseph Steinberg, Chief Statistical Procedure—Morton A. Meyer, Chief Processing Operations—Milton D, Lieberman, Chief

Administrative Service Division—Walter L. Kehres, Chief Agriculture Division—Ray Hurley, Chief Budget Officer—Charles H. Alexander Business Division—Harvey Kailin, Acting Chief Field Division—Lowell T. Galt, Chief Foreign Trade Division—J. Edward Ely, Chief Geography Division—Clarence E. Batschelet, Chief Governments Division—Allen D. Manvel, Chief Industry Division—Maxwell R. Conklin, Chief Machine Tabulation Division—C. F. Van Aken, Chief Personnel Division—Helen D. Almon, Chief

SUGGESTED IDENTIFICATION

U. S. Bureau of the Census. U. S. Census of Housing: 1950. Vol. V, Block Statistics, Part 180, U. S. Government Printing Office, Washington, D. C., 1952.

For sale by the Superintendent of Documents, U. S. Government Printing Office, Washington 25, D. C., or any of the Field Offices of the Department of Commerce - Price 20 cents

PREFACE

This report presents statistics on characteristics of dwelling units by blocks for the city. The tabulations are based on data from the 1950 Census of Housing, taken as of April 1, 1950. Authorization for the 1950 Census of Housing as part of the Seventeenth Decennial Census was provided by the Housing Act of 1949, approved July 15, 1949.

The major portion of the information compiled from the 1950 Census of Housing appears in Volume I, General Characteristics; Volume II, Nonfarm Housing Characteristics; Volume IV, Residential Financing; and Volume V, Block Statistics. Volume V consists of separate reports, issued as bulletins for each of the 209 cities which in 1940 or in a subsequent census had a population of 50,000 or more. These reports will not be bound into a single publication.

The subjects covered in both the 1950 and 1940 reports on characteristics of dwelling units by blocks are substantially similar.

This report was prepared under the direction of Howard G. Brunsman, Chief, Population and Housing Division, and Wayne F. Daugherty, Assistant Chief for Housing. Robert C. Hamer, Chief, Quality and Equipment Statistics Section, was in charge of coordinating the content and the format of the report with assistance from Carl A. S. Coan, Chief, Inventory Statistics Section; Floyd D. McNaughton, Chief, Equipment and Facilities Unit; Beulah Washabaugh, Chief, Tenure and Vacancy Unit; and Walter A. Hines. The compilation of the statistics was under the supervision of Robert B. Voight, Assistant Chief for Operations.

The collection of the information on which these statistics are based was under the supervision of Lowell T. Galt, Chief, Field Division. The geographic work, including the assignment of all block numbers and the preparation of maps, was under the supervision of Clarence E. Batschelet, Chief, Geography Division. The data were tabulated under the supervision of C. F. Van Aken, Chief, Machine Tabulation Division.

January 1952.

CONTENTS

INTRODUCTION

General	1 1 1 1 2	efinitions and explanations—Continued Persons per room Color of occupants Contract monthly rent Value of one-dwelling-unit structures Number reporting Block identification	. 2 . 2 . 2
Table 1.—Characteristics of housing for the city: 1950 Table 2.—Characteristics of housing by wards: 1950 Table 3.—Characteristics of housing for block areas, by blocks: 1950			

Map of city, by blocks, appears following last page of tables.

VI

BLOCK STATISTICS

INTRODUCTION

GENERAL

Volume V of the Reports on Housing consists of a separate report for each of the 200 cities which in 1940 or in a subsequent census prior to 1950, had a population of 50,000 or more. Each report presents for the city, by blocks, tabulations for a limited number of subjects obtained in the Census of Housing. The subjects in these reports are similar to those in the block statistics supplements to Volume I of the reports of the 1940 Census of Housing. The subjects in this report present the number of dwelling units classified by occupancy and tenure, condition and plumbing facilities, persons per room, color of occupants, average contract monthly rent of renter-occupied and selected vacant units, and the average value of one-dwelling-unit owner-occupied and selected vacant structures. In table 1, the statistics for these subjects are summarized for the city. Table 2 of the standard series is omitted, as this city was not reported by wards or tracts. In table 3, the data are presented by blocks within block areas. Maps identifying the location of each block and the block area boundaries are a part of this report.

Related reports.—Related statistics for this city are contained in the Reports on Housing, Volume I, General Characteristics; and in the Reports on Population, Volume I, Number of Inhabitants, and Volume II, Characteristics of the Population.

The Reports on Housing for each State in Volume I present data on the characteristics of dwelling units for the State by residence (urban, rural nonfarm, and rural farm), for standard metropolitan areas, urbanized areas, counties, for urban places, places of 1,000 to 2,500 inhabitants, and rural-nonfarm and rural-farm dwelling units for each county. Each report includes the following subjects: occupancy, tenure, race of occupants, type of structure, year built, condition and plumbing facilities, water supply, toilet and bathing facilities, number of rooms, number of persons, persons per room, electric lighting, heating equipment, heating and cooking fuels, refrigeration equipment, kitchen sink, radio, television, and, for nonfarm units, the contract monthly rent, gross monthly rent, and value of one-dwelling-unit structures.

Volume I of the Reports on Population shows the 1950 population of each county and of each minor civil division within the county. It also contains figures for each incorporated place, for each unincorporated place with 1,000 or more inhabitants, and for incorporated places of 5,000 or more by wards. A special series of tables presents data for each urbanized area giving the incorporated places and portions of minor civil divisions within it.

Volume II of the 1950 Population Reports contains statistics on the general characteristics of the population. Chapter A of this volume repeats the figures on number of inhabitants as shown in Volume I; Chapter B presents demographic, economic, and social characteristics of the population; and Chapter C gives more detailed cross-classifications for States and large cities and standard metropolitan areas.

Use of data.—The tabulation of housing characteristics for areas as small as city blocks provides descriptive material of considerable value for technical studies of housing in the city. The statistics will be useful in compiling totals for special types

of areas that may be defined to meet the requirements of individual investigators. Users of the data should bear in mind that in practically all cases the data for a given block represent the work of only one enumerator. Consequently, housing characteristics for blocks are subject to a wider margin of error than is to be expected in the figures for tracts or wards which represent returns made by a number of enumerators. Misinterpretation of instructions by one enumerator may cause a significant bias in the statistics for a block even though it may have a negligible effect upon the figures for larger areas. In particular, the enumeration of "condition" depended to a considerable extent upon the judgment of the individual enumerator. Also, failure to indicate the correct block number for a significant number of dwelling units may introduce errors into the block data.

Comparability with 1940 Housing Census data.—In the 1940 Census of Housing, reports entitled "Block Statistics" were issued as supplements to the first series of Housing bulletins. These supplements consisted of separate reports for each of the 191 cities which had 50,000 inhabitants or more in 1930.

In the 1950 reports, the block numbers used are different, in most cases, from those used in the 1940 reports. Therefore, to compare 1940 and 1950 data for a given block, it is necessary to locate the block on the maps to obtain the corresponding 1940 and 1950 block numbers.

The subjects in both the 1940 and 1950 reports are substantially similar. However, data on number of structures, year built, and mortgage status have been omitted from the 1950 report. Furthermore, in the 1940 reports average contract or estimated monthly rent was reported for all dwelling units while in 1950 average contract monthly rent is reported for some, and average value for other, dwelling units.

DEFINITIONS AND EXPLANATIONS

More detailed and complete definitions are presented in Volume I of the Housing Reports.

Dwelling unit.—In general, a dwelling unit is a group of rooms or a single room, occupied or intended for occupancy as separate living quarters, by a family or other group of persons living together or by a person living alone,

A group of rooms, occupied or intended for occupancy as separate living quarters, is a dwelling unit if it has separate cooking equipment or a separate entrance. A single room, occupied or intended for occupancy as separate living quarters, is a dwelling unit if it has separate cooking equipment or if it constitutes the only living quarters in the structure. Also, each apartment in a regular apartment house is a dwelling unit even though it may not have separate cooking equipment. Excluded from the dwelling unit count are large rooming houses, institutions, dormitories, and transient hotels and tourist courts.

In the 1940 Census, a dwelling unit was defined as the living quarters occupied or intended for occupancy by one household. A household consisted of a family or other group of persons living together with common housekeeping arrangements, or a person living entirely alone. However, the enumerator was not explicitly

instructed to define rooms as dwelling units on the basis of cooking equipment or separate entrance.

The number of dwelling units in the 1950 Census may be regarded as comparable with the number of dwelling units in the 1940 Census. Some living quarters may have been classified as separate dwelling units in the one census and not in the other. Further, in the 1950 Census, living quarters with five or more lodgers were not tabulated as dwelling units; generally, such quarters were included in the 1940 dwelling unit count. However, the net effect of these changes is probably small.

Occupancy and tenure.—Dwelling units are classified by occupancy and tenure into four groups: owner-occupied; renter-occupied; vacant nonseasonal not dilapidated, for rent or sale; and other vacant and nonresident. A dwelling unit is classified as owner-occupied if it was owned wholly or in part by the head of the household or by some related member of his family living in the dwelling unit. All other occupied units are classified as renter-occupied whether or not cash rent was actually paid for living quarters. Rent-free units and living accommodations received in payment for services performed are thus included with the renter-occupied units.

A dwelling unit is considered vacant if no persons are living in it at the time of enumeration. New units not yet occupied were enumerated as vacant dwelling units if construction had proceeded to the extent that all the exterior windows and doors were installed and final usable floors were in place. The classification "Vacant nonseasonal not dilapidated, for rent or sale" is descriptive of the vacant dwelling units reported in this classification. "Other vacant and nonresident" units include all dilapidated and seasonal vacant units as well as the not dilapidated units which were not for rent or sale.

Because of changes in enumeration procedures, the counts of total vacant units in 1940 and 1950 are not strictly comparable. In 1940, vacant units were enumerated if they were habitable; units uninhabitable and beyond repair were excluded from the enumeration. In 1950, units were included regardless of condition if they were intended for occupancy as living quarters. Therefore, no comparison should be made between the data on "vacant nonseasonal not dilapidated, for rent or sale" units from the 1950 Census and data in the 1940 Census reports.

In both censuses, dwelling units occupied entirely by nonresidents were included with vacant units not for rent or sale. Trailers, tents, houseboats, and railroad cars which were vacant were excluded from the dwelling unit inventory in both 1950 and 1940.

Condition and plumbing facilities.—Data on condition of a dwelling unit are shown in combination with data for selected plumbing facilities and are, therefore, limited to units for which both condition and plumbing facilities are reported. Plumbing facilities include water supply, toilet facilities, and bathing facilities.

The category "with private bath" includes those dwelling units reported with both a flush toilet and a bathtub or shower inside the structure for the exclusive use of the occupants of the unit. The category "no private bath" includes those dwelling units not having private flush toilet or not having private bathing facilities. The "no running water" category includes units with only piped running water outside the structure or with only other sources such as a hand pump.

A dwelling unit is "dilapidated" when it is run-down or neglected, or is of inadequate original construction, so that it does not provide adequate shelter or protection against the elements or it endangers the safety of the occupants.

Persons per room.—The number of persons per room has been computed for each occupied dwelling unit by dividing the number of persons in the dwelling unit by the number of rooms in the dwelling unit. All persons enumerated in the Population Census as members of the household (including lodgers, servants, and

other nonrelated persons) are counted in determining the number of persons that occupy the dwelling unit. The number of rooms in the dwelling unit includes all rooms available for living quarters throughout the year. Not counted as rooms are bathrooms, closets, pantries, halls, screened porches, and unfinished rooms in the basement and attic.

Color of occupants.—Occupied dwelling units are classified by color of head of household according to the definition used in the 1950 Census of Population. The group designated as "non-white" consists of Negroes, Indians, Japanese, Chinese, and other nonwhite races. Persons who are not definitely Indian or of other nonwhite race are classified as white.

Contract monthly rent.—Contract monthly rent is the rent, at the time of enumeration, contracted for by the renter regardless of whether it includes furniture, heating fuel, electricity, cooking fuel, water, or personal services.

Monthly rent for vacant dwelling units is the amount asked for the dwelling unit at the time of enumeration. The average monthly rent relates to renter-occupied dwelling units and vacant nonseasonal not dilapidated units for rent. Dwelling units which are occupied "rent-free" are not included with the units reporting rent.

Value of one-dwelling-unit structures.—Average value is shown for owner-occupied dwelling units and vacant nonseasonal not dilapidated units which are for sale only. Value is shown only if the unit is in a one-dwelling-unit structure without business and if it is the only dwelling unit included in the property. The value represents the amount for which the owner estimates that the property, including such land as belongs with it, would sell under ordinary conditions and not at a forced sale. For vacant units, value is the sale price asked by the owner.

Number reporting.—Occupancy and tenure are reported for all dwelling units, and color of occupants is reported for all occupied units. The corresponding distributions for these subjects in table 1 are based on all dwelling units and on occupied units, respectively. For all other subjects, the distributions are based on the units for which the specific characteristics are reported, that is, the "Number reporting."

The number of dwelling units for which the enumerator obtained no report on a particular item is shown for the city totals only; however, the number "not reported" can easily be derived for each area in tables 2 and 3 by subtracting the number reporting from the total number of dwelling units (or total occupied).

Block identification.—A map or series of maps is included in this report showing block numbers for each block, letter designations for block areas, and the names of principal streets.

Blocks are identified by serial numbers, a separate series of numbers being used for each block area. Thus, the location of each block for which data are presented in table 3 may be determined by referring to the identification of the block area and block shown on the map. Similarly, data for a specific block may be located in the table by reference to the map for the identification numbers of the block area and block.

A block area is an arbitrary subdivision established to facilitate numbering blocks in groups of less than 1,000. In some cities this division was not necessary and the blocks are numbered within the city as a whole.

If no dwelling units are reported for a block, the block number is not listed in table 3, although it is shown on the map. Dwelling units for which the block number was not reported are indicated in the table by the symbol "NR." Detailed data are not shown for such dwelling units, nor for blocks containing fewer than three dwelling units. Average monthly rent is not shown when the mcnthly rent was reported for fewer than three dwelling units. Average value is not shown when the value of one-dwelling-unit properties was reported for fewer than three dwelling units. All dwelling units are included, however, in the statistics for the city.

Table 1.—CHARACTERISTICS OF HOUSING FOR THE CITY: 1950

Subject	Number	Percent	Subject	Number	Percent
OCCUPANCY AND TENURE	n in Asymo		PERSONS PER ROOM	· ·	
All dwelling units	25,917	100.0	Occupied dwelling units	25,474	
Coner occupied Renter occupied Vacant nonseasonal not dilapidated, for cent or sale Other vacant and nonresident	219	60.2 38.0 0.8 0.9	Number reporting 1.50 or less 1.51 or more Not reported.		100.0 95.5 4.5
CONDITION AND PLUMBING PACILITIES	25,917		CONTRACT MONTHLY RENT		
All dwelling units. Number reporting. With private bath, not dilapidated. No private bath, with running water, not dilapidated. No running water or dilapidated. Condition or plumbing facilities not reported.	25,462 18,727 4,967 1,768	100.0 73.5 19.5 6.9	Renter-occupied, and vacant nonseasonal not dilapidated units, for rent—Number reporting Total contract monthly rent dollars Average monthly rent dollars	9,334 348,065 37.29	***
No private bath or dilapidated	6,735	26.5	VALUE OF ONE-DWELLING-UNIT STRUCTURES	,	
COLOR OF OCCUPANTS Occupied dwelling units White Nonwhite	25,168	100.0 98.8 1.2	Owner-occupied, and vacant nonseasonal not dilapidated units, for sale only—Number reporting Total value or sale price	13,248 106,656,000 8,051	

¹ Restricted to 1-dwelling-unit properties.

(Table 2 of the standard series is omitted, as this city was not reported by wards or tracts)

HOUSING-BLOCK STATISTICS

Table 3.—CHARACTERISTICS OF HOUSING FOR BLOCK AREAS, BY BLOCKS: 1950

[Detailed statistics not shown for blocks containing fewer than 3 dwelling units, nor for dwelling units not allocated by blocks (designated by NR)]

		Al	l dwelling	units by oo	ccupancy		by co	welling undition a	ınd (Oc	upled dwe	lling uni	its	Contra	ct monthly rent ¹	Value ² of o unit at	ne-dwellin tructures
Block area	Block	Total	Owner	Renter	Vacant non- seasonal not	Other vacant and	Number	No private bath or	No running water	Total	Persons		Occupied by non-	Number reporting	Average monthly rent	Number reporting	Average value
			occupied	occupied	dilap., for rent or sale	non-	reporting	dilap.	or dilap.	.,	Number reporting	or more	white	reporting	(dollars)	reporting	(dollars)
A	2 3 4 6	12 16	9 13 52	3 3		4	12 16 70	7 30	6 15	1 2 1 6 6 7	12 16 67	2 7		3 8	46.66	13 45	10.25 11.36 12.98
	11 13 14 15	71 3 28 9	1 21 9 6	15 15 25 5		2	3 3 8 8 9	14	9	3 3 3 6	3 3 86 9	1		5	,	80 9 6	7.7 17.1 16.3
	1	29	28	1			29			2 9 6	29			1 1	at ,	28 5	17.7
	16789678912 3333344	2 2 3 4 3 8 1 1 1 2	32	8 1	1	3	43	29	22	40	40 5	1		3	<u></u> 83.33	30	5.9 6.0
	4 4 4 6 4 8 5 0 5 1	1 6 1	6				6			6	6				<u> </u>	6	84.0
	50 51 52 53 67 69	1 6 1 5 6 6 2 3 2 8	5 6 6				5 6 6			5 6 6	5 6 6			fa v		5 6 6	31.0 27.1 27.0
	67 69 71	3 8	8	1			8			8	8			1	:	8	808
	72 73 75 76	5 2 3	5 2	3 6	1		5 3 9	1	1	5 3 8	5 3 8	1		3 7	8 5.0 0 8 4.2 8	5	86.0
	77 78 79 80 91	52 39 95 16 21 1	13 13	1 1		1 2	15 16			14	14			1 1		1 9 13 13	28.1 15.3 10.8
	97 102 104 105 106	1 1 8 17 14	7 16 10 7	1 1		1	9 17	2	1	17	8 17			1 1 2		16 9	20.2 12.5 13.5
	107 108 109 110	18 12 6 3	3	1 1 10 12 5	1 1		17 14 17 12 6 3			17 12 17 12 13 13				1 1 1 1 1 6	8 5.0 0 8 5.0 0 8 1.6 6	3	12.2
	111 112 113 123 128	1 6 1 13	6				6			6						6	178
	130	11 9	12 7 8 14				12 11 9 14	-		1 2 1 1 9 1 4 1 7	11 9 14			1 1	81.25	12 7 8 14 15	113 113 134 14
	132 133 134	18 22 11	l	1		1	11			11	11			i		21	13.
	135 146 147 148	5 3 2 15	3	5		1	15		!	1 4	3	1			4 2,5 0	5 3 8	15.
	149 150 151 152 153 167	16 16 3 3	16 14 5 3	6 2 1	1	•	16	1	1	16	1 6 6 3	,	L	5 2 1	5 9.0 0		1 44
	170 171 173 175	1 1 1 5		3		1	5	3	1		4	1		,		1	
	177 179 160 182 183	1 1 3 7 10	37				37			37	3 7					37	11
	185 186 187	9 13 20	1 11	. 2	:	1	1 3 2 0	i		1 2 2	1.3	i		1 1	1	11 19	
	188 189 190 191 200 201	27 14 6	25 12 6	2		1				27	27 14 6			3	:	25 12 6	11 12 11 10

¹For renter - occupied dwelling units and vacant nonseasonal not dilapidated units for rent.

²For owner - occupied dwelling units and vacant nonseasonal not dilapidated units for sale only.

Table 3.—CHARACTERISTICS OF HOUSING FOR BLOCK AREAS, BY BLOCKS: 1950—Con.

		A)	l dwelling an	units by oc d tenure	cupancy		by co	velling u ndition a ing facili	nd	Oad	oupled dwel	ling uni	ts		ct monthly rent ¹		ne-dwelling tructures
Block area	Block	Total	Owner occupied	Renter occupied	Vacant non- seasonal not dilap., for rent or sale	Other vacant and non- resident	Number reporting	No private bath or dilap.	No running water or dilap.	Total	Persons room Number reporting	1	Occupied by non- white	Number reporting	Average monthly rent (dollars)	Number reporting	Average value (dollars)
A	200456 200456 200790 20116	122 122 2 2	15 19 18 24 4 20	3 4 3 1	1 1		1322654 19	2 1 3	1 2	122 122 554 29	102 554 19	1.		2 3 2 1	4 0.3 3	15 19 17 24 4 20	12.40 13.36 13.94 10.37 3.22 12.52 11.50
	217907822782233345	11221221236	18 20 33	3 2	3	1	18 83 36			18 23 35	10 23 35			3	5 3.6 6	18 20 31	17.86 13.05 14.78
	23789010 237823410 24410 25512	31 27 32 28 23 14 29	27 22 30 27 18 12	4 5 2 3 2	1	1 1	31 27 31 28 23 14	1 8	1	3172737 2714 14	31 27 32 27 21 14	1		3 5 8 3 1	5 0.3 3 7 9.0 0 5 4.3 3	26 22 29 24 11 11	15.44 13.80 16.03 10.14 11.40 11.63 13.85 11.93
	23 4567890125 55 55555556666 22 22222222222222	18 24 18 19 19 17 8 47 17 17	17 14 17 15 8 9 10 15 4 4 16 3	18 13 1 28 2 1	1	1	18 34 17699 1868 173			12 11 99878473	182 188998178473			1 1 1	5 8.7 5 4 3.3 3	11 11 89856463	15 7500883388150 15 75753551158 111111111111
	266780123 2666777777777777777777777777777777777	1 4 8 1 4 3 1 2 2 9 4 1	4 8 13 39 8	1 4	1	6	47 14 42 42 9	2 1 37	1 25	4 6 14 43	4 8 14 43	1 2		2	31.66	48 122 36	14.68 15.33 13.83 11.25 12.33 6.11
	2789 2779 2883 2883 2884 2889	3 1 2 1 1 2 3 2 2 16 13	3 18 12 12	4 4 1			3 21 15 13	3147	1 1 3 7	3 22 16 13	3 22 16 13	1 1 3		4 4 1	19.75 31.25		6,3 8,27 7,56 6,1
	292 294 295 295 399 3001 3001	63 4 12 23 23 29 14	38 4 2 5	1 4	3	3	624	3 3 6 1	3	60 4 3	5 9 4 3 9 11 20	1		1.	38.82 18.75	1 10 20	8 2 5 6 5 6 4 9 6 5 9 6 5 6
	303 304 306 307 308 310 311 313	20 18 26 207 27 15 26 27	20 15 24 20 27 8 12 23 3	1 1 3 2	1	1	19 185 197 28 146 25 146 25			20 16 25 27 27 8 13 26 5		2		1 1 3 2	6 6 & 6	15 20 27 8 12 3	12.06 16.19 18.45 14.79 14.81 14.40 12.33
	314 315 316 317 318 324 326 327	17 11 7 21 127 113	16 10 5 19 111 11	1 2 2 1 4	1	1	14 10 7 20 127 113	1 19	1 7	11 11 7 21 125 113	11 7 21 122	4		1 2 1 1 1 1 1 1	30.90	8 3 18	13.18 11.66 12.08 7.01 6.61 10.00

For renter - occupied dwelling units and vacant nonseasonal not dilapidated units, for rent.

For owner - occupied dwelling units and vacant nonseasonal not dilapidated units, for sale only.

HOUSING-BLOCK STATISTICS

Table 3.—CHARACTERISTICS OF HOUSING FOR BLOCK AREAS, BY BLOCKS: 1950—Con.

nesensa este en			dwelling t	units by oc		(X:50 ;) = 27 a	All dy	velling u	nits nd		oupled dwel			Contra	ot monthly	Value of or unit st	e-dwelling
Block area	Block	Total	Owner occupied	Renter occupied	Vacant non- seasonal not dilap., for rent or sale	Other vacant and non- resident	Number reporting	No private bath or dilap.	No running water or dilap.	Total	Persons room Number reporting		Occupied by non- white		Average monthly rent (dollars)	Number reporting	Average value (dollars)
A	300	9															
. •	33333578990 33333333333333333333333333333333333	2324087723 211122	2 26 110 110 18 14	1 2 4 7 9 4 9			3 19 18 15 16 23	8	2	3 20 117 223	3 4 20 18 17 17 22 23			1 1 4 4 6 8 8 9	53.00 36.75 40.66 44.68 51.88	1 15 12 6 6 17 12	1116 1425 2233 1666 1247 1600
	343	1.4 1.5	13	5 1		1	14	1	1	1 4 1 4	1 4 1 4			5 1	4640	8 12	1312
	3456789012 34499012 3555	2 4 2 3 5 5 1 1 1 8	420 234 250 110 110	1 2	1	1 1	420 37 64 110 17	2 3	1	42 20 35 64 15 10	42 20 35 64 15 10	1 3		2		42 20 35 61 15 9	1908 1825 2440 1115 1046 4.72 4.75
	354 355 356 366	2 4 3 1 1	4			2	4 3	1	1	1	4 1					1	8.00
	367 371 372 373 374 375	1 8 9 11 14 5	8' 9 11 12 4	2 1			8 9 11 14 5	1 1 1	1 1	8 9 11 14 5	8 9 11 14 5	æ		9 (4) 19 (4) 19 (4) 19 (4)	# · ·	4 6 9 10 3	4.5.0 5.8.0 5.9.0 5.8.0
· .	376 377 378	2 2	4		:	e ^{di}	4			4	4					4	5.60
	379 380 381 382 383 385 386	12 20 14 30 28	5 2 9 20 13 17	2 3 1 1 3 8		1	12 20 14 30 26	2 1		5 4 12 20 14 30 37	20		°a	117	5 4.5 4 5 3.5 7	5 29 20 13 15	117' 216' 132' 137'
	387 388 389 390 391 394	10 14 9 15 7	10 10 6 11 5 6	4 3 4			9 13 9 14 5	1 2		1 0 1 4 9 1 5 7	1 4 9 1 5			4 3 4 1	4 6.7 5 5 3.3 3 4 6,5 0	10 5 5 5 6	180 160 125 110 142 105
	396 397 399 400	1 2 6 2	5	1			6			6	6			1		5	9,2
	401 402 403 404 405 406 407 408 409 410	3 0 2 12 13 13 12 12 12 12 12 12 12 12 12 12 12 12 12	17 10 11 19 21 31 11	1 2 2 2 4 4 2 1 4		1	30 11 13 118 33 4 6	3 8		2 9 1 2 1 3 1 1 9 2 3 4 7 1 5	12 13 11 18 23			12 2 1 4 2 2 1 4	4 1.0 8	9 11 5 18 21 3	9.8: 18.3: 14.4: 14.0: 31.0: 16.2: 11.5: 7.1: 7.1:
	4112 413 414 415 416 418	9 16 6 9 5 9	В	1 1			9 1°5 5 9 5 9	1		9 1 6 6 9 5	1 6 6 9 5		2	1		5 14 5 4 4 5	5.2 7.8 7.5 4.1 4.9 5.6
	419 420 422	1 6 1	4	2		*	6	s		. 6	6		2	2		3	9.6
	4 2 3 4 2 5 6 4 2 7 6 9 6 4 2 9 0 4 3 1 2 2 4 3 2 2 2 4 3 3 2 4 3 3 2 4 3 2 4 3 3 2 4 3	11	4 8 5 6	1 2	. 1	# (P) (A) (A) (A) (A) (A) (A) (A) (A) (A) (A	3	2	1	1.0	4 4 3 8 5 6 6 8		1	1 1 2 1		4 6 5 5 5 B &	9.5 7.3 8.1 6.5 8.1
	433 434 435 436 437 438 439	10 15 73 16	15 36 11	3 5		1	1 3 9 4 1 4 7 3	3 8	'	11.	5 1 6 5 5 5 5 5 5 5 5 5 5 5 5 5 5 5 5 5	3 5 6 5	1	5 1 3 5 4	4 7,8	9 4 14 5 27	6,5 5,0 6,1 3,4,7 1,2,1 1,2,6 1,5,1

Por renter - occupied dwelling units and vacant nonseasonal not dilapidated units, for rent.

For owner - occupied dwelling units and vacant nonseasonal not dilapidated units, for sale only.

Table 3.—CHARACTERISTICS OF HOUSING FOR BLOCK AREAS, BY BLOCKS: 1950—Con.

		A	l dwelling an	units by oc d tenure	oupancy		by co	volling un ndition a ing facili	nd !	Occ	upled dwel	ling uni	ts		ot monthly rent ¹	Value* of o unit s	no-dwelling tructures
Block area	Block	Total	Owner occupied	Renter accupied	Vacant non- seasonal not dilap., for rent or sale	Other vacant and non- resident	Number reporting	No private bath or dilap.	No running water or dilap.	Total	Persons roon Number reporting		Occupied by non- white	Number reporting	Average monthly rent (dollars)	Number reporting	Average value (dollars)
A	44444444444444444444444444444444444444	900 166 184 103 15	8683033916	1325641128	1	1	9006684035 111115	3 2 4 2		9906667 1103 11034	99066674034	1		13236511 8	3 6.0 0 3 5.6 6 4 0.8 3 4 3.0 0	8 16 11 11 12 9 14	16733 9873 9867 9873 9934 9934 1177 937
	0123456789 555555555555555555555555555555555555	11179292317 12317	753327 86811	77746 24736		1	1527 1192 129 1200 17	æ æ 5		11111 12717	142792921117	1		7646 a4536	41.71 55956 43.66 44.75 44.66 41.66	43112771119	344.663 110.663 10.685 10.685 10.895 10.84
	0123455789 446666789 44664667	16 16 17 668 99 50 40 81	110 1119 4374 3390 5	566744061111	1	12	166767999 44016	235112 1	2	117666700 117689954216	117655600 117655600 117655600 117665600 117665600	2 1	1	5667296111	41.80 370.00 41.37 48.78 93.16 64.56	8797@4@905 @MMMM@	110,76 113,44 1100,76 11135,75 1135,75 1135,75
	47723 4773 4774 4776 47789	939 692 1109 757	5 2 0 4 0 8 8 6 4 6	185311111	11	2 1	938 513 1109 757	19	5	9389399756	9388399756	1 3 1		17 5 2 1 1	3 0.0 0 4 3.5 8 3 1.4 0	7294975644 44	4.0 6 3 6 8 6 8 6 8 6 8 6 8 6 8 6 8 6 8 6 8
	480 481 482 483	11 6 9 49	10 6 9 38	1 10	1		11 6 9 48	5		11 6 9 48	11 6 9 47			11	33.90	10 4 7 38	813 1012 9.70 7.87
	484 485 486 487 488 489	15 110 20 14 13	4 8 18 3	2 2 3 1 1 3		1	5 10 19 14 13	3		5 10 20 14 13	5 10 20 14 13		8	1 2 1 7 2	7 3.57	4 6 14 3 8	6,25 4,08 12,53 10,16 15,18
	491 491 494 495 496 497 499 500	100000000000000000000000000000000000000	11796786003000000000000000000000000000000000	1456394840		1	1831315878	2 4 4 7	:	111113115872	11831314872	3	1 1	12255538849	4 9.0 0 4 3.4 0 2 6.0 7 4 6.8 7 4 5.7 5 3 6.5 5	1 5	1148 9391 9391 9370 9477 1338 1833 1054
	50034 5005 50067 55006 55011	4 18 20 14 12 6 82 74 17	3 18 19 13 6 81 23 14	1 1 1 6 1 1 3 3 3 3	1		18042623775 15	1 1 2 5 1 2	1 1 3 1	4 18 20 14 13 6 22 74 16	100 4 20 1 1 2 2 3 1 6 5 1 5 1 5 1 5 1 5 1 5 1 5 1 5 1 5 1	1 1 2	1	1 1 4 5 8	1 4.50 6 2.4 6	36 116 115 82 110 113	266 888 975 731 450 1263 1263 1665 11666
	512 513 514	2 5 4 8 2	1 11	14	1		2 5 4 6	5		25 47	2 5 4 5	1		1 4 3 5	4 5.7 8 4 9.7 1	5	10.80
	515 516 517 518 519 520 521	24 15 21 17	13 17 12 22	16 24 4 12 23	1	1 1	2 5 5 1 1 1 6 3 5 1 1 2 1 2 1	2 4 4 4 3		2 4 5 1 2 1 5 4 9 0 2 0	34	1 1	3	14 4 3 11 13	5 3.7 5 4 1.66 4 8.09 5 2.8 4	1 0 1 5 5.	11.50 9.83 7.25 6.47 8.05 10.40 20.00
	5234 5234 5225 5227 5227 5227	113	15 5 22 7	5 0 9 6	2	10	17 54 24 113 22 10	5		17 55 24 101 23 10	55 24 100 22 10	1	i	100 5 9 9 5 4	3 9.7 0 4 5.6 6 4 7.7 7 1 0 0.6 6 3 5.0 0 2 2.0 0	22	14.75 9.77 11.50 18.22 5.38 6.68

¹For renter - occupied dwelling units and vacant nonseasonal not dilapidated units for rent.

¹For owner - occupied dwelling units and vacant nonseasonal not dilapidated units for sale only.

HOUSING—BLOCK STATISTICS

Table 3.—CHARACTERISTICS OF HOUSING FOR BLOCK AREAS, BY BLOCKS: 1950—Con.

		Λ		units by o	ccupancy		All de by co	welling undition sing facili	nits ind itles	Oc	cupied dwe	lling un	its	Contra	et monthly rent ¹	Value of o	ne-dwelling tructures
Block area	Block	Total	Owner occupied	Renter occupied	Vacant non- seasonal not dilap., for rent or sale	Other vacant and non- resident	Number reporting	No private bath or dilap.	No running water or dilap.	Total	Persons roor Number reporting		Occupied by non- white	Number reporting	Average monthly rent (dollars)	Number reporting	Average value (dollars)
A	901234567 55555555555555555555555555555555555	25 25 17 12 12 16 11 11	4 16 13 11 8 11 14 10	15414531			51721 111671	1 2 1 2 2 2	1	517 1122 1111 1111	517 112 116 116			15414431	48.00 41.25 51.00 42.75 45.00	4 11 9 8 10	6.8387 6.8387 9.030 1000
	5 555555555555555555555555555555555555	17 10 10 28 15 27 20 36	11 192 77 121 117 6	6 4123134038		3	1 5060855704 1218123	2 24 1 18120	,	1 50408555796	17 504407555786	1 2		16 4123134031	2 2.0 0 1 5.0 0 3 0.0 0 6 6.6 6 4 3.7 8 3 6.0 0 4 6.0 0	9 10 19 27 26 8 8 12 10	7.50 64.5 2.58 4.25 14.18 11.93
	1034567890 55555555555 55555555555	14183554667 1418356285	93442 21524867 2152	38 331 47 58 150 40	1 1 22 2		1418756885	10 4 6 4 6 1 31 21	1	2185554545 1418356285	21173542543 1418356285	1 1 1		1 5 1 9 6 7 7 5 1 5 4 5 7 5 5 1	47.66 45.05 38.77 48.54 40.54 48.43 45.00 48.00	6 18 11 38 21 4 3 10 7	1 2 6 6 9 5 7 7 9 3 7 7 9 3 1 0 0 0 1 7 5 7 1 1 2 1
v .	566456780 55666780 55778	12 10 10 10 10 11 11 11 11	7 8 5 1 7 7 8 9	5 1 1 2 3 3 1	1		106370 10122	2 2		1296370 122	129 637 10 112 12	1	S	4 1 1 2 3 3 3 3 3 3 3 3 3 3 3 3 3 3 3 3 3	3.9.00 41.66 45.00 29.00	464 77 89	1 1.1 2 1 1.4 1 6.0 0 5.2 1 5.2 8 6.0 3 5.3 8
	5775 5775 5778 5778 5780 580 582	11162588631	80001557520	7751881 11	1	1	1 5760588651 111111	1 2 2 1		1 5764578574 111111	1 5 5 5 5 5 5 5 5 5 5 5 5 5 5 5 5 5 5 5	1 1 1 1	1	1 7 8 6 8 2 1 1 1	4;0.7 1 3 5.3 3	11 68 89 104 64 11	8.2 7 1 0.6 7 8.6 5 7.5 6 6.3 7 4.5 0
	5456789018 5888899018 555555555555555555555555555555555555	2507205 1553458 128	2 17 11 6 10 17 8 14	136607702 128	, 2	1	307205487 31534212	5 1 8 13 4 2 3 8	1	307205486	307 507 505 454 26 26	1	1	1 3 6 5 9 5 7 0 4 1 9 5 7 0 4 1 4	4 9.5 0 1 6 7 9.2 6 4 4 4.5 1 5 6 7 1 4 5 7 1 4 3 5 9 7	9 210241567	9.0 4 1 3.5 5 1 0.3 7 7.0 5 6.5 7
	59956789012 59956666	000010005044	218 114 113 106 122 13	11 12817520 1465	1 2 1 1 1	2	90001004009 9009495475	63334933086	1	32291137743 55743	9229117518 3229117518 555585	5 1 2 4 3 1 4		148484807 12807 44510	37 00555 154 0 30 058 6854 1 4659 888 1488 0	1 5 5 3 1 7 5 2 2 9 7	7:15 5:80 5:54 6:72 7:85 8:30
	603 6005 6007 6008 610 611 612	2305 1 6 4 2 8 1 8 1 4 1 2 1	17 10 13 23 12 7	5 7 2 4 1 6 7 1 1	1 3	٠	20 19 15 6 4 18 14 21	5 2 4 4 1 2	1	22 17 15 4 18	22 17 15 6 4 18	2	1 1 5	60241	5 6 3 3 0 1 5 5 0 2 4 3 3 8 2 8 2 7 2	16 9 11 1	1 0.8 d 7.9 6.3 d 4.1 d 5.9 d
	613 614 615 616 617 618 620	12367245	10 10 8 11 14 15	1 8 6 8 9 9		1	11 3367245	4 2 4 8 2 5	1	21 11 13 26 17 24 25	21 13 12 12 12 12 13 13 14 15 15 15 16 17 18 18 18 18 18 18 18 18 18 18 18 18 18	2 2	6	11 4 33 185 187 9	25 608017 28 51181459 24157429	84 8628022	5.4 7 4.3 2 9.5 0 9.8 6 8.7 5 6.1 5 5.1 5 4.5 6

For renter - occupied dwelling units and vacant nonseasonal not dilapidated units for rent. For owner - occupied dwelling units and vacant nonseasonal not dilapidated units for sale only.

Table 3.—CHARACTERISTICS OF HOUSING FOR BLOCK AREAS, BY BLOCKS: 1950—Con.

)	ll dwelling	units by o		-	All dy	welling w	nits					<u> </u>	050—Con. et monthly	Value* of o	ne-dwelling-
			ar	id tenure	T.,	[plumb	ing facil	ities	Occ	Persons		ius		rent ⁱ		ructures
Block area	Block	Total	Owner occupied	Renter occupied	Vacant non- sessonal not dilap., for rent or sale	Other vacant and non- resident	Number reporting	No private bath or dilap.	No running water or dilap.	Total	Number reporting		Occupied by non- white	Number reporting	Average monthly rent (dollars)	Number reporting	Average value (dollars)
A	621 622 623 624 625	259524 2524	87 17 15 13	13 2 10 9	1	3	359532 31322 1	14 9 10 14	1	21 19 25 22 14	21 19 25 21 14	1 1 1 1	2 1 1 3 4 3	1 72 9 8 3	4923 2011 2262 3466	6 14 13 9	3.950 4.285 3.584 4.622 3.911
	626 627 628 629 630	21 43 31 48	13 13 5	3 0 2 5 3 3	1 1	1.5	21 42 27 40	14 19 27		21 43 30 41	21 41 28 41	1 1 5		8 3 0 8 5 3 5	2 8.5 0 4 5.2 3 4 1.4 8 3 5.1 2	10 6 1	7°,7′3 0 8°.1 6 6
	631 638 635 635 637 638	27 21 10 18 23	10111725	18 10 3 6 8	1		8 8 1 1 1 R	9 1 4 3 6 3		8 310 8 110 110 110 110 110 110 110 110 110 110	653±0 23±0 1±3	1 12		58 100 200 67	51.60 36.94 37.80 85.33 84.71	1 2 1 8 5 9 1 3	4.5.6.8 7,700 5.1.4.4 5.7.6.9
8	39 118 119 212 223 267	1112112	5 2 1	4 1 1	1	í	9.33	4 13	3.	BLG	9.52	2		. 1		5 2	1) 7°,5:0-0
	8990149903 333334903	17611128	5 4	2 2			7 3	3 2	*	7 6	6. 6	1.		2 3 *1		5 3	31,8 40 71,8 3 3 21,011 6
	4 4 5 4 6	7	7 2 5	1 1 2			77	5 1 2		9 3 7	7 3 7	ı,		1 1 1		2 5	5.1 0 0
	74490123555555555555555555555555555555555555	269551B723	3 9 4 5 10 14 17	1 1 4		11.	6 9 3 5 10 18 17 3	2511243	1.	595 1187 117	5 9 5 118 137	1.		2 1 1 13	a 5.3 3	39 4 59 137	6.533 5.000 6.944 6.307 5.235
	500123455578	1311 2311 112 113 117 125	20 10 11 11 11 9	2 1 1 1 2 2 4 1	1	1	23 11 11 11 11 13 17 16 15	212142	1 1 1 1	211231715	2211231111117115	111111111111111111111111111111111111111		1111121 31	223 3	20 10 110 110 87 77	6,750 7,251 5,140 5,462 6,381 5,66
	7768 778 778 8123 883 885	112001200120012001200120012001200120012	70 152 153 154	235 555		4	8 13 20 12 20 20 20 19	1 31 4 7 7	1 1	9708009	9 130 20 120 20 19	2		274 454	28.33 19.00 24.50 13.80 18.75	7 9 14 12 15 12	5.100 5.166 6.950 9.000 6.186 5.7333
	86 87 89 991 993 995	11 4 4 5 13 34 19 17 20	8 3 1 5 19 14 13 8	11148 1453 1453		1 1	111 4 4 5 134 197 20 117	3 4 8 5 10 3 1 3 7	1 1 1 1 1	1445339706	1144553339127016	1 2 3		3 1 1 4 8 1 3 7 8	28.66 38.25 34.061 37.50 32.75 33.50 34.50	6 3 1 4 14 13 12 12 7	6.833 4.166 7.875 6.200 7.538 5.7491 6.214
	9°7 9°8 99 100 101 102 103	46 12 3 12 20 17	8	1	3		3			4 3	7	1.		1		a 6	7.500 9.333

For country - occupied dwelling units and vacant nonseasonal not dilapidated units, for rent.

For owner - occupied dwelling units and vacant nonseasonal not dilapidated units, for sale only,

Table 3.—CHARACTERISTICS OF HOUSING FOR BLOCK AREAS, BY BLOCKS: 1950—Con.

		Al		units by od d tenure	cupancy		by co	velling undition a ing facili	nd	Oce	cupied dwe	lling uni	its		et monthly rent ¹	Value ² of o unit s	ne-dwelling tructures
Block area	Block	Total	Owner occupied	Renter occupied	Vacant non- seasonal not dilap., for rent or sale	Other vacant and non- resident	Number reporting	No private bath or dilap.	No running water or dilap.	Total	Persons roor Number reporting		Occupied by non- white	Number reporting	Average monthly rent (dollars)	Number + reporting	Average value (dollars)
B	104 105 106 107 108 119 114 115 116	182 127 1132 1132 288 10	70 11 79 8335 1235	123635144		1 1	827323489 111122	2 2 1 4 3 2		88771133479 111123479	627323 11323 11347 2279	1 2	·	12000004044	2 8.3 3 2 8.3 3 2 3.3 3 2 4.7 5 3 6.7 0 3 4.5 0	79378692 1786925	1 0.21 7.56 6.84 7.69 6.30 8.99 6.90 7.00
	117 118 119 120 121	11 27 9 6	10 23 5 3	1 4 4 3			11 27 9 6	1 1		11 27 9 6	11 36 9 6			4 3	5 3.2 5 4 3.2 5 3 8.6 6	10 21 4 2	6 .4 ° 9 .7 6 7 .8 °
	124 125 136 131 133	21 15 13 9 28	18 13 9 7 23	3 2 2 5		1	21 15 13 9 27	3 5	4	21 15 12 28	21 14 12 9 28	1		2 1 2 2 4	67.50	18 13 8 6 20	8.77 7.65 11.31 15.66 6.7
	1356 1369 1590 1661 1663 1664	48492115635 115635	27 47 99 55 10 4	21 23 1 12 1	1	1	48 48 21 15 6 12 5	2634895375	1421111	4849205625 111 1	10 10 5 6 10 5	1 1 3 2 1		2 1 1	The second secon	677995407 1	6934 6934 9984 9984 9951
	165 170 171 172 173 174 175 176	8 37 10 38 56 8	61 663 642	2 1 4 2 1 4			8 3 6 10 3 8 4 6	42152615	2 1 1 2	8 3 7 10 3 8 5 6	7 3 7 10 3 7 5 6	3 2 1		122 14 112	20.2 5	5 653641	4.5 3.8 3.5 2.8 2.4
•	181 1833 1845 185 1867 1889 1991	1 55288888524	10 419 88 87 2261	143		1 1	1 55288888 1 1 1 2 3 2 3 2 4	5	1	3 5528888513 1 11 852	1 3 5 5 5 2 8 8 8 8 8 4 4 1 3 3 2 3 2 3 2 3 3	1 1	1	n 1500 15040	39.00 32.66 41.00 50.75	9 4178877751	4 546943774499 1 8760878
	192 1934 195 196 197 198 199 200	24374222 1174222 1453	20111928 111928 111928 11122	41555411281	1	1	24374222 174222 285 1453	1		2112222 1111 1111	21163222 222 1443	2		3154 41101	3 4,3 3 3 5.0 0 3 3.7 5 4 8.2 5	818627422 121 121 122 1122	80,5 84,5 94,3 22,7 92,7 87,6 6,5
	202 204 205 206 207 208 209 210 212	5277743324452 1162	58569112 2212 1120	4 1 1 5 1 2 4 3	1.		527774332462 12772332462	5 1 2 5 1 4 1	1	5267432462	526743221462 1112	1		4 1511241	3 8.4 0 3 5.0 0 2 4.5 0	57 4 6 6 8 1 2 2 0 1 2 2 0 1 2 2 0 1 2 1 2 0 1 2 1 2	6.7 5.8 7.3 6.4 7.6 8.0 1.5.2 5.7
	213 214 215 216 217 218 219	9 22 21 62 1 35	8 18 14 40 29	4 7 21 6	1		8 22 21 62	1 11 29	2 10	8 22 21 61 35	8 22 21 61	2	1	4 80 3	31.25 43.16 37.10 15.00	8 16 11 35 27	5.7 7.3 7.3 6.4 1.6
	221	2 21 25	19 17	2 8			21 25	1		21 25	21 25	1		2 8	38.75	18 16	1.6 5.8 7.4
	2 2 4 2 2 5 2 2 6 2 2 8 2 2 9 2 3 0 2 3 1	27 20 185 5 7	13 9 94 5 3 6 7	14 11 68 2 1	3	1	27 270 184 5 5 7	10 4 28 3 2	2 7 1	27 20 182 5 7	27 20 181 5 4 7	4 2 4 1	l	14 11 87	3 8.0 7 4 8.0 0 3 3.5 4	11 6 70 5 2 6 5	7,7 8,9 5,4 1,0 4,2 6,5

For renter - occupied dwelling units and vacant nonseasonal not dilapidated units for rent.

For owner - occupied dwelling units and vacant nonseasonal not dilapidated units for sale only.

Table 3.—CHARACTERISTICS OF HOUSING FOR BLOCK AREAS, BY BLOCKS: 1950—Con.

		Al	l dwelling an	units by od d tenure	cupancy		All di by co plumb	velling u ndition r ing facil	nits ind ities	Ood	upied dwe	lling un	lts		ot monthly rent ¹	Value of o	ne-dwelling- tructures
Block area	Block	Total	Owner occupied	Renter occupied	Vacant non- seasonal not	Other vacant and	Number	No private bath or	No running water	Total	Persons		Occupied by non-	Number reporting	Average monthly rent	Number reporting	Averago value
			3331,134	Josephod	dilap., for rent or sale	non- resident	, open strik	dilap.	or dilap.		Number reporting	or	white	ofter mrif	(dollars)	- oporwing	(dollars)
8	232	6 2	3	3		. ,	6	s	1	6	6			3	6,0.00	3	3,60
	261 263 263 265 265 265 265 268	21 7 5 11 9 12 15	18 5 9 8 9	2 2 3		1	20 5 11 9 12	18 5 22 4 4	8 1 2	21 7 5 11 12 15	21 7 5 9 8 12	1 2 2 2 1	ļ	2 1 2 3	2933	17 5 4 8 6 8	2.6 4 1 2.3 6 0 3.2 5 0 5.5 6 6 4.5 3 1 4.1 3 1
	269 270 272	14 30 2	10 17	11	8		14	4 9	2 4	1 4 2 8	1.4 2.8	1	!	4 9	3 2.5 0 9 6.3 3	8	3.713 5.30
	273 279 263 264 265 267	1 29 4 6 5	19 4 5 4 9	10			29 4 6 5	17	5 1 2	29 4 6 5	29 4 6 5	a 1		9 1 1	1911	16 3 5 4	3.837 6.500 7.300 5.371 4.95
	288 289 291	12 12	3 11	2 1			18	4 9	3	5 1 2	12	g	1	2 1		10	3,66 3,45
	292 293 310 311 312 313	11 11 18 9	10 10 4 15 7	1 1 1 3 2			11 11 18	4 5 4 4 11 5	2 2 1	4 4 7 11 4 18	11 11 18 9	1 1 3		1111 332	2 5.3 3	1044	4.500 2.900 4.000 3.940 2.87 3.45
	55679 5311120 53223 5323 5323 5324	106 9 11 7 9 12	3 8 6 7 8 5 7 8	2 2 2 2 2 4 0	je .		10 69 11 7 13	4 23 7 1	5 1	10691179	10 6 8 11 7 9	1 1	1	2 2 3 3 2 4	41.66 36.50	37665478	6093 6993 6993 6997 597
	3 8 5 3 3 4 3 3 8 3 3 9	61 9	5 a 6	9 2		1	5 5 8 9	3 6 8	111	5 61 8	61 8	8	i	5 2	8000	47	3.66 5.03 1.52
	339 341 343 344 345 346 347	1 3 4 6 8 4 8 9	3 3 3 2 6	2 2	1		3 4 6 4	3 4 5 4	3	3 4 5 4	3 4 5 4	1		1 3 1 2	2 4.0 0	3 3 3 8	2.20 3.00 3.40
	348 351 351 354 355 356 358	1 4 1 5 1 5 2 8 4 8 2	16 8 10	2 6		1	4 18 15 18 31 48	3	1 1	18 14 18 31 48	1 4	2 2		26 8 17 33	29.00 29.00 33.41 27.03	1 6 7 4	2.62 6.53 5.98 5.13 3.81
	360 364 365	23	18	5	-		23		1	23	23	1		4 3	21.25		4.32
	366 368 369 372	5 2 3 1	3	1	1	,	3 5		1	5 '2	3					8	
	373 384 385 386 387	6 6 2 1	5 6				6			6	6	3		1		6	1,40
	388 396 397 398 399 400	1 34 37 39 14 8	21 18 15 6	17 24 8		а	14	18 16 3	5 1 7	3 4 3 5 3 9 1 4	39 14 8		4 4 3	13 15 24 7 8	3 0.6 6 4 0.8 S 1 2.7 S	8 9 5	4,66 4,65 4,68 3,30
	402 406 407 408	7 13 25 11	17	8	1	1	1 3 3 5 1 0	6	1	1 2 2 5 1 0	1 2 2 5 1 0	:	L 1	1 2 8 3	2 6.8 7 3 5.0 0	5 9 13 7	1,38 5,34 5,01 6,10
	409 410 411 412 413 415	6 7 9 11 7	5 5 7 11 5	1 2 2		1	6 7 8 1 1	2 3 8 10	2 2	67	6 7 9 1 1		1	1 2 1		5 5 7 11 5	530 500 155 191 858 285

¹For renter - occupied dwelling units and vacant nonseasonal not dilapidated units for rent.

*For owner - occupied dwelling units and vacant nonseasonal not dilapidated units for sale only.

HOUSING-BLOCK STATISTICS

Table 3.—CHARACTERISTICS OF HOUSING FOR BLOCK AREAS, BY BLOCKS: 1950—Con.

		. .	l dwelling an	units.by oc d tenure	cupancy		All di by co plumb	velling w ndition a ing facili	nits ind ties	Oo	upled dwel	ling ún	ts		et monthly ent ⁱ	Value ³ of or unit st	ne-dwelling ructures
Block	Block				Vacant non-	Other	Patento		No		Persons					Ι,	
area	- nd	Total	Owner occupied	Renter occupied	seasonal not dilap., for rent or sale	vacant and non-	Number reporting	No private bath or dilap.	running water or dilap.	Total	Number reporting	1.51 or more	Occupied by non- white	Number reporting	Average monthly rent (dollars)	Number reporting	Average value (dollars)
В .	417	1 1 3	2	1	-		3	3	1	<i>i</i> . 3	: 3		r	1.		1.	
	4267899023	24424537	4 10 9 1 6	2 8 6 2 1			1 2 1 4 1 5 3 7	1 1 2 3 7	2	1 4 1 2 1 4 1 5 3	14 12 14 15 7	1 1 1 1	, , 3	28 6 Q H	27.12 21.12	4 10 6 9 1	42 45 66 52 43
	4678901874 555555544444444444444444444444444444	105 55 50 41 11 99 117	9 10 11 20 10 85 85	1439 1313 1454	1	1	022701399517	9 11 9 17 19 4 16 4	6 2 4 1 1 2	1234 334 334 13993 116	104 334 291 139 136	1 3 3 4 2 1 1	ł	14 20 18 19 14 14 54	2792 3170 3322 2733 2625 2925 3875	9565208561 118561	15845706713 4487844
	444556789 4445666669	1393 214 105 115 118	9 8 3 18 4 10 4 12 12	1 3 1 3 7		1 3 gr	139 314 105 115 18	3 3 5 4 1 2 3	4 1 1	139 3 8 1 105 115 18	13 9 31 4 10 11 15 18	1 1 1 3 1	:	2 1 2 1 3 7	20.00 41.66 26.85	9 8 1 13 4 9 4 7 9	4.9 3.9 4.3 24.0 5.8 6.1 5.3
* 6 * ** **	470 4772 4773 4774 4776 4778 479	77546000 [±] 159	73 128 130 11 5	436309 1151 121	TALL STATE OF THE PARTY OF THE		77 15 24 26 58 30 15	3 13 14 35 20 11 15	1 1 1 3	77 15 24 26 60 3 15 3	7 7 7 15 24 26 59 30 15	1 0 7	1	11488 1488 1201	25.5.5.5.5.5.5.5.5.5.5.5.5.5.5.5.5.5.5.	63115935 3535	2.7 1.7 3.2 4.4 6.1 6.0 5.5
	4883 4884 4889 4892 508	11 24 11 15 12 15 15	12 12 12	3 14 2 3		1	114 124 15 15	5 21 7 9	1 4 5 2 6 7	11 24 10 15	11 24 10 15	11 11 5	10 2	34 14 23 3	1 6.66 1 3.8 5 2 0.0 0	878 11 1292	3.7 1.8 3.5 3.6
•	5 0 11157892345 5 5 5 5 5 5 5 5 5 5 5 5 5 5 5 5 5 5 5	5 1248 129 148 1314 1314 1314 1314	2 64651342	7 18 11 14	2	1	5 124 129 147 173 149	104 11911591159119	5 2 3 1 12 29	5 124 139 139 144 180 304 29	5 12 14 8 12 19 14 18 30 129	11 11 12 12 12 12 12 12 12 12 12 12 12 1	4 9 2	2 6 27814839	27.50 1614 1227 26.63 14.93 25.63 21.75	1 6 5 1 1	4 i7 1 i3
	589 5331 5333 5533 5533 5539	7 3 12 9 6 27 18	1 5 4 3 81 14	5 3 6 3		1.8	25 18	7 28 8 8 3 1 5 1 5 1 5	3 1 2 1 1	7 3 1 2 9 6 2 7 1 7	7 3 2 9 6 2 5 7 1 7 1	1 1 6 2	7 2 4 2 1	72752 257	9.28 16.57 13.80	8 13	1.8 1.4 5.3
	5 5 5 5 5 5 5 5 5 5 5 5 6 2 5 5 5 6 2 5 5 6 2 5 5 6 2	11 16 49 1 2	15 40			1 2	49	1 41	1	11 4 4 9 4 9	11 4 15 49	11	1	3 9 9 源。	4 0.3 3 2 4.5 5	15	9.4 3.6 5.6 1.7
c	5035890125 1122235555	10 10 10 8 3 9 11 11 16	10 4 3 6 9 8 12	3 2 3		1 1 1 1 1 1 1 1 1 1 1 1 1 1 1 1 1 1 1	9 7 3		8	10 8 3 9 11 11 16	10 8 3 11 11	1		3 8134	17.00 47.00 38.50	5 9 6	8 4 4 4 5 1 6 4 4 5 5 6 4 5 5 5 5 5 5 5 5 5 5 5 5 5
	34	44	35			í	1	23	17	43	42				3 3.0 0		5.8

Table 3.—CHARACTERISTICS OF HOUSING FOR BLOCK AREAS, BY BLOCKS: 1950—Con.

		Al	l dwelling an	units by oc d tenure	cupancy		by co	velling u ndition a ing facili	nd	Occ	cupied dwel	ling uni	ts	Contrac	et monthly ent ¹	Value ² of o	ne-dwelling- ructures
Block area	Block				Vacant non- seasonal	Other vacant		No	No running		Persons roon		Occupied		Average		Average
		Total	Owner occupied	Renter occupied	dilap.,	and non- resident	Number reporting	private bath or dilap.	water or dilap.	Total	Number reporting	1.51 or more	by non- white	Number reporting	monthly rent (dollars)	Number reporting	value (dollars)
С	35 40 48	16 13 10	15 1	1 11 10			15 12 10	11 10 10	10 2 10	1 6 1 2 1 0	16 12 10	888	3	1 11 10	16.54 1310	6	5,20
	61 63 64 65 66 67 68	21 27 18 10 12	14 16 15 10 8	7 11 3 5			27 185 10 12	7 13 1 2	1	27 27 15 10 10 10	21 27 18 15 10	1 2		7 1 3 5 1 2	37.28 24.63 20.33 34.60	13 13 15 9 6	4.00 0 5.11 1 6.25 5 5.16 6 5.07 6 9.1
ж. т	69 771 778 84	13 11 5 6 1	9 9 4 5	4 2 1 1			13 11 5 6	8		13 11 5 6	13 11 5 6			3 2 1	3 5.0 0	7 9 4 4	5.95 5.35 6.25 4.37
	88 89 92 94	1 4 3 5	3 1 4	1 2 1			4 2 5	2 1 5	1 1	4 3 5	4 3 5	1		2 1	·	3 1 4	4.50 2.72
8 10 mm	95 96 97 98 99 100	3798482	2 6 7 8 3	1 3		1	2 7 9 8 4 8	1 4 2	1	27 9 8 4 8	2 7 9 8 4 8	1.		1 2	• .	26 6 8 3 7	3,33 5,45 5,12 7,16 5,60
. *	108	10 11 29	6 6 14	4 5 15			9 11 28	1 6	1	10 11 29	9 11 29	1 2		1.5	33.25 35.00 31.06	3 6 8	7.1 6 5.0 8 5.8 7
	105 106 107 108	10 27 3	1 3 1	132	1		1 0 2 7 2	8	8	10 86 3	10 25 3	1.	1	1 4 2	2 8.0 0 2 6.3 5	5 9 1	6.40 6.16
	117 119 123 125 126 127	16 13 8 23 10	10 3 3 4	10 5 20 6			15 13 83 10	13 13 7 14 7	12 7 3 1	16 13 8 23 10	16 13 8 33 10	8		10 20 63	16.66 16.30 13.20 25.90 18.83 19.33	3 3	2.07 4.00 3.33 4.13 3.30
	188 1331 1335 1336 1338 139	44 33 159 159 151 151	2 6 8 1 3	3			1113	8	3811	44 33 15 113 5	5	1		443 19 118 3	2 9 2 5 8 0 0 0 1 3 3 3 1 9 7 7 2 5 6 0 0 1 9 0	1 6 8 10	3,31 5,68 6,55
	141 144 145	24	4				2 4	8		24	84			18	31.22	5	6.76 4.87
	146 147 148 149 151 152 153	13 21 5 16 7	16 3 12 6	4 8 4 1		1	13 20 5 16 7	1 12 3	1 2 2	1 2 0 5 1 6 7 1 0	20 5 16 7	3	5	4 4 2 4 1 2	3 4.0 0 8 7.5 0 2 0.0 0	15	6.56 6.03 8.21 3.71 6.80
	155 160 161	2.6	5				2 4 5	3	8	2 6 5 5	5	1		6	29.50	1 8 5 4	5,9 2 8,3 0 4,4 2
	162 163 164 165 166 167 168	3 3 2 1 7 1 1 1 2 2 2 2 2 2 2 2 2 2 2 2 2 2	37 27 10	1 57 2			31 17 11 12	3 3 3	1 2	4 3 3 3 1 7 1 1 1 8	32 17 11	:	1 .	1 1 5 7 2 2	2 9,8 0 3 0.7 1		3.0 0 5.4 3 7.2 0 7.3 7 7.1 6
	170 171 172	1 6	9	' 7	'		1.6	i 8		1 6	16	:	ı	6 7	-) в	8.56
	173 177 178 179 180 181	79 6 13 15 48 23	1 1 1 1	5 1 1 1 3 3 3 3 3 3 3 3 3 3 3 3 3 3 3 3	; ;	1	1 0 1 5 6 6 6 6 6 6 6 6 6 6 6 6 6 6 6 6 6 6	3 3 6	5	1 3 1 4 E 2 2 2	8 5 5 1 3 1 5 1 4 8		5 2 8 1 1 3 1	33	1 9.3 6 2 4.8 3 2 3.2 6	4 1 3 8 1 14	5.60 3.50 3.30 3.84 8.60 2.50
	186 187 188 189 190 196			16 16	5 0		1 16	9 18 9 20 12 17 17	7 6 4 3	19	19 2 22 4 13 7 17		7 2 2 2 2 2 2 2 2 2 2 2 2 2 2 2 2 2 2 2	16	21.0 (21.1) 19.6 (13.3 (3 1 3 3 3 3 3	1.78 1.16 4.33 3.56 4.66

For renter - occupied dwelling units and vacant nonseasonal not dilapidated units, for rent.
For owner - occupied dwelling units and vacant nonseasonal not dilapidated units, for sale only.

Table 3.—CHARACTERISTICS OF HOUSING FOR BLOCK AREAS, BY BLOCKS: 1950—Con.

		A	ll dwelling ar	units by o	ccupancy		All de	velling u ndition s ing facil	nits ind ities	Oc	cupied dwe	lling un	its		et monthly rent ¹	Value of o	nc-dwelling- tructures
Block	Block				Vacant	Other	7		No		Persons				Amonara		
area		Total	Owner occupied	Renter occupied	seasonal not dilap.,	vacant and non- resident	Number reporting	No private bath or dilap.	running water or dilap,	Total	Number reporting	1.51 or more	Occupied by non- white	Number reporting	Average monthly rent (dollars)	Number reporting	Average value (dollars)
C	200 201 202 203 204	9 10 7 15 20	7 5 6 10	2 5 1 4 6	1	·	9 10 7 15 19 28	2126		9 10 7 14	9 10 7 14 19			141362	25.00 48.66 35.16	7 4 5 10	5,71 5,62 5,90 5,65 5,50
	205 206 208 209 210	282215	14 26	3			28	8	3	28	28		-	1		24	4.92
	211 212 213 214 215 216	3 3 5 13 6 7	3 3 8 5 1	2 3 1 5	1	1	3 5 13 6	3 5	1	3 5 11 6	3 3 5 11 6	1	l	1 2 1 5	0 3.8 C	3 3 3 6 5	3.83 7.16 8.00 6.66 7.20
	217 218 219 220 221	14 15 14 11	13 14 10 9	2 2	1	1	12 14 14 11	4 5	1	14 14 12 11	13 13 18 11	1		3 3		13 12 7 9	8,96 6,54 8,04 6,03
	222	5 1 2 4 2	1	2		1	4	3	1	5 3	5			3		2	
	229 231 233 234 240	27 8 5 12	13 4 4 11	14 4 1 1		_	27 8 5 11	20 7 5 11	1 1 4 3	27 8 5 12	27 8 5 12	2		14 4 1	1 4.21 1 2,5 0	11 4 4 10	3.57 2.90 1.70 2.19
	241 242 243 244 245	2 6 18 15 15	7 12 13 9	1 6 2 6			8 18 15 15	4		8 18 15 15	8 18 15 15			1 6 1 5	2 9.1 6 5 0.0 0	6 9 13 7	6,75 5,51 5,98 8,42
	246 247 248 249 250	155 157 23 36 14 11	3 5 10 9	1 3 2		1.	3 6 14 11	6		3 6 13 11	3 6 13 11	1		1 3	4 2.0 0	3 5 8 8	9.50 9.60 4.95 8.12
	251 252 253	8342	7 3 2	1 2			8 3 4	1 1	1	8 3 4	8 3 4			1 2		7 2 2	1.0.35
	254 256 258 265	31	20	1			80	1		21	21	1		1		19	11.50
	266 267 268	10	7 8	3 2			10	3		10 10	10	1		2 1		6	8.41 9.00
	269 270 271 273 274 275 276 277	13 11 9 10 7 10 16	7 9 8 7 4 9 11 8	62133152			13 11 9 10 7 16	1 1 2 2 1		13 11 9 10 7 10 16	13 11 9 10 7 10 16	1		6 2 1 2 3 1 4 2	3 8.0 0 4 9.0 0 3 6.7 5	49 65 49 96	6.50 7.38 6.66 8.36 6.40 6.16 5.66
	276	3	1	s			3	1	1	3	3			8		1	
	286 291 293 293 295	3 4 7 7 6 5	21 5 5 4 3	1 3 2 2 2 2			3 3 7 7 6	8 2 4 1 1	1 2	3 4 7 7 6 5	3 4 7 7 6 5	1	1	6 1 2 2	6 8.8 3	20 5 5 2	5.0 0 5.8 0 4.3 0
	296 297 298 299	1 1 4 8 9	10 5 7	3 2			1 4 7 9	3 2		1 4 8 9	14 8 9	1		4 3 1	2 2.7 5 4 9.3 3	9 4 7	6,7 2 8,0 0 9,2 1
	3012 3000 3000 3000 3000 3000 3000 3000	1701168 1101145932	135 8 157 21 12 8 3	111231		1	179 116 177 485 1593	3 2 1 3 2 1 3	2	179 116 116 118 119 119 119	17 11 16 18 42 15	2 2		24 3 11 21 21 11	3925 3866 3163 45.42	10 47 14 5 16 11 8	7.7.2 9.4.8 8.80 9.82 7.83 7.65 6.50
	3110 3221 3221 3224 3225 3226	9 17 10 14 12 6	16 8 8 12 5	1 2 6 1 2			17 10 14 12 6	1 2		9 17 10 14 12 6	9 17 10 14 12 6 8	1		1 2 6 1 2	3 9.8 3	7 16 8 7 12 5 5	9.85 10.56 10.62 10.45 10.945 10.30

For renter - occupied dwelling units and vacant nonseasonal not dilapidated units for rent. For owner - occupied dwelling units and vacant nonseasonal not dilapidated units for sale only.

Table 3.—CHARACTERISTICS OF HOUSING FOR BLOCK AREAS, BY BLOCKS: 1950—Con.

٦		A)	l dwelling an	units by od d tenure	cupancy		by co	velling u ndition a ing facili	nd .	Occ	supied dwel	ling uni	ta		et monthly rent ¹		ne-dwelling ructures
Block area	Block	Total	Owner occupled	Renter occupied	Vacant non- seasonal not dilap., for rent or sale	Other vacant and non- resident	Number	No private bath or dilap.	No running water or dilap.	Total	Persons room Number reporting		Occupied by non- white	Number reporting	Average monthly rent (dollars)	Number reporting	Average value (dollars)
С	78990123 2223333335 3333333333333333333333333	20 10 10 13 7 16 11 10	15 14 8 10 6 10 110	5512156424	1 1		2190 11037 1121 1121 110	212112423	1 1	0992796430	0992796430 21 1 1111	1 1 3		5415154400	44.60 35.33 38.33 29.00 27.25 37.75	14 12 B7 6 30 107 116	9.1.7 7.45 5.55 7.56 7.50 5.50 5.75 5.75
	7890124567 5554444567	2564 1118 166 177 115	199 147 17 16 97 123	1 2 3 1 2			25648 111866 12731	1 1 2	i	21111 1 111	25 14 18 16 12 13 15			5 7 1 3	3 2.6 6 3 4.0 0 5 0.0 0	1 69 1 4 1 6 1 6 7 7 1 2 2	76377905586677955589484 1045
	355555 35555 3555 3557 3559 3561	37063354 1135 1153	165. 143. 138. 111. 112. 10	2152075 1373			3796351353 11353	4 5 2 5 2	g	3706354353 212611153	3795314553 11354 1153	1 1 1 1 2	1	214 1653 133	4 2.5 0 3 9.8 3 4 4.8 0 5 9.6 6 4 0.0 0 4 7.6 6	16 15 110 13 112 112 112	738 880 913 1186 1281 1187 1074
	356567 356667 35667 3577	11001865536931	118 111 124 374 62	3 2 4 1 2 3 1	1.		130 120 165 369 3	1 411252	3	101653693	1.4 100 100 100 100 100 100 100 100 100 10	1		22 31 231	3 6.6 6 1 8.3 3	181273242	6,9 0 6,5 6 7,6 3 5,3 9 4,0 0 5,1 2
	374 3776 3777 3778 3789 3881 383	32663441651 116521	2 4 6 1 4 3 1 1 1 7 1 7 1 7	1 3 1644			3 6634416515151	5521	3 2 1	3 66 3 4 1 4 6 1 5 2 1	3 6 6 3 4 4 4 4 1 4 6 5 2 0	2		2 2 1 6 4 4	3 9.66 3 9.75 4 6.50	28 46 11 43 10 10 13	1778 245 995 1128
	38567 3887 3993 3993 3995 3995	13492367715	13 4 8 3 14 7 6	1 2	1		124 99 35 77 75	3 4 1 3	1 1	13 4 9 3 16 7	7			1		13 48 32 74 5	9.00 6.50 4.00 3.33 7.75 5.55 3.44 4.26
	3999 3999 4001 4003 4004 4004 4006	53 9 113 51 62 44	3 8 9 10 17 5	34	t.		11 23 50 6	20		5391 122 5 6 4 4	5 3 9 1.1 2.2 5 6		4	1 2 13 3 4 1	5 4.7 6 3 4.4 7		5.00 4.56 8.00 8.80 11.70 11.00 9.50 7.70 5.30
	40905 4115 4117 4119 41201	5 22 7 1 1 6 8 5	3 6 9 6 4 4 6	1 2 4 1			5 71168565	1 1 1		1 1 6 6 6 6 6 6 6 6 6 6 6 6 6 6 6 6 6 6	5 1.00 5 8 8		1	1 3		3 69644 65	4.3 3.8.5.0,8.5.7 5.5.6.7
	423 423 424 425 426 427 428	7 5 1 4 4 5 1 9	5 5 12 3 32	2 1 1 2			7 5 1 4 4 5 1 9 1 7	1 6	1	1 4 5	1 1 4 5 1 5 1 5		2	1 2 2 2 2	4 1.1 6 3 5.0 0	55 113 23 10 14	8.8 7.4 1.0.1 11.0 8.1 6.2 6.2

For renter - occupied dwelling units and vacant nonseasonal not dilapidated units for rent.
For owner - occupied dwelling units and vacant nonseasonal not dilapidated units for sale only.

HOUSING—BLOCK STATISTICS

Table 3.—CHARACTERISTICS OF HOUSING FOR BLOCK AREAS, BY BLOCKS: 1950—Con.

:		Al	l dwelling	units by oc d tenure		The same	All dy	velling un ndition a ing facili	nits nd		upied dwel				et monthly rent ⁱ	Value ³ of o	ne-dwelling- tructures
Block area	Block	Total	Owner occupied	Renter occupied	Vacant non- seasonal not dilap., for rent or sale	Other vacant and non- resident	Number reporting	No private bath or dilap.	No running water or dilap.	Total	Persons roor Number reporting		Occupied by non- white	Number reporting	Average monthly rent (dollars)	Number reporting	Average value (dollars)
C	90123678 43333578 443333578 4433333	826 4 4 5 6 1 4	7 6 4 4 6	1			8 6 4 5 6	12114	1 .	8 6 4 5 6	8 6 4 4 5 5					7 64346 43	7.0 4 2 4.8 5 0 5.7 5 0 3.5 0 0 4.7 5 0 4.5 0 0
	440 4412 442 443 444 445 446 447 449 450	4 22 13 13 14 15 15 15 15 15 15 15 15 15 15 15 15 15	9 34 11 11 11 11	75272741	1	1	12 39 16 14 75 53	1 22 52531	1 2 3 1 4 2	1 2 3 9 1 6 1 4 8 4 1 5 2 2	1 2 3 9 1 6 1 4 4 1 5 2	1 2 1		348338841	3 3.3 3 4 8.3 5 2 6.6 6 3 3 2 8	3 8 3 2 1 1 1 1 1 2 2 2 3 2 3 2 3 2 3 2 3 3 3 3	5.8 3 3 7.4 2 5 7.9 2 8 8.6 6 3 5.5 2 0 8.3 5 0
	1234568901	2 4 9 18 5 16 2 4 3 8 9	216611152 7	33224781		.1.	2 4 9 1 8 5 1 8 2 4 3	3	-	2 4 9 1 8 5 1 8 3 3	2 4 9 17 5 18 23 3	1		33882781 2	3 3.66 4 0.66 5 6.7 5 5 4.0 0 4 0.6 8	20 5 3 10 10 1	8.130 8.900 4.666 7.400 7.350
	46656789014772	105093455335 1093455335	105090 1045374	13			10 5 10 9 23 4 4 5 13	4 362	1	10 10 9 23 4 55 13	2 3 4 4 5	1		13	4 0.5 3	105998431443	6.600 6.901 7.611 6.333 6.5750 6.833 6.125 8.766
:	47456 4779 4779 483 4845 487	101119187153	8 6 17 16 15 3	3 3		1	10 8 18 17 15	5	а	10 8 18 17 15	10 8 18 17 15	1	1.	1 1.		8 16 15 14	6.31 2 5.25 0 9.84 3 11.53 3 9.32 1 7.50 1
	488 489 490 491 492 493 494 495 497	8 10 9 14 16 8 30 540 16	6 8 8 3 3 3 2 7 7 1 2 8 1 1 1 2 1 1	1811362245	1		8 10 9 14 16 8 30 540 16	3 5 2 9 1	1 1 1	7 10 9 14 16 8 29 512 16	7 10 9 14 16 89 51	3	5 5	22 23 1 1 1 3 6 3 3 9 5	4 6.3 3 4 3.1 6 3 8.9 8 4 8.2 7 4 7.0 0	10 9 85	5.46 3 3 6 5 7 4 6 6 7 4 4 7 7 5 6 6 8 8 5 3 0 8 8 5 3 0
	499012 550034 55005 5507	28 16 37 14 27 16 16 16 17	18 15 18 10 19	10 1 9 4 7	1		28 16 27 14 27 15	9 1 6 4 7 5	2	28 16 27 14 26	28 16 27 14 26		3	101994477	3 8.6 0 4 0.7 7 3 4.7 5 3 6.5 7	15 14 14 8	
	845678901 555555555555555555555555555555555555	1 15 14 20 5 18 7 12 30	13 13 16 5	2 1 4 2 2 1			15 14 20 5 17 12 29	1 2 1		154 205 187 180 180	14 20 5 17		1	22 1 3 2 1 1 10		1 4 1 4 5 1 0	12.75 0 7.192 10.400 10.730
	55555555555555555555555555555555555555	10 9 13 8 26 24 15	3 7 8 8 1 4 19 11	1 2 5 4			1 0 9 1 3 8 6 2 4 1 5	3	2	2 6 2 4 1 5	10 9 13 8 26		4	6 2 5 1 2 4 4	4 2.8 3 3 4.6 0 3 9.4 1 4 4.0 0	3 3 5 6 8 13	13333 21.500 8.333 8.187 9.846

Por renter - occupied dwelling units and vacant nonseasonal not dilapidated units for rent.

*For owner - occupied dwelling units and vacant nonseasonal not dilapidated units for sale only.

Table 3.—CHARACTERISTICS OF HOUSING FOR BLOCK AREAS, BY BLOCKS: 1950—Con.

	er to f	Al	l dwelling	units by oo d tenure	cupancy		by co	velling u ndition s ing facili	nits ind		cupied dwel			Contra	ot monthly rent ¹		no-dwelling- tructures
Block area	Block	Total	Owner occupied	Renter occupied	Vacant non- seasonal not dilap., for rent	Other vacant and non-resident	Number reporting	No private bath or dilap.	No running water or dilap.	Total	Persons roon Number reporting	per 1.51 or more	Occupied by non- white	Number reporting	Average monthly rent (dollars)	Number reporting	Average value (dollars)
C	012480 5555554480 5555555555555555555555555	102 91 92 115 29	92758264 9	1 261 51	or sale		1029092114	3 1 5 1	1	02919215	102 90 122 114 9	1		1 2 5	47.00 36.60	92 127 48 124 143	7.5.5.5.8.2.5.5.6.2.5.5.6.2.5.5.4.2.5.5.4.0.6.6.6.6.6.6.6.6.6.6.6.6.6.6.6.6.6.6
	54467 54467 554489 55555 55555 55555	104711668 2711668 1130	7 13 18 8 8 5 14 7 9	3183812540 33 1	1	1	11716671118	259522321	8	118111141118	104 261 1166 366 1129	1 1 2 1		3183812530 33530	2 6.0 0 3 2.7 5 9.3 3 3 6.7 5 4 7.9 0 3 6.4 3 4 2.3 3 4 2.6 0	7 11 14 8 3 4 7 3 6 8	7.836737 1.03.23.55 1.
A Company	55555555555555555555555555555555555555	2059682715 122715	18 16 4 7 3 13 18 14 9	6412554522		26 s	2505866827114	3 6 1 2	1	2059682715	2059682715	1 1	1	6411754881	4 5.5 0 4 2.5 0 4 4.3 3 3 7.0 0 4 3.7 5	111 27 286 53 9 22	1 1.607 7.737 8.285 8.375 8.093 9.846 8.833 10.458
	5667 5667 5773 5775 5776 5778	104171217112919	6 8 13 125 119 12 14	4 6 4 23 33 7 4		ı	10 13 17 12 14 118 19	35 121 2	6	1047	10 17 17 127 142 19	1		233774	4 5.0 0 2 9.1 6 2 6.6 6 4 5.0 0 3 3.3 3 3 4.1 4 3 7.5 0	6 7 3 123 10 9 13	11.3333 9.571 9.400 7.1330 8.370 8.3750 8.453 7.730
	57012345678 58835588558678	99 18 8 8 3 4 3 4 4 0	8 15 4 18 3 21 29 38	128 422 1 34 11	1	1	98 81333439	252		97 804 83 8139	97 894 194 243 243 38	2		1 1 2 1 1 1 1 1 1 1 1 1 1 1 1 1 1 1 1 1	32.25 37.25 42.18	7 13 4 18 3 27 24	1 0.1 4 2 8.9 9 2 7.7 5 0 3 9.6 6 6 1 0.7 6 6 7.5 2 8 1 2 5 8 1 2 5 8
N.C.	9012345678 899999999999999999999999999999999999	24 18 95 10 31 11 20	18 16 4 8 7 153 29 5	6257366265 1	1	1.	21 1135110 21 1135112	101115438	1 4	21950191119	21950091119	1 3 4		5253365265	5 2 2 0 3 3 2 0 4 6 6 6 3 6 6 6 3 8 6 8 3 8 8 0 3 7 8 3 3 9 4 0	14 13 27 71 120 74 120	13.6427 11.807 8.428 9.857 9.1350 7.9214 8.597 6.975
	900123456 9000000000000000000000000000000000000	16 21 11 19 14 69 12 8	16 16 11 8 11 6 7 10 8 8	5 13 22 23			1219469280	1 1 2		1219469280	161194692860			1 2 2 2 2	4 5.00	14 114 111 8 116 6 10 8 6	7.732 8.7712 6.7710330 7.83350 7.8350 7.836 7.836
	68990123 6611222345 6622222345 662	42337945100 1100	3 10 11 9 13 13 19 9	36 1 2 2 1			4 32794500	**************************************	2	111 1111	11194500	3	1	1 3 4 1 2 1	1966 3175	3 3 9 9 9 3 13 10 9	5,466 6,400 5,622 7,676 5,000 6,438 5,970 8,333
	627 628 629 631 633	157 188 244 219 25	14 24 16 19 16 18	15255532			15684 128195	121	1	1212212	(21	1		1224552	5 2.7 5 3 5.0 0 4 0.0 0	1333 1331 1132 122	7.400 9.173 9.692 12.861 10.566 7.416 8.204

For renter - occupied dwelling units and vacant nonseasonal not dilapidated units, for rent.
For owner - occupied dwelling units and vacant nonseasonal not dilapidated units, for sale only.

HOUSING-BLOCK STATISTICS

Table 3.—CHARACTERISTICS OF HOUSING FOR BLOCK AREAS, BY BLOCKS: 1950—Con.

		. Al	l dwelling	units by or	cupancy	e	by co	velling ur ndition a ing facili	nd	Occ	upied dwel	ling uni	ta		ot monthly rent ¹		ne-dwellin tructures
Block	Block				Vacant non-	Other	p.u0		No		Persons		,		Average		
area	27001	Total	Owner occupied	Renter occupied	seasonal not dilap., for rent or sale	vacant and non-	Number reporting	No private bath or dilap.	running water or dilap.	Total	Number reporting	1.51 or more	Occupied by non- white	Number reporting	monthly rent (dollars)	Number reporting	Average value (dollars)
С	634 635 636 637 638	10 17 11 4	9 14 9 4	1 2 1	1 1		9 17 11 4 5	1		10 16 10 4 5	10 16 10 4	1	. :	1 2 1		8 14 9 4	7,81 7,35 6,81 7,31 8,50
	639 640 641 642 643	19 35 12 19 23	19 30 11 16 16	5 1 3 6	1		19 34 12 19 22	4 2 1		19 15 18 19 28	19 35 12 19 28	1	r. 7	5 1 3 6	3 4.8 0 4 1.0 0 4 8.3 3	18 26 11 14 16	7.7 8.7 8.5 7.7 10.0
	64456 6447 6449 6555	1 4 8 5 5 4 5 6 5 3 5 5	136544554285	1 1 1 1 1 1		1	1 4 8 5 5 4 5 6 5 7 5	2 1 1 1		1 4 7 5 4 5 6 5 3 5	1 4 7 5 4 5 5 5 5 5 5 5 5 5 5 5 5 5 5 5 5	1		1 1 1 1 1 1 1		1 5 5 4 4 5 4 1 5	9,3 6,9 61,5 7,5 8,9 13,7 7,8
	653 654 655 656	13 19 30 22	12 16 24 22	1 2 6		1	13 19 30 22	3	1	13 18 30 22	18 30 22	1 1		2 5	3 3.4 0	1 3 1 5 2 2 2 3	9.7 8.7 8.6 8.5
	657 658 659 660 661 662 663	6 1 4 1 8 10 12	5 2 6 10 12	2 3			8 10 12	3 1	1	8 10 12	8 10 12	1		1 1 3		6 8 12	9.7 4.8 4.1 10.9
	6656 6667 6669 677 6773 674	1537 1615 22108 1148	1 4 2 1 4 1 5 1 1 5 5 7 1 6 5 1 2 8	1 2 1 5 3 2 1		1 1	1 166150848 118848	1 1 4 1 2	1 1 1	1 43 66 12 50 8 3 8 1 8 8 8 8 8 8 8 8 8 8 8 8 8 8 8 8	14 3 16 16 21 25 10 18 13	1 2	1	1815	47.40	1 4 2 3 1 1 5 5 7 1 1 2 8	9 5 5 3 1 2 1 2 1 2 1 2 1 2 1 2 1 2 1 2 1 2 1
	675 677 678 679	15 4 10 1	10 3 6	3 1 2 2	8		14 4 9	9 4 9	3 4 1	13 4 10	13 4 10			3 2	3 8.3 3	8 3 7	6.4 1.3 2.5
	681 683 684 685	19 15 18 18	7 12 14 15		5	3	19 14 17 18	1 2 1	1	1 7 1 2 1 4 1 8 1 2	15 12 14 16 12	1		3	4 0.0 0	11 13 13 13	6.0 10.3 7.6 10.9 9.3
	686 687 688 311 690	21 2 6 9 6	19 5 9 5		1	5	19 6 9 6	2 1 4	1	19 5 9 6	19 5 9 6					19 5 7 5	6 .3 3 .2 9 .8 3 .8
.*	691 692 693 694 695	15 20 15 11	1 4 1 9 1 5	1 1	İ		15 20 15	8	5	15 20 15 11		1 .8 1		1 1 1		1 4 17 15 10	6,4 7,4 7,4
	696 697 698 7001 702 706	7 0 4 7 5 9 7 4 1 2 2 6		2 2 1 1 3 2		1	4 7 5 9 7 4	1922223333	7 1 1 2 2 1 1 1 1	69 44 77 59 74 11 25 3	6 9 4 7 5 9 7 4 1 1 5	11 22		6 1 2 1 1 3 2 3	23.33	25 57 4 21	8.8 6.4 3.2 5.7 6.4
	708 709 711 712	4 2	3	1			2 6 3 4		1	4	4			1	4 0.0 0	3	8.48
	716 717 718 719 720 721 722	1 5 3 5 3	4 2 5 1	1 2		1		1 3 1 1		3 4 3 5 3 5	4 3 5 3	1		2 2		2 4 2 4 1 1 2	5.
	723 726 727 728 729 731 733	8 5 4 5 3	5	4			67 8 5 4 5	6 4 3 2	1 1	7 8 5 4	7 8 5 4		L .	2		67 4 5 4 4 2	2 / 3 / 3 / 4 / 4 / 4 / 4 / 4 / 4 / 4 / 4

Table 3.—CHARACTERISTICS OF HOUSING FOR BLOCK AREAS, BY BLOCKS: 1950—Con.

		Al	l dwelling an	units by oc d tenure	oupancy		by co	velling un ndition a ing facili	nd	Oo	cupied dwel	ling un	its	Contra	et monthly rent	Value* of a	no-dwelling tructures
Block area	Block	Total*	Owner occupied	Renter occupied	Vacant non- seasonal not dilap.,	and non-	Number reporting	No private bath or dilap.	No running water or	Total	Persons roon Number	per 1 1.51 or	Occupied by non- white	Number reporting	Average monthly rent (dollars)	Number reporting	Average value (dollars)
С	735 739 745	1 3 19	2 17	1 2	for rent or sale	resident	3 19	3 3	dilap.	3 19	reporting	more		1 2		17	11,08
_	760	6	2	4			6	3	2	6	6	1		1		1	
D	1 2 3 4	2 7 7 2	6 6	1 1			7	1	1	7 7	7 7	1		1		6 5	5,0 () 4,9 ()
	4 5 6 7	108	5 8	3 28			1 0 6 9	4		1 0 8	1.0			3 1 8	16.33	7	6.75 6.12
	8 9 10	12 8	10 8	2		1	128	2	2	1 2 8	1,2 6	1		2 2	1 4.50	4 9 8	6,00 7,66 4,81
	11 12 13	4 2	2	1	1		. 4	1	1	3	3			2		а	4 4 4 6
	14	5 6 4	4 6 2 7	2 2			6 4 9	2 2 5	1 1 1	5 6 4 9	5 6 4 9	1 2		2 1		6 2 6	11.12 5.56 7.08
	16 18 19 20	9 1 4 7	4				3 7	3 2	1 1 1	4 7	4 7	. 2		1		4 5	3.87
	31	4	7 3	1 3			7	i	ī	7	7	1	i	1 3	28.66	3	4.5 C
	23 4 5 6 2 6 2 6 2 6 2 6 2 6 2 6 2 6 2 6 2 6	7 1 11 11 5	11	8		1	11	1	1	11	11	1		1 1		118	6.5 4 5.6 8
	26 27 28 29 30	5 4 7 31 15	4 6 88 14	1 3 1 1 1			5 4 7 31 15	1 1 2	1	5 4 7 31 15	10 5 4 7 31 15	a		3 1 1	31.33	24	7.2 ! 6.6 ! 4.6 ! 5.8 ! 4.7 !
	33 33 35 36	4 7 6 11 12	4 6 4 9 11	1 2 2 2 1			4 7 6 11 12	4 4 5 8 2 2	2 2	4 7 6 11 13	4 7 6 11 12 5	1 1		2 2 2 1	·	3 6 4 8 11	3,9 2 4,8 8 3,3 7 4,2 5 5,8 9
	37 38 39 40	113	11 3				11 3 5	а	2	1 1 3 5	11 3 5	1		,	17.66	11 3	6.4 C 5.5 C
	41 42 43	1 2 2 8	19	3 4	1	1	12	7		26	25			3 1 4		17	6.7 1 7.1 3 5.2 6
	47 48 54	5 1 7	19 5 6			"	5		1	5	7 1.4					5	9.2
	64 65 66 67 69	14 9 13 14 6 12	11 12 12 6	1 2			7 1 4 9 1 3 1 4 6	2 1	1 1 1	1 4 9 1 3 1 4 6 1 2	13 14 6	1	1	12212)	9 12 12 6 11	3,4 4,3 5,8 4,9 5,1 5,0
	71 772 773 775 775 778 7980		10 9 7 4 6 12 10	1 1 0		1 1	21	7 15 4 7 6 11 11	3 1 5 3	10 11 9 8 5 7 6 22 10	1 1 9 8 5 7 6 8 2 1 0		L	1 1 1 8		100974660198	15050507575 5858885885
	81 83 845 867 867 890 991	8 5 1 3 3 7 8 1 1 1 0 1 1 4 1 1 0 1 4 1 1 0 1 4 1 1 0 1 4 1 1 0 1 1 1 1	8 5 14 11 5 6 14 1 1 9 1 4	1 2 2 2 1 1	-		8 553784110417	1 1 6	1	8 5537841047	5 15 13 7 8 14 11		3	1 1 3		5411 115 5410 140 14	5.5.7 4.4.4 5.3.7 4.7.1 5.0.0 4.7.1 5.0.0 4.7.1 5.0.0
	92 93 94 95 96 97	20 16 21	7 3 17 4	1 1 2 1 2 1 2		1	i .	10		2 0 1 6 2 1	8 5 20 16 21		2	1 2 1 2 1 4	31.58 31.57	6	4,3 4,5 4,3 6,9 3,6
	105	1	5	,	5		1.6	,		1 6	5 5		1	6	5 2.3 3	5 9	9,4 8,0
	108	i i	<u> </u>		3		1 2			1 1	1 14			3	7 0.0 0	11	8.5

For renter - occupied dwelling units and vacant nonseasonal not dilapidated units, for rent.
For owner - occupied dwelling units and vacant nonseasonal not dilapidated units, for sale only.

Table 3.—CHARACTERISTICS OF HOUSING FOR BLOCK AREAS, BY BLOCKS: 1950—Con.

200 Company of the Co		٨١		units by od	cupancy	·	All dy by co plumb	velling ui ndition a ing facili	nits nd ties	Que	upied dwel	ling un	(ts		at monthly	Value ¹ of o	ne-dwelling -
Block area	Block	Total	Owner occupied	Renter occupied	Vacant non- seasonal not dilap., for rent or sale	Other vacant and non- resident	Number reporting	No private bath or dilap.	No running water or dilap.	Total	Persons room Number reporting	per 1.51 or more	Occupied by non- white	Number reporting	Average monthly rent (dollars)	Number reporting	Average value (dollars)
D	1115 115 116 118	26 22 21	5 21	1		1	5 81	8	. 8	2 2 2 2	5 22	3		1		5 21	7.600 5.033
	187 188 130 131 132	1 10 1 2 1.5	9 11	1 3 2		1	15	5 8 2	8	10 14 11	10 14 11	1 1		3 1	2 3.3 3	10 8	3,937 4,280 4,625
	133 134 135 136	11 17 17 18	9 14 15 13	3 2 4		1	11 17 17 18	1 4	1	17 17 17	17 17 17	1 1		2 2 1		13 14 13	5.61.5 4,200 3.846
	137 138 139 140 142 144 148	8 9 8 4 5 2 6	6 7 2 4 5	1 2 1		2 1	9 8 4 4	9 8 3	3 6 1	7 7 4 5	7 7 4 5	1		1 1 1		56 22 4 5	1700 1216 3675 6500
	155455678901 155555678901	1 10 14 12 18 18 18	9 13 11 15 13 14	1113547			11118871 11112	2	3	10 14 12 18 18 18	10 14 12 18 18 18	1 1	1	1 1 1 3 4 3 6	4 2.0 0 3 8.7 5 3 3.3 3 4 2.3 3	12	10,375 9,961 10,181 9,000 8,658 8,725 6,958
	162 163 167 169 1771 173	4 5 1 1 1 3 8 4 8	4 5 2 3 6	1 1 2		-	3 3 8	1 3 4	1 2 4	3 3 4 8	4	1 1		1 1 2		45	8,750 8,700 8,833 5,800
	176 178 179 180	34	19 10	5 2			23	1	i	3 24 18			\$	4 2	31.25	189	3.694 4.611
	118467890	11 6 8 4 3 2	8 5 6 3	3 1 2 1			1 1 6 8 4 3	3 4 7 4 3	2 2 3	11 6 8	11 6 8 4 3		2 1 1 1	3 1 1 1 1	4 5.0 0	7 5 5 2 3	6.1 4 2 3.5 0 0 3.2 0 0 1.4 0 0 3.8 3 3
	191 192 194	10	- 1	1	_		10	3	1	10	1.0		1	1		10	2.875 6.050 1.866
	195 197 198 199 201 202	7 11 12 11 33 19	12 11 20 12	1 2 7			11 12 11 32 19	9 2	3	10	12 9 32		4	1 2 7 2 2	3 6.0 C	12 11 13	14500
	203 204 205 206 206 209	6 9	17 6 8				2 0 1 1 2 2 6	3	l I	2 0 1, 1 2 3 6	1 1 2 3		3	8 3 6 1	4 1.8 3	5	6.38 4 8.400 10.68 7
	209 210 211 212	3	2	•	į,		1.8	()		1 1 1	1 4					3 4 10	11375
	214 215 216 219	1	4	1 1	-			ľ	1 2		5 5	•		1 1		1 4 6	4.250
	219 220 225 226 233 234	6	3	2 :				5 3 3	3 3	3	5 6		1	1 2		5	2.800 5.566
,	237 237 237 234 244 242	a	2	7 5 5 5 5 5 5 5 5 5 5 5 5 5 5 5 5 5 5 5	ı.	L	2 0	5 8 6 5	3 5	1	7 6 6	7	2	33		0 20 7 65 87	7.557 7.500 4.160 9.437

¹For renter - occupied dwelling units and vacant nonseasonal not dilapidated units for rent.

¹For owner - occupied dwelling units and vacant nonseasonal not dilapidated units for sale only.

Table 3.—CHARACTERISTICS OF HOUSING FOR BLOCK AREAS, BY BLOCKS: 1950—Con.

		All	dwelling			Francis -	All dy by co	velling ur ndition a ing facili	nits nd		upied dwel		-	Contra	1950—Cor	Value of o	ne-dwelling- tructures
Block area	Block	Total	Owner occupied	Renter occupied	Vacant non- seasonal not dilap., for rent or sale	Other vacant and non- resident	Number reporting	No private bath or dilap.	No running water or dilap.	Total	Persons room Number reporting		Occupied by non- white	Number reporting	Average monthly rent (dollars)	Number reporting	Average value (dollars)
D	243 244 246 247 248	8 8 13 8	8 7 12 7	1 1 1			8 8 13 8	8		8 8 13 8	8 6 13 8			1 1		8 7 11 7	5.062 10.714 8.409 9.071
	250 251 252 253	13 9 8 6 20	18 8 6 5	1 2 1 6	1		13 9 8 6 20	4 1 1	4	13 9 8 6 19	12 9 8 6 19			1 2 1 5	4 5.6 0	11 8 5 11	12181 6187 5500 7800 6272
	25555555555555555555555555555555555555	938858 118658 118619	77 10 9 8 13 4 10 8	8 8 8 8 8 8 8 8	1 1		9 13 18 18 13 13 11 11	911142523	2 5	9 13 18 18 34 18 16 10	9 1,8 18 34 18 12 16	1 1 1	1 4	268975662	3 0.0 0 3 4.3 7 2 9.2 2 3 7.1 8 3 1.8 0 3 1.3 3 3 6.0 0	8	8.500 8.500 6.575 6.028 7.000 6.020 7.166 4.137
	2 6 6 6 6 6 7 7 7 7 7 7 7 7 7 7 7 7 7 7	9 4 4 2 2 2 2 2 2 2 2 2 2 2 2 2 2 2 2 2	6 4258778725 11	8 3 4	3 2	1 1 1 1	20 30 38 107 84	5 2 6 3 2 1 3 6 5 5 4 5	3 1 45 15	8 2 4 9 2 0 3 0 7 1 0 7 7 8 3 1 1 2 1	8 21 49 20 27 377 1072 821 20		5	1	3 3 2 2 3 9 8 3 2 9 6 6 3 8 8 1 4 0 9 2 4 1 3 8 4 1 7 3 3 0 7 1 4 6 2 5	5 9 6	6.416 5.027 5.180 5.280 4.900 5.866
	276 2778 2778 2789 2881 2882 2885	2 954 558 558 558 554 671	7 16 17 130 16	22 25 24 11 15 22		1 1	28 45 44 24 25 36 36	97 8 2 2 3 3 1 3 2 8	1	29 41 41 24 25 36 36	29 41 41 24 24 38 35		1 2 2 2 2 2 2 2 2 2 2 2 2 2 2 2 2 2 2 2	20 23 23 11 14 22 21	47.70 463.9 36.00 41.36 33.98 44.81 33.19	25 11 11 5 7 4	9.1 0 0 6.7 9 0 5.5 4 5 6.4 5 6.3 5 7 5.8 7 5
	288901 288901 29993 2999 2999	597 888 163 134 87 9	12 11 8 13 12	4 8 1 7 9 4 5 7 1 1 5 3	1		1 12	9 6 3 16 13	1 4	12	27 20 15 14 27 87			1 6 9 9 1 4 4 3 6	3 2.8 1 4 1.5 5 3 1.0 0 2 8 0.0 0 2 4 0.0 0 1 9 7	5 10 7 5 1 10 1 10 5 10	7.316 6.966 5.900 3.371 2.820 3.820 3.570 4.216
	89990 89990 3008 3008 3008 3008	17 23 21 29 27 20	16	1 1 1 1 1 1 1 1 1 1 1 1 1 1 1 1 1 1 1 1	7 L L	1	111222221	5 5 5 5 5 1 6 1	3 3 3 3 3 3 3 3 3 3 3 3 3 3 3 3 3 3 3 3	122222222222222222222222222222222222222	1 1 6 2 1 6 2 1 6 1 6 1 6 1 6 1 6 1 6 1	5 5 7 7 3	1 1 1 1 1 1 1 1 1 1 1 1 1 1 1 1 1 1 1	13	2 0.4 2 3 4.9 2 7 3 5.4 2 1 3 4.1 8 2 3 5.4 6 5 3 3.1	5 1 2 1 0 6 0 1 2 5 7 7 1 4 6 5 5 1 4 6 6 6 6 6 6 6 6 6 6 6 6 6 6 6 6 6 6	6,300 6,900 7,333 6,625 7,166 7,312 7,035 7,083
	3009 3009 3113 3113 3113 3113		5 1.5 5 6 6 6 6 6 6 6 6 6 6 6 6 6 6 6 6 6 6	5 5 5 6 8 8 4	1 1		1 1	5 5 9 3 4 8	3	1 1 2 3 3 1	6 1 6 6 6 6 6 6 6 6 6 6 6 6 6 6 6 6 6 6	5 5 9 3 4 8	1 2			12	7.25 0 6.43 3 5.5 5.34 0 4.31 2 4.56 6 3.35 0 7 6.57 1 3.18 0
	771100000000000000000000000000000000000	7 3 5 1 1 1 1 1 1 1 1 1 1 1 1 1 1 1 1 1 1	62444211111665	4 441 955	1 2 1		1 1	3 4 2 0 6 5	6 3	1 2 1 6 1	4 4 2 1 1 1 1 5	1 6 5	1		1 1 1	1	5.450 4.333 5.370 9 3.744 5.750 5.900 5.675
	38 38 33 33 33	7 1 8 1 9 1	633366	5	1 2 3 1 6 5	1	1 2	3 1 4 4	1	а	6 2	63.26689	1		3 36.6 1 36.2 4 54.5	5 1 0 1	9 8.566 2 7.250 1 12.645 5 12.600 9 7.573

For renter - occupied dwelling units and vacant nonseasonal not dilapidated units for rent.
For owner - occupied dwelling units and vacant nonseasonal not dilapidated units, for sale only.

HOUSING-BLOCK STATISTICS

Table 3.—CHARACTERISTICS OF HOUSING FOR BLOCK AREAS, BY BLOCKS: 1950—Con.

		Al	dwelling t	inits.by od d tenure	cupancy		by co	velling un ndition a ing facili	nd	Oo	upied dwel	ling uni	ts		et monthly rent ¹		ne-dwelling tructures
Block area	Block	Total	Owner occupied	Renter occupied	Vacant non- seasonal not dilap., for rent or sale	Other vacant and non- resident	Number reporting	N.	No running water or dilap.	Total	Persons roon Number reporting		Occupied by non- white	Number reporting	Average monthly rent (dollars)	Number reporting	Averago value (dollars)
D	3357890 335333441 335333441 33444 33444 3344	5297294189	11024205067 111111111111111111111111111111111111	1 272099129 11 19 11 29	1 3		5297294188	5 86 4 9 112 123 11	4 1 1	5296294186	5286294185	1 1 1	2 9 10	13 70 109 189 21	38.53 3514 3610 25.80 29.77 36.94 18.00	8 10 11 10 8 47 6	6748633 6333 6458 6456 4456 456 456
	33448901233 3448901233 35555 35555	182 1007 773 221 3433	37 44 16 115 115 19	16966 11644	1 1 3 3 3	1	17976292123 2345	99 455 15 4824	1 1	17977 2345	180 99 74 99 23 33 43 5	1 1 2 2 2 2 2 3 1		1542 662 1662 1643	39.46 38.89 39.45 59.55 41.20 461.23 38.04 36.81	1216 36008	6.96 12.33 9.08 5.85 6.13 5.31
	355 356 357 358 359 360 361	15 32 47 35 61 89	4 9 12 8 8 8	11 23 34 25 48 81	3	1 5	15 32 47 35 60 89	9 11 23 8 11 34	1 2	1532 4633 569	15 32 45 33 55 89	2 2 2 2 2 2 2 2 2 2 2 2 2 2 2 2 2 2 2 2		11 20 33 25 47 79	37.09 45.80 29.42 33.80 43.44 51.86	16173	8.1 6 6.2 8 7.6 6
	362 363 364	118 5 7	8 1 6	104	6		117 5 6	5 8 4 4	3 2	112	111 5 6	6		109	41.78 19.00	5	3.20
	365 366 367 368 369 370	25 16 11 33 21 44	8 5 1 7 12 19	17 9 10 26 8 22	3	1	2 4 1 6 1 1 3 1 2 1 4 4	7 15 8 17 9	9 3	25 14 11 33 20 41	25 14 10 31 20 41	2 3 1 2	9	16 11 10 25 6	3 1.6 2 1 8.6 3 2 6.7 0 2 4.2 0 3 2.0 0 2 5,8 2	2 8 15	5.8 8.1 3.8 4.7
	372 373 374	4 a 3 1	16 15	2 6 1 6			42 31	2 5 5		42 31	4 2 3 1	3 1		25 16	8 8.9 6 3 6.0 0	12	5.8 6.3
	3777890123 3777890123 33333333333333333333333333333333333	30700067 20067 11123 18	19 17 15 15 14 12 7 18 16	1 1855 585	1	1	32221112121	3 4		30 25 20 30 16 17 15 23	15	1 1		1085523775	39.00 33.62 43.00 41.20 58.00 38.28 44.00	12 12 13 11	7.6 11.4 7.2 7.8 7.8 7.8 7.8 7.8 9.0
	38567388738939933993	16 13 13 17 17 13 15 5	12 10 17 11 11 7	6 2 3	1	1	2433572055	3 3 2	2	166 127 117 117 1105 5	14 13 12 17 17 13 10	1	1	4 2 1 2 3 3 3 1 1 1	1	12 10 17	5.9.8.0.4.5.4.3.9. 67.5.4.3.9. 5.7
	395 396 397 398 399		15 15 11	3			1 5 1 8 9	2 5 3 4	5 3	1 5 1 6 1 1	15 18	1		1 2		2 2 13 15 10	6.1 5.6 4.9
	401 403 403 404	47	3 4	11	1	. 1	3 6	17			5 42	;	5	1 1 7 1	25.14	5 3 2 2	4.6 2.6 3.9
	4 0 5 4 0 6 4 0 7 4 0 8 4 0 9	14	1.3	1			1 4	i a	1	1	1 4 7			1		1 2 7	8.0
	411 412 413 414 415	11	5	1 1	1		10	1	3	3	10			1 1 1		5 2 5	8.1 5.3 3.6
	4178 4178 4199 421423	13 12 17 27	11 11 14 17		3 1	1	1 1 2 1 2 2 2 2 2 2 2 2 2 2 2 2 2 2 2 2	3 3	1 2	1 1 2 2 2	1 1 2 1 2 1 2 1 2 1 2 1 2 1 2 1 2 1 2 1		1 1	2 1 3 3 8	17.00 30.00 29.12 32.14	10 10 4 13 13	7.3 8.8 5.3 7.3 6.8

¹For renter - occupied dwelling units and vacant nonseasonal not dilapidated units, for rent.

²For owner - occupied dwelling units and vacant nonseasonal not dilapidated units, for sale only.

Table 3.—CHARACTERISTICS OF HOUSING FOR BLOCK AREAS, BY BLOCKS: 1950—Con.

	. 4. 1.	A		units by od d tenure		CO O	All di by co	velling u ndition t ing facil	nits ind		supled dwel		ro-T	Contra	et monthly rent ¹	Value* of o	ne-dwelling- tructures
Block area	Block	Total	Owner occupied	Renter occupied	Vacante non- seasonal not dilap.,	Other vacant and non-	Number reporting	No private bath or	No running water or	Total	Persons roon Number	1.51	Occupied by non- white	Number reporting	Average monthly rent	Number reporting	Average value (dollars)
					for rent or sala	residenti		dilap.	dilap.	 	reporting.	or more		·	(dollara)		(Homes)
a	423 424 425 426 427	2 3 3 2 3 1 3 5 2 9	15 19 18 15	17 12 17	1	,	22 32 31 35 28	15 12 11	8	22 331 35 29	22 331 35 28	1 1 2 2	1	9 16 18 15 13	89.55 89.68 30.83 37.60 34.00	12 16 9	5.166 6.216 5.350 5.044 5.409
 	428 429 430 431 432	36 31 87 38 41	1.0 1.2 1.1 2:0 7	26 18 14 15 34	1 3	1	36 31 87 37 41	17 8 14 21 31	1 18	36 30 25 35 41	34 30 25 35 39	2 2 2 7	5	26 17 15 17 33	26.88 26.64 26.06 27.41 19.69	11 7 14 4	6.333 5.636 4.785 3.021 3.125
	433 434 435 436	24 13 7 88	5 9 1 12	19 4 1 73	3:	5.	2 4 1 3 7 8 6	38	4 2 3	2 4 1 3 8 5	24 13 2 84	7	4.	18 4 1 76	28.72 13.50 38.75	4 8	5.475 6.125 6.750
!	437 438 439 440 441 442	20 83 34 31 46 52	5 8 2 4 6 10	1.5 752 2.7 4.0 4.1	2.		20 82 33 31 46 52	521 521 169 34	48 11 1	20 83 34 31 46 51	20 83 34 31 45 5	6 3 1 4 3		1732702	4492 3111 3659 3859 3858 3997	11 11	
!	443 444 445 446 447	33 30 46 76 45	1.3 1.1 8 9	2 0 1 9 3 6 6 5 3 8	3	111	31 30 46 72 45 53	15 17 29 6	5 1 11	33 30 44 74 45	3.1 3.0 4.3 7.0 4.5 5.4	± 3	+*	18 19 36 63 38	43.05 3.064 3.7.80 5.7.12 42.68	2	5.900 6.571 5.500
	448 449 450 451 453	54 49 21 35 5	4. 6. 1. 2.	38 50 43 21 32	2		53 49 21 31 5	11 18 10 24 2	11 18 12 5	45 54 49 21 35 5	54 49 21 30 4	7 3 4 3		48 41 21 31	4 2.68 5 7.06 4 3.3 4 3 7.4 7 3 5.7 0 4 0.0 0	4	8,750
	454 455 456 457 458	21 27 48 39 29	1 7 24 23 5	20 20 34 16 24			2448645 245 245 245	15 10 35 18	8 1 6 5	21 27 48 39 29	21 26 48 39	6 3 3 1 3		180254 184	25.83 2415 2434 21.53 26.08	16 16	3.850 5.000 3.906 5.500
	459 461 462 463 464	35 22 28 28 19	7 92 17 17	25 11 16 11 12	22		21 27 27 19	131131		35 28 28 19	34 20 27 28 19	1	. #-	24 13 14 11 11	34.62 88.92 27.87 35.81 32.45	6	5375 5833 6500 6583 6871
	46567 4667 4669 4771 4773 4774	37 16 23 16 9 14 11 12	295 202 188 990 10	18 133 115 22	1		37 143 136 99 112 112	2 3 2 2 1 3	3	3763599412	37 1635 199 111 123	3 1		1893311418	29.25	18 47 17 17 77 79 9	752380 5075620 5075620 5075620 607855 607855
	475 476 477 478 479	11 29 11 8	11 23 8 8	6 3			11 89 11 8	1 6 6 6	6 1 4	11 29 11 8	11 29 11 8	2		, 1 0	2433	6 7 6	5845 5694 4216 4071 4583 1875
	480 481 482 483 484	7 5 6 6 5	11544	3 4 1 2 1			5,65	5 2 3 2 2	1 1	7 5 6 5	7 5 6 6 5	3 1 1	1	1	9.00 29.50		3,820 4,875 6,600
	485 486 487 488	5 11 5 2	3 9 4	3 1		1 W 4	1 1 5 5	1		1 1 5	11 5			3 1 1	X as	9 4	5.0 5 5 4.0 0 0
	489 490 491 492 493 494	10 5 3 7	10 2 3 2 3	2		1	1 3	8 1	1	5 1 0 4 3 2 7 7	10 4 3 2 7		You	3	2 2.7 5	1023	6500 6520 4866
	495 496 497 498	5 5 6 4	5 4 4 3	1 2 1		1 4	5 5 6 3	1 9		5 5 6	5 5 6 4		2 × 2 ×	1 2 1		5 3 4 2	9,900 9,666 5,250
	504 505 506 507 508 509	14 12 10 7 10	14 10 8 4	2 2 3 6 2			14210710713	1	1 1	1 1 2 1 0 7 1 0 1 3	1 7		5 1 5 1 7 1	2 2 3 6 2	2 6.00 3 3.50	138 8 440	5,9 2,5 5,1 2,5 5,1 2,5 6,2 3,7 5,8 5,9
s - 2	510 511 512 513	16 25 14	107	1	1	1	16 85 14 9	1 4 1		15 25 14	25	1		124	3 4.5 0 3 8.7 5	9 7	6.750 5.300 6.333 6.385
	514 515 516	20 16 32	14	6	1		20 15 30	5		20 16 31	1.5	3	1 " ,	5 2 15	84.40	12	4.450 4.758 5.880

For conter - occupied dwelling units and vacant nonseasonal not dilapidated units for rent.
For owner - occupied dwelling units and vacant nonseasonal not dilapidated units, for sale only.

HOUSING-BLOCK STATISTICS

Table 3.—CHARACTERISTICS OF HOUSING FOR BLOCK AREAS, BY BLOCKS: 1950—Con.

		Al	l dwelling ar	units by oo d tenure	сирапсу		by co	velling u ndition r ing facili	nd	Occ	cupied dwel	ling uni	its	Contra	ot monthly rent ¹	Value ³ of or unit at	ne-dwelling ructures
Block area	Block	Total	Owner occupied	Renter occupied	Vacant non- seasonal not dilap., for rent or sale	and non-	Number	No private bath or dilap.	No running water or dilap,	Total	Persons room Number reporting		Occupied by non- white	Number reporting.	Average monthly rent (dollars)	Number reporting	Average value (dollars)
D	517 518 519 520 521	21443 437	7 6 9 13	2 0 8 2 5 2 9 2 9		1 1	2132316428	9.6648 22		27 14 34 42 36	27 14 33 41 36	1 3 4 11		19 83 29 27	31.68 36.62 37.736 22.86 22.00	5 3 8 11	4,90 3,90 4,11 4,54 3,00
••	523 523 524 525 526	5 1 4 3 2 8 8 8 7	1 1	6 1 3 3 1 8 2 7			14 32 8 26	6 11 31 8 2	6 2 1	1 4 3 2 6 2 7	14 32 8 27	11 6 3 2	1	7 6 11 31 8 26	1 8.66 2 2.1 8 2 8.3 2 4 8.0 0 3 5.9 6	1	3,00
	527 5289 5330 5332 5334	2132242 47423 3	1 9 13 15 7	27 8 19 8 27 57	2 2 8	3	88 130 813 410 410	2 7 1 3 7 2 2 5 6 3 2	2 2 3 2 1 5	28 10 28 21 42 64 38	28 10 28 21 37 63 38	3 1 1 1 4 6		26 21 26 65 30	23.46 36.62 37.42 33.11 36.23 31.55 32.00	1 5 9 11 2 2	7.50 5.33 6.11
	535	88	1	27		1	3 3 8 8	28	2 7	3 2 2 8	3 0 2 8	11		3 O 2 G	41.63 2411		
	538 539 540 541 543	7 14 20 5	8	14 17 5	1	1	11 20 5	10 16 5	1 1 1 1 5	1 4 1 9 5	14 19 5	1	3	13 17 5	23.00 331.5 27.35 23.00		
	544 545 546 547 548	18 33 51 37 7.4	3 6 18 24 39	15 26 33 13	1		1 8 3 3 5 0 3 5 7 3	9 14 24 6 24	16 6	18 32 51 37 73	18 32 51 37 73	3 3 1 3		14 26 33 12 29	2 9.3 5 2 7.6 1 2 8.9 3 2 6.5 8 2 2.2 4	1 12 19 32	4.70 4.93 4.56
	549 550 553 554	18 15 8	11 10 6 8	7 5 1		1	1 8 1 5 8 8	10 6	8	18 15 7 8	18 15 7 8	1		7 4 1	2 6.0 0 1 8.7 5	10 5	3.7 5 4.3 0 5.8 6
	5556 5557 5558 5559 560	8 12 19 15 8 5	10 16 11 7	2 3 4 1 1			1 2 1 9 1 5 8 5	5 3 1	1	8 12 19 15 8	12 19 15 8 5	3 1		2222	4 2.6 6	8 6 9 15 10 5 4	60.6 79.1 65.2 79.3 65.2 79.3 8
	561 562 563 564	5 4 6	4 4 5	1			5 4 6			5 4 6	5 4 6	1		1		4 4 5	5.5 0 4.9 7 5.7 6
	565 569 570 571 572 573	1 2 4 4 7 6 5	1 1 7 6 5	3		1	4 3 7 6 5	1 1 2 3	1 1 1	3 4 7 6 5	3 4 7 6 5	1		3	2 4.0 0	1 1 7 6 5	5.28 4.50 4.1.0
	574 575 576 577 578 579 580 581	5 10 9 6 15 11 3	10 8 6 13 9 2	2 1 2 3 1 1 13			5 10 9 6 15 11 3	4 1 2 2 10	3	5 10 9 6 15 11 26	5 10 9 6 15 11 3	1		2 1 2 3 1 12	31.41	3 10 7 6 13 9	3.50 5.30 7.01 6.58 7.42 6.83
	582	13	19	11		1	13	2 4 8	12 8	41 13	13	5 1		2 2 1 1	26.09	12	5.00
	584 585 586 588 589	17 10 15 1	125	12 10 12	1	3	48 16 10 15	10 10 15	12 10 10	49 17 10 13	19 17 10 12	9 3 1		37 12 10 12	2 5.7 5 2 5.4 1 3 5.9 0 2 6.5 0	5 2	3,24
	590 591 593 593	27 9 2		27			2 7 9	27		27	27			27	3 2.8 5 3 7.5 5		
	594	34	4	29		1	34	25	14	33	33	6		28	39.28	1	
	596 597 598 599 6001 602 603	3 6 2 1 3 2 1 1 9 1 1 9	3 2 2	27 5 10 21 12 31	1 1 1	1	32 6 12 13 13 31	30 5 6 7 13 25	10	14 29 6 12 21 13 31	14 29 6 12 21 13 31	1 1 1		1475 1212 1213 9	1400 1618 4240 6390 3123 2241 3515	1	
	605 607 608 609 611 612 613	2 93 37 44 19 39	10 18 10 7 6	81 19 34 12 33	1	1	92 37 44 19	73 21 24 14 27	46 17 18 7	91 37 44 19	91 37 44 19	5 1 6		77 19 33 12 33	31.55 23.31 28.66 38.41 36.90	3 15 5 4 2	3.2 4.5 5.5 7.8

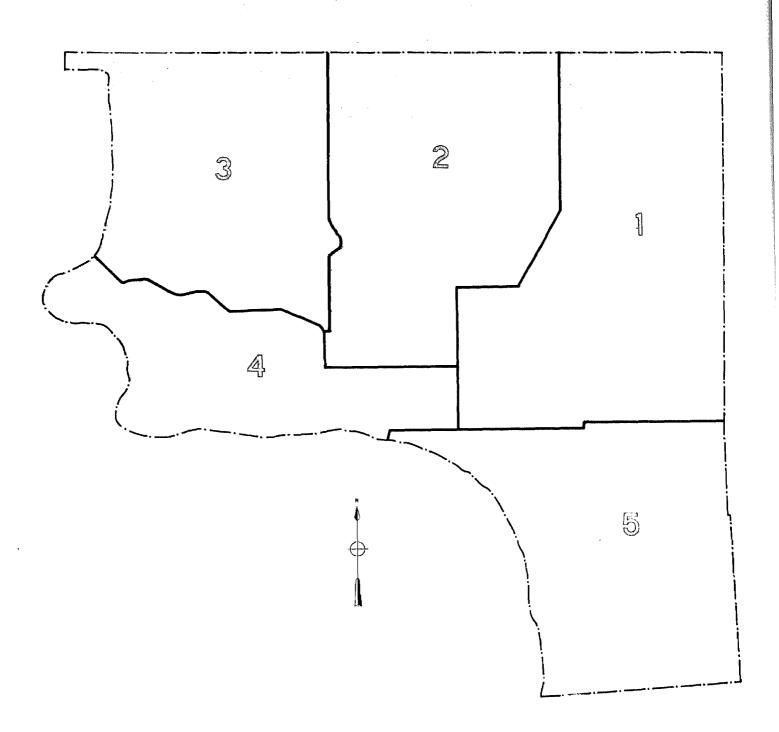
¹For renter - occupied dwelling units and vacant nonseasonal not dilapidated units for rent.

²For owner - occupied dwelling units and vacant nonseasonal not dilapidated units, for sale only.

Table 3.—CHARACTERISTICS OF HOUSING FOR BLOCK AREAS, BY BLOCKS: 1950—Con.

		Al	l dwelling an	units.by od d tenure	cupancy		by co	velling u ndition s ing facil	ind	Ooc	upled dwel	ling uni	its		ct monthly		ne-dwelling- tructures
Block area	Block				Vacant non- seasonal	Other		No	No running		Persons roon		Occupied		Average		Average
		Total	Owner occupied	occupied		and non-	reporting	private	1	Total	Number reporting	1.01	has man	Number reporting	monthly rent (dollars)	Number reporting	value (dollars)
0	616 618	41	, qq - 30	. 4			4	4		4	4			4	1 5.7 5		İ
	619 620 622 624	23 10 31		3 8 8 8 3 0		1	3 2 7 31	22 7 28		3 23 10 30	22 7 30	1		22 7 30	3 3 3 3 3 6 1 8 2 6 2 8 3 0 8 3		

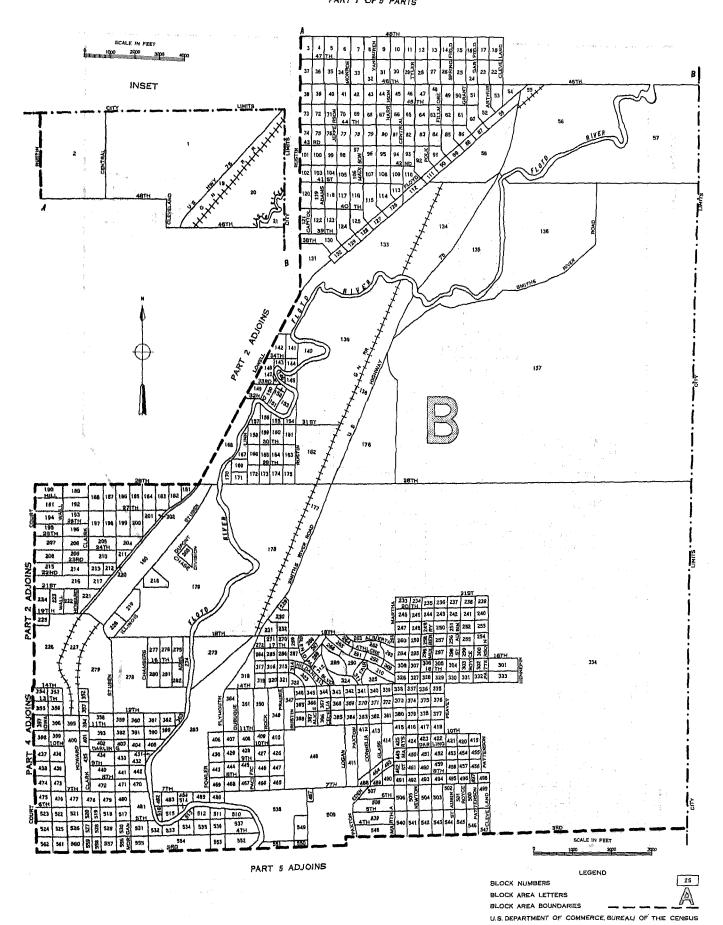
For renter - occupied dwelling units and vacant nonseasonal not dilapidated units, for rent.
For owner - occupied dwelling units and vacant nonseasonal not dilapidated units, for sale only,



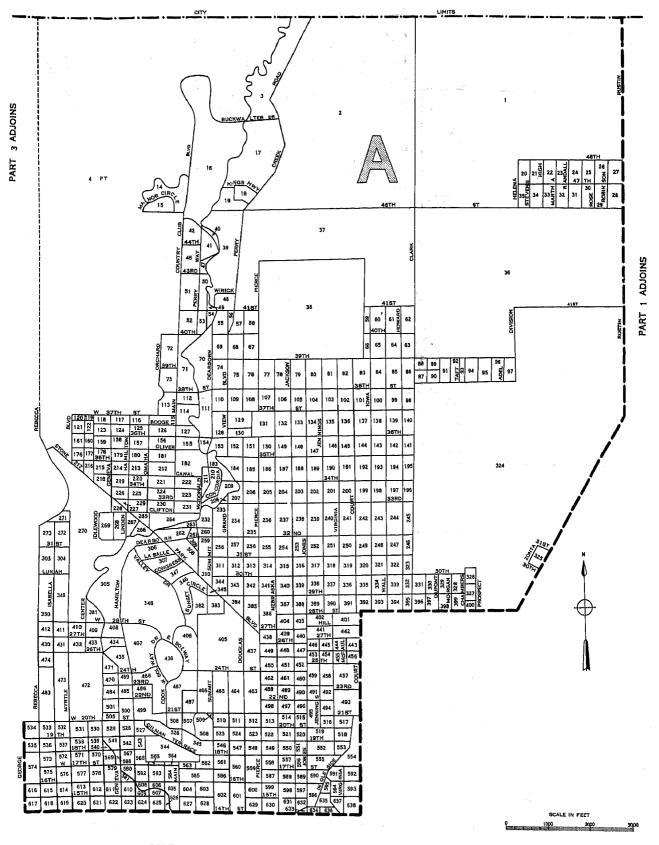
LEGEND

PART NUMBER

PPMARK 1



SIOUX CITY, IOWA, BY BLOCKS: 1950 PART 2 OF 5 PARTS



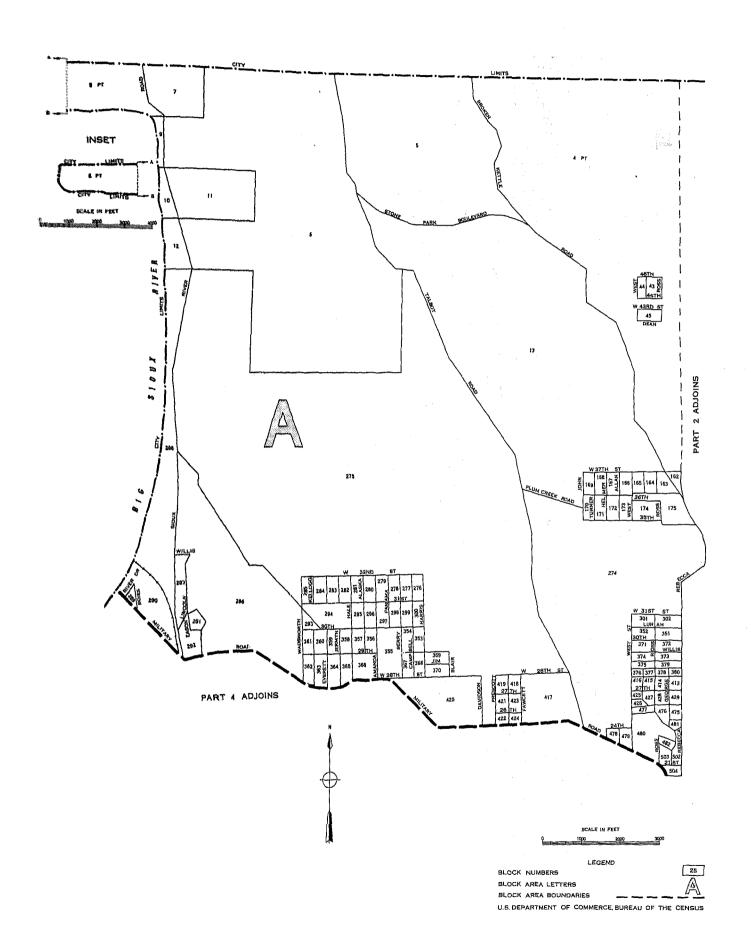
PART 4 ADJOINS

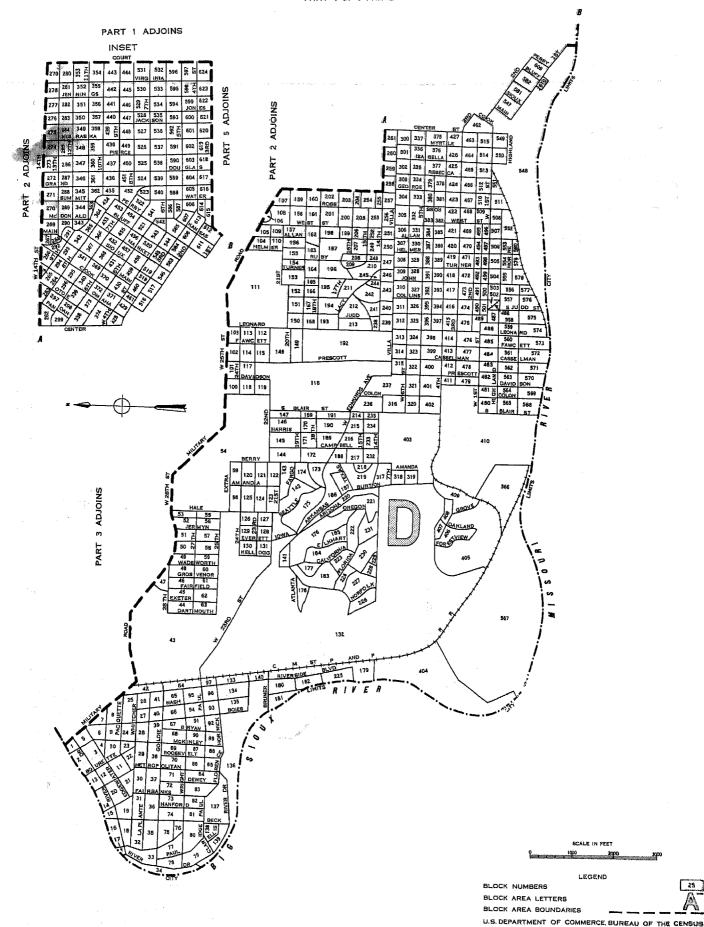
LEGEND

BLOCK AREA LETTERS
BLOCK AREA BOUNDARIES

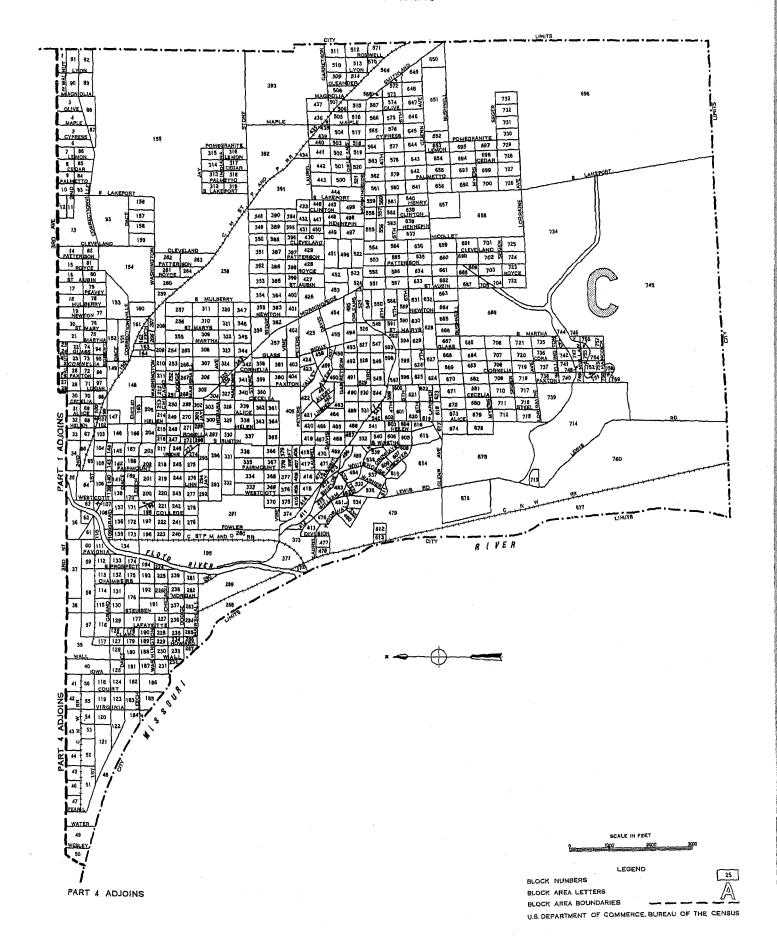
U.S. DEPARTMENT OF COMMERCE BUREAU OF THE CENSUS

25






SIOUX CITY, IOWA, BY BLOCKS: 1950 PART 5 OF 5 PARTS



1950 UNITED STATES CENSUS OF HOUSING

U.S. DEPARTMENT OF COMMERCE - BUREAU OF THE CENSUS



SOMERVILLE, MASS. BLOCK STATISTICS

U. S. CENSUS OF HOUSING: 1950

Volume

- I General Characteristics
- II Nonfarm Housing Characteristics
- III Farm Housing Characteristics
- IV Residential Financing
- V Block Statistics

Housing statistics for census tracts are to be included in the Population reports on census tracts.

U. S. CENSUS OF POPULATION: 1950

Volume

- I Number of Inhabitants
- II Characteristics of the Population

Succeeding volumes will cover the following subjects:

Census Tracts, Nativity and Parentage, Nonwhite Population by Race, Persons of Spanish Surname, Institutional Population, Differential Fertility, Labor Force Characteristics, Occupation, Industry, Income, Internal Migration, Education, Characteristics of Families and Households.

UNITED STATES CENSUS of HOUSING: 1950
U.S. DEPARTMENT OF COMMERCE
CHARLES SAWYER, Secretary

BUREAU OF THE CENSUS
ROY V. PEEL, Director



BLOCK STATISTICS

SOMERVILLE MASSACHUSETTS

Prepared under the supervision of Howard G. Brunsman, Chief Population and Housing Division

1950 HOUSING CENSUS REPORT VOLUME V, PART 181

UNITED STATES GOVERNMENT PRINTING OFFICE 1952

BLOCKS · CENSUS TRACTS



BUREAU OF THE CENSUS

ROY V. PEEL, Director

A. Ross Eckler, Deputy Director
Howard C. Grieves, Assistant Director
Conrad Taeuber, Assistant Director
Morris H. Hansen, Assistant Director for Statistical Standards
Robert Y. Phillips, Assistant Director for Operations
Calvert L. Dedrick, Coordinator, International Statistics
Frank R. Wilson, Information Assistant to the Director

Population and Housing Division-

HOWARD G. BRUNSMAN, Chief WAYNE F. DAUGHERTY, Assistant Chief for Housing ROBERT B. VOIGHT, Assistant Chief for Operations HENRY S. SHRYOCK, Jr., Assistant Chief for Population EDWIN D. GOLDFIELD, Program Coordinator

Quality and Equipment Statistics—Robert C. Hamer, Chief Inventory Statistics—Carl A. S. Coan, Chief Developmental Programs—J. Hugh Rose, Chief Residential Financing—Junia H. Honnold, Chief Territories and Possessions—Joel Williams, Chief Statistical Sampling—Joseph Steinberg, Chief Statistical Procedure—Morton A. Meyer, Chief Processing Operations—Milton D. Lieberman, Chief

Administrative Service Division—Walter L. Kehres, Chief Agriculture Division—Ray Hurley, Chief Budget Officer—Charles H. Alexander Business Division—Harvey Kailin, Acting Chief Field Division—Lowell T. Galt, Chief Foreign Trade Division—J. Edward Ely, Chief Geography Division—Clarence E. Batschelet, Chief Governments Division—Allen D. Manvel, Chief Industry Division—Maxwell R. Conklin, Chief Machine Tabulation Division—C. F. Van Aken, Chief Personnel Division—Helen D. Almon, Chief

SUGGESTED IDENTIFICATION

U. S. Bureau of the Census. U. S. Census of Housing: 1950. Vol. V, Block Statistics, Part 181.
U. S. Government Printing Office, Washington, D. C., 1952

For sale by the Superintendent of Documents, U. S. Government Printing Office, Washington 25, D. C., or any of the Field Offices of the Department of Commerce - Price 15 cents

PREFACE

This report presents statistics on characteristics of dwelling units by blocks for the city. The tabulations are based on data from the 1950 Census of Housing, taken as of April 1, 1950. Authorization for the 1950 Census of Housing as part of the Seventeenth Decennial Census was provided by the Housing Act of 1949, approved July 15, 1949.

The major portion of the information compiled from the 1950 Census of Housing appears in Volume I, General Characteristics; Volume II, Nonfarm Housing Characteristics; Volume III, Farm Housing Characteristics; Volume IV, Residential Financing; and Volume V, Block Statistics. Volume V consists of separate reports, issued as bulletins for each of the 209 cities which in 1940 or in a subsequent census had a population of 50,000 or more. These reports will not be bound into a single publication.

The subjects covered in both the 1950 and 1940 reports on characteristics of dwelling units by blocks are substantially similar.

This report was prepared under the direction of Howard G. Brunsman, Chief, Population and Housing Division, and Wayne F. Daugherty, Assistant Chief for Housing. Robert C. Hamer, Chief, Quality and Equipment Statistics Section, was in charge of coordinating the content and the format of the report with assistance from Carl A. S. Coan, Chief, Inventory Statistics Section; Floyd D. McNaughton, Chief, Equipment and Facilities Unit; Beulah Washabaugh, Chief, Tenure and Vacancy Unit; and Walter A. Hines. The compilation of the statistics was under the supervision of Robert B. Voight, Assistant Chief for Operations.

The collection of the information on which these statistics are based was under the supervision of Lowell T. Galt, Chief, Field Division. The geographic work, including the assignment of all block numbers and the preparation of maps, was under the supervision of Clarence E. Batschelet, Chief, Geography Division. The data were tabulated under the supervision of C. F. Van Aken, Chief, Machine Tabulation Division.

February 1952.

SOMERVILLE, MASS.

CONTENTS

INTRODUCTION

General	Page 1	Definitions and explanations—Continued	Pago
Related reports	1 1 1 1	Condition and plumbing facilities Persons per room Color of occupants Contract monthly rent Value of one-dwelling-unit structures Number reporting Block identification	2 2 2
	TAB	LES	
Table 2.—Characteristics of housing by census tracts: 1950			3

Map of city, by blocks, appears following last page of tables.

VI

BLOCK STATISTICS

INTRODUCTION

GENERAL

Volume V of the Reports on Housing consists of a separate report for each of the 209 cities which in 1940, or in a subsequent census prior to 1950, had a population of 50,000 or more. Each report presents for the city, by blocks, tabulations for a limited number of subjects obtained in the Census of Housing. The subjects in these reports are similar to those in the block statistics supplements to Volume I of the reports of the 1940 Census of Housing. The subjects in this report present the number of dwelling units classified by occupancy and tenure, condition and plumbing facilities, persons per room, color of occupants, average contract monthly rent of renter-occupied and selected vacant units, and the average value of one-dwelling-unit owner-occupied and selected vacant structures. In table 1, the statistics for these subjects are summarized for the city. Table 2 contains the statistics for census tracts. In table 3, the data are presented by blocks within census tracts. Maps identifying the location of each block and the census tract boundaries are a part of this

Related reports.—Related statistics for this city are contained in the Reports on Housing, Volume I, General Characteristics; and in the Reports on Population, Volume I, Number of Inhabitants, and Volume II, Characteristics of the Population.

The Reports on Housing for each State in Volume I present data on the characteristics of dwelling units for the State by residence (urban, rural nonfarm, and rural farm), for standard metropolitan areas, urbanized areas, counties, for urban places, places of 1,000 to 2,500 inhabitants, and rural-nonfarm and rural-farm dwelling units for each county. Wach report includes the following subjects: occupancy, tenure, race of occupants, type of structure, year built, condition and plumbing facilities, water supply, toilet and bathing facilities, number of rooms, number of persons, persons per room, electric lighting, heating equipment, heating and cooking fuels, refrigeration equipment, kitchen sink, radio, television, and, for nonfarm units, the contract monthly rent, gross monthly rent, and value of one-dwelling-unit structures.

Volume I of the Reports on Population shows the 1950 population of each county and of each minor civil division within the county. It also contains figures for each incorporated place, for each unincorporated place with 1,000 or more inhabitants, and for incorporated places of 5,000 or more by wards. A special series of tables presents data for each urbanized area giving the incorporated places and portions of minor civil divisions within it.

Volume II of the 1950 Population Reports contains statistics on the general characteristics of the population. Chapter A of this volume repeats the figures on number of inhabitants as shown in Volume I; Chapter B presents demographic, economic, and social characteristics of the population; and Chapter C gives more detailed cross-classifications for States and large cities and standard metropolitan areas.

Census tracts.—Census tracts are small areas into which certain large cities have been subdivided for statistical and local administrative purposes. In most cases the tracts are permanently established, so that comparison may be made from census to census. The boundaries of tracts are established so as to include approximately equal numbers of inhabitants or equal areas; and each tract is designed to represent an area that is fairly

homogeneous in population characteristics. Although the tracted areas of some cities extend into the suburbs, the data shown in this report are restricted to the tracts within the corporate limits of the city.

Use of data.—The tabulation of housing characteristics for areas as small as city blocks provides descriptive material of considerable value for technical studies of housing in the city. The statistics will be useful in compiling totals for special types of areas that may be defined to meet the requirements of individual investigators. Users of the data should bear in mind that in practically all cases the data for a given block represent the work of only one enumerator. Consequently, housing characteristics for blocks are subject to a wider margin of error than is to be expected in the figures for tracts or wards which represent returns made by a number of enumerators. Misinterpretation of instructions by one enumerator may cause a significant bias in the statistics for a block even though it may have a negligible effect upon the figures for larger areas. In particular, the enumeration of "condition" depended to a considerable extent upon the judgment of the individual enumerator. Also, failure to indicate the correct block number for a significant number of dwelling units may introduce errors into the block data.

Comparability with 1940 Housing Census data,—In the 1940 Census of Housing, reports entitled "Block Statistics" were issued as supplements to the first series of Housing bulletins. These supplements consisted of separate reports for each of the 191 cities which had 50,000 inhabitants or more in 1930.

In the 1950 reports, the block numbers used are different, in most cases, from those used in the 1940 reports. Therefore, to compare 1940 and 1950 data for a given block, it is necessary to locate the block on the maps to obtain the corresponding 1940 and 1950 block numbers.

The subjects in both the 1940 and 1950 reports are substantially similar. However, data on number of structures, year built, and mortgage status have been omitted from the 1950 report. Furthermore, in the 1940 reports average contract or estimated monthly rent was reported for all dwelling units while in 1950 average contract monthly rent is reported for some, and average value for other, dwelling units.

DEFINITIONS AND EXPLANATIONS

More detailed and complete definitions are presented in Volume I of the Housing Reports,

Dwelling unit.—In general, a dwelling unit is a group of rooms or a single room, occupied or intended for occupancy as separate living quarters, by a family or other group of persons living together or by a person living alone.

A group of rooms, occupied or intended for occupancy as separate living quarters, is a dwelling unit if it has separate cooking equipment or a separate entrance. A single room, occupied or intended for occupancy as separate living quarters, is a dwelling unit if it has separate cooking equipment or if it constitutes the only living quarters in the structure. Also, each apartment in a regular apartment house is a dwelling unit even though it may not have separate cooking equipment. Excluded from the dwelling unit count are large rooming houses, institutions, domitories, and transient hotels and tourists courts.

In the 1940 Census, a dwelling unit was defined as the living quarters occupied or intended for occupancy by one household.

A household consisted of a family or other group of persons living together with common housekeeping arrangements, or a person living entirely alone. However, the enumerator was not explicitly instructed to define rooms as dwelling units on the basis of cooking equipment or separate entrance.

The number of dwelling units in the 1950 Census may be regarded as comparable with the number of dwelling units in the 1940 Census. Some living quarters may have been classified as separate dwelling units in the one census and not in the other. Further, in the 1950 Census, living quarters with five or more lodgers were not tabulated as dwelling units; generally, such quarters were included in the 1940 dwelling unit count. However, the net effect of these changes is probably small.

Occupancy and tenure.—Dwelling units are classified by occupancy and tenure into four groups: owner-occupied; renter-occupied; vacant nonseasonal not dilapidated, for rent or sale; and other vacant and nonresident. A dwelling unit is classified as owner-occupied if it was owned wholly or in part by the head of the household or by some related member of his family living in the dwelling unit. All other occupied units are classified as renter-occupied whether or not cash rent was actually paid for living quarters. Rent-free units and living accommodations received in payment for services performed are thus included with the renter-occupied units.

A dwelling unit is considered vacant if no persons are living in it at the time of enumeration. New units not yet occupied were enumerated as vacant dwelling units if construction had proceeded to the extent that all the exterior windows and doors were installed and final usable floors were in place. The classification "Vacant nonseasonal not dilapidated, for rent or sale" is descriptive of the vacant dwelling units reported in this classification. "Other yacant and nonresident" units include all dilapidated and seasonal vacant units as well as the not dilapidated units which were not for rent or sale.

Because of changes in enumeration procedures, the counts of total vacant units in 1940 and 1950 are not strictly comparable. In 1940, vacant units were enumerated if they were habitable; units uninhabitable and beyond repair were excluded from the enumeration. In 1950, units were included regardless of condition if they were intended for occupancy as living quarters. Therefore, no comparison should be made between the data on "vacant nonseasonal not dilapidated, for rent or sale" units from the 1950 Census and data in the 1940 Census reports.

In both censuses, dwelling units occupied entirely by non-residents were included with vacant units not for rent or sale. Trailers, tents, houseboats, and railroad cars which were vacant were excluded from the dwelling unit inventory in both 1950 and 1940.

Condition and plumbing facilities.—Data on condition of a dwelling unit are shown in combination with data for selected plumbing facilities and are, therefore, limited to units for which both condition and plumbing facilities are reported. Plumbing facilities include water supply, toilet facilities, and bathing facilities.

The category "with private bath" includes those dwelling units reported with both a flush toilet and a bathtub or shower inside the structure for the exclusive use of the occupants of the unit. The category "no private bath" includes those dwelling units not having private flush toilet or not having private bathing facilities. The "no running water" category includes units with only piped running water outside the structure or with only other sources such as a hand pump.

A dwelling unit is "dilapidated" when it is run-down or neglected, or is of inadequate original construction, so that it does not provide adequate shelter or protection against the elements or it endangers the safety of the occupants.

Persons per room.—The number of persons per room has been computed for each occupied dwelling unit by dividing the number

of persons in the dwelling unit by the number of rooms in the dwelling unit. All persons enumerated in the Population Census as members of the household (including lodgers, servants, and other nonrelated persons) are counted in determining the number of persons that occupy the dwelling unit. The number of rooms in the dwelling unit includes all rooms available for living quarters throughout the year. Not counted as rooms are bathrooms, closets, pantries, halls, screened porches, and unfinished rooms in the basement and attic.

Color of occupants.—Occupied dwelling units are classified by color of head of household according to the definition used in the 1950 Census of Population. The group designated as "non-white" consists of Negroes, Indians, Japanese, Chinese, and other nonwhite races. Persons who are not definitely Indian or of other nonwhite race are classified as white.

Contract monthly rent.—Contract monthly rent is the rent, at the time of enumeration, contracted for by the renter regardless of whether it includes furniture, heating fuel, electricity, cooking fuel, water, or personal services.

Monthly rent for vacant dwelling units is the amount asked for the dwelling unit at the time of enumeration. The average monthly rent relates to renter-occupied dwelling units and vacant nonseasonal not dilapidated units for rent. Dwelling units which are occupied "rent-free" are not included with the units reporting rent.

Value of one-dwelling-unit structures.—Average value is shown for owner-occupied dwelling units and vacant nonseasonal not dilapidated units which are for sale only. Value is shown only if the unit is in a one-dwelling-unit structure without business and if it is the only dwelling unit included in the property. The value represents the amount for which the owner estimates that the property, including such land as belongs with it, would sell under ordinary conditions and not at a forced sale. For vacant units, value is the sale price asked by the owner.

Number reporting.—Occupancy and tenure are reported for all dwelling units, and color of occupants is reported for all occupied units. The corresponding distributions for these subjects in table 1 are based on all dwelling units and on occupied units. respectively. For all other subjects, the distributions are based on the units for which the specific characteristics are reported, that is, the "Number reporting."

The number of dwelling units for which the enumerator obtained no report on a particular item is shown for the city totals only; however, the number "not reported" can easily be derived for each area in tables 2 and 3 by subtracting the number reporting from the total number of dwelling units (or total occupied).

Block identification.—A map or series of maps is included in this report showing block numbers for each block, number and letter designations for tracts, and the names of principal streets.

Blocks are identified by serial numbers, a separate series of numbers being used for each tract. Thus, the location of each block for which data are presented in table 3 may be determined by referring to the tract and block number shown on the map. Similarly, data for a specific block may be located in the table by reference to the map for identification numbers of the tract and block.

If no dwelling units are reported for a block, the block number is not listed in table 3, although it is shown on the map. Dwelling units for which the block number was not reported are indicated in the table by the symbol "NR." Detailed data are not shown for such dwelling units, nor for blocks containing fewer than three dwelling units. Average monthly rent is not shown when the monthly rent was reported for fewer than three dwelling units. Average value is not shown when the value of one-dwelling-unit properties was reported for fewer than three dwelling-units. All dwelling units are included, however, in the statistics for the city and for each tract.

SOMERVILLE, MASS.

Table 1.—CHARACTERISTICS OF HOUSING FOR THE CITY: 1950

Subject	Number	Percent	Subject	Number	Percent
OCCUPANCY AND TENURE	28,537	100.0	PERSONS PER ROOM Occupied dwelling units		***
Owner occupied Renter occupied Vacant nonseasonal not dilapidated, for rent or sale Other vacant and nonresident	9,644 18,321 207 365	33.8 64.2 0.7 1.3	Number reporting. 1.50 or less. 1.51 or more. Not reported.	27,770 27,248 522 195	100.0 98.1 1.9
CONDITION AND PLUMBING FACILITIES	20 520		CONTRACT MONTHLY RENT		
All dwelling units Number reporting With private bath, not dilapidated No private bath with running water, not dilapidated No running water or dilapidated		100.0	Renter-occupied, and vacant nonecasonal not dilap- idated units, for rent—Number reporting	18,047	
No private bath, with running water, not dilapidated No running water or dilapidated	1,959 895 336	6.9 3.2	Total contract monthly rentdollarsdollarsdollars	650,502 36.04	•••
No private bath or dilapidated	2,854	10,1	VALUE OF ONE-DWELLING-UNIT STRUCTURES		
COLOR OF OCCUPANTS Occupied dwelling units	27,965	100.0	Owner-occupied, and vacant nonseasonal not dilap- idated units, for sale only—Number reporting———	2,230	•••
White		99.7 0,3	Total value or sale pricedollarsdollars	17,357,400 7,784	•••

¹Restricted to 1-dwelling-unit properties.

Table 2.—CHARACTERISTICS OF HOUSING BY CENSUS TRACTS: 1950

		Ul dwelling a	units by o	occupancy		All dy by co plumb	welling unit ndition and oing facilitie	.8] DB	On	oupled dwei	lling uni	its		et monthly rent!	Value of a unit s	no-dwelling- tructures
Census tract	Total	Owner	Renter	Vacant non- sousonal not	Other vacant and	Number	No private bath or	No run- ning	Total	Persons roon		Occu- pled	Number	Average monthly rent	Number	Average value
•-,		occupied	occupied	dilap., for rent or sale	non- resident	reporting	dilap.	water or dilap.		Number reporting		white	reporting	(dollars)	reporting	(dollars)
TOTAL	28537	9644	18321	207	365	28201	2854	895	27965	27770	588	95	18047	3 6.0 4	2230	7,784
MC-31 MC-32 MC-33 MC-35 MC-35	2055 1083 720 737 1476 2261	7461 2895 499	1 1 2 1 5 8 9 4 4 2 9 6 3 1 3 2 2	11 5 2 11 24	182 5 4 6	37701533 00771533 142	27 10 51 1413	18 2 1 1 5 1,1	1862 1074 710 731 1459 2221	1851 1069 705 713 1447 2206	10 7 10 19 10	63 1 3	1114 570 426 428 939 1300	4 0.8 4 4 5.48 4 1.8 9 3 3.2 4 4 1.44 4 2.0 9	54 59 79 70 128 119	9.101 12.089 8.655 7.370 8.395 9.784
M C - 37 M C - 38 M C - 39 M C - 40	921 2642 2224 2437	400 902 791 906	511 1700 1400 1493	27 16 16	5 13 17 22	912 2610 2192 2421	312 136 266	2 4 2 0 9 2 8 5 9	911 2602 2191 2399	907 2583 2170 2390	25 39 27 36	1 8 1 4	503 1679 1380 1476	3 0.61 3 3.7 4 4 2.41 4 0.53	177 169 255 280	6.352 7.817 8.389 11.300
M C - 41 M C - 42 M C - 43 M C - 44 M C - 45	2828 3051 1583 3442 1077	967 861 446 972 217	1833 2129 1112 2430 838	14 27 14 25 10	14 34 115 12	2805 3012 1573 3411 1059	87 473 267 603 295	48 149 27 279 34	2800 2990 1558 3402 1055	2773 2966 1547 3390 1053	38 136 33 84 42	3	1788 2098 1102 2410 834	37.88 30.67 39.05 28.69 28.39	188 270 120 205 57	7.805 6.557 9.130 6.001 3.768

For renter - occupied dwelling units and vacant nonseasonal not dilapidated units, for rent.

For owner - occupied dwelling units and vacant nonseasonal not dilapidated units, for sale only.

Table 3.—CHARACTERISTICS OF HOUSING FOR CENSUS TRACTS, BY BLOCKS: 1950

[Detailed statistics not shown for blocks containing fewer than 3 dwelling units, nor for dwelling units not allocated by blocks (designated by NR)]

		A	ll dwelling	units by o	cupancy		by co	welling us indition a sing facili	ınd	Ogo	upled dwe	lling un	its	Contra	ct monthly rent ¹		ne-dwelling ructures
Census	Block				Vacant non-	Other	printer	No	No	 ;	Persons				Auguana	1	
tract		Total	Owner occupied	Renter occupied	seasonal not dilap., for rent or sale	vacant and non- resident	Number reporting	private	running water or dilap.	Total	Number reporting	1.51 or more	Occupied by non- white	Number reporting	Average monthly rent (dollars)	Number reporting	Average value (dollars)
M C - 3 1	457890122 11123	2131231231288 1088 1088146	896546374 14374	344574425412 1645412		1 3	22712866415 10074	1 1 1 1 3 2	។ ។។។ ២៥	2231288811288815	231287 231287 20060 100747	1 1 1	1	345742341 1111 16432	41.1.8 43.1.8 44.1.8 38.7.8 40.6.8 40.6.8 42.8 42.8 42.8	5 1 2 2	7.0 2
•	1 1 5 6 7 8 1 2 3 4 5 6	21 257 71638187 1275 1275 1275 1275	6 102 33 33 33 33 47 38 14	1	2	3 2 11	81 579688844458 12031	3 3 1	2	18 5793186359 120359	1 7 5 6 9 3 3 1 8 4 6 9 3 1 8 4 4 3 5 8 1 1 2 0 3 5 8	1		1 2 5570809501	4 0 3 3 8 8 6 5 0 5 9 0 6 9 0 8 4 1 5 1 5 6 6 5 0 8 4 1 1 1 1 1 1 1 1 1 1 1 1 1 1 1 1 1 1	2 2 8 1 1	8.28
	27890123 23333333333333333333333333333333333	460 2212 755 823 223 233	18 19 26 14 42 8 9 11 30	25126224313	1 1 1	168	411275852323 32758822323	1 1		468126648883 75888887	468128642823758428237	1 1 1		812512443134	45.07 418.35 418.35 412.04 42.04 43.04 5	7 1 1 2 7	11,35
	37 38 39 40 43 44 45	96 68 79 45 10 9	35 30 26 6	6 0 3 6 5 2 3 7 1 0 9 3 8	1 1 2	1 1	96 68 79 44 10 8	n i a a i	1 1 1	95 66 78 43 10 70	95 66 78 43 10 9	1	2	61 34 51 37 9 38	3 8.7 8 3 8.64 3 8.65 3 6.65 2 3.88 3 5.55	3 4 6	8.66 7.1 2 7.8 5
M C - 32	245567890113	1673892596 2573892596	19456F6263 13222 1456F6263	13221		1	255431 255431 255431	1	1	2573882596 255431 26	2573882596 253882596	1 1	1	14381361 221361 1 5	4 9.5 0 4 5.5 4 4 7 3.4 6 5 0 20 0 6 3 0 0 5 9.5 3	5 10 (4 2 6 5	9.7 (9.1 (1 5.5 (1 8.1 6 1 4.1 (
	111111111111111111111111111111111111111	1069425477 5555543355	12553552755 222221755 1122	2960 3360 3360 3372 3374 233		1 2 1	69968455 558455 55955 5595 5595 5595 5595 55	3	1	0 8 5 9 4 8 4 5 5 5 5 5 4 4 4 7 7 7 5 5 5 6 7 5 5 6 7 5 6 7 5 7 6 7 6	9859483367 54555643367	1		29676997 22673297 237233	4 5.00 4 7.42 4 2.59 4 9.53 4 1.70 4 0.17 4 4.21 4 0.61	255 4 356 4 28	11.00 10.00 9.00 10.91
	24 25 26 27 28	64 60 49 71 58	30 25 18 33 27	34 33 31 37 31		2	64 60 47 71 58	3		6 4 5 8 4 9 7 0 5 8	6 4 5 8 4 8 7 0 5 8	j		3 4 3 3 3 1 3 6 3 1	4 2.4 1 4 6.5 1 4 7.2 5 4 9.7 7 4 5.2 2	1	
M C - 33	1834567890	20118616641 139956	107 107 108 401 435 205	994731 13140 5540 335	1 1	1 1 1	218 100 133 143 199 540	1 1 1 2 1 2 1 3 4 2	1	2191175 1175 1175 955 60	219 1175 1175 944 50	3 1 1		98473 13848 560 333	4 8.0 0 4 5.6 2 3 4.7 5 3 9.1 4 4 9.2 3 4 1.7 9 4 0.1 7 3 9.5 3 4 2.7 5	5556878623	1.1.2.0 9.6.0 9.6.0 1.0.0.0 8.2.5 8.0.5 8.0.5 8.4.1
	11 12 13 14	69 79 41 26	21 11 17	47 67 24 25	1 1		6 9 7 9 4 1 2 6	3 4 2		6 B 7 B 4 1 2 5	68 76 41 25	1.		4 8 6 2 2 4 2 4	3 9.0 2 4 9.2 7 3 6.7 0 3 3.2 5	4 5 5	11.3 8.6 5.7
M C - 3 4	1 2 3	14 113 123	5 43 51	9 69 71	1	1	13 109 122	5 2		14 112 122	14 110 120	3 8	11	8 69 70	27.75 34.55 32.97	1 2 1 7	7.5 7.6

For renter - occupied dwelling units and vacant nonseasonal not dilapidated units for rent. For owner - occupied dwelling units and vacant nonseasonal not dilapidated units for sale only.

Table 3.—CHARACTERISTICS OF HOUSING FOR CENSUS TRACTS, BY BLOCKS: 1950—Con.

			l dwelling	units by oc d tenure	Mary mary Park		All dy by cor	relling un dition a ng facili	ita nd		upied dwel			Contrac	1950 — Co	Value ² of or	ne-dwelling- ructures
Census tract	Block	Total	Owner occupied	i i	Vacant non- seasonal not dilap., for rent or sale	Other vacant and non- resident	Number reporting	No private bath or dilap.	No running water or dilap.	Total	Persons roor Number reporting		Occupied by non- white	Number reporting	Average monthly rent (dollars)	Number reporting	Average value (dollars)
₩ C ~ 3 4	45678901123 1123	55566510148 104148	11539 1715 1556	35824436698 3582444588 3	1	1 1 1	12668514121 55338894141	3 3451	1	1357509148 5537509148	555758 553758 2951 4110	1 4	105866821	38888435596 2000000000000000000000000000000000000	3 6.36 3 4.65 3 4.89 3 3.5.2 2 9.7.6 3 1.40 3 0.66 3 2.3	4 2 2 2 1 4 4 8 2 2 2	5.750 6.428 5.750 8.375
M C - 3 5	1233455679011	362 462 30 30 3147 37	7	253 353 1413 209 191 21	1.	а	35123 45123 30114 377	1 1 2 1 4 2 10 2 10		3 44 52 22 30 31 37 37	344 522 223 293 313 76	1 2 2		25 333 130 20 11 21	33.96 38.36 35.00 32.55 36.11 39.09	2 1 3 8 5 8	7.1 <i>6 6</i> 7.437 6,900 8,937
	13 14 15 16 17 18 19 19 19 19	87 175 83 35 176 7 5 7 107	1.0	135344490	1	1	27 16 52 34 17 58 70 10 57	21414		26 17 23 33 17 5 7 10 6	23 35 17 57 105		2 1	1 3 7 7 3 1 2 3 3 1 1 1 4 1 4 1 4 9 4 9	3 8.61 4 1.80 4 0.00 3 5.91 4 8.30 4 8.34 8 3 1.25 4 9.77 5 4.00	1 1 1 11 1	7.611 7.600
	23 246 27 289 390 312	5 6 1.4 5 5	30	3 5 6 3 4 1 4 2	1		129 19 53 435 346	21	1	13 19 5 1 4 5 3 4	1 5 4 1 4 5 4 3 3		1	3 6 6 3 1 4 2 1 8 2 5	5 0.3 3 4 1.3 6 3 3.3 3 4 1.6 6 4 3 6 3 3 8 1 6 1	1 7 1 2 2 2 3	6.70 (7.30 (8.06)
	3 3348 3348 3378 3378 3378	6 4 6 7 1 8 3	3 13 13 13 13 13 13 13 13 13 13 13 13 13	390 396 396 396 396 396 396 396 396 396 396	1 1 1	i	6457183466	1115		69	55 65 12 25 46	5	1 1 4 3	390 305 305 310 115 247	37.53 35.85 39.83 38.80 43.60 47.00 41.83	1 9 2 3 8 2	8.44 8.83 8.38 9.50 7.33
	43	ı	. ((1	i	•	7	1	•	7	5 7	5	1	4.8	3 9.4	7	9.54
M C - 3 6	1	5 4 7 3 8 1 0 13	2 4 7 5 6 2 1 8 1	1 5 6 3 2 2 2 2 2 2 2 2 2 2 2 2 2 2 2 2 2 2 2	1633	1	1 12 10 1 12 1 12 3	0 7 6 8 0 4	5	3	6 11 7 10 6 1 6 3 6 13 3	57 61 660 5	1	1 7	45.7 40.7 40.0 48.6 9 85.7 9 35.0 0 39.8	4 4 8 0 1 3 0 7 2 0 1 1	12.00
	111111111111111111111111111111111111111	8 78495335	9 8 3 1 3 3 1 3 3 7 7 7 0 1 1 1 1 1 1 1 1 1 1 1 1 1 1 1 1	6 918545500	9 5 7 5 8 2 0 0 7	- }	1 8 4 4 9 5 3 3 4 4 4	9 662137787	3 1 3 1	1 8 7 8 4 9 5 3 3 5 5 4	8 7 6 8 5 4 0 9 2 5 7 3 5 5 7 4	- 1	1 2	111	59.1 38.0 41.6 41.5 41.5 41.5 41.5 41.5 41.5	02021115558	0 0.0
	8	4 5 7 5 6 7 8 9 9 0 1 1 1 1 1 1 1 1 1 1 1 1 1 1 1 1 1	7701160	1 16 3 3 6 1 1 3 4 5 3 3 6 1 1 3	7 614923807	1 2 1 1	2 7 5 6 1 1 0 2 1 6 6 6 6 6 6 6 6 6 6 6 6 6 6 6 6 6 6	3	93 343	31	64 7 5 6 5 6 5 6 6 6 6 6 6 6 6 6 6 6 6 6 6	64378604288	1	1 6 3 3 5	1	3 4 0 0 1 0 0 1	12.00 9.91 13.75 9.1 E
	- 1	' '	40 :	14 8	2	1	~	2	6	- 1		3 2		2	2 425	0	

For renter - occupied dwelling units and vacant nonseasonal not dilapidated units, for rent.
For owner - occupied dwelling units and vacant nonseasonal not dilapidated units, for sale only.

Table 3.—CHARACTERISTICS OF HOUSING FOR CENSUS TRACTS, BY BLOCKS: 1950—Con.

İ		Al	l dwelling an	units.by oc d tenure	cupancy		by co	velling un ndition a ing facili	nd	Occ	upied dwe	lling un	ita		ot monthly rent ¹	Value of or unit st	ne-dwelling- ructures
Cenaus tract	Blook	Total	Owner occupied	Renter occupied	Vacant non- seasonal not dilap., for rent or sale	Other vacant and non- resident	Number reporting	No private bath or dilap.	No running water or dilap.	Total	Persons roor Number reporting		Occupied by non- white	Number reporting	Average monthly rent (dollars)	Number reporting	Average value (dollars)
M C - 36	5678901234 3333344434	3093685465 3545576321	12222221 122222221	12234988709	1 2 1	1 1	3060183465 76381	3 2 1 1 3		3983564465	28895562465 5445576321	1		82233688708 121224312	7782351702 2748351702 6641724651 41724651 45734651 7751	6 10 10 12	9.00 (8.90 (9.80 (10.75 (
	4 5 4 6 4 7 4 8 4 9 5 0	13 28 38 27 11 15	50 12 113 4	8 17 24 15 7	2	1 1 1	13 88 37 86 11 15	3 4 1		137 36 26 10 15	13 27 36 26 10			8 17 24 15 7	36.87 31.88 31.88 43.06 44.71 40.78	8 5 7 1 8	8.60 8.64
H C - 37	7 9 1 2 3 4 1 5 1 5 6 1 7 1 8	39067 6788 187 337	1304 1754 2754 9334	26 19 65 35 13 23 44	1	1	390 66 78 177 31 373	1.3 1.2 5.5	2 5	399 6738 1863 376	39 29 67 68 186 337 86	3 1 1 1 1 1		29 25 5 5 5 3 2 2 4 5 2 2 4 5 2 2 4 5 2 4	31.36 38.31 32.60 26.14 35.30 31.13 37.41 33.37	23 11 10 44 33 41	6.8 3 6.4 0 5.25 6.5 0 1 2.5 0 8.5 0 7.6 5
	100123467	63 88 40 39 65 13	38 32 16 15 24 4	2553 5534 23 8 10	2 1	1 1	63 88 39 35 12	1 10 9 3 6 1	4	63 87 39 39 63 12	63 87 39 38 63 11	1 1 2		25 55 23 23 39 7	37.44 31.78 28.52 24.82 25.94 32.42 28.00	23 67 10 94	6.0 4 6.1 6 5.3 5 7.1 0 6.8 8 7.7 5
	88	6 5	3 4	1			6 5			6 5	6 5	1		1	2 4.33	1 3 8	7.33
	333333333333333333333333333333333333333	27 30 84 48 40 16 34 34	9 13 20 28 38 10 18 16	187 64 149 166 18	1	11	27 30 8 44 40 15 33	7 4 9 2 8 1 2 4	13 1241	2708 2708 24796 1314	23 8479524 243133	3 3	1	18 17 6 149 155 15	2 4.00 2 9.76 2 7.66 2 8.21 3 2.00 3 9.13 3 4.67 3 1.83	66 160 107 85	5.3.6 6.3.0 5.3.0 6.0 6.0 6.0 6.0 6.0 6.0 6.0 6.0 6.0 6
M C - 3 B	123456789 10	1 0 3 1 7 6 1 3 3 3 1 4 2 6 2 3 6 2 3 9 8	4739 139 5911 22661	514729011466 51472941156	12 1	1 1 1	10305 735114 632727 27	2 62 22 1 1 2 8 4	2 2 7 1 8	1 0 1 7 6 1 3 1 1 4 0 6 1 5 5 7 8 2 9 7	91309998687 1335687		3	51869600 469600 400 4155	32.66 381.6 38.08 34.39 36.41 35.90 33.96 34.70 36.34	13 10 7 2 4 3	11.41 5.97 7.57 8.75 7.00
	1123 1134 1156 1178 1190	279356689 366689 4472 10	135322320380	144 193 433 169 187 7	1 2	1 1 1	2792666892652 6364272 100	8 1 4 1 4 3	a	27 59 38 636 28 49 41 50	55		1	1448336888 116888 1177	3 5.9 2 3 6.6 4 4 1.7 2 3 4.6 0 4 1.8 4 3 4.0 0 3 4.3 6 4 1.7 3 3 4.7 9	1 49188958	9.25 8.35 6.05 7.85 8.20
	21234567890 2334567890	40 1494 240 111 217 24 39 17	157 472 472 510 135 31	25 1011 114 610 161 262 162	6 2	1 2	409 149 240 111 206 23 39 17	1140	3 7	4 0 1 4 8 2 0 1 0 8 2 1 1 2 2 3 9 1 7 9 3	23 20 108 209 22		2 1 1 4 4 4	24 1010 103 100 157 126 120	3 2.4 1 3 2.0 0 3 5.8 0 3 1.0 0 3 0.3 3 4 1.0 0 3 4.4 2 3 8.3 3 3 4.5 1	17 5 2	7.4 6.3 7.4 7.5
	312 334 335 336 336 336 336 336	431 233 836 122 39	21	19 60 14	1 2 2	1	42 41 810 26 120 39	2 o 2 o	16 26	1 3	41 22 61 23 120		1 2 3	287 18 61 15 79	3 4 3 8	1 4 2 1	9.2

For renter - occupied dwelling units and vacant nonseasonal not dilapidated units, for rent.
For owner - occupied dwelling units and vacant nonseasonal not dilapidated units, for sale only.

SOMERVILLE, MASS.

Table 3.—CHARACTERISTICS OF HOUSING FOR CENSUS TRACTS, BY BLOCKS: 1950-Con.

	,	Al	l dwelling an	units by oc d tenure	cupancy		by co	velling un ndition s ing facili	ind	Occ	upled dwel	l i ng uni	ts		ot monthly rent ¹		ne-dwelling- tructures
Census tract	Block	Total	Owner occupied	Renter occupied	Vacant non- seasonal not dilap., for rent or sale	Other vacant and non- resident	Number reporting	No private bath or dilap.	No running water or dilap.	Total	Persons room Number reporting		Occupied by non- white	Number reporting	Average menthly rent (dollars)	Number reporting	Average value (dollars)
M C ~ 38	39 40 41 42 43 44 45 46 47	41878445 13445 233	1134 100 101 111 22 23	353833540 31183383540	1	1 1	41873445 1178445 117843	2573111017 1111017	25 57 10 19 10 21 17	187834762	187834661 23183	2	l v	05577 25540 511232125	29.003 31.925 27.75 25.56.50 26.56	118 111	
M C ~ 39	1 2 3 4 5 6 7 8 9 10	257 122 629 115 787	136 860 219 622 3374	1 2 1 4 1 4 6 3 1 0 0 5 3 8 4 0 0 1 0 0	1 2	1 1 1 1	2 572 209 5 1 1 5 7 8 5 1 2 5	2 1 2 2 0 6	1 3	257 128 529 1150 734	5722595 125215071 1572	1 2		1146907785	3 6 0 8 3 2 7 5 1 3 2 5 3 5 5 6 4 0 3 6 6 4 0 4 1 1 6 5 4 7 4 9	6 4 5 10 27 13 5	55,250 53,50 6,500 7,59 6,500 6,500 6,500
	11 12 13 14 15 16 17 18 20	46 230 369 348 77 73 54 119	1422 128 997 235 235 235 235	349 160 402 466 586 10	1 1 1 1	2 3111	471 339 369 557 711 517	143945614	4 5 4 4	4818 81775 775149	4818861775038 118	3 1 2	1	3 148845856 3 14884580 1	461819 468819 576219 57722718 5772273 5335 4482	5 22 5 7 1 8 6 4	9.000 9.700 9.500 7.750 11.337 14.250
	21223 2234 225 226 227 229 30	32 46 25 101 39 52 65 108 78 53	171264 1164 1128 1128 128 128 128 128 128 128 128 1	12182345930	3 1 1	1	3453971118 99351168 1075	1 6 1 1 5 1 1	1	3464177233888 10356075	10062088 10062088 10751	1. B 1. 2		1214555638	47.940 48.409 48.533 44.781 37.539 35.165	9 6 4 7 1 6 20 8	1 2.1 1 1 0 0 0 0 0 0 0 0 0 0 0 0 0 0 0 0 0
	33345678 33333333	769311379 9313349	22 16 29 15 6 10 25 35	546712274	4 1 1	2	78 91 90 23 45 8	1 10 10 18 4	1	7600 900 23 347 89	75895 8883 79	4 2		5457±225	3 1 4 7 9 5 4 4 7 9 5 4 5 4 5 4 5 4 5 4 5 4 5 4 5 4 5 5 4 5 5 4 5 6 5 6	7 6 6 3 2 1 2	19.614 7.957 11.000 11.333 6.333 9.083 6.916
M C - 4 O	83458901123 1123	619 8917 939 7 939 551 7 6	24 33 88 36 36 15 14 19	377 200 4 24 57 334 334 49	5 1 1	1 1 1	68191718 7191718 793557	13 13 10 20	1 3	6080877398 6080773998057	6080 200 200 200 200 200 200 200 200 200	1. 3 2. 1.	1	44818445418 52334	79.50455 9.50455 9.5055 9.5055 9.5537 9.6277 9.444 9.444 9.444	41 14 1 95 56 7	5,300 4,875 4,875 8,280 13,460 13,41
	11567890123	49 33 518 118 75 56 49 68 56	170933174846	33834383535 363535 363535 363535	1	1 1 1	493 557 557 568 688 556 551	8 3 16 16 2 3 4	1	937 515 1756 474 653	9337 1156 1756 4674 531	1. 4		31370294505 23331	9 6.4 8 4 6.7 6 3 8.5 6 4 1.4 5 4 2.1 7 3 9.0 4 3 8.0 0 3 7.7 6 3 6.3 3	6 13 11 3 6 7 10 10 7	1535700 97666 8097600 109977000 10997700 98600 8714
	256278290123 267333	29 30 516 516 514 467 502	15 12 15 8 14 6 21 30 18	14768888556924	1	1 2 1 1	2036246702 20515246702	5 2 5 5 3 1 0 7 4	4 3 3 1	29916 2916 2516 2467 467 460	29916146790 515246790	1 1 2	2	1466888846881 318584	35.57 34.68 38.19 38.68 47.65 58.61 74.70 42.73 35.10 36.43	5755 2100 46	8,900 10,000 9,700 10,000 7,375 7,333
	34 35 36 37 38 39	69 65 22 10 20 44	5 6 8	48 42 17 4 12 18		1	651 2100 44	1 2 1 2 3 7	10	68 65 22 10 20 44	685 222 100 204	1		48 48 16 4 18	35.58 37.76 31.12 57.00 29.91 34.38	4 13 4 3 15	7.250 4.966 7.125 6.333 5.946

For renter - occupied dwelling units and vacant nonseasonal not dilapidated units for rent.

Table 3.—CHARACTERISTICS OF HOUSING FOR CENSUS TRACTS BY BLOCKS: 1950—Con.

		A	ll dwelling an	units by od d tenure	coupancy		by co	welling un ndition a ing facili	nd	Occ	cupied dwe	lling un	its	Contra	ct monthly rent ¹	Value' of o	ne-dwelling- tructures
Consus tract	Block	Total	Owner occupied	Renter occupied	Vacant non- seasonal not dilap., for rent or sale	Other vacant and non- resident	Number reporting	No private bath or dilap.	No running water or dilap.	Total	Persons room Number reporting	1.51 or more	Occupied by non- white	Number reporting	Average monthly rent (dollars)	Number reporting	Avernge value (dollars)
M C - 4 G	012345678	4839507515 4833564 25	2663155 1168 1188	177488396 1346	2 1	1	433948 4475 4475	2 24 22 55 1 5 5	1	3593374 4 4833464 &	433 839 333 497 44	2 1 2 1		177474749349345	325.54 35.5.41 377.81 377.80 40.84	129 4 8 3 4 3	5266 5166 5193 9532 7166
	501 501 553 554	25 439 483 483 28	12 14 17 16 14 12	12 29 12 31 25 11		1 1 4	24 439 433 433	15 7	1	2 4 3 9 4 7 9 3 3 3 3 3 3 3 3 3 3 3 3 3 3 3 3 3 3	24 29 47 39 29	4 2	1	15 12 29 12 31 24 11	28.46 36.08 44.00 36.25 38.37 43.63	5 26225	6,300 5,560 7,40
M C - 4 1	35678901123	3 121017848	102 695 1906 206 102	24 6 2 5 0 7 0 4 6 1 5 0 7 0 4 6	1 1 1	1	3 6 2 1 1 2 1 0 0 3 7 6 4 8	11	1	3 121097648 1212352	3 62109754 12109754	1		2 4 60 4 0 1 1 7 8 3 1 6	23.0.5.0.0.5.0.5.0.4.7.9.6.8.3.4.7.5.1.2.4.2.4.2.4.2.4.2.4.2.4.2.4.2.4.2.4.2	6 339 6	4.83: 12.666 11.666 9.33: 9.58:
	10010145678	8418785978	3083 3133 32 32 31 57	549 350 350 350 3102 1		1	6441878 6578 65978	1.	1	8 4 4 1 1 6 6 6 6 5 6 6 5 8 7 8	8 440 656 658 687 8	1		5295933021 2 32 31 21	4 3.3 3 4 3.3 5 7 4 2 3.5 7 3 9 5.3 3 4 0 0.7 0 3 7 7	3 26 46	9.33; 9.666 4.63; 5.50
	9027457042	1671564852 3554 3662	1058 7180 28 18	10947623544		1	1667 315564 3568	1 3 1	2	16271564832	11 687 35 46 383 682	1 1 1 2		1899465205 2052 344	51.85 51.85 574.80 574.80 601 745.47 755.47	10 6 2 1 7	6.1.5 (1.3.0 5 (9.07 :
	4456789013 5513	10960533387 5692533387	2541564342	39433 15598045 115	2	1.	51 699 24 30 33 53 33 53 81 7	1 3	:	1976052337	519960 9760 3342 528 17	2 1 1 1		83455999043 1111311	344.8530 544.8530 644.8530 644.8530 638.870 638.870 3360.8380	2 2	8 e, 8
	55555566656666666666666666666666666666	1043 3315 441 998 754	3 17 20 34 81 81 814	7454587500 13357500		2 2	1 42 15 3 5 4 4 3 9 9 9 7 5 1	5 5 19 2 10	4 5 18	1 43 5 4 5 4 4 4 9 9 7 5 4	94315 354499 75449975	1. 1. 2. 2. 3. 1.	1	74443177573040	36.50 36.50 34.05 32.40 32.72 32.72 32.48 31.48 31.48 31.48 31.48	1 4 2 4 3 3	9,25 7,00 7,10 9,10 7,25
	65 667 689 701 772 773	81105 811150 11150 1106	5282824234 1111111111111111111111111111111111	237 5187 2026 1026 172	1 2	1	8 8 0 1 0 3 5 5 1 1 2 5 0 1 6 1 6 6 1 6 6 1 6 1 6 1 6 1 6 1 6 1	1 2 6	1	8 9 9 9 9 9 9 9 9 9 9 9 9 9 9 9 9 9 9 9	28 67 86 30 35 113 40 15 10	2		255087786277 102172	3 5.1 3 4 8.9 0 3 5.6 0 3 4.5 0 3 6.1 4 4 9.4 7 3 4.6 1 3 5.2 5 3 3.4 2	2 14 2 4 1 3	7.1.4 : 1.0.25 : 7.1.6 :
	75 76 77 78 79	37 56 86 30 55	26 30 9 9 15	1 0 2 5 1 7 1 9 4 0	2	1	37 56 26 30 55	ឧ		3 6 5 5 2 8 5 5	36 55 85 86 55	2		125 509	29.50 32.60 33.62 36.95 34.33	21 10 2 1	6.57: 6.30 (5.83:

For renter - occupied dwelling units and vacant nonseasonal not dilapidated units for rent.
For owner - occupied dwelling units and vacant nonseasonal not dilapidated units for sale only.

SOMERVILLE, MASS.

Table 3.—CHARACTERISTICS OF HOUSING FOR CENSUS TRACTS, BY BLOCKS: 1950—Con.

			l dwelling		Terror Constitution		All di by co	velling u ndition s ing facil	nite ınd		upled dwe			Contra	ct monthly	Value of o	nc-dwelling- tructures
Census tract	Block	Total	Owner occupied	Renter locoupied	Vacant non- seasonal not dilap., for rent or sale	Other vacant and non- resident	Number reporting	No private bath or dllap.	No running water or dilap.	Total	Persons room Number reporting		Occupied by non- white	Number reporting	Average monthly rent (dollars)	Number reporting	Average value (dollars)
M C = 41	80 81 82	75 26 180	24 11 20	50 15 158	1 1	1	74 26 178	3 2 3	1	74 26 178	74 26 177	3		50 15 155	3328 2813 4692	3 4	6,966 7.750
M C 4 4 8	12345678910	311 201 440 826 516	99619110 110540	24 32 14 40 34 26 37 66	1	1. 1. 1	340013044 25446 8257 7	9471548	2 5 2	311013 2013 4036 4036 576	3101303615 701303615	316 361 5		21383726276276	294433 294433 2944354 2844354 2877309 2877509	361133888	6,333 5,916 5,833 7,062
	11 12 13 14 15 16 17 18 19 20	588 1484 1484 1484 154 164	1195 125 125 174 108 14	477 1338 353 214 48		2 1 1 2	5466847549B	23 76 13 36 14 28	4 4 7 3 3 1	5466 1437 345 4816	54454375481 648475481	11146		47392801 355321 48	5709864189 85409664189 758576850897 78876858	3 7 8 9 4 4 3 2 2	7,200 7,928 5,812 6,444 8,375 8,250 4,400
	2234567890 2232222222	695445 1332 473 473 473 41	18872966603	52 72 169 5 5 8 13 15 5 8	1	1 3 1 2	64335 1551 2672 472 472 472 472	8 5 20 27 27 6	1 3 1 18 18	688440 1538 1538 1535 1535 1535 1535 1535 1535	6703455 15524435 122435 1435	1. 55 5	1	42 47145527	27.57 37.83 37.83 37.73 37.73 38.4.33 31.37	1846923155	7.875 8.500 4.750 7377 5.833 6.660 11400
	31 33 34 35 36 37 38 39	21 789 339 564 105 68 78	5586855595 12112	1783364 1839364 1844 18534	1 3 1 3 1	2 2 4 1	21899 5414 1670 760	3 43 7 19 16 19 21 17	140653	27335504759 10575	218778493749 15755	24 325 1364	1	188935570393 4470393	9.15.9.5.1.16.2.5.5 9.46.4.0.9.5.5.0.5.0.0.5.0.5.0.5.0.5.0.0.5.0.5.0.0.5.0.0.5.0.0.5.0.0.5.0.0.5.0.0.5.0.0.5.0.0.5.0.0.5.0.0.5.0.0.5.0.0.5.0.0.5.0.0.5.0.0.0.5.0.0.0.0.0.5.0	2 1 7 2 5 3	6714 5860 4133 3475
	423445 445 447890	66449833453805 1205	190 110 114 116 116 143	4434455263 11	4 11.4	1	65449855701 55455182	9595512	1	1475877805	1325833804 6343345122	2 1 2 3 1 1		4222225161	33.36 32.19 34.27 37.545 88.16 30.91 26.50 34.50	3453271508	8.3 3 3 5.8 5 0 5.5 6 6 6.4 2 8 7.7 0 0 7.4 5 0 5.7 7 5
	55555555555555555555555555555555555555	462 130 161 292	1 2 1 9 16	46 117 15 11	1 2	1.	46 12 30 16 29	5		46 18 29 16 30 27	45 12 29 16 30 27	3 1 1 1	1	46 117 15 19	3 01 7 3 3 9 0 2 7 1 8 2 7 6 0 2 4 7 3 3 2 0 0	1 2 11	6,09 0
	58 59 60	34	1.3 1.8	21			3 3 3 6	3 2		3 4 3 7	3 4 3 6			21 19	29.71 33.89	3 7	6,000 5,928
	62	63	27 12	38			63	1	1	63	63	3		35 31 8	27.60 27.70 23.62	13	5.615 5.400
	64 65 66 67 68 69	11 17 35 47 21 24 35	10 15 22 20 10 7	80 24 16 14 28	1		1175 175 421 235	112	7	11 17 35 46 21 23 35	11 17 35 46 21 24 35	1 4 3		20 25 16 13 28	2 3.0 2 2 1.2 5 2 6.7 6 3 0.0 6 3 2.2 3 2 8.2 1	5 9 8 1 6	4.400 4.388 4.437 5.166
	71 7.2 7.3 7.4	3 21 11 59	12	17 5 47			30 11 57	1 5	4	3 21 11 59	31 11 59	3 1 6	1	16 5 46	25.00 25.43 30.00 32.95	2 3	4.8 3 3
MC-43	1 2 3 5 6	13 30 11 105 116	2 11 4 26 41	11 18 7 78 74	1 1	1	13 30 11 105 116	1 2 3 15	1 9	13 29 11 104 115	13 29 11 103 112	3	}	11 18 6 79 74	31.00 37.77 33.16 39.51 33.06	3 11 10	12.333 6.363 7.020

For owner - occupied dwelling units and vacant monseasonal not dilapidated units, for sale only

Table 3.—CHARACTERISTICS OF HOUSING FOR CENSUS TRACTS, BY BLOCKS: 1950—Con.

	٠	Al		units by or id tenure	cupancy		by co	welling u ndition a ing facili	ınd	Oo	cupied dwel	ling un	ita		ot monthly rent ¹	Value of o	ne-dwelling- tructures
Census tract	Block	Total	Owner occupied	Renter occupied	Vacant non- seasonal not dilap., for rent or sale	and non-	Number reporting	No private bath or dilap.	No running water or dilap.	Total	Persons room Number reporting		Occupied by non- white	Number reporting	Average monthly rent (dollars)	Number reporting	Average value (dollars)
MC-43	7 8 9 10 11 13	123 111 44 65 104	29 17 17 33	90 102 25 45 67	888	1 2 1	122 111 44 64 102	23 25 17 25	1 1	119 1111 42 62 100 55	117 111 42 61 99 55	31 24 24	,	8777570 467	41.05 49.15 41.96 49.08 35.71	8 5 6 1 2	7.500 10.400 9.666 8.566
	13 14 15 16	60 44 18 33	18 18 8 14	4 0 2 6 1 0 1 9	1	i	56 60 44 18 33	1	1.	5 8 4 4 1 8 3 3	58 44 18 33	8		3 8 4 0 2 5 1 0 1 9	3 3.4 3 3 5.5 2 3 6.7 2 4 8.6 0 4 4.4 7	3 2 2 6 8	9.666 8.625
	17890123 22345	46255990512 165990512	14 38 16 10 4 11 27 43	31 119 49 29 15 57 56 7	2 1	. 1	468 1455 1659 1655 16512	13 16 14 5 4 31 24	2	15159983118 156316818	45 149 39 168 188	4 1 2 3 1		327 1179 285 557 79	3984 35140 3846 4873 465914 35917	5 1 1 2 4 1 3 9 1 3	13.800 7.672 10.250 8.500 18.333
	26	5 4	11 15	16 39			27 54	5	1	ž 7 5 4	53	1	-	15 38	4 5.3 3 3 3.0 2	3	9.0 6 8
M C - 4 4	1234567890 10	663 1038 1123 483 485 648 367	66 26 27 17 13 12 6 11	576136923 46923 3345	3 1 1 2 2 1	1	62 102 102 112 63 425 643 643 7	1372 206 3552 165	3 6 22 1 4 4	3220725006 109175006	312832 190832 16435006 2643648	24321121		0594698855 6768488851	35.313 85.130 880.860 86.873 880.873 880.8746	1415 35223	5.8 7 5 7.3 0 0 6.8 3 3 9.0 0 0 8.1 6 6
:	1123 1145 1166 1189 1190	31 275 46 20 27 60 10	12 9 6 1 2 3 7 9	19 18 19 36 18 19 10 10 10 10 10 10 10 10 10 10 10 10 10	1 1 1		31754600 219600 100	2 3 1 2 5 6	163	1754609690 21251	3754609590 212590	1 1 3 5	l	11193577087 12847	3 2.9 4 3 4.9 5 3 4.9 5 3 8 4.4 1 3 8 4.4 7 3 8 8.4 7 3 8 3.2 0 2 3 2 7 2 3 2 7 2 3 2 7	2 2 1 1 3 1	6.0 6 6
	1234567890 222222222	33626499 11499 1646	70 10 10 20 20 20 20 20 20 20 20 20 20 20 20 20	286 684 111 174 43	а		3561 81649 1149 166	5 4 6 2 1 4	3 4 1	33811 15 6	35 360 16 149 19 54 66	23511		286 70 11 157 13 23	23,508 274,85 244,85 285,440 214,40 28,97	3 1211218	4.333 6.150
	31 32 33 33 35 35 37 38 39 40	24 15 124 36 35 10 41 11	12 75 12 12 12 12 12 22 5	11 87 10 24 27 38 4 19	1	1 1	21123550011 2112355141	3 5 7 14 15 1	1	3588630011 2112335141	35226530 123530 1411	112112		1187 1147 2384 196	23.54 24.527 24.527 22.259 21.155 26.743	65312243414 1	4.38 (4.38 (3.86 (4.00 (5.33 (6.13 (
	4123445 44546 4748 50	38 466 18 37 78 48 121 48 186	10 18 21 9 11 28 4 55	26 27 10 26 28 78 78 92 43 131	1	1 1 1 1 1 1	365 456 477 378 480 1248 185	1 10 8 5 15 81 12 13	1 1 75 12	36 45 16 477 378 480 1247 186	35 45 47 37 48 1207 185	1 2 2 1 1	3	2579668779 2668787 39131	32,55 82,55 82,55 82,55 82,65	25 13 15 4	6.30 (5.58 / 5.90 (5.37)
	55555555555555555555555555555555555555	45 42 316 7 766	1528 188 184 529	30 20 14 8 2 2 2 54		1	452 422 167 765	1 1 3	1 1	452 452 326 167 766	442 326 765	1 2		29 20 14 8 2 1	3 6.4 1 3 6.5 0 2 8.3 5 3 2,5 0 2 8.8 5	1053311	6.0 0 0 7.4 0 0 6.1 6 6 7.5 0 0
	60 61 62 63 64	68 86 29 26 7	15 33 3 7 2	53 51 26 19	8		29 26 7	23 11 17	15	568 84 29 26 7	55 68 84 29 25 7	1		45 52 51 26 18	2 5.4 6 2 3.1 7 2 5.8 8 2 0.5 0 2 4.8 8 2 6.6 0	1 1 5	6.56

¹For renter - occupied dwelling units and vacant nonseasonal not dilapidated units for rent.

¹For owner - occupied dwelling units and vacant nonseasonal not dilapidated units for sale only.

SOMERVILLE, MASS.

Table 3.—CHARACTERISTICS OF HOUSING FOR CENSUS TRACTS, BY BLOCKS: 1950—Con.

	,	A)	l dwelling an				All dy by co	velling un ndition a lng facili	nita md		upied dwe		12-14-1-1-1-1-1-1-1-1-1-1-1-1-1-1-1-1-1-	Contra	ct monthly rent ¹	Value ² of o unit s	ne-dwelling- tructures
Census tract	Block	Total	Owner	Renter	Vacant non- seasonal not	Other vacant and	Number	No private	No running water	Total	Persons room	n I	Occupied by non-	TAGIIIDGI.	Average monthly	Number	Average value
	-		occupied	occupied	dilap., for rent or sale	non-	reporting	bath or dilap.	or dilap.		Number reporting	1.51 or more	white	reporting	rent (dollars)	reporting	(dollars)
M C - 4 4	567890123 666667777	7381905386 756136	1 4 7 1 4 4 1 1 1 1 1 1 1 1 1 1 1 1 1 1	53374432 4534570	1	2 1	73190 4575 55138 135	10	1 3 13 2	7381885528 565528 136	7381884 734565 561136	3 1 1. 1.		906209970 5384559970	2711236 2711236 2711737 2757 275128 2859 29	3 12 1 52	4.933 7.400
	74	51	19	99	1		51	46	30	48	4.6	2 3	1	31, 97	86.38	10	5300
	76 77 78 79	144 25 29 44 62	4 4 1 0 1 2 2 5 1 8	15 16 18 41	1 2	1 1	142 25 28 43 61	1 11 11	8 8	143 25 28 43 59	143 85 88 43 59	2 1		14 16 19 43	2 6.2 0 3 2.2 1 2 6.8 1 2 6.6 8 2 6.5 3	4142	5,300 3,700 4,125
M C - 45	6 8 9	5	2	3		1	5	3 1 2		4	4			2 2 3		a	
	10	17 32	2 2 2 7 10	1 0 3 2			4 5 17 32	2 7 15 14		4 5 17 32	17 38	1		1 10	2 0.5 6 1 9.4 0 1 8.5 7	1 5 3	2,400 2,666
	12 13 14 15 16	19 92 57 46 66	15 15 14	15 73 40 42 49	3 1	1 1 3	17 32 19 92 57 38 65	14 21 19 13 8	23	19 88 55 46 63	172 198 198 555 453	5333	1	21 15 73 40 41 48	17.40 22.83 22.10 20.21 28.70	8 1	4.983
	1789 1212 223 234	43 24 23 18 7	11 6 22 4	3 28 1 8 1 6 1 6 3 7 1 8		3	43 84 23 18 76 18	2 1 5 1	2	43 24 21 18 7	43 24 21 16 7 7	3		3 28 1 4 1 6 5 3 1 8	2 6.9 3 2 6.9 5 2 6.9 5 2 6.1 2 2 0.2 0 4 7.3 3 2 1.1 6	1 1 2 3	6,1,66
	24 25 26 27	11 42	4 8	3 3	1		11	3 3		1 1 4 1	11	2		3 3	2 5.4 2 2 2.4 8	1 4	4.375
	28 29 30	6 5 6 3	10 6	57 49 38	1 3		6 5 6 1	13	3	64 59	64 59 38	6	5	57 49 32	23.01 18.91 27.06	3 4	3,833 3,525
	30 33 33 35 40 41 42	38 38 52 17 63 90	19 19 2 15	21 33 11 4 3 15		1	6518885166390	15 8 12 8 13	2 1	38 H 8 6 6 3 9 0	28 52 16 39 80	1		21 33 11 4 3 8 15	2 1.19 2 4.45 2 0.7 2 2 2.5 0 2 2.3 3 1 4.0 0	1 5 3	1,420 933
	4 3 4 4 4 5 4 6 4 7	17 16 6 14 22	7 2 2 2 5 2 2 1	10 14 4 13 17			17 16 14 22	11 3 11 13 2	1	17 16 6 14 22	14 22	1	1	10 14 12 17	1 8.4 0 1 6.0 7 2 0.5 0 1 4.6 6 2 0.0 0 2 9.5 0	1	
	4 8 5 4 5 5 5 6	6 85 14 119	2 2 1 14	22 12 103	1	1 1 2	23 13 117	1 2 5	6 a	2 4 1 3 1 1 7	83	3		3 2 1 2 1 0 3	1 8.0 0 1 5.1 6 2 3.5 6	1	

For renter - occupied dwelling units and vacant nonseasonal not dilapidated units, for rent.
For owner - occupied dwelling units and vacant nonseasonal not dilapidated units, for sale only.




SOMERVILLE, MASSACHUSETTS, BY CENSUS TRACTS AND BLOCKS: 1950



1950 UNITED STATES CENSUS OF HOUSING

U.S. DEPARTMENT OF COMMERCE · BUREAU OF THE CENSUS



SOUTH BEND, IND. BLOCK STATISTICS

U. S. CENSUS OF HOUSING: 1950

Volume

- I General Characteristics
- II Nonfarm Housing Characteristics
- III Farm Housing Characteristics
- IV Residential Financing
- V Block Statistics

Housing statistics for census tracts are to be included in the Population reports on census tracts.

U. S. CENSUS OF POPULATION: 1950

Volume

- I Number of Inhabitants
- II Characteristics of the Population

Succeeding volumes will cover the following subjects:

Census Tracts, Nativity and Parentage, Nonwhite Population by Race, Persons of Spanish Surname, Institutional Population, Differential Fertility, Labor Force Characteristics, Occupation, Industry, Income, Internal Migration, Education, Characteristics of Families and Households.

UNITED STATES CENSUS of HOUSING: 1950
U.S. DEPARTMENT OF COMMERCE
CHARLES SAWYER, Secretary

BUREAU OF THE CENSUS
ROY V. PEEL, Director



BLOCK STATISTICS


SOUTH BEND

Prepared under the supervision of Howard G. Brunsman, Chief Population and Housing Division

1950 HOUSING CENSUS REPORT VOLUME V, PART 182

UNITED STATES GOVERNMENT PRINTING OFFICE 1951

BLOCKS · WARDS





BUREAU OF THE CENSUS

ROY V. PEEL, Director

A. Ross Eckler, Deputy Director
Howard C. Grieves, Assistant Director
Conrad Taeuber, Assistant Director
Morris H. Hansen, Assistant Director for Statistical Standards
Robert Y. Phillips, Assistant Director for Operations
Calvert L. Dedrick, Coordinator, International Statistics
Frank R. Wilson, Information Assistant to the Director

Population and Housing Division-

HOWARD G. BRUNSMAN, Chief
WAYNE F. DAUGHERTY, Assistant Chief for Housing
ROBERT B. VOIGHT, Assistant Chief for Operations
HENRY S. SHRYOCK, Jr., Assistant Chief for Population
EDWIN D. GOLDFIELD, Program Coordinator

Quality and Equipment Statistics—Robert C. Hamer, Chief Inventory Statistics—Carl A. S. Coan, Chief Developmental Programs—J. Hugh Rose, Chief Residential Financing—Junia H. Honnold, Chief Territories and Possessions—Joel Williams, Chief Statistical Sampling—Joseph Steinberg, Chief Statistical Procedure—Morton A. Meyer, Chief Processing Operations—Milton D. Lieberman, Chief

Administrative Service Division—Walter L. Kehres, Chief Agriculture Division—Ray Hurley, Chief Budget Officer—Charles H. Alexander Business Division—Harvey Kailin, Acting Chief Field Division—Lowell T. Galt, Chief Foreign Trade Division—J. Edward Ely, Chief Geography Division—Clarence E. Batschelet, Chief Governments Division—Allen D. Manvel, Chief Industry Division—Maxwell R. Conklin, Chief Machine Tabulation Division—C. F. Van Aken, Chief Personnel Division—Helen D. Almon, Chief

SUGGESTED IDENTIFICATION

U. S. Bureau of the Census. U. S. Census of Housing: 1950. Vol. V, Block Statistics, Part 182. U. S. Government Printing Office, Washington, D. C., 1951.

For sale by the Superintendent of Documents, U. S. Government Printing Office, Washington 25, D. C., or any of the Field Offices of the Department of Commerce - Price 20 cents

PREFACE

This report-presents statistics on characteristics of dwelling units by blocks for the city. The tabulations are based on data from the 1950 Census of Housing, taken as of April 1, 1950. Authorization for the 1950 Census of Housing as part of the Seventeenth Decennial Census was provided by the Housing Act of 1949, approved July 15, 1940.

The major portion of the information compiled from the 1950 Census of Housing appears in Volume I, General Characteristics; Volume II, Nonfarm Housing Characteristics; Volume IV, Residential Financing; and Volume V, Block Statistics. Volume V consists of separate reports, issued as bulletins for each of the 209 cities which in 1940 or in a subsequent census had a population of 50,000 or more. These reports will not be bound into a single publication.

The subjects covered in both the 1950 and 1940 reports on characteristics of dwelling units by blocks are substantially similar.

This report was prepared under the direction of Howard G. Brunsman, Chief, Population and Housing Division, and Wayne F. Daugherty, Assistant Chief for Housing. Robert C. Hamer, Chief, Quality and Equipment Statistics Section, was in charge of coordinating the content and the format of the report with assistance from Carl A. S. Coan, Chief, Inventory Statistics Section; Floyd D. McNaughton, Chief, Equipment and Facilities Unit; Beulah Washabaugh, Chief, Tenure and Vacancy Unit; and Walter A. Hines. The compilation of the statistics was under the supervision of Robert B. Voight, Assistant Chief for Operations.

The collection of the information on which these statistics are based was under the supervision of Lowell T. Galt, Chief, Field Division. The geographic work, including the assignment of all block numbers and the preparation of maps, was under the supervision of Clarence E. Batschelet, Chief, Geography Division. The data were tabulated under the supervision of C. F. Van Aken, Chief, Machine Tabulation Division.

November 1951.

SOUTH BEND, IND.

CONTENTS

INTRODUCTION

General	Page 1 De	finitions and explanations	-Continued	Page
Related reports Use of data Comparability with 1940 Housing Census data Definitions and explanations Dwelling unit Occupancy and tenure Condition and plumbing facilities	1 1 1 1 2	Persons per room Color of occupants Contract monthly rent Value of one-dwelling-ur Number reporting	nit structures	2 2 2 2
	TABLES		erie de la companya d	
Table 1.—Characteristics of housing for the city: 1950				Page 3
Table 2.—Characteristics of housing by wards: 1950				
Table 3.—Characteristics of housing for wards, by blocks: 1950				
en en en en en en en en en en en en en e			er og sk	

Map of city, by blocks, appears following last page of tables.

VI

BLOCK STATISTICS

INTRODUCTION

GENERAL

Volume V of the Reports on Housing consists of a separate report for each of the 209 cities which in 1940, or in a subsequent census prior to 1950, had a population of 50,000 or more. Each report presents for the city, by blocks, tabulations for a limited number of subjects obtained in the Census of Housing. The subjects in these reports are similar to those in the block statistics supplements to Volume I of the reports of the 1940 Census of Housing. The subjects in this report present the number of dwelling units classified by occupancy and tenure, condition and plumbing facilities, persons per room, color of occupants, average contract monthly rent of renter-occupied and selected vacant units, and the average value of one-dwelling-unit owner-occupied and selected vacant structures. In table 1, the statistics for these subjects are summarized for the city. Table 2 contains the statistics for wards; these are the only statistics for wards that will be published from the 1950 Census of Housing. In table 3, the data are presented by blocks within wards and block areas. Maps identifying the location of each block and the ward boundaries are a part of this report.

Related reports.—Related statistics for this city are contained in the Reports on Housing, Volume I, General Characteristics; and in the Reports on Population, Volume I, Number of Inhabitants, and Volume II, Characteristics of the Population.

The Reports on Housing for each State in Volume I present data on the characteristics of dwelling units for the State by residence (urban, rural nonfarm, and rural farm), for standard metropolitan areas, urbanized areas, counties, for urban places, places of 1,000 to 2,500 inhabitants, and rural-nonfarm and rural-farm dwelling units for each county. Each report includes the following subjects: occupancy, tenure, race of occupants, type of structure, year built, condition and plumbing facilities, water supply, toilet and bathing facilities, number of rooms, number of persons, persons per room, electric lighting, heating equipment, heating and cooking fuels, refrigeration equipment, kitchen sink, radio, television, and, for nonfarm units, the contract monthly rent, gross monthly rent, and value of one-dwelling-unit structures.

Volume I of the Reports on Population shows the 1950 population of each county and of each minor civil division within the county. It also contains figures for each incorporated place, for each unincorporated place with 1,000 or more inhabitants, and for incorporated places of 5,000 or more by wards. A special series of tables presents data for each urbanized area giving the incorporated places and portions of minor civil divisions within it.

Volume II of the 1950 Population Reports contains statistics on the general characteristics of the population. Chapter A of this volume repeats the figures on number of inhabitants as shown in Volume I; Chapter B presents demographic, economic, and social characteristics of the population; and Chapter C gives more detailed cross-classifications for States and large cities and standard metropolitan areas.

Use of data.—The tabulation of housing characteristics for areas as small as city blocks provides descriptive material of considerable value for technical studies of housing in the city. The statistics will be useful in compiling totals for special types of areas that may be defined to meet the requirements of individual investigators. Users of the data should bear in mind that in

practically all cases the data for a given block represent the work of only one enumerator. Consequently, housing characteristics for blocks are subject to a wider margin of error than is to be expected in the figures for tracts or wards which represent returns made by a number of enumerators. Misinterpretation of instructions by one enumerator may cause a significant bias in the statistics for a block even though it may have a negligible effect upon the figures for larger areas. For example, the enumeration of "condition" depended to a considerable extent upon the judgment of the individual enumerator. Also, failure to indicate the correct block number for a significant number of dwelling units may introduce errors into the block data.

Comparability with 1940 Housing Census data.—In the 1940 Census of Housing, reports entitled "Block Statistics" were issued as supplements to the first series of Housing bulletins. These supplements consisted of separate reports for each of the 191 cities which had 50,000 inhabitants or more in 1930.

In the 1950 reports, the block numbers used are different, in most cases, from those used in the 1940 reports. Therefore, to compare 1940 and 1950 data for a given block, it is necessary to locate the block on the maps to obtain the corresponding 1940 and 1950 block numbers.

The subjects in both the 1940 and 1950 reports are substantially similar. However, data on number of structures, year built, and mortgage status have been omitted from the 1950 report. Furthermore, in the 1940 reports average contract or estimated monthly rent was reported for all dwelling units while in 1950 average contract monthly rent is reported for some, and average value for other, dwelling units.

DEFINITIONS AND EXPLANATIONS

More detailed and complete definitions are presented in Volume I of the Housing Reports.

Dwelling unit.—In general, a dwelling unit is a group of rooms or a single room, occupied or intended for occupancy as separate living quarters, by a family or other group of persons living together or by a person living alone.

A group of rooms, occupied or intended for occupancy as separate living quarters, is a dwelling unit if it has separate cooking equipment or a separate entrance. A single room, occupied or intended for occupancy as separate living quarters, is a dwelling unit if it has separate cooking equipment or if it constitutes the only living quarters in the structure. Also, each apartment in a regular apartment house is a dwelling unit even though it may not have separate cooking equipment. Excluded from the dwelling unit count are large rooming houses, institutions, dormitories, and transient hotels and tourist courts.

In the 1940 Census, a dwelling unit was defined as the living quarters occupied or intended for occupancy by one household. A household consisted of a family or other group of persons living together with common housekeeping arrangements, or a person living entirely alone. However, the enumerator was not explicitly instructed to define rooms as dwelling units on the basis of cooking equipment or separate entrance.

The number of dwelling units in the 1950 Census may be regarded as comparable with the number of dwelling units in the 1940 Census. Some living quarters may have been classified as separate dwelling units in the one census and not in the other. Further, in the 1950 Census, living quarters with five or more

lodgers were not tabulated as dwelling units; generally, such quarters were included in the 1940 dwelling unit count. However, the net effect of these changes is probably small.

Occupancy and tenure.—Dwelling units are classified by occupancy and tenure into four groups: owner-occupied; renter-occupied; vacant nonseasonal not dilapidated, for rent or sale; and other vacant and nonresident. A dwelling unit is classified as owner-occupied if it was owned wholly or in part by the head of the household or by some related member of his family living in the dwelling unit. All other occupied units are classified as renter-occupied whether or not cash rent was actually paid for living quarters. Rent-free units and living accommodations received in payment for services performed are thus included with the renter-occupied units.

A dwelling unit is considered vacant if no persons are living in it at the time of enumeration. New units not yet occupied were enumerated as vacant dwelling units if construction had proceeded to the extent that all the exterior windows and doors were installed and final usable floors were in place. The classification "Vacant nonseasonal not dilapidated, for rent or sale" is descriptive of the vacant dwelling units reported in this classification. "Other vacant and nonresident" units include all dilapidated and seasonal vacant units as well as the not dilapidated units which were not for rent or sale.

Because of changes in enumeration procedures, the counts of total vacant units in 1940 and 1950 are not strictly comparable. In 1940, vacant units were enumerated if they were habitable; units uninhabitable and beyond repair were excluded from the enumeration. In 1950, units were included regardless of condition if they were intended for occupancy as living quarters. Therefore, no comparison should be made between the data on "vacant nonseasonal not dilapidated, for rent or sale" units from the 1950 Census and data in the 1940 Census reports.

In both censuses, dwelling units occupied entirely by nonresidents were included with vacant units not for rent or sale. Trailers, tents, houseboats, and railroad cars which were vacant were excluded from the dwelling unit inventory in both 1950 and 1940.

Condition and plumbing facilities.—Data on condition of a dwelling unit are shown in combination with data for selected plumbing facilities and are, therefore, limited to units for which both condition and plumbing facilities are reported. Plumbing facilities include water supply, toilet facilities, and bathing facilities.

The category "with private bath" includes those dwelling units reported with both a flush toilet and a bathtub or shower inside the structure for the exclusive use of the occupants of the unit. The category "no private bath" includes those dwelling units not having private flush tollet or not having private bathing facilities. The "no running water" category includes units with only piped running water outside the structure or with only other sources such as a hand pump.

A dwelling unit is "dilapidated" when it is run-down or neglected, or is of inadequate original construction, so that it does not provide adequate shelter or protection against the elements or it endangers the safety of the occupants.

Persons per room.—The number of persons per room has been computed for each occupied dwelling unit by dividing the number of persons in the dwelling unit by the number of rooms in the dwelling unit. All persons enumerated in the Population Census as members of the household (including lodgers, servants, and other nonrelated persons) are counted in determining the number of persons that occupy the dwelling unit. The number of rooms in the dwelling unit includes all rooms available for living quarters throughout the year. Not counted as rooms are bathrooms, closets, pantries, halls, screened porches, and unfinished rooms in the basement and attic.

Color of occupants.—Occupied dwelling units are classified by color of head of household according to the definition used in the

1950 Census of Population. The group designated as "nonwhite" consists of Negroes, Indians, Japanese, Chinese, and other nonwhite races. Persons who are not definitely Indian or of other nonwhite race are classified as white.

Contract monthly rent.—Contract monthly rent is the rent, at the time of enumeration, contracted for by the renter regardless of whether it includes furniture, heating fuel, electricity, cooking fuel, water, or personal services.

Monthly rent for vacant dwelling units is the amount asked for the dwelling unit at the time of enumeration. The average monthly rent relates to renter-occupied dwelling units and vacant nonseasonal not dilapidated units for rent. Dwelling units which are occupied "rent-free" are not included with the units reporting rent.

Value of one-dwelling-unit structures.—Average value is shown for owner-occupied dwelling units and vacant nonseasonal net dilapidated units which are for sale only. Value is shown only if the unit is in a one-dwelling-unit structure without business and if it is the only dwelling unit included in the property. The value represents the amount for which the owner estimates that the property, including such land as belongs with it, would send under ordinary conditions and not at a forced sale. For vacant units, value is the sale price asked by the owner.

Number reporting.—Occupancy and tenure are reported for all dwelling units, and color of occupants is reported for all occupied units. The corresponding distributions for these subjects in table 1 are based on all dwelling units and on occupied units, respectively. For all other subjects, the distributions are based on the units for which the specific characteristics are reported, that is, the "Number reporting."

The number of dwelling units for which the enumerator obtained no report on a particular item is shown for the city totals only; however, the number "not reported" can easily be derived for each area in tables 2 and 3 by subtracting the number reporting from the total number of dwelling units (or total occupied).

Block identification.—A map or series of maps is included in this report showing block numbers for each block, number and letter designations for wards and block areas, and the names of principal streets.

Blocks are identified by serial numbers, a separate series of numbers being used for each ward or for a group of wards. Thus, the location of each block for which data are presented in table 3 may be determined by referring to the ward and block number shown on the map. Similarly, data for a specific block may be located in the table by reference to the map for the identification numbers of the ward and block.

In some cities "block areas" have been established to facilitate the numbering of blocks in groups of less than 1,000. This may cause a break in the sequence of block numbers within a ward. Where this occurs each part of the ward that is in a separate block area is distinguished on the map, and in the table the data are shown for blocks in numerical order within each block area section of the ward. When a boundary of a ward cuts through a block separating the block into segments, the statistics for each segment are tabulated in the ward in which it is physically located on the map. In such cases, to obtain the statistics for all segments.

If no dwelling units are reported for a block, the block number is not listed in table 3, although it is shown on the map. Dwelling units for which the block number was not reported are indicated in the table by the symbol "NR." Detailed data are not shown for such dwelling units, nor for blocks containing fewer than three dwelling units. Average monthly rent is not shown when the monthly rent was reported for fewer than three dwelling units. Average value is not shown when the value of one-dwelling-unit properties was reported for fewer than three dwelling units. All dwelling units are included, however, in the statistics for the city and for each ward.

SOUTH BEND, IND.

Table 1.—CHARACTERISTICS OF HOUSING FOR THE CITY: 1950

Subject	Number	Percent	Subject	Number	Percent
OCCUPANCY AND TENURE	W.		PERSONS PER ROOM		
All dwelling units	35,155	100.0	Occupied dwelling units	34,426	• • •
Owner occupied Renter occupied Vacant nonseasonal not dilapidated, for rent or sale Other vacant and nonresident	41.2	68.6 29.3 1.2 0.9	Number reporting 1.50 or loss 1.51 or more Not reported	34,055 33,473 582 371	1.00.0 98.: 1.
CONDITION AND PLUMBING FACILITIES	74		CONTRACT MONTHLY RENT		
All dwelling units	35,155		.	ì	
Number reporting	34,411	100.0	Renter-occupied, and vacant nonseasonal not dilap- idated units, for rent—Number reporting	9,638	
With private bath, with running water, not dilapidated No running water or dilapidated Condition or plumbing facilities not reported	2,868	87.8 8.3 3.9	Total contract monthly rent dollars. Average monthly rent dollars.	430,502 44.67	••
No private bath or dilapidated	4,213	12.2	VALUE OF ONE-DWELLING-UNIT STRUCTURES		
COLOR OF OCCUPANTS			Owner-occupied, and vacant nonseasonal not dilap-	·	
Occupied dwelling units	34,426	100.0	idated units, for sale only—Number reporting	21,031	٠,,
White		95.0	Total value or sale pricedollarsdollarsdollars	187,474,900 8,914	::

¹ Restricted to 1-dwelling-unit properties.

Table 2.-- CHARACTERISTICS OF HOUSING BY WARDS: 1950

And the second s	<i>I</i>	All dwelling	units by o	ecupancy		by co	volling unit ndition and ing faciliti	1	Qaa	upied dwe	lling un	ita		ct monthly rent!		no-dwelling- tructures
Ward				Vacant non- soasonal	Other yacant		No	No run-		Persons roon		Oceu-		Average		Avorago
	Total	Owner occupied	Renter occupied	not dilap., for rent or sale	and non- resident	Number reporting	private bath or dilap.	ning water or dilap.	Total	Number reporting	1.51 or more	pied by non- white	Number reporting	monthly rent (dollars)	Number reporting	value (dollars)
TOTAL	35155	24127	10299	412	317	34411	4213	1345	34426	34055	582	1714	9638	4 4,5 7	21031	8,914
123456	4693	4497 3005 3440 3873 4228 5084	1703 2094 1184 2067 1400 1851	5 4 4 7 5 2 4 5 2 0 5	57 55 48 54 60	6159 5033 4605 5933 5640 7041	366 942 445 843 296 1381	141 490 63 276 64 311	6200 5099 4624 5940 5628 6935	6149 5049 4544 5860 5577 6876	41 123 55 94 38 331	530 37 302 3	1088 1927 1305	53.40 45.48 44.35 46.15 44.66 34.09	3994 2396 3041 3328 3788 4491	9.381 7.716 9.041 10.711 9.578 7.215

For renter - occupied dwelling units and vacant nonseasonal not dilapidated units, for rent.

*For owner - occupied dwelling units and vacant nonseasonal not dilapidated units, for sale only,

Table 3.—CHARACTERISTICS OF HOUSING FOR WARDS, BY BLOCKS: 1950

[Detailed statistics not shown for blocks containing fewer than 3 dwelling units, nor for dwelling units not allocated by blocks (designated by NR)]

			l dwelling				by co	velling un ndition a lng facili	nits and		upied dwel		i nerokone.	Contra	et monthly rent ¹		ne-dwelling- ructures
Wand	Pleak				Vacant	Other	piumo		No		Persons				Average		
Ward	Block	Total	Owner occupied	Renter occupied	non- seasonal not dilap., for rent or sale	vacant and non- resident	Number reporting	No private bath or dilap.	running water or dilap.	Total	Number reporting	1.51 or more	Occupied by non- white	Number reporting	monthly rent (dollars)	Number reporting	Average value (dollars)
1	3 5 6 7	179 5 5 4	162 5 4 4	6	10	1	177 5 3 4	3		168 5 5	168 5 5 4	1		2	21 (44-31 21 - 22 31 - 2	169 4 4 4	8.548 4.500 5.150 4.485
•	8 10 11 12 13 14	1. 4 32 13 13 5	3 30 11 12 5	1 2 1	1 1		32 13 12 5			32 12 12	32 12 12 5		1.	2	. Maker⊈in — desir kişs	30 12 12 5	11333 12316 12341 10833 14700
	11119012222 222222	26 41 40 40 47 13 84 15 2	23 39 40 37 45 12 14 5	3 2 3 2 1		2	26 41 40 40 47 13 13 5	2 1 4 2	1	26 410 400 477 136 145	26 41 40 47 13 14 5	1		12 22 1	सर् _य काक्ष्य ४ म	238 339 344 164 15	11243 1125 1125 1125 123 123 123 123 123 123 123 123 123 123
	7890124 333335557	4 5 6 6 7 1 1 9 2 3 3 3	44655698723 112233	1 1 1 2 1		1	4566789933	13388	1	456679893333333333333333333333333333333333	4 5 6 6 17 9 19 29 33 33	. 1		1 1 2 1	en de la companya de	4464497723 111233	7137051 530087100 5671007 8150849 11349 11377
	390123 44124 4444 447	20 10 8 44 29 35 25 14 13	20 10 8 44 27 35 22 14 11 20	3 3		1	20 10 8 43 23 23 24 13 23	111	1 1	20 10 8 449 35 24 14 13	20 10 43 23 35 24 14 13 20		1	3 1		190 100 1275513 110	9.510 9.760 13.000 8.7648 8.745 10.0767 13.1000 17.650
	4 8 9 5 1 2 5 5 3 4 5 5 4	20 18 29 26 21 12	20 14 23 24 19 12	4 5 2 2		1	20 18 29 26 21	1	1	20 18 26 21 12				4 5 2 2	7 4.0 0 5 1.2 0	20 133 24 17 12	17.175 11.961 10.282 9.579 8.241 8.300
٠	5 5 5 6 5 7	3 4 6	3 2 6	1		1	3 4 5	2 4 5	1 4 5	3 3 6	3 3 5	:	3	1		3 2 5	3.666 1.400
	584 775 776 778 7981 882	6 5 9 20 23	6 6 3 5 7 18 23	1 2 2	3	1 1	5		1 3 2 3	3 0 66 4 5 9 20 23 19	6 6 4 5 9		1	22 22		25 55 55 78 183 19	7.0 50 4.2 50 5.7 6.6 60 6.9 65 6.8 8 3 6 9.8 3 6 1 3 2 5
	8 3 8 4 8 5 8 7 8 8 9 9 9 9 9 9 9 9 9 9 9 9 8	1 3 2 3 3 4 2 9 5 4 2 9	15 12 15 10 19 34 34	1 2 2 1	5 3 3 1	1	111212133333		. 1	15308111549	15 15 13 20 121 35 34		1	3 1 2 1	7 1.3 3	144239994498	15.64500 16.4500 15.522 8.2354 9.566 8.653
	93995 995 996 999 1001 1008	12 15 26	5		7	1	2 3 3 3 3 3 3 3 3 3 3 3 3 3 3 3 3 3 3 3	3 1		2 5 5 5 5 5 5 5 5 5 5 5 5 5 5 5 5 5 5 5	9 4 5 5 8 1 2 6 6 2 6 6 2 6		,	1		1 4 7 7 3 5 8 9 1 2 6 8 4 2 8	5.8 5 0 8.7 8 5 5 14.6 6 0 7.8 7 5 8.4 4 4 9.3 6 0 8.7 6 0
	1000	24	2 2 2 2 2 2 2 2 2 2 2 2 2 2 2 2 2 2 2 2	7 2 3 5 5 7	2 1 3 1 1 2 2	:	1	5 5 8	1 1 2	(5 22 5 26 5 6	5	2	1 2	61.6	2 5 2 1 2 3 6 7 9	8.396 9.557 8.986 6.371 6.133

For renter - occupied dwelling units and vacant nonseasonal not dilapidated units for rent.
For owner - occupied dwelling units and vacant nonseasonal not dilapidated units, for sale only.

SOUTH BEND, IND.

Table 3.—CHARACTERISTICS OF HOUSING FOR WARDS, BY BLOCKS: 1950—Con.

· No. 1		j, A	ll dwelling	units by o	cupancy		All de by co plumb	velling u ndition a ing facili	nits ind ities	On	supled dwe	lling un	ita.	Contra	et monthly rent!	Value* of a	pe-dwelling- tructures
Ward	Block	Total	Owner occupied	Renter occupied	Vacant non- seasonal not dilap, for rent or sale	Other vacant and non- resident	Number reporting	No private bath or dilap.	No running water or dilap.	Total	Persons roor Number reporting	1.51 or more	Occupied by non- white	Number reporting	Average monthly rent (dollars)	Number reporting	Average value (dollars)
1	11123456789 111111111111111111111111111111111111	11 123 3 5 6 8 8 8 8 8 8 8 8 8 8 8 8 8 8 8 8 8 8	175412885651 12823832	2 1 1 13 1		1	8751357668 11 12222222	2 2 1	1	11 12222222 20222222	11 12288662 22222	1	1	2 1 1 1 1 1 1		11 122246551	5592570.455459033
	1123456789	4391322402741	3 7 8 9 9 1 1 2 2 2 2 2 3 3 3 3 3 3 3 3 3 3 3 3 3	51 1 6 20 5 6	1 1 1	1	42993193193374	5 1 10 3 4 2	51413	4 907119274 4 22423	4190 830 409 377 4	a	1	3113155 1	4 9.3 3 6 7.0 0 5 6.0 0 5 4.6 0 2 9.4 0	3 4 7 9 11 4 17 22 6 7 1	8.308 11.428 7.731 7.735 6.447 7.581 6.4571
	13333 13334 13335 1336 1336 1339	68525 44527 44527 44537 44537	453 453 4545 47312	2 4 5 1		111	67 35 448 451 3644	1 3 1 3	1 3	685 585163 3 444534	6 8 3 4 4 4 4 8 4 4 5 4 8 3 4 4 1	1 1 1		20 2 2 2 5 1	4 3.3 3 3 0.6 6 4 8.0 0	330 330 4465 440 440 440	7.333 5.000 10.240 8.157 7.750 7.417 8.354 7.354 9.347
	114436789	357 158 204 200 200	3776278 1278 1278	1812 1 222	1	1 2	3373890490	1 2 1	1 1 1	35744798490 122120	33111 18190	1		1 22 1	4 0.0 0	7362587068 1211 12168	8.50.0 21 8.50.0 21 6.50.0 32 6.50.0 52 7.50.0 52 9.50.0 10 10 9.50.0 10
	1155556677777	137 1164 123 152 132 10	12753 1111 12045	1 1 3 7 5	1		17764 75819			1111 12310 12310	11754 1 351119		1.	1 1 2 7 5	5528 51.40	12653 1113 1192 1192	9,9,37,33 1,9,5,3,3,5,5 1,1,0,5,1,8,5 1,0,5,1,8,5 9,3,8
	1775678902117781178834	2247666732264	1222222221	28 4 4 4 3 1 1 1 1 2 2 3 3 3			247666732554	1 2		222222222222	247666732254			2727111212	3 3.3 3 4 7.66	9032461901 1222221901	8.1.8.2.5.5.7.0.5.2 8.1.8.2.5.5.7.0.5.2 1.0.2.2 1.0.2.2
	188790123 188999999 11999999	13343556967119	12213239446	1032 2033	1		1243469579	131	1 1 1	1222559679	12233559679			188988 885	5 4.0 0 5 6.6 6	30581891196	10.86.75.58 10.86.75.58 10.86.75.58 10.86.75.58 10.86.87 10.87.55.88 10.87 10.88 10.
	11111222222 299900000000	5090735916 5090735916	9906820275	9 119 13 111 57 4	1	1	5000105586	1 4 2 1 2	1 1	50099235916	500000055916			9193405541	57.11 443.01 53.19 52.14 48.80 68.75	4 11211121	1 8 9 9 9 9 9 9 9 9 9 9 9 9 9 9 9 9 9 9
	207 208 209 210 211 213	16 19 25 27 27 40 21	1573223 22316	1 1 2 5 4 9 3	z	1	168 185 267 40 21	1		16 18 25 27 40 19	16 16 25 27 27 40 19	1		25493	37.00 48.75 54.22 58.33	146,222 222 2264	8.8 0 0 8.4 6 1 3 10.772 10.4 3 1 9.6 5 3 7.9 8 5

For renter - occupied dwelling units and vacant nonseasonal not dilapidated units for rent.
For owner - occupied dwelling units and vacant nonseasonal not dilapidated units, for sale only.

Table 3.—CHARACTERISTICS OF HOUSING FOR WARDS, BY BLOCKS: 1950—Con.

		Al	l dwelling t	units by oc d tenure	cupancy		by co	velling un ndition a lng facili	nd	Occ	upied dwe	lling un	its		et monthly rent ¹		ne-dwelling- ructures
Ward	Block				Vacant non-	Other	prumo	No	No		Persons	per n			Average monthly		Average
Misse		Total	Owner -	Renter occupied	seasonal not dilap.,	vacant and non- resident	Number reporting	private bath or dilap.	running water or dilap.	Total	Number reporting	1.51 or more	Occupied by non- white	Number reporting	monthly rent (dollars)	Number reporting	value (dollars)
1	45546990123 22222222222222222222222222222222222	2141 2141 2264 10264 1441	18336447 1111330	6588626469	1	2 1 1	211126262690	1 588 855	1 1 2	11112653699 1112212133	11112262 212262 133			6487625349	477.628 477.628 500.83 608 400.05 501.005 450.6	15571545905 11111 58	8,36 7,23 13,13 10,18 7,73 8,81 8,23 7,66
	2745678277827782788888888888888888888888888	31 556 338 47 487 336 336 337	132697378662 2222222222222222222222222222222222	1207901106915	2	1 1	3115 353 367 433 3368	1 2 4	1	3123 338 338 447 335 337	311 337 477 3747 375 377	1		11 17 59 18 19 66 12	4 4 9 0 2 3 4 5 8 8 0 4 7 5 1 6 0 3 3 3 3 3 3 3 3 3 3 3 3 3 3 3 3 3 3	1222221221	7.30 7.50 7.37 6.38 7.04 6.18 7.79 7.54 7.11
	88867899 888899123 8889999	799900611330 5141330	29 18 39 177 275 166 44	80831113791	1 1 1	1 1	7997060 25140 25140 25130	4 3 4 4		3787086933300	37 38 47 30 47 16 39 12 13 30	1		8082112794 1212794	57.50 49.42 50.42 53.76 47.73 49.73 49.73	21337227540	8.1.0 97.65 79.97 75.00 75.00 75.00
	294	66 51	2 4 2 7	4124		1	6 3 5 1	8	1 4	6 5 5 1	6 5 4 9			4 0 2 1	5 6.6 5 5 4.8 0	117	9.77
	296 297 298 299 3001 303 306	16 98 55 36 38 35 73	6 34 28 21 18 14 36	10 63 23 15 29 21 33	1 3	1 1 4	16 96 53 38 36 33 73	17 2 7 16	6 12	167 51 36 37 35	16 96 50 36 37 34	1 1		10 63 25 17 17 19	5 6.7 0 5 4.3 8 6 0.6 0 6 7.2 9 4 6.7 8 4 7.5 7	2 13 20 16 11 10 89	9.5° 11.7° 10.4° 10.4° 9.1° 9.1°
7. 14. 14. 14. 14. 14. 14. 14. 14. 14. 14	30090 333333333333333333333333333333333	5229 255 145 14662 155 155 155 155 155 155 155 155 155 15	21 13 66 77 52 8 15 17	26 49 34	1 1 1 4	1 1 1	501 2195 2143 1132 651 50	4 3 4 115 5 17	134 115 128	47093355 12355 1364 1364 47	47 209 2193 2145 1433 650 47		3 1	2 463 60 1 1 1 1 4 4 3 3 3 3 3 3 3 3 3 3 3 3 3 3	5 1.0 4 4 9.16 7.5 4 8 8.7 7.5 6 9.6 7.5 5 2.10 6.3 5 1.9 9.5 5 8.7	4 4 3 6 6 10	9.1 9.5 10.6 8.1 17.5 14.9 11.6 11.9
	7901234569 3322234569	31 53 47 17 64 60 540 30	21 11 24 2 30 20	2 2 2 2 3 9 4 2 9 3 4 2 1	1 1	1 1 1 1	52 47 16 63 58 54	7 7 4	1 1 3 2	29 51 41 63 69 49 29 29	5 1 4 3 1 6 6 3 5 4 3 9		1	100 22 4 4 9 4 8 2 3 2 8 3 1 8 3	5 8.7 5 4 5.9 2 5 3.4 5 5 3.7 2	24 14 14 14 22 11 10	9.69 7.91 7.0 7.8 8.5 9.4 8.0
	333 409 411 412 413 414 415 416	272 233 283 390 390 2437 255	14 77 16 13 12	97 20 33 16 24 16 39	1 1		1 2 2 3 2 8 3 9 2 9	5 4 2 1		2127995475 212792525252525252525252525252525252525252	1 2 1 2 1 2 1 2 1 2 1 2 1 2 1 2 1 2 1 2			1 4 9 8 1 2 2 5 4 6 9 9 1 2 2 2 1	3 2.8 8 4 0.7 5 5 1.3 3 5 2.3 6 4 4 4.7 6 4 6.0 6	10 10 4 5 7	8.8 7.8 10.7 8.3 10.0 8.1 10.5 11.8
	418 419 426	3 1 8	. 7	2 4 8			2 5	1.1		3 :	l 31	L	3	2 1 7	4 8.3 3 4 5.2 3 5 1.4 3	3 4	
. 8	60 61 62 63 64 667 68	200	13	3	5		:		. 5		3	7 3 3	2	4		5 11	6.3
	69 70 73		·														

¹For renter - occupied dwelling units and vacant nonseasonal not dilapidated units for rent.

²For owner - occupied dwelling units and vacant nonseasonal not dilapidated units for sale only.

SOUTH BEND, IND.

Table 3.—CHARACTERISTICS OF HOUSING FOR WARDS, BY BLOCKS: 1950—Con.

- Constitution of the State of		٨	l dwelling	units by o	coupancy	legsph	All dy by co	velling us ndition a ing facili	nits nd ties	Occ	upied dwe	lling un	its		et monthly rent ¹	Value ² of or unit st	ne-dwelling- ructures
Ward title are are	Block	Total	Owner- occupied	Renter occupied	Vacant non- seasonal not dilap., for rent or sale	and non-	Number reporting	No private bath or dilap.	No running water or dilap:	Total	Person root Number reporting		Occupied by non- white	Number reporting	Average monthly rent (dollars)	Number reporting	Average value (dollars)
3	46901221568 5556656668 1115666668	3183597759 1287597759	17 17 66 7 15	6 111 23 25 1	1	11	23 128 25 25 87 75 159	9 3 1	1 1	23 128 23 25 7 7 7 15	23 128 23 25 7 7 15	3	1.	6 111 23 24 1 1	4 4.3 3 3 4.4 5 3 4.0 0 3 4.0 0	13 15 7 5 6 15	5.115 9.433 5.214 7.200 10.416 12.066 13.066
	211090 211190 221122 221122 221122 221122 221122 221122 221122 221122 221122 221122 221122 221122 221122 221122 221122 221122 221122 221122 221122 22112 221	19 17 14 13 9 11 15 15	154 117 81 1134 1134 1134		1	3: 1 2:	197 133 9 114 15 13	1	1	19 17 14 11 9 8 11 13 14 13	19 17 14 10 8 8 10 11 14 12		1	3		16 13 14 11 7 8 11 13 14	15218 13076 10,900 11,5014 8,312 8,8038 10,628
	8901234567 84555555557	20 27 24 324 225 210 218	2 2 2 2 2 2 2 2 2 2 2 2 2 2 2 2 2 2 2 2	1 1 1 1 1	1	1	20 26 23 314 23 23 20 20 21	ł		2063242 23242 2522 2623 2623 2623 2633 2633 2633 263	25 12 20	1	1 2	1 1 2 1 1 3 4 1	4 5.6 6 5 9.5 0	194 211 288 240 24 251 16	8.763 9.2957 9.39641 11.065167 98.6666
	8901285878 886666688 8888 8888 8888 8888	708079555	1				7 10 17 10 13 13 13 15 15		2	7 10 10 10 10 10 10 10 10 10 10 10 10 10	18 10 13		1	3	5 4.5 0 3 9.3 3 4 8.8 8 5 3.1 1	10 7 6 2 7 10	8.714 7.722 14125 8.8501 6.50 8.642 9.5071
	332 3335 3335 3336 3336 3339	5 4 5 5 2 5 7 1 2 7	2 3 4 1 2 2 3 1 1 1	1 1 1 1 1 1 1 1 1 1 1 1 1 1 1 1 1 1 1 1	3		4 5 5 5 5 5 5 5 5 5 5 5 5 5 5 5 5 5 5 5	3 4 7 7 7 3 5 6 5 6 5 6 5 6 6 6 6 6 6 6 6 6 6 6 6	1	3 9	5 4 5 6 6 7 6 7 6 7 6 7 6 7 6 7 6 7 6 7 6 7		1 1 1 1	1 1 1 1 1 1 1 1 1 1 1 1 1 1 1 1 1 1 1 1	4375 5556 5276 4126 3806 4536 479	27 36 40 17 19 10 10 10 10 10 10 10 10 10	9.2 2 2 9.0 8 6 7.1 7 2 6.7 6 4 9.7 6 3 7.0 7 6 8.4 5 0 8.1 5 0 1 3.9 5 0
	3 4 4 5 6 5 5 5 5 5 5 5 5 5 5 5 5 5 5 5 5	3 1 3	8 1 8 1 8 1 8 1 8 1 8 2 1 2 1 3	2 4 7 7 0 7 4 0 1 5	611111111111111111111111111111111111111	1	1 2 2 1 2 1 2 1 2 1 2 1 2 1 2 1 2 1 2 1	7		1 2 2 1	3 1 1 1 3 1 1 3	4 7 1 8 5 1		2 7 1 2	3 4.8 1 1 1 1 1 1 1 1 1 1 1 1 1 1 1 1 1 1 1	12 26 10 6 4 27	6.3 3 0 5.9 5 0 6.2 5 0 7.5 0 2 6.1 7 0 7.5 7 1
	3 5 5 5 5 5 5 5 5 5 6 6 5 5 6 6 6 5 5 6 6 6 5 5 6	1 2 3 3	8 1 2 3 5 1 1 1 1 1 1 1 1 1 1 1 1 1 1 1 1 1 1	8 8 8 3 4 0 4 9 7 6	1 1 1 2 4		1 2 2	8 8 4 5 1 4 1 7	3	1 2 3 1	8 1 2 2 1 4 1 1 7	4 5 1 4	2	2 1	1 1 1 2 4 38.3 4 39.5		7.65 5 8 1 8 2 9 4 7 6 6 9 5 7 1 2 5 6 7 1 1 4 6 1 8 7
	3 6 6 6 6 7 7 7 7 7 7 7 7 7 7 7 7 7 7 7	6 79 1 1 2 3 3 4 1 1 1 5 6 1 1	6 6 7 6 7 0 8 6	1 1668436536	1 1 2 4 3 3	2	1 1	3 7 6 3	5 112 5232	3 1 1 2 1 1 2	6 1 6 7 3 6 3 0 8 1	5663639866	1	1	5 63.6 11 11 11 3 17.0 23 4 2.6 7 5.2	00 1 16 1 15 1	5.70
	37 37 37 38 38 38 38	7 1 8 9 0 1 2 3	6 8 7 8 9 5 1	7 3 7 3 7 3 5 5 5 5 5 5 5 5 5 5 5 5 5 5	4 1318 18	1 1	1 2 3	7 7 9 0 5 4	2 3 2 1 0	6	8 6 8 9 5 5 5 4	8 6 8 9 5 4 8 8	1 1 1	11 1 1	1 6 2 4 1 2 3 6 1 2 8 4	2 2 2	5 6.24 7.00 1 5.14

For renter - occupied dwelling units and vacant nonseasonal not dilapidated units, for rent.
For owner - occupied dwelling units and vacant nonseasonal not dilapidated units, for sale only.

Table 3.—CHARACTERISTICS OF HOUSING FOR WARDS, BY BLOCKS: 1950—Con.

		Al	l dwelling an	units by oo d tenure	cupancy		by co	welling u ndition a ing facili	ınd	Óç	cupied dwe	lling uni	ts	Contrac	ot monthly ent ¹	Value ¹ of o	ne-dwellin g- tructures
Ward	Block	Total	Owner occupied	Renter occupied	Vacant non- seasonal not dilap., for rent or sale	Other vacant and non- resident	Number reporting	No private bath or dilap.	No running water or dilap.	Total	Persons room Number reporting	a .	Occupied by non- white	Number reporting	Average monthly rent (dollars)	Number reporting	Average value (dollars)
· . 2	385 386 387 388	25 27 15	23 24 15	2 3			25 26 14	3 2 1	1	25 27 15	25 27 15	1	4 4 1	2 3	31.66	23 22 13	5.695 6.636 19.000
* * * * * * * * * * * * * * * * * * *	389 390 391 392 393	16 20 19 23 24 29	14 13 12 19 21 24	7 7 4 3 5		-	15 15 15 23 26	3 5 1 3	1 4	16 20 19 23 24 29	15 19 19 23 23	1 1 1	2 5	1 6 7 3 2 5	3 2.0 0 4 1.8 5 3 6.6 6 4 6.0 0	10 10 10 17 14	5.650 7.060 6.900 6.352 6.000 8.631
	3997899 399999 40034 4004	255 556 556 219 237 1077 27	18 19 41 443 13 19 580 17	7539466466710	2	1 1 1	22556693467 120467	100 000 00 55 4	493 152 160	25445793 553793 120477	2543379 5243379 10477	1 1 2	7 3 3	7 110 10 10 10 10 10 10	3857 31336 366 3856 3856 4095 3800	16971165411	6.700 6.334 6.589 6.904 8.968 9.177 6.164 6.890
	405 407 400 431 433 434	104 377 294 44 15	8 13 22 29 13 1	10 12 46 16 3	2	, 3	10 24 34 76 29 4	1 1 8 6 1	1	10 23 34 75 29 4	10 23 34 75 29 4	1		21225 1141	4 81 8 4 4 8 5 5 4 6 8 5 5 0 0 4 9 3 3	114 114 134	7.0 8 3 7.0 7 8 5 7.7 8 5 6.3 8 4 1 5.0 0 0
	435	48	2	4 5		1	4 8	4 2	36	47	47	1	4	44	42.75 58.22	1	
	45501 4444 4444 4445 4447	1449 269 294 177 580 40	1726749339	316 136 138 145 145 419	6 1 2	7	139 26 28 140 1707 78 39	30 4 5 18 9 5	1	1384 294 1708 1758 808	138 248 28 165 79 38	5 2 3 1	•	1 0 0 1 4 7 6 1 4 7 6	0 8 4 5 0 2 5 1 8 7 0 6 1 2 9 2 9 7 4 7 6 4 6 5 5 5 5 6 6 4 6 5 5 5 5 5 6 5 5	1 22421641	7,37 5 10,59 6 9,66 6 8,31 2
	445512345567 445545567	911143112223	4185 288 181 117 167 25	4 4 2 5 5 7 9 5 3 9 2 8	1 1	1	9 10 5 5 6 0 1 2 5 9 3 3 3 3 3 3 3 3 3 3 3 3 3 3 3 3 3 3	10 5 5 11 3 6 19 11 20	5 552348110	81005760593 112893	81005660 43660 1105 1105 1105 1105 1105 1105 1105 1	1 3 2 4	10 17 10 3	1115585N726	5 8.5 3 4 5.8 0 4 8.6 3 3 7.6 6 3 6 1 4 2 3 3 3	8 4846285460 11 182	667 5 5 5 6 5 6 5 6 5 6 7 6 7 6 7 6 7 6
Å.	458 459 460 462 463 464 465	19 29 34 14 8	6 4 20 8 7 5	13 23 14 6	1	1	185 324 78	13 18 19 8 2	10 14 14 6 22	19 27 34 14 8	18 27 33 14 8	2	30 10 2 2	121613	17.16 37.73 30.63 38.00 37.00	7 7 5	6.07 (5.70 ! 5.41 4 5.18 (
	466 468 469	7 8 11	5 7 9	1 2			7 8 11	3 1 2	3	7 8 11	7 8 11	1	6 3 3	3 3	* .	5 6 8	7,900 5,160 4,900
. # . # 	470 471 472 474 477 478 478 481	3 4 2 6 7 3 2 2 7 5 1 2 2 7 5	3 13 5 4 1 9 7 5	1 1 3 2 3			3 1 4 5 7 2 2 1 1 7 5 5 5 5 5 5 5 5 5 5 5 5 5 5 5 5 5	1 2 2 2		3 14 6 7 3 12 7 5	6 7 3 11	1	26 22 23 4	1 1512	a 5.0 o	3 10 5 3 8 7 5	5.1 6 6 9.1 2 6 4 .2 8 6 6 6 6 6 6 6 6 6 6 6 6 6 6 6 6 6 6
	48567 4887 4889 4889 4991 4993	133 224 322 173 221 176	108688 118111111111111111111111111111111	14 4 3 12		1 1	132 24 32 24 32 24 22 26 16	14943565	1221154	132 233 322 231 231 176	1223 223 227 227 227 229 129	1 1 1	3 3 11 19 5	346443962	38.33 39.50 38.00 38.00 29.00 28.33 31.33	8	5000 5000 5000 5000 5000 5000 5000 500
	494 495 496	11 8 9	6	4 3			1 1 8 7	1 3		1 1 8 9	117		2 4		4 8.5 0	11	6.90 6.00 3.92
÷ .	497 545 546 548	1 5 3 9 4	31	1 8		1	39	11	3	3 9	38	1 2	18	1	5 2.5 0		4.48

¹For renter - occupied dwelling units and vacant nonseasonal not dilapidated units, for rent.

*For owner - occupied dwelling units and vacant nonseasonal not dilapidated units, for sale only.

SOUTH BEND, IND.

Table 3.—CHARACTERISTICS OF HOUSING FOR WARDS, BY BLOCKS: 1950—Con.

		A	ll dwelling	unita by oc d tenure	oupancy		by co	velling u ndition a lug facili	nd	Oac	upled dwel	ling un	ts	Contra	et monthly	Value of o	ne-dwelling- ructures
Ward	Block	Total	Owner occupied	Renter occupied	Vacant non- seasonal not dilap., for rent or sale	and non-	Number	No private bath or dilap.	No running water or dilap.	Total	Persons room Number reporting		Occupied by non- white	Number reporting	Average monthly rent (dollars)	Number reporting	Average value (dollars)
8	1234567890 555555555555 55555555555	110095778 1312232327	11177453090 2120	262 111 1137 127	, 1	1 1 1	112188765707 1122188787878	236569556	1 1 2	117985666717 2182323277	11898366716 118218838	1 1 1 1 1	5 1 1 7 2	26111091705	25 7 97 4 4 3 0 0 0 0 0 0 0 0 0 0 0 0 0 0 0 0 0	100050 11051 110110	50080000 500800007 504900007 46027 4674528 5685
	1234567890 5555555555555555	3896661533 24533	15 165 28 165 133 19 26	2323693B5 1 25 2 17	1 1	1	50000000000000000000000000000000000000	30 10 17 18 33	185 1 137 1083	88865561455 58585561455	38886561433 3433	1 2 2 1	5 2 6	191 1126 203 64 17	35 86 5 6 0 3 6 4 4 8 4 8 6 6 0 3 8 6 5 6 0 3 8 6 6 0 3 8 6 6 6 6 6 6 6 6 6 6 6 6 6 6 6 6 6 6	11185391624 11111211211624	7.1.1.5 8.2.7.7 11.48.0 6.3.2.7.5 5.7.7.5 6.5.3.1 6.5.2.1
	123 777777777777777777777777777777777777	62365551880 62354211880	376118737690 1100110	2767624290 1290	1 1	1	6036607741 2607741 11800	1 1 1 3 8 1 4 8 12	9 3 4 6	8575551880 6885481145	13753441859 6225421144	1 1 2 3 1	3 2	2775425140	5014036085 90448896905 35445896905 44594459	31 11 657 3	7.076 9.444 10.600 7.256 15.146 15.146
	588345555885588555887	39 46 40 20 50 71 14	172 122 162	22 28 17 39 63 11		3 1 8 1	39440394014	17 37 15 10 39	13 34 9 7	39 44 40 19 50 69 13	394 399 190 509 13	68 21 22	1.	21 26 16 38 60 11	73.80 49.29 47.11 550.92 53.86 63.72	1 4 7 7 12 1	11.571 8.214 10.426
	# 9013456781 499999999999 8888888888888	5 17 13 34 21 24 36 15 7	15500 A 4 5 4 5 4 6 7	1 1 2 1 1 1 1 1 1 1 1 1 1 1 1 1 1 1 1 1	3	1 1 1	5734135567	2 1	3 1	5652145467	1632104467			1 2 1		4451044867	1.50 32.14 22.97.9 1.44.9.7 1.29.00 22.00 22.42
	303 304 305 306 307	16 14 40 25	38	1128		1	1 6 1 4 3 9 8 5	1 2	1 1	1 6 1 4 4 0 2 4	39			1		13 12 36 24	27.53 24.41 16.79 13.95
	323 324 329 330 331	1 6 13 26 24	12 23	3	1		136 264	3	1 1	5 1 8 2 6 2 3	6 11 26 23	2		1 3	3 6.6 6	5 12 23 24	1 4 2 0 0 8 4 7 5 9 0 0 5 3 6
	33345 33335 333333333344 333444	236 244 259 288 289 233	20 22 24 24 27 27	2 3 3 6 4 2	7	1	28 27 27 33	3 1 3	1 1	200457889333	2578893			3 6 1 3 3 6 4 2 4	4 3.3 3 5 1.6 6 8 9.3 3 4 5.3 3 3 4.0 0 3 8.7 5	20 22 20 24 22	6,5,5,5,5,5,5,5,5,5,5,5,5,5,5,5,5,5,5,5
	34445 3445 3445 3447 3449 355 355	28 29 26 28 34 37 31	25 25 25 25 25 25 25 25 25 25 25 25 25 2	3		1	31 30 81	2 3		896846111118 8885555588	296836 284 331 31			335521128824	5 3.6 6 5 3.0 0	23 225 33 25 33 29 20 20 20 20 20 20 20 20 20 20 20 20 20	8:18 10:36 10:397 8:20 6:46 6:49 10:45 8:71 13:20
	353 353 353 355 355 355 357 359	3 0 2 5 3 6 2 6 1 9	28 28 28 28 28 28 28 28 28 28 28 28 28 2	11 24		1	2 8 2 5 3 7 2 7 2 8	1 1 1 1 6	2	27	25027		1	2 1 2 4 3 2 4 1	63.50 5 8.33	17	65022 65022 7689 7689 81489 55,9

¹For renter - occupied dwelling units and vacant nonseasonal not dilapidated units for rent.

²For owner - occupied dwelling units and vacant nonseasonal not dilapidated units for sale only.

Table 3.—CHARACTERISTICS OF HOUSING FOR WARDS, BY BLOCKS: 1950—Con.

		Al	l dwelling	units by oc d tenure	cupancy		by co	velling u ndition a ing facili	nd	Ood	upied dwel	ling uni	ta		et monthly rent ¹		ne-dwelling- ructures
Ward	Block				Vacant non-	Other	piumo	No.	No		Persons			i i	. · A 2/000 ==		r' .
Ward	Block	Total	Owner occupied	Renter occupied	seasonal not dilap., for rent or sale		Number reporting	Private bath or dilap.	running water or dilap.	Total	Number reporting	1.51 or more	Occupied by non- white	Number reporting	Average monthly rent (dollars)	Number reporting	Average value (dollars)
3	35663345 666666678 3566678 3566678 356678 356678	8254685289 85888888888	4595520796 2212222112	4851365593		1 1	81154685288 87888888888888	2112 1262	1	0144605289 25222222222	81446657889	1 1 1 1	1	3731265593	42.54 57.33 47.33 43.00 544.55 42.00	2077220682 12222112	7.500 55 77.77 55 66.5.77 72 56.7.78 85.58 85.38
	370 371 372 373 374 376 377	26 33 28 33 44	25 28 19 21 37	1 4 9 12 7	1		26 33 28 32 43	2 1 2 3 7	4	26 32 28 33 44	26 32 28 33 43	1		1 5 8 10 6	5 8.6 0 5 4.0 0 4 6.9 0 4 7.1 6	24 25 16 15 34	5,35, 5,78(6,68; 9,93; 11,64;
	377 380 381 382	4 4 25	1 3 4 25	1		1	4 4 25			2 3 4 25	2 3 4 24					2 4 24	1512 1648
	383 384 385 386 387 388 389	53 36 26 18 19 25	52 34 26 17 14 23	1 2 1 2 2		ı :4	52 355 27 19 253	1	1	53 36 26 18 15 25	49 36 18 15 25 34			1 2		53866479 21112	16,00 13,92 11,61 16,50 12,20 12,20
	391	1 6 19	6 19				19			1 9	1 9			ļ		5 18	12.08
	393 394 395 402 403	31 36 36 7	28 31 33	2 4 3 7	1	1	31 36 36 7	1		30 35 36 7	30 35 34 7	1		8 3 3 5	8 6.6 6 7 4.3 3 5 0.4 0	29 31 32	1860 1468 1168
	404 405 407 408 409	6 4 2 3 2 3	5 0 18 16	1 1 1 4 4 6	1		5 7 61 23 22	3 2 5		3 7 6 4 2 2 2 2	5 5 2 2 2 2 2 2	1		1 1 14 3 6	51.42 36.33 46.00	1 5 4 5 1 7 1 5	6.60 7.00 6.64 7.06
	4123 4114 4115 4116 4118 4118 4120	1390 3064 2260 222 14	1354 224 214 114 119 117	4649B5351	1 1		180 380 284 281 381 381 381	22552		13 19 30 26 23 26 19 28 28	23 26 19 22			44498635	4 7.0 0 6 0.5 0 4 9.0 0 4 1.8 8 6 0.7 5 5 4.3 3 7 0.6 6 4 6.4 0	112912181111111111111111111111111111111	6.4.5 5.9.3 9.0.2 8.4.5 5.6.6 1.0.1 8.2
	12334567890 22224567890 444444444444444444444444444444444444	30 31 40 38 24 7 27 27 27	239 335 27 19 147	6 3 6 3 4 5 17 4	1	1 1 3 1 1	30 31 39 37 24 7 26 36 19	2 2	1	29 31 38 38 7 24 26 18 31	31 38 37 24 7 23 25		5	62 62 4 5 163 4	6 1.1 6 4 7.1 6 5 8.7 5 4 9.0 0 4 0.3 7 4 1.6 6 5 0.5 0	33 17 7 15 14	9.70 8.50 7.00 8.50 9.41 7.41 8.30 9.31
	123345 4433567 433574 43354 44354 44354	7 11 23 27 27 27 17 21 18	4 11 14 105 159 7 140 13	3 12 12 8 3 14			7 11 21 22 26 7 17 21	1 1		7 11 23 22 27 27 17 21	11 21 22 27 26 7	1		8 11 11 6 3	4 2.1 2 5 1.1 8 3 5 4.0 5 9.0 4 8.3 3 6 7.5 0	16 7 12 19	6.5 7.1 7.3 8.7 7.3 10.4 6.5 7.8
	13445678901 444444444444444444444444444444444444	17684 864 344 434 8073	23 33 30 32 14 17	1 0 3 3	1 1 1	1.	166 34 34 48 37 88 37 88	1 3 1 3 2 1	1	17 15 25 33 34 41 24	17 15 25 33 41 20 33		ı.	23224998322	4 6.6 6 4 8.7 5 5 0.7 7 3 5.3 7 3 8.3 3	14 12 22 34 27 25	9 5.4 4.8 5.9 7.1 7.6 6.6 5.9
	4 5 3 4 4 5 5 6 4 5 5 7 8 4 5 5 6 7 8	25 20 28	21 16 22 15 15	34	1	1	2 5 2 5 5 5 5 5 5 5 5 5 5 5 5 5 5 5 5 5	1 2		2 2 2 2 2 2 2 2 2 2 2 2 2 2 2 2 2 2 2 2	2 4 2 0 2 8 2 0 1 6 2 1		1	4 4 5 5 1 4 4	4 0.7 5 5 1.0 0 4 0.0 0 3 6.4 0	20 16 21 13 15	7.3 8.6 6.8 5.5 6.3 6.1 6.7

¹For renter - occupied dwelling units and vacant nonseasonal not dilapidated units, for rent, ²For owner - occupied dwelling units and vacant nonseasonal not dilapidated units, for sale only.

Table 3.—CHARACTERISTICS OF HOUSING FOR WARDS, BY BLOCKS, 1950—Con.

										OR WA	RDS, 1	BY B	LOCK	S: 1950-	Con.		
		A)	dwelling i	units by oc d tenure	oupancy	r	by con plumb	reiling ur ndition a ing facili	nd ties	Occ	upied dwel	ling uni	te		ct monthly rent ¹		ructures
Ward	Block	Total -	Owner occupied	Renter occupied	Vacant non- seasonal not dilap, for rent or sale	Other vacant and non- resident	Number reporting	No private bath or dilap.	No running water or dilap.	Total	Persons roon Number reporting		Occupied by non- white	Number reporting	Average monthly rent (dollars)	Number reporting	Average value (dollars)
3	459 460 461 462 463	30 21 22 17	20 17 21 17	10			28 21 22 17	1 1 2		30 21 22 17	29 21 22 17	1		9 4	5 3.8 8 3 0.5 0	15 15 20 17	5.666 6.486 6.075 7.411
	464 465 466 467 468	10 18 31 21 23	17 20 16 15	1058	1	1	9 18 30 21 23	2 3 1 5	3	10 17 30 21 23	10 17 29 21 23	1		11 5 8	37.54 33.60 41.87	6 15 15 14 14	6.750 6.320 7.153 6.742 6.464
	469	2 6 2 6	23	3			a 6			2 6	2 6 2 6			3	39.33	2 3 2 3	6500 6713
3	835	ART IN I	LOCK A	URA C			6	2		6	6			4	22.75	1	
	2378 2378 2444 2445 24467 248	13 13 13 13 13 55 77 73	10 8 4 6 14 5 88	9 15622 4366 466	3	1 1	13 19 13 12 26 49 32 75	2 2 1 6 11 7 32 31	1 1 3 1	131328 12328 1236 1236 1236 1336 1336 1336 1336 1336	12 20 13 12 27 56 34 74 68	1 3 1 2	6	8 8 4 8 19 39 30 43 47	41.00 33.12 54.50 45.50 38.31 40.13 35.53 38.91	13 6 3 4 27 10	9.166 6.933 7.133 7.850 4.735 5.200
	25555555555555555555555555555555555555	756448910384838	3334 19 18 15 17 14 18	759 159 1844 188 14	1	1	7661429 65429 8435 8435	18 23 3 13 15 10	1	76834291 834291 83932	71814291 6614291 23933	1 1 1		3527511109 1209 131109	4 0.3 0 4 4.7 1 4 6.2 9 4 7.2 0 4 3.3 3 4 1.2 3 4 6.5 4 3 9.6 0 3 0.8 6 9 4 0.4 6	242765862110	5.39.1 5.85.37.60 13.7.70.02 7.7.3.30 4.7.08.4 5.08.4 5.08.4
	26678905667776787778	200 200 200 200 200 200 200 200 200 200	11 230	133	1 1	1	27	6 4 7 1 1 0 B 4 9 9 9 1 3	1112	20 20 20 20 20 20 20 20 20 20 20 20 20 2	120 27 26 49 37 37 34	1 1 2 2 1	3	11 13 31 20 21	32.00 43.50 42.27 38.53 40.67 46.28 58.28 44.30 31.83		3.150 5.620 6.007 9.922 8.5541 5.5412
	270123 2883 2883 2883 2885 2895	22 35 17	1.6 2 1.8 2.3	100		1 1	8 8	1 0 5 5 1		6 10 24 36 22 35 17	2 2 2 2 6 2 2 3 5 1 7 1 8		1	3 4 8 7 1 2 3 6 3	67.00	10 14 7 19 13	5.1.9 0 4.8.5 0 4.8.2 8 5.8.1 5 6.3.0 3
	896 899	1 3 8	10	1 1 5)		1 4	1		1 5 3 0 1 3	30	1 :	L	18	5 2.8 3	6 4 9	10166 7,750 5,211
4	300	PART IN	II.		4		1.3	1		'				-			
	7 8		1 1 4				1									4 3	8.250 13.666
	1 0 1 1 1 2 1 5 1 6	4	30	9 9		1	1 35		. ,	3 5			3 3 9	5 9		2 6 7 4	4.150 10.785 15.500 12.350
,	222222222222222222222222222222222222222	1 1 1 1 1 1 1 1 1 1 1 1 1 1 1 1 1 1 1	1 1 1 1 1 1 1 1 1 1 1 1 1 1 1 1 1 1 1 1	7	1 3 1 1 1 1 1 1 1 1 1 1 1 1 1 1 1 1 1 1	1	- 1 - 4	3 4 5		1	1 1 1 1 1 1 1 1 1 1 1 1 1 1 1 1 1 1 1 1	3		2 3 1 3 3 1 1 1 1 1 1 1 1 1 1 1 1 1 1 1	8 3.6	7	17.777 14.666 14.330 18.714 18.600 16.571 19.200 21.000
	33	1 1 1 1 1 1 1 1 1 1 1 1 1 1 1 1 1 1 1 1	1 1 1 1 1 5 5 5 1	000025	1 1 3 1	1	111111111111111111111111111111111111111	1 1 1 5 5	3	1	0 1 1 1 5 5 5 5 5 5 5 5 5 5 5 5 5 5 5 5	0				8 11 9 9 4 1	19,222

For renter - occupied dwelling units and vacant nonseasonal not dilapidated units, for rent.
For owner - occupied dwelling units and vacant nonseasonal not dilapidated units, for sale only.

Table 3.—CHARACTERISTICS OF HOUSING FOR WARDS, BY BLOCKS: 1950—Con.

		Aì	l dwelling an	unita by oo d tenure	cupancy		by co	velling un ndition s ing facili	nd	Occ	supled dwel	lling un	its	Contra	ot monthly rent ¹	Value ² of o	ne-dwelling- ructures
Ward	Block	Total	Owner occupied	Renter occupied	Vacant non- seasonal not dilap., for rent or sale	and non-	Number reporting	No private bath or dilap.	No running water or dilap.	Total	Persons room Number reporting		Occupied by non- white	Number reporting	Average monthly rent (dollars)	Number reporting	Average value (dollars)
. 4	9012356780 344445	42077744757 224757	4 1677 177 1827 1146	48 927 11	2	1	4 207 25 24 47 156	. a		4 057 81 8844 157	4 195 157 264 435 25			47 71 71 11	53.75 49.28 50.42 51.28	4 14675 122 3614 18	13,375 15,300 11,750 14,428 10,590 10,241 10,228 11,000
	5345567 555555	15 37 20 20	14 34 20	3 1	1		14 37 20 10 18	1	1	15 36 20	14 36 20 10	1		2	74	13 30 19	13384 12240 12131 14250 17937
	58 60 61 62	18 28 31 35	17 27 23 32	1 1 7 8	1	1	28	3	3	18 28 30 34	25 30 33			1 7 2	73.00	16 25 22 32	14120
	64 65 66	3 2 1 4 2 4 7 2	27 14 15 6	3 9 1	8		3 8 1 4 2 1	6	3	30 14 24 7	27 14 24 7	1		8 1	47.75 31.25	23 14 11 5	19173 15250 7272 15500
	67 68 69 70 72 73	14 16 17 18	8 13 12 15 13	1425		, a	1 4 1 6 1 7 1 8	2 2	8	8 14 16 17 17	8 14 16 17			1 4 1 5	29.00 63.60	8 13 11 14 10	13437 12723 8090 8742 8350
	7756 776 778 778 883	120 225 225 19 14 14 24	19995676009	1155924445		3	1296049921123	653641935	5 1 3 8 8 2 5	120 224 225 110 114 24	129 24 205 25 19 104 114 24	1 2	9	1155814445	3 6.2 0 5 1.4 0 3 1.1 2 3 6.7 5 2 5.5 0 3 1.8 0	11475566998	1 3 2 7 2 1 2 2 7 2 1 2 2 2 2 2 1 2 2 2 2 2
* 6.4	8 4 5 6 8 8 8 8 9 9 9 9 9 9 9 9 9 9 9 9 9 9 9	1136 1236 1200 2000 166	1 14	2726445421		1	12563800 12800 1068	4 3	2	1363 1363 1300 1058	10	1	1	262644542	5 3.3 3 6 4.1 6 5 0.0 0 4 7.5 0 4 9.4 0 3 7.0 0	943626 1165537	8552660 117755 117755 834060 17873 17873
	945 996 997 999 1001 1004	16 17 25 18 10 121 8 16	22 14 9 11 18 60	3 3 3 3		1.	1677 257 110 110 81	4341264	1 1 3	16 175 257 110 111 83	25 17 10 11 21 81	1 1	8 8	3 1 3	3 4.6 0 4 3.3 3 8 3.3 3 2 1.3 3 4 3.6 5	18 14 7 11 18	11.381 6,850 5,455 4,535 7,450 7,276 20.33
	100510710811091111211211231123	1 8 4 5 5 8 1 7 3 8 2 1 3	7 2 3 5 19 5 2 18	2	2 1 4		8 4 5 5 5 2 7 3 2 2 3 3	а		72 4 5 2 1 1 1 2	2 4 5 2 1 5 18		3	1 2		7 4 4 5 8 7 3 2 2 1 2	16.000 15.500 14.750 28.344 18.571 10.666 9.30
	126 127 128 129	109	8		а		10	1		8 9			2	1 .		10	21.900 13.375
	130 131 132 133 135 136	2 9 6 1 3 1 0	29 5 12	1 1 2		1	29 6 13 10 26	1	1	2 9 6 1 3 1 0 2 5	1 3 1 0			1 1 2 1		29 5 12 8 24	13.672 5.960 6.725 10.312 9.020
	1378 1339 1142 1144 1144	2 4 1 7 1 0 2 0 1 8 1 4	16		1	1	247120	i a	1	1 6	17 10 18 18		1 1 2	1 4	5 2.5 (12	7.8 3 0 6.1 9 1 5.4 6 6 8.4 7 1 8.6 0 0 6.7 0 0 5.9 5 1

For renter - occupied dwelling units and vacant nonseasonal not dilapidated units, for rent.

SOUTH BEND, IND.

Table 3.—CHARACTERISTICS OF HOUSING FOR WARDS, BY BLOCKS: 1950—Con.

			l dwelling	units by oc d tenure	-		All dw	elling ur idition a	nits nd		oupled dwe			Contra	et monthly rent ¹	Value of or unit st	ne-dwelling- ructures
Ward	Block *	Total	Owner occupied	Renter occupied	Vacant non- seasonal not	and	Number reporting	No private bath or	No running water	Total	Persons roor Number	n 1,51	Occupied by non- white	Number reporting	Average monthly rent	Number reporting	Average value (dollars)
		317513			dilap., for rent or sale	non- resident		dilap.	or dilap.		reporting	or more	Willed		(dollars)		
(4.)	56890123745 111111555555 11111111111111111111111	5090917610 8881448881	217070707 2122 32122 32122 3216	4 37 37 31 18 14 17 3	2	1	350909177410 38314483210	5 4 14 5 2	1 5	3070817519 322144322	\$070817519	2 2		41836878 11178 3	4 4.0 0 3 6 2 5 4 1 6 5 6 4 7 2 5 3 9 3 5 3 3 3 3	197177 2557 257 257	11888 544888 64543 95708450 6654 6654 6656 6656 6666 6666 6666
	15589 15589 116613 11665 11666	418855849984 418888389888	95295 215295 1125 1340	163362915674	1 1	1	41855819984	4 1 6 1 3 1 2 3	1311222	41000000 000 410000000 000	45855748914 233824	2	1	1 6775096568	4 8.4 3 3 6.6 0 3 0 0.6 0 5 1 4.4 0 5 1 5 1 2 3 5 3 0 4 7 0	818111 11 11	7,22,355 7,12,85 7,12,82,920 6,9,90 5,6 6,9,6 6,0 6,0 6,0 6,0 6,0 6,0 6,0 6,0 6,0 6
	1678 1669 1772 1773 1775 1775	858899032 1139032175	50018731139	358 278146			8 3 7 1 7 1 3 3 3 3 3 3 6 5 5	8 3	1 3	8588 1190 1190 1175	8588905R65	1	1	358 278126	3 8.0 0 3 7.4 0 3 9.8 7 3 1.4 2 4 8.6 8	169777231026	8307718 77718 974457 94457 64457 57
	178 179 180 181 183 184 185 186 187	366 266 181 267 1117	2508 1126 1165 1121 113	5685415224	1	1 1	35568 3568 367 1137	1477378	1 4 6 2 2 2	3666706614366137	16	1	10	7 4 1 1 3	4 9.30 4 2.60 4 4.28 4 5.25 8 6.7 5 5 5.0 0	18 15 12 13 13 12 12 11	6.5.16 5.4.10 6.0.69 7.6.60 7.6.10 9.4.9 7.4.9
	188 189 190 191 193 1995 1995 1997	185 184 231 175 116 89	15 164 19 164 106 107 7	3 1 1 1 1		1	17 25 11 16			164 207 212 1168 8	24 20 17 25 11 16			1 1 1	1	11211211 1121121177	9.5335 119.0052 119.0053 17.208 117.24508 129.4508 129.4588
	199	13	4	`	1	- f .	1 3 1 1 7 7	1	1	11	114					13 11 5	25.692 27.545 23.500 15,200
**	808 803 804 805 806	7 2 5 16 13	16		1		1 6 1 3			16	5 16					15 13	17,400 18,333 14,346
	209	11	9		Į.		1 1 6 6	5	2		66	,	2	6 70	3 3.8	57 7 40	7.659 4.160
	210 211 213 214	179	109	1 })		179	. }		179	1 1 2	;	2		40.5	13	3,000
	215 216 217 218 219	124	12				121111111111111111111111111111111111111	:		1 1 1	4 1	L	1	1	L	1 2 1 4 1 3 4	20.458 13.750 13.461 8.750
	221	15	14	. :	ĺ	100	1.5	1 :		1	1	5				14	17.214 9.500
	225	2 1 4 2 1 2 1 4 1 4 1 4 1 4 1 4 1 4 1 4	2 1 2 2 2 2 2 1 1 2 2 2 1 2 2 2 2 2 2 2	L .	L B		2 2 2 2 2 2 2 2 2 2 2 2 2 2 2 2 2 2 2 2			2 1 2 2 1	4 1 0 2 4 1	1			i de la companya de l	21 12 21 20 14	19.625 15.976 18.675 30.571 21.816
	232 233 234 235 237 238 239	2:	5 4 2 2 1 1 1	5 4 1 1 8 1 7	1 2 1		2 1	7		1 2 1 1 1	4 1 2 2 8 1 1 1	2 7 1 9		1	1	14 14 14 14 14 14 14 14 14 14 14 14 14 1	22407 16523 12956 13818 14285

For center - occupied dwelling units and vacant nonseasonal not dilapidated units for rent.
For owner - occupied dwelling units and vacant nonseasonal not dilapidated units, for sale only.

Table 3.—CHARACTERISTICS OF HOUSING FOR WARDS, BY BLOCKS: 1950—Con.

		All	l dwelling an	units by oc d tenure	cupancy		All dy by co	velling un ndition a ing facili	nita nd ties	Oac	upled dwe	ling un	its		et monthly rent ¹	Value of or unit st	ne-dwelling- ructures
Ward	Block	, ,			Vacant non-	Other			No		Persons roon				Average		. 64
May 1		Total	Owner occupied	Renter occupied	seasonal not dilap., for rent or sale	and non-	Number reporting	No private bath or dilap.	running water or dilap.	Total	Number reporting	1.51 or more	Occupied by non- white	Number- reporting	monthly rent (dollars)	Number reporting	Average value (dollars)
4	0123456789 44444444 24444 2444 2444	8754894912 1112 112	82235671706	541884113	1 1	9	87648939112	2 1	1	17648958111	86611489 247111		1	241224114	6 2.0 0 6 2.5 0 5 5.7 5	8 11 10 1 16 7 18 6 9 7	29.500 33.000 14.000 10.6250 7.642 11.483 13.415 8142
	0123456789 555555555555555555555555555555555555	12737900270 13737900270	666677 1271 1251 1681 17	516029 1293 13572	1	1 2 1 1 1	11881887059	1.3		11727908159	1171588089558	1	1 2	1160 1029 11362	47.06 518.60 48.30 41.39 41.993 48.94	4544 1145 1157 116 12	26,000 70,1464 71,1069 13,2563 13,2563 24,52 7,5335
	0123456780 66666666666 2222222222222222222222222	3359651467 221467 1221467	111111111111111111111111111111111111111	2107272 1715968	1.	3	35115590671 121212121	2016120742	1 1 1 7 3	35596411671 1221671	355 196 124 220 167 10	1	2 6	190 205 106 105 105 8	50.31 50.350 516.60 516.70 566.20 277.73 50.83 2412	130 430 45 1	6.1°66 6.384 6.630 6.630 8.038 5.800 7,000
	3568901234 77777888888 222288888	4122 322 42776 427 427 421	1 120 1110 20 1110 85	2 000135760 22135760	1	1	4 111576 33674 215	9 5 2 13 2 6 3	1 2 12 2 3	3 340 27 346 47 244 15	3 3 4 0 25 34 35 47 24 15	1 1 1		2 190 20 20 116 17	4 3.3 1 4 0.3 0 3 8.6 6 4 8.4 5 5 2.5 4 5 1.0 0 4 4.3 0 6 7.4 2	1 80007374	7.37 S 6.35 0 5.85 0 10.82 9 7.73 8 9,92 8 17.25 0
	2857 2889 2869 2900 308	27 33 23 10 86 1	1013966	130122			260 333 240 186	1 4.	2	27 30 23 25 10 8	27 29 23 23 10 85	1 1		13 9 12 19	4 5.6 9 5 2.4 4 5 6.8 3 7 6.1 0	9 166 39 55	1 0.0 0 0 6.5 0 0 1 2.5 0 6 3 3 .4 4 4 3 5 .0 0 0 2 4 .6 0
	309	28	17 27	1			15 28	1		28	17 28			1.		26	19,058
	311 312 313 314 315 316	11 11 9 8 3	11 11 8 8 8	1			11 11 9 8 3			11 11 9 8 3	11 11 9 8 3					11 11 8 8	10.218 25.318 18.850 20.250 15.000
	317 318 319 325	13 8	3 1 9 4	24			1 3 8	5	8	1 3 1 3	13 13	1		8 4 3	33.75 20.66		7.88 4.02
	326 327 328 397 398 471	786422 552	3 8 2 5	2 7 1 3 7	1	1	7 7 6 5 5 5 2	4 6 6 6 8	1 2 2 4 5	7 8 6 53 51 32	7 8 6 51 51 32	3 3	2	1 1 24 14 7	4 6.8 3 4 5.8 5 4 8.8 5	29	3.66 6 3.84 0 3.62 5 8.06 6 5.75 5 6.61 3
4 .	421	PART IN	BLOCK A	1			4	3	3	5.	4		4	. 4	4 8.2 5	3	
	223689999 4444555555555555555555555555555555	2563011	1 2 3	1 5	1		2 4 4 3 8	17		2:5 6 3 1:0	3		2	21 1 1 6	3 6.4 7 5 6.3 3	-	
	599 600 603 604 605	1 3 3 5 17 19	3 4 1	3 2 1 6 1 5			34 17 19	18		3/5 1/7 1/9	34		a . 5	3 2 11.6 17.5	4 4.3 3 4 1.1 8 5 5.3 7 4 7.6 6	1	
4	1	PART IN	11	1 .			3 3	14		33	33			22	4 8.4 0	7	1050

For renter - occupied dwelling units and vacant nonseasonal not dilapidated units; for rent.
For owner - occupied dwelling units and vacant nonseasonal not dilapidated units, for sale only.

Table 3.—CHARACTERISTICS OF HOUSING FOR WARDS, BY BLOCKS: 1950—Con.

	TO THE PARTY OF TH	A	ll dwellin	g units l and ten		pancy		by c	onditio	g unita n and cilities		Ooc	upied dw	elling u	mits			ot monthly rent ¹		ne-dwelling- tructures
Ward .	Block	Total	Owner		ter pied	acant non- nasonal not dilap., or rent or sale	Other vacant and non- resident	Number	No prive	or I	No ming ater or lap.	Total	Perso ro Numbe reportin	1.51	by W	upied non- hite	Number reporting	Average monthly rent (dollars)	Number reporting	Average value (dollars)
4	24 567 9901 1002	5 1 1 8 1 0 3 3 8 2 1 1	1.		39 1130 120 125 16			5 3 1 1 1 0 2 3 3 5	1	8 8	3 3 8	53 115 103 33 8 32 11	5 2 1 3		1 1 2	1	38 1129 1257 276	4 0.3 4 2 9.0 0 1 9.1 1 5 4.6 0 4 7.4 8 5 6.3 3	7	9.000
	103 104 105 106 107 109 1111 112	159 422 477 422 377 543	111111111111111111111111111111111111111	3	1555588551188	1	1	155	1 1 1 2 1 1 1 1 1 1 1 1 1 1 1 1 1 1 1 1	6519806896	4 6 3 1	15987163871	1 5 4 4 3 5 4 3 4	1 1 1 1 1	2 1 1 1 1 1	1	109 285 336 374 310 26	5130 50232 4857 4526 5337 4897 4897 4426	10	7.525 8.4376 6.256 6.256 7.666 6.300 6.680 8.487
	11116789011211212122	3 5 7 5 7 5 7 5 7 5 7 5 7 5 7 5 7 5 7 5		7	23704329756 69756	1111	1	1 2 1	70968	98151	1 7 19 10 2	35 51 47 15 87 10 119 56 87	1 5	7570967	1 2 1		227 29 43 62 23 13	3 8.5 0 5 6.3 3 4 7.5 6 5 0.2 8 4 5.9 8	16 11 9 22 7 33 16	7,312 6,977
	1122567 112257 11222 1122 1121 1121 1121 1121	3		297956252	36 36 30 30 14 19 30 8	1 1 8	1	5 1 2 2 3	6	2979232	5 9 1 2	70578	1 2 3	4 6 1	3 3 2 5	a	3 4 5 5 6 5 6 6 6 6 6 6 6 6 6 6 6 6 6 6 6	4 4.6 5 4 2.9 2 4 4.2 0 2 9.8 6 3 2.7 1 3 8.6 1	27 20 15 6 4 1 5 5 5 5 5 5 5 5 5 5 5 5 5 5 5 5 5 5	6.670 5.38 6.10 4.456 5.00 5.28
\$	45455555555555555555555555555555555555	1 3	i	05715619118	1 4 8 6 9 8 6 1 4 8 1 7 6			1 2	4341201080	2744911521	112	3 1 2 6 5 1 3 1 2 A	0	433011999088	1 1		2 1	7 4 6.5 5 1.5 5 7,0 5 2,5 2 5 6.3 5 2.0	7 13 0 2 8 26 3 26 0 13 4 10	8.62 8.03 7.12 9.24 9.50 9.50 9.75 9.75 9.75
	27 28	3 2	3 8	8 6 8 6 8 4	7 2 4				33	1	1	3 2 2	8	3 7 3 8 8 8				7 4 6.0 2 4 3 8.7 4 4 4.5	5 2	4 8.41 4 8.39
	289 299 299 30		2 1	19 17 13 20 15	4 6 16 14 2		2	1	81 81 37 30	1 1 2		2 1 3 2	1 9 6 9	30 19 36 29			1 1	4 6 0.7 5 5 7.8 5 4 9.7 2 4 0.8	0 1	7 7.64 9 7.04 2 7.55 7 6.53
	30000011111	4 5 7 8 9 0 1 1 1 1 1 1 1 1 1 1 1 1 1 1 1 1 1 1	15546118651	8 6 3 1 2 1 2 1 7 1 1 8 1 1 8	3 9 8 1 8 4 4 5	5 7 5 5	1	1	1444418555	242 22142		1 1 2 2	1544616535	114 44 144 161 265 225	1	:	1 2	3 4 4.3 9 3 8.7 1 2 5 3.6 4 5 6.2 4 4 5 6.2 7 4 5.2 3 3 1.4	7 6 2 1 0 1 0 1 0 1 0 1 0 1	7 6.00 7.80 7.40 2 10.37 7.60 8.90 4 7.60 6.10 6.90
	7 1111 271 271 271 271 271 271 271 271 2	4 5 6 7 8 9 11 12	8 5 5 1 5 8 8 1 1 8 8 8 1 1 8 8 3 1 1 8 8 3 1 1 8 8 3 1 1 8 8 3 1 1 8 8 3 1 1 8 8 3 1 1 8 8 3 1 1 8 8 3 1 1 8 8 3 1 1 8 8 3 1 1 8 8 3 1 1 8 8 3 1 1 8 8 3 1 1 8 8 3 1 1 8 8 3 1 1 8 8 3 1 1 1 8 3 1 1 1 1	2 22105558047		5 331 15265	1	1	3 5 5 0 0 0 0 0 0 0 0 0 0 0 0 0 0 0 0 0	3 1 2 3 1 3		1	5 5 4 1 5 6 5 3 3 5 6 5 3 3 5 6 5 3 3 5 6 5 6 5	243156522025	3			5 4 5 1 1 4 5 3 3 1 1 6 6 2 2 3 3 1	53 1 1 00 1 33 8	0 71 8.4 6.5 6.5 6.5 6.3 6.6 6.6 6.6 6.6 8.1
	3 1 3 1 3 1 3 1 3 1 3 1 3 1 3 1 3 1 3 1	3 5 3 6 3 7	16 16 14 14	5 14 13 9		1 1 5		1	1 6 1 9 1 4 1 4				1 5 9 1 4 9 1 4	15 9 14 9 14				1 1 5 37	:	7,9 9,6,7 13,7,1 9,6,8 7,6,3

For renter - occupied dwelling units and vacant nonseasonal not dilapidated units, for rent.

Table 3.—CHARACTERISTICS OF HOUSING FOR WARDS, BY BLOCKS: 1950—Con.

		Al		units by od	cupancy		by co	welling us ndition s ing facili	ınd İ	Occ	cupied dwel	lling un	its		ot monthly rent ¹		ne-dwelling- tructures
Ward	Block	Total	Owner occupied	Renter occupied	Vacant non- seasonal not dilap., for rent or sale	Other vacant and non- resident	Number reporting	No private bath or dilap.	No running water or dilap.	Total	Persons room Number reporting		Occupied by non- white	Number reporting	Average monthly rent (dollars)	Number reporting	Average value (dollars)
5	12314567890	203 1 91 217654	11117 111101	5142144553	1		391491 3191491 3191491 31914	3 1 1 1		203 1 8 2176 1154	2302 2148 2176 1144 24	1 8		4142144553	6 0.7 S 6 5.0 O 3 6.7 S 3 3.2 S 6 2.4 O 4 0.6 6	168 160 107 162 129 18	3270856555 342892245555 54692245555 64655555
	3344567890 3344567890	252525825825840 2627840	263 201 115 25 25 325	11242206		1 1 1 2 1	29 15 25 25 26 67 28 43 19	311	1	31225787829 121262 419	2942 225767 2678 29429	1.	- A	3 12 3 11 2 2 10	7 3.6 6 4 0.0 0 5 2.9 0 4 5.7 5 5 5.3 0 4 8.8 3	250 250 250 250 250 250 250 250 250 250	8.6813 6.5721 5.6711 5.6011 8.587 10.650 8.125
	12D4567890 555555555555555555555555555555555555	200 187 3386 333 3364 338	159 14 128058 237	5147346967	1.		190 180 731 336 336 338 388	22 316135	1 1	20087722648 33333328	190 187 312 336 336 337	1 1	: * * * * * * * * * * * * * * * * * * *	3 1 4 3 11 4 5 8 7	5 7 3 3 5 3 9 5 6 7 3 9 5 6 7 5 7 5 9 6 7 5 7 7 7 7 1 1	971 265406	8722 9670 9670 77826 8334 80715 8126
	1235678901 66666666677	25 11 27 31 27 25 31 27 25 31 27 28 31 27	2150229 229 117 118 20	3679794452	1 1 1	1 1	2516175 275 275 275 2772	22 34145 2	1.	3127163127 227327 237327 237327	2116163127 23127 23127 23127		1 1 1 1 1 1 1 1 1 1 1 1 1 1 1 1 1 1 1	3579601031242	8 0.0.0 4 4.2.8 5 4 3.5.5 4 8 8.8 0 5 1 4.6 1 5 4 4.7 5 1 4.7	9547602518 111111111111	9,3604 9,466 9,340 9,340 9,540 9,643 9,643 7,35 7,65
e de la companya de l	7777567 7777777777777777777777777777777	244440001B	19108578310	33365 115 105 105 105 105 105 105 105 105 10	1	1	8444 334 330 1290 128	12883331	8	243,400000 21333313320000 28	2443 349 290 290 283 288	1.	1 0 X X X X X X X X X X X X X X X X X X	2326567798	41144 41144 5154 41144 4164 4164 4164 41	11112 2211	6.1.6529 6.529 8.6336 7.6660 6.890 6.871 6.941 6.777
	383 384 385 386 386 388 3890 391	328 234 336 336 337 4 5	11218041524	1787 166189 1221			72884680745	7 5 8 4 4 2 7	2 1 2 5	328 238 336 337 337 45	322 228 34 356 320 144	2		156 77 168 189 108 1	48.730 45.5149 45.937 46.937 56.90	19952427423	8.1.6.1 8.7.00 7.7.5.0 9.5.3.5 9.8.3.3 7.1.7.0 8.3.3.3
	5544490112345 55555555555555555555555555555555555	1353860098	8159035 103534 1149	1 4 6 2 5 7 5 3	1		175578550892	322545641	3 2 2	1 3 5 5 8 5 5 0 0 9 8 2 2 2 2 2 2 2 2 2 2 2 2 2 2 2 2 2 2	1 21353859892	1		22 4884753 1 1	41.57 4612 41.75 38.85 38.65 40.56	8 57 52 10 10 137	5.812 6.605 6.285 13.200 7.387 9.1487 7.387 8.1769
	55555666666655555555555555555555555555	21962210915 223410915	1409878365 18783155	55 63 44 26 4	1		21961219915	8 8	2	219622 119622 11090 12090 1500	219 261 232 3400 180 15		1	556147165	4 3.4 0 4 4.0 0 3 1.6 6 5 5.0 0 4 5.6 6 4 8.3 3 5 4.6 0	14079548103 2321103	175246430 55246430 1857020557 19908 10908
	5667 568 569 571 572	3 1 1 4 0 6 1 2 3 1 8	25321 25321 217221	1 3 8 8 5 4 1			3106 226 226	3	1	39 410 26 213 23 18	38 41 40 26 21 23			1885313	39.61 441.8 45.37 38.00 43.33 50.00	20899720 120	8.772 7.966 7.864 8.047 7.070 7.981 7.300

For renter - occupied dwelling units and vacant nonseasonal not dilapidated units for rent. For owner - occupied dwelling units and vacant nonseasonal not dilapidated units for sale only.

Table 3.—CHARACTERISTICS OF HOUSING FOR WARDS, BY BLOCKS: 1950—Con

		Al	l dwelling an	units by od d tenure	cupancy	,	All dy by co plumb	velling u ndition a ing facili	nits nd ties	Ood	upled dwel	ling un	its	Contrac	et monthly ent'		ne-dwelling- ructures
Ward	Block	Total	Owner occupied	Renter occupied	Vacant non- seasonal not dilap., for rent or sale	Other vacent and non- resident	Number reporting	No private bath or dilap.	No running water or dilap,	Total	Persons room Number reporting	1.51 or more	Occupied by non- white	Number reporting	Average monthly rent (dollars)	Number reporting	Average value (dollars)
5	3456789018 7777777888 555555555555	3813143345	1100021133332	1 1 3	1	1	1281221433145	1 11 1	٠.	2812143345	128 111 110 113 113 115			2 1 1 1 2 1 2 2 1	·	95020332211311111111111111111111111111111	7,973 7,089 7,1450 7,1450 8,420 9,355 7,636
	588867899012 555555555555555555555555555555555555	2050114931153234	1938 1104 1192 2294 22	122		1	2221112324	1 1 1	1	805000495154 8081118588	20500492154 2221112322	1.		1 2 2 1 1 2 2		19 17 10 19 19 29 24 21	709350 709350 709550 10655 10656 70563 8663 97
	5995 5995 5995 5996 6003 6004	1751 218 1459 281	16 14 20 16 120 2 8	1 184111	3	1 17 2	175 181 14 14 9	1	1	17 14 21 18 18 4 3 9	17 14 80 18 119 3	1		2 2	.*	15 149 158 1188 8 8	9,333 7,407 10,815 9,413 12,107 13,250
	605 6007 6009 611 6113 614	9046939546	803377192 1177192 1192 1397	1 1122 2 3 5 1			9048939538	1		9048979548	9048839538 1118119538	1		1111	51.00 60.00	8027699286 1111 1112	11250 11250 11250 11250 11250 11250 11250 11250 11250 11250 11250
	61167 6117 61189 62212 6223 6234	134 234 232 323 254 244	632490463 22490463 22490463	323525 23	1		66537 23742 2323 254 254	1		13474229654 13474229654	137429654			กิจลกล5 ลก	56.66 71.00 58.00 41.00	45,88888 81	9.84 10.25 10.17 10.17 10.25 10.25 10.25 10.25 10.25
	6627 66228 6623 6623 6633 6633 6633 6633 663	39099332279	2811128215	4321451			3909953279	1 2	1	3909953879 3881188811	3909933279 1233279	1	1	3321451	52.66 77.00 46.00 43.00	286584117 21111111111111111111111111111111111	10.99 10.004 10.004 10.004 8.00 10.778 10.78
	63601 6412 6443 6445 6445 6447	25529612178121789	13	1 3 5 8 1 3 5 5 1 3 5 5 5 5 5 5 5 5 5 5 5 5 5 5			21328 218 21789 1189	3	1 1	21 25 19 19 12 17 17 18 19	21 23 11 11 11 11 11 11 11 11 11			105 105 105 8 131 5	32.33 53.50 35.80 54.50 59.00 34.85 35.00 46.40	1 5 8 7 3 0 0 9 3 7 4	79.786 9.786 8.786 8.7767 8.7767 8.7767 8.7867 8.7867
	6445514567 64555555555555555555555555555555555	14 17 11 21 66 98 98 91	2 1 5 2 6 2 7	1 2 1 2	1		14 17 11	1		117 111 216 28 28 28 1	28 28 28 9		1.	2 2 1		115016577711	1 1 9 2 6 9 3 7 1 1 2 0 0 1 1 5 2 2 1 5 1 4 2 7
	6559 6659 66634 6665	9	3 9 8 4				3 9 8 4			3 9 8 4	9 8 4		, .			3 9 8 4 8 4	34.50 30.87 30.85 30.85 84.75 55.00

Por renter - occupied dwelling units and vacant nonseasonal not dilapidated units, for rent.
For owner - occupied dwelling units and vacant nonseasonal not dilapidated units, for sale only.

Table 3.—CHARACTERISTICS OF HOUSING FOR WARDS, BY BLOCKS: 1950—Con.

		Al	l dwelling an	units by oc	cupancy		by co	velling ur ndition a ing facili	nd	Occ	upled dwe	lling uni	ts		et monthly		ne-dwelling- ructures
Ward	Block				Vacant non-	Other	pidais	No No	No		Persons	per			Average		
33		Total	Owner occupied	Renter occupied	seasonal not dilap.,	vacant and non- resident	Number reporting	private bath or dilap.	running water or dilap.	Total	Number reporting	1.51 or more	Occupied by non- white	Number reporting	monthly rent (dollars)	Number reporting	Average value (dollars)
5	666 667 668 670	2 4 4 3	4 4 3				4 4 3 4 5 7	:		4 4 3	4 4 3 4 5					4 4 2	40.000
	671 672 673 674 676 677	4 3 4 5 7 3 8 19	4 4 3 5 7 3 8 1 9	1			4 5 7 3 8 19		!	4 3 4 5 7 3 8 19	4 5 7 3 8 19					3 5 7 3 8 19	30.000 35.000 22.500 36.666 14.400 12.921
	678 679 680	21 15 2	21 13	1		1.	21 15			21	21					21	15357 15346
	681 682 683 684 685 686 687	19 7 12 7 6 19	19 7 11 7 6 19 12	:		1	19 11 7 19 19			19 11 7 6 19 12	19 7 11 7 6 19 12	1	y.			19 11 7 19 19 19	11500 13000 14500 12171 7300 13394 14583
•	68890 69912 6993 6993 6996 6997	15 20 17 24 14 20 21 18 23	1527 1179 1111 11313 11313	8 5 1 4 7 5 1 4		1	12121212121	2 1	2	120744001827	150643 1218 1218 1218 1217	1		8 4 1 7 5	3 8.1 2 6 7.5 0 3 9.2 5 3 6.4 2 5 3.4 0 4 0.7 5	1178757908 1118111	10.100 11.409 8.588 9.453 6.340 7.600 9.480 10.33
	698 699 700 702 703	19 17 17 12	15 13 15 12	4 4 2			18 17 17 12	2 2 1	2 1 1	19 17 17 12	19 17 17 12			3 3 2	47.00 37.00	13 6 15 12	7.846 9.500 6.066 11.458
	704 705 706 707 708	18 55 16 162 11	17 47 10 13	1 7 5 149 1		1 1	18 51 16 159	1 3 4 4	1 3 4 4	18 54 15 162 111	18 52 15 161	2		1 5 4 149 1	6 8.8 0 2 6.5 0 3 5.1 4	17 41 10 13	12.647 13.665 9.800 6.023 11.312
	709 710 711 712 713	18 11 4 3 5	18 11 3 3		1		1 B 1 1 4 3 5	1 2	1 2	18 11 3 3 5	18 11 13 5			1		18 10 2 2	9,075 8.133 11.450 9.000
	714 718 719 720 721	15 168 32	13	1 166 32	1	1	15 166 32	3	3	15 166 32	15	6		1 166 32	3 5.3 B 3 4.7 8	11	11.090
	723 724 725	16 10 3	11	1			1 6 1 0 3	1		16 10 3	16 10 3	1		1		1 4 8 2	9.964 8.187
: 6	499	ART IN	BLOCK A	1	1		15			14	14	1	10	8	3 3.0 0	7	7.428
	500 501 502	16 16 2		1 6 1 6	1		1 6 1 6			1 6 1 6	16	3		1 6 1 6			
	503 504 505 506 507 508	12 32 13 10	11	1	3		12 32 13 10	1 1	1	1 2 2 1	1 2	1	12 1	1		1 11 31 13 7 10	6,345 6,200 7,646 6,285 11,780
•	509 510 511	1 1 2 0 1 0 7	7	12		4	19 105	19 36	18 13	11 20 43	20	9	1 1 1 9 7 8	12	4 0.1 4 3 0.6 6 2 1.2 0	8 4 67	2.62.5 7.208
•	512 513 514 515	1012	8		1	1	10	4	1	8	8		3	1		8	6.88
•	516 517 518	2 4 1 5 1 3	1 6	2	7		2 4 1 5 1 3	2	1	2 4 8	8		5 2 4 3 1 8	2		12	8.035
	9012345678 1222222222222 555555555555555	29 145 15 137 214 16	1 0 9 5 1 0 1 2 1 4 1 3	4 6 1 3 3 4 4 4 4 4 4 4 4 4 4 4 4 4 4 4 4 4	2		2 9 1 4 1 3 1 7 1 6 1 3 1 1 3	9 8 3 7 9 10 4	7 1 4 4 6	1.6	1 4 1 5 6 1 3 1 6 2 3 1 4		3 2 8 1 4 1 3 4 1 1 5 1 4 1 1 5 1 4 1 1 5 1 4 1 1 5 1 4 1 1 5 1 4 1 1 1 1	4 6 1 3 4 9 2 2 2	21.25 20.83 30.75 48.33	9 6 10 11 12 8 13	4.423 4.203 4.983 4.518 5.385 6.000 5.405
	529	20			1		80				1	-	2 11			-	4.1.2.5

For renter - occupied dwelling units and vacant nonseasonal not dilapidated units, for rent.
For owner - occupied dwelling units and vacant nonseasonal not dilapidated units, for sale only.

SOUTH BEND, IND.

Table 3.—CHARACTERISTICS OF HOUSING FOR WARDS, BY BLOCKS: 1950—Con.

		Table	3.—(HAR	LACT.	ERIS'	TICS				DK W	IKDS,	DI.	סטס		: 1930-			
. 1 21. 1 4 1 1 1 1 1 1 1 1 1 1 1 1 1 1 1 1 1		A	ll dwellir	g units and ter	by occi	upancy		by cor	elling un ndition a ing facili	nd	Oct	upied dw	olling u	nits			t monthly ent ¹		ne-dwelling- ructures
Ward	Block	Total	Owne occupi		nter upied	not dilapa	Other vacant and non- resident	Number reporting	No private bath or dilap.	No running water or dilap.	Total	Person roo Number reportin	1.51	by 1	non- I.	Number reporting	Average monthly rent (dollars)	Number reporting	Average value (doliars)
6	012345678 55555555555555555555555555555555555	1 89 133 333 133 151	2 2	8 7 4 8	5581885881	1	2	1593207305117	105504633	1211	1 1221 111	1 8 9 1 1 1 1 1 1 1 1 1 1 1 1 1 1 1 1 1		1	1 59 85 1 9 3 4 2	4521275221	3 5.7 5 3 4.3 3 1 6.0 0 4 4.0 0	1057252 222 117	3.560 8.660 5.242 4.431 6.108 7.091 5.923
	539 540 541 543 549 550	18 139 100 35 10	1 1 1 2	3 7 6	1 2 4 10 2 4	ia y	e di di di di di di di di di di di di di	13 18 9 34 10	3333	1	13 19 10 35 3	ì		1	1	23724	5 4.0 0 4 4.0 0 3 1.2 5	12 14 22	6.216 6.728 6.375 6.840 5.625
	10 11 12 13 14 15 16 17 18	59 59 31 21 13	1 1 2 2 1 1 1 1 1	4	C 26785157840	1 111	1 1 3 1	2 9 9 9 7 7 7 1 1 1 2 7 6 1 1 7 6	21 13 37 20 20 20 10 4	159133	30 41 130 558 31 217 375	5	1 5 5 1 1	61918418	33319812	4315056839 1431	32.87 41.52 27.87 34.60 34.60 35.83 662.3 30.1	3 8 5 3 1 1 9 3 1 1 7 1 1 7	7.1666 10.375 6.6666 5.7666 5.788 6.2880 6.863 7.923
	222222222222222222222222222222222222222	17 23 36 34 40 33 33		1654551009	6730518295	1	1	1233433029	7 11 12 17 12 9 6	1	3 4	3 3 8	4 9 2 9	1 1 1		119 149 149 129 5	8.0.5.5.5 8.0.5.5.5 8.0.5.2.7 8.0.5.3.7 8.0.5.3.7 4.0.9.5.2.8 9.0.3.8 9.0.3.8 9.0.3.8	15 18 13 11	5.5 8 6 2 6 6 5.5 2 4 6 2 6 6 5 .9 1 6 2 6 6 6 7 7 7 7 7 7 7 9 9
7	55 55 55 55 55 57	3 1 1 2 3 1 3 3 3 3 3 3 3 3 3 3 3 3 3 3	5 4 7 4 8 8	132 16 16 16 15 17 17 17	1755 651 415	1		16	9 2	3	2:		07363638B0	1 2		1314531224	3 2.4 6 4 8.7 2 4 3.2 5 3 7.6 6	13 15 15 16 19	8.636066 7.89066 8.41552 9.1552 1.979
	4 4 4 4 4 5 5 5	3 2 4 1 5 2 7 8 9 2	149119909	201 214 200 200 200 200 200 200 200 200 200 20	1		1 2	1 2 2 1 2 2 1 2 2 2 2 2 2 2 2 2 2 2 2 2	1 6 6 6 6 6 6 6 6 6 6 6 6 6 6 6 6 6 6 6	1 1	1 1 2 1 2 1	1 4 11 9 11 0 8 11 8 8 11	0149108892	1		1 2		20 21 14 19 20 19 20 19	7.8609 6.209 5.8326 6.326 8.515 9.1426 9.455 8.949 9.909
	5 5 5 5 5 5 5 5 5 6	2 2 2 2 2 2 2 2 2 2 2 2 2 2 2 2 2 2 2	5 8 8 1 4 8 5 2 5 9	22686584229	3 2 5 1		1	2 2 2 2 2 2 2 2 2 2 2 2 2 2 2 2 2 2 2 2	568046425	8	2 2 2 2 2 2 2 2 2 2 2 2 2 2 2 2 2 2 2 2	8 1 3 8 5 2 5	5 8 8 8 8 8 8 8 8 8 8 8 8 8 8 8 8 8 8 8	1		5	47.8	28	9,448 8,379 6,750 6,989 6,717 7,909 9,613
	66	2345678990	0116774799075	7614773446	1	3	1	1 2 2	0167469064	5 6 5 6 5 6 9 5 5 1	1 2 2 2 2 2 2 2 2 2 2 2 2 2 2 2 2 2 2 2	0	190 224 227 227 299 197 4	1	:	1	4 6.6 4 6.0 5 5.0 4 0.0 2 7.8 8 4 4.0 3 7.8 8 4 4.3 1 8.6 3 1 8.6 3 1 8.6		7.111
		7 2 7 3 7 4 7 5 7 6 7 7	31 89 33 36 39 21 21 9	2385855326	1 1	7 6 5	1	1	1 9 3 3 5 6	139511135	-	31 39 33 36 39 80 6 81 88	31933680618	1			7 8 5.0 8 3.0 8 4.0 8 4 8 4 8 4 8 4 8 4 8 4 8 4 8 4 8 4 8 4	100 12 100 22 100 12 100 12 100 12	5.89 5.89

For renter - occupied dwelling units and vacant nonseasonal not dilapidated units for rent.
For owner - occupied dwelling units and vacant nonseasonal not dilapidated units for sale only.

Table 3.—CHARACTERISTICS OF HOUSING FOR WARDS, BY BLOCKS: 1950—Con.

18.0		Λl	l dwelling i	units. by oc d tenure	cupancy		by co	velling u ndition s ing facili	nd	Occ	upied dwel	ling un	its	Contra	et monthly	Value ² of or unit st	ne-dwelling- tructures
Ward	Block	Total	Owner occupied	Renter occupied	Vacant non- seasonal not dilap., for rent or sale	Other vacant and non- resident	Number reporting	No private bath or dilap,	No running water or dilap.	Total,	Persons room Number reporting		Occupied by non- white	Number reporting	Average monthly rent (dollars)	Number reporting	Average value (dollars)
6	12345678990	1951 3199 1130 1330 14	144 873 1133 1133 7	5135630977	11		1 519843960 11133881	6 12 8 13 7 16	2 1 9 3	1950819433074	195 308 119 1133 226 14	1 1 2 2 1	9 26 23 7	5 75679866	3 5.6 0 2 9.0 0 2 3 3.0 3 1 4 3.3 3 3 6 4 4 4 2 8 5.6 1 3 2 9 5.6 6	9 43 10 9 11 81 6	5.500 6.250 6.339 6.700 5.384 5.450 6.583 5.125
	91 993 94 96 1337 1338 139	1787 2793 300 1114 45	7793139 103	1 0 1 1 8 1 2 8 1 1 7 4 0	4	1 2	1 375703993141	8 17 15 15 24 10	7 1 4 5 1 1 7	1787993 27993 201143	17 87 199 23 20 111 43	4 1 3	1 7 1 6	10 18 16 28 11 7 4	3 6.1 0 4 3.3 3 3 5.5 0 3 6.8 8 2 6.8 1 4 5.5 0 3 0.8 5	4753 35175 15	4.250 3.914 5.200 6.500 4.333 5.540 4.428 4.740
	1443 1445 1445 1446 1446 1144 1146 1146 1146	1585145125	11518987347 22312	3857388068 1 1 6 8	1 2	1	13751434314	75 10 18 28 67 13	24	1385143405	15455265 1455305 1433	1 2	10	3745368967	29.7.0.660 39.7.0.660 39.7.561.0.5860 39.7.5860 39.7.5860	82609955288 133 12211	4.1.7005 4.1.40455 4.1.505600 4.5.505600 6.5.507 5.505
	12334557890 11155557890	1326174956 4226813212	26 1.4 1.5 46 1.4 27 28 1.2 1.6	14 96 19 19 37 23 10	1 1	1	1315974956 1326713212	16723076556	3 1	4931600748556	39 221 660 17 34 25 26	1 1 1 1	1 1	139 188 188 2623 10	19.46 25.55 41.25 31.05 26.22 18.83 20.00 35.90	90077887708	69,559,0600 69,47,77,28,30,0600 55,59,085 55,59,085
	161 162 164 165 166 167 168 169 170	163227 2274 3 5 4 9 9 9 8	137571322 2218	1152741749	1	1	11227254988 2528	2565351099	1 2 1	11227 45 498 7 25 27 27 27 27 27 27 27 27 27 27 27 27 27	3	1		1 1 1 5 1 5 3 1 8	26.00 36.40 12.66 31.60 30.30 27.62	140390124511	55.2.2.6.2.5 55.2.2.6.2.6.2.6.2.6.2.6.2.6.2.6.2.6.2.6
	172 173 174 175 176 177 178 180 181	1 5 6 1 3 1 2 2 1 2 2 2 2 1 4 1 4 1 6	120 100 185 160	1 23 3 2 3 3	4	1	155 132 206 214 114 16	2114450321	2- 1	1 5 5 3 2 1 2 1 7 1 8 1 0 1 3 6 1 6 1 6 1 6 1 6 1 6 1 6 1 6 1 6 1	5 13 12 21 17 18 10	1	5 1 2 3	113322	51.66 30.00	11 17 12	6.8000 6.8000 6.8358 6.6358 5.76600 5.8000
	183 183 185 186 187 1889 190	14 12 29 81 127 26 27 20 16	26 23 21 20	8 8		1 1 3	29 8 11 27	2		14 100 298 111 265 233 200 16	8 2 8 3 8 2			521	2933	130 135 135 135 132 230 16	7,30 7 6,951 8,300 7,700 8,359 9,540 9,85
	1934 1995 1996 1996 1998 1990 2001	145 215 215 546 67 486 26	204 47 39 62 41 27	1 1	23 2		5 0 4 2 6 4 8 6	8		1 4 2 5 2 1 3 0 4 6 3 6 4 4 2 8 2 6	210 50 42 63 63 42 28		5	1 1	6 0.0 0 5 8.3 3	47	9.60 7 8.60 8 9.28 1 7.83 6 8.93 1 9.49 2 8.51 8 8.98 1
	2035 2015 2016 2017 2019	1.5 2 1.2 1.3 1.3 5.4	7	5 3 6	-	1	1.5 1.2 3 1.3 3.4	4	1 2	15 12 3 13 33	12		1 2	1 3 5 17	5 2.0 0 2 2.6 6 2 6.0 0 4 2.2 9	7	10.142 10.571 5.142 5.800

For renter - occupied dwelling units and vacant nonseasonal not dilapidated units for rent.
For owner - occupied dwelling units and vacant nonseasonal not dilapidated units for sale only.

Table 3.—CHARACTERISTICS OF HOUSING FOR WARDS, BY BLOCKS: 1950—Con.

,		A	l dwelling	units by oc d tenure	oupancy		by co	velling un ndition s ing facili	ınd i	Occ	upled dwel	ling un	ts		et monthly rent ¹		ne-dwelling - ructure s
Ward	Block	Total	Owner occupied	Renter occupied	Vacant non- seasonal not dilap., for rent or sale	Other vacant and non- resident	Number reporting	No private bath or dilap.	No running water or dilap.	Total	Persons room Number reporting		Occupied by non- white	Number reporting	Average monthly rent (dollars)	Number reporting	Averago value (dollars)
6	0123567891	11768 136666792	4 4 7 11 15 110 8	638651461	1 1 1	1	97 137 167 166 1179	445143471	22 1	107 157 166 156 169	975456569 1316569	23 6 1	140423651	6 2 7 5 4 1 5 7 1	4 4.6 6 4 0.0 0 2 9.8 2 2 8.7 5 3 0.6 0 3 8.5 7	4 22 4 7 5 8 8 7	6,250 4,975 5,214 4,608 4,687 4,662 4,714
	2334355678990 2333999999990	5455 211 1750 2353 2535 2535	34 38 15 9 16 22 34 19	18 36 6 8 97 14 10 8	1 1 4 1	8	4901 16502 18305 18305 18508	448 119591	1 3	572 122422 122422	5741 1259 1259 1259 1259	2 2 1	4 7	1366 787307	41.856 41.556 41.07.500 43.500 33.460 33.98.71	36 27 11 42 129 814 15	61948 519675 519675 519676 61763
1 1 1 1 1 1 1 1 1 1 1 1 1 1 1 1 1 1 1	401 408 403 404 405 406 407 408 409 410	24 43 39 20 23 27 23 20 30 31 4	18765 15641 234 234 318	5635636424	1	1 2	243901179804	3423122	2 1	33990277804 12364	23390 2377 2377 2380 2177 2380 214	1 3	3 .	6537635585	4 0.0 0 3 4.6 0 4 5.0 0 3 4.0 0 4 8.6 0 4 8.8 0 3 6.6 6	5148138177	6.5330 6.5330 6.5330 6.3716 5.815 7.675 8.00
	41123 4115 4115 4117 4119 4119	8119997222	17 17 25 18 18 15	11 4 11 9 12 13	1	1.	281 299 239 237 211	48 2218	8	81 99977 21	2997727	1	3	114 4800118	33.5.5 37.6.6 37.6 37	133 2132 136 179	5.35 1 5.96 1 8.55 5 0 6.32 5 0 7.25 0 7.28 8
	4 2 2 2 2 2 2 2 2 2 2 2 2 2 2 2 2 2 2 2	8 0616503151 8 38311811	19114791640	1 150 28 12 25 11	1		961650505051	10 4 4 1 5 1 3 1	3 1	0616505151	19 061165031151151	1	e e	11 10 49 28 11 22 4	39.09 43.70 33.25 57.00 33.12 37.50	11664570540	8.9.5356 8.9.5356 7.4.7.085 6.4.460 6.5.05 6.5.05
	431 433 433 434 435 436 437 439 440	77091189897	5636077886 1886	8 1 7 3 1 1		2 1	7709 1399 2189 1297	1	1	7709187887	7709187687			215311	4 3.6 0 4 3.3 3	35744 1297 1277 1277 26	5.50 2 3 1 5.50 2 3 1 5.50 2 3 1 5 7 .0 3 2 0 1 5 7 .0 3 2 0 1 5 7 .0 3 2 0 1 5 7 .0 3 2 2 2 2 2 2 2 2 2 2 2 2 2 2 2 2 2 2
	4434 4434 4445 4446 4449 4490	103 83 60 20 75 14 36	70 66 182 65 14 26	1111	1		10 23 6 19 37 5 14 36	11 132522	1 112512	8369375 19375 1436	88695753356		1	2 1 1 1 1		996 1984 1984 1986	87555 64875 64875 64875 64875 64885 64885 5333
	4553679 4559	7 8 5 2 2	6 8 4	1 1			7 8 5	3	1 2 1	7 8 5	7 8 5	1		1 1		6 8 3	5.7 5 0 4.6 2 5 5.0 0 0
	460 463 473 478	4 4 1	4	4			4 4	3	4	4	4	4			·	3	5,500 4,500
	48355674884888	2 3 2 1 3 3	. 3 2	1			3 3 3	3 2	2 1	3 3 3	3 3	2		1		3 2	3,000 8,666

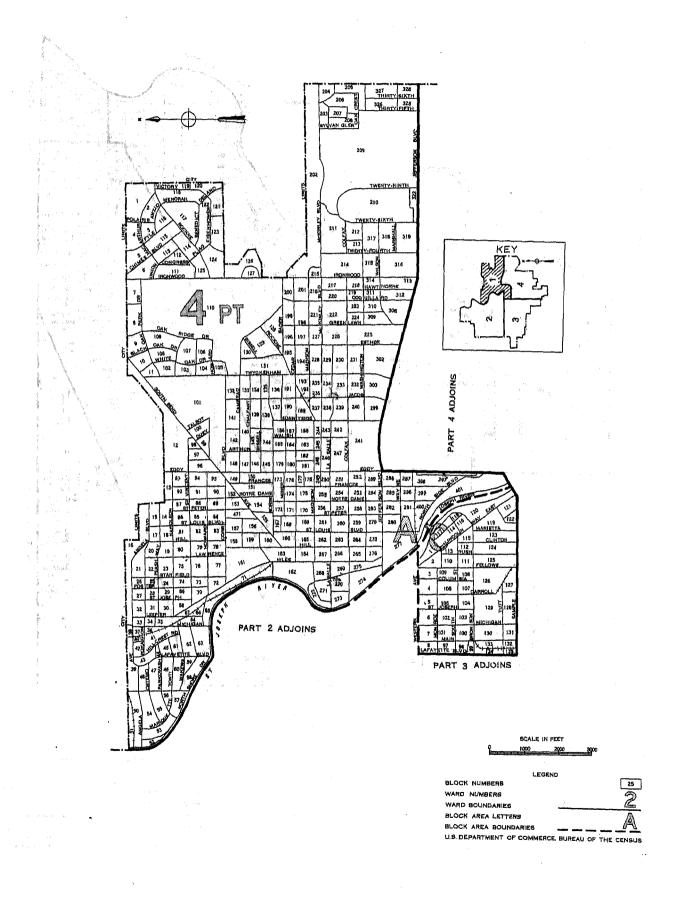
For renter - occupied dwelling units and vacant nonseasonal not dilapidated units, for rent.
For owner - occupied dwelling units and vacant nonseasonal not dilapidated units, for sale only.

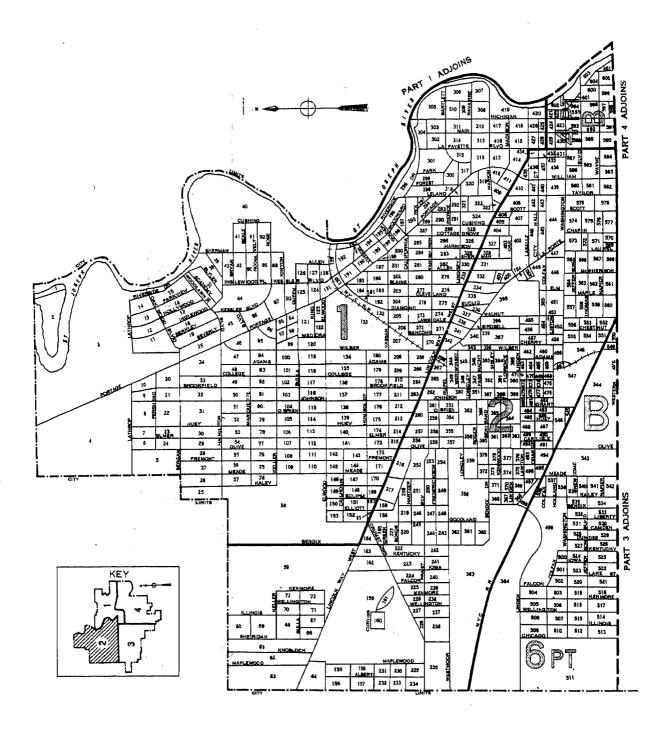
Table 3.—CHARACTERISTICS OF HOUSING FOR WARDS, BY BLOCKS: 1950—Con.


		T	1. dwelling				All de	velling un ndition a ing facili	nd	Qoo	upied dwe	iling un	its	Contra	ct monthly rent ¹		ne-dwelling- tructures
-Ward	Block				Vacant non-	Other		. N-	No	i	Persons roor				Average	a .	· . 44
25487E	BIOUR	Total	Owner occupied	Renter occupied	seasonal not dilap., for rent or sale	vacant and non- resident	Number reporting	No private bath or dilap.	running water or dilap.	Total	Number reporting	1.51 or more	Occupied by non- white	Number reporting	monthly rent (dollars)	Number reporting	Average value (dollars)
· 6	489 490 491	811231	4	4			8	2		· 8	8	1		4	6 4.00	, N. A.	10,500
N 7 N	493 494 496	3	2	1			3	1	1	3	2			1	4.	8	
	497 498 500 501	2 4 4 8	4 4 7		, 1		4 4 8	1		4 4 7	4 3 7					4 4 8	5.3 2 5 7.2 5 0 7.6 7 5
	502 503	4	3		1		4	1	1	3	2					4	5,685
*	504	8	7 3	1			8 3	1	1	8	7 3			1	1	3 2	5.500 6.666
to a constant of the constant	506 507 508 509 510 511	19 19 12 29 15	3 8 17 11 27 15	1 1 2 1		2	199 192 128 14	3 1	3 1	19 19 12 27 15	3 9 18 12 21 13	1	1 1	1 2 1		15 11 26 15	5.500 8.460 6.300 7.796 7.193
	512 513 514 515 516 518 528	1 6 9 4 6 9 5 8 2 7 5 1 5 5	16 8 13 5 8 4	1 1 1 1			159 1469 58	2 1 7 1	2 1 4	169 1469 558	1 4 8 1 4 5 9 5	1	1.	11111	1	15 7 12 4 8 4	6,260 6,600 5,208 10,000 5,937 8,125 8,583
	524 525 526	15	6 14	1		1.0	15	3 9	88	1 5	1 4		,	1 1	,	14	5,366 4,935
	527 528 529 530	19 30 34 8	20 24	3 9 10 1	1		19 30 33 8	10	1 3	19 29 34 8	19 28 34 8		з	8 9 8 1	4 1 1 1 4 2 2 5	15 17 20 6	7,333 7,500 7,475 8,133
	531 532 533 534 536 537	28	2 4 17 2 4 18	1		1 1	27 22 29 20 32	3 7 5 1	5 4	28 22 29 19	26 22 29 19		3	2 5 5 1	3 4,4 0 4,8.6 0	19 16 23 18 31	7.1.1.0 5.8.7.5 6.5.7.8 5.7.8.2 6.9.3.5
	555445 555445 555445 55555 5645 5655	3 3 3 3 3 3 4 2 6 5 6 5 6 5 6 6 6 6 6 6 6 6 6 6 6 6 6	30 32 12 22 16	1 8 1 4	. 1		29 30 33 20 23 19 15	2 2 3	l l	2903 203 203 206 153	23		ı l	1 1 8 2 3 5 2	31.00 35.00 31.00 43.00	21 14 11	8.064 7.723 8.045 7.221 6.600 5,706
	639 711	3	1	. 2			. 3			3	3		1	5	1		

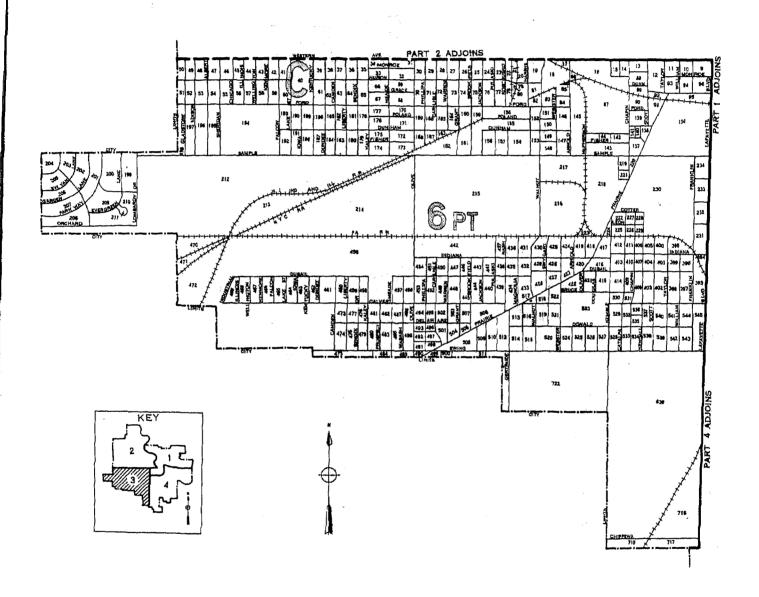
¹For renter - occupied dwelling units and vacant nonseasonal not dilapidated units, for rent.


²For owner - occupied dwelling units and vacant nonseasonal not dilapidated units, for sale only.

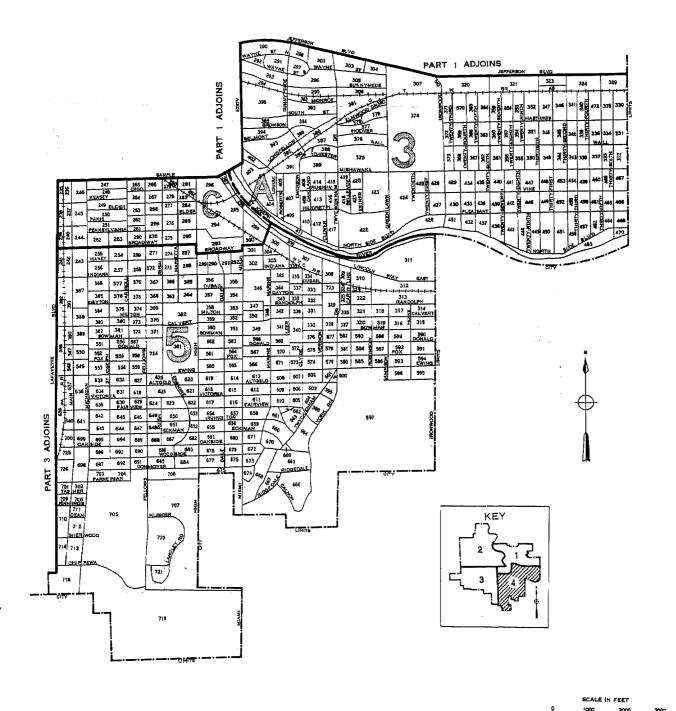













BLOCK NUMBERS
WARD NUMBERS
WARD BOUNDARIES
BLOCK AREA LETTERS
BLOCK AREA BOUNDARIES
U.S. DEPARTMENT OF COMMERCE, BUREAU OF THE CENSUS

1950 UNITED STATES CENSUS OF HOUSING

U.S. DEPARTMENT OF COMMERCE - BUREAU OF THE CENSUS



SPOKANE, WASH. BLOCK STATISTICS

U. S. CENSUS OF HOUSING: 1950

Volume

- I General Characteristics
- II Nonfarm Housing Characteristics
- III Farm Housing Characteristics
- IV Residential Financing
- V Block Statistics

Housing statistics for census tracts are to be included in the Population reports on census tracts.

U. S. CENSUS OF POPULATION: 1950

Volume

- I Number of Inhabitants
- II Characteristics of the Population

Succeeding volumes will cover the following subjects:

Census Tructs, Nativity and Parentage, Nonwhite Population by Race, Persons of Spanish Surname, Institutional Population, Differential Fertility, Labor Force Characteristics, Occupation, Industry, Income, Internal Migration, Education, Characteristics of Families and Households.

UNITED STATES CENSUS of HOUSING: 1950
U. S. DEPARTMENT OF COMMERCE
CHARLES SAWYER, Secretary

ROY V. PEEL, Director



BLOCK STATISTICS

SPOKANE WASHINGTON

Prepared under the supervision of Howard G. Brunsman, Chief Population and Housing Division

1950 HOUSING CENSUS REPORT VOLUME V, PART 183

UNITED STATES GOVERNMENT PRINTING OFFICE 1951

BLOCKS · CENSUS TRACTS



BUREAU OF THE CENSUS

ROY V. PEEL, Director

A. Ross Eckler, Deputy Director

Howard C. Grieves, Assistant Director

Conrad Taeuber, Assistant Director

Morris H. Hansen, Assistant Director for Statistical Standards

Robert Y. Phillips, Assistant Director for Operations

Calvert L. Dedrick, Coordinator, International Statistics

Frank R. Wilson, Information Assistant to the Director

Population and Housing Division-

HOWARD G. BRUNSMAN, Chief WAYNE F. DAUGHERTY, Assistant Chief for Housing ROBERT B. VOIGHT, Assistant Chief for Operations HENRY S. SHRYOCK, Jr., Assistant Chief for Population EDWIN D. GOLDPIELD, Program Coordinator

Quality and Equipment Statistics—Robert C. Hamer, Chief Inventory Statistics—Carl A. S. Coan, Chief Developmental Programs—J. Hugh Rose, Chief Residential Financing—Junia H. Honnold, Chief Territories and Possessions—Joel Williams, Chief Statistical Sampling—Joseph Steinberg, Chief Statistical Procedure—Morton A. Meyer, Chief Processing Operations—Milton D. Lieberman, Chief

Administrative Service Division—Walter L. Kehres, Chief Agriculture Division—Ray Hurley, Chief Budget Officer—Charles H. Alexander Business Division—Harvey Kailin, Acting Chief Field Division—Lowell T. Galt, Chief Foreign Trade Division—J. Edward Ely, Chief Geography Division—Clarence E. Batschelet, Chief Governments Division—Allen D. Manvel, Chief Industry Division—Maxwell R. Conklin, Chief Machine Tabulation Division—C. F. Van Aken, Chief Personnel Division—Helen D. Almon, Chief

SUGGESTED IDENTIFICATION

U. S. Bureau of the Census. U. S. Census of Housing: 1950. Vol. V, Block Statistics, Part 183. U. S. Government Printing Office, Washington, D. C., 1952

For sale by the Superintendent of Documents, U. S. Government Printing Office, Washington 25, D. C., or any of the Field Offices of the Department of Commerce - Price 30 cents

PREFACE

This report presents statistics on characteristics of dwelling units by blocks for the city. The tabulations are based on data from the 1950 Census of Housing, taken as of April 1, 1950. Authorization for the 1950 Census of Housing as part of the Seventeenth Decennial Census was provided by the Housing Act of 1949, approved July 15, 1949.

The major portion of the information compiled from the 1950 Census of Housing appears in Volume I, General Characteristics; Volume II, Nonfarm Housing Characteristics; Volume III, Farm Housing Characteristics; Volume IV, Residential Financing; and Volume V, Block Statistics. Volume V consists of separate reports, issued as bulletins for each of the 200 cities which in 1940 or in a subsequent census had a population of 50,000 or more. These reports will not be bound into a single publication.

The subjects covered in both the 1950 and 1940 reports on characteristics of dwelling units by blocks are substantially similar.

This report was prepared under the direction of Howard G. Brunsman, Chief, Population and Housing Division, and Wayne F. Daugherty, Assistant Chief for Housing. Robert C. Hamer, Chief, Quality and Equipment Statistics Section, was in charge of coordinating the content and the format of the report with assistance from Carl A. S. Coan, Chief, Inventory Statistics Section; Floyd D. McNaughton, Chief, Equipment and Facilities Unit; Beulah Washabaugh, Chief, Tenure and Vacancy Unit; and Walter A. Hines. The compilation of the statistics was under the supervision of Robert B. Voight, Assistant Chief for Operations.

The collection of the information on which these statistics are based was under the supervision of Lowell T. Gait, Chief, Field Division. The geographic work, including the assignment of all block numbers and the preparation of maps, was under the supervision of Clarence E. Batschelet, Chief, Geography Division. The data were tabulated under the supervision of C. F. Van Aken, Chief, Machine Tabulation Division.

January 1952.

SPOKANE, WASH.

CONTENTS

INTRODUCTION

	Page		Page
General	1 1 1 1 1	Definitions and explanations—Continued Condition and plumbing facilities Persons per room Color of occupants Contract monthly rent Value of one-dwelling-unit structures Number reporting Block identification	2 2 2 2
	TAE	BLES	
		·	

Map of city, by blocks, appears following last page of tables.

VI

BLOCK STATISTICS

INTRODUCTION

GENERAL

Volume V of the Reports on Housing consists of a separate report for each of the 209 cities which in 1940, or in a subsequent census prior to 1950, had a population of 50,000 or more. Each report presents for the city, by blocks, tabulations for a limited number of subjects obtained in the Census of Housing. The subjects in these reports are similar to those in the block statistics supplements to Volume I of the reports of the 1940 Census of Housing. The subjects in this report present the number of dwelling units classified by occupancy and tenure, condition and plumbing facilities, persons per room, color of occupants, average contract monthly rent of renter-occupied and selected vacant units, and the average value of one-dwelling-unit owner-occupied and selected vacant structures. In table 1, the statistics for these subjects are summarized for the city. Table 2 contains the statistics for census tracts. In table 3, the data are presented by blocks within census tracts. Maps identifying the location of each block and the census tract boundaries are a part of this report.

Related reports.—Related statistics for this city are contained in the Reports on Housing, Volume I, General Characteristics; and in the Reports on Population, Volume I, Number of Inhabitants, and Volume II, Characteristics of the Population.

The Reports on Housing for each State in Volume I present data on the characteristics of dwelling units for the State by residence (urban, rural nonfarm, and rural farm), for standard metropolitan areas, urbanized areas, counties, for urban places, places of 1,000 to 2,500 inhabitants, and rural-nonfarm and rural-farm dwelling units for each county. Each report includes the following subjects: occupancy, tenure, race of occupants, type of structure, year built, condition and plumbing facilities, water supply, tollet and bathing facilities, number of rooms, number of persons, persons per room, electric lighting, heating equipment, heating and cooking fuels, refrigeration equipment, kitchen sink, radio, television, and, for nonfarm units, the contract monthly rent, gross monthly rent, and value of one-dwelling-unit structures.

Volume I of the Reports on Population shows the 1950 population of each county and of each minor civil division within the county. It also contains figures for each incorporated place, for each unincorporated place with 1,000 or more inhabitants, and for incorporated places of 5,000 or more by wards. A special series of tables presents data for each urbanized area giving the incorporated places and portions of minor civil divisions within it.

Volume II of the 1950 Population Reports contains statistics on the general characteristics of the population. Chapter A of this volume repeats the figures on number of inhabitants as shown in Volume I; Chapter B presents demographic, economic, and social characteristics of the population; and Chapter C gives more detailed cross-classifications for States and large cities and standard metropolitan areas.

Census tracts.—Census tracts are small areas into which certain large cities have been subdivided for statistical and local administrative purposes. In most cases the tracts are permanently established, so that comparison may be made from census to census. The boundaries of tracts are established so as to include approximately equal numbers of inhabitants or equal areas; and each tract is designed to represent an area that is fairly

homogeneous in population characteristics. Although the tracted areas of some cities extend into the suburbs, the data shown in this report are restricted to the tracts within the corporate limits of the city.

Use of data.—The tabulation of housing characteristics for areas as small as city blocks provides descriptive material of considerable value for technical studies of housing in the city. The statistics will be useful in compiling totals for special types of areas that may be defined to meet the requirements of individual investigators. Users of the data should bear in mind that in practically all cases the data for a given block represent the work of only one enumerator. Consequently, housing characteristics for blocks are subject to a wider margin of error than is to be expected in the figures for tracts or wards which represent returns made by a number of enumerators. Misinterpretation of instructions by one enumerator may cause a significant bias in the statistics for a block even though it may have a negligible effect upon the figures for larger areas. In particular, the enumeration of "condition" depended to a considerable extent upon the judgment of the individual enumerator. Also, failure to indiente the correct block number for a significant number of dwelling units may introduce errors into the block data,

Comparability with 1940 Housing Census data.—In the 1940 Census of Housing, reports entitled "Block Statistics" were issued as supplements to the first series of Housing bulletins. These supplements consisted of separate reports for each of the 191 cities which had 50,000 inhabitants or more in 1930.

In the 1950 reports, the block numbers used are different, in most cases, from those used in the 1940 reports. Therefore, to compare 1940 and 1950 data for a given block, it is necessary to locate the block on the maps to obtain the corresponding 1940 and 1950 block numbers.

The subjects in both the 1940 and 1950 reports are substantially similar. However, data on number of structures, year built, and mortgage status have been omitted from the 1950 report. Furthermore, in the 1940 reports average contract or estimated monthly rent was reported for all dwelling units while in 1950 average contract monthly rent is reported for some, and average value for other, dwelling units.

DEFINITIONS AND EXPLANATIONS

More detailed and complete definitions are presented in Volume I of the Housing Reports.

Dwelling unit.—In general, a dwelling unit is a group of rooms or a single room, occupied or intended for occupancy as separate living quarters, by a family or other group of persons living together or by a person living alone.

A group of rooms, occupied or intended for occupancy as separate living quarters, is a dwelling unit if it has separate cooking equipment or a separate entrance. A single room, occupied or intended for occupancy as separate living quarters, is a dwelling unit if it has separate cooking equipment or if it constitutes the only living quarters in the structure. Also, each apartment in a regular apartment house is a dwelling unit even though it may not have separate cooking equipment. Excluded from the dwelling unit count are large rooming houses, institutions, domitories, and transfert hotels and tourists courts.

In the 1940 Census, a dwelling unit was defined as the living quarters occupied or intended for occupancy by one household. A household consisted of a family or other group of persons living together with common housekeeping arrangements, or a person living entirely alone. However, the enumerator was not explicitly instructed to define rooms as dwelling units on the basis of cooking equipment or separate entrance.

The number of dwelling units in the 1950 Census may be regarded as comparable with the number of dwelling units in the 1940 Census. Some living quarters may have been classified as separate dwelling units in the one census and not in the other. Further, in the 1950 Census, living quarters with five or more lodgers were not tabulated as dwelling units; generally, such quarters were included in the 1940 dwelling unit count. However, the net effect of these changes is probably small.

Occupancy and tenure.—Dwelling units are classified by occupancy and tenure into four groups: owner-occupied; renter-occupied; vacant nonseasonal not dilapidated, for rent or sale; and other vacant and nonresident. A dwelling unit is classified as owner-occupied if it was owned wholly or in part by the head of the household or by some related member of his family living in the dwelling unit. All other occupied units are classified as renter-occupied whether or not cash rent was actually paid for living quarters. Rent-free units and living accommodations received in payment for services performed are thus included with the renter-occupied units.

A dwelling unit is considered vacant if no persons are living in it at the time of enumeration. New units not yet occupied were enumerated as vacant dwelling units if construction had proceeded to the extent that all the exterior windows and doors were installed and final usable floors were in place. The classification "Vacant nonseasonal not dilapidated, for rent or sale" is descriptive of the vacant dwelling units reported in this classification, "Other vacant and nonresident" units include all dilapidated and seasonal vacant units as well as the not dilapidated units which were not for rent or sale.

Because of changes in enumeration procedures, the counts of total vacant units in 1940 and 1950 are not strictly comparable. In 1940, vacant units were enumerated if they were habitable; units uninhabitable and beyond repair were excluded from the enumeration. In 1950, units were included regardless of condition if they were intended for occupancy as living quarters. Therefore, no comparison should be made between the data on "vacant nonseasonal not dilapidated, for rent or sale" units from the 1950 Census and data in the 1940 Census reports.

In both censuses, dwelling units occupied entirely by nonresidents were included with vacant units not for rent or sale. Trailers, tents, houseboats, and railroad cars which were vacant were excluded from the dwelling unit inventory in both 1950 and 1940.

Condition and plumbing facilities.—Data on condition of a dwelling unit are shown in combination with data for selected plumbing facilities and are, therefore, limited to units for which both condition and plumbing facilities are reported. Plumbing facilities include water supply, toilet facilities, and bathing facilities.

The category "with private bath" includes those dwelling units reported with both a flush tollet and a bathtub or shower inside the structure for the exclusive use of the occupants of the unit. The category "no private bath" includes those dwelling units not having private flush toilet or not having private bathing facilities. The "no running water" category includes units with only piped running water outside the structure or with only other sources such as a hand pump.

A dwelling unit is "dilapidated" when it is run-down or neglected, or is of inadequate original construction, so that it does not provide adequate shelter or protection against the elements or it endangers the safety of the occupants.

Persons per room.—The number of persons per room has been computed for each occupied dwelling unit by dividing the number

of persons in the dwelling unit by the number of rooms in the dwelling unit. All persons enumerated in the Population Census as members of the household (including lodgers, servants, and other nonrelated persons) are counted in determining the number of persons that occupy the dwelling unit. The number of rooms in the dwelling unit includes all rooms available for living quarters throughout the year. Not counted as rooms are bathrooms, closets, pantries, halls, screened porches, and unfinished rooms in the basement and attic.

Color of occupants.—Occupied dwelling units are classified by color of head of household according to the definition used in the 1950 Census of Population. The group designated as "non-white" consists of Negroes, Indians, Japanese, Chinese, and other nonwhite races. Persons who are not definitely Indian or of other nonwhite race are classified as white.

Contract monthly rent.—Contract monthly rent is the rent, at the time of enumeration, contracted for by the renter regardless of whether it includes furniture, heating fuel, electricity, cooking fuel, water, or personal services.

Monthly rent for vacant dwelling units is the amount asked for the dwelling unit at the time of enumeration. The average monthly rent relates to renter-occupied dwelling units and vacant nonseasonal not dilapidated units for rent. Dwelling units which are occupied "rent-free" are not included with the units reporting rent.

Value of one-dwelling-unit structures.—Average value is shown for owner-occupied dwelling units and vacant nonseasonal not dilapidated units which are for sale only. Value is shown only if the unit is in a one-dwelling-unit structure without business and if it is the only dwelling unit included in the property. The value represents the amount for which the owner estimates that the property, including such land as belongs with it, would sell under ordinary conditions and not at a forced sale. For vacant units, value is the sale price asked by the owner.

Number reporting.—Occupancy and tenure are reported for all dwelling units, and color of occupants is reported for all occupied units. The corresponding distributions for these subjects in table 1 are based on all dwelling units and on occupied units, respectively. For all other subjects, the distributions are based on the units for which the specific characteristics are reported, that is, the "Number reporting."

The number of dwelling units for which the enumerator obtained no report on a particular item is shown for the city totals only; however, the number "not reported" can easily be derived for each area in tables 2 and 3 by subtracting the number reporting from the total number of dwelling units (or total occupied).

Block identification.—A map or series of maps is included in this report showing block numbers for each block, number and letter designations for tracts, and the names of principal streets.

Blocks are identified by serial numbers, a separate series of numbers being used for each tract. Thus, the location of each block for which data are presented in table 3 may be determined by referring to the tract and block number shown on the map. Similarly, data for a specific block may be located in the table by reference to the map for identification numbers of the tract and block.

If no dwelling units are reported for a block, the block number is not listed in table 3, although it is shown on the map. Dwelling units for which the block number was not reported are indicated in the table by the symbol "NR." Detailed data are not shown for such dwelling units, nor for blocks containing fewer than three dwelling units. Average monthly rent is not shown when the monthly rent was reported for fewer than three dwelling units. Average value is not shown when the value of one-dwelling-unit properties was reported for fewer than three dwelling units. All dwelling units are included, however, in the statistics for the city and for each tract.

Table 1.—CHARACTERISTICS OF HOUSING FOR THE CITY: 1950

Subject	Number	Percent	Subject	Number	Percent
OCCUPANCY AND TENURE			PERSONS PER ROOM		of the second second second
All dwelling units Owner accupied Renter occupied Vacant nonseasonal not dilapidated, for rent or sale Other yacant and nonresident	,55,139 33,551 19,443 1,291 854	100.0 60.8 35.3 2.3 1.5	Occupied dwelling units Number reporting 1.50 or loss 1.51 or moro Not reported	52,994 52,339 51,102 1,237 655	100.0 97.6 2.4
CONDITION AND PLUMBING FACILITIES All dwelling units Number reporting Etch private bath, not dilapidated Fo private bath, with running water, not dilapidated	55,139	100.0 87.4	CONTRACT MONTHLY RENT Renter-occupied, and vacant nonseasonal not dilapidated units, for rent—Number reporting.	18,939	, ,
No private bath, with running water, not dilapidated	5,357 1,433 1,038	9.9 2.6	Total contract monthly rent	766,077 40,45	***
No private bath or dilapidated	6,790	12.6	VALUE OF ONE-DWELLING-UNIT STRUCTURES		
Occupied dwelling units	52,994	100,0	Owner-occupied, and vacant nonseasonal not dilap- idated units, for sale onlyNumber reporting	30,161	
White	52,347	98.8 1.2	Total value or sale price	240,075,300 7,960	

¹ Restricted to 1-dwelling-unit properties.

Table 2.— CHARACTERISTICS OF HOUSING BY CENSUS TRACTS: 1950

37 38 17 38 17 X 18 18 18 18 18 18 18 18 18 18 18 18 18	y de la constant de l	All dwelling	units by c	odcupancy		by co	velling uni ndition an sing faciliti	i	Oce	supied dwe	lling un	ts		iet monthly rent ¹		ono-dwelling - structures
Census tract		Owner	Renter	Vacant non- season al	Other vacant	Number	No private	No run- ning	FD . 1	Persons room		Occu-	Number	Average monthly	Number	Average value
+ 5	Total	occupied	occupied	dilap., for rent or sale	non- resident	reporting	bath or dilap.	water or dilap.	Total	Number reporting	1,51 or more	by non-	reporting	rent (dollars)	reporting	(dollars)
TOTAL	55139	33551	19443	1291	854	5,4101.	6790	1433	52994	52339	1237	647	18939	4 0,4 5	30161	7,960
1234567890	285 21333 16344 15446 1473 1877 2096	249 1558 1173 1355 1394 1394 1391 1716	27 50569 11157 1286 454 454 32	2633636126126120	7628626531 212121 212121	283 2100 1317 1618 1531 1539 1773 1858 2043	88 1684 5206 151 803	466 27 16 13 7 9 31	276380 2763080 115473116 1377645 1431 1431 1431 1431 1431 1431 1431 14	2739920588 20254258890 111 3355190 1 120	244322586551 22122586551	20 7 3	1683049 13049 1102807 11420 420	25962886224 03952886224 64196284035 55791 55791	70079951279 24393600449 111111 1 111	9199 61099 7096 77796 77797 964489 10883
11 12 13 15 16 17 19 20	1733 2748 2078 2078 2189 21390 213105 17354	1 2 4 1 2 3 0 8 1 2 2 7 2 1 1 5 3 5 1 2 8 1 4 4 0 1 2 0 5 1 7 5	4455585144298 1124298	3485565208888	141137644733	1718 2711 2044 668 81660 13349 1717 574	1 087 679 167 197 1975 1334 120 4 02	13563670596 28	166229 26529 26522 2652 2652 26522 2652 26522 26522 26522 26522 26522 26522 26522 26522 26522 26522 2652 2652 2652 2652 2652 2652 2652 2652 2652 2652 2652 2652 2652 2652 2652	167419 67419 80419 80480 12950 116748	130 135 68 39 21 44 20	1 3 1 2 7 6 5	41231937 7 223 1 0 1 5 3 6 6 1 1 1 6 5 5 4 5 5 5 6 5 6 5 6 6 6 6 6 6 6 6 6	4 0.8 0 4 1.5 2 3 3 1.3 3 7 3 9 9 5 3 9 9 5 3 5 5 7 8 4 0.0 6	1045 2180 1180 1968 10685 1059 1053	8.93550 6.26609 7.2419 7.1193 5.7793
2123 223 224 226 222 229 239 245	1600 2614 2086 2274 1801 10242 10842 10845 1160	421 5560 344 211 410 894 257	1195687 1198687 1198687 1198687 1198687 119868 1198	568 583 1437 647 167 6	141559941157	1583 25730 23030 1721 10135 10359 1427 1141	11183 1253 1263 1263 1275 1276 1276 1276 1276 1276 1276 1276 1276	1317 217 239 677 446 234	1586 2518 1983 11983 1716 955 10417 1141	1507 24796 2065 2065 947 765 1043 1131	9 4 4 8 1 0 6 4 3 1 3 4 4 4 3 5 1 3 8 0 8	113 100 100 57	1124657	3 5 8 8 8 5 3 8 0 10 5 2 9 4 0 9 4 9 1 6 8 0 1 4 8 6 8 0 1 6 6 0 1 6 6 0 1 6 6 0 1 6 6 0 1 6 6 0 1 6 6 0 1 6 6 0 1 6 6 0 1 6 1 6	2901554 28235445 153534 153534 8314	6.702 6.649 5.2260 3.941 4.267 6.379 6.144
31 333 345 336 336 339 40	118 1318 1318 2355 2355 5015 775	806 10689 1227 1916 159 485 834 516	379333501 59333501 14356	21407920225	18 159 112 114 109 40	108570 128041 135309 155399 5561	7769 2396 3369 494 212 36	49 11 23 6 11 33 8	108172 0872 10842 1185119 1185	107659453 004435366946 11448566946 736746	266 95 44 14 45 14 45	141	2575 2575 2405 2405 2405 2405 2405 2405 2405 240	38.24 8.24 8.25 9.25 9.25 9.25 9.25 9.25 9.25 9.25 9	705475371013 11114856	5.1.5.1.6.6.4.0 7.1.3.5.1.4.2.2.8.1.0.0.0.9.9.9.9.9.9.9.9.9.9.9.9.9.9.9.9
41	477	415	46	3	13	469	7.5	26	461	458	14	8	30	3 5.8 3	388	5.477

For renter - occupied dwelling units and vacant nonseasonal not dilapidated units, for rent. For owner - occupied dwelling units and vacant nonseasonal not dilapidated units, for hale only.

Table 3.—CHARACTERISTICS OF HOUSING FOR CENSUS TRACTS, BY BLOCKS: 1950

[Detailed statistics not shown for blocks containing fewer than 3 dwelling units, nor for dwelling units not allocated by blocks (designated by NR)]

		Al	l dwelling an	units by oc d tenure	cupancy		by co	velling u ndition a ing facili	nd	Occ	upied dwel	lling un	its		ct monthly rent ¹	Value* of or unit st	ne-dwelling ructures
Consus tract	Block	Total	Owner occupied	Renter occupied	Vacant non- seasonal not dilap., for rent or sale	Other vacant and non- resident	Number reporting	No private bath er dilsp.	No running water or dilap.	Total	Persons room Number reporting	1.51 or more	Occupied by non- white	Number reporting	Average monthly rent (dollars)	Number reporting	Average value (dollars)
. 1	12349	252525426	5 5			-	5 5	1	3	5	5 5	2				4 5	3,68
	10	3	3 4				3 4	1		3	3 4	1				3 4	2,00 4,82
	13	6 7	6	1			6 7	1	a	6 7	6 7	1				6	3,36 3,58
	16 17 18	1 3	2		1		3	3		2	8	1			:	3	3,16
	19 20 27	13113244	3				3	1		3	3					3	4,33
	29 30 31 34		4 4 4 4			,	1	3 2 3	1 2	4	1	1 2	2			4 3 3	3.1 2 3.0 0 3.1 2
	36 39 40 41	2131116855	3			i.	3	1		3	3					3	2.73
	4 3 4 4 4 6	1 6	6				5			6	5					5	4.24
	4 7 4 8 4 9	5 5	3 4	2 1		}	5 5	4	2	5 5	. 5			1		3 4	1.33 5.00
	5 0 5 1 5 3 5 3	5 2	5				5	1		5	5					5	8.5
	5 3 5 4 5 5 5 7	5 a 6 3 4	5 3 3	1			6 3 4	1 1	1	6 3 4	6 3 4	1		1		5 3 3	4.1 3.6 3.3
	57 59 60 61	1 2 1 4 7 7	12 7 7	2	-		14	1 1 2	1	1 4 7 7	1 4 7 7			а		1277	4.0 2.5 2.0
	68	10	9 3	1 1 2		a	10	2 4 6	8	10	10	1 1	L	1 1		9 2 10 12	3.0
	65	17	11 14 6	2 1	1	1	1 2 1 6	5	1	16	15			1		12	3.3 3.0 5.4
	6345666790 7712	106 122 17 1 72 14 3	3			1	4	3	3	3 3						3 2	5.9
		1	1	1	1		8	1 4	. 3	7	7	:		1		1	3.6
	73 74 76 77	15 9 11	11 7	1		1	1 11	6 2 3	1	14	11		1 1	1 2		6 9 6 7	3.9 3.6 4.3
	7 B 7 9 H 0	11 3 6 7	2 6 7 6 8			,1.		2 1	1 2 1	6 7	2 6		1			2 6 7 6 8	
	81 82 83	107	6 8 7	2	:		107			107	10	:	1	a		6 8 7	5.2 4.7 3.7 5.1 3.0
8	1 2 3	23	8 81	1 2			9 8 3	1 2	1 2	23	23		2 1	1 2		8 18	6.3 5.6
	3 4 5	12	9	1		10	1 6 1 2	1	1	10	10	1		1		5 9 4	5.0 5.6 4.9
	6 7 8	14	\ B	5	. 1		1 4	1	. 1		1.3			1 1	37.0	o 7 2 3	5.0
	10	80	80	•			3 8	1			30	'	1	6	3 6.3	17	4 .6 5 .6
	113	3 9 6 3 2	4		1	2		1 1		1 4		1		1		8	5.4 6.1
	11 13 14 15 16 17	111988	8	1 1		1	. 8			10	10	;	1	2	•	8 8 6	5 ,4 4 ,6 4 ,9
	20	7	3				1 7	}		1	1 7	5				2 5	5.5
	2 2 2 3 2 5 2 6	15	16			1	1 1 1	3 3	•	1 0)		3	41.6	8	6.5
	2 6 2 7	1 7 17	18		5	1	3 1 6				1 1			1	3	6 8	5 .6 7 .3

For renter - occupied dwelling units and vacant nonseasonal not dilapidated units for rent.
For owner - occupied dwelling units and vacant nonseasonal not dilapidated units for sale only.

SPOKANE, WASH.

Table 3.-CHARACTERISTICS OF HOUSING FOR CENSUS TRACTS, BY BLOCKS: 1950-Con.

ş	- W / S	Al	l dwelling	units by o	cupancy		by co	welling us indition a ing facili	nd	Occ	cupied dwel	ling un	ita		ct monthly rent!		ne-dwelling- tructures
Census	Block				Vacant non-	Other	pranto		No		Persons						
tract	tigas d	Total	Owner occupied	Renter occupied	seasonal not dilap., for rent or sale		Number reporting	No private bath or dilap.	running water or dilap.	Total	Number reporting	1.51 or more	Occupied by non- white	Number reporting	Average monthly rent (dollars)	Number reporting	Average value (dollars)
2	28 29 30 31	5 11 2 11	3 11 9	1 2		1	5 11 11	3	3	11 11	11	1		1		3 11 6	4,900 6,736 3,833
	32 33 34 35 36 37	3 1 3 9 14 17	3 7 10 15	1 4 2		1	2 9 14 17	1 2	1	3 8 14 17	3 8 14 17	1	1.	1 4 1	37.50	3 7 10 14	5.000 8.166 5.385 5.500 6.571
	38 39 40 41 43	19 2 10 7	18 7 7	3		1	19	3	8	18 10 7	17 10 7			1		17 6 7	8.647 5.083 5.571
	44 45 46 47 48	10 18 16 16	9 14 16 12 14	3	1.	1	10 18 15 16	3	1	10 17 16 15	10 17 16 15			3 3	1333 3366	8 11 16 12 14	5,56,2 5,95,4 8,737 8,106 5,607
	49 50 53 53 55 55 57	11 5 4 13 10 9 5	95 4 1 1 9 7 5 3 7	2 1 1	•	1	1154 1309 1309 538	1 2 2 1	3 1	11 54 13 10 85 3	11 5 4 13 10 8 5	1 3		1 1 1		754197527	7,21,4,300 4,000 4,877 4,33,3,421 7,040
	58 59 60 61 62 63	15 3 24 17 10	13 15 2 16 17	6	1	а	16 14 3 24 16	£:	1	15 24 17 10	13 14 24 16 10		}	5 2	3 4.0 0	13 14 2 17 15	8.61 7.56 4.76 5.26 4.06
	64 65 66 67 68 69	1 5 13 23 18	12 16 16	1 7 2		1	133	2		13 23 18	4 13 23			172	3 0.4 2	12 14 16	5.25 4.775 5.89 6.52
	70 71 72 75 76 77 78 79	12 8 10 6 3 5	87 100 65 53 4	1			1 2 8 1 0 6 6 3 5	1		1. ± 80 1. 06 66 3.5 8	6 6 3 5			1 1	a 8.33	B706434	6.1553 6.1553 5.537 5.90 4.173 4.173
	82 83 84 85 86 87 88	12 17 19 18 22 28	11 13 14 17 15 13	8 2 1	1 1	1	31	1 2 1	1	19 21 6	17 19 18 19 21	:	Ĭ::	1 4 5 1 8 2 1 7	4.5.0.0 4.0.0 2.9.1.2	14 17 14 11 2	4.29 5.48 5.52 6.02 5.14 5.69
	92 93 94	19 64 18	10 10 15	51	1	8	17			1 B 6 1 1 B	6.1 1.8	:	r	5.1	4 3(3:5	1 5	7.65 5.56 7.43
	956 97 98 99 1001 102 103	16 7 12 9 10	6 6 10 7 9 10	1 1		5 3 3 3 3 3 3 3 3 3 3 3 3 3 3 3 3 3 3 3	1 6 7 7 7 1 1 1 1 1 1 1 1 1 1 1 1 1 1 1	1 1 1 1 1 1	1.	11	1 6 7 7 1 0 1 0 1 0 1 1 1 1 1 1 1 1 1 1 1 1		1 1 1	1 1 2		155 66079 1054	6.94 5.58 5.48 4.42 4.38 4.40 4.00 4.00 4.12
	105 106 107 108 109 110 1112 113	7 18 11 26 27 26 37 10	6 16 10 16 21 17 10	99 66	1	. 1	1 1 1 2 2 2 2 2 2 2 2 2 2 2 2 2 2 2 2 2	1 1 1 5 7 1 6 5 6	•	10122	1 1 1 1 1 1 1 1 1 1 1 1 1 1 1 1 1 1 1		1.	86 86 87 57	3712 3483 4137 2838 2866	18 17 7 3	4,78- 4,96- 7,55- 7,846 6,04- 5,66- 6,18- 5,0-6
	115 116 117 118 119 120	3 0 1 6 3 9 3 1 2 5 2 0	5 17 17 16	213		•	2 1 1 1 1 1 1 1 1 1 1 1 1 1 1 1 1 1 1 1	3: 1: t 6: 1: t	1	2 1 1 3 3 5 3 5 5 5 5 5 5 5 5 5 5 5 5 5 5	3 2 3 6 7 3 6 2 5 2 5 2 5 2 5 2 5		3 1 1	2 4 1 3 2 2 1 2 1 2 1	17.79 45.38 2.4.63 4.383 3.1.33	11	4.7.6 2.8.7 7.3.6 6.4.5 7.4.2 8.0.2 3.6.6

*For renter - occupied dwelling units and vacant nonseasonal not dilapidated units for rent.

Table 3.—CHARACTERISTICS OF HOUSING FOR CENSUS TRACTS, BY BLOCKS: 1950—Con.

		Al	l dwelling an	units by oo d tenure	oupancy		All dy by co plumb	velling ur ndition a ing facili	rits nd ties	Occ	upied dwel	ling uni	ita ,	Contra	et monthly rent ¹	Value of o	ne-dwelling- ructures
Census stract	Blodk	Total	Owner occupied	Renter occupied	Vacant non- seasonal not dilap., for rent or sale	Other vacant and non- resident	Number reporting	No private	No running water or dilap.	Total	Persons roon Number reporting		Occupied by non- white	Number reporting	Average monthly rent (dollars)	Number reporting	Average value (dollars)
	2545678901	54 107 77 126 111 13	44947 1061 1071	1 3 1 2	1	1.	1077 126 1117 13	1		440771161178	107716171 116171	1 1 1		1 3 1	4 0.0 0	4493615070 11117 1	50006666 3006666 5006666 5000 5000 5000
	1334 1335 1336 1336 1338 1439 1441	9 17 80 9 19 114 17 20	8 18 18 18 18 13 18 18	11 2 11 4 3 2	3	, 1	97809994 11710	1 1	1	9680994710	9 15 8 20 19 14 17 21	a.	Å.	1 1 2 1 4 3 2	4 0.0 0 3 5.0 0	8 14 7 17 18 18 13 17 18	5714569157645688 5714569137658880 5688
は 本本 ()	1445 1445 1445 1445 1445 1445 1445 1445	1705548 1154 154	11 14 13 13 13 5	5 16 22 1 24 8 15 3	1 1	1	133354 449	1 8 2 6 2 2 6 2 2	32	160 335 1473 1549	16 35 12 27 13 15 4	1. 3	1 2	2 15 23 24 28 145 5	35.20 30.27 24.95 29.75 25.78 37.66 35.40	10 8 12 12 2 4	5.260 6.050 4.791 6.958 7.000
	15555789012 15556789012	9 134 214 22 18 218 218 218 218 218	7 8 7 8 9 2 2 0 1 5 0 2 1 4 4 1 4 4 1 4 1 4 1 4 1 4 1 4 1 4 1	6 5 2 1	1		11 22 2 2 1 2 1 2 1 2 1 2 1 2 1 2 1 2 1	2 1		133913388088 218088 18888	13 13 9 21	1 1 1		653214222	3 6.0 0 2 8.2 0 6 0.0 0	477 799 199 150 8183	5.87 5.6.77 2.88 5.5.82 1 5.82 8 6 .82 9 6 5.2 2 7 8 7 4 6
and the first of the control of the	16456 16656 1667 1668 1671 1772	17 13 10 15 12 13 16 25 19	11 9 14 22 17	1 2 3		2	16	а		1730 130 1115 1115 2119	12 11 16 24 18	1 1		38111181	51.66	11 11 18 14 9 8 14 207 15	6.4455 5.4455 5.7706 6.292 6.292 6.292 6.292 7.4
3 - 3 - 3 - 3 - 3 - 3 - 3 - 3 - 3 - 3 -	1. 2. 3. 4. 5. 7. 8.	7 5 4 5 8	3 4 5 3	1		1	7 5 4 5	1 1		7 4 4 5	4 4 5	:	1	4 1	2 6.7 5	1. 4 4 5 3	2.1.5 (4.00 (6.20 (6.00 (
	10 11 12 13 14	8 6 3	5 5 5	1	1		56	2		7 5 3 5 8	5 5 5 5		2	1 1		6433	4.066 4.128 6.33 4.200 5.000 4.32 3.97
1 3.1 3 1 2 3.2 1 1 2 3.2 1 2 3.2 1 3 4.2 1 3 4.2 1 3 4.2 1 3 5.2 1	15 16 17 18 19 20	1 3 5 5 3 1 1 1 1 1 1 1 1 1 1 1 1 1 1 1	9 9 9 4 2		3 8	1	1.3 . \$ - 2	24 4 2 3 1	1	1 1 1 5	5 5		a			10 8 4 2	3.000
	234 256 267 282 290 31	2 1 1 2 2 2 2 2 2 2 2 2 2 2 2 2 2 2 2 2	10 10 22 10 11 11 11 11 11 11 11 11 11 11 11 11	3 6 7 7 2 5 5 4 1 1	1	1	10	3 5 5 6 7 8 8 8 8 8 8 8 8 8 8 8 8 8 8 8 8 8 8	2	2 1 20 1	5 10 10 10 10 10 10 10 10 10 10 10 10 10	5	1 1 5 1	1 1 2 1 1 1	5 2.3	3 6 4 10 7 81 5 10 4 10 10 10 10 10 10 10 10 10 10 10 10 10	6.30 6.50 6.10 4.01 6.90 5.50 6.80
No. 200 Control of the Control Control of the Control	3 2 3 3 3 4 3 5 3 6	1 ! 1 !	5 5 1	4 : :	1	1.		5 5 5 3	3 1	1	5 7 5 1:	5 7 5 3	1	1	1	1 2 1 3 1 1 1	3.36 4.35 5.42

For renter - occupied dwelling units and vacant nonseasonal not dilapidated units, for rent.
For owner - occupied dwelling units and vacant nonseasonal not dilapidated units, for sale only.

Table 3.—CHARACTERISTICS OF HOUSING FOR CENSUS TRACTS, BY BLOCKS 1950—Con.

,		All	dwelling	units by oc	cupency	,	by co	relling uz ndition a ing facili	nd	Oec	upled dwel	ling uni	ita	Contra	ct monthly rent!	Values of o	ne-dwelling ructures
Census	Block	Total	Owner occupied	Rester	Vacant non- seasonal not dilap, for rent or sale	Other vacant and non-s resident	Number reporting	No private bath or dllap,	No running water or dilap.	Total	Persons room Number reporting		Occupied by non- white	Number reporting	Average monthly rent (dollars)	Number reporting	Average value (dollars)
3	789 412 444 445 445	776995570919	7769957707	3	1		77 69.955 608	21111	28	7769955708 1708	77 69 95 17 18	1	1	3	35.00	7 7 6 7 9 4 12 7 9	45.955 47.035 65.738 75.4 55.738
	478901233455555556	1733 133 118 179 179 115 11	15323 11167 11650	3 3 1		1 1 1	1733411991151	2 2 2 1	1 23 1	1733 114 118 179 115 11	11111 B 66951	(1 1 2 3	3 0.0 0	15 13 13 10 16 16 16 13 9	6.3 2 2 4 6 7 0 5 7 6 8 5 7 6 8 7 6 8 7 6 8
	5789 559 66123 665 665	24758711761170158	19115655715316	55 1 2 1 4 1 2	1 1	1 1	21748 1175 157058 118	1 1 1	1 1	21117767948 1111111111	2365775579448	1 2		4 4 2 2 1 3 1 2	41.25 3.0.75	17 10 14 16 5 14 17 14 13 15	6,21 7,47 8,90 5,20 5,74 5,77 5,77 1
· .	67890 7712 773 7767	163333 1116 117 116 116	162211455	1111312332	1	1	162831767846	1 1 1 1	1 2 1	11332767846	11111111111111111111111111111111111111	1 1		1 1212722	4-0,3-3	14 12 12 13 15 15 14 11	55578793673 5578793673
	77881834567	111543568483 11111111111111111111111111111111111	153 123 110 110 1152 1183	81383878	1	1	1.8 1.4 1.5 1.3 1.6 1.8 1.8 1.3		1	1745533684 11533684 1183	17 14 15 13 16 18 14 18	1	1 1 1	31300000000000000000000000000000000000	3 2 6 6 6 3 6 6 6 3 7 0 0	13 11 10 10 10 11 11 11 11 11 11 11 11 11	4.5.1.0.0.1.4.5.6.5.6.5.6.5.6.5.6.5.6.6.6.6.6.6.6.6
	8901234567 999999999999999999999999999999999999	18 15 17 13 197 197 15 15	14 14 15 11 16 14 20 13 12	333333333333333333333333333333333333333		1	1 5 5 1 7 3 9 1 2 5 5 5 5 5 5 5 5 5 5 5 5 5 5 5 5 5 5	1 1	1	175 156 119 1173 1155 1155	22 15	1 1	1	31122333131	5 3.3 3 5 3.3 3 3 6.0 0 4 7.3 3	111111111111111111111111111111111111111	5.98 6.10 5.85 6.33 5.44 7.00 6.00 6.77
	99	18	1.4	3	1		1.8	8	а	1.7	17			3	81.00	12	7.65
4	1 2 3 4 5 6 7 8 9	9 12 14 7 5 6 15 13 21 17	7 9 1 3 7 4 4 1 1 1 1 0 2 1 4 1 1 1 1 1 1 1 1 1 1 1 1 1 1 1 1 1	31	 	1	1 2 1 4 7 7 8 6 6 1 5 1 3 2 1	1 2	1.	7 4 6 1 5 1 3 2 1	12 14 7 4 6 15 13		L 3 1 1	1 1 4 1 3	4 3.7 5	6937441813 1813	5.4.6.6.4.7.7.6.6.4.7.7.6.6.4.7.7.6.6.4.7.7.7.6.6.4.7.7.7.6.6.4.7.7.7.6.6.4.7.7.7.6.6.4.7.7.7.6.4.7.7.7.7
	11 12 13 14 15 16 17 18 19	1 5 9 2 3 1 0 1 3 1 5 3	8 2 7 3	1 2		1	3	1		1 5 8 3 9 3 5 2	3 3		1	1 2		15 8 7 3 43	7,91 8,3 7,91 4,1 5,2 5,1
	21 22 23	109	9		1		10			9			1	1		9 8	5.6 6.4

For renter - occupied dwelling units and vacant nonsessonal not dilapidated units for real-For owner - occupied dwelling units and vacant nonsessonal not dilapidated units for sale only.

Table 3 - CHARACTERISTICS OF HOUSING FOR CENSUS TRACTS BY BLOCKS 1950 - Con

	r	Al	l dwelling i	unita by o	cupancy		All di by co plumb	welling us indition s ing facili	nits ind ities	Occ	supied dwe	lling un	ita		et monthly rent ¹	Value ² of o	ne-dwelling ructures
ensus tract	Block	Total	Owner occupied	Renter occupied	Vacant non- seasonal not dilap., for rent or sale	Other vacant and non- resident	Number reporting	No private bath or dilap.	No running water or dilap.	Total	Persons room Number reporting	1.51 or more	Occupied by non- white	Number reporting	Average monthly rent (dollars)	Number reporting	Average value (dollars)
4	456789010N	20 16 10 23 15 11 13 6	17 114 120 122 127 1167	2 2 3 1 1 2	з	1 2 2	2069 2350 1100 1106	1 1 2	1	194 140 135 136 167	194 114 1235 188 167	1	1	1 272	43.33	111011177167	5901 5901 7431 5451 4491 595
	345 356 378 390 412 43	9771754765	856875 565	1 1 1 4 2	2	2	87 17 11 54 76 5	1 1	1	9579754765	9 5 17 9 7 5 47 6 5	1		1 1 4 2	2 3.5 0	855875 565	5.0 0 4.2 4 1 0.2 3 7.4 3 8.7 8 1 1.4 4 5.9 0 6.7 5 5.8 0
	4458 4455555555555555555555555555555555	1072 5869 584	85 57595 83	1		1	107 586685584	1	<u>;</u>	107 57 69 58 4	10 7 5 7 6 9 5 8 4			1		75 5759483	6.7 2 8.4 4 5.5 0 7.7 6 6.4 7 8.0
•	55789012345 666666666666666666666666666666666666	18433921160	8 4 3 18 9 10 6	1	· 2	3	8 4 3 23 6 11 6			8 4 3 18 9 11 6	8 4 3 18 9 11 69			1		1 0 6 9	100 83 305 103 176
	668 669 701 7723 7745	9 9358872560	9 615865 56	2 2	2	1	935886 56	. 3	1	9 635887 56	9 675877 56	1 1		3 3		9 6 5855 56	12.4 11.4 7.1 6.1 5.6 7.8 4.9 3.5
	76 778 789 811 82 85 868 889	1 0 9 8 1 1 1 6 9 2 1 0 1 9	9 9 8 10 5 9 8	1 1 2			10 9 8 11 6 9			109 8 11 6 9	10 9 8 11 6 9			1 1 1 2		8 9 8 10 5 9	8,9 6,8 7,4 7,8 12.0 7,5
	90 91 92 93 94 95 96 97 98	20 16 18 19 10 16 14 21 21	19 14 15 15 10 113 19 24	1 13 3 4 1 2 2	1	1	20 168 188 106 114 214	2 1 1	1	20 15 18 18 10 15 14 21	20 15 18	1	1	1 1 3 3 3 3 4 2 2	61.66 33.33 28.75	18 14 15 10 10 13 19 24	9.1 11.2 8.8 6.6 9.0 8.7 7.7 8.3
	100 101 102 103 104 105 106 107 108	2 7 0 7 0 1 1 7 1 1 5 5 1 5	21 10 15 19 19 17 17 14	2 3 4 1 2		1	22 70 107 200 16 21 15	1	1	2 2 7 0 1 0 1 7 1 9 2 1 1 7 2 1 1 5 1 5	15 21 15		3	1 1 2 1 4 1 2 2	78.00	21 10 14 19 15 17 13	8.1 5.9 4.5 5.7 6.7 6.4 9.5
	110 111 112 113 114 115	24 19 28 23 18 10 12	24 18 25 20 16 8	1 3 3 2 2			23 18 27 28 18 10			2 4 19 28 23 18 10	19 28 23 18 10	1	1	132222	5 6.6 6	24 18 25 19 16 8	6.4 5.9 8.4 7.9 6.4 6.1

For renter - occupied dwelling units and vacant nonseasonal not dilapidated units for rent.

For owner - occupied dwelling units and vacant nonseasonal not dilapidated units for sale only.

Table 3.—CHARACTERISTICS OF HOUSING FOR CENSUS TRACTS, BY BLOCKS: 1950-Con.

		_	ll dwelling				Ail dy by co	velling un ndition s	nits Ind		supied dwel	# 	· partuance.	Contra	1950 - Co	Value of o	ne-dwelling-
Census tract	Block	Total	Owner occupied	Renter occupied	Vacant non- seasonal not dilap., for rent or sale	Other vacant and non-resident	Number	No private bath or dilap.	No running water or dilap.	Total	Persons room Number reporting	1.51 or more	Occupied by non- white	Number reporting	Average monthly rent (dollars)	Number reporting	Average value (dollars)
4	11189 11199 11221 11223 11223 11226	204 151 208 116 200 200	15136 1136 1195 1147 1138	4325 532232	1	1	22 1 5 1 0 8 6 0 0 0 0 0 0 0 0 0 0 0 0 0 0 0 0 0	1 1312	1 1 1 1	12121111112	9451986960 1211112	1 1		4 3 2 2 2 3 2 3 2 3 2 3	5 0.7 5 3 4.3 3 5 0.0 0	159 133 169 195 114 117 113	7.1 66 6.610 5,792 7,547 9,000 7,071 6.816 6.638
	127 128 139 131 133 133 135 135	237 18 18 18 22 23 19 16	21 16 15 17 16 16 16 14	1 2 2 4 3 2 1 1	1 1 2	1 1	235785785785785785785785785785785785785785	1 3 1	3	217771500895 1195	21567500 11500 1195	1		1 2 4 3 2 1 1	5 6.2 5 4 4.3 3	21 115 115 115 115 117 117	8.504 8.426 8.626 7.0963 7.6640 7.6640 8.133 7.821
	137 138 139 140 141 142	19 22 12 6 20 10	15 19 11 6 20 9	1		1 1	19 20 18 20 10	1		18 21 11 20 10	18 21 11 6 20 10		1	3 2	76.66	14 18 11 6 20	7.364 7.683 6.427 4.300 13.050 6.888
5	1 3 4 5 8 9 10 11 12 13	28 H 3 3 1 1 1 1 4 2 2 3 5 1 1 1 4 3 5 5 5 5 5 5 6 6 6 6 6 6 6 6 6 6 6 6 6	170 39 38 100 20 113 5	7 3 1 1 1 1	9 1 8 2 4 1 0	a	1841114 41114 1114 1111 1111	1	1	17723910235 12235	1743 12235	1 2		6 3 1 1 1	68.00 80.00	1690 328 100 201 111 35	68.705 8.705 8.755 6.900 7.475 7.656 7.556
	145 156 117 119 201 223	1520921832	159 177 106 128 128 21	1 1 1 1 1 1 1 1 1 1	23 1	1 1	1520921832	1 1 3 2 1 1 1	1 1 1	150872 110872 11731 221	150 1187 1172 1173 121731	1 1		1 21 11111		3 15 9 16 17 11 80 16 28	3.933 5.283 6.231 7.567 7.368 7.768 7.714
	2456782903323	22 112 100 124 22 115 14	19 125 9 20 18 9 14	3 2 4 3 4 1	1 1	1 1 1	211200411514			221299332043	2112993110143	1 1	-	3 2 4 3 3 2	8 3,3 3 7 5.0 0 6 0.0 0 8 5.0 0	19 9 12 5 9 20 18 9	7894 7871 8280 8285 8455 9438 8611 13671 8609
	345 356 378 389 441 448 43	14 21 20 10 10 11 23 24 23	11 17 15 10 67 11 22 22	2 4 6 3 1	1 1	1	14121100110911334			13 21 20 98 113 24 22	131 211 109 113 242	l		31 1 2	7 1.85 6 5.3 3 6 8.3 3	11 17 13 10 0 7 11 21 22	9,500 9,517 8,638 8,833 7,735 7,746 7,746 7,800
	445 446 478 449 551 553	199 191 14 199 143 336 55 153)) 4	3 2 2 2 2	1 1 1	1.	19	3	2 1	17 19 14 18 13 3 3 4 14 3 3	179 193 184 142 326 443		2 3 1	3 2 1 1 2 2	7 0.0 0	14 17 12 17 12 30 5 4 12 3	7,907 7,8347 7,836 6,925 6,093 8,750 6,708 7,166
	555789012 55666	10 13 18 23 4 23 24 20 26	23 21 20 18	3	1	1	13		1	828344096 112822 2282 2882 2882 2882	18 23 24 20 9			1 2 3 2 1	6 8.3 3	8 127 23 21 20 18 9 25	6400 6428 8288 8098 7785 7894 7804 838

For renter - occupied dwelling units and vacant nonseasonal not dilapidated units for rent.
For owner - occupied dwelling units and vacant nonseasonal not dilapidated units, for sale only.

Table 3.—CHARACTERISTICS OF HOUSING FOR CENSUS TRACTS, BY BLOCKS: 1950—Con.

		Al	l dwelling	units by oc d tenuro	cupancy		by co	elling un ndition a ing facili	nd	Occ	upied dwel	ling uni	ts	Contra	et monthly rent ¹	Value ² of or unit st	ie-dwelling- ructures
Census tract	Block	Tota!	Owner	Renter occupied	Vacant non- seasonal not dilap., for rent or sale	Other vacant and non- resident	Number reporting	No	No running wator or dilap.	Total	Persons room Number reporting	1.51 or more	Occupied by non- white	Number reporting	Average monthly rent (dollars)	Number reporting	Average value (dollars)
5	645 667 667 667 677 772	64 25 140 17 137 276 17	881 44960435 881 414831	2 1 1 2 3 3 3 3	1	1.	645 285 1107 11737 127 127			6344072767 1111231	524440777767 22111767	1		2 1 1 2 2 2 2 3		6 20 24 11 16 10 24 33	8.00 8.86 7.98 9.76 7.84 8.07 7.77 7.75 8.13 7.98
	73 74 75 76 77 78 79 80 81 82	24 194 21 23 22 17 15 11 17	2H0H30H405	3 2 11111	111111111111111111111111111111111111111	1	2122216517 2	z z	z i	21220310516 222211111 1222211111	24H302202051116 12	1		2 3 2 1 1	71.00	22 18 19 18 23 18 23 19 19 19 19	8.08 8.50 9.00 8.05 8.19 7.60 5.84 7.97 8.18
6	23 4 5 6 8 9 10	55 91 11 12 3 6 74	36 6 10 9 35 6 39	3 1 1 1 1	13	6 1 1	5 5 9 0 1 2 2 3 5 7 4	1 1		36 6 10 12 3 6 7	34 6 10 12 3 67 4	1		1 1 1 1		3 7 6 1 0 3 5 6 3	9,98 5,75 5,75 5,00 5,00 5,00 5,00
	113 134 115 117 118 119 119 120 120 120 120 120 120 120 120 120 120	9 14 20 17 11 6 21 5 3	12	1 5 7 3	1	1521	9 4071 5 539	1		9 135 15 10 6 53	9 13 15 15 10 5 43	5		7 3	3 6.1 4 3 8,3 3	8	5.2 5.3
	22 34567890132	9 1.3 9 4 7 9 6	8 59 5 2 4 8 6 4 2 1	3 1 1 1	3 3 8	1 1	1 3 9 4 7 9 5 4 2 2	1		9 10 5 3 4 9 6 4 8 8 17	9 6 4 21			1 3 1 3 1	6 0.0 0	8 5 3	5 4 5 6 8 2 3 4 3 4 3 4 3 4 3 4 3 4 3 4 3 4 3 4 3
	3 3 4 3 5 3 6 3 7 3 8 4 0 4 1	1 2 2 3 5 6 5 5 5 5 5 5 5 5 5 5 5 5 5 5 5 5 5	121	3 1	5.	1	1 2 3 2 3 6 5	1.		1 8 8 1 3 6 5 1 23	2 1 3 6 5 1 2	1		3		1 2 2 3 5 3 7 2 2 7	9,0 11,1 5,0 5,9 8,4
7	1 2 3 4 5 6 7 6 9	1 1 1 1 1 1 1 1 1 1 1 1 1 1 1 1 1 1 1	1 1 1 1 1 1 1 1 1 1 1 1 1 1 1 1 1 1 1	7 7 7 4 4 8 8 8	3 1 1 1 1 1 1 1 1 1 1 1 1 1 1 1 1 1 1 1		3 1 1	7		99 191 115 6 157	111111111111111111111111111111111111111		1	2 2 3 1 1	4 0,01	7 7 7 1 7 9 1 4 8 6 5 1 1 1 2	1
	112111111111111111111111111111111111111		3	43 38 98	1	1 1 1 1 1 1 1 1 1 1		4 :	1		1 1	7 1 3	1	1	1 3 6.2 1	1 3 1 6 9 7 3	6.3 5.6 5.0 5.2 4.5
	2 8	3 1	5 1 6 1 8 1	3 2 2	2 3 4	2	1 1 1	5 6 U		1 1	5 1 1 6 1 1 6 1 1 1 1 1 1 1 1 1 1 1 1 1	5	1		3 37.3	3 11 11	4.5 5.4 4.5

For rentar - occupied dwelling units and vacant nonseasonal not dilapidated units for rent. For owner - occupied dwelling units and vacant nonseasonal not dilapidated units for sale only.

Table 3.—CHARACTERISTICS OF HOUSING FOR CENSUS TRACTS, BY BLOCKS: 1950—Con.

		Al	l dwelling an	units by oc id tenure	cupancy		by co	velling u ndition s ing facili	nd -	Occ	oupied dwe	lling un	its	Contra	et monthly rent ¹	Value ² of o	ne-dwelling tructures
Census tract	Block	Total	Owner occupied	Rentor occupied	Vacant non- sensonal not dilap,, for rent or sale	Other vacant and non- resident	Number reporting	No private bath or dilap.	No running water or dilap.	Total	Persons room Number reporting		Occupied by non- white	Number reporting	Average monthly rent (dollars)	Number reporting	Averago value (dollars)
7	25 27 27 23 23 23 23 23 23 23 23 23 23	3 1 9 14 9 4 4	2 8 14 8 4 4	1		1	3 9 14 9 4 4	1.	1	3 149 44	3 14 9 4 4			1		2 8 14 8 4 4	6.8 5 0 7.0 7 5 7.0 7 5 7.0 7 5 7.1 5 0
	34 35 36 39 40	7 9 5	7 9 1	4			7 9 5			7 9 5	7 9 5			4	5 8,7 5	1	9.333 8.500
	40 412 443 445 467	5212266523 12266523	92 122 66 4 113	1	8	1	11 12 12 66 5 10 3	1		9 12 12 6 6 5 11	9 12 12 6 5 1 3			1	j . · · · ·	9 12 12 4 6 4 10	11.611 9.67 9.191 11.000 10.000 9.685 6.350
	480 551 553 555 557 61	127 106 108 56 12	1 11 14 10 10 10 8 5 4 11	13	2	3	3270608562 100562			1270608541	127 100 100 100 85 411			3 1	43,33	1 11 14 10 6 10 8 5 4	62735 8.735 8.4085 110.575 112.55 112.53
	64556789 66567777	112 250 201 148 130 1117	9107361905 11905	5 5 3 1 3 1 3	1	1	11259483016	1 1		11159483917	111594888916	1		2 5 2 1 1 2 1 1 1 1 1 1 1 1 1 1 1 1 1 1	57.00	8 11 19 17 12 8 11 8 95	9.878 9.108 8.523 9.266 11.509 9.068 8.144 8.20
	73 745 777 778 799 81 823	763 72128 9112	6576696996	11 14 28 28 28 28 28	2	1	76572225512	1		7637818910	7637 121 118 9110			11: 1400 NM	66.25	65368968BB	9.0000 10.5300 100.1865 100.2855 107.6
	845 887 889 991 993	8 13 9 13 12 10 5 4 12 7	13 13 13 10 10 12 12	1	1		8293295 1295 1295 127			73931205487	7595205427	1		1	-	5 13 8 12 10 9 5 4 12 7	10,400 10,386 10,567 10,900 11,400 11,400 16,250 10,71
	95 96 97 98 90 1001 1003 1003	6 8 12 1 1 1 0 9 3 5 1 2 8 1 8	7 8 9 1 1 7 9 2 5 2 2 1 1 6	1 3 2 1		1	8820087428 1111 111			5821997528 11997528	8820997528 10997528	1		1 3 1 1	5 8,0 0	6 8 8 11 6 9 25 125	9.833 9.625 10.562 13.181 11.166 12.666
	1057 1008 1009 1112 1113 1115 1117	12 12 13 13 13 6 11 11 15	329 139 139 5 1199 5	1 2			32 18 13 19 6 19 11 15			129 139 139 119 115	128 139 111 115			1		3 11 7 13 9 5 11	26.000 11.81 11.285 110.966 10.3666 10.3666 12.16666 111.944 15.80
	118 119 120 121 122 123 124	5 9 10 10 13 7	3 6 9 9 13 7 7	3 1 1 1			59 100 137 7			5 9 10 13 7 7	59 10 10 13 7			2 1 1		3 8 9 1 3 7 7	9.666 1.2000 9.500 8.44 9.884 1.242 1.214

For renter - occupied dwelling units and vacant nonseasonal not dilapidated units for rent.
For owner - occupied dwelling units and vacant nonseasonal not dilapidated units for sale only.

Table 3.-CHARACTERISTICS OF HOUSING FOR CENSUS TRACTS, BY BLOCKS: 1950-Con.

-		A	ll dwelling ar	units.by od d tenure	cupancy		by co	velling un ndition a ing facili	nd	Occ	supled dwe	lling un	its	Contra	et monthly rent ¹	Value of o	ne-dwelling- tructures
Census tract	Block	Total	Owner occupied	Renter occupied	Vacant non- seasonal not dilap., for rent or sale	Other vacant and non- resident	Number reporting	No private bath or dilap.	No running water or dilap.	Total	Persons room Number reporting		Occupied by non- white	Number reporting	Average monthly rent (dollars)	Number reporting	Average value (dollars)
7	126 127 1280 131 1333 1334 1335 1336	68928 1280 1101 11093	68 8 11 7 9 10 17 2	1111		1	68928011093			68828011093	66 88 12 10 110 93			1 1 2		68 7 11 7 9 100 107 2	15416 13542 13543 13045 11002 7800 9140 10714
	137 139 149 1443 1445 1446	57 111 111 122 123 135	17 10 11 8 11 10 12 10 5	1 2 1 2 1		1	57 101 102 122 115			57 111 10 122 131 15	5711102222115			1 2 1 2	7 8.5 0	7 10 11 8 11 12 10	9.040 12.100 10.045 8.5045 78.477 12.700 13.700
	147 148 149 150 151 153 155 155 156	29 6 15 12 10 11 10 13	9 6 14 11 10 10 11 9 5	1 1 2 2 1 8			96888 1120 1101 1101			965 1122 1101 1103	962 122 112 110 110 110 110			122	4 0.1 2	9 6 12 10 10 10 11 9	15055 15083 11541 11200 10200 10258 6250
	15789 1589 16612 16656 16656	11 19 18 10 110 13 15 12	1.1 10 8 9 8 12	1 1 1	1	1	1 1 9 1 3 8 1 0 1 1 3 1 5	1	1	11 9 11 8 10 8 13	11 9 11 8 10 13	1		1 1 1	·	11 8 10 8 9 8 11	8.245 7.712 6.200 9.566 12812 11878
	167 168	2	:														
8	234556781123 1123	8861500444	860040043 223511222 233511222	1 1 1	1 6		88661590 12224	3.2	3 2	87015004 223311222444	8701200331122334	.1		1 1		8410410043110434	11875 99548 1148280 111475 11175 11175 11175 1108
	1456 1780 1283 283 24	224655345 11496	213555345386	1 1 1	1		222 111 222 111	1	1	224 265 34 154 166	222655345486	2		1 1		22 22 23 25 35 34 15 12 36	12.57 1 11.29 3 6.70 0 4.66 6 12.25 0 9.46 6 13.76 9 11.87 9
	25 27 28	6 7 1	. 5 7			1	6 7			5 7	5 7					5 7	11.560
,	290±23345	9 9 10 15 15 15	4 9 10 15 15 10 5	1		1	9 10 15 15 15			8 9 10 15 15 15 15	8 9 10 15 15 15	1		1	5 8.7 5	19 15 15 19 4	8.750 1.2055 8.450 8.800 8.433 7.000 7.375
	36 37 39 40 41	5 13 4 11 7	5 10 4 10 7	3		1	5 1 3 4 1 1 6			13 14 10 7	5 13 4 10 7		1	3	6 0.0 0	4 9 4 10 6	9,200 6,986 10,375 9,650 9,750
	4 2 4 3 4 4 4 5 4 6	22 6 1	20 6	2	1	1	2 1 6	1		2 0 6	5 19 6			8		3 19 6	7.833 11.552 13.83
	47	8									:						

¹For renter - occupied dwelling units and vacant nonseasonal not dilapidated units, for rent.

*For owner - occupied dwelling units and vacant nonseasonal not dilapidated units, for sale only.

Table 3.—CHARACTERISTICS OF HOUSING FOR CENSUS TRACTS, BY BLOCKS: 1950—Con.

Census tract	Block	All dwelling units by occupancy and tenure					All dwelling units by condition and plumbing facilities			Occupied dwelling units				Contract monthly rent1		Value ¹ of one-dwelling- unit structures	
		1	Owner	Renter	Vacant non- seasonal	Other vacant	Number		No running		Persons per room		Occupied	Number	Average monthly	Number	Average
		Total	occupied	occupied	dilap., for rent or sale	and non- resident	reporting	bath or dilap.	water or dilap.	Total	Number reporting	1.51 or more	by non- white	reporting	rent (dollars)	reporting	value (dollars)
8	4 8 4 9 5 0	10 12	10 11 11 11	1 3			10			10	10			3	63.33	10 11 11	9.35 9.27 9.40
	51 52 53 54 55 57	141203110112012	111011701170	1. 3. 22			111111111111111111111111111111111111111			111111111111111	141203103102			1 2 2		11 11 10 13 17 9	8.13 10.89 10.89 9.65 9.48 9.50 8.35
	58 59 60	12 7 12	12 6 10	1 2			12 12 13			12	12 7 12			1 2		12 5 10 13	9.54 12.20 10.25
	61 62 63 64 65	1 à 1 3 1 5 2 2	13 12 13	1	1		13			13114	13 13 14			1 1		13	7,60 8,58 9,79
	65 66 67	14 13 10	13 13 8	2			1 4 1 3 1 0			1 4 1 3 1 0	14 13 10			2		18 13 7	7.10 1128 8.85
	68 70 71 73	6 14 18 11	11 10 9	1 3 1 8	1	. 1.	14 12 11	3 1	3	5 14 11 11	5 14 11 11			1 3 1 2	4 0.0 0	4 9 10 9	9,25 6,65 6,44 6,87
9	1 2	7	8	4		1	6			6	5			4	47.50		
	1 2 3 4 6 7 8 9 10	10 11 7 12 10 11	9 13 15 11 16 9 8	1 1 2 3 4 5 8 4			9 13 17 14 20 14 10	1 2 4	4	11112111	10 13 15 14 20 14 10	1.	1 2	1 1 2 2 4 4 2 4	25.00 25.00 44.50	12 13 11 14 8 5	6.30 7.39 1.1.57 4.91 6.88 4.93 7.1.0
	12 13 14 15	10 16 15 9	8 13 13 9	2 3		1.	10 16 15 9	2	1	10 16 15 9	10 16 15		1	8 2 8	3 8.3 3	8 12 13 9	5,37 5,39 5,60 5,50
	17 18 19 20 81	1 5 6	1 7 6 10 5	2 1 2 5 1			3 B B B 4 6	2 2	1 2	3 8 8 15 6	9 3 8 8 14 6	1		2 1 2 5 1	37.00	7 5 8 4	7.07 5.80 5.12 6.50
	23	9 2 9	8	1 1			9	2 3	а	9 9 8	9			1 1	2 9.3 3	5 3	7.2 2 5.7 6 6.2 3
	25 27 28 29 30 31	8 6 21 11 12 12 13	17 8 9 9	13242324	1 1		98 66 31 112 123 13	3 2		81 10 12 11 13	769 190 131 113	1	1	1 3 2 4 2 2 3	48.50	15 6 9 9	9.78 6.26 6.16 5.15 4.31 6.3
	32 33 34 35 36	10 7 7 13	10 6 5 2	2 11		1.	10 6 7 13	1 2		10 6 7 13	10 6 6 13			2 10	4 4.5 0	5 10 6 4 2	4 77 8 6 8 0 5 5 5
	37 38 39 40 41	12 5 10	9 4 8	3 1 2 3 3			12 3 10 14	1	,	1 2 5 10 14	1 1 5 1 0 1 4			3 2 2	5 0.0 0	9 4 7 10	5,9 0 6.1 2 5.4 2 5.7 6
	42	9 8	5 6	8	2		9 8	-		7 8	7 8		2	2 1		7 6 7	6,61 5,08 5,95
	45 46 47 48 49 50 51	9 8 10 14 15 9	8 8 8 110 97	2 2 2 2 2 2 2 2 2 2 2 2 2 2 2 2 2 2 2 2			9 8 1,4 1,5 9 1,0	8		9 8 10 14 15 9	14 14 9 10			3 3 2	5 3.3 3 4 1.4 0 3 9.0 0	8 8 8 9 6	5.0 5.0 6.0 5.0 6.7 5.0 5.0 5.0
	5 2 5 3 5 4	1 4 9 9	12	5			1.4	3	1	9 9	8 9			4	3 6.25	3 8	5.66 4.32
	53 555 557 559 65	10 4 12 8	1.0 4 1.8 7 1.3	1 5	а		104 11 11 8	2	1	1 0 4 1 2 8 1 8	10 4 12 8 18			1 7 1	3 9.8 5	4 9 4 11 7 11	5.25 6.1 6.3 5.8 6.4 6.0
	61 63	6	6 7	1 2			6 9			6 9	6			2		2 6 7	7.5 °

For renter - occupied dwelling units and vacant nonseasonal not dilapidated units, for rent.

For owner - occupied dwelling units and vacant nonseasonal not dilapidated units, for sale only.

Table 3.—CHARACTERISTICS OF HOUSING FOR CENSUS TRACTS, BY BLOCKS: 1950—Con.

Consus tract		All dwelling units by occupancy and tonure					All dwelling units by condition and plumbing facilities			Occupied dwelling units				Contrac	et monthly	Value ^t of one-dwelling- unit structures	
	Block	Total	Owner occupied	Renter occupied	Vacant non- seasonal not dilap., for rent or sale	and non-	Number reporting	No private	No running water or dilap.	Total	Persons room Number reporting		Occupied by non- white	Number reporting	Average monthly rent (dollars)	Number reporting	Average value (dollars)
9	66679 6679 7723	383762 124 10	362367349 1	5 1 1 1 1	1		3837 6235 10	1		38 36 66 12 14 15	3836623 1150			13 5 1	2 0.6 6 3 8.2 0	3812562499	6.866 6.375 7.200 9.835 7.085 5.63
	745 776 778901234 8834 885	15 43 10 114 14 12 14 13 14 15 16	1 4 4 0 9 9 9 0 2 9 8 0 6	13 312423688		1	15 420144423338	1 1 1	1 1	1 1111111111111111111111111111111111111	14 4200444211111111111111111111111111111			3 1224 13 5 a	4 8.66 2 6.66 5 8.50 2 5.3 3 3 4.66	9 47 9 9 9 2 9 7 9 6	5.83 7.50 6.887 7.60 6.887 7.887 7.887 7.817 6.91
	8889012347	8 12 10 13 15 11 12 14	5 9 10 7 12 15 8 11	3113311	1		8 1 2 2 1 0 0 1 3 5 1 1 2 1 4 4 1 4	1	1	78 11 10 135 118 14	7 12 11 10 13 15 11 12	1.		13 13 13 1 2 1	33.33 42.66	5706235 115 112	4.74 6.28 6.16 5.00 6.84 7.72 7.23
	98 999 1001 1003 1004 1005 1006	698 1152 1126 13	5 8 7 9 14 10 13	1 1 1 2 1 2 3			6 9 8 11 15 12 16	: :		6 9 8 11 15 12 16	6 8 8 115 123 14	1	1	112123	63.33 48.75	4 8 7 8 14 10 11	5,27 7,96 6,04 9,00 6,99 6,89 9,86
	1007 89901123 11123 111567	111279363 1127936363 11515	12 14 8 9 10	1 1 4 6 2	1 1.	3.	11 127 19 13 16 13 14	1 2	. 1	133 1279215365	12	.		3 1 4 5 3 10 4	5 8.3 3 3 7.5 0 3 4.0 0 3 2.9 0 3 2.9 0 2 7.5 0	3 12 11 8 7 9 7 5	6.66 7.61 9.20 6.23 6.33 5.13 7.44 6.33
	118 119 120 121 122 123	13 7 11 7 3	1 0 4 8 5		3		1 2 7 1 1 7 3	3	8	1 3 7 1 1 7	7 3			3 3 3	41.66	9 3 5 4	5.7 8.6 7.0 8.2
	124 125 126 127	13	9 9 11		1		11 12 13	1		1 1 1 1 1 3 1 2 1 2 1 2 1 2 1 2 1 2 1 2	11 11 12			3 2 2	2 7.6 6 5 0.0 0	5 8 9 9	7.6 6.9 6.7 5.8
	1 2 9 1 3 3 1 1 3 3 2 1 3 3 3 4 1 3 3 5 1 3 7	4 4 1 2 1 3 1 2 1 5	74 0 90 11 11 11		4 3 8 1 4 8 1	1	7 4 4 1 2 1 3 1 2 1 5 1 2	1		7 4 4 1 2 1 2 1 5 1 2 1 0	4 4 1 2 1 2 1 2 1 5	1		4 3 2 1 4 2	5 8.7 5 5 3.3 3 4 2.7 5	10 11	1 5.2 9.5 5.9 7.8 6.8 6.4 7.3 7.1
	138 139 140 141 143 143 144 145	1 8 1 8 1 8 1 8	11 11 12 12 10 10 10 10 10 10 10 10 10 10 10 10 10	3	2 2 1 2 1 2 1 2 7 3		1 2 2 2 2 2 2 2 2 2 2 2 2 2 2 2 2 2 2 2		-	111311	1 0 1 2 1 4 3 9 1 2 1 5		1	22 3 1 3 3 7	ľ	9	9.0 5.1 6.4 7.7 7.1 7.4 7.5 6.8 7.2
•	149 150 151 152 153 154 155	1319	1 1 1 1 1 1 1 1 1 1 1 1 1 1 1 1 1 1 1	1 0 1 1 1 1 1	4 2 9 3 2 3 1	3	111111111111111111111111111111111111111	4 3		1 1 1 1 1 1 1 1 1 1 1 1 1 1 1 1 1 1 1 1	13 19 11		1	4 1 8 3 2 3		1 1 7 8 10	8.8 9.4 5.9 7.5 6.1 5.6

¹For renter - occupied dwelling units and vacant nonseasonal not dilapidated units for rent.

²For owner - occupied dwelling units and vacant nonseasonal not dilapidated units for sale only.

Table 3.—CHARACTERISTICS OF HOUSING FOR CENSUS TRACTS, BY BLOCKS: 1950—Con.

		A	ll dwelling ar	units by o	cupancy		by co	velling u ndition a ing facil	and	Oc	cupied dwe	ling un	its	Contra	ct monthly rent ^t	Value of o	ne-dwelling- tructures
Consus tract	Block	No.			Vacant non-	Other		No	No		Persons	per			Average		
		Total	Owner occupied	Renter occupied	dilap.,	vacant and non- resident	Number reporting	private bath or dilap.	water	Total	Number reporting	1.51 or more	Occupied by non- white	Number reporting	monthly rent (dollars)	Number reporting	Average value (dollars)
9	15589 15589 16612 16667	1153 11669 11019	127 111 109 94 6	1 7 2 4 7 6 5 10	The state of the s	1	135345696 100000000000000000000000000000000000	1	a	134 1434 146 146 146 146 146	134 143 145 159 15	1		6 6 5 9	3 8.3 3 2 5.7 5 3 0.1 6 3 9.6 6 4 4.0 0 3 7.8 8		7.536 5.21.4 5.00 5.38 H 7.400 6.333
	167 16890 17712 1772 1773 1776 1777	199625 1150 1164 1184 10	111 7099 657	B8644 6883		111111111111111111111111111111111111111	9 9962506430	2	1	19 9 11 14 15 14 23	9 19 9 6 11 13 9 15 18 23	1		3 8 6 4 4 8 8 8 8	31.6u 40.25 33.87 28.50 47.50 48.75 46.60 28.77 26.66	5 5 7 7 5 8	6.900 6.433 6.571 8.358 8.3786 8.3786 8.618 1.638
	178 179 180	11 18 10	7 11 H	7 2			1 1 1 8 1 0	1		11 18 10	11 18 10	1.		4 5 23	47.50 3,2.50	5 10 7	71 20 5330 5814
10	1234567890 10	12112167326	108 172 185 168 104	8 9 1 1 3 1 1 5 2 2 1	3 3	1	181 311 121 116 173 121	1		1788 178 115 115 115 115	187 28 121 116 173 125	1.		11 21 15 1	8 5.0 0 8 3.3 3 8 3.0 0	14 12 15 15 16 10	8.633 8.687 8.600 6.772 7.680 3.456 8.037 7.310 9.935
	1123 1134 1156 1189 1190	18 16 11 18 12 11 11 11 10 8	13 13 117 12 11 8 110 8	1 2	Company of the Compan	1	17 16 10 18 12 11 11 10 8	2	1	115 111 112 110 110 110 110	18 15 11 18 12 10 10 8	1 1 1		5 អ ខ	2420	10 12 10 17 12 11 8 11	7300 7000 7850 7858 8758 9118 9350 7354 90000
	21 23 24	10 10	10 9 8	1 1			1.0 1.0 9	. 8	: : 1	1 0 1 0 9	10 10			1 1		10 9 8	5,960 9,388 7,785
	25 26 27 28 29 30	10 11 11 10 8 11	9 11 10 9 4	1 1 1 4			10 11 11 10 8	1		10 11 11 10 8	10 11 11 10 8			1 1 4	3 9.0 0	11 10 8 2	7.044 8.663 9.450 6.375
	3345678912	1025 747 1121 111	8 11 7 28 18 7 10 12 11	1 1 6 5 1 5 4 1	ä	1	9 125 7 3 7 111 111	2 2		102 237 374 1121	12277374211	8		1 16 5 15 4	8 0.1 8 8 9.8 0 8 5.7 3 4 3.7 5	H 11 7 2 17 9 12 10	7.000 5.874 8.828 8.828 7.052 7.051 6.520
	4456789012 4444445555	11000 11127985	12 7 9 9 11 11 7 7 8 3	3 1 1 2 2	1		120 100 100 100 127 985	1	1	1 2 9 1 0 1 0 1 1 1 2 7 9 8 5	1 2 9 1 1 1 1 1 2 7 9 8 5			1 1 1 2 2		12 7 9 8 10 11 7 6	7,600 8,785 7,644 8,775 10,050 10,636 11,138 10,925
	5555555666	969 1111 1111 11123	9 6 7 11 10 8 9 10	2 2 2 2 2 2 2 2 2 2 2 2 2 2 2 2 2 2 2 2	1		9691111023	1 1	1	96910111123	969110111111111111111111111111111111111			2 1 2 2 2 2		9 6 7 10 11 8 9 9 9	1 12750 77800 1 09718 1 10466 9482 770666 9482
	63	12	10	3			12			18	12			1		10	8.80

Por renter - occupied dwelling units and vacant nonseasonal not dilapidated units, for rent.
For owner - occupied dwelling units and vacant nonseasonal not dilapidated units, for sale only.

Table 3.—CHARACTERISTICS OF HOUSING FOR CENSUS TRACTS, BY BLOCKS: 1950—Con.

		A	ll dwelling ar	units by o	cupancy		by co	welling undition a	und	Oce	cupied dwe	lling un	ite		ct monthly rent ⁱ	Value of o	ne-dwelling - tructures
Census tract	Block	Total	Owner occupied	Renter occupied	Vacant non- seasonal not dilap., for rent or sale	Other vacant and non- resident	Number reporting	No private	No running water or dilap.	Total	Persons roor Number reporting		Occupied by non- white	Number reporting	Average monthry rent (dollars)	Númber reporting	Average value (dollars)
10	645 667 669 701 773	12 14 11 19 10 55 79	11 9 8 8 10 7 5 4 3	1 3 3 1 2 1 4	a		124 149 195 5579	1 1	1	11119095579	12299 1095 579	2	·	1581 1 141	4 6.3 3	107 68 107 53 18	7.60 6.45 9.08 6.125 6.425 10.642 12.33
	74 75 76 77 78 79 80 81 82 83	6 10 9 10 11 11 10 8 9	58 9 10 8 11 10 5 7	1 3 3		1	50 10 10 11 11 10 8			1901110879	50 99 101 111 10 8 7 9			1 3 3	31.66 41.66	4 8 9 10 6 11 10 7	405086 60585 60585 60586 60586 7086 7086 7086 7086 7086 7086 7086 70
	8 4 5 6 7 8 8 9 9 9 1 3 4	10 8 12 11 9 7 6 6 4 5	9 7 12 11 7 7 55 3	1 1	1	1 1 1 1 1	10 8 12 10 6 6 6 4 5	1		98811876533	9 8 12 11 8 7 6 5 3	1		1 1		97 120 107 75 55 33	6.50 0 6.40 5 8.75 5 7.95 7 7.84 8 10.50 0 11.50 0
	95 96 97 98 99	10 12 9 10	9 9 10 9	1 1 1	1 1 1		11 10 12 9			10 9 11 9 10	10 9 11 9			2 1 1		9 9 10 9	7,222 10,333 8,826 7,266 6,477
	101 103 103 104	18 13 12 11	1 2 6 9	4 7 3 8	1	1	17 13 12 11	8		16 13 18 11	16 13 11		:	4 6 3	39.00 3916 36.00	11 6 7 9	7.136 6.816 7.148 6.786
	105 1067 108 109 1112 1113 1114 115	12 12 10 6 10 11 11 11	112 89 55 80 100 100	1 411221122	~		123 123 105 10 111 111 111	1	1	11111 111111	122 123 123 101 111 111 111		3	1 41181118	51.85	127795 800 1100 1109	69664 6664 57108 7918 778 778 778
	117 1118 1119 120 122 123 123 125	107 85 147 10 128 3	5755669 1181	4 2 8 1 1	1	1	10775 14710 11103	8		97754601288	9775146011882	1		5 2 8 1 1	3 9.6 0 3 4.3 7	555 4679 1081	7.48 (6 8 4 0 0 0 0 0 0 0 0 0 0 0 0 0 0 0 0 0 0
	126 127 128 129 130 133 133 135 135	5 2 5 1 2 4 6 5 3 4 1 2	5 59363319	3 3 3	1.	1	5 114 65 53 42	1 1	1 1	5 13 36 43 43 12	5 12 3 6 4 3 4 12	2 1 1		a 1 33	5 0.0 0 3 1.66	4 57364319	7.75 (4.80 (9.53 (6.11)) 4.80 (9.53 (6.11)) 7.75 (6.11)
	1378 1339 1442 1443 1445	2041155 11155 2072 1116	191 81 117 215 113 114	1 3 3 3 8 4 8 1		1	11 954 56235	1		041145572336	2041111244235 1123116	1.		17825781 8	3 4.3 3 3 4.0 0 4 0.0 0	917 116950 1131 1131	7.1.31 7.3.15 8.3.5 7.50 7.50 7.0.4 8 8.70 12.4.5 9.99
	146 147 148 149 150 151 152	27 20 19 17 24 28 22	10 19 18 13 21 24 18	17 1 4 3 3	1		24 19 17 24 25 22	1		27 20 19 17 24 27 22	23 19 18 17 24 27 22	1		16 12 33 34	51.75 56.66 45.00 29.50	10 18 17 11 80 81	11.05 (9.83) 10.647 10.277 5.973 6.400 7.87

¹For renter - occupied dwelling units and vacant nonseasonal not dilapidated units for rent.

*For owner - occupied dwelling units and vacant nonseasonal not dilapidated units for sale only.

Table 3.—CHARACTERISTICS OF HOUSING FOR CENSUS TRACTS, BY BLOCKS: 1950—Con.

	-	Al	l dwelling	units by oc d tenure	cupancy		by co	velling ur ndition a ing facili	nd l	Oço	upled dwel	lin g un i	ta		et monthly rent ⁱ		ne-dwelling ructures
Census	Block				Vacant non-	Other		No	No		Persons				Average		
tract		Total	Owner occupied	Renter occupied	not dilap.,	vacant and non- resident	Number reporting	private bath or dilap.	running water or dilap.	Total	Number reporting	1.51 or more	Occupied by non- white	Number reporting	monthly rent (dollars)	Number reporting	Average value (dollars)
10	153 155 155 156 157 159	175 17 17 155	153 86 115 5	2 3 1			165 116 115 55 77			17 15 11 7 11 5	17 15 10 7 11 5			2231	33,33	15 13 86 11 5	7,34 6,30 7,30 7,60 7,26 4,00
2 4	160 161 162	6 7 19	6 17	1 2	2		5 7 15			. 19	6 5 19	1		1 2		6 6 15	7,08 9,25 7,45
	163 166 166 166 167 168 169 170 171	22 167 25 6 12 12 7 25	16 13 19 12 11 17 25 13	1 2 5 3 1 1	2 1	1 1 1	1966558 112753	1 1	1	235447 237 1237 1237 133	25544722753			3263	35.66 38.00 41.66	1630 2007 1117 2412	6.40 6.70 7.81 7.12 10.11 11.18 10.00 7.79 6.61
	173 174 175 176 177	18 36 4 19	14 31 3 16	5	1 3		17 33 4 18	1 1		18 36 3 16	17 36 3 16	1		3	37.66	12 29 3 14	7.1.7 8,22 9,33 9,46 8,02
	178 180 181 183 184	6 2 3	2 5 3	2 1			6 3	8		6	6			1		3	11,33
	185 186 187 188 190	15 12 6 6 7	14 10 4 5 5	1 2 2 1		8	15 12 6 6			15 12 6 6 5	15 12 6 6 5	1		1 2 2 1		14 10 25 5	8.75 7.30 7.40 7.86
11	1 2 3 4 5 6 7 8 9	36 15 16 179 271 16	14 13 9 5 8 8 7 7	2212184341	1 1 1		36 15 15 17 27 27 16	1		3 6 14 11 16 16 27 11	36 14 11 16 16 97 11	1 1		22 13 18 33 4	29.66 17.12 34.33 27.66 35.75	1588465455	5.700 d d d d d d d d d d d d d d d d d d
	112 113 1145 116 117 118 120	6 1 7 11 9 8 12 13 17	6 7 8 9 8 7 10 12	5 3 5 1			6 7 119 8 13 16	1 1 1	1	6 7 1119 8 1213 177	9 12 13 17			3 4 3 4	4 3.7 5 4 7.6 6 2 6.2 5	8	5.1 6 6.0 8 6.3 1 6.3 1 6.3 1 6.4 6 6.0 9
	2224567890	1 5 2 6 2 1 2 3 7 1 2 3 4 4 4 4	20 21 11 11 4	1 7 3 6 2 1			14 8 20 23 27 13 12 4	8		15 81 81 87 13 13 14 4	8 21 26 13	:	L	1 6 3 5 2 1	4 3.0 0 6 8.3 3 5 1.4 0	(80	6.3 ! 8.6 (9.8) 1.0.5 (9.8) 1.5.5 (8.0)
	312 333 334 335 336 337 339 40	8 5 5 10 19 11 10 15 16	83338969 89698	Ì	1 2	1	8 5 5 1 0	5		8 5 5 1 1 1 1 1 3 6 1 7	8 5 10 17 11 10 13			22 22 9 5 16 4	3 5.1 1 2 9.8 4 1.3 3 7 5.0 4 3.8 7	7 7 10	10.57 15.33 10.47 5.93 6.41 6.57 6.41 8.97 9.03
	41 42 43 44 45 46 47	04	18 24 7 11	6			2 4 2 9 1 1	2		2 4 2 8 9	24			64	51.50		10,2 9,8 7,5 9,7
	45 46 47 48 49 50	20 11 22 15	17 11 16	5	1	1	6	1		19 11 21 15	19			4	31.75	15 10 13 12	9,1 2 10,1 3 9,4 5 7,2 6 9,5

For renter - occupied dwelling units and vacant nonseasonal not dilapidated units, for rent. For owner - occupied dwelling units and vacant nonseasonal not dilapidated units, for sale only.

Table 3.—CHARACTERISTICS OF HOUSING FOR CENSUS TRACTS, BY BLOCKS: 1950—Con.

		Al	l dwelling an	units by oo d tenure	cupancy		by co	velling ur ndition a ing facili	nd	Occ	upied dwel	ling uni	ts	Contra	et monthly rent ¹	Value ¹ of or unit st	ne-dwelling- ructures
Census tract	Block	Total	Owner occupied	Renter occupied	Vacant non- seasonal not dilap., for rent or sale	Other vacant and non- resident	Number reporting	No private bath or dilap.	No running water or dilap.	Total	Persons roon Number reporting		Occupied by non- white	Number reporting	Average monthly rent (dollars)	Number reporting	Average yalue (dollars)
11	1234567890	1912836514 1114	8789531963 1963	4223384551	1	2 1	139 1128 136 1151	8		1902815414	1902815414			4813384641	21.25 76.66 21.62 44.50 60.00	5587536742	6.1 0 0 9.6 0 0 8.1 2 5 6.3 0 0 4.6 6 6 6.9 0 4 7.8 5 0 1 1.3 3 3
	1234567890 6666666667	14 14 13 13 14 17 12 12	12011167199	1222		1	144 113 113 177 111			1111111 1111	11234772 11111 11111 1101			1 1 2 1 1 2 3	36.09	11 12 8 10 11 47 11 8	10,772 10,630 17,000 12,707 9,50 11,85 10,90 8,12 11,76
	71237745677890	1235887 1887 163153	11051660222 11660222	1 3 7 2 6 1 2	1 1		113588763553	3		11 1 1 1 1 1 1 1 1 1 1 1 1 1 1 1 1 1 1	1258866343 11358866343	1		12 62 6121	41.66 37.00	100595 167202 102	13.4000 10.6000 10.6000 6.6935 5.7488 7.458 7.458 9.841
	8123488345688901	134 104 136 147 177 16	11 13 13 13 6 8 11 13	2 1 1 1 5 5 4 7	1 1 1		13 14 10 14 13 6 14 17 17 16	1	1	13 14 14 13 6 13 16 17	13			1 1 1 6 6 4 7	4716 2783 3875 2485	11 11 11 11 11 11	1 0 5 5 0 0 0 0 0 0 0 0 0 0 0 0 0 0 0 0
	999999999991001	151 255 114 115 115 116 113	10	47474	1 1		15 115 15 15 14 10 112 112	3 3 1 1		15 11 25 15 14 15 10 22 15	14			1 2 2 3 6 4 6 4 1	3 4.0 0 3 5.6 6 4 4.7 5 3 5.0 0 4 8.8 3 4 5.0 0 3 8.6 6 3 9.5 0	979993411011	5,3,3,4,7,7,7,4,6,1,8,7,9,5,6,1,8,7,9,5,6,1,8,7,9,5,6,1,8,7,9,5,6,0,8,5,6,8,5,6,8,5,6,8,5,6,8,5,6,8,5,6,8,5,6,8,5,6,8,5,6,8,5,6,8,5,6,8,5,6,8,5,6,8,8,5,6,8,8,5,8,8,5,8,8,8,8
	103 104 105 106 107 109 1111	8 4 17 15	9 12 3 2 8 11	3 3 6 5 2 9 4		1	16 16 13 18 8 4 17 13 12 23	3 3 1	1	1 6 5 2 8 1 8 8 4 1 7 1 2 2 2 2 2 2 2 2 2 2 2 2 2 2 2 2 2	12 18 8 4 17 15	1		2246529422 1.2	4 2.5 0 6 2.5 0 4 7.0 0 3 1.6 6 2 6 2 5 4 3.9 1	11 3 2 7 9 5	5,98 5,68 5,68 5,76 6,14 7,640 5,40
	11 3 11 4 11 5 11 6 11 7 11 8 11 9 12 1 12 1	15 9 11 12 18 34 11	1 3 8 7 1 1 1 5 8	24 33 44 77 1.66	2 1 2 1 1	1	11	3 3 8 11	7	1 3 5 7 1 1 1 1 1 1 1 1 1 1 1 1 1 1 1 1 1 1	15 7 11 10 18 30 10		1	4 1 2 2 2 2 6 1 4 2 6 6	4 0.1 6 3 2.6 4	1 2 4 8 4 8 9 6	7.0.352 2.0.1.5 2.7.7.6 2.0.2.6 3.0.2.6 6.0.2.6
	123 125 125 126 127 128 130 131	1 4 1 9 6 1 6 1 1 2 7	1.0 1.5 8 8 5	1 8	3 3 3 3		10 14 19 66 16 11 27	1 1 2 4 4		10114	1 1 4 1 9 6 6 6 6 6 6 6 6 6 6 6 6 6 6 6 6 6 6		1	4 4 1 6 3 6 1 7	2 8.7 5 3 3.1 6 2 8.3 3 4 4.3 3 3 3.1 7 6 3.3 3	13 6 4 8 8 8	5.64 7.33 5.98 7.66 6.08 6.25 7.80 6.13
	133 134 135 136	13	5 5	1 4			1 4 1 2 5	1		1	3 1 3 3 1 3 5 6	5		1 3	1	1 4	6.28 7.33 6.00
12	1	. 16	1 1	1 1	3		1.6	5		1 0	5 16	5		2		1.3	6.93

¹For renter - occupied dwelling units and vacant nonseasonal not dilapidated units for rent.
²For owner - occupied dwelling units and vacant nonseasonal not dilapidated units for sale only.

Table 3.—CHARACTERISTICS OF HOUSING FOR CENSUS TRACTS, BY BLOCKS: 1950—Con.

		A	ll dwelling at	units by o	coupancy		by co	velling undition a ing facili	ınd	Ode	upied dwe	lling un	its	Contre	ct monthly rent [‡]	Value* of c	one-dwelling tructures
Census tract	Block	Total	Owner occupied	Renter occupied	Vacant non- seasonal not dilap., for rent or sale	and non-	Number reporting	No private bath or dilap.	No running water or dilap.	Total	Persons roor Number reporting	1,51 or more	Occupied by non- white	Number reporting	Average monthly rent (dollars)	Number reporting	Average value (dollara)
12	23 4 5 6 7 8 9 10 11	164 153 115 150 150 28	149 127 180 105 137 81	25251111231	1	1 1	11129115502	1 1		1112916492 11122116492	6448916498 111811 118	1		252511112	67.60 71.40	1 3 6 1 1 6 7 9 5 1 1 6 0 2 1 1 2 0	8.576 5.389 9.14 10.276 7.61 9.127 7.562
	12345671890	19 15 17 18 14 14	199 137 177 200 122 12	2 1 2 1 2 2	3 1		1 9 9 1 4 1 7 1 8 2 4 1 4 1 3	1 1 1		199 157 1823 114	199 157 188 133 14	8		2 1 1 2		19 13 16 17 20 11	954789 6687789 668849 668849 6553
	21 22345 2345 2367 2390 330	18 206 211 8 13 15 17 121 21	14 16330 179 137 174 20	3 421132 513		1 1	17 0618357911	1 2 1 5 1	1	17 05118257911	1 0518257911	1		5 52 ± 1.52 5 1 2	3 3.6 6 3 3.3 3 4 2.6 6 3 4.6 0	13 16307837730818	5.907 57.557 1.21.368 7.557 7.557 5.076 5.076 64.09
	32 33 34 35 36 37 38 39 40	1566119 11911111111111111111111111111111	105 114 115 117 126 7	1 22223554	1		116618921111	1 1 1 2		11161798511	111211111111111	1.		1 22225554	47.33 30.66 56.60 22.50	95 117 115 116 116 1146	6.743 5.877 7.019 5.14.3 5.14.3 7.65
	2345578901 4445551	170 120 111 17 180 17 162	15 10 10 15 17 18 16 10	11 4 2 11 1 2	1	1 1 1 1	179 110 117 118 207 116 112	1 1 1 1 1	1 1 1	1111779742	1690117797117	1	· -	1 1 2 2 2 2 2 2 2 2 2 2 2 2 2 2 2 2 2 2	53.75	15 10 7 13 15 14 10	5771 671 671 671 671 671 671 671 671 671
	55545555555555555555555555555555555555	164 117 119 115 228 117 117	16 107 16 10 14 18 15 17	4 2 4 1 4 3	1	1	11179452877	1	1.	111784 11528 116	1117845287116	1		3 4 1 4 3	31.85 48.33 45.25 43.75 34.33	16 10 16 10 14 17 14 17	6530571 653057 6763357 6763457 8759
	5456789012 667777	2017444711111111111111111111111111111111	18 17 13 13 13 12 19 16 11	34	1 1 2 1	2	3174571582 11111111111111111111111111111111111	1 1 1	1	18 27 13 13 13 14 18 11	18 20 13 13 13 13 14 18 11	1		1111221	25.00 56.25	14 16 13 13 12 12 13 15 9	9.1.6 87.5 9.20 7.70 9.1.1 7.70
	734 775 776 777 789 811 82	59 19 15 19 11 11 11 11 12 13 14 14 14 14 14 14 14 14 14 14 14 14 14	18 137 137 137 138 149 149 149	2 1 1 1 1 1 1 1 2 2	122 111	1 1 1 2	1855946520 11112212	3	1.	19537443339 11113339	19537443339	1 2		1111 11312	5 4.0 0	2 18 12 17 13 13 19 13	8,344 9,237 7,271 7,72 7,73 7,73 7,73
	83 84 85 86 87 88	19 22 15 15 20 9	16 21 13 10 18 8	3 1 4 3 1	1	1 1	18 22 13 15 30 9	1 2		19 21 14 14 20 9	19 31 11 14 20 14	1		3 4 1 1	4 0.0 0 3 3.7 5	15 20 11 9 17 8	6.76 7.24 7.50 6.34 6.44 7.26 8.75

For renter - occupied dwelling units and vacant nonseasonal not dilapidated units for rent. For owner - occupied dwelling units and vacant nonseasonal not dilapidated units for sale only.

Table 3.—CHARACTERISTICS OF HOUSING FOR CENSUS TRACTS, BY BLOCKS: 1950—Con.

	·	Al	l dwelling an	units by oo d tenure	cupancy		by co	velling un ndition a ing facili	nd l	Occ	upied dwel	ling uni	ts	Contra	et monthly cent ¹	Value* of o unit st	no-dwelling tructures
Census tract	Block	Total	Owner occupied	Renter occupied	Vacant non- seasonal not dilap., for rent or sale	non-	Number reporting	No private bath or dilap.	No running water or dilap.	Total	Persons room Number reporting		Occupied by non- white	Number reporting	Average monthly rent (dollars)	Number reporting	Average value (dollars)
13	99999999999	136 136 138 105 1105 1205	126 168 1064 155 1192	1 3 2 1 1 2	1	1	1 3 5 9 1 3 8 4 0 1 1 5 1 8 5 1 5			1368 1384 105 11504	13 168 138 10 155 2011	1 2 8		1 12 1 2		10 15 7 10 63 9 14 17	7,72 6,40 5,35 6,16 6,67 7,27 6,26 6,26
	100123456710071009	178 1137 119 219 223 231	111211211111111111111111111111111111111	1113365374	1	1	111279912220	1 1 3 1 3	1 1 1	177378812221	7686871180	1		1 13 3 63 3 7 4	5.006 4.8.666 2.7.666 5.7.63.0 4.2.0	116024 11384 11111 117	5.8 6 5.1 5 5.9 5 6.4 7 5.8 3 7.6 3 6.8 3 6.8 3
•	11113456789	2040627810 21122	19948595709 1111212121	. 1 1 3 1 . 1 1	1.	1 1	2030627719 211219	3 2 3 2	1 3 2	2049626710	21049 21062 216610			1 1 2 1 1 1 1 1		7727595679 1111111111	7.5.7.4.3.6.7.3.6.7.6.6.7.3.7.3.6.8.6.6.9.8.6.9.9.8.6.9.8.6.9.9.9.9
ı	1223456789 11223456789	299 200 238 285 255	162 188 182 70 25 17	6682512312	1	1.	2900882758 211223	2 1	1.	22 18 20 20 37 8 28 28 14	28 180 207 28 28 28 119	1 1		56214112 2	1 8.8 0 3 1.0 0	15178158236 12171111111111111111111111111111111111	7.46 5.91 7.15 6.38 6.14 5.56
	1333 1333 1333 1335 1336 1339	290 256 205 205 205 205 205 205 205 205 205 205	17 16	5 98898 6	1 1 1	1. 1. 1.	200 200 200 15	5	1	29 10 34 5 19 19	28 124 199 113 24	1		5 92226	5 4.0 0 3 2.2 2 3 6.0 0	20 13 17 15 15 15	6.1 5.6 6.9 7.0 6.4 7.4 5.8
	1412 1442 1445 1445 1447 1447	2016 2016 2016 2017 2017 2017 2017	17 18 23 7 19 20 21 21 21	333 43158		3	20 21 26 7 23 23 23 28 13	. 1		201 201 201 201 201 201 201 201 201 201	267333368 2233368	1		553 552	6 3.3 3 5 7.3 3 4 5.3 3 4 2.6 6 2 9 3 3	1762 276 192 216 216	6.5 7.4 7.9 9.5 6.8 6.3 6.5 7.9
	0123567890	11 236 37 35 12 41	2 6 3 5 10 2	S	3 3	1 1 1	2 3 2 6 3 7	6		10 21 24 27 30 12 4	2 4 2 7 2 8 5 1 2	3	2	128814422	2 8.1 2 3 8.7 5	6 17 14 26 21 5 10 2	6.4 6.1 5.7 5.5 5.5 7.0
	126671235671277777777777777777777777777777777777	8 11 14 33 33 8 36 16	23 22 5 1	2 1 3		1.	8 43 33 8 3 1 6			7 4 3 2 3 8 3 1, 6	4 3 2 3 8	i		3 2 2 2 2 3	6 0.0 0	3 23 23 25 13	5.0 5.5 5.9 4.8
	178 179 180 181 184 186	1 4 8 1 2 2 0 1 0 6 7	18	3	1		1 4 8 1 2 1 9 1 0	1		1 4 7 1 2 2 0 9	1 4 7 1 2 2 0 9		1	1. 4 2. 2. 2.		12 4 8 18 6 6 5	5.6 5.0 4.6 7.3 3.5 3.9

For renter - occupied dwelling units and vacant nonseasonal not dilapidated units for rent. For owner - occupied dwelling units and vacant nonseasonal not dilapidated units for sale only.

Table 3.—CHARACTERISTICS OF HOUSING FOR CENSUS TRACTS, BY BLOCKS: 1950—Con.

		Al	l dwelling an	units by oc d tenure	cupancy		by co	relling ur adition a ing facili	nd	Occ	cupied dwel	lling uni	its		et monthly rent ⁱ	Value ¹ of o unit st	ne-dwelling ructures
Census tract	Block	Total	Owner occupied	Renter occupied	Vacant non- seasonal not dilap., for rent or sale	Other vacant and non- resident	Number reporting	No private bath or dilap.	No running water or dilap.	Total	Persons room Number reporting		Occupied by non- white	Number reporting	Average monthly rent (dollars)	Number reporting	Averago value (dollars)
12	187 189 192 198	8 12 2 18	6 5 9	1 7 9		1	12 18	1	1.	7 12 18	7 12 18	1	,	7 8	31.00	6 2 9	5.00
13	1 2 3 4 5 6 7 8 9	597 1422 159 1116	463548 1111 1105	5411511111	1 2	1.	59742594116	1 1 2 2	1 1 1 1	5874059 1259 116	5874059316	1 1		3511611111	3 5.0 0 2 3.8 0 5 0.0 0	3 4 12 14 14 17 11 9 5	7.50 7.70 6.44 7.65 5.98 5.30
	134 1145 117 1189 204	18 16 18 130 111 9 1435	15 147 17 19 11 97 34	7 1	1 1	1	1861183097325	1 1 1	1 2	1867 172 19 119 1435	18 167 18 19 19 19 135			3 R 1 7 1	37.66 50.42	14 14 17 12 9 10 9 6	5.3° 6.95 7.57 6.99 5.8° 4.77 5.11 7.7°
	88888901834 888333333	8 7 21 14 6 3 110 12	6606963090 1090	1 1 1 2	1	1.	87 21 8 14 63 110 12	22 3	1	77 21 13 13 13 19 12	7718363192	1.		1 1 2	39.50	6 20 8 8 6 3 10 10	756555575170 5655556765
	35 36 37 38 40 48 49 50	14 17 12 604 11 88	14 15 12 3 4 11 7	3 586 1	1	13	14 17 12 591 11 8	1 1 4	23	14 17 12 590 118	14 17 12 4 568 11 8	105		2 585 1	30.56	14 112 133 1178	613.65.2 685.2 762.6
1	512 55 55 55 55	23 21 13	11 21 20 12	1 1	1 1 1		16 23 21 13	1	1	15 22 20 13	15 22 20	1		1 1	28,50	11 21 21 12	6.0 7.9 7.6 7.2
	56 57 58 59 61 72	1 21 12 17 13 13	16 10 12 13	а	1 1	s	21 12 17 13	3	а	20 12 14 13	1 4 1 3	1	1	4 2 3	6 6.2 5 8 3.3 3	17 10 12 13	7 .6 4.1 8.1 7.9 4.7
	734 775 776 777 78 790 812	1221010111121111211	107778815589	253242213	2	1	11		1 1 1	1 3 1 2 1 0 1 0 1 9 1 0 1 1 1 1 1 2 1 1	122110011011111111111111111111111111111	3		25522522121	2 4,4 0 2 9,3 3 5 4.6 6	. 7	5.1 6.4 7.3 5.4 6.6 5.6 4.7 4.7 4.5
	88456734568	6989393336	3 6 8 7 3	33 22 7			6 8 8 9 2 3 3 3 3 3 4	1 1 1 1	1	6 9 8 9 3 3 3 3	9 8 9 3 9 3 3	,	1	3 2 2 6	7 6.6 6	6 8 7 1	5,6 4,4 5,3 5,3 2,8 3,5 5,4
•	99 1001 102 103 1005 1005	18 111 24 12 21 10 14 10	157 177 207 1077	3363 134 222	1		1.6			103212104996	180 22 131 110 110 199			3 3 7 3 1 3 4 2 2 1	3 6.1.4 3 0.0 0 3 5.0 0 4 1.7 5	20	54,8 6,8 7,2 6,1 4,4 5,1
	108	14	12	1	1		14		-	14	1	1.	-	2	}	1,1	6.4

For renter - occupied dwelling units and vacant nonseasonal not dilapidated units, for rent.
For owner - occupied dwelling units and vacant nonseasonal not dilapidated units, for sale only.

Table 3.—CHARACTERISTICS OF HOUSING FOR CENSUS TRACTS BY BLOCKS: 1950—Con.

	L	able 3	-CHAR	CACTE	RISTIC	S OF				CENSU	S TRA	CTS,	BY BI	LOCKS:	1950 – Co	n.	
		A	ll dwelling ar	units by o	cupancy		All dy by co plumb	velling u ndition a ing facil	nits ind itles	Oco	upied dwe	ling un	its	Contra	et monthly rent ¹	Value ² of o unit s	ne-dwelling - tructures
Census tract	Block	Total	Owner occupied	Renter occupied	Vacant non- seasonal not dilap., for rent or sale	and non-	Number reporting	No private bath or dilap.	No running water or dilap.	Total	Persons room Number reporting	1.51 or more	Occupied by non- white	reporting	Average monthly rent (dollars)	Number reporting	Average value (dollars)
13	110 1113 1114 1116 1117 120 121	10 19 16 19 7 2	17 14 18 35	11111	1	1	109 1196 137	1	.	100 1159 1937	10 18 15 19 7	1		1121 2		8 17 13 17 3 5	5.4 5 0 5.4 7 6 4.0 2 3 3.6 6 6 3.8 0 0
.*	133	18 17	11 16	6 1	1		18 16	1		17 17	17 17	1		6 1	4 3.3 3	10 15	5.1 0 0 5.9 4 6
	122789012	24 26 9 5 6 11 11 7	21 16 7 5 6 10 10	2 1	1		2459561117	8	1 1	24 25 56 10 11 7	24 25 9 5 6 10 11	4		2 2	3 0.7 5	20 15 7 5 6 11 10	6.845 7.420 6.457 8.200 7.783 7.890 7.757
	133 134 135	21	16 20	2 4		1	21	1	1	20 24	20	1		2	41.25	18 19	7,494 7,089
	1359 1340 1442 1443 1445 1146	14 10 11 20 5 18 10 8	13 9 10 18 5 4 14 9	41111	1 1		14 10 11 20 5 18 10 8	1	1	14 10 11 19 18 18 18	24 14 10 11 19 4 18 10 8	1		1 1 1 3	5 6 6 6	13 7 16 5 4 13	7.1 7 6 5.3 0 0 0 5.9 0 0 5.9 7 5 4.5 4 4
	147	в	6 9			2	8 9			6 9	6 9			. 1.		6 9	4.950 7.533 7.277
	149 150 153 153 155 155 156	9 2 2 3 1 9 8 9 8 9 3	17 18 6 7 9	1 1 3 1		1	18 19 9 8 9	1 1	1.	18 19 8 8	18 19 8 8 9			111111		16 16 5 6 9	5,300 10,062 4,200 7,216 5,111
	157 1612 163 1664 1665 1667 167 170	11 14 9 9 7 3 3 7	897 85 22 7	3881111111	1	3	11 34 9 7 3 3	1	1	111 99 6337	111 39 96 337	1	1	22211		7 2 8 6 8 3 2 7	4.857 6.350 6.316 7.062 5.000
	171 172 173 174 175 176 177 178 179 180	123221122	2	1			3	•		3	3			1.	•	3	
	181 183 1846 187 189 190 191 193	7551535694	645 5334 72	2 1 2 2 2		1	755 535694	1 1 2 1	1 2 1	745 575594	745 535594	2		1122		5 4 4 5 5 3 7 2	4.780 3.950 4.000 4.663 5.285 5.28
14	1 4 5 6 9	4 4 22 16 5	4 3 17 15 4	1 3 1 1		8	4 3 22 15 5	1 2		20 16 5	4 20 16 5	. 2	1	1 3 1 1	4 2.6 6	4 2 16 14 4	3,500 5,337 3,414 3,525
•	11 12 13 14	3 6 7	3 4 5	1	2	1	3 6 7	,		3 5 5	3 5 5		1	1 2		3 4 5	6.0 0 0 4.0 0 0
	15 16 17 19 20	2 9 5 5 11	7 4 5 10	2 1 1			9 5 5 11	1	1	9 5 5 11	9 5 5 11			2 1		7 3 5 10	5.21.4 7.33.3 5.60.0 4.03.0

For renter - occupied dwelling units and vacant nonseasonal not dilapidated units for rent. For owner - occupied dwelling units and vacant nonseasonal not dilapidated units for sale only.

Table 3.—CHARACTERISTICS OF HOUSING FOR CENSUS TRACTS, BY BLOCKS: 1950—Con.

		Λ	li dwelling ar	unita by o	ccupancy		by eq	welling undition in ing facil	ind	Oo	cupied dwe	lling un	its	Contre	act monthly rent	Value of e	one-dwellir structures
Census tract	Block	Total	Owner occupied	Renter occupied	Vacant non- seasonal not dilap., for rent or sale	and	Number reporting	No privato bath or dilap.	No running water or dilap,	Total	Persons roos Number ' reporting	1,51 or more	Occupied by non- white	Number reporting	Average monthly rent (dollars)	Number reporting	Average value (dollars)
14	22 23 24 25	4522271	4 5				4 5			4 5	4 5					25	5,40
	26 27 28 29 30	1 11 3 8	10	1			1 1 3	1	1	113	1 1 3			1		10 3	3,83 6,75 6,00
`! !	33 33 35 36	56812	3 5 7	1 1 1	1	•	5 6 8			4 6 8	4 6 8			1 1 1		3 5 7	4 .3 3 5 .9 0 5 .0 8
	38 39 40 42 43	11 9 5 8	9 5 5	1	1	-	11 9 5	1		10 9 5	10 9 5			1		9 9 5	6,3 3 5,5 0 4,7 0
	4 4 4 5 4 6 4 8 4 9	3 1 4 1	3 4				3			3	3					3	6.1 c
	50 51 52 53 54	182442	6 3 3 3	1	1		. 7 4 4	3 3		7 3 4	7 3 4	1 2	,	1		5 4 2	3,2 (5,2 (
	55 57 58 59	1 11 3 1	7 3	4			113	æ	1	11	113	1		4	31.25	. 4	5.1 £
	63	5 3	3	1			5 3	3		5 3	5 3		1	. 1		a 3	4.6
15	35678234557	3 R 6 4 1 6	1 6 4 8 5 3 10 3 2	2 1 1 1 3 1	1	1	3 6 4 11 6 11 6 3	1	1	3 6 4 10 6 4 11 6 3	3 6 4 10 6 4 11 6 3	1		2 2 1 3 1	4 0.0 0	1 6 4 9 5 3 0 2	5.0 8 4.45 1 3.70 5.25 4.5
,	190 212 224 256 278	8227556768	6 85345757 15757	2 2 1 2 1 1		8 1	8 1 27 5 5 5 6 7 6 8	1	1	1 0 6 5 5 6 7 6 8	8 1065556768	1		2 1 1 2 1 1 1 1		6 7 4 3 4 1 5 7	4.0 5.2 5.3 5.3 5.3 5.4 4.9 0 4.4 0 0
	29 30 31 33	15 2 4 11	13 3 10	1 1 1		1	15			14	1.4			1		13	4.40 3.1.3
	37 38 39 42	1 4 7 1 2 7	3	4			11 4 7			11 4 7	11 4 7			4	3 0.0 0	10	5.8 0 3.9 0 5.6 6
	44	10	15	1 4		}	10			10	10			1	6 0.0 0	7 9 15	5.22 5.11
	45 467 489 501 53 53	12 13 6 7 20 4 1	911466123	3 2 1 1		14	121567704	311	1 1 3 2	13 6 7 6 1 4	12 13 6 7 6 16 4	1	1	3 1 3 1	7 0.0 0	9 11 4 6 6 12 2	5,27 5,20 4,50 4,50 5,58 5,87
	5 4 5 6 5 7	6 1 1	2	4		: , .	6	1		6	6			4	4 8.7 5	1	
	59 60 61 62	3 4 3 5 10	3 3 5 10	1			3 4 3 5 10			3 5 10	3 3 5 10			1		3 2 3 5 10	7.93 9,33 10.540 6.840

For renter - occupied dwelling units and vacant nonsessonal not dilapidated units for rent.

For owner - occupied dwelling units and vacant nonsessonal not dilapidated units for sale only.

Table 3.—CHARACTERISTICS OF HOUSING FOR CENSUS TRACTS, BY BLOCKS: 1950—Con.

		A	ll dwelling	units by o	cupancy		by co	velling undition a	nd	Occ	cupied dwel	ling uni	its	Contra	ct monthly rent ¹	Value of o	ne-dwellin g- tructures
Census tract	Block	Total	Owner occupied	Renter occupied	Vacant non- seasonal not dilap., for rent or sale	Other vacant and non- resident	Number reporting	No private bath or dilap.	No running water or dilap.	Total	Persons room Number reporting		Occupied by non- white	Number reporting	Average monthly rent (dollars)	Number reporting	Average value (dollars)
15	6655 6678 66777 777	70 1136 77 89 10	7934677957	1 1 1 2 3		1	7031167789710	1		70 135 77 89 70	70 10 13 15 77 89 70			1 1 1 2 2		7934677946	7,000 5,923 7,661 7,800 7,114 6,542 5,000 5,000
	73 775 775 778 778 812 82	30 930 456 7 9	37 8 10 12 12 13 6	3 1 3 1 8 3 3		1	3983045679	1	•	3093045 11111 1111	39930 1104 115669			3 1 3 1 2 3 1	4 2.6 6 3 4.0 0 7 5.0 0	3570920166	5,500 7,800 6,850 6,855 6,255 8,583 5,800 7,700 7,700
	83 85 87 90 91 93 93	13971 1332 13321	7 5 6	1	1.	1	13 8 7 13	3	3	1 3 8 7 1 2	13 8 7 12	1	1	1	26.56 33.00	7 5 6 11	7.071 8.100 7.416 3.709
	967 991 103 1045 106 107	1151231576	4 2 5 7 5	1 1 1			5 3 5 7 6	2	1	5 3 5 7 6	5 3 5 7 6			1		4 2 5 7 4	4.250 4.700 4.500 5.1.25
	1123 1134 1115 1116 1117 1118 1122	456 134 44 107	24 45 7 1 4 86	1 1 1 6 3	1	1.	356 1244 96	1		356 134 4	35 6 13 4 4 9			1 6 3	37.50 36.66	1314	4.000 6.500 4.250 6.700 3.785 5.050
	123	7	7 3	1 3	1	1	6	2		8 6	6			3	18.66	8	6.000
16	1234567801 2345678901 2345 11 1111122 2345	55 31 11 66 18 92 88 33 110 96 13 110 110 110 110 110 110 110 110 110	4 3 4 6 6 7 7 9 5 7 3 2 2 1 0 7 7 1 1 1 8 9 9 9 9 1 5 9 1 5 9	1 2 2 2 3 3 1 3 2 5 4 9 9	1	1 1 1	53 5 8 99 12 8 8 3 3 100 9 6 1127 1105 1100 1100 1100 1100 1100 1100 110	111111111111111111111111111111111111111	1 1 1	53 6 891 1 1883 20096 1128 11960	18 11 9 16	1		1 2 2 2 3 3 1 1 3 2 4 4 3 3 8 2 1 1 1 1 1	37.66 43.33 34.33 57.50 45.00 26.25	43 4 568 5773299777958 8849	47.5
	267 280 233 333 334	100 59 85 11 13	153 55 15 11 12 8	1 0 1 4			10059851 21 132	1 2 1		100 59 85 11 132	100 205 98 25 11 13			158339	2 5.6 0 2 9.6 6 2 6.0 0 4 6.4 4 3 5.2 5	9 15 3 4 5 15 11 12 7	5.220 3.830 3.830 4.000 5.200 7.1 7 2 6.71 4

¹For renter - occupied dwelling units and vacant nonseasonal not dilapidated units, for rent.
²For owner - occupied dwelling units and vacant nonseasonal not dilapidated units, for sale only.

Table 3.-CHARACTERISTICS OF HOUSING FOR CENSUS TRACTS, BY BLOCKS: 1950-Con.

~	: لـ 	able 3	-CHAR	ACTER	USTIC	SOF				CENSU	S TRA	CTS,	BY BI	LOCKS:	1950 – Co	n,	
		All	dwelling an	units by oc d tenure	cupancy		All dv by co plumb	elling ur edition a ing facili	nits nd ties	Occ	upied dwel	ling uni	ts	Contra	et monthly ent ¹	Value ² of or unit st	ne-dwelling- ructures
Census tract	Block	Total	Owner occupied	Renter occupied	Vacant non- seasonal not dilap., for rent or sale	Other vacant and non- resident	Number reporting	No private bath or dilap,	No running water or dilap	Total	Persons roon Number reporting		Occupied by non- white	Number reporting	Average monthly rent (dollars)	Number reporting	Averago value (dollars)
16	55678901235353544434444444444444444444444444444	1769 14608 1108 120	94940072 11072 1115	62 6 1425	1	1	1 7 6 9 4 4 6 0 8 7 1 1 0 2 2 0	1		156 94 146 110 1086 20	1.559 1.160 1.160 1.200	1		70 6 1na5	31.85 41.66 36.66 41.00	7 4 9 14 10 9 7 8 17	6,57 7,55 6,53 5,55 6,58 7,76 9,06 7,05 7,83
	467890122345 5555555555555555555555555555555555	2194 1167 1186 1173 1173	1 1 1 1 1 1 1 1 1 1 1 1 1 1 1 1 1 1 1	7582343456 2456	1 1 2 1	1	2 1 4 6 7 8 6 6 7 3 1 1	3 1 3	1	2 111111311	2093668 1168 11447 112	1		8582244455 2	4 1.0 0 3 6.6 2 3 8.2 5 3 5.7 0 3 7.6 0 3 7.4 0	12 4 5 12 13 13 10 11	9.1 0 7.186 7.80 6.89 6.34 5.37 4.56 5.11
	5578901235666666666666666666666666666666666666	89 123 117 117 116 116	56398011543 111543	83 3476317	1 1 1 1		893 1177 11661	3		7978877850	793221277750	1 1		35763a7	4 6.66 3 3.3 3 4 2.3 3 3 0.00 5 0.00 3 5.8 3 4 5.0 0	55 1 8 8 5 9 13 10	5.1.0 4.1.4 5.1.8 6.66 7.00 5.7.5 6.1.5 5.06
	667 68 69 70 71 73 74	18823924895	7893665797	100102	1 2	1	18803924795 224795	6 9 2 7 4		178139 2148 2148 1175	17793 1 3914 1771 15	1		8 10 2 3 4 9 11 9	37.25 32.00 40.00 47.77 41.63 43.11 33.57	5 15 18 3 5 13 10 4 7	6,0,61 7,6,41 7,6,5,2,6,5,0 8,0,5,0,8,0 1,6,6,5,0 1,6,6,6,0
	7677890128838888888888888888888888888888888888	22 12 15 11 11 11 11 11 11 12 11	110 100 97 14 105 10	1 1 2 4 8 1 2 8 7 1 9 5 9	1 1	1 1 2 2	312599 11310 11110 20	5 4 1 1 6 2 2	4 2 1 2 2 1 2 2 2	222477991909	22 13 13 13 17 19 11 29 11 39	3.		1 1 2 4 6 2 8 7 8 5 8 1 5 8	37.90 42.50 41.50 33.58 20.37 37.88 29.94 36.60 33.37	98976 2738	9.1.2 10.2 6,3 5,3 5,3 5,3 5,8 5,8
	867890123 999999999999999999999999999999999999	11121583 100 130	6975959 15959 119663	5946684237	1 1 1 1	1.	14 18 12 21 16 23 10 30 10	2 4		13 18 11 215 27 33 89 30	13 161 115 27 27 28 90	1	s	1 4 1 4 7	4 3.2 5 3 9.6 4 5 6.6 6 5 1 4.4 0 3 7.5 7 5 3.5 0 4 8.7 5 4 7.8 5	14 10 17 5	77.4 88.7 10.2 56.6 1.6 6.8 1.6
,	97890123 10023 1005	26 15 10 22 20 37 13 28	166 46 111 111 77 104	1044 23 3119 100 893 22	5 1 1 2	1	2556022005536 122005536	12 1	а	2 6 1 0 6 9 2 2 0 9 1 3 6 3 6 1 8 6	10 69 22 19 19			33 11 19 99 82 30 83	3 9.2 8 4 3.3 7 4 1.6 6 3 8.7 2 4 9.2 8 4 1.3 4 2 3.3 3 3 2.8 3	54486622	6.4 7.0 7.4 1.1.8 7.8 8.7 6.0 9.1.5
	106 107 108 109 111 1113 1114 115	173100 100 1140 1158 1100	4 4 6 8 10 7 8 13 16 8	1394424424111231	1 3	1 2 1	15 28 18	1 2 9		130011001100110011001100110011001100110	130 100 14 18 18		1 1	1 3 8 4 2 4 3 5 1 3	5 0.0 0 4 7.5 0 4 2.8 0 3 4.0 7	3 5 6 7 6 4	6.5 11.0 12.3 7.3 6.8 8.7 9.5
	1120 1221 1223 1233 1244 125	15 14 17 9 15 16	8 4 11 9 10 12 8	7 1.0 5 4 2	1		15 14 17 9 15 16			1 5 1 4 1 6 9 1 5 1 6	14 16 9 15	5	2	7 10 6 4 4 2	5 2.5 0 4 7.6 6 4 5.0 0 5 4.2 5	3 9 8 9 10 8	10.0 8.8 9.7 11.5 9.1 8.8 9.5

For renter - occupied dwelling units and vacant nonseasonal not dilapidated units for rent.
For owner - occupied dwelling units and vacant nonseasonal not dilapidated units, for sale only.

Table 3.—CHARACTERISTICS OF HOUSING FOR CENSUS TRACTS, BY BLOCKS: 1950—Con.

			Al	ll dwelling ar	units by o	cupancy		by co	welling us indition a ing facili	nd	Occ	cupied dwe	lling un	ita		et monthly rent ¹		ne-dwelling- tructures
	Census tract	Block	Total	Owner occupied	Renter occupied	Vacant non- seasonal not dilap., for rent or sale	Other vacant and non- resident	Number reporting	No private bath or dilap,	No running water or dilap.	Total	Persons roor Number reporting		Occupied by non- white	Number reporting	Average monthly rent (dollars)	Number reporting	Average value (dollars)
	16	112290 12223 1233 1333 1333 1133 1133	273 177 127 128 148 1183 113	12295756289	141 182 174 854 4	1 1	1.	81177494833 11111	1 6 4 1 2		83377 1174 94 11783	23777394 117294 11723	1	1	11082648634	50.340 50.340 53.366 49.325 49.275 25.660 27.75 25.75 25.75 25.75	7 53645859	7.2 1 4 9.3000 5.2000 1.3.750 6.930 6.930 8.000
•	•	137 1339 1441 1445 1446 147	18 16 12 5 11 9 7	8 7 10 3 5 4 2 9	4.9.2.R 6.5.4.4		1	12625 11963	1 2 2		126 128 125 119 6	11 15 12 5 11 9 6	1		4922. 6534	4 2.7 5 3 9.1 1 4 2.1 6 3 7.8 0 4 2.6 6 5 2.5 0	8 4 9 2 4 3 1 8	9.0 0 0 8.0 0 0 10.8 7 7 17.2 5 0 11.6 6
		1 4 4 9 0 1 1 2 5 5 6 7 8 9 1 1 5 5 5 7 8 9 1 1 5 5 5 7 8 9	11 8 19 15 4 17 7 3 13	9 75881312 2 8	1 134 23 106 1	1 3.	1	11 89 195 44 1773 3	9 1 1	1	10 8 18 18 4 4 13 7 3	10 8 18 12 4 4 13 7 3	1	1	1 11 62. 3 14 6	26.81 40.50 25.00 30.50 31.16	7 7 8 8 2 1 1	10.428 8.000 13.375
		160 161 162 163 167 168 169 178	11 21 11 11 11 15 67 2	5 5 2 11 10 4 2 7	15 4 8 2 11 4		1	21 9 11 13 10 5 6	2	а	21 9 103 131 5 6 7	21 9 10 13 10 5 6			154 82 114	4 7.7 3 2 8.5 0 5 8.0 0 5 5.5 0	55219427	11.50 (10.20 (11.54 ! 6.68 ! 7.75 (
		179 181 182 185 186	9 2 3 13 11	1 4	4 23 9 7	3	1	9 13 11	4 23 6	1 2	8 13 7	8 13 7	1	1.	5 2 9 6	2 0.8 0 4 2.5 5 3 7.5 0	. 2 1 4	3.62
	17	1234556789910	306 111 1 8 9 126 1 9 1 15 1 2	61545 66663	3 1 4 6 3 4 5 0 3 9 7	2 1	1	861179 1149 1151	5 3	1	27 15 11 79 12 16 15 10	27 14 11 79 12 16 9 15	1 1		22363 1466187	41.63 51.66 47.50 30.33 27.50 49.66 41.62 37.57	5758545564	7.020 7.21 6.40 4.060 5.740 8.100
		112 123 146 177 18 190 21	20314 28 35 18 2038	2 1129 2 2 14 165 2	17 20 28 18 13 33 4 18	1	1 1 1	80 333 1147 273 48 18 19	1. 4 3 5 1.		19 31 14 27 35 17 23 6	17 30 14 27 3 17 19 18	1		16 20 28 18 13 33 4	4 0.0 6 4 0.7 0 3 4.1 1 2 1.6 6 4 8.3 3 3 6.7 5 3 9.5 0 5 0.8 0	50 10 2 130 103 1	8.000 5.400 5.57 6.46 8.100 6.16
		22 234 245 226 227 229 331	170 123 133 133 221 229 38	4' 8 5 6 6 5 4 8	1 02 66 35 57 87 24	2	1 1 2 ,	170 123 133 133 133 281 283	9 3 1 7 9		14 10 11 13 11 13 29 38	13 9 11 3 11 13 21 27 38		1	9255575575111	3 3.7 7 3 4.60 4 0.33 4 3.60 3 2.57 3 5.86 3 9.86 3 4.90	464 34324	9,033 6,83 5,75 6,13 5,14 5,157
		33 334 336 336 337 339 40	24 51 28 24 20 12 21 21 21	3 2 13	16 38 17 16 15 10 47	1	3 2 1 3 2	299 274 201 127 100	1 4 2 4 7 3 4 11	2 2 3 4	21 49 28 24 19 18 12 16 4	21874 224 118 1162	1		16 37 14 15 7 15 10 44	4 2.18 3 7.94 4 6.50 3 0.53 3 12.3 3 4.40 3 6.25 4 2.5	4 5 6 9 2	50058 8438 3778 5741

For renter - occupied dwelling units and vacant nonseasonal not dilapidated units for rent. For owner - occupied dwelling units and vacant nonseasonal not dilapidated units for sale only.

Table 3.—CHARACTERISTICS OF HOUSING FOR CENSUS TRACTS, BY BLOCKS: 1950—Con.

		All	l dwelling t	unita by oc d tenure	cupancy		by con	elling un dition a ing facili	nd	Oca	upied dwel	ling uni	ta		et monthly rent ⁱ		ne-dwelling- tructures
Census tract	Block	Total	Owner occupied	Renter occupied	Vacant non- seasonal not dilap., for rent or sale	Other vacant and non- resident		No private bath or dilap.	No running water or dilap.	Total	Persons room Number reporting		Occupied by non- white	Number reporting	Average monthly rent (dollars)	Number reporting	Average Value (dollars)
1.7	4 4 4 5 4 6 4 7 4 8	423 45 15 11	10 17 13	3 8 8 8 8 8 8 8 8 8 8 8 8 8 8 8 8 8 8 8	1	1 1	4023146 256	1,2	3.	4223957 55	42 355	1.	1	3713 2212 412	42.59 46.81 33.00 40.59 37.04	3 6 13 11	5.1.6.6 4.58.3 4.1.1.5 5.35.4
	49 50 51 52 53	15 53 80 17	1 12 12 4 7	13 37 16 10		1 4	563 15 468 17	1 13 5 3	1.	3 14 49 20 17	14 46 20 17	1		3 3 1 6 1 0	36.66 35.87 40.18 33.30	9 3 2	3,94 4 4,60 0
	5555556666	612633304 113304 244	4 8 5 4 15 1	4 B 3 9 9 3 4 3 2 2 5 5 5 5 5 5 6 6 6 6 6 6 6 6 6 6 6 6	8	1 1 3	6115750 11120 2434	41	1	511433948 1 1 2 8	5114 1133 1143 1143 1143 1143 1143	1.	3	5 0 2 9 9 3 4 3 3 3 1 5	3 3.0 4 2 7.5 5 3 3.1 1 3 6.6 6 2 6.0 3 4 8.0 0 3 3.7 3	2 7 3 4 13	4.61 4.55.50 (3.87) 4.60 '
	64 65 66 67 734 776 778	19 7 3 15 5 7 13	8 279234	11 5 3 8 4 9 3		3 1	19 7 3 18 4 7 13	5 12 12 4 3 11 1	1124261	19 73 184 733	18 7 3 12 4 7 13	2	1.	1 1 5 2 1 4 8 3	21.45 16.80 21.75 1100 15.33	7 138878	4.78 4.00 7 5.16
	8 3 8 8 8 9	3 9 9 6	8 3	3 4 8 4	в	1 3	39 90	27	1	3 3 6 8 7	3 6 8 4	1	1	31 83	27.96 23.75		
18	1234567890	86611294442716	7 13 10 10 12 12 9 16 11	77338882448314	8 1 1		756111941127115	4 B 6 22 3	1	8112743175	886111171441211715	2		783318824314	3 3.5 7 3 5.0 0 3 5.0 0 4 2.0 0 4 4.5 0 4 3.3 3 3 5.0 0	10 7 8 16	7.327 6.327 66.4.43 66.58 66.22 66.40 66.40
	1123 1123 1156 1169 1190	110 16 17 19 19 19 19 19 19 38	11 13 13 13 13 13 13 10 7 8	7 3 4 6 8 9 6 9		2 1	1067 1267 119 119	1 1 2	1	1067959377	17 19	:	1	734529690	4 9.5 7 3 7.6 6 5 0.0 0 3 9.6 0 4 2.3 3 5 5.7 7 4 4.6 5	11 12 10 10 7 6	6,65 6,45 6,45 5,15 7,342 7,15 6,67 6,43
	22345567690	.6 13 14 13 11 13 12 7 8	6	1 5 3 2 3 3	1 2		6 133 133 133 133 133 133 133 133 133 13	1.		63 133 13 111 112 7 8	13 13 13 11 11 18		1	5 5 2 3 2 2 2 2 2 2 2 5	3 6.6 0 4 9.3 3 3 2.0 0	11 6 9 9 7 9 3 4	5.70 5.58 7.33 7.164 5.76 4.66 7.50 7.00
	31 323 334 355 36 37 389 40	1 1 5	1 0 9 1 0 6 6 11 1 0 6	11199	1 2 2	1	1121112112	4 6 4 3 3 8		15	10455115		1 a	39 99 39 10 17	3 6.4 4 4 4.8 6 3 1.6 6 4 1.6 6 5 3.6 6 5 3.4 0 4 0.1 1	3 9 8 4 5 5 6	4.0.15.0.15.15.15.15.15.15.15.15.15.15.15.15.15.
v	4 3 4 4 4 4 5 4 6 4 6 4 7 4 8 4 9 5 0	3 0 2 3 1 6 1 7 1 0	1.0 1.3	2 0 1 0 3 3 3 3		3 4	3 (3 d) 1 d) 1 d) 1 d) 1 d)	7	1	2 6 1 9 1 6	19	i	1	20 11 6 4	4116	5 5 5 11	6.19
	51	7	2	11	:	3	- (7 2		15	7 7	7	1	5 1 1	21.4	5 5	4.50
	5 8 5 3 5 4	17	٠ ا	4 j	3			105) j	1.1	5 6		3	1 2	3	1 2	1

For renter - occupied dwelling units and vacant nonseasonal not dilapidated units, for rent.

Table 3.—CHARACTERISTICS OF HOUSING FOR CENSUS TRACTS BY BLOCKS: 1950—Con

		Al	ll dwelling an	units by oo d tenure	cupancy		All do	velling us ndition a ing facili	ni ts nd ties	Occ	upied dwe	ling uni	ta		et monthly rent ¹	Value* of o unit st	ne-dwelling ructures
Census tract	Block	Total	Owner occupied	Renter occupied	Vacant non- seasonal not dilap., for rent or sale	Other vacant and non- resident	Number reporting	No private bath or dilap.	No running water or dilap,	Total	Persons roor Number reporting		Occupied by non- white	Number reporting	Average monthly rent (dollars)	Number reporting	Average value (dollars)
1.8	5678901245 5555566666	28 169 1297 147 127 116	5685994337	291864058 214 258	2 3 1 2 1	1 2 3	859784786 122781216	32235	3 1 3	759353485 12251211	7593443 18851811 11	1 1 1	1	28 81 187 474 256	37.75 38128 231102 415.05 32023 5033	553367115	4.54 6.10 7.1.6 4.50 4.96 5.4.8 5.56 5.00
	66 67 68 69 70 71 72	12 17 52 28 21 18	7 11 24 13 10	5 4 26 14 9 6	1 1 1 1	1 1 2	12 17 50 27 20 18	3 1 7 18 6 6	1	1 2 1 5 5 7 1 9 1 5	125 159 27 15	1 1 2 1		5 30 14 9	41.40 41.66 33.85 35.92 38.33 42.16	6 9 19 6 5 6	5.08 4.55 4.64 4.28 5.70 5.25
	7 4 7 5 7 6	10 40	2 4 7	6 6 31	2		8 8 3 9	14	1	10 38	10 38			6 6 33	3 3.5 0 3 6.5 0 3 4.3 3	1 3 4	6.50 4.25
	7789 801 801 803 804 808 808	24 44 31 38 18 16 15 9	10 10 29 13 7 11 8 8	14 113 118 25 29 75 55	1 3 1 1	1 2	2334 4312 88 115 159	24 44 66 14 17 61 15 24	1	4421267557 2243331115	22421157557 11157	2 3 1 1 3	3	11237449753 6	37.07 31.75 31.84 37.16 39.58 30.44 41.71 33.60 41.87	7840 240 264 562	5.26 5.42 5.43 6.40 5.41 5.75 4.60
	890134567899999	47558 2715703	3 9 4 7 11 14 6 7 8 3	41 14 10 18 14 166 17 120	11122 13	1 1 2 1 2	48157614503 221	99 9586363	1 6 2 1	49,45508403 48,18855881	4944598408	1 1 1 1 1 1 1		41 149 163 166 182 10	96766667 967654780 96546780 965468555 968855 96885 968	2724896431	7.0 6.1 5.0 5.5 4.0 3.3
	100 101 102 103 1005 1006 1007 1009	198622 33551 11087	6 5 4 1 4 8 7	1310133 133127 219	2 1 1 1	1 1 1 1 6	13355111987	20 21 47 10 7	1 6 46	133331087 1111 2	186 334 331 131 110 87	1 2 2 1 1		123 288 311 332 127 219	35.36 25.36 24.42 34.19 131.85 22.85	3 8 7 14	5.2 3.4 4.2 4.4 4.9
19	3 4 5 6 7 8 9 10 11 12	6 123 153 153 114 12 1211	6 111 116 8 8 100 100	123728 211	1 1 1		6 22 5 3 1 9 2 1 1	1 2	1	6 23 4 3 1 1 1 1 1 1 1 1 1 1 1 1 1 1 1 1 1	6 23 4 4 1 2 0 8 2 1 1 1	1 1	1	123 4 6 8 8 1 1 1	51.25 41.33	6 119 10 7 8 9 10 8	3 24 8 8 4 0 4 5 8 5 8 6 8 5 4 6 5 4 6 5 4
	13 14 15 17	1 4 9 8 1	1 1 7 3	1 5	1		1 4 9 8	2		1 3 8 8	1 3 8 8			2 1 5	4 5.0 0	10 7 3	7.3 5.1 5.3
	18 19 20 21	27 25 23	21 23 21	6 2			27 25			27 25	27 25			8	41.66	21	7.0
	22	10	5	5			10	3		10	10			4	4 6,25	18	13.5
	24 25 26 27 30	16 44 26 34	13 15 20 26	2 6 5 8	3	1 1	16 42 86 34	5		1 5 4 1 2 5 3 4	15 39 25 33	5	1	27 5 8	51.33 33.60 31.25	12 11 19 22	7,0 7,0 7,0 6,6
	31 32 34 35 36	11 14 33 31 14	9 26 26 11	2 4 7 4 3	1 1		- 11 14 32 31 14	8	1	11 13 33 30 14	11 13 32 30 14			1 5 6 2 3	37.40 48.50 51.66	7 7 26 25 10	5.3 5.4 7.2 6.0 5.9
	37 38 39 40 41	32 17 2 11 16	25 13 9 12	6 4 2 4	1		32 17 11 15	3		31 17 11 16	31 17 11 16			6 4 1 3	3 4.66 4 7.25 6 3.66	22	6.8 9.1 12.3 8.5

For renter - occupied dwelling units and vacant nonseasonal not dilapidated units for rent.

For owner - occupied dwelling units and vacant nonseasonal not dilapidated units, for sale only.

Table 3.—CHARACTERISTICS OF HOUSING FOR CENSUS TRACTS, BY BLOCKS: 1950—Con.

		1900 integral suppression (1)	elatina elatio esta di Megan		Miller Charge.	o Or		relling u		CENSU	OS IKA	.C19,	DI BI	1	1950 – Co	T	
•		AI		units by oc d tenure	cupancy		by con	ndition s ing facil	nd .	Oc	cupied dwe		its		et monthly rent ¹		ne-dwelling- ructures
Census tract	Block	Total	Owner accupied	Renter occupied	Vacant non- seasonal not dilap., for rent or sale	Other vacant and non- resident	Number reporting	No private bath or dilap.	No running water or dilap,	Total	Person roo Number reporting	1,51	Occupied by non- white	Number reporting	Average monthly rent (dollars)	Number reporting	Average value (dollars)
19	234567.	12 29 31 32 28	11 24 23 23 18	15867	2 3	1	12 29 31 32 38			1291 231 23 23 23 23	128 128 129 129 129 129 129 129 129 129 129 129			15689	38.40 44.16 53.87 38.66	10 21 18 20 16	9,350 7,190 5,894 5,825 4,950
	4 6 4 9 5 0 5 1	16 16 24 27	12 7 11	7 4 17 16		1	1 6 1 6 2 4 2 6	3 3	1	15 16 24 27	15 16 24 26			7 4 16 15	26.00 27.00 39.81 34.26	8 11 5 6	6,025 6,009 5,020 6,300
	8545678901 55555555566	27 304 216 116 28 7 32	245 258 258 259 253 214 277 22	35513401 101	1 1 1	1 2	279441565872 31165872	3 4 4 4 2 2 2	1	27 30 30 16 12 4 87 87	16 24 8			3 5 4 1 3 4 8 1	3 6.0 0 3 6.6 0 2 6.7 5 6 8.3 3 6 5.0 0 5 6.0 0	23 225 18 13 11 77 20	5,431 6,828 7,0638 110,083 12,184 9,485 6,205
	623 634 666 667 669 771	300 311 166 100 139 340	243696907235 1253	118	1 2 2	1.	35	8		2 E 2 E 2 E 2 E 2 E 2 E 2 E 2 E 2 E 2 E	26 30 16 16 17 18 38 33		1	5 6 4 6 9 1 5 1 1 9	4 2.3 3 3 3.8 0 3 2.2 7 4 0.8 8	21 25 7 6 8 9 24 20	6.518 5.238 4.891 6.6716 6.312 5.388 4.562 5.713
	723 7745 775 776 778 790 81	2 5 1 4 5 5 5 5 6 4 5 5 6 4 5 6 4 5 6 4 5 6 4 5 6 4 5 6 4 5 6 4 5 6 4 5 6 4 5 6 4 5 6 4 5 6 4 5 6 4 5 6 4 5 6 4 5 6 4 5 6 4 5 6 6 4 5 6 6 6 6	21 23 23 20 19 19	4 1 4 6 14 10 15 13	1 1 1 1 1 1 1		33	1 2 3 3 4 5 5 6 6 6 6 6 6 6 6 6 6 6 6 6 6 6 6 6	1	2122722222	1 1 2 2 2 2 2 2 2 2 2 2 2 2 2 2 2 2 2 2	3	1	3 1 3 1 3 1 3 1 6 1 4 1 1 8	3 6.6 6 3 9.4 0 3 9.3 0 3 3.6 6 3 7.3 0 3 2.9 1 3 6.5 0	12 20 22 16 18 7	6.723 11500 6.6159 5.762 5.000 6.1466 5.714 8.250
	833 833 855 867 889 991	4 3 5 5 3 1 1 2 7 8 4 1 5 2 1 6 4 1 6 1 6 1 6 1 6 1 6 1 6 1 6 1 6 1	1820 1820 1816 1816	2 3 2 2 3 2 3 3 3 4 4 8 7 7 7 5 5 6 7 7 8 5 7 7 7 8 5 7 7 7 8 7 7 7 7 7 7 7		L	4 5 5 1 5 5 5 5 5 5 5 5 5 5 5 5 5 5 5 5		5	3 2	1 3 8 2 8 3 1 3 3 2 1 3	41673125	1	1 1 2 3 3 3 3 3 3 3 3 3 3 3 3 3 3 3 3 3	2 3.20 4 1.1. 3 8.7. 3 4 0.3. 5 3 5.20 3 2.3.	16 17 19 4 14 3 21 18	6.07 5 6.100 5.98 8 8 5.97 5 5.100 8 4.100 8 4.4666 8 5.00
20	1 2 3	1 1	L	11	1	- 1	1 13		- 1	1 .		1 0	3		9 1.0	0 8	2,675
	1 2 1 2 1 2 1 2 1 2 1 2 1 2 1 2 1 2 1 2	1	1 3 5 1	6 1	1 :	1	1	3 1	2 1		7 3 6 1	7 3 6 4	1		2 1. 2	6 1 11 4	2.718
	145	5 5 5 3 4 7 7 3 4 1 1	1 1 1 1 1 1 1 1 1 1 1 1 1 1 1 1 1 1 1	1 4	5	1	5 5 3 4 7 7 3 3 4 1 4 2 7	5 3 2 2 5	9 4 8 7 6 4 6	5 4 0 3 8	3 8 5 4 6 5 5 6 7 7 3 7 3	2853447671	4 2 2 1 3	5 3 3 5 5 5 4 2 2 1 3 5	7 13.0	0 11 5 15 7 13 4 5 0 8 2 11	3.1 1 8 4.4 4 0 2.9 6 9 3.20 0 3.9 3 7 3.9 8 1 2.2 7 5 2.9 5 0
	a (a) 3) 3) 3) 3)	0 2 3 4 5 7 8	2617524364	13 2143	5 2 2 2 2 2 2 2 2 2 2 2 2 2 2 2 2 2 2 2	1	1. 3	6 75 4364	6 4 1 2 2 1	6 3 1	5 35 4354	5 35 4354			22 2 2 2 1 2		5,000 3 4 4 4.250
8 1	4	4	3	2	1			3			3	3	F		1		2

For renter - occupied dwelling units and vacant nonseasonal not dilapidated units, for rent.
For owner - occupied dwelling units and vacant nonseasonal not dilapidated units, for sale only.

Table 3.—CHARACTERISTICS OF HOUSING FOR CENSUS TRACTS, BY BLOCKS: 1950—Con.

		Al	l dwelling	units by o	ccupancy		by co	velling u ndition t ing facil	ınd	. 00	cupied dwe	lling un	its	Contra	ot monthly rent ⁱ	Value* of c	ne-dwellin tructures
Census tract	Block	Total	Owner occupied	Renter occupied	Vacant non- seasonal not dilap., for rent or sale	Other vacant and non- resident	Number reporting	No private bath or dilap.	No running water or dilap,	Total	Persons roor Number reporting	1,51 or more	Occupied by non- white	Number reporting	Average monthly rent (dollars)	Number reporting	Average value (dollars)
31	5678901234 11111	5357571522	332625 4	2 3 1 3 2 1			535756 5	1 1 1	1	535757 5	5 3 5 7 5 6 5	2 1 1		22 22 1		231514	5,50 3,40 3,95 4,87
ı	15790145789	1588134235	32 12 5 6 2 4 2 4	13338	•		1588 34 35	1 14 1	1	1588 34 35,	15 8 8 2 4 3	1		1338	9 0.0 0 2 3.3 3	23 55 23 4 23 4 24 4	4.92 5,20 4.37
	3345 335 335 335 335 3442	57614 1415354	35404 104 533	22221	1		57614 535		,	57614 14 534	57 61 14 53 4		1	\$281 8		25394 5333	4.70 6.66 4.60 4.80 5.60 3.86 4.1 6
	446890123555555555555555555555555555555555555	11464347173	4 8354235 61	1 1 1	1	1 1 1	11 46 42 47 63	1 2 1 3	1	11 4 6 4 8 4 6 6	11 4 6 4 2 4 6	1		3 1 1	4 2.0 0	3 8 2 4 4 2 3 5	5.1 6 4.9 2 3.7 0 4.6 2 3.8 2 6.4 6
	5 8 0 1 2 3 4 5 6 6 6 8 6 9 6 6 9	217724613223	12 3 2 18 6	1 8 14 1 5		1	217326 23 3	3 2 1 2 23	1 2	2 2073356 2336 233	20 17 3 21 6	1		1 8 13 1 4	3 3.0 0 3 8.4 6 5 3.7 5	8 1 1 1 6 2	5.4 6 6.7 5 8.5 0
	71 72 73 74 75 76 78 79	765111996	6 4 2 19 15	2 3 4 2		1	7 . 6 5 17 19	3		6 6 5 19 19	6 6 5 19			2 2 4	4 0.0 0	5 3 8 19	9.0 (1 0.1 a 6.3 c 6.3 c
***	8 23 4 8 8 8 9 9 9 9 9 9 9 9 9 9 9 9 9 9 9 9	521551336137	4 42 5 5 6 3	2 8 21 20	28 28 4-0	•	66 52 55 55 26 27	30		6 5 5 5 2 1 6 3	50 4 5 21 6	1 7	1	2 3 2 3 2 3 3 3 3 3 3 3 3 3 3 3 3 3 3 3	7 2.5 5 4 2.6 9 5 0.4 3	1 3 1 5 5 5	1000
	95 96 97 98 103 104 105 106	510 795 104 26 1632 19	19 1 3 2	466 62 32 7 4 24 15 30	15	1	503 775 104 265 139	1		485 635 94 255 319	483 5533 94 25 14 30	13	23	484 750 84 255 319	3 3 3 3 6 2 3 5 5 6 2 9 2 5 5 5 5 7 5 7 5	14	3.1.7 8.8
	1112 113 116 119 122 123	251 10 37 50 19	16 10 4 15	328 32 48 3	5 11	1 1	251 10 37 50 19	2 6 1	2 2 1	244 10 36 48 18	244 10 36 48 18	3 5 68 8	15 2 4	231 331 49 3	3 4.1 5 3 1.8 4 3 1.0 8 3 1.6 6	15 9 3	10.3 6 8.1 3 4.8 3 5.8 8

For renter - occupied dwelling units and vacant nonseasonal not dilapidated units for rent. For owner - occupied dwelling units and vacant nonseasonal not dilapidated units for sale only.

Table 3.—CHARACTERISTICS OF HOUSING FOR CENSUS TRACTS, BY BLOCKS: 1950—Con.

		Al	dwelling an	units by oc d tenure	cupancy) by co	velling ui ndition s ing facili	nd l	Occ	upled dwel	lling un	its	Contra	eat monthly rent ¹	Value* of c unit s	ne-dwellin tructures
Census tract	Block	Total	Owner occupied	Renter occupied	Vacant non- seasonal not dilap., for rent or sale	Other vacant and non- resident	Number reporting	No private bath or dilap.	No running water or dilap.	Total	Persons roon Number reporting		Occupied by non- white	Number reporting	Average monthly rent (dollars)	Number reporting	Average value (dollars)
82	1 2	321 6 1	5 1 5	159	. 8	3 1	81.7 5	41	7	210 5	207 5	. 9	2	154	4 8.1 5	28 5	3 ,4 3 2 ,7 6
	1 3 3 6 7 8 9 10 11	107 106 247 47 71 200	2 2 2 5 6 5 5 8	81 13 19 41 67 17	1	1	107 16 23 45 70 20	5 4 6 9 3	1	1035 247 700 209	9954 459 87	1 3 1 1		81 19 37 65 16	7 5,9 6 7 9,4 6 4 4,5 2 5 9,7 5 4 3,4 1 4 0,2 5 3 7,5 0	10	1910
	117890123	45142029142 45142729142	154545744	3413667198	1 1 7 2	1.	455560284455	3 1 2 5	2	4515102832 4514272852	19556078787	1	1	24422 13266189	51765 650.152 650.152 650.1652 642.49661 551.40	4 1 2 1 3 3 1	9,3
	25 26 27 28	33 48 22 42 42 86	8 6 11 12	25 41 14 30 68	1 5	1	33 48 82 48 86	1 2 16 30	1	33 47 22 41 80	33 47 22 41 80	1		40 14 30 73	5 6.5 0 5 8.8 8 4 4.4 8 4 1.5 3 4 4.0 1	3 3 4	7,5 1,4,0 1,5,6 1,0,8
	33 35 36 37 38 40	18 54 46 37 48	1 7 7 5 2	1.5 4.6 3.5 3.1 4.4	1 1 3 1	1 1 2	18 54 44 36 48	4 1 6 1 2	1 1 1	16 53 42 36 46	16 53 40 36 46	8		15 46 35 32 44	49.13 46.97 49.28 47.43 109.02	1 3 8 1	12.5
	41 43 445 47 48	23 19 69 17 9	4358211	19 16 60 9	3	1 1	32 19 67 17 3	24 3 28	3 2	23 19 65 17 8	22 19 65 17 8	4		18 15 61 7 5	5 6.38 4 5.66 7 6.06 4 1.1.4 3.0.20	1 6 1 1	B.8
	4 9 5 0 5 1 5 2	1.5 9 8.2 4.8	1 2 4 8	1 3 7 7 2 3 8	1	5 2	1 5 9 8 8 4 8	9 7	2	1 4 9 7 6 4 6	14 9 76 46	1		14 7 72 35	37.07 43.48 43.79 48.34	1 1 6	5.0
	. 54 . 55	4 4 27 1 4	6 5 7	3 3 1 9 7	1 1	2	4 4 2 7 1 4	11		41 24 14	41 84 14	1 2 1	1	3 4 2 0 7	47.02 39.35 35.00	5 3 6	5,9 5,1 4,6
	. 55555556666	26 24 38 19 10	5 10 16 4 4	20 14 21 15 61		1	25 24 38 19 10	5 4 4		254 379 103	25 24 36 19 10	1		19 20 10 16	4 5.7 3 3 8.8 4 5 4.7 5 4 4.5 3 4 2.3 3	6 2 1 2 2	6.5
	66667890177773	8973348 13348 23173417 148	705712974	26574220 2112220 112220 113	1	1 2 3	97348415 882346 11	a 3 4 6	8	96045 3345 3377 177	96 30 34 35 24 31 47	3	2	254 174 114 224 13	4 3 3 3 3 3 3 7 7 4 1 2 3 9 5 2 4 4 6 7 5 5 1 7 6 9	7 9 4 4 1 3 2	5.4 5.5 6.3 5.8 7.3
	75 76 77	22 33	10	115	8	2	32	3	1	20 25	20 25		<u> </u>	13	3 0.3 0 5 0.4 0	8 5	7.6 6.9
	78 80 81 82 83 84 85	16 14 24 13 18	2 5 4 7 8 6 8	10 9 17 5 18	1	1	16 14 24 18 18 20	1 2 1	1	153 134 139 180	15 13 23 13 16 20			11 16 16 13 11	36,90 43,28 53,06 49,20 54,00 58,63	8 3 5 5 5 5 5	5.9 9.5 7.2 9.1 8.6 8.5
	87890123345 8999999999999999999999999999999999999	5145295854 11111111111111111111111111111111111	8699460958	17554 1803 986	1	а	514528585874	3 1		2514 234 1326 113 114 114	5141R55R874 R1R1R11111	3	1.	17 25 15 17 9 8 8 8	4 0.7 6 0.2 3 5 5 1.2 8 8 6 25 0.3 7 5 6 2.3 7 7 6 6 3 5 7 7 6 6 3 5 7 7 6 6 3 5 7 6 5 7 6 6 3 5 7 6 7 6 7 6 7 6 7 6 7 6 7 6 7 6 7 6 7	63681499533	10.8 10.6 11.8 11.4 8.3 9.2 8.3 11.2 7.9
	96 97 98 99 100	24 18 25 17 61	9 6 7 7 5	1 4 1 0 1 7 1 0 5 5	1 1	1	1	2 4		22 18 24 17 60	22 18 24 17 58	\$		1 4 1 0 1 7 1 0 5 3	65.00 42.50 51.82 46.40 74.83	6 7 3 5 2	8,9 11,1 14,0 12,3

¹For renter - occupied dwelling units and vacant nonseasonal not dilapidated units, for rent.

²For owner - occupied dwelling units and vacant nonseasonal not dilapidated units, for sale only.

Table 3.-CHARACTERISTICS OF HOUSING FOR CENSUS TRACTS, BY BLOCKS: 1950-Con.

		A	l dwelling an	units by od d tenure	cupancy		by co	velling undition a	ind	Occ	cupied dwe	ling uni	ts		et monthly rent ^t	Value ¹ of or unit st	no-dwellin g - ructures
Census tract	Block	Total	Owner occupied	Renter occupied	Vacant non- seasonal not dilap., for rent or sale	Other vacant and non- resident	Number reporting	No private bath or dilap.	No running water or dilap.	Total	Persons room Number reporting		Occupied by non- white	Number reporting	Average monthly rent (dollars)	Number reporting	Average value (dollars)
23	45678	73 36 17	2	68 25 17	1.1	3	72 36 17	72 35 16	67	70 25 17	70 24 17	5 3 1	1	68 33 17	7.45 28.15 20.05		
	1.0	1 12 16 18		16 17	1		1 2 1 5 1 8	11 9 3		8 1 6 1 7	8 15 17	1 3		18 14 17	30.58 49.92 56.11		
	1 1 1 3 1 4	25 164	18	108	37	1	25 164	25 118	24	25 126	126	6 5	1	141	85.18 33.02	14	3.764
	1111122222	87 3662 1005 47 44 20	1 1 2 5	750 770 955 45 30	12 6 15 11	2	867 860631 66931 4600	799 1927 3 5 8 0	1 1	7508155576927530	747413557590 276924390	3 0 4 1 2 4		8876984 570	9099335570 883543463396 89484363896 883881 883881		
	29 31 32	56 1 56	1	5 4	s	2	5 6 5 5	11 50	40	5 4 5 4	. 54	1 7		5 5 5 1	44.69 37.54	 -	
	33 34 35 37	126 77 10	2	122 75 10	4 2		124 77 10	77	2	122 75 10	121 75 10	2		124 77 10	49.54 27.38 35.00		
	3 8 3 9 4 0	21 76 45		16 71 19	2 6 2 6	1	21 76 42	81 60 40		16 71 19	1 5 7 1 1 8	2 2 3		1.9 7.3 4.4	29.42 20.93 25.81		
	4468 4468 55134	30 485 94 1633 133	1 1 3 1	38 29 46 24 86 150 37	1 1 1 1 1	1 1	33 30 48 24 88 160 37 39	31 32 16 86 112	19	39657379 1573	. 369 46 25 83 151 37 39	3 9		330 454 847 157 38	24.25 24.25 25.55		
	5 5 5 6	147	5	135	3	4	147	86	47	140	140	4	l	137	35.67	1	
,	57 58 59 61	34 37 10 34 9	2 4 1 6 3	29 33 9 28 6	3		30 36 10 34 9	122183	3 1 8 1	31 37 10 34 9	3 0 3 6 1 0 3 4 9	1 1	5	29 38 28	34.00 36.81 34.37 38.03 33.66	132	8,50
34	123456	25 102 20 75 41	8 2 10 6 5	16 98 10 60 35	1 2 8	1 1	25 99 20 75 41	3 29 6 19	1 1	24 100 20 66 40	23 98 20 66 40		1	167 107 167 35	31.81 37.71 36.90 42.83 36.11	6 9 1 1	5,33 5,94
	7 8 9 10	26 41 52	1 2 6	22 39 36	10	2	25 37 49	9 7 39	2	23 41 42	23 41 41	a		23 38 40	33.56 47.81 29.77		
	11 12 13 14	87 29 30 45	3 2 8 1	71 22 19	1 3	5 3 4	85 25 29 45	8 4 3 1	3 1 1	74 24 27 41	73 24 27 40	4	5 1	70 22 19 40	45.55 36.59 59.00 57.97	6	6.83
	15 16 17 18 19	28 57 24 10 22 2	3 4 6 1 1	24 50 15 20	1 3 3		28 55 20 21	22	2	27 54 21 10 21	27 54 21 10 20	1		25 44 18 19	4 3.68 3 9.27 6 0.77 8 1.75 6 4.05	4 1	6.1 2
	1234567890	103480 8980 4437 112	4 4 9 6 4 2 1 0 6 2	5 34 735 25 39 18 11	151 21 2	1 2 1 4	8148030 8921430 143012	2533411 541343	2 1	939950 2501418 27710	8 6 2 1 2 2 0 4 2 7 1 4 2 7 1 4 0 1 0 0 0 0 0 0 0 0 0 0 0 0 0 0 0 0			1 8 1 1 8	3 3.60 5 5.10 4 3.05 5 4 3.20 5 7 1.5 3 7.7 3 5.37	2 1 1 6 2	4-41
	31 32 33 34 35	74 24 29 37	2 3 6 4 3 4	23	1	1 23 55	7 4 2 3 2 9	24	1 1	7 2 4 2 6 3 4	70 24 26 33			66	4 4.72 5 4.11 3 8.13 5 2.21	3	9.00 19.16
	33 3 9 0 4 1	1 6 4 4 1 9 6 3 5 3 5	1 4 4 1 5 6	159	1	5 5	3651 1651 1914 363	230		1 6 1 9 1 5 3 4 4 3 4	161 47 129 61	. 1		12875757847 52757847	600.58 500.58 500.28 44.50 44.50 61.85	7.	22.75 11.35 10.66

¹For renter - occupied dwelling units and vacant nonseasonal not dilapidated units, for rent.

²For owner - occupied dwelling units and vacant nonseasonal not dilapidated units, for sale only.

Table 3.—CHARACTERISTICS OF HOUSING FOR CENSUS TRACTS, BY BLOCKS: 1950—Con.

		All	l dwelling u	inits by oc d tenure	cupancy		by con	relling un ndition a ing facili	nd l	Qec	upied dwel	ling uni	ts	Contra	t monthly	Value ³ of o unit st	ne-dwelling . tructures
Census tract	Block	Total	Owner occupied	Renter occupied	Vacant non- seasonal not dilap., for rent or sale	Other vacant and non- resident	Number reporting	No private bath or dilap.	No running water or dilap.	Total	Persons roon Number reporting	1.51 or more	Occupied by non- white	Number reporting	Average monthly rent (dollars)	Number reporting	Average value (dollars)
24	234567890 444567890	282052419 223120922 11	77055 15511110	1311512399 109399 109399	1. 8 2 1	1 1 7	2820412297 1108127	1 9702	3	223119922	2800443300 1199287	1 7 4	1 1	319591909 121 99811	5337 983470 9884909940 16899990 16982163	3 3 6 3 4	8.50 8.83 10.91 10.66 11.05
	5 555555556	25 6117795867 2121 32	3 10758895553	2 542814352 2 22 22	5 2	1 2	25 5167958555	232	1	25 1527693815 123 125	25 1.517 2.129 1.23 1.23 1.23 1.23	12	1	21 54 22 7 21 30 20	5 2 5 3 6 7 9 7 7 9 6 3 3 5 6 6 7 7 7 1 6 6 4 6 4 6 4	1 9 4 5 8 22 22 22	10,50 13,62 10,50 8,80 10,18
25	22345567890 1111567890	1864 45788 45448	5 4 4 2 4 1 3	10861459689 384489	1 7 7 5 2 3	1 1	5431285658 1754 33446	1 2 3 6 2 1 4 3 6 7 2 4 3 6 7	3 2	1853 33445	1653 B3445	3 6 2 1 1 5 8	6 2 1 9 5	1700519065 3336410	348 48446 3446 3446 3547 3547 3647 3647 3647 3647 3647 3647 3647 36		
	12345669924 2222222223	13 3388 112 99 86 1 12 5 12 6	5 71111 21	13 488 1286 1286 1286 153	531 712	22	1 3316999986	484 250 1139 5116 26	15	1 2312 512 1 1 1 1 1 1 1 1 1 1 1 1 1 1 1 1 1 1 1	13409697997474	31 31 11 11 11	10 2	1 32111 412 1 12	88.37 28.30 40.36 37.37 31.53 27.66 21.45	1	
	5701235678 444444444	33708590372 119224	1 2	30675555 16436 836	1 3 5 1 4	1 1 1	28 5 19	1 17		3795590758 11883	3352 1 823	1 1	2 5 8	39	277 15748 29748 297440 37555 3755 3752 300 200	1.	
	901234567 45555555555	919521156 1156 1333	1155	846 239 866 570 159	5 3 1 1 2 3		899 851 194 533 16	64 11 93	12	866 840 936 6133 633	8 6 6 4 1 0 8 8 4 5 8 0 1 6 2	1 2	1.	5539 9 617 1 27	2 4.47 4 8.65 5 4.1.1 3 2.27 2 7 3.25 4 3 0.72 2 6.51	2 1	
26	4 5 7 8 9 1 0 1 1 6	1 2 1 9 4 1 2 1 1 2 1 4 3 3	8 2 1	3 7 7	4	8	1 3 9 4 1 1 3	1 3 4 4	1 1	1.8 3.9 8	3 9 7	:	1.	1 36 10 4	27.02 34.00 30.75	1	3.68
	18 19 20 21 24 26 31	81 91 26 1 15	1 2 3	7 4 8 7 1 8	1 2		8 8 6 9 1	7 6 8 5 1 6	1 6	3 75 89 20 15	89		7 3 5 5 5	70 83	19.60 15.30 12.72 31.66	1 2	
	336789025	1 2 5 3 7 4 7 1 3 5 0 1 1 4	5 10 1 5	3 9	3	5	1 1 2 1 1 1 1 1 1 1 1 1 1 1 1 1 1 1 1 1	5 16 7 18 7 28 3 3	12 12 13	2 5 6 4 2 3 4 6 6 1 4 6 6 6 6 6 6 6 6 6 6 6 6 6 6 6	25 36 47 46	5 5 5 5 5 5 5 5 5 5 5 5 5 5 5 5 5 5 5 5	1 1.4	1.9 2.5 4.5 4.5 4.0	33.00 25.84 22.02 28.85 18.17	1 7 3 4 3 6	3.2 5.7 4.0
	42 43 44 45 46	1 1 4 1 5 3 S	3 2 6		7		5 1	3	5	i ç	1 1 5	3	1	1 6 1 3	25.50	2	3.0

¹For renter - occupied dwelling units and vacant nonseasonal not dilapidated units, for rent.

²For owner - occupied dwelling units and vacant nonseasonal not dilapidated units, for sale only.

Table 3.—CHARACTERISTICS OF HOUSING FOR CENSUS TRACTS, BY BLOCKS 1950—Con.

		A	ll dwelling ar	units by o id tenure	cupancy	•	All d by co	welling u indition a ping facil	nits and ities	Oo	cupied dwe	lling un	ita		et monthly rent ¹	Value of o	ne-dwelling- tructures
Census tract	Block				Vacant non-	Other	jamin.		No		Persons						
		Total	Owner occupied	Renter occupied	seasonal not dilap.,	vacant and non- resident	Number reporting	No private bath or dilap,	running water or dilap.	Total	Number reporting	1.51 or more	Occupied by non- white	Number reporting	Average monthly rent (dollars)	Number reporting	Average value (dollars)
26	47 48 49	27 1 1	ន០	7			26	а		87	27		,	7	2 6.8 5	20	5.1 4 0
	50 512 553 554 55	10 14 16 27 33	1 7 9 5 3	2 5 9 21 24	3 2	2	10 13 15 26 33	1 13 7	1 9 1	3 10 14 14 24 31	3 10 12 14 24 31	23	1 7	2159450 225	29.60 6.88 22.87 36.60	1 6 7 3	4,750 3,057 4,000
	56 57 58	15	10	30	3	1	15	23	1 5	4 0 1 2	1.2	1 4 1 2	=	ا و	28.20	1 6 7 4	4.083 3.628 4.750
	59 60 61	14 16 1	2 5 2	41	2 2	а	14	2 2	សិសិហ	8 14 43	12	1	5	10 8 42	21.70 34.00	4 2 3	3,266
	63 64 65 66	29 60 21 6	4 3 1	29 54 17 5	8 1		29 60 21 6	1 3 4	23 4	2 9 5 8 2 0 6	29 58 20 6	1	3 3 10 6 4	28 55 16 5	4461 3467 1938 1825 2620	1 3 1 1	3.500
	67 68 69	10 29 4	5 6 4	23	1		10 29 4	6		29 4	9 29 4	1 3	323	2 3 2 3	31.40 32.78	3 3	6,333 5,100 4,375
	70 71 72 73 74	8 13 26 25 2	3 8 7 11	5 4 15 14	1	4	13 26 25	5 2 4 2	1 1 3	8 122 25	8 12 22 25	1 1 2	1 1	4 3 14 13	16.75 30.00 36.92 39.07	4 2 7 5 9	2.760 3.911
27	1 4 6 7	2 8 4 3	4 3 3	4 1			8 4 3			8 4 3	6 4 3			3 1	2 6.6 6	4 3 3	4.000 4.166 4.233
,	17 18 19 20 21	1 4 5 5 6	1 4 4 4	3 1 1 2			4 5 5 6	2		4 5 6	4 5 5 6			. 2 1 1 2		1 4 4 3	3,250 5,1 2 5 4,500
	22 23 24 25	6 6 8	5 2	2 1 6		-	5 6 8	2	1	6 6 8	6 6 8			2 1 6	36.33	4 5 2	3.750 4.800
	26 27 28 29 30	16 8 8 5	4 9 8 2 3	7 2 1		1	15 8 5 4	2	1	1 6 8 4	16 8 4 4		1	6	8 6.0 0	4 7 7 1 2	3.825 3.271 3.428
	31 33 34	11 10 14	5 8	3		3 1	11	3 2	1	8	8 9			1 2 1		4	4125 4050
	35 36 37 38 39 40	15 7 8 9	9 13 6 4 5 5	1 5 2 1 2 4 3	1	1	14 15 7 8 9	2 1	٠	14 15 7 6 9	14 15 7 69 8	1 1		1 4 2 1 2 4 2	30.25	5 1 6 4 5 5	4340 3.616 3.566 3.450 3.180 3.260
	47	15	11	4			14	8	6	15	15	5		4	3 0.2 5	5	3.830
	9125456789 455555555555	1531798441	7 13 67 5 23	7 2 5 1 4 1 3 2 1	2 7 1	1	153 279 844	2 16 5 2 3	2 1 1 1 2 3 3	14 38 20 8	143 189 198 44	4 1 1	. 1	6 2 3 3 2 2 2 1	3 5.0 0 2 5.6 6 3 7.4 5	6 11 4 6 5 2 3	3.600 4.618 4.175 3.300 3.000
	645 667 667 667 669 773	22 22 13 68 15 74 9	6 5 9 5 2 7	3 2 5 2 2 3		1	36 837 49	1 2 2 1	111	3 6 7 1 4 7 4 9	367 1748	. 1 2 1		3 2 3 1 2	2 8 3 3	648515	4,666 3,000 4,262 4,300
	75 76 77 78 79 81 82	22 18 13 16 17 16	9 11 12 12 8 13	2 7 1 4 9 2	1	1	11 18 13 16 17 16	1 2 2	1	11 18 13 16 17	108 113 1167 115	1 1 2	, 6 , 1	2 5 1 4 9	2 9 2 0 2 6 7 5 3 3 5 5	8 11 12 10 7	3.600 4.125 3.300 3.666 4.030 3.971 4.441

¹For renter - occupied dwelling units and vacant nonseasonal not dilapidated units for rent. ⁴For owner - occupied dwelling units and vacant nonseasonal not dilapidated units for sale only.

Table 3.—CHARACTERISTICS OF HOUSING FOR CENSUS TRACTS, BY BLOCKS: 1950—Con.

	. 3	٨١	l dwelling an	units by or d tenure	cupancy		by co	velling ur ndition a ing facili	nd 1	Occ	upied dwe	lling un	its		et monthly	Value ² of or unit st	ne-dwelling- ructures
Census trael	Block	Total	Owner accupied	Renter occupied	Vacant non- seasonal not dilap., for rent or salo	Other vacant and non- resident	Number reporting	No private bath or dilap.	No running water or dilap,	Total	Persons room Number reporting		Occupied by non- white	Number (reporting	Average monthly rent (dollars)	Number reporting	Average value (dollars)
27	8 3 8 4	6	3	3			6			6	6			2		3	3.833
7 L	86 87 88 89 90 91 92 93	62592440 1240 55 12	13687 486	5 6 1 3 8 2 4 3 5	5	4 1	5 9 12 24 30 8 5	2 3 7 5 2 2	3	5 8 1 2 1 5 2 9 8 5 1 1	58 125 29 8 51	1 1	2	4 6 5 17 22 3 3	31.25 37.00 64.40 45.76 42.86 33.33 35.00 20.20	12426412	3.625 4.300 5.000
	94 95 96 97 98 99	13 15 18 14 11	6 6 4 7 7	6 8 8 5 4	1 1	1 1	135121111111111111111111111111111111111	1 1 4		12111115	12 14 12 12 11 4 5		1 1	7 8 8 6 4	37.85 57.62 36.62 28.83 35.00	6 6 2	5,33 5,50 5,16 6,33
	108 103 104	16	6 4 4	5			16			16	9	j		5 12	4 2.0 0 2 7.8 3	6 2	6.41
	105 106 107 108 109 110 111 113 113	99 83 7 14 13 33 44 44 85	4 S E E E E	4 1 2 8 2 4 1 9	1 1 2 2 1.5	: a	8 3 7 2.4 1.3		1 2 8	2 4	11333		1 2 4 2	54 1 4 9 7 2 1 8 1 3 3 1	5 4.0 0 3 7.0 0 3 1.5 0 3 4.4 4 2 3.5 7 3 1.2 9 4 5.4 8 3 1.0 7	2 2 3 1 3 3 1 3 3	7.33 3.33 4.83 5.16 5.64
28	1 2 3	7.5		3 :	!		3	,		3	:	,		1		2	
	3 4 7 9 11 12 13		1	4	1	3	1.	5		1.3	1	5 4 3 7 5		1		13 6 5	6.73 6.75 7.20 9.08 8.80
	15				1	1		4		1 :	4 5	3 4 5 6		t	. }	2 4 5 6	6,3°
	20 21 22 23 24 25	1	1 3 1 5 4	6 4 8	3		1	б 4 В		1.	3 1 6 4 8	2 6 4 8	1		66.6	6 9 6 4 8 18	7.6 6.0 6.9 7.5 7.9
	37 36 39	2 1	1 2	1	1 2 2	1	2 1 1	2		2 1 1	$\begin{bmatrix} 1 & 1 \\ 2 & 1 \end{bmatrix}$	2	1		3	20 9 10	7.2
	3133) 6 5 1	7 1 4 5 3 8	7 2 5 3 7	2			7 4 5 3 8		}	7 4 5 3 8	7 4 5 3 8	1	:	3	24	8.7 4.3 6.2
	31	7 B 1 1 1 1 1 1 2 1 1 2 1 1 2 1 1 1 1 1 1	A 2	8937279743	1 3 1 1 1 1 1 1 1 1 1 1 1 1 1 1 1 1 1 1	2 2 1 1	1 1 1 1 1 2 1 2 1 1	3 1 5 8 0 7	1 1 1 1 1 1 1 1 1 1 1 1 1 1 1 1 1 1 1 1	1 1	3 1 8 1 9 1 7	9930389744	1	1	1 2 1 1 1 1 1 1 1 1 1 1 1 1 1 1 1 1 1 1	12 12 12 12 12 12 12 12 12 12 12 12 12 1	7.3 8.5 8.5 5.2 9.0 9.0 9.7 8.3 8.3
	4	7 8	4 B	377	1 1	1		4 7 2		1	4 8	8	1		1 1 4 5 7.5	0	3 4.6 6 4.9 7 7.1
	4555555	0 2 3 4 5 6	214744	6 6 13 13	1 1 1	2	5 1	474424	1		2	7 7 1 3 1 4 1 2 1 4	:		1	1 1 1 1	2 7.7 2 9.7 4 9.6
	5 5 6 6	8 9 0 1	19	17 15 11 10 10	1112		1 1	19 11 11 11 11 11 11 11 11 11 11 11 11 1	1		16	18 16 12 12			1 1 2 1	1 1 1 1 1	4 7 E 0 5 E 0 4 S

'For renter - occupied dwelling units and vacant nonseasonal not dilapidated units, for rent.
'For owner - occupied dwelling units and vacant nonseasonal not dilapidated units, for sale only.

Table 3.-CHARACTERISTICS OF HOUSING FOR CENSUS TRACTS, BY BLOCKS: 1950-Con.

		Al	l dwelling	units by od d tenure	cupancy		by co	velling w ndition s ing facil	nd	Ogo	upled dwe	lling un	its		et monthly rent ¹	Value of o	ne-dwelling – ructures
Census tract	Block	Total	Owner occupied	Renter occupied	Vacant non- seasonal not dilap., for rent or sale	Other vacant and non- resident	Number reporting	No private bath or dilap.	No running water or dilap.	Total	Persons root Number reporting		Occupied by non- white	Number reporting	Average monthly rent (dollars)	Number reporting	Average value (dollars)
28	634 665 6678 7712 773	13 4 8 19 5 10 14 16 10	1347 1557 10599	1 4 3 4 9 1		2	1 3 4 8 1 9 5 1 0 1 1 4 1 6 1 0 9	1 2 2	1	13 48 19 5 10 14 11 10 9	13 4 8 19 10 14 11 10 9	1		1 1 3 8 1	38.33 83.75	1247735785599	4,910 7,000 5,030 4,042 5,833 8,133
	74 778 779 861 883 885	11 15 76 10 11 19 9	9 11 5 6 7 6 7 8 5	2 4 2 3 1 3 4		1 1	11 15 66 10 10 99	X	1	115 76 107 108 9	11 15 76 10 70 10 89	1	1	2 3 2 3 1 3 4	4 4.0 0 2 5.0 0 4 0.0 0 3 3.7 5	8 10 4 65 67 77 5	9.562 8.160 4.500 4.900 7.800 4.757 5.100
	8678890123 8999999999999999999999999999999999999	5 10 9 11 5 20 3 9 8	5 10 8 9 3 8 27 8	1 2 2 1 2			10 9 11 5 10 3 9 8	1 1		5 10 9 11 5 103 98	10 9 11 5 10 3 9			2 2 112		10793 8258	5.625 5.190 5.857 4.833 4.000 2.750 4.780 4.862
	96 97 98 99 100 101 102 103 105	9 9 8 11 5 8 11 7 8	8979461 1156	1 2 1 2 2 3		1	9 9 7 11 4 8 10 7	1 1 1 1	1	9 9 7 1 1 5 8 1 1 7 8	9 9 7 11 5 8 10 7 8	1	1	2 2 2		8 9 7 7 4 6 7 4 6	5.2.6.1.4 5.2.6.1.4 5.2.5.0 4.7.5.7 6.1.5 6.1.5
	106 107 108 109 111 1113 1114 115	96625 15836 103	7 4 6 1 0 5 2 2 8 8	1 2 4 3 1 4 2 5		1	8 6 5 1 4 7 3 6 0 13	1 4 1		8 6 6 14 8 3 6 10	1 10	1 1	-	18 451424	27,25 46,6 63,75 37,50	7 36 10 5 12 7 8	4.471 4.163 3.433 3.980 5.580 5.788
	116 1118 119 120 122 123 123 123 123 123	4 77 6 1 6 9 4 10 11 12	4 66 5 6 9 4 10 9 8			1	5 9 4 9	1	1 1	4 6 6 6 9 4 10 11 10	6 6 9 4 10			1 2 2		4 65 6 9 4 10 9 7	4.15 (4.03 (4.74 (4.25 (4.16 (4.27 (5.00 (5.85 (
	1267 1289 1231 1332 1333 1334 135	1 2 4 5 4 1 1 0 1 2 1 0 7	43 43 43 60 10 96 85	1 1 4 2		1 1	1 3 1 2 1 0	1 2 1	1 1	1 2 4 4 4 10 12 12 12 12 12 12 12 12 12 12 12 12 12	4 4			8 1 1 4 2 3 8 1 2		3 4 3 5 9	7378 5.66 4.128 4.466 4.326 5.166 4.318 3.66 4.416
	136 137	110	9	2			1 0 1 0			110	11		1 1	1 1		9	4,35 S 3,82 S
29	10118021829930241	1 5 2 2 1 2 2 5 5 4 3 1	15 5 4 32			11111	1. 4 5 5 4 3	2	2	1.5 5.4 3.2	5		1			14 5 4 3 2	5.53 ! 4.24 ! 3.55 ! 5.70 !
	43	109	8	2			109	1		10	1.0	3	1.	2		6 8	7.166

For renter - occupied dwelling units and vacant nonseasonal not dilapidated units, for rent.
For owner - occupied dwelling units and vacant nonseasonal not dilapidated units, for sale only.

Table 3.—CHARACTERISTICS OF HOUSING FOR CENSUS TRACTS, BY BLOCKS: 1950—Con.

		Al	l dwelling : an	units.by o	cupancy		by co	velling us ndition a ing facili	nd	Oa	upied dwel	lling un	its		et monthly rent ⁱ	Value* of o unit s	ne-dwelling- tructures
Census tract	Blook	Total	Owner occupied	Renter occupied	Vacant non- seasonal not dilap., for rent or sale	Other vacant and non-resident	Number reporting	No private bath or dilap.	No running water or dilap,	Total	Persons roon Number reporting		Occupied by non- white	Number reporting	Average monthly rent (dollars)	Number reporting	Average value (dollars)
29	45 46 47 48 49 50	19 15 6 11 2	13 14 5 5	6 1 1 2		1	19 14 6 6	б		19 15 6 6	19 15 6 6			6 1 1 1	33.00	1.3 14 4 5	5198 5507 6125 6580
	51 52 54 55	12 14 15 16	11 10 11 6	1 4 3 6	3	1 2	1 3 1 4 1 5 1 6		į	1 8 1 4 1 4 1 8	12 14 14 12	1		1 4 3 6	3850 4500 6166	11 9 11 5	6,700 6,666 7,363 8,340
	57 600 723 73 77 77 78 79	17 7 13 3 2 2 1 1	8 1 4 3	6	а	1	177	1	1	17 7 10 3	17 6 10 3	1		9 5 5	5 0.3 3 3 8.0 0 6 6.4 0	7 1 4 3	5.725 5.833
	88 912 994 995 996 997 98 1001	2211819121 19121	6	1 5	1	1	8 8			7	7 8			1 5	25.00	7 3	5,70 (4,33 :
	104 1112 1113 1115 1116 121 123	1 5 1 5 5 5 3 3 1 0 1 0	3 5581143	2 1212916	1	1	5 5 4 3 3 9 5 10	1 1 3 3	1 1 2 2 2	5 4 5 3 3 3 1 0 5 9	5 45 33 10 5 9	1 1	1	2 1212817	47.00	3 388	2,53 4,40 2,83 3,13
	145 146 158 159 1661 170 171 173	16 75 57 33 111	2 4 5 4 7 2 2 10	1 1 1 1 1			677557713311	1 1 1 1 1	1 1 1	6 7 5 5 7 3 3	67 75 55 71 33	3	1.	1 1 1	3825	2 3 4 3 7	4.20 3.77 3.63 4.52
	176 182 196 197 200 203 207 209	3 1 1 9 2 1 1 3	2	6			3 9			8	8		1	7	41.28	3	4.63 4.66
	210 211 213 214 215 216 217	9 6 19 5 23	2 1 1	184		2	5 1.9 5 2.2	1	1.	9 4 6 1.9 5	1 6 1 9 5		1 a	1.5 3 1.0		1 1 1	5.66 6.07
30	1234556789010	6 14 20 5 6 11 10 15 10	13 19 5 5	1 3 2 1			530 120 561 110 110 110	2	1 1	110	1 4 1 9 5 6 1 1 1 0 9		1	1 1 1 1 3 2 5 3 3 3 3 3 3 3 3 3 3 3 3 3 3 3 3 3	5 1.6 6	1295588986	75528 6558 65518 55138 55134 55334
	112 13 14 15 167 178 19	li .	8 8 11 7 5 12 8 6	1 1 1 1 5 2		1	1 2 3 5 5 5 5 5 5 5 5 5 5 5 5 5 5 5 5 5 5		1	1 2 2 2 2 2 2 2 2 2 2 2 2 2 2 2 2 2 2 2	1 1 1 1 2 1 2 2 2 2 2 2 2 2 2 2 2 2 2 2			111111111111111111111111111111111111111		7 11 7 5 11 8 6	5.1.87700 5.4.2500 5.4.700 5.4.7076 6.6666

¹For renter - occupied dwelling units and vacant nonseasonal not dilapidated units for rent.

¹For owner - occupied dwelling units and vacant nonseasonal not dilapidated units, for sale only.

Table 3.—CHARACTERISTICS OF HOUSING FOR CENSUS TRACTS, BY BLOCKS: 1950—Con.

*		Al	l dwelling an	units by oo	cupancy		by co	velling u ndition s ing facil	nd	Oct	upled dwe	lling un	its		ct monthly rent ¹	Value* of o unit st	ne-dwelling – tructures
Census	Block				Vacant non-	Other	Prunt	No No	No		Persons	per			Average		
tract		Total	Owner occupied	Renter occupied	seasonal not dilap.,	vacant and non- resident	Number reporting	private	running water or dilap.	Total	Number reporting	1.51 or more	Occupied by non- white	Number reporting	monthly rent (dollars)	Number reporting	Average value (dollars)
30	1274567890 222222222222222222222222222222222222	155280177761	31286687610 111220	1 4 3 1 4 1	1	1	111 121 121 121 122 123 123 123 123 123	2 1 1 3 1	22 1 1 1 1	111 221122	45280117751	1		13 42 12 1	4 0.0 0 2 9.7 5	12 11 18 167 166 119 17	150 849 957 957 827 927 827 624 640 77
	31 32 334 35 36 37 38 39 40	17 220 20 20 20 20 20 20 20 20 20 20 20 20	12180 1202 1273 1387 1387 3	5 1 3 7 2 2 4		1	17009 295 110009 7	3 2 4 1 4 1 0 1 2 2	3 4 1 4 10 1	17190500097	11199 1199 1200 200 200 200 7	1		4 1 775124	3 0.7 5 3 9.3 3 4 1.6 6 4 3.8 0	121792600572	6.633 5.7233 5.7230 4.310 4.808 5.518 4.113 4.857
	41 42 43 44 45 46 47	16 8 10 11 12 9	10 8 9 10 10 7	2 2		1 1	16 8 10 11 12 9	3 3 3 5	2 2 2 2	16 8 9 10 18	16 8 9 10 12 9		1	. 6 88	3 5.3 3	9 8 9 10 8 6	5.61 1 6.53 7 4.44 4 6.40 0 5.33 7 6.90 0
	4 8 4 9 5 0	19 20	6 16 17	8 2 3		. 1.	19 20	2 1 3	2 1 3	8 18 20	18 20	1		223	3 3.3 3	15 16	4.883 7.733 6.956
	512 553 555 555 557 556 60	8 15 11 17 15 17 11 17 11 11 11 11	7 13 18 10 17 14 17 16 9	21113112	1.	1	8591751702 111751702	3 1 1 2	2 1	7591750702	7591750708 111750708 111750708	1 1 1 1	# 1 2	1 1 1 1 2		72 160647 1111 10	9.64 8 7.26 8 7.26 8 7.26 5 7.47 5 7.76 0 6.64 1 5.8 5
	6123456890 666666771	14 28 18 30 11 10 8	128 156 160 118 796	1 7 2 9 2 1 1	1 1 1 1	1	1392267110896	1 1 3 1 1 1 1	1 1 1 1 1 1	1 828910806 1 2 1 1 1 1 1 6	13 82 18 26 11 10 8 9	1	1	1 638 211	38.83 39.50	108 114 117 1177 7775	6158158 5112815 453811 67140 60085
	7775 775 7789 7789 881	17320 1200 1200 512	10	2 3	1		16 13 10 10 15 20 25	1 2 1 2 1	1 2 1 1	172 122 105 205 205	1 10	1 1 1		3112334	21.66 31.66 42.50	12 11 97 93 139 139	5.8 6 6 5.9 8 1 3.8 4 4 3.9 1 4 6.2 7 6.0 2 3 6.3 2 1 8.5 0 0
	83456789 8888888	18 14 17 17 35 10	10 14 17 17 34	2		1 1	12 14 17 17 3 5	3 1 1 2	3 1 1 2	12 14 17 17 3 4	12 14 17 17 3 4	1		ន		8 13 17 16 3 4	6.1 0 0 6.2 6 1 6.2 8 2 4.1 0 0 0 4.8 7 5 6.2 2 2
3 1	123 4 5 67	132 111 159 77 152 152	3 8 10 7 7 6 3	4 1 5 2 1 4	8	1	13 12 11 12 9	2	2	13 12 11 12 7	132 111 129 76	1		10 4 6 2 1	3 5.5 0 8 7.5 0 4 7.5 0	3 7 10 7 7	6.0 0 0 4.2 1 4 5.7 5 7 5.3 5 7 6.3 3 3
	8 9 10	15 12 15	11 8 8	. 4			1 4 1 2 1 5	1	1	1 5 1 2 1 5	1.5 1.2		2	4 3 6	3 6.5 0 4 3.3 3 4 5.5 0	1 1 7 6	4,972 4,471 5,450
	112 113 115 116 117	104 35 4 16 12 17	1 2 2 5 2 9	6 3	1	1.	1035 345 152 17	1	1	10 14 34 15 18	15 12	1	1	2 1 1 2 6 3 5	3 9.8 0 2 6.6 6 5 3.3 3 4 3.0 0	69429999	3.8 3.2 4 4.9 0 4 5.4 1.2 5 5.0 5

¹For renter - occupied dwelling units and vacant nonseasonal not dilapidated units, for rent. ²For owner - occupied dwelling units and vacant nonseasonal not dilapidated units, for sale only.

Table 3.-CHARACTERISTICS OF HOUSING FOR CENSUS TRACTS, BY BLOCKS: 1950-Con.

		A	ll dwelling	units by o	coupancy		by co	velling u ndition o ing facil	ınd	Oc	cupied dwe	lling un	its	Contra	et monthly rent [†]	Value ¹ of c	ne-dwelling truetures
Census tract	Block	Total	Owner occupied	Renter occupied	Vacant non- seasonal not dilap, for rent or sale	Other vacant and non- resident	Number reporting	No private bath or dilap.	No running water or dilap.	Total	Persons roos Number reporting		Occupied by non- white	Number reporting	Average monthly rent (dollars)	Number reporting	Average value (dollars)
31	119012234567	115115091104	10 12 11 79 7 8 5 9	614468 514	111		11215091104	2 1 2 2 3 3	11215	2115159BCO4	6354598004 1415411	1 3	1	614N68 54N	33.75 35.00 44.66 31.00 53.00	10 11 11 16 8 7 8 4	5695020227 5695020227 5647236 47126
	28 30 31 32 33 34 35	11 6 12 12 6	25466	1 6 1 5 5	1	1	10 3 8 10	1 1 1	1	11 5 9 11	115 9 9	1		6 1 2 4	3 5.8 3 3 1.2 5	23 4 3 6 4	6.0 0 5.0 0 5.0 3 5.2 5
	36 37 39	7 5 8	6 3 4 3	4 1 5			7 5 8	·		7 5 8	7 5 8		1.	4 1 5	3 2.0 0 6 6.8 0	5 3 4 2	5.1 0 5.6 6 4.5 0
	40123 44567 44567 449	1245 157 11122 117	6393597492 1111	6153825724	1 1 2	·	1456312017	2	2	1 2 4 4 6 3 1 1 2 1 1 6 1	144671121116	1 1	2	6 1 5 3 1 1 4 8 8 5 5	3316 2880 4833 3630 4500 4918 2900	638 3358 738 138	4405336688458 45536688458 454848
	555555555555555555555555555555555555555	120 126 119 110 110 110	8986888855	214 212253	1 1 1	1	12 10 12 11 10 10 9	3	2 1 2	10 12 16 10 10 10 10 8	10 12 10 10 10 10 10 10 10 10 10 10 10 10 10	1 3 1	1	314 312253	3 1.0 0 4 8.5 0 4 3.3 3 4 4.0 0 3 0.0 0	4975776635	4.1.2.2.2.2.2.2.2.2.2.2.2.2.2.2.2.2.2.2.
	0 125 45 67 89	1842921225	85098 1170 11014	4345114881		2	1772921225	123	1 2 3	2842021225 1 11 11111	# ## #################################	1 1	1	40401 7001	4 1.0 0 5 1.2 5 2 5.3 3	7 5 7 9 7 10 6 9 8 13	508527532854 639033328324 545454
!	70 71 72	11 18 1 7	8	2 5		1 1	10 12			10 11	10 11			1 5	3 7.0 0	6 4	4.58 4.75
	73 75 76 77 78 80	710113112	10 10 9 9 10	5 5 8 8	1	1	7104212	3	3	110 1120 1120 1120 1120	6 10 10 10 10 10 10 10 10 10 10 10 10 10		1.	3 1 4 3 1 2	5 3.3 3 3 0.0 0 3 7.3 3	10 7 8 8	4,666 4,30 4,44 3,637 5,31 5,38
	83456888888991	930 1057 127 19	9 10 8 5 7 4 10 10 10	32 22 12		1.	9205661719	.2	1	9305762718 1 1 1	933157627118	1	8	3 2 2 2 2 2 2 2 2 2 2 2 2 2 2 2 2 2 2 2	3333	7865649786	3,865 6,165 6,165 6,165 6,165 6,165 6,165 6,165 7,73 7,73
	93 93 94 95 96	3 11 12 10 4	3 11 11 7 3	2		1111	3 11 10 10 4	1 2	2	3 11 11 9 3	3 11 11 9 3		8	s		3 11 10 5 3	3,1 6 6 5,5 0 0 4,8 0 0 3,6 0 0 3,6 6 6
	98 99 100 101	13 8 13	11 8 11 9	2		1	13 8 13 9	3	3	13 8 12 9	13 8 12 9	2		2		8 10 9	3,875 4,487 4,630 5,111
	102 103 104 105 106 107	11 9 10 19 7 6 8	5 9 7 17 6 8	5 2 2	1	1	9 9 10 18 7 6	æ	2	10 9 19 7 6	10 9 19 7 6	1		4 12	4 5.0 0	6 9 7 16 7 5 8	5.366 4.688 6.000 6.087 5.957 5.160 4.275

¹For renter - occupied dwelling units and vacant nonseasonal not dilapidated units for rent.

²For owner - occupied dwelling units and vacant nonseasonal not dilapidated units for sale only.

Table 3.—CHARACTERISTICS OF HOUSING FOR CENSUS TRACTS, BY BLOCKS: 1950—Con.

		· Al	l dwelling an	units by oo d tenure	cupancy		All di by co	velling u ndition a ing facil	nits ind ities	Oc	upied dwe	ling un	its	Contra	et monthly rent ¹	Value* of o	ne-dwelling- ructures
Census tract	Block	Total	Owner occupied	Renter occupied	Vacant non- seasonal not dilap., for rent	Other vacant and non- resident	Number reporting	No private bath or dilap.	No running water or dilap.	Total	Persons roor Number reporting	per 1.51 or more	Occupied by non- white	Number reporting	Average monthly rent (dollars)	Number reporting	Average value (dollars)
31	109	1, 4	10	s	or sale	1	13	7	4	12	12			а		8	5.625
32	23 4 7	13 3 8 18	11 3			2	13	1		1 1 3 1 1	11 3					11 3	2 4 5,8 £ 0 0 0 0 0 0 5 0 5
	8 9 10 11 12 13	1 2 11 27 14 20	10 18 6 10	1 9 8 9		1	11 27 14 20	3	2	11 27 14 19	11 27 14 18			8 7 9	51.75 38.85 58.88	10 15 5	5.650 5.960 6.760 5.980
	14 15 16 17 18 19	11267571625 315	10 9 20 6 5	1 4 4 1 1	1	1 1	13 13 26 7 4	1		11 13 8 4 7 5	10 13 24 7 5		1	2 4 4 1 1	5 4.0 0 4 5.0 0	4 8 19 5 5 6	6,250 8,512 7,257 6,900 5,300
	23 23	32 15	5 31 15	1 1	1		32 15	1		6 32 15	3 8 1 5	·		1 1		31 14	10375 7209 8321
	24 25 26 27 28	19 28 10 23	15 18 6 13	1 0 2 9 1		2 1	19 28 8 23	1 1	1	19 28 8 22 9	19 28 6 22 9	1		1 1 0 1 9 1	5 8.7 5 5 7.3 0 3 7.8 8	15 17 5 10	6,620 7,482 9,400 7,300 5,000
	29 30 31 32 33	91 21 23 22 17	17 19 19 13	4 4 3 3		1	21 23 22 17	2		21 23 22 16	23 22 16	1		3 4 3 3	7 1.6 6 5 5.7 5 4 6.6 6 3 5.3 3	16 17 17 12	7.281 7.558 8.723 6.283
	3567901254 353334444	221212012224	216256572221	2336154	12		242 125 129 121 221 221 24	1	1	3151901224	21519012224	1		24 3 5 1 4 3 3	4 0.0 0 3 2.6 6 4 1.6 0 4 0.2 5 4 3.3 3	217 115 115 115 115 121 121	7,5,3,9,6,6,6,6,6,6,6,6,6,6,6,6,6,6,6,6,6,6
	4467 448901233 55555	21112225075	1 34	612331113	2 1 1	1	2111222255 21112222255			243 100 152 234 197 15	19	1	1	21234113	6 0.0 0 5 2.5 0 5 3.6 6	16 22 17	10.641 12.661 7.8894 7.631 8.211 8.216 8.366
	567890123 5555666666666666666666666666666666666	24 19 19 67 76 77	20 17 14 47 77 5 6	3 2 5 2 1	1	1	23 19 19 67 76 66 710	1	1	23 19 19 67 76 66 71	7 6 6 7		1	1	4 3.7 5 4 6.2 0	17	9.835.05 7.4365.05 4.558.5 8.281 5.75.25 7.47 7.20
	65667669711277374	8 10 9 13 15 14 11 9	7 10 8 6 13 10 10 8 11	1 6 2 3 1 1 3	1		8 10 9 13 15 14 11 19			8 10 9 12 13 13 11 14	10 9 12 15 13 11			1 6 2 3 1 1 3	6 0.0 0	13 8 10 8	8.500 9.756 12.562 8.166 11.061 6.62 6.500 10.314 6.244 8.212
	77677890 77890 8123 884	5 14 9 8 30 9 8 10 8	13 9 7 25 9 8	1 5			5 1 4 9 7 2 9 8 1 0 8	1		1 4 9 8 9 8 9 8 9 9 9 9 9 9 9 9 9 9 9 9 9	1 4 9 8 8 8 9 9 9 1 0 1 0 1 0 8		1	1 1 1 1 1 1 1	66.25	139 7 259 80 106 12	8,750 6,676 14,355 11,786 12,631 12,531 12,833 9,48
	8 5 8 6 8 7	14 29 13	11 23 13	3 6			1 4 2 7 1 3	1	. 1	1 2 2	26			3 4		1 0 2 0 1 3	1010 936 1276

For renter - occupied dwelling units and vacant nonseasonal not dilapidated units, for rent.
For owner - occupied dwelling units and vacant nonseasonal not dilapidated units, for sale only.

Table 3.—CHARACTERISTICS OF HOUSING FOR CENSUS TRACTS, BY BLOCKS: 1950—Con.

		Al	l dwelling i	units.by oc d tenure	cupancy		by co	velling ur ndition a ing facili	nd ·	Occ	supled dwel	ling uni	te	Contra	ot monthly	Value ² of or unit st	ne-dwel li ng ruetures
Census tract	Block	Total	Owner occupied	Renter occupied	Vacant non- seasonal not dilap., for rent or sale	and non-	Number reporting	No private bath or dilap.	No running water or dilap.	Total	Persons room Number reporting	1,51 or more	Occupied by non- white	Number reporting	Average monthly rent (dollars)	Number reporting	Average value (dollars)
32	89 90 92 99 99	15639120	10 6 3 9 7	5		1	1.5 6.3 9.8	1		15 6 3 9 10	1.5 6 3 9		_	4	57.00	9 6 3 8 7	13.500 12.166 13.166 9.875 10.928
	94 95 96 97	8 3 17 7	16 6	1	1	1 1	7 3 17 7	1	1	7 2 17 6	17 17 6	i	!	1		1 16 7	16,500 14,21 12,14
3.3	1 2 5 6 7 8 9	20 14 13 27 24 24	11 10 9 3 7 13	9 4 4 23 14 10	1 1 1	8	20 13 13 27 24 24	21398	1 1	2045 1126 127 237	20 14 13 26 21 23	2	8 4 5 6 9 1	8343 2359 2	4 5.3 7 1 8.3 3 3 3 2 5 2 9 2 1 3 3 8 0 2 8 6 6	10 8 6 10	6.28 4.75 4.06 4.75 4.40
	11 12	11 22 30	1 5 9 6	8 0 8	7	3	11 81 30	6 4 4	8	15 26	3 6 15 26	1	3 6 6	2 2 13 19	4 0.0 7 3 9.7 8	1 3 7 4	6.00 5.28 3.68
	11567119012222	172 571 6400 133 133	8 8 6 8 7 9 13 0 17 11	131 645599 6399 1391	3 3 3 1	1 1 2	178 54 60 163 33 13	93 5 5 167 669 8	1 1	16941689752 4511322	1693 455 151 1935 1	1 1	23437 1712 1253 1	113 433 330 6119 2	8136 8544 86678 89611 86654 86654 88668	4 4 5 5 19 11 118 113	43.4560774 43.54.660774
	2456789012	213 178 20 187 184 1830	1339 148 148 155 17	706553533611	1 1 1 1		2378087820 1378087820 1420	885854 96	1	2035 158 177 177 181 28	203 15 167 18 167 18 141 27) a	1 1 5 3	70 10 74 35 32 15	38.85 87.10 33.48 31.00 46.66 37.40 44.00 33.40	11920 10835 1200 1200	4,751 4,74 4,74 4,30 6,40 5,30 6,70 6,30
	33555789012 35555555444	30 18 24 4 173 5 3 2	20 18 12 15 6 45 5	130 55 8 182 123 16	1	1	2 4 1 6 1 3 5	8	3	33 88 17 33 24 13 15 28	38873343 17343 243 135 21	3	1 1	12 11. 4 18 18 13 8	3 9.4 1 4 6.63 4 7.50 4 6.50 4 4.27 8 8.4 6 5 9.7 5 4 3.7 3	5090 & 355 S	5.58 6.94 5.15 9.70 13.33 11.63 30.66
	445 445 447 449 551 55	17 147 144 393 2121 221 221	95 84 151 119 17 13 16	34 9 14 76 8 37 5	1 1 1		138 383 17 21 21	8 3 2 2 3 5	1 2	4 3 4 4 3 2 2 1 7 2 2 0 2 1	13 38 22 17 21 20 20	3	1 2) 3	8 0.4 8 6 3.8 8 2 9.4 6 4 9.0 0 4 4.0 0 4 6.6 6 3 9.2 8 3 8.6 6	80 11 10 18 15	1637 6,38 6,30 7,55 6,89 6,06 7,80 6,36
	55555555666666666666666666666666666666	18 19 10 17 137 8 4 7	15 11 8 12 9 23 6 4 6	1		1	1.9	1 2	1	17	18 9 17 12 25 8		1	27 14 33 22 1	4 1.1 4 3 5.0 0 3 8.3 3 4 1.6 6	9	5,90 6,61 8,31 4,87 6,208 1,810 6,37 1,3,83 1,8,98
	6 5 6 6 6 8	1.0 1 2	10				3. O			10	10					10	88.90
3 4	123 34 56 78 90	21 25 65 1 7 8 7 106 1 5	2 3 2 6 4 9	1 2 5 2 3 1 3 3 1 3 3 1 3 3 1 3 1 3 1 3 1 3 1		L	1 7 6 7 6 7 6 7 6 7 6 7 6 7 6 7 6 7 6 7	1		1 1 1 1 1 1 1 1 1 1 1 1 1 1 1 1 1 1 1 1	13			1 2 4 1 1 5 2 2 1 1 2 2	6 5 5 0 6 9 0 9 8 0 0 0	2	38.04 15.87 18.60 13.50 19.00 21.87

¹For renter - occupied dwelling units and vacant nonseasonal not dilapidated units, for rent.

²For owner - occupied dwelling units and vacant nonseasonal not dilapidated units, for sale only.

Table 3.—CHARACTERISTICS OF HOUSING FOR CENSUS TRACTS, BY BLOCKS: 1950—Con.

		. Al	l dwelling an	units by oc d tenure	cupancy		by co	velling u ndition s ing facili	nd	Occ	supled dwe	lling un	its	Contra	ct monthly rent ⁱ	Value of o	ne-dwelling- tructures
Census tract	Block	Total	Owner occupied	Renter occupied	Vacant non- seasonal not dilap., for rent or sale	Other vacant and non- resident	Number reporting	No private bath or dilap.	No running water or dilap.	Total	Persons roor Number reporting		Occupied by non- white	Number reporting	Average monthly rent (dollars)	Number reporting	Average value (dollars)
34	12334568901	112211 11211 1 5 8 8 7 1 5	11 79 68 59 65 12	16363 8213	1		1232 1122 11568 715	1 2		11121157865 11111157865	122211548514	1.		16762 4212	4 9.3 3 7 6.6 6 4 4.5 0 7 8.0 0	11 5 8 5 8 3 7 5 4	122700 113250 113250 16256 13660 10300 19380
	2345 2222 2222 2222 2222 2232 2232 2331 2321 2331 2	26 174 9 15 21 20 10 28 11	16 14 9 11 16 17 9 4 10	10 3	2 2 1 1	. 1	25648 151200 2008 11	з	a	2674939 1199 11997 11	247 483198 1198 2611		70 20 20 20 20 20 20 20 20 20 20 20 20 20	7 3 2 2 3 1 1 1 1 1 1 1 1 1 1 1 1 1 1 1 1	6 6.7 1 4 6.6 6 5 8.3 3 5 3.3 3	134 8 105 179 200	11.69 10.46 10.00 12.18 11.47 11.44 10.38 12.89
	2345689012 3333333444	92 8 17 20 23 18 22	7 8 14 17 16 17 15 19	3 17 2 6 2 13	2		8 85492862 13121 2	1		9 17 34 183 17 6 22	8 17 33 17 22 15 22	1		1 3626213	6 0.0 0 5 0.0 0 6 5.8 3	7 88875558	8.22 8.57 8.56 8.66 13.25 12.50 14.46 13.10
	434 445 447 450 123	153 112 112 115 225 115	13 11 93 114 215 118	2 2 3 3 3 1 1 1			11 122 122 125 125 125 125	5		153 124 152 153 153	15 11 22 14 15 22 15 15		12	2 1 9 3 1 1	64.22 51.00	13 10 9 10 9 14 18 14 18	8.84 8.57 1 0.11 9.20 8.77 1 1.06 1 1 0.85 1 6.33
	54678 5555 5666666666666666666666666666666	26 16 11 12 13 10 10 10 10 10 10 10 10 10 10 10 10 10	2757 157 177 274 965 19	1 3 5 5 3 8 1	1 1	1 2 1	258117240981 10981	3		88827249960 421349960	28 18 11 16 3 4 8 8 46 20	1	1	135 5 10 1 2 1	9 0.0 0 6 9.0 0 4 7.6 0	251470455229 21470455229	137587 537587 925769 92576 93576 97314
	6566869701723745	18 20 20 20 20 20 21 20 21 20 21 20 21 20 21 20 21 20 21 20 21 21 21 21 21 21 21 21 21 21 21 21 21	14 133 239 19 18 18 14 18	37 21 33 20 4		1	1222122212			70509140 2212221222122	170 205 208 181 230 230 13			3621 322 s	5 5.0 0 4 5.6 6 8 3.3 3	2029981848	1 0.87 8.58 1 3.38 1 1.97 1 1 1.50 1 0.41 1 1.71 1 2.13
	778779881288388888888888888888888888888888888	25990 1290 2682 1227	22 11 12 18 15 19 14 20 17	3 4 2 2 1 5 7 3 1	1	1 1 1	2594906317	1	1	244859906717 217217	22 14 18 24 29 20 21 27 21 21	1.		34115631	65.00 52.75 49.20 52.50 72.66	20111748107	1148 10668 10368 1037 928 9264 1178 1257
	8788990923 993995 995	2571259750	2344 149 121297 28 18	313213			225512259750 221221 221			265 177 225 197 50	264 26 20 18 149 75 18	1		712217 22	7 3.3 3	234361197217	12.26 10.50 9.46 9.75 13.01 9.27 9.00 1.24 8.11
	98 99 100 101	17 13 21 17	11 10 18 17	5 3 2	1		17 13 21 17			16 13 20 17	14 13 19 17	1		5 3 2	5 5.2 0 4 1.6 6	9 10 17 17	8.33 10.25 11.08 12.20
3 5	1	5	5				5			5	5					5	40,00

For renter - occupied dwelling units and vacant nonseasonal not dilapidated units for rent.

For owner - occupied dwelling units and vacant nonseasonal not dilapidated units for sale only.

Table 3.—CHARACTERISTICS OF HOUSING FOR CENSUS TRACTS, BY BLOCKS: 1950—Con.

•		٨١	ll dwelling	units by or id tenure	eupaney		by co	velling u ndition a ing facili	ınd	Occ	eupied dwe	ling un	its	Contra	es monthly rent ¹	Value ² of o	ne-dwelling- ructures
Census tract	Block	Total	Owner occupied	Renser occupied	Vacant non- seasonal not dilap., for rent or sale	Other vacant and non- resident	Number	No private bath or dilap.	No running water or dilap.	Total	Persons room Number reporting		Occupied by non- white	Number reporting	Average monthly rent (dollars)	Number reporting	Average value (dollars)
35	27456890112	6 4 12 10 15 23 7 27	4 4 1103 1203 151	1 1 3 3 8 3	1 1 3	1	64204537773	4		64203536314	64 1.29 3.53 2.33 2.33			1 3 4 11 2	7 5.0 0 6 3.7 5 4 3.4 5	1 4 4 1 0 7 7 3 1 3 1 9 1 1 8	5375000 225400 224428 14330 144330 144330 17662 7777
	11567 1189012 222	179 110 115 122 127 113	11796760221311	8 1 1 2 5 3 8	3	1	1830541731	s		17939512753	17936 139117 1317 133	1.		6 2 4 3 8 8 2 5 1 2	4 1.3 3 6 8.6 3 5 1.2 5 5 1.6 6 7 4.3 7 6 0.8 3 8 3.0 0	10 5 7 4 1 4 7 8	8,350 11,000 7,285 7,500 8,528 8,528 8,500 7,375
	2345 23789 2373 2373 2373	22 13 14 15	9 6 13 9 10 6 6 10 3 3	22 9 4 3 9 4 6 8	1 1	1 1	117122114305119	1 3 1 5 3	1 1 1 1	1182 333 115 116 1219	11 7 23 13 15 10 16 20	1.		8887704666 1	6075 5333 64337 73375 48336 45316	7 5 10 6 8 5 6 9 2	8.857 7,300 7,430 8,416 7,625 8,100 10,166 9,812 9,545
	334 335 337 338 338 340 442	184 124 103 119 105 156 8	16 117 7 9 8 7 113 43	23 77 32 11 33 41	. 8		11440388568 11568	3 1 2		1121019 1119 11564	184440 1240 1189 1563	1		13784113240	5 B 3 3 3 4 5 0 0 0 0 0 0 0 0 0 0 0 0 0 0 0 0 0 0	1 6 8 1 6 8 6 6 1 2 1 1 3 8	14.093 8.937 9.656 9.583 9.916 9.000 7.002 10.026
	4456789012 4456789012	10 139 173 23 19	8406021364 121364	2 1 3 2 7 1 8 1	1	1	1 1 7 7 3 1 3 6 1 4	2	2	105387383774	10537731227312274			28 3 1 7 1 7 1	68.33 51.71 70.00	7 3 6 6 7 11 11 12 15	7371 8333 9,250 9,583 8,833 10,409 13,333 13,115
	534 555 557 559 661 662	883 202 203 125 150 40	6 19 16	88683611428	1 1		78702585 100 110	1 1	1	8720258590	8720248 82224 1590			2878361411	4 9.0 0 6 3.7 1 9 1.7 5 3 7.6 6 5 7.1 6 5 8.7 5	14 10 10 10 17 5 11 5	14.500 14.107 9.150 10.170 7.562 8.382 11000 5.500 24.046
	63 645 666 67 68 69 70 713	18 91 19 99 11 56 13 22	149897641330	2 2 2 3 7 3 4 2	1	1	19199915532	1		1909981572	189 1000 11433 23			4 1 2 2 7 3 4 2	7 8.25 5 4.28 8 6.02	118997548339	143623 888840 118653 888140 10823 14884 1384 1014
	73 745 775 776 778 799 818	176472011211211214	117445 12090 104	2 2 2			1166479011114	1 1	1	137647201124	13564733011114			1 2 2 3		8 13 14 3 4 20 19 10	15000 12730 13000 16000 11000 12400 15944 13630 14750
	8 4 5 6 7 8 9 8 9	7 12 8 5 12 12 17	7 11 8 5 9 10 15	1. 3. 2. 2. 2.			7 1 2 8 5 1 2 1 2 1 7	\\\\\\\\\\\\\\\\\\\\\\\\\\\\\\\\\\\\\\		1 3 5 5 5 1 2 3 1 7 1 7	7 18 8 5 12 12 17		<u> </u>	1 3 2 2	109.33	7 11 8 5 9 10 15	8,971 13,909 11,625 12,700 15,555 14,750 11,800

For renter - occupied dwelling units and vacant nonseasonal not dilapidated units, for rent.
For owner - occupied dwelling units and vacant nonseasonal not dilapidated units, for sale only.

Table 3.—CHARACTERISTICS OF HOUSING FOR CENSUS TRACTS, BY BLOCKS: 1950-Con.

Citation (and language)			l dwelling				All de	velling us ndition a ing facili	nits ind		upied dwel		~	Contra	t monthly	Value ¹ of o	ne-dwelling - ructures
Census tract	Block	Total	Owner occupied	Renter occupied	Vacant non- seasonal not dilap., for rent or sale	and non-	Number reporting	No private bath or dilap.	No running water or dilap.	Total	Persons room Number reporting		Occupied by non- white	Number reporting	Average monthly rent (dollars)	Number reporting	Average value (dollars)
35	9123 913 994 999 999	12 17 12 12 13 13 7	9 14 10 12 12 13	2 2 2	1		12 17 12 11 12 13 7	1		11 16 12 13 13 7	11 16 12 12 12 13 7			1 2		7 13 10 10 12 13	11.328 16.307 11.900 13.150 15.125 19.083
	99 1001 1002 1003 1005 1006 1007 1008 1009 111	10 131 12 17 17 131 235 29	9 131 16 166 203 27 9	3 1 1 4 1 1 8		1	10 11277 11277 11328 10			10 11127731490	10 11267711148800			3 1 1 4 1 2 1	101.66 45.75	9 13 11 16 16 20 22 25 8	17.833 18.538 18.636 12.988 15.031 18.750 14.300 15.8640 13.500
	11114 1115 11120 1120 122	14 11 12 12 13 5 9 10 10 9	12 10 10 12 11 5 8 10	1 1 1	2		14 11 12 12 15 9 10 10 9			121 1122 159 1008	2111225900B			1 1		110 110 110 5 10 10 8	15.273 14.740 14.700 13.272 28.600 14.250 16.600 13.900
	122567 12267 1229 12331 1333	9 9 9 20 28 9 8 18	9 9 9 19 28 7 7 17 9	2 3 1 1.			9 9 9 28 9 8 17 8			9990898 2898 199	9 9 9 20 28 9 8 18		,	1 2 1 1		9998 18766678 187	15000 13444 16722 13980 14666 12205 13500
	133 1335 1356 137 1389 1441 142	11 78 15 18 37 12 29	11 67 14 17 3 7 12 26	1 1 1 1 2		1	11 7 8 15 18 3 7 11 29			11 78 15 18 3 7 12 28	11 7 8 15 18 7 16 28			1 1 1 1 1 1 1 1 1 1 1 1 1 1 1 1 1 1 1 1		116637737164 24	1146000 1146000 1146000 11430 11435 11450 11435 11435 11435 11435
	143 1445 1446 147 148 149 150	32 11 7 10 15 7 2	32 10 7 10 13 6	1 2		1	31 11 7 10 15 6	1	1	32 11 7 10 15 6	32 11 7 10 15 5			1 2		31 10 10 13 5	13.693 15.600 15.1100 11.115 10.300 13.588
	1513 1554 1556 1557 1557 1560 1160 1163	12 6 12 3 4 0 4 6 12 13 10 9	6 12 6 12 29 40 5 11 11 7 9	1 1 2 2 1			12 62 130 46 103 103 109	1	1	7 12 6 12 30 40 6 12 13 10 9	7 11 6 12 30 40 6 12 13 13 10 9			1 1 1 2 2 1		62 61190500799	1445 8315 12314750000 1231475000 1115 1115 1116 1146 1165 1165
	164 165 1667 1668 169 170 171 173	11 11 10 11 12 39 30 7	10 11 10 10 7 12 38 30 7	1 1 2			11 11 10 11 12 38 30 7			11 11 10 11 17 12 39 30 7	11 11 10 11 17 12 39 30 7	1		1 1 1 1		9 11 10 10 7 12 37 30 7	16277 152860 15714 150027 160027 13985 1420
	174 175 176	11 13 5	10 12 5	1		1	11 13 5			10 13 5	10 13 5			1		10 11 5	15500 15318 16900
36	5	10	6	3		1.	10	1.	1	9	9			3	27.00	6	4.750

¹For renter - occupied dwelling units and vacant nonseasonal not dilapidated units for rent.

²For owner - occupied dwelling units and vacant nonseasonal not dilapidated units for sale only.

Table 3.—CHARACTERISTICS OF HOUSING FOR CENSUS TRACTS, BY BLOCKS: 1950—Con.

		Al	l dwelling t	inits by oc d tenure	cupancy		by con	relling ur ndition a ing facili	nd l	Occ	upied dwel	ling un	its	Contra	ct monthly rent		ne-dwelling- ructures
Census tract	Block	Total	Owner occupied	Renter occupied	Vacant non- seasonal not dilap., for rent or sale	Other vacant and non- resident	Number reporting	No private bath or dilap.	No running water or dilap.	Total	Persons roon Number reporting	1.51 or more	Occupied by non- white	Number reporting	Average monthly rent (dollars)	Number reporting	Average value (dollars)
36	7 8 9 10 111 114 115 116 17	2270 2270 1155 1055	3276623544	12 4 16 2 5 1	1 2 1 1 1	7	22 21 10 15 49 55	13 12 51	9 1 23 1 1	144 149 143 1055	1416345055	5 1 1	1	1 2 4 1 6 1 4 1	34.08 38.75 32.83 33.25	322 197 235 44	4.533 4.333 4.642 6.000 4.500 3.750
	11332274567	12377725432	2 2 8 6 3 3	1 6 8 4 1	3	1 1	37 36 12 5	3	3	3 7 34 12 4 3	3 7 34 12 4 3	1	5 2	1, 6, 9, 1, 1	29.00 56.66	2 1 22 5 3	6,65 7,90 7,00 6,50
	889 3318 338 338 338 338 338	3194875 375 171	363 65 9	1 1 6	я	1	11 9 4 5 5	3	3 1 1 2	7 8 4 7 5	7 8 4 6 5	1 1	2	6 2 1 1 7	3 8.6 6	25 2 4 3	4.20 5.00 14.16 7.98
	39 40	9 8	6 7	1	1		9	ន 5	1 3	8 8	8			1		8 7	6.17 4.64
37	1 2 3 4 5 6 7 8 9 5 1 5	10 12 13 16 16 16 16 16 16 16 16 16 16 16 16 16	9 11 16 16 10 16 10 16 10 10 10 10 10 10 10 10 10 10 10 10 10	1 1 2 2 4 2 2 8			10 12 12 18 15 15 16	1	-	9 12 13 18 16 14 18 41	9 12 12 18 16 14 14 40 6	ì		1 1 1 1 3 1 2	5 0.0 0	9 11 10 15 16 11 14 37	7.44 9.63 7.20 12.10 12.48 8.36 9.10 20.41
	1683457899031	18 83 15 14 19	163 714 117 25 27	1 1		1	1	1	1	17 80 15 14 19 39 29	17 78 15 14 19 3	:	1	1 7 1 1 1 3 1 2	61.69	13 14 14 3	24.25 11.4.2 9.7.57 10.8.3 9.5.6 10.8.3 10.8.3 10.8.3 10.8.3 10.8.3
	3 2 3 3 4 3 1 5 5 5 5 5 7 5 5 5 7	9	8 16 10 8 8 4	2 3 1		3 3 3	10			9 1 8 1 0 8 1 0 5 7 4 8	107			2 2 1		8 16 10 7 8 4 6 3 6 5	1031 1135 2275 964 741 925 536 1316 210
	5 0 0 1 2 3 4 5 6 6 7 8 6 6 7 8	1 7	127	,	1	1	1 1 2			1 2 7 7 9 8 8 5 5 5 5 5 5 5 5 5 5 5 5 5 5 5 5 5	1 1	7 9 3 3		1		6 12 7 8 8 6	31.8 24.1 17.2 13.1 12.5 14.2
	6 6 6 6 6 6 6 6 6 6 6 6 6 6 6 6 6 6 6	, ,	1.0	:	3 8	1	1 10	5		10	1	3			3	12 3 7 7	30.0
38		3 11		4	5	1	1 1 1 1 1 1 1 1 1 1 1 1 1 1 1 1 1 1 1 1	5	5	1 4 6 3 1 2 3 3	5 4 5 1 3 1 1 0 2 3	9 6 9 1		4	5 4 2.4 5 5 8.0 1 4 3 3.7 1 7 0.6	0 29 5 6 17	6.7

For renter - occupied dwelling units and vacant nonseasonal not dilapidated units for rent.
For owner - occupied dwelling units and vacant nonseasonal not dilapidated units for sale only.

Table 3.—CHARACTERISTICS OF HOUSING FOR CENSUS TRACTS, BY BLOCKS: 1950—Con.

		All	l dwelling i	inits by oc d tenure	cupancy		by co	velling ur ndition a lug facili	nd	Occ	upied dwel	ling un	Cs ,	Contra	et monthly ent	Value ² of o unit a	ne-dwelling ructures
Census traet	Block	Total	Owner occupied	Renter occupied	Vacant non- scasonal not dilap., for rent or sale	Other vacant and nen- resident	Number reporting	No private bath or dilap,	No running water or dilap.	Total	Persons room Number reporting	1.51 or more	Occupied by non- white	Number	Average monthly rent (dollars):	Number reporting	Average value (dollars)
38	10 11 12 13	2627722 4522	22 33 50 25	3 8 6 2	1 1 1		26 41 56 26	3	1	25 41 56 27	25 40 54 27			3 8 5	60.00 5375 39,60	22 33 45 25	909 892 855 766
	14 15 16 17 18 19	22 15 4 30 38	20 14 4 22 30	2 1 8 8			21 15 4 29 38	5	4	22 15 4 30 38	21 15 4 30 38	1		2 1 7 6	5 5.1 4 4 9.1 6	1 b 1 4 20 29	5.84 6.03 5.75 8.89 8.66
	223456789	29 13 10 14 73 133 20	2423 1363 1639 115	51 23 11 1	4	1 1	29 13 14 7 3 13 13	1		29 3 13 10 14 7 3 9 12	29 130 147 19 19	1		5 1 2 1 1	38.20	2 4 2 3 8 3 6 3 5 1 5 1 5 1 5 1 5 1 5 1 5 1 5 1 5 1 5	7.35 7.11 6.93 7.79 7.28 5.50 8.60 10.40
	3123333557 3333333333333333333333333333333	14 10 10 11 22 33 16 21 19 22	130 109 102 239 177 20	1 1 1 1 1 1 2	3 6 3 2		14 10 10 11 22 33 16 21 18 22	1	1	14 10 10 11 22 30 18 17 22	14 10 10 11 22 23 23 24	1		1 1 1 1 2		109 109 1217 96 145 180	99.25 99.25 99.25 112.58 12.58 12.58 12.58
	401 423 445 445 447 448 449	2172 200 116 115 115 115 115	1641594412145	3 3 1 1 1 1 1 1	. 2	1	21 17 22 6 10 16 15 15 5	1	1	19 17 28 60 10 11 15 13 14	32 10 14 15 12			11111	63.50 7833	154 255 144 1134 15	188.55 180.59 113.03 113.03 113.03 113.03 113.03 113.03
	55555555555555555555555555555555555555	18 22 15 17 31 13 32 31	17 12 17 3	1. 3			18 15 15 3			1 8 1 5 1 7 3	1.5 1.6 3			3	75.00	17 10 17 2	12.21 13.4 13.4 17.9 14.1
•	60 61 63 64 65	3 3 7 8 4 5	8 3	1.	1	1.	3 3 7 8 4 5	1		3 2 7 8 3 5	8			1		3 6 8 3 4	13.8 13.0 12.6 9.9 10.6
3 9	1 2 3 4 5 6 7 8 10	16 19 10 10 3 18	16 9 9 9 3 16	2		1	19 7 16 9 10 10 3	8		1.9 6 1.6 1.0 1.0	16 16 10 10			7 2 1 1 2	4 6,4 2	10 4 16 9 8 8 3	8.3 8.8 38.1 12.1 10.5 15.2 28.1 12.7
	12 14 15 16 17 18 190 21 22	58 333 16 8 9 14 23	4 6 31 16 8 9 14 22 17	1			1 8 5 8 3 1 6 8 9 4 3 9 1 2 3 9			1 8 8 9 1 2 1 2 1 2 1 2 1 2 1 2 1 2 1 2 1 2 1	5 8 31 16 16 18 19 14 14 14 15 16 16 16 16 16 16 16 16 16 16 16 16 16			1 1 1 2		16 46 30 15 8 9 14 21	12.4 10.5 14.5 14.0 15.3 15.3 28.8 15.6
	234556789901	1 18 21 15 10 11 18	16 18 15 8 11	1 1	1	1	3 18 21 15 10 11 17			111111111111111111111111111111111111111	7 17 9 19 5 15 0 10			1 1 2	1	3 15 19 14 7 10 8	19.3 36.4 29.9 23.4 20.2 39.6 25.6 26.1

For renter - occupied dwelling units and vacant nonseasonal not dilapidated units for rent. For owner - occupied dwelling units and vacant nonseasonal not dilapidated units for sale only,

Table 3.—CHARACTERISTICS OF HOUSING FOR CENSUS TRACTS, BY BLOCKS: 1950—Con.

		Al	gnillewb l na:	units by o	ccupancy		All dv by co plumb	velling us ndition a ing facili	nits nd ties	Oce	cupied dwel	ling un	its	Contra	ct monthly rent ⁱ	Value ² of on unit str	e-dwelling - ructures
Census tract	Block	Total	Owner occupied	Renter occupied	Vacant non- sensonal not dilap., for rent or sale	and non-	Number reporting	No private	No running water or dilap.	Total	Persons room Number reporting	1.51 or more	Occupied by non- white	Number reporting	Average monthly rent (dollars)	Number reporting	Average value (dollars)
39	33745578990	22 13 55 112 112 116 2	212742 1122 1132 116	11111			21.8522266 11.1111			2 2 3 3 8 5 5 1 3 2 1 2 2 1 6 7	2238 1384 122 122 16			1 1 1 1		22 12 6 4 11 12 12 16 7	25.750 24.166 23.250 25.000 167.000 18.250 20.218 22.000
1	41 423 445 456 467 489	7 18 10 10 20 16 13	7 128 90 119 114 12	1 1 2	ļ	1.	7 1 28 1 00 1 00 1 64 1 3			1 28 1 00 1 00 2 00 1 6 1 2	12 8 10 10 20 16			1 2) · · · · · · · · · · · · · · · · · · ·	12 8 10 19 13 4	14.208 19.750 12.812 16.000 17.061 23.000 18.125
4 0	1 2	9	9			3 · · · · · · · · · · · · · · · · · · ·	9		r	9	9	:		100		9	14666
	3 4 5 6 7 9 11	9 1 2 2 1 5 3 10 4	37		3		1.3			1 0 1 0	5 3 10 4 11			3		5 3 6 4 9	13,800 11,000 9,33 7,12 10,11
	1.3	7 8	7		4		7 8	.			3 8		1.	4	5.4		7,28 6,27 6,07
	1167 1189 1190 212	1. 2			1		1.2	1 3 3 3 1		1	2 1 2 5 5 5 5 5 5 5 5 5 5 5 5 5 5 5 5 5			34	5 2.5 0	4 6 4 8 3 8 11	1125 625 975 783 1182 1054
	23 24 25 26 28 29	1. 2	1	3 1 7	4 2 1 1 1	- A- B	1 1 2	7 3 8 8 3			3 2	3		2 2 2 2 2 2 2 2 2 2 2 2 2 2 2 2 2 2 2 2		3 11 7 26 3	6,96 10.00 8.78 8.44 4.86
	31 33 34	1	5 1	6	1 2		1.	7		1 1	5 1	7	į		i	13 6 10	8.52 7.75 8.35
2 2 3 3 4 4 4 4 4 4 4 4 4 4 4 4 4 4 4 4	3 6 3 7 3 8 3 9 4 0 4 1	1 1 1 1 1 1 1 1 1 1 1 1 1 1 1 1 1 1 1 1	8 1 4 1 2 9 0 1 5	9 4 5	1	1	5 1	7 9 5	5		4 1 9 5 1	9 5 5	3		2 1 5 5 5.0	16 14 9 14 5 17	7,95 7,22 4,48 7,58 9,61
	4 4	5 1 5 2	4 1 2 1	7 3 6	5 1 4		1 3	4	1	2	4 1 2 2 3 1	1 3		i.	3 22.6	1 .	7.94 8.96
е В	4 4 5 5 5 5 5 5 5 5 5 5 5 5 5 5 5 5 5 5	1 0 1 1 2 1 3	3 1 1 8 4 1 7 7	6436	1 2	1 . a	1 1	3 8 4 7 7 4	1	1	2 1 7 4 1 5 1	7 4 5 6 3			1	4 1 4 1 2 6 2 2 3	12.00 9.90 16.00 6.40
	5 5 5	6 13 7	2	3	1		1 2	5	2			5	2		3 73.3		9.2
	5 6 6	9 8 0 1 1 4	6 0	9	8	7 2		6 9	7	4	9 38 3	2 9 8 8	1		8 48.1	9	9.1 6.4
	6 6	3 2 4 5	9 3	3 7 3 6	1 1			7	2	1	6	6	-1	1	1		5.0
	6 6 7 7	7 8 9 0	53 68 53 9	3958339	2 2		1	5 1 6 8 5 3 9	1 3	1	5 13 5 8 5 5 9	5 5 8 5 8 5 9	1		2		5,6 6,4 7,3 11,1 7,3 8 6,6

For renter - occupied dwelling units and vacant nonseasonal not dilapidated units for rent.

For owner - occupied dwelling units and vacant nonseasonal not dilapidated units for sale only.

Table 3.—CHARACTERISTICS OF HOUSING FOR CENSUS TRACTS, BY BLOCKS: 1950—Con.

		Λ	ll dwelling ar	units by o	cupancy		All de	welling u ndition o	nits and	Oc	cupied dwe	lling un	its		et monthly	Value' of o	ne-dwelling- tructures
Census tract	Block				Vacant non-	Other		No	No		Persons				Average		
		Total	Owner occupied	Renter occupied	seasonal not dilap., for rent or sale	vacant and non- resident	Number reporting	private	running water or dilap.	Total	Number reporting	1.51 or more	Occupied by non- white	Number reporting	monthly rent (dollars)	Number reporting	Averago value (dollars)
40	74 75 76 77	10 10 6	10 9 6	1			1 0 9 6	1	1	1 0 1 0 6	10 9 6					10 8 6	5.530 4,787 4,900
	78 79 80 81 82 83	13 10 13 13	5 12 10 12 11 5	3 1 1		1 1 1	7 12 10 13 13	1 1 1	1	7 12 10 12 12 6	7 12 10 12 12	1 1		1 1		12 9 11 11 5	5375 4,950 5,888 5,890 7,136 5,760
	8 4 8 5 8 6 8 7 8 8	10 8 18 12 9	8 7 14 10 7	1 2 2 1	1	1 2	10 7 17 12 9	1 2 3	1	9 7 16 12 8	9 7 16 12 8	1		1 2		9 7 12 10 7	6,955 6,657 6,125 6,040 4,957
41	1 3 4 5 6 7 8 9	36 12 16 15 17 14 15 2	3 4 10 15 15 14 14 10 3	1 2 1 3 2 2		1	36 125 15 17 14 125	111111	1 1 1 1	35 126 1157 1142 1125	352 11657 117 1125	1		1 1 1 3	3 3.3 3	3 10 15 15 12 14 8	4.500 3.675 5.850 5.873 8.958 7.350 5.768 6.066
	11 13 14 15	1 12 5 2 8	10	3			12 5	1 1	1	1 2 5	12	1		1		7 3	7.671 5.233
	17 18 19 20 21	15 11 10 9	11 10 10 7	2 3 1 1		1 1 1	14 11 10 9	1 1 3	1	8 14 11 10 8 14	14 11 10 6 14			2 3	28.33	10 10 10 7	7.666 6.600 .6.400 5.300 6.157 5.292
	2345678123	8677472224	7665333	1 2	1	1 1 1	8 6 7 7 4 6	3 3 8 2		766635 4	7 6 6 6 3 5	1		1		7 6 5 5 3 3	3742 5633 3200 4860 4766 466
	355789904123	16335536764	635535454 454	1 2	٠	1 1	6 13 5 5 7 6 4	1 1 3	1	1 5 5 3 6 6 5 4	635536554	1		1		4 6 13 5 3 5 4 5 4	8 176006050 1458406630 44504450450
	44 45 47 48 49 50	4 8 1 1 1 5	8				4 B	· 2 1	1	8	4 8	1				4 8	5.1 2 5 5.0 3 7
	51 52 53	7 1 4	5	2			5 7 4	1	1	5 7 4	5 7			1		4 5 3	7.500 4300 4333
	55 56 57 58 59	14 9 7 7 3	12 9 7 6 3	1	:		14 B 7 6	3	1	14	1 4 9 7 6	1 1	. 2	1		11	3709 4537 7214 4940
	60 61 63 64 65	3 9 3 1 1	MAGAN	1		1	7 6 3 8 3 8 3	3	1	7 7 3 8 3 3	6 3 8 3 3			1		7 5 3 7 2 7 2	4.000 3.414 3.933
	66 67 68 69 70 71 73	5 2 3 5 6 4 2	4 3 5 3 4	2	1		5 3 5 6 4	1 2 1 1	2	5 5 5 4	5 5 5 4	1 2		1		4 3 5 2 4	4.650 4.333 3.340 4.250
	75 76	\$ 2 2	19	8		1	23	7	3	21	21					19	5.936

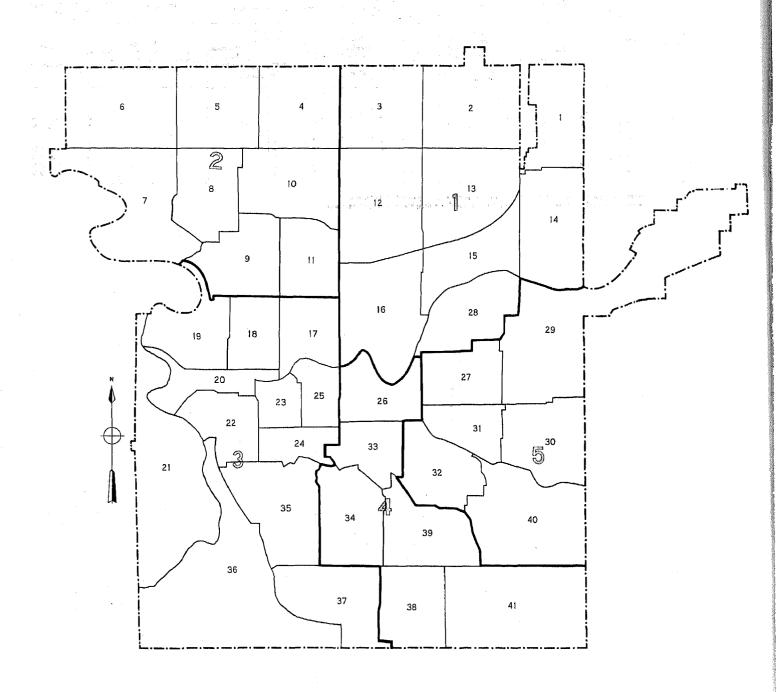
For renter - occupied dwelling units and vacant nonseasonal not dilapidated units for rent.
For owner - occupied dwelling units and vacant nonseasonal not dilapidated units, for sale only.

Table 3.—CHARACTERISTICS OF HOUSING FOR CENSUS TRACTS, BY BLOCKS: 1950—Con.

		Al	l dwelling an	units by od	coupancy	·	by co	velling u ndition a ing facil	and	Occ	cupied dwel	lling un	ita		et monthly ront!		one-dwelling- structures
Census tract	Block				Vacant non- seasonal	Other		No	No running		Persons roon	n -	Occupied	Number	Average		Average
		Total	Owner occupied	occupied	not dilap., for rent or sale	and non-	reporting	private	32.04.0	Total	Number reporting	1,51	by non- white	Number	monthly rent (dollars)	Number reporting	value (dollars)
41	77 78 79 80	11 6 2 3	9 5 2	8		1	11 6 3	3 3	1	1 1 5	1 1 5 3	1		1.		9 5	5.066 3.100
	82 83 84 85	4 3 4 5	4 3 4 5			,	4 3 4 5	2 1 3 3	1 1 2	4 3 4 5	4 3 4 5			,		4 3 4 3	5,250 5,833 7,075 4,500

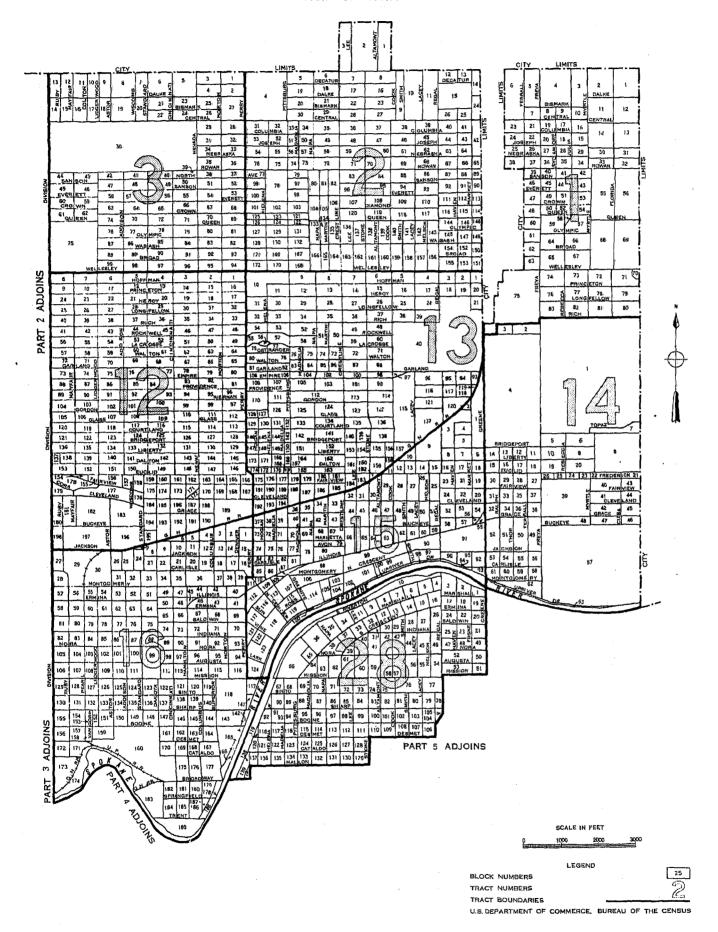
¹For renter - occupied dwelling units and vacant nonseasonal not dilapidated units, for rent.

*For owner - occupied dwelling units and vacant nonseasonal not dilapidated units, for sale only,

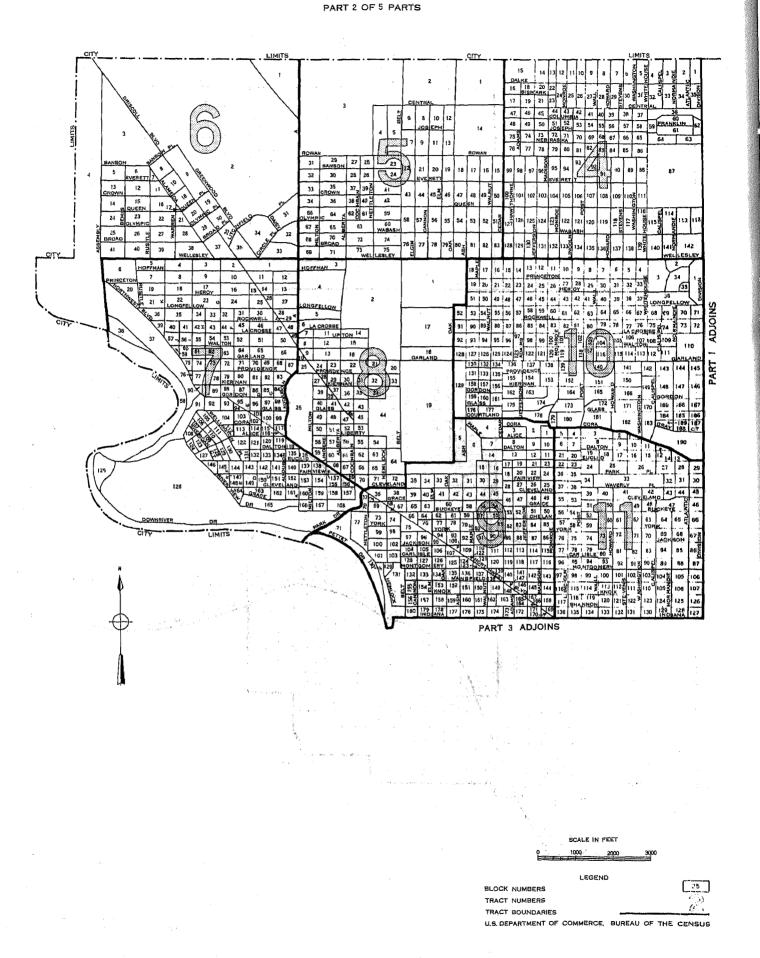


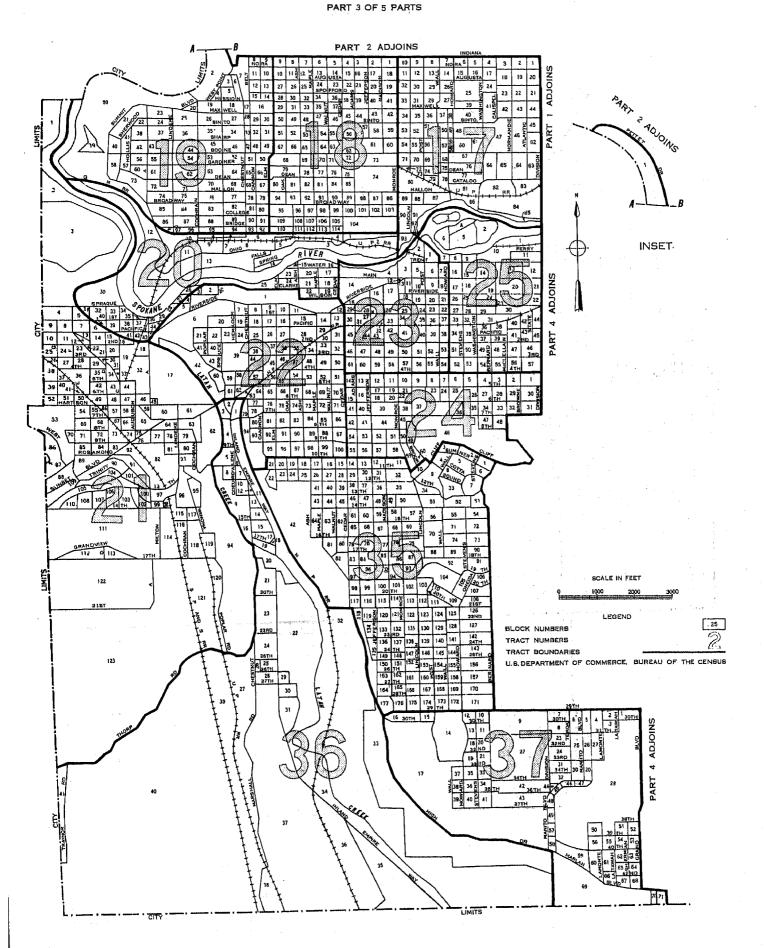
SPOKANE, WASHINGTON, BY CENSUS TRACTS AND BLOCKS: 1950

PART | OF 5 PARTS

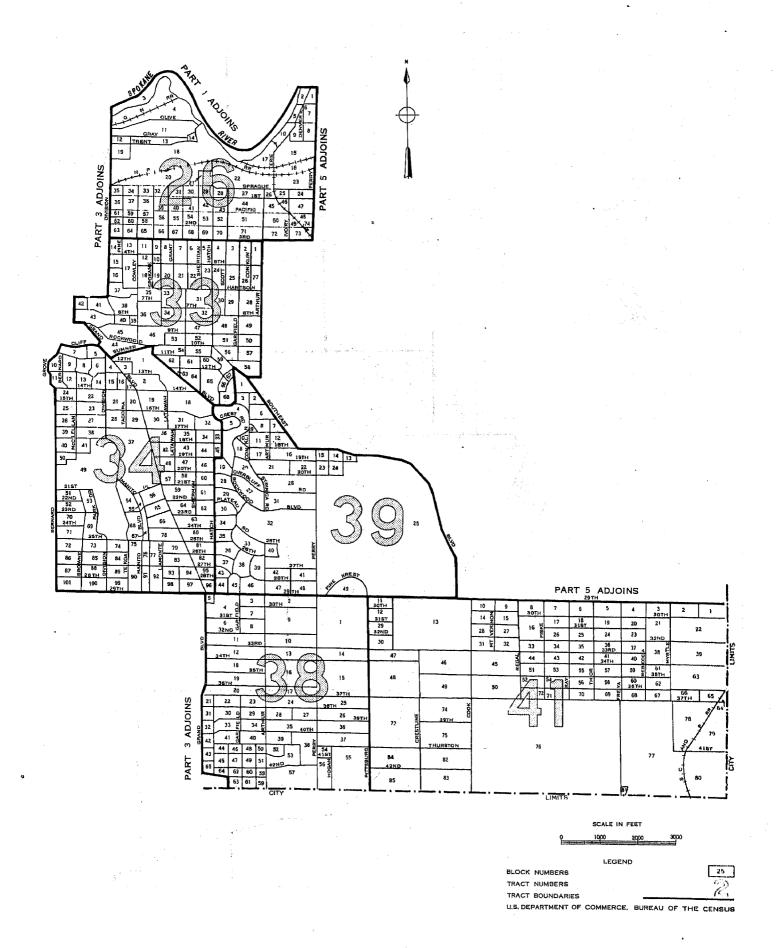


SPOKANE, WASHINGTON, BY CENSUS TRACTS AND BLOCKS: 1950





SPOKANE, WASHINGTON, BY CENSUS TRACTS AND BLOCKS: 1950 PART 4 OF 5 PARTS



SPOKANE, WASHINGTON BY CENSUS TRACTS AND BLOCKS: 1950 PART 5 OF 5 PARTS

