
1950 UNITED STATES CENSUS OF HOUSING

U.S. DEPARTMENT OF COMMERCE · BUREAU OF THE CENSUS



TERRE HAUTE, IND. BLOCK STATISTICS

U. S. CENSUS OF HOUSING: 1950

Volume

- I General Characteristics
- II Nonfarm Housing Characteristics
- III Farm Housing Characteristics
- IV Residential Financing
- V Block Statistics

Housing statistics for census tracts are to be included in the Population reports on census tracts.

U. S. CENSUS OF POPULATION: 1950

Volume

- I Number of Inhabitants
- II Characteristics of the Population

Succeeding volumes will cover the following subjects:

Census Tracts, Nativity and Parentage, Nonwhite Population by Race, Persons of Spanish Surname, Institutional Population, Differential Fertility, Labor Force Characteristics, Occupation, Industry, Income, Internal Migration, Education, Characteristics of Families and Households.

UNITED STATES CENSUS of HOUSING: 1950
U.S. DEPARTMENT OF COMMERCE
BUREAU OF THE CENSUS

ROY V. PEEL, Director

CHARLES SAWYER, Secretary



BLOCK STATISTICS

TERRE HAUTE

Prepared under the supervision of Howard G. Brunsman, Chief Population and Housing Division

1950 HOUSING CENSUS REPORT VOLUME V, PART 193

UNITED STATES GOVERNMENT PRINTING OFFICE 1951

BLOCKS · WARDS



BUREAU OF THE CENSUS

ROY V. PEEL, Director

A. Ross Eckler, Deputy Director
Howard C. Grieves, Assistant Director
Conrad Taeuber, Assistant Director
Morris H. Hansen, Assistant Director for Statistical Standards
Robert Y. Phillips, Assistant Director for Operations
Calvert L. Dedrick, Coordinator, International Statistics
Frank R. Wilson, Information Assistant to the Director

Population and Housing Division-

HOWARD G. BRUNSMAN, Chief WAYNE F. DAUGHERTY, Assistant Chief for Housing ROBERT B. VOIGHT, Assistant Chief for Operations HENRY S. SHRYOCK, Jr., Assistant Chief for Population EDWIN D. GOLDFIELD, Program Coordinator

Quality and Equipment Statistics—Robert C. Hamer, Chief Inventory Statistics—Carl A. S. Coan, Chief Developmental Programs—J. Hugh Rose, Chief Residential Financing—Junia H. Honnold, Chief Territories and Possessions—Joel Williams, Chief Statistical Sampling—Joseph Steinberg, Chief Statistical Procedure—Morton A. Meyer, Chief Processing Operations—Milton D. Lieberman, Chief

Administrative Service Division—Walter L. Kehres, Chief Agriculture Division—Ray Lurley, Chief Budget Officer—Charles H. Alexander Business Division—Harvey Kailin, Acting Chief Field Division—Lowell T. Galt, Chief Foreign Trade Division—J. Edward Ely, Chief Geography Division—Clarence E. Batschelet, Chief Governments Division—Allen D. Manvel, Chief Industry Division—Maxwell R. Conklin, Chief Machine Tabulation Division—C. F. Van Aken, Chief Personnel Division—Helen D. Almon, Chief

SUGGESTED IDENTIFICATION

U. S. Bureau of the Census. U. S. Census of Housing: 1950. Vol. V, Block Statistics, Part 193.
U. S. Government Printing Office, Washington, D. C., 1951.

For sale by the Superintendent of Documents, U. S. Government Printing Office, Washington 25, D. C., or any of the Field Offices of the Department of Commerce - Price 20 cents

PREFACE

This report presents statistics on characteristics of dwelling units by blocks for the city. The tabulations are based on data from the 1950 Census of Housing, taken as of April 1, 1950. Authorization for the 1950 Census of Housing as part of the Seventeenth Decennial Census was provided by the Housing Act of 1949, approved July 15, 1949.

The major portion of the information compiled from the 1950 Census of Housing appears in Volume I, General Characteristics; Volume II, Nonfarm Housing Characteristics; Volume IV, Residential Financing; and Volume V, Block Statistics. Volume V consists of separate reports, issued as bulletins for each of the 209 cities which in 1940 or in a subsequent census had a population of 50,000 or more. These reports will not be bound into a single publication.

The subjects covered in both the 1950 and 1940 reports on characteristics of dwelling units by blocks are substantially similar.

This report was prepared under the direction of Howard G. Brunsman, Chief, Population and Housing Division, and Wayne F. Daugherty, Assistant Chief for Housing. Robert C. Hamer, Chief, Quality and Equipment Statistics Section, was in charge of coordinating the content and the format of the report with assistance from Carl A. S. Coan, Chief, Inventory Statistics Section; Floyd D. McNaughton, Chief, Equipment and Facilities Unit; Beulah Washabaugh, Chief, Tenure and Vacancy Unit; and Walter A. Hines. The compilation of the statistics was under the supervision of Robert B. Voight, Assistant Chief for Operations.

The collection of the information on which these statistics are based was under the supervision of Lowell T. Galt, Chief, Field Division. The geographic work, including the assignment of all block numbers and the preparation of maps, was under the supervision of Clarence E. Batschelet, Chief, Geography Division. The data were tabulated under the supervision of C. F. Van Aken, Chief, Machine Tabulation Division.

December 1951

CONTENTS

INTRODUCTION

General Related reports Use of data Comparability with 1940 Housing Census data Definitions and explanations Dwelling unit Occupancy and tenure	1 1 1 1 1 2	Definitions and explanations—Continued Persons per room Color of occupants Contract monthly rent Value of one-dwelling-unit structures Number reporting	2 2 2
Condition and plumbing facilities		Block identification	2
Table 1.—Characteristics of housing for the city: 1950			3

Map of city, by blocks, appears following last page of tables.

VI

BLOCK STATISTICS

INTRODUCTION

GENERAL

Volume V of the Reports on Housing consists of a separate report for each of the 209 cities which in 1940, or in a subsequent census prior to 1950, had a population of 50,000 or more. Each report presents for the city, by blocks, tabulations for a limited number of subjects obtained in the Census of Housing. The subjects in these reports are similar to those in the block statistics supplements to Volume I of the reports of the 1940 Census of Housing. The subjects in this report present the number of dwelling units classified by occupancy and tenure, condition and plumbing facilities, persons per room, color of occupants, average contract monthly rent of renter-occupied and selected vacant units, and the average value of one-dwelling-unit owner-occupied and selected vacant structures. In table 1, the statistics for these subjects are summarized for the city. Table 2 contains the statistics for wards; these are the only statistics for wards that will be published from the 1950 Census of Housing. In table 3, the data are presented by blocks within wards and block areas. Maps identifying the location of each block and the ward boundaries are a part of this report.

Related reports.—Related statistics for this city are contained in the Reports on Housing, Volume I, General Characteristics; and in the Reports on Population, Volume I, Number of Inhabitants, and Volume II, Characteristics of the Population.

The Reports on Housing for each State in Volume I present data on the characteristics of dwelling units for the State by residence (urban, rural nonfarm, and rural farm), for standard metropolitan areas, urbanized areas, counties, for urban places, places of 1,000 to 2,500 inhabitants, and rural-nonfarm and rural-farm dwelling units for each county. Each report includes the following subjects: occupancy, tenure, race of occupants, type of structure, year built, condition and plumbing facilities, water supply, toilet and bathing facilities, number of rooms, number of persons, persons per room, electric lighting, heating equipment, heating and cooking fuels, refrigeration equipment, kitchen sink, radio, television, and, for nonfarm units, the contract monthly rent, gross monthly rent, and value of one-dwelling-unit structures.

Volume I of the Reports on Population shows the 1950 population of each county and of each minor civil division within the county. It also contains figures for each incorporated place, for each unincorporated place with 1,000 or more inhabitants, and for incorporated places of 5,000 or more by wards. A special series of tables presents data for each urbanized area giving the incorporated places and portions of minor civil divisions within it.

Volume II of the 1950 Population Reports contains statistics on the general characteristics of the population. Chapter A of this volume repeats the figures on number of inhabitants as shown in Volume I; Chapter B presents demographic, economic, and social characteristics of the population; and Chapter C gives more detailed cross-classifications for States and large cities and standard metropolitan areas.

Use of data.—The tabulation of housing characteristics for areas as small as city blocks provides descriptive material of considerable value for technical studies of housing in the city. The statistics will be useful in compiling totals for special types of areas that may be defined to meet the requirements of individual investigators. Users of the data should bear in mind that in

practically all cases the data for a given block represent the work of only one enumerator. Consequently, housing characteristics for blocks are subject to a wider margin of error than is to be expected in the figures for tracts or wards which represent returns made by a number of enumerators. Misinterpretation of instructions by one enumerator may cause a significant bias in the statistics for a block even though it may have a negligible effect upon the figures for larger areas. In particular, the enumeration of "condition" depended to a considerable extent upon the judgment of the individual enumerator. Also, failure to indicate the correct block number for a significant number of dwelling units may introduce errors into the block data.

Comparability with 1940 Housing Census data.—In the 1940 Census of Housing, reports entitled "Block Statistics" were issued as supplements to the first series of Housing bulletins. These supplements consisted of separate reports for each of the 191 cities which had 50,000 inhabitants or more in 1930.

In the 1950 reports, the block numbers used are different, in most cases, from those used in the 1940 reports. Therefore, to compare 1940 and 1950 data for a given block, it is necessary to locate the block on the maps to obtain the corresponding 1940 and 1950 block numbers.

The subjects in both the 1940 and 1950 reports are substantially similar. However, data on number of structures, year built, and mortgage status have been omitted from the 1950 report. Furthermore, in the 1940 reports average contract or estimated monthly rent was reported for all dwelling units while in 1950 average contract monthly rent is reported for some, and average value for other, dwelling units.

DEFINITIONS AND EXPLANATIONS

More detailed and complete definitions are presented in Volume I of the Housing Reports.

Dwelling unit.—In general, a dwelling unit is a group of rooms or a single room, occupied or intended for occupancy as separate living quarters, by a family or other group of persons living together or by a person living alone.

A group of rooms, occupied or intended for occupancy as separate living quarters, is a dwelling unit if it has separate cooking equipment or a separate entrance. A single room, occupied or intended for occupancy as separate living quarters, is a dwelling unit if it has separate cooking equipment or if it constitutes the only living quarters in the structure. Also, each apartment in a regular apartment house is a dwelling unit even though it may not have separate cooking equipment. Excluded from the dwelling unit count are large rooming houses, institutions, dormitories, and transient hotels and tourist courts.

In the 1940 Census, a dwelling unit was defined as the living quarters occupied or intended for occupancy by one household. A household consisted of a family or other group of persons living together with common housekeeping arrangements, or a person living entirely alone. However, the enumerator was not explicitly instructed to define rooms as dwelling units on the basis of cooking equipment or separate entrance.

The number of dwelling units in the 1950 Census may be regarded as comparable with the number of dwelling units in the 1940 Census. Some living quarters may have been classified as separate dwelling units in the one census and not in the other. Further, in the 1950 Census, living quarters with five or more

lodgers were not tabulated as dwelling units; generally, such quarters were included in the 1940 dwelling unit count. However, the net effect of these changes is probably small.

Occupancy and tenure.—Dwelling units are classified by occupancy and tenure into four groups: owner-occupied; renter-occupied; vacant nonseasonal not dilapidated, for rent or sale; and other vacant and nonresident. A dwelling unit is classified as owner-occupied if it was owned wholly or in part by the head of the household or by some related member of his family living in the dwelling unit. All other occupied units are classified as renter-occupied whether or not cash rent was actually paid for living quarters. Rent-free units and living accommodations received in payment for services performed are thus included with the renter-occupied units.

A dwelling unit is considered vacant if no persons are living in it at the time of enumeration. New units not yet occupied were enumerated as vacant dwelling units if construction had proceeded to the extent that all the exterior windows and doors were installed and final usable floors were in place. The classification "Vacant nonseasonal not dilapidated, for rent or sale" is descriptive of the vacant dwelling units reported in this classification. "Other vacant and nonresident" units include all dilapidated and seasonal vacant units as well as the not dilapidated units which were not for rent or sale.

Because of changes in enumeration procedures, the counts of total vacant units in 1940 and 1950 are not strictly comparable. In 1940, vacant units were enumerated if they were habitable; units uninhabitable and beyond repair were excluded from the enumeration. In 1950, units were included regardless of condition if they were intended for occupancy as living quarters. Therefore, no comparison should be made between the data on "vacant nonseasonal not dilapidated, for rent or sale" units from the 1950 Census and data in the 1940 Census reports.

In both censuses, dwelling units occupied entirely by nonresidents were included with vacant units not for rent or sale. Trailers, tents, houseboats, and railroad cars which were vacant were excluded from the dwelling unit inventory in both 1950 and 1940.

Condition and plumbing facilities.—Data on condition of a dwelling unit are shown in combination with data for selected plumbing facilities and are, therefore, limited to units for which both condition and plumbing facilities are reported. Plumbing facilities include water supply, toilet facilities, and bathing facilities.

The category "with private bath" includes those dwelling units reported with both a flush toilet and a bathtub or shower inside the structure for the exclusive use of the occupants of the unit. The category "no private bath" includes those dwelling units not having private flush toilet or not having private bathing facilities. The "no running water" category includes units with only piped running water outside the structure or with only other sources such as a hand pump.

A dwelling unit is "dilapidated" when it is run-down or neglected, or is of inadequate original construction, so that it does not provide adequate shelter or protection against the elements or it endangers the safety of the occupants.

Persons per room.—The number of persons per room has been computed for each occupied dwelling unit by dividing the number of persons in the dwelling unit by the number of rooms in the dwelling unit. All persons enumerated in the Population Census as members of the household (including lodgers, servants, and other nonrelated persons) are counted in determining the number of persons that occupy the dwelling unit. The number of rooms in the dwelling unit includes all rooms available for living quarters throughout the year. Not counted as rooms are bathrooms, closets, pantries, halls, screened porches, and unfinished rooms in the basement and attic.

Color of occupants.—Occupied dwelling units are classified by color of head of household according to the definition used in the

1950 Census of Population. The group designated as "nonwhite" consists of Negroes, Indians, Japanese, Chinese, and other nonwhite races. Persons who are not definitely Indian or of other nonwhite race are classified as white.

Contract monthly rent.—Contract monthly rent is the rent, at the time of enumeration, contracted for by the renter regardless of whether it includes furniture, heating fuel, electricity, cooking fuel, water, or personal services.

Monthly rent for vacant dwelling units is the amount asked for the dwelling unit at the time of enumeration. The average monthly rent relates to renter-occupied dwelling units and vacant nonseasonal not dilapidated units for rent. Dwelling units which are occupied "rent-free" are not included with the units reporting rent.

Value of one-dwelling-unit structures.—Average value is shown for owner-occupied dwelling units and vacant nonseasonal not dilapidated units which are for sale only. Value is shown only if the unit is in a one-dwelling-unit structure without business and if it is the only dwelling unit included in the property. The value represents the amount for which the owner estimates that the property, including such land as belongs with it, would sell under ordinary conditions and not at a forced sale. For vacant units, value is the sale price asked by the owner.

Number reporting.—Occupancy and tenure are reported for all dwelling units, and color of occupants is reported for all occupied units. The corresponding distributions for these subjects in table 1 are based on all dwelling units and on occupied units, respectively. For all other subjects, the distributions are based on the units for which the specific characteristics are reported, that is, the "Number reporting."

The number of dwelling units for which the enumerator obtained no report on a particular item is shown for the city totals only; however, the number "not reported" can easily be derived for each area in tables 2 and 3 by subtracting the number reporting from the total number of dwelling units (or total occupied).

Block identification.—A map or series of maps is included in this report showing block numbers for each block, number and letter designations for wards and block areas, and the names of principal streets.

Blocks are identified by serial numbers, a separate series of numbers being used for each ward or for a group of wards. Thus, the location of each block for which data are presented in table 3 may be determined by referring to the ward and block number shown on the map. Similarly, data for a specific block may be located in the table by reference to the map for the identification numbers of the ward and block.

In some cities "block areas" have been established to facilitate the numbering of blocks in groups of less than 1,000. This may cause a break in the sequence of block numbers within a ward. Where this occurs each part of the ward that is in a separate block area is distinguished on the map, and in the table the data are shown for blocks in numerical order within each block area section of the ward. When a boundary of a ward cuts through a block separating the block into segments, the statistics for each segment are tabulated in the ward in which it is physically located on the map. In such cases, to obtain the statistics for the entire block it is necessary to add the statistics for all segments.

If no dwelling units are reported for a block, the block number is not listed in table 3, although it is shown on the map. Dwelling units for which the block number was not reported are indicated in the table by the symbol "NR." Detailed data are not shown for such dwelling units, nor for blocks containing fewer than three dwelling units. Average monthly rent is not shown when the monthly rent was reported for fewer than three dwelling units. Average value is not shown when the value of one-dwelling-unit properties was reported for fewer than three dwelling units. All dwelling units are included, however, in the statistics for the city and for each ward.

Table 1.—CHARACTERISTICS OF HOUSING FOR THE CITY: 1950

Table II- GII					
Subject	Number	Percent	Subject	Number	Percent
OCCUPANCY AND TENURE All dwelling units Owner occupied Renter occupied Vacant nonseasonal not dilapidated, for rent or sale Other vacant and nonresident	22,027 12,727 8,606 326 368	100.0 57.8 39.1 1.5 1.7	PERSONS PER ROOM Occupied dwelling units Number reporting 1.50 or less 1.51 or more Not reported	21,333 21,107 20,363 744 226	100.0 96.5 3.5
CONDITION AND PLUMBING FACILITIES All dwelling units		100.0 59.9 21.5 18.6	CONTRACT MONTHLY RENT Renter-occupied, and vacant nonseasonal not dilapidated units, for rent—Number reporting———— Total contract monthly rent————————————————————————————————————	240,496	:::
COLOR OF OCCUPANTS Occupied dwelling units	21,333 20,149 1,184	100.0 94.4 5.6	Owner-occupied, and vacant nonseasonal not dilapidated units, for sale only—Number reporting. Total value or sale pricedollars. Average valuedollars.	56,850,100	

¹ Restricted to 1-dwelling-unit properties.

Table 2.—CHARACTERISTICS OF HOUSING BY WARDS: 1950

			Τ.	apic 2.	CILITAL											200
	Ŋ	Il dwelling	units by o	ecupancy		by cor	elling unit adition and ing facilitie	1	Occ	upied dwel	ling uni	ts		et monthly ent ¹	Value of o unit s	ne-dwelling- tructures
				Vacant non-	Other		No	No run-		Persons room		Occu-		Average monthly	Number	Average
Ward	Total	Owner occupied	Renter occupied	seasonal not dilap., for rent or sale	vacant and non- resident	Number reporting	private bath or dilap.	ning water or dilap.	Total	Number reporting	1.51 or more	pied by non- white	Number reporting	rent (dollars)	reporting	value (dollars)
TOTAL	22027	12727	8606	326	368	21546	8648	4009	21333	21107	744	1184	8145		10680	5,3 2 3
1 2 3 4 5 6	2628	1231 1987 2643 1458 1548 719 3141	1318 1603 1061 1109 1272 1085 1158	3 9 5 4 3 6 5 9 4 6 5 8	40 48 71 47 37 55 70	2566 3624 3718 2592 2847 1867 4332	1101 1140 900 1253	634 388 637 583 278 607 882	3704 2567 2820 1804	3659	150 70 55 79 75 161 144	91 440 251 4 38	1265 1536 971 1051 1227 1035 1060	26.39 35.84 28.70 26.64 34.63 26.52	1617 2372 1199 1199 558	4.409 6.114 6.8751 4.316 2.965 4.264

For renter - occupied dwelling units and vacant nonseasonal not dilapidated units, for rent.
For owner - occupied dwelling units and vacant nonseasonal not dilapidated units, for sale only.

Table 3.—CHARACTERISTICS OF HOUSING FOR WARDS, BY BLOCKS: 1950

[Detailed statistics not shown for blocks containing fewer than 3 dwelling units, nor for dwelling units not allocated by blocks (designated by NR)]

			_	All dwellin	ng units by and tenure	occupanc	<i>i</i>	l by	l dwelling conditio mbing fa	n and	(Occupied dv	velling u	nits	Cont	ract monthly rent ¹		of one-dwelling
Wa	rd	Block	Total	Owner occupio		Vacant non- sensonal not dilap., for rent or sale	Other vacant and non- resident	Numbe reportin	No privat ng bath d dilap	te water	r Total		ns per om	Occupied by non- white	Number reporting	Average monthly rent (dollars)	Numbe reportin	Average
	1	57 55 56 66 66 66 66 66 7	29 10 63 11 23 28	2 1 3	2 4 2 0 7 5 2 7 3 4 8	9 1 3 1	1 1 1	29 10 6 3 11 27	2 6 8 8 8 8 8 8 8 8 8 8 8 8 8 8 8 8 8 8	l	4 20 9 6 2 10	9 6 2	3 1 1	1 1 1	398326	12.33 22.55 11.33 26.33	2	
		111 112 113 114 115 116 118 119	24 20 3 10 13 17 35	3 3 2 2 4	20 17 1 5 9	1	3	10 24 17 3 10 13 7	13	1 7 12 6 23	9 23 20 3 7 13	9 23 19 3 7 13 7	32 12 12	2 7 3	259 114 158 26 21 158 26	1 4.68 3 5.77 4 2.00 2 9.1 4 1 4.60 1 0.7 5	2 2 3	2.033 3.400
		121 122 167 168 169 170 171	50 7956 336 26 26 28	68 345001003	24 41 15 186 183	1	1	30 48 79 85 36 86	18 27 38 130 24	14 1 10 13 16	797686 123686	30 47 7 19 22 36 26 26	1 222	1 11	2649 35655 15625	12.84 24.75 3 9.89 3 26.33 26.33 29.99 112.9	5351 4.4572	12.625 4.500 3.840 3.942
	1 1 1 2	174 175 176 177 178 1818	20 17 47 52 59 14	5 7 12 13 6 6	15 10 35 37 58 8	1	1	20 12 46 51 57	20 10 27 14 1 5	14 5	20 17 47 50 58	19 16 46 50 57 14	3 1 4 1	18	15 10 35 38 53	8,46 1,7.90 3 0.8 2 4 0.00 5 0.0 1	5 5 4 6	2,320 2,600 4,000 8,583
	888888	20 21 22 23 4 5 26	26 18 16 36 45 13	11 4 9 20 10 12	15 13 7 16 35		1	9 26 17 16 89 9	8 9 11 18 36 7	7 12 29 7	26 17 16 36 45 13	26 17 15 32 41	2 1 5 2	4 5 10 12 20 6	8 2 1 5 3 7 1 5 3 1	53.25 23.20 15.07 16.57 16.26 8.96	1 2 5 9 3 8 1 7 8 12	9.500 5.000 3.500 2.562 3.750 1.751
	2 2 2 2 2 2 2 2 2 2 2 2 2 2 2 2 2 2 2 2	27 27 28 29 66 66 66 66 66 66 66	36 13 12 26 25 25 25 25 25 25 25	19 36 9 10 8 9 6	350572555 1155948	2	1 1 5	36463363959	5 3 16 17 25 14	2 11 22 7	35 28 131 253 80	558304580 122280	1 1 3 4	127	3 5 9 5 7 1 4 1 5 1 5 1 7 1 3	26.9.7 41.2.2 63.7.7 41.9.3 63.6.9.3 41.8.8 82.8.8 11.8	12 1 5 3 7 6	1.716 4.375 14.600 7.833 5.642 3.183 2.671
	26	6 6 6 7 6 8 5 9 1 1	23 29 29 27 60	9 11 3 22 38	13 17 5 15 21	1	1	23 29 9 37 59	17 15 2	5 1	19 22 28 8 8	19 22 28 8	2 3	7 6	8 1 3 1 5 4	1 6.6 2 1 6.6 1 3 3.7 3 2 7.2 5	5 8 9 7 2	1.220 1.425 3.688 2.671
	31	1 3 1 4 1 5 1 6	53 20 26 21 22	35 12 10 12	17 8 15 9		1	53 20 26 21	10 14 10 21 20	1 9 12 13	5 5 2 0 5 2 1	35 52 20 25 21	1 1 2 4 3		13 20 16 7 15	5 0.61 3 1.35 2 7.7 5 1 8.1 4 1 6.3 3 1 0.6 2	13 28 29 8 8	13,346 5,885 4,531 2,825 2,225 2,200
	31 32 36 36 36 36 36	8 9 0 3 4 5 6 7 8	4 22 16 32 5 28 48 14 17	98 80 14 25 12	181104395	1	1		8 3 4 17 42	10 4 14 3 1 13 5 14 6	21 41 16 13 28 48 41 17	21 21 21 31 31 24 28 48 41 17	1 7 4 2		7 3 10 7 11 9 14 22 95	9.57 1 0.00 1 1.00 1 6.42 4 4.00 3 0.00 1 9.92 1 0.50 1 2.44	11 8 5 18 10 11 20	1,590 2,200 4,600 8,711 4,360 3,481 1,785
	36 37 41 41 42 42 42 42 42 42 42 42 42	7 8 9 1 1 1 2 2 2 3 3 3 3 3 3 3 3 3 3 3 3 3 3	8 4 2 8 8 9 4 2 4 2 0	762741112 3	1 18 100 2 5 11 1 12 7	1	L 1	2 4	1	2 1 1653	184 327 192 234 4	744279224 3331224	2	:	5 9 7 80 4 11 12	1 5.60 31.44 30.14 36.37 39.95 619.25 13.72	10 33 17 14 14 19 82	4.6 6 6 8.9 2 3 1.2 2 3 8.0 4 2 6.4 6 4 6.0 8 8 1.7 7 5
	425 426 427 428 429 457 458	1 2 1 1	4	6 9 11 10 10	9 3 3 7	2 1	1 2 1 1 1	2 0 5 4	10 8 1 6 5 2 7	1	10 15 3 12 18 14 14	15 3 12	1		8 3 5 6 4 4	19.71 12.25 22.66 34.33 26.33 34.00 52.50 19.16	2 6 8 139 10	3.21 6 3.56 2 5.14 6 6.33 3 7.35 0

Table 3.—CHARACTERISTICS OF HOUSING FOR WARDS, BY BLOCKS: 1950—Con.

		A	ll dwelling	units by oo	cupancy		by co	velling u ndition s ing facil	ınd	Occ	cupied dwe	lling un	its		ct monthly rent ¹	Value* of o	ne-dwelling ructures
Ward	Block	Total	Owner occupied	Renter occupied	Vacant non- seasonal not dilap., for rent or sale	Other vacant and non- resident	Number reporting	No private bath or dilap.	No running water or dilap.	Total	Persons roor Number reporting		Occupled by non- white	Number reporting	Average monthly rent (dollars)	Number reporting	Average value (dollars)
1	459 461 463 464 465	19 19 5 10 11 4	12 10 2 4 5 9	5 9 3 6 2	1	1	19 19 5 10 5 11	7 9 2 9 2 3	181	17 19 10 11 11	179 195 105 114	1		5725 2	2 0.0 0 1 5.4 2 1 2.6 0	13 10 2 4 3 9 4 8	3.600 3.750 4.000 3.888 5.873
	466 478 479	12 12 8	11 5	4 1 2	1	1	12 12 8	3	2	11 12 7	11 12 7			2		10	5.76 (4.00 (
	480 48123 4839 550012 55004 5505	8 9 3 6 7 7 3 1 6 7 9 5	7 8 26 5 1 2 1 2 1 1	1 1 1 2 1 7 5 5 9 1	2	1 1	89 36 77 30 17 95	15315557351	3 3 27 3 25 5	8936769762	8 9 3 6 7 8 9 1 6 9 1	8 4 2 1		1 1 1 1 1 1 5 7 4 5 9	1 0.1 3 9.8 5 1 0.7 5 1 1.0 0 2 9.2 0	7 8 1 4 3 5 1 1 1 1 1	4.72 8 2.73 7 4.40 0 2.73 1 1.65 5 1.76 8 1.98 5
	55555555555555555555555555555555555555	15323182 1123182	99 119 39 18	3 6 2 3 2 3	1	2	12 15 13 12 11 17	10 15 6 1 11 14	3 11 3 8 9	12 15 13 13 15 15	125 153 123 115 15	1 1 2 1		3 6 2 2 1 3	15.66 11.33	8 8 16 35 9 5	888 805 5185 5385 5385 5385 56
	55 53334567 55 55 55 55 55 55 55 55 55 55 55 55 55	8 5 142 9 4 3 1 1 0 8 5 6 9	55 8983387165	3 4 3 1 1 2 1 3	2	-	1429 130 156 9	71 6363734239	3 21112311	122 129 413 108 146 9	122 84 110 110 1469	1		4 3 1 1 1 4	23.75 23.33 40.75 13.33	9 8 6 3 1 7 6 8 6 5	6.118 6.198 5.504 3.441 4.811 8.414
	5 4 4 4 5 5 5 5 5 6 6 7 8 5 5 6 6 7 8	7224282859	6 3 6 53 6	1 2 3 2 2		1	7 4 8 65 9	3 1 4 4 8	1 1 2 1 6	7 4 8 8 5 8	7 4 8 8 5 8	1 1 1 1		1 2 2 2 2 2 2 2		6 3 6 5 3 6	3.91 1.40 5.28 3.00 2.90 2.91
	570 571 5772 5774 5775 5776 5778	8 9 10 12 9 3 3 8 10 6	6 7 7 10 9 2 2 8 9	2 2 2 2 1 1 1	1		8 9 10 12 9 3 3 8 10	4 4 6 6 3 1 3 5 9 3	2 2 3 1 1 3 2 2	8 9 9 12 9 3 3 8 10	8 9 12 9 3 3 8 10	1 1 1		2 2 3 2 1 1 1 3	35.00 35.00	6758911782	4.21 4.01 2.56 3.36 3.36 2.62
	5790 5881 5883 5883 5885 5887 610	9 7 9 9 7 3 4 2 2 6	6 7 8 6 5 3 4	1 1 2	1	1	9 7 9 7 3 4	6699532	3356231	8 7 9 7 7 3 4	8 7 9 7 7 3 4	3 1 2		1 1 2 2 2		6784524 2	2.96 2.57 1.78 2.68 3.80
	6112 6113 6114 6115 6116 6117 6119	2 5 7 6 12 11 8 13	5 7 5 11 10 8 11 9	1 1 1 3	1		57 66 12 11 83 12	3 5 6 3 1 5 4	1 3 2 1 1 5 3	57 62 11 18 12 12	5 7 6 12 11 8 12 12	1		1 1 2		4 7 3 11 10 8 12 7	7.00 5.21 2.53 2.83 5.08 4.40 4.54
2	48 49 50 53 54	56 32 12 8 13	17 14 7 1	39 16 5 6 11	1 1	1	48 30 10 8 13	19 12 7 8 5	4 6	56 30 12 7 13	54 29 12 7	1	3	3 6 1 5 4 6 1 1	3 4.0 2 3 1.2 6 1 2.7 5 1 2.8 3 5 3.2 7	6	5,43 3,41 3,16

Table 3.—CHARACTERISTICS OF HOUSING FOR WARDS, BY BLOCKS: 1950—Con.

							TICS	All dy	velling ur	its					S: 1950-	et monthly	Value ² of o	ne-dwelling-
			Al	dwelling t	inits by oc i tenure	cupancy	·	by co	ndition a ing facili	nd	Occ	upied dwel		ts		ent ¹	unit st	ructures
War	rd	Block	Total	Owner occupied	Renter occupied	Vacant non- seasonal not dilap., for rent or sale	and non-	Number reporting	No private bath or dilap.	No running water or dilap.	Total	Number reporting		Occupied by non- white	Number reporting	Average monthly rent (dollars)	Number reporting	Average value (dollars)
	2	71 72 73	48 20 23	1 2	4 4 1 9 2 1	3 1		45 18 21	1 7 14	1 4 1	45 19 23	43 18 23	1	1	45 18 30	47.04 42.66 41.00	1	7114
		74 76 77 78 104 105	1 18 135 48 42 31	8 11 12 21 20 10	9 2 3 3 2 7 2 2 2 2 0	1	1	17 13 34 47 42 31	13 7 19 21 23 21	4 3 9 17 13	17 135 48 42 30	17 13 34 48 42 30	2 1 1 3 3	1	8 23 23 21 18	2 0.7 5 2 9.7 3 3 0.5 7 2 1.8 5 2 6.8 3	7 8 7 16 14 8	3.1 1 4 3.5 7 5 4.4 0 0 3.3 9 3 3.4 6 4 2.2 8 7
		107 108 109 125 126	138555 4555	11 9 13 1	15 25 13 29 4	2 2 3	1	19 35 24 43 5	8 7 6 5 2 2	5 2 1 6	1384 55	9,62. 13,22. 4,55.	1		14 23 14 27 3	4 0.6 4 3 4.7 8 3 6.6 4 4 2.0 3 1 8.3 3 1 2.3 3	29 3 7	6.0 6 6 3.6 6 6 6.7 4 2
		127 128 129 162	9 54 74 35	12 25 26	8 41 47 8	1	2	5 4 7 2 3 5	8 37 39 17	12 15 3	5 8 53 72 34	53 72 34	1 1 3	1	4 2 4 5 6	29.95 34.75 29.50	10 20 23	3,240 3,375 3,291
		163 164 165 166 179 180 181 182 183	14 25 41 27 84 97 63 66	7749608634 2422	166 344 172 553 368 4	1 1 1 1 6 3 2	1 2 4 2	145 417 811 271 963 135	3 17 9 2 11 14 10 27 10 5	1 11 11 6 4	123868512215	12386631215	2 1 1 1 1 1	1	66473554474	3 8.3 3 2 5.2 5 4 6.7 0 0 5 3.0 0 4 4.3 0 2 2.7 1 1 3 0	6414975431 11111	6,333 5,050 1 2,250 9,555 9,117 8,4007 2,833
		184 214 215 216	5 51 28 14	25 15 8	2 5 1 3 6	1		5 0 2 8 1 4	3 3 1 0 4	19	50 28 14	49 28 14	1	15	2 4 1 3 6 7	1679 3253 4616 5171	19 9 6 2	3,273 4,288 8,000
		217 230 231 232 233 255 256	12 72 25 25 29 20	8 7 9 11 12 9	12 12 8 7	2 1	1	12 7 21 25 22 19	1 12 12 2	4 3 1	11 7 21 23 22 190	11 7 21 23 22 19 20	3		1 2 1 4 9 7 1 1	61.08 49.85 23.88 12.00 44.00	6 6 10 10 9	17500 10483 5850 5600 4200 5014
	-	25789 2559 2772 2773 2773 2775 2775	149 177 177 200 166 1168	8 9 11 9 8 11 7 11 4 12	1068299526	1		1497 1778 1196 1166 117	1 2 6 5 9	1 6	139 177 200 216 116 18	12 19 17 17 19 18 16 16	2	1	5948088525	49.00 58.88 38.75 51.50 52.37 35.62 29.00	89 66 37 63 11 149	6250 106666 110683 11333 7571 7916 4274 34214 3428
		277 3001 3002 3003 3004 3005 3007 3008	17 17 16 17 19 20 10 18 19	12 89 143 9 17 114	39736112 112167	1		177 166 177 190 210 181 17	13 14 10 2 2 3 1	104	15 17 16 17 19 20 10 18 20	15 17 16 17 10 10 10 18 17	1	6	397360 102 157	2 2.66 1 0.11 2 2.00 3 6.66 2 8.33 2 3.40 4 4.20 3 8.71	1179 1499 53118	2.82 7 3.1 7 1 3.44 4 4.58 5 4.77 7 4.86 6 7.1 0 5 9.77 2 6.81 2
		901123 3332222223 33333333333333333333333	61 35 29 20 23 17 13 123 10	40 30 14 10 14 13 12 10 10 10 10 10 10 10 10 10 10 10 10 10	20 4 13 10 9 4 14 3	s	1 1		1 6 1 5 9 8	24 48 5	60 34 27 20 23 17 13 12	13 12 13	1 1	6 13		49.57 47.75 42.69 36.90 35.33 34.50 14.25 11.33 17.66	23 7 11 13 18 9	10.075 18.565 7.944 6.100 4.692 3.816 2.754 4.533
		3555789012 3555556667 3555556667	16 18 16 17 17 18 37 33 32	8 14 13 10 14 10	7 4 3 7 2 6 5 1 5 1 7	1 1	1 1 1 3 1	16 18 16 17 17 18 36	14 13 19 14 60 22		15 18 16 17 16 36 30 31	16 17 15 16 36 30		128		1 5.0 6 1 5.0 6 1 5 5.4 2 3 5 5.3 3 3 6 5.7 7 5 2 7 7 6 6	12 10 13 10 8 11	1,000 2,611 5,583 5,383 5,833 5,833 61,350 11,500 10,61
		372 373 374 375 376 377	23 29 20 19 14 17	1.6	7 18 4 4 1 4 11	1	1	21 29 20 19 14 17	7 7 5	1 1 3	23 27 19 19 14 17	19 19 14 17		L	7 1 9 5 4 1 3 9	4771 53120 2875 2733 1433	15 13 12 13	8,750 5,53 5,93 8,64 5,90 4,90 3,5

CICS OF HOUSING FOR WARDS, BY BLOCKS: 1950—Con.

			dwelling				All dw	elling un idition ai ng facilit	its nd		upied dwel				ct monthly rent ¹	Value ² of on unit st	e-dwelling- ructures
Vard	Block	Total	Owner occupied	Renter	- Crimps	Other vacant and non- tresident	Number reporting	No private bath or dilap.	No running water or dilap.	Total	Persons roon Number reporting		Occupied by non- white	Number reporting	Average monthly rent (dollars)	Number reporting	Average value (dollars)
3	3411234114541144130	18 14 17 155 19 19 10	10201 10203 1177	1.0	3 3 3 3 1		11115993011 111111111111111111111111111111111	16892231	1 4 5 1	147755993100 1100	184175599110 100	1 1	8 9	6435 2068 333	8.00 12.75 14.00 27.00 33.60 31.83 46.33 28.33	11 10 12 10 13 8 11 11 5	2,460 3,016 4,170 4,916 6,490 6,300 6,800
	431 43345567 43354537 4339 44355	11 29 18 15 17 18 7 8 54	8 9 11 17 13 15 6 5	2	1 3 3 2 4 3 1 1 3	1 2	2.9 1.8 1.5 1.9 1.7 1.8 5.3	1 4 2 3 17 2	11	298 1149 1178 1187 1187 1187	29 18 14 197 18 7 8 51 22		1 1	21 8 1 2 4 2 2 11	49.71 33.50 51.25 30.36	1 4 6 4	10.37 4.31 6.44 5.70 4.87 5.50 3.40 7.03 6.24
	446 447 448 449	23 29 3 13	21		6	1	29	1 4	1	28 3 13	28 3 13			6	21.83	21 3 13 5	6.84 6,66 5,50 5.84
	451 452 453 454 455 456	7 2 13 49 7 21	3 6	5	1 4 3 2 6		13 48 7 21	1	1 1 3	13 49 7 21	13 48 7 21			3 1 3 2 6	4 0.3 0	31 4 14	5,90 7,62 8,25 6,57 7,92
	467 468 469	16 16	11	2	5 2 5	2	i	3		1 4	14		1	2 5 3	4 5.2 0 3 7.3 3		6,8 5 6,0 4 7,7 5
	470 471 472 474 475 476 477	19 16 18 14 18	1 1 1	5 5 2 2 2 2 2 2	132662	1	1 8 1 8 1 8 1 8	1		1 5 1 5 1 5 1 5 1 5 1 5 1 5 1 5 1 5 1 5	6 16 1 16 1 16 1 16		1	1 2 2 5 5 5 5 1	46.66	12	7,75 6,45 7,50 10,86 7,4 8,9
	484 485 486 487 488 489 490 491 492	1 3 6	1 1	0	3 1 4		1 1 1 1 1 1 1 1 1 1 1 1 1 1 1			1 1 1	3 13 1 13 3 14	3			5 3.3 3 39.3 9 25.0	3 10 9 5	7,3 7,9 8,1
	4934 4994 4997 4998 5009 5111 5113	157	1 1 1 1 1 1 1 1 1 1 1 1 1 1 1 1 1 1 1	5 1 7 0 4 6 0 2 6 3	47 4 2 3 1 3 2 8 2 8 2		1 1 1 1 1 1	1 2 3 9 3 4	3 3 3		1 1 1 1 1 7 7 1 7 3 1 4 1 1 4 1 1	1 2 7 7 3	1		3 3 3 3 3 3 3 4 1.1	5 10 3 14 3 16	5.1 6.9 7.8 7.1 6.0
	5511122 5555555555555555555555555555555	4 6 7 8 9 2 0 2 1 2 1	1 4 8 4 1 0 9 7	11 8 4 18 17 7 6	3 362 10 12		1	8 4 1 0 9	2 2 1 8	1 2 1 7 1	7 1	4 8 4 1 0 9 7 7	1 1 1 1	1	3 583 3 400 6 365 1 165	20 1	8 4.5 4.6 7.6 7.6 7.6 7.7 7.6 7.7 7.6 7.7 7.6 7.7 7.6 7.7 7.6 7.7 7.6 7.6
	555555555555555555555555555555555555555	9 1 0 1 2 3 4 5 6 7	2614134399	93 3 32 37 7	2 2 2 2 2		1 1	26 4 333399	1 3 2 3 1 4 4 4	1 2 2 2 3	16 4 3 4 3 9 9	0 6 4 3 4 3 9 9	1 2		1 1 2		3 3.6 3 2.6 3 3.7 5 4.6
	55 56 56 56 58 59	9 1 2 2 9 0	7 L7 L4 1 4 7	5 12 12 2 5 4	24 22 22 22		1	7 1 7 1 3 4 7	2 2		7 16 14 4 7 4	7 16 13 4 6 4			2 28	.75	4 6 5 5 1 4 5 7

Table 3.—CHARACTERISTICS OF HOUSING FOR WARDS, BY BLOCKS: 1950—Con.

		A	ll dwelling ar	units by o	ccupancy		by co	welling u ndition : ing facil	and	Oo	cupied dwe	lling un	its		ct monthly rent ¹	Value of o	ne-dwelling tructures
Ward	Block	Total	Owner occupied	Renter occupied	Vacant non-seasonal not dilap., for rent or sale	Other vacant and non-resident	Number reporting	No private bath or dilap.	No running water or dilap.	Total	Persons root Number reporting		Occupied by non- white	Number reporting	Average monthly rent (dollars)	Number reporting	Average value (dollars)
8	23467899013 559999013	4255348773	3 32336761	1 1 1 1	1	1 1 1	4 5 3 4 8 7 7 3	R 146653	135585	3 43347772	3 4 3 3 7 7 7 2	1		1 1 1	·	3 32336751	5,233 5,600 4,166 2,500 3,000 4,428 3,820
	60456078 60078 60078 60078 60078	14 11 86 63 137 21	4 9 7 6 5 1 2	2 1 5		1	11 8 6 6 13 7	3531122	1 1	11 8 6 5 13	11 8 6 5 137	1		1	5 8.0 0	4 8 7 6 5 1 2	3,92,5 5,27,5 5,64,2 6,21,6 6,50,0 6,1,5,8
	625 626 627 628 629 631 631	14 14 18 9 7 15	11 12 12 8 7 3	3 2 5 1 4 4		1	14 13 18 9 6 7	4 4 1 2 3 4 5 9	2 1 10 1 3 5 7	14 14 17 9 7 15	14 14 17 9 7 7	1 2		3 1 3 4 4	3 3.3 3 2 2.3 3 8.0 0 1 9.7 5	9 11 8 8 6 3 10	5.5 1 1 4.80 7 5 4.50 6 6 3.56 6 4.4 3 0
3	1234567890	1 5 9 1 1 8 3 5 5 5 0 2 2 2 2 2 2 2 2 2 2 2 2 2 2 2 2	11 9 8 9 8 10 11 11 10 11	1 1 3 2 3 1 4 4	2		1 59111835550	2	1	1 5 9 1 1 1 8 3 1 5 3 0	12591118311830			1 3 2 2 5 3	5 2.3 3 5 4.0 0 5 0.6 6	11 49 79 80 114 115	1177777 1277777 13777287 13371250 14377 134773
	11111111111	2155897944 2123112133	170 1172 1136 1511110	5182512612 2 11 22	1 2	1 1 2 1	2127112127 2127112127	6 15 10 9 7 4 8	36263223	2154877722	221 125 348 127 217 321	2 1		5 17 0 5 10 10 10 10 10 10 10 10 10 10 10 10 10	6 0 .6 0 4 0 .7 1 3 5 1.2 0 2 8 2 0 3 7 1 6 2 8 3 3 3 3 6 .7 8	17 10 15 11 13 118 57	123,488 5,540 5,570 6,770 13,57
	1234567890 2222222222	2121769065 212112211	9724755723 21112111	11 49 7 1 43 4	1		0121769065	5 4 5 8	1	21111759064 211111759064	21111769064 2112211			11 4 9 6 1 4	33.81 27.25 36.11 31.83 56.25 76.00	9461652713	566563 56769 1142448 11785
	1201234567	9325206111	94907311318	53457 4753	3	1 1 1 5	9325206161	2 2 4 6 7 1 5	4 6 2 1 3	9924205061	9984805051 1122181818	1	1	535473743 1	7 5.8 0 4 6.6 6 3 2.8 5 3 8.8 5 3 6.6 4 3 7.5 0 2 9.1 5	9798430115	11611 15641 10811 9375 11375 4676 4301 4440
	790123 8834 888 887 888	2075131285	72 169 138 101 14	148 115 100 100 100 100 100 100 100 100 100	1	1 1 1	0875131285 122111285	13 15 3 4 7	7 1 1 3 1	2312221274	2007413021114	1		13 17 11 13 9 2 2	29.30 24.17 34.72 36.30 36.66 48.66	4767797855 111	2378 2386 2872 58742 5388 5388 572 11656 11656
	89 90 91 96 97 98 99	2364605 1364605	19 19 13 1 25 10	2 4 2 3 9 10 11	æ	2	21 23 16 34 19 24	8 8 7	8 8	21 23 15 4 34 20 23	21 23 15 43 18 19	1		23 13 11 10 10	47.66 36.00 38.36 27.70 30.40	18 193 18 18 11	16.194 15.763 13.692 5.661 4.175 5.272

Table 3 — CHARACTERISTICS OF HOUSING FOR WARDS, BY BLOCKS: 1950—Con.

			dwelling t				All dw by cor	elling un dition au	its nd		upied dwel			S: 1950- Contrac	et monthly ent ¹	Value ² of or unit st	e-dwelling- ructures
Ward	Block	Total	Owner	Renter occupied	Vacant non- seasonal not dilap., for rent or sale	Other vacant and non- resident	Number reporting	No private bath or dilap.	No running water or dilap.	Total	Persons room Number reporting		Occupied by non- white	Number reporting	Average monthly rent (dollars)	Number reporting	Average value (dollars)
3	100 101 102 103 133 133 133 133 135	25007154688 25333333333333	15658 117950 11820 11950	11 11 18 17 15 116 19	1 2	3 3 1 3 1	2230711446886 33333333	1937 1271 2161 1154	600106 114 11283	2676682353333	24666844636 22323233336	1 2 1 1 2	3 2	10 10 8 16 15 13 11 14 19	1237.4230 223.4230 223.4230 223.557.60 338	122 112 115 1104 117 2163	426443 44463 44463 28406 34476 34688
	136 137 138	4 2 2 0 2 3	26 12 17	1 6 8 5	1		40 19 23	9 4 4	1	4 2 2 0 2 2	4 0 2 0 2 2	1		1 4 7 5	4 2.21 3 7.71 3 5.8 0	24 11 18	6.20 5.03 7.62
	139 140 141 142 143 144	2 26 25 25 29 12	21 21 20 24 10	5 2 5 5 2 2			26 23 25 28 12	5 10 2	3 1 2	263 225 229 12	26 23 25 25 12 12	1	1	4 2 4 4 2 2	5 0.25 4 3.7 5 3 3.5 0	21 21 18 21 10	8.19 8.73 9.61 6.59 9.40 8.27
	145 146 147 148 149 1551 153 155	10 23 28 30 23 20 31 29	10 197 29 18 18 22 9	4 1 1 5 2 7 7 2 10		1	103893019231929	2 2 3 1 5 1 2 13	1 1 3	1280301919 223321919	12280301919129			3 1 1 4 2 6 7 2 9	5 8,33 4 1.00 3 3,33 4 6.85 1 9.55	8	8.65 7.701 7.92 9.440 6.83 6.15 3.70
	156 157 158 159 160 1861 1886 1887	29 35 36 36 38 15 15 13 11	19 076005 122566688	1 3 6 1 0 1 5 1 3 8 3 7 6 2	1	3 2 1 1	336 386 386 385 158 1411	18 8 23 27 30 11 6 10	9 7 12 17 18 7 4 7 9	333 336 336 338 149 134 114	33 33 36 35 38 14 93 14		8 1 8 2 7 3 6 3 2 1 5 9 1 0 4 7	10 13 13 8	2 0.6 3 2 2.8 3 2 0.5 0 1 4.3 0 1 5.2 3 2 0.2 5 1 1.5 0	16 27 18 25 26 5	3.1 1 4.1 8 2.6 4 2.0 1 2.3 0 1.4 6 1.3 4 2.8 2 3.9 1
<u>.</u>	189 1991 1993 1993 1995 1995 1998	11 17 17 11 23 10 15 11	132 111 180 140 1106	1 2 1 3 1	1	1	177 117 23 10 15	3 1 3	1 1 1	177 117 11 9 22 10 111	11 8 22 10 14		1	35 1 1 1 1 1 3	2 6.6	11 7 19 9 11	6.79 6.86 6.15 6.99 8.00 8.65 6.70
	199 2001 2012 203 204 205 206 207 209	9 12 12 11 15 24 18	7 10 11 11 12 22 9	1 2 2 2 2 2 2 2 2 2 2 2 2 2 2 2 2 2 2 2	1	4	9 11 12 11 15 24 17 14 14	1 3 10 2	3 4 2	1 4	115	5 4 5 4	1	121 22241	19.4	8	7,9 6,8 5,3 6,2 5,8 6,5 4,3
	210 2112 213 235 235 235 235 235 235	15 20 17 6 14 10	11 10 10 10 10 10 10 10 10 10 10 10 10 1	15	5	1	176 6 14 10 5	16	19 13 7 14	15	7 1 6 1 6 1 9 1 1 1 9 1	9 7 6 7 4 0 9	1	7 5 7 9 10	8.6 8.0 8.0 11.5	4 4 4 4 6 6 6 6 6 6 6 6 6 6 6 6 6 6 6 6	1.3 1.7 1.5 1.4 3.3 4.4 5.2
	24 4 4 4 4 4 4 4 4 4 4 4 4 4 4 4 4 4 4	2 2 2 2 2 2 2 2 2 2 2 2 2 2 2 2 2 2 2 2	3 20 3 20 3 20 3 20 3 20 3 20 4 4 5 1 1 2 2 2 2 2 2 2 2 2 2 2 2 2 2 2 2 2 2	0 0 2 4 9 9 9 1 1 3		1	2 2 2 2 2 2 2 2 2 2 2 2 2 2 2 2 2 2 2	3 5 5 5 3 3 7	1	22 4 3 1 1 1 1 1 1 1 1 1 1 1 1 1 1 1 1 1 1	2 2 2 2 2 2 6 4 3 1 1 3 3 1 1 7	2024153	1		2 1 2 2 3 3 3 3 3 3 3 2 3 3 3 3 3 3 3 3	00	10.9 11.6 7 9.6 6.6 7.5 9 4.2
	25 25 25 27 28 28 28	1 1 2 4 9 2 0 1 1 2	1 1 8 0 0 0 1 1	0 1 4 6 4 7	1 5 4		1	1 1 6 8 9 1 0 1 1 1	1 5 8 8 1 0 1	5 7 7 1 0 2	6 8 6 1 9 0 2	1686906	2 1 1	8 6 8 7	1 9.6 4 10.5 9 12.3 10.3 1 10.3	50 L1 40 33 1	1 4 6 1 4 1 5

Table 3.—CHARACTERISTICS OF HOUSING FOR WARDS, BY BLOCKS: 1950—Con.

		A		units by o	ccupancy		by co	welling u indition a ing facil	ınd .	Oc	cupied dwe	lling un	its		ct monthly rent ¹	Value* of o unit s	ne-dwellir Iructures
Ward	Block	Total	Owner occupied	Renter occupied	Vacant non- seasonal not dilap., for rent or sale	Other vacant and non- resident	Number	No private bath or dilap.	No running water or dilap.	Total	Persons root Number reporting		Occupied by non- white	Number reporting	Average monthly rent (dollars)	Number reporting	Average value (dollars
3	344567899012 288899912 2889999	12 41 28 20 18 21 19 11	9 21 33 19 20 10 10 7 11	20 54 22 22 22 21			140830711920 110	83 388 111	11 11 11 11 1	1118308 2122 1122 111	141839822 1422 1112 1111	2 1 1	1	3954 &&&&1	32.66 36.73 39.80 41.00	77 179 18 19 15 9 11	5.55 6.46 6.65 7.16 6.75 5.46 8.16 10.33 7.56
	99999988901 209999988901	15 11 8 23 15 8 9 5	11 3 6 1 16 7 4 4 3 3	4822774526	1		15182257950 10	6 4 4 2 20 12 3 4 4	21 4 28 9 2 4 4 5	151833348959	151 18 32 14 89 59	1 3 1	238 183 188 5	4710353305	21.00 29.57 7.66 14.40 27.66 11.33 15.40	10 26 11 16 7 4 4 3 3	3.4 1.9: 1.6: 1.2: 3.3: 2.0: 1.1:
	3334 3334 3335 3336 3336 3336 3340 3441 3442	139 197 221 223 553 731 28	9 14 16 23 18 19 41 60 28 23	4 5 1 1 3 3 1 1 2 3 4	:	1 1 1	2964131118 1112225732	662 32 1612 112	3 2 2 3	1974122257317	139 126 221 222 731 27	1	8	2511228034	2 4.2 0 4 7.7 5 3 2.4 0 3 8.3 3 3 9.5 0	7 11 11 14 18 13 16 27 22	2.5 4.5 6.5 6.3 6.3 5.4
	3445 3445 3445 3546 3552 3553 3553 3581	30 28 26 7 8 13 10 14 13 8	24 22 12 5 7 4 6 7	65 145 35 295 1	1 1 1	1	30667830438	96 176 712 129 133 138	22 116 62 128 1128 1128	3072578293118	30 27 25 7 8 12 9 13 11 8	1 1 3	1 7 9 7 1 3 7 8	6545352851	2516 2220 1385 1200 1266 780 10.00	20 18 12 25 7 7	4.9 4.9 4.2 1.0 1.5 1.7 2.1
	3885 3886 3889 3889 3991 3993	3 0 4 9 172 100 113 102	23 4 7 12 8 9 14 13	7 1 5 2 1		1	3 44 7 7 9 8 4 2 2 0 1 1 0 0 1 1 0 0 0 0 0 0 0 0 0 0 0	15 1 4 1 4 3 2	10	3048 170 110 114 110	30 48 17 10 13 13 10	1	10	5 1 5 1 1	22.50 4.80	21 46 11 5 8 14 13 8	2.3 1.6 3.7 3.7 4.5 6.0 5.6 7.0
	394 3996 3996 3997 3998 4001 4002 4003	41 70 10 13 13 26 12	4 5 8 11 9 7 21 10	2 21152	3	8	4 5 6 8 1 2 1 0 8 2 5	1 3 2 1 7 3	1 1 1 5 2	4 5083 1086 262	4 598388 18862	1		1 2 1 5 2	0 S. E &	2 5 7 8 9 7 7 19 9	4.3 5.2 8.8 5.9 5.1 2 4.3 3.1
	406 408 409 440 441	6 9 17 5 12	3 4 7 1	3 4 8 4 1	1	1 1 1	6 9 17 5 12	6 9 14 4 9	5 8 13 4 8	6 8 15 5 11	6 8 14 5 11	1	3 8 1 3 5 9	3 4 9 4 1	1666 1200 955 1475	2 4 7 1 9	7 2.0 1.5
4	4115 4116 4117 4120 4221 423 423 423	9591922500 1142222120	791 214 114 115 115 118	1 2 6 8 5 2 8 7 8 7 2	1	1	9591902500 11422221200	544 8466 1155 1155 1155	1 7 5 13 8 13 12 1	9599800500	19499 1982 282100	1 1 4 1 1 3	13 9 3	11 26 4 11 7 67 62	3618 3533 21.50 21.75 185.28 19.66 13.71	65931113723 11113723	45.6 3.6 3.6 3.4 3.6 3.6 3.6 3.6
	6780123467 442333467 44333467	91124 1420214 1124	4 13 8 7 10	2 1 4 3 3 4	-	1	9 14 12 10 12 13	1 10 9 11 13	1 4 4 11 12	8 14 12 10 12 11	8 14 12 10 12 11	1 2	1 2 4 11	2 1 4 3 2 4	2 0.0 0 7.0 0 1 3.5 0	6 13 8 7 10 3	6.8 1 4.70 6.00 4.4.3 2.33 1.8

Table 3 —CHARACTERISTICS OF HOUSING FOR WARDS, BY BLOCKS: 1950—Con.

		Table	3.—CF	IARAC	TERIS	TICS				OR W	ARDS	, BY	BL	OCKS	S: 1950-			1 11
		All		units by or d tenure	cupancy		by cor	elling ur idition a ing facili	nd	Oc	oupled d	welling	units			ent ¹	Value' of o	ne-dwelling- ructures
Ward	Block		Owner	Renter	Vacant non- seasonal not	Other vacant and	Number	No private	No running water	Total	r	ons per oom	- Oc	7 non- i	Number reporting	Average monthly rent	Number reporting	Average value (doliars)
		Total	occupied	occupied	dilap., for rent or sale	non- resident	reporting	bath or dilap.	or dilap.		Numb reporti	er or	r '	white	Toporton.	(dollars)		(donats)
4.	43390123444444444444444444444444444444444444	12155472294	5298810764	6857662539 1 1 1	1	1	111 215 115 117 301 219 14	114855566459 1159	10632319555	10 45 47 2 2 93	1	0 4 5 3	2 2 1 1 1 1 1 1	11	6937652537 1537	13.87 26.700 25.73 24.60 20.96 14.00 16.14	489770163343	2.25357 4.25357 4.273677 4.273677 5.373670 5.373670
	477 478 479	14 10 19	7 4 12	7 6 6		1	1 4 10 19	2 8 15	2 3 7 4	1 4 1 0 1 8 1 3	1 1	4 0 8 3	1 1 2		7 6 6 3	31.14 22.33 22.66 12.33	10 10	4,450 2,600 2,930 3,630
	480 481 482 483 484 485 486	15 12 18 32 6 17	10 1 8 11 17 5	6 3 3 7 14 1	2	1	13 4 11 17 32 6 17	7 4 11 16 32 5	129 129 3	11 18 31 6	1 1 3	4 1 8 1 6 7	1 2 1	4 7 18 29 4	2 3 5 14 1	11.66 15.40 12.07	1 1 1 1 3 5 13	2.760 2.754 1.423 3.540 3.984
	4889 4889 4991 4993 4995	11 4 8 7 5 10 16 18	9 5 7 5 8 13 16 12	1 1 2 2 3 2 3 7			11 4 8 7 5 10 16 18 15 16	3 1 2 4 4	1 3	1 0 4 8 7 1 0 1 6 1 8 1 5		0487506857			112 2236	4 0.0 0 2 6.0 0		7.8666 6.5000 6.5000 6.5212 6.4201 5.400
	496 4978 4990 5003 5003 5005	17 23 11 19 8 18 10 24 13	10 16 8 13 8 16 3 9 12 7	7 3 6 2 5 1 1 6		2	23 11 18 7 18 8	2 2 3 3 2 1 4 5 2 1 2 2 3 2 3 2 3 2 3 2 3 3 2 3 3 3 3 3	5	2 3 1 1 1 5 8 1 6 8 1 6 8 1 1 1 1 1 1 1 1 1 1 1 1 1	3	1 1 9 8 8 8 8 8 8 8 8 8 8 8 8 8 8 8 8 8	1	8 1 8 5 1 0 1 4	5	3 3.1 4 2 4.2 0 1 6.8 0 1 3.3 2 1 6.8 3	12 6 14 3 7	5.512 6.5850 6.25167 5.41073 9.3380 4.50
	506 508 509 5112 5123 5334 5334	4 17 18 22 15 32 12 28	1 5 7 7 1 5 7 1 5 7 1 5 7 1 5 7 1 5 7 1 5 7 1 5 7 1 5 7 1 5 7 1 5 7 1 5 7 1 5 7 1 5 7 1 5 7 1 5 7 1 5 7 1 5 7 1 5 7 1 5 7 1 5 7 1 5 7 1 5 7 1 5 7 1 5 7 1 5 7 1 5 7 1 5 7 1 5 7 1 5 7 1 5 7 1 5 7 1 5 7 1 5 7 1 5 7 1 5 7 1 5 7 1 5 7 1 5 7 1 5 7 1 5 7 1 5 7 1 5 7 1 5 7 1 5 7 1 5 7 1 5 7 1 5 7 1 5 7 1 5 7 1 5 7 1 5 7 1 5 7 1 5 7 1 5 7 1 5 7 1 5 7 1 5 7 1 5 7 1 5 7 1 5 7 1 5 7 1 5 7 1 5 7 1 5 7 1 5 7 1 5 7 1 5 7 1 5 7 1 5 7 1 5 7 1 5 7 1 5 7 1 5 7 1 5 7 1 5 7 1 5 7 1 5 7 1 5 7 1 5 7 1 5 7 1 5 7 1 5 7 1 5 7 1 5 7 1 5 7 1 5 7 1 5 7 1 5 7 1 5 7 1 5 7 1 5 7 1 5 7 1 5 7 1 5 7 1 5 7 1 5 7 1 5 7 1 5 7 1 5 7 1 5 7 1 5 7 1 5 7 1 5 7 1 5 7 1 5 7 1 5 7 1 5 7 1 5 7 1 5 7 1 5 7 1 5 7 1 5 7 1 5 7 1 5 7 1 5 7 1 5 7 1 5 7 1 5 7 1 5 7 1 5 7 1 5 7 1 5 7 1 5 7 1 5 7 1 5 7 1 5 7 1 5 7 1 5 7 1 5 7 1 5 7 1 5 7 1 5 7 1 5 7 1 5 7 1 5 7 1 5 7 1 5 7 1 5 7 1 5 7 1 5 7 1 5 7 1 5 7 1 5 7 1 5 7 1 5 7 1 5 7 1 5 7 1 5 7 1 5 7 1 5 7 1 5 7 1 5 7 1 5 7 1 5 7 1 5 7 1 5 7 1 5 7 1 5 7 1 5 7 1 5 7 1 5 7 1 5 7 1 5 7 1 5 7 1 5 7 1 5 7 1 5 7 1 5 7 1 5 7 1 5 7 1 5 7 1 5 7 1 5 7 1 5 7 1 5 7 1 5 7 1 5 7 1 5 7 1 5 7 1 5 7 1 5 7 1 5 7 1 5 7 1 5 7 1 5 7 1 5 7 1 5 7 1 5 7 1 5 7 1 5 7 1 5 7 1 5 7 1 5 7 1 5 7 1 5 7 1 5 7 1 5 7 1 5 7 1 5 7 1 5 7 1 5 7 1 5 7 1 5 7 1 5 7 1 5 7 1 5 7 1 5 7 1 5 7 1 5 7 1 5 7 1 5 7 1 5 7 1 5 7 1 5 7 1 5 7 1 5 7 1 5 7 1 5 7 1 5 7 1 5 7 1 5 7 1 5 7 1 5 7 1 5 7 1 5 7 1 5 7 1 5 7 1 5 7 1 5 7 1 5 7 1 5 7 1 5 7 1 5 7 1 5 7 1 5 7 1 5 7 1 5 7 1 5 7 1 5 7 1 5 7 1 5 7 1 5 7 1 5 7 1 5 7 1 5 7 1 5 7 1 5 7 1 5 7 1 5 7 1 5 7 1 5 7 1 5 7 1 5 7 1 5 7 1 5 7 1 5 7 1 5 7 1 5 7 1 5 7 1 5 7 1 5 7 1 5 7 1 5 7 1 5 7 1 5 7 1 5 7 1 5 7 1 5 7 1 5 7 1 5 7 1 5 7 1 5 7 1 5 7 1 5 7 1 5 7 1 5 7 1 5 7 1 5 7 1 5 7 1 5 7 1 5 7 1 5 7 1 5 7 1 5 7 1 5 7 1 5 7 1 5 7 1 5 7 1 5 7 1 5 7 1 5 7 1 5 7 1 5 7 1 5 7 1 5 7 1 5 7 1 5 7 1 5 7 1 5 7 1 5 7 1 5 7 1 5 7 1 5 7 1 5 7 1 5 7 1 5 7 1 5 7 1 5 7 1 5 7 1 5 7 1 5 7 1 5 7 1 5 7 1 5 7 1 5 7 1 5 7 1 5 7 1 5 7 1 5 7 1 5 7 1 5 7 1 5 7 1 5 7 1 5 7 1 5 7 1 5 7 1 5 7 1 5 7 1 5 7 1 5 7 1 5 7 1 5 7 1 5 7 1 5 7 1 5 7 1 5 7 1 5 7 1 5 7 1 5 7 1 5	1 1 5	3 3	, 1	17 12 8 22	1 1 1 1 8 5 9 9 1 9	1 3 4 4 4 5 5 6 1 4 4	2 1 3 1	2 3 4 3 3 4 3 3 4	4 1.7 1.2 8 2.2 1.4 2.8 1.2 2.8 1.2 2.8	1 2 2	1	9 5 5 5 1 2 7 2	1 3.8 0 1 0.8 0 1 3.0 0 1 9.0 0 3 3.4: 2 6.8 0 2 5.5	5 3 12 7 1 11 7	330 60 370 00 370 00 376 00 377 50 284 20 377 57 277 4 0
	535 536 537 538 539 540	2 8 2 6 2 4 2 2 2 8	2 (1 (1 (2 (10 10 10 10 10 10 10 10 10 10 10 10 10 1	5	*	2 2 2 2 2 2 2 2 2 2 2 2 2 2 2 2 2 2 2 2	10		2 2	6 4 2 8	26 24 23 22 28 25	1 1 1	1 2 1 2 1 2 1 0	10	2 6.3 2 1.1 2 2.6 3 8.3	0 14 0 11 6 15 3 81	3,478 3,618 3,686 4,585
	541 542 543	4 9 1 2	а	3 2			4 9	, 1:		3 4		49 12	1		2 4	3 5.8 2 9.0		
	5 4 5 5 4 6 5 4 7	32	1 1		0		3 3: 1 1:	1 1		5 2		26	2			3		7 4.542
	5 4 5 5 5 5 5 5 5 5 5 5 5 5 5 5 5 5 5 5	23 23 30 18	1 1 1 2 2 1	9 8 3 1 3	5 4 6 4 7 8		2: 2: 2: 3: 1:	3 5 5 1	4 7 1 5 4		3 4 7 0 8	22 23 24 27 29 18 18	2		1 1	1 6.3 2 7.6	3 1' 6 1 0 1 8 2	7 5.64 7 5 4.36 8 3 2.84 6 0 4.10 5 7 4.57 8 3.91 8
	56 56 58 58	57 23 3 3 3 4 6 4 1 4 1 2 2 4 1 4 1 4 1 4 1 4 1 4 1 1 1 1	5 1 4 1 3 2 5 1 5 2 0 1 8 1	3 1 7 0 8 4 4 5 2 2 1 0	1 7 3 5 8 1 6 6 6	2 1	9 4	4 2 3 3 1 2 7 8 5 8 2 3 8 2 2 2 2 2 2 2 3 8 3 8 8 8 8 8 8	6 4 8 1 6 1 6 3 9 3	1 2 3 4 4 4 5 5 7 8 3 3 3	4433278767	22341 417 87 67	11 5 6 4		1 2 1 2	5 19.7 8 31.5 20.5 29.1 7 26.5	1 1 1 1 1 1 1 1 1 1 1 1 1 1 1 1 1 1 1	5 4.06 6 4.37 6 4.18 3.91 2.72 6 5.61 2.72
	55 55555555	7 6 8 2 9 2 0 1 1 1 2 1	8 1 3 1 6 1 9 1 7 1	9 4 3 4 1	8 9 1 1 7 4 9		1 2 1 1 1 1	3 5 9	8 6 6 8 2 8	2 2 2 2 2 2 2 2 2 2 2 2 2 2 2 2 2 2 2 2	2577578	21 25 17 17 15 18	1		4	8 4 0.5 3 8.5 3 2.5 3 2.5 3 3 3 3 3 3 3 3 3 3 3 3 3 3 3 3 3 3 3	1 1 1 1 1 1 1 1 1 1 1 1 1 1 1 1 1 1 1	4 3.57

Table 3.—CHARACTERISTICS OF HOUSING FOR WARDS, BY BLOCKS: 1950—Con.

		A	ll dwelling ar	units by o	ccupancy		by co	welling u indition a ping facil	and	Oc	cupied dwe	lling un	ita		ct monthly rent ¹	Value ¹ of unit	one-dwelling structures
Ward	Block	Total	Owner occupied	Renter occupied	Vacant non- seasonal not dilap., for rent or sale	and non-	Number reporting	No private bath or dilap.	No running water or dilap.	Total	Persons roor Number reporting		Occupied by non- white	Number reporting	Average monthly rent (dollars)	Number reporting	Average value (dollars)
4	595 596 5997 599 6001 6003 6004	8816222459 3223129	226951167559 1112	122 106 490 19	1 1 1	2	8816888759 882718	11152374757	2 3 2 1	282 3221458 323128	268 281 320 321 345 27		2	4921045809 245809	2 3.2 5 2 3.3 3 4 7.4 0 4 4.0 0 3 4.0 0 4 6.6 2 2 8.9 0 3 0.7 3	21 118 4 5 142 2 4 6	3.8.7.50 6.2.7.50 7.2.00 4.4.5.7.00 5.4.5.7.00 6.3.00 6.3.00
	605 606 607 608 610 611 638 64	73635211193 46241193	1199 152 1117 134	14477221294609	1	1	7362421192 21146242192	7 6 22 8 8 27 124 21	1 3 6 10 4 22 5 8 12	253642 114240 2401934	5562520191 2114624254	1 2 1	1 1	1 4 4 7 2 7 4 0 1 1 9 1 2 5 2 7	3 55.50 2 8.00 2 9.67 2 7 3.44 1 7.12 2 8.14	696315997711	4.4666 4.4600 4.5620 4.5620 4.5668 4.7114 3.9814
	641 642 643 645 646	3 3 8 9 22 28	6 1 6 6 9	26 7 2 14 16	1 2 3	1	3 8 8 8 8 8 8 8 8 8 8 8 8 8 8 8 8 8 8 8	10 5 8 19	5 4 2 3	3 2 8 8 2 0 2 5	32 8 8 20 24	1	8	26 7 2 15 19	26.57 17.42 38.06 21.00	3 1 4 5 7	2,700 5,375 4,200 4,100
5	4567890 111235	7 112 64 111 12 115 119	7 11 10 6 18 11 10 13 17	3 6 1 2 2		1 2	7 112 62 111 115 119	1 9 5	8	7 126 241 1139 11139 11139	7 10 12 5 4 11 11 11 11	1		2 5 1 1 2	2 4.40	7 11 10 17 10 13 13 19	9.714 14.454 13.600 10.833 20.555 17.900 14.307 78.66
	357 359 4420 6613 664	157 328 115 116 124 15	12391533949	5 2 6 3 2 3 11	1 1	1212	157 338 289 156 214 15	4623	2 1	156 317 278 156 204 14	156 317 85 1160 43	2		53 22 66 22 10	5 8.6 0 3 4.0 0 4 0.1 6 6 7.8 0	62 28 17 12 12 64 6	9.666 11.7446 11.7446 20.033 11.796 114.1063
	65 86 87 889 90 912 100	123 425 338 341 160	7 24 18 23 19 13 15 5	5 18 7 8 9 13 7	1 1 1	1	12 435 233 234 21	8 3 6 10 15	1 3 5	12 425 31 28 34 20	1225 125 125 125 230 6	1		19 7 9 12 7	5 2.50 4 5.68 2 5.14 3 1.55 4 4.22 2 0.83 1 4.14	5 12 18 16 16 17 14	7,900 6175 6316 8125 9,381 5,570 3,328
	101 102 103 104 106 163 164 165	8 96180 225 29 2601	7 6 116 15 19 2 7 5 17 15	35255920115	1 2 1	1	8 9 16 18 20 25 28 26 31	8 6 1 2 9 15 6 8 1	7 5 1	7 9618 20429 25820	7 968048 2889 2880	1		1 2525592175	37.50 48.40 31.80 32.00 39.81 40.92 32.60	7 6954356725	2 2 1 4 1 9 6 6 9 7 7 7 6 7 8 0 6 0 2 1 5 4 9 0 0 1 4 0 0 0 7 0 7 1 5 1 5 3
	167 168 169 197 198 199 2001 2002 203	2 2 4 7 11 30 22 17 14 12 8	16224 1715 12711	625726571	1	1	2037102713271128	314323355	2 1 1 1 4	2 4 7 119 217 4 1 2 8	22 4 7 11 29 21 17 14 12 8	1		52 57 11 65 72	4 0.20 2 3.8 0 2 4.57 3 9.9 0 3 8.6 6 4 3.0 0 3 7.1 4	13 1 13 14 13 10 6 9	5.67 6 4.664 8 5.649 5.653 6 4.766 8
	2145 2156 21789 22190 2255 2255 2255 2255	35594611 35331611 2781	31124 245 470 1677	5450041004 11004	1		75581611780 162221	16 47 42 21 21 12 14 4	10112	75594611671 2271	35593161 2661 2661	8	1	52 12 90 11 100 3	37.60 54.76 45.41 38.00 40.80 34.57 44.90 39.70 35.00	30 18 17 41 18 12 6	137535 44345272 5582075 43175 55823 5483 5483

Table 3.—CHARACTERISTICS OF HOUSING FOR WARDS, BY BLOCKS: 1950—Con.

· · · · · · · · · · · · · · · · · · ·	,		e 3.—C				All dv	velling ur	its nd		upied dwel			Contra	ct monthly	Value ² of o	ne-dwelling -
Ward	Block	Total	Owner occupied	Renter occupied	Vacant non- seasonal not dilap., for rent or sale	Other vacant and non- resident	Number reporting	No private bath or dilap.	No running water or dilap.	Total	Persons room Number reporting		Occupied by non- white	Number reporting	Average monthly rent (dollars)	Number reporting	Average value (dollars)
5	56567890 55999990 88888889	2271277 27787	12 10 15 11 11 16 5	12196522	1	1	20 22 17 21 17 18	3 4 3 5 3 3	3	20 226 20 160 187	20 22 16 20 16 18	1		62 96522	4 0.3 3 3 2.7 5 3 5.2 2 2 6.6 6 4 8.6 0	110 148 854	5.0227 4.3227 4.975 6.2660 6.250
	300 078901111233144345	187 05563964037	12 11112198970	102 102 47 165 196	3 3 1 4	1 1 1	187 9363844937137	12 9717594969 1969	32 22712 6	12 222123253856	184 121298535353136	1 2 1		45 105977539 1539517	3.000 0.00 0.00 0.00 0.00 0.00 0.00 0.0	149 76 141 117 114 116 114 116	48 8608841208 55 111285555622 57 546545555622
	345233445577777777777778	1842 2255 1321 4637	9 23 13 16 9 22 17 33	7 2 B 7 5 3 9 4 2 9 0 3 0	1 1 4	1 1 2	184 215 125 122 324 637	52385 936	1235 161	1 4 1 3 5 3 3 1 1 1 3 1 4 6 6 1	164 213 235 120 411 611	1 1 3		8 28 6 5 3 7 0 2 4 8 8 2 8	38.50 46.37 18.66 11.00 33.33 37.70 42.62 36.00 25.67	8 11 14 8 19 12 16 22	4.600 5.000 4.557 5.475 6.178 5.250 5.968 4.122
	33345567890 3333444444444444444444444444444444444	27 40 412 25 23 27 39 37 39	13 19 16 12 11 11 11 13 18	139 248 112 116 24 1187	2 1 2 1	2	270400 2022 279338	17 12 14 12 11 17 16 21	10 7 6 19 13 4 2 15	2680 340 233 237 376 339	26 38 40 30 23 27 37 36 39	1 9 3 1	5	13758 1206 11064 126	17.84 25.29 29.32 27.33 14.08 28.68 36.04 36.15 21.84	11 14 10 6 12 7 8 11 6	4.09 0 5.56 4 5.93 0 4.25 0 4.55 0 4.55 0 4.20 0 4.31 8 4.0
	466903345511567	115282 1282 1476660	76313 11387 903	68991486615545	1 2	1 3 1 2 1	14425124 25124 2530	37 10 16 14 9 49 10 42	2249754465	111251 1251 147 226	134 125 221 144 245 67	1 1 1 2 2 4		7 7 9 13 5 5 15 14 44	33.57 12.71 28.00 31.38 20.60 25.80 30.93 32.00 32.13	54350 108799 1	4.400 4.500 3.900 4.306 2.668 5.568 5.573
	516569 55790 5588 5588 5614	78738984333112	20 3 6 24 11 4 3	57243 6534 5195 11	1 2 1 2 1 1 1	1 2 1	7372 737 7673 333	41 8 1 29 39 6 19	127 13 13	77 15 30 87 65 28 13	74 14 29 86 65 22 28 13	1 5 6	3	5424139 653929	33.00 34.75 44.85 36.49 39.42 34.59 28.22		5.1.66 8.833 5.666
	615 616 617 634 635 637	5 26 7 2 1 4 7	26 22 12	2 0 5 3 5			2 5 6 4 7	4 5	22	2 6 7 4 7	25 6 4 7		1	1 17 5	4 9.8 8 5 2.0 0 2 0.2 5 3 6.2 5	1 1	
	647 649 651 668	6 5 1 5	2 1	4 3 5	1		6 5	1	2	5	5			4	16.00	1	
6	999999955534 11554	7 10 11 10 7 18 5 4 6 17	4667775 12335 13353	2 1 2 3 2 6 2 1 3	1	1 3 1	7 10 10 10 7 17 4 4 6	7 10 9 10 4 13 3 4 11	6 10 9 1 3 2 3 3 4	6 7 9 107 18 5 3 6	10 7 18 5 3		L 3 4	2 2 3 2 6 2 1 1 2 2	1	5	1150 1033 1640 3350 3450 2206 2705 3058
	155 156 157	18 14 11	4 9 7	1.4		1	18	15 10 8	6 3 2	18 13 11	1 1		2 1	13 3 1	1 4.5 E 2 1.0 C	8 6	3.500 2.862 2.650

Table 3.—CHARACTERISTICS OF HOUSING FOR WARDS, BY BLOCKS: 1950—Con.

-		Al	l dwelling an	units by o	cupancy		by co	welling un ndition a ing facili	ind	Occ	cupied dwe	lling uni	its		et monthly ent ¹		ne-dwelling- ructures
Ward	Block	Total	Owner occupied	Renter occupied	Vacant non- seasonal not dilap., for rent	Other vacant and non- resident	Number reporting	No private bath or dilap.	No running water or dilap.	Total	Persons roor Number reporting		Occupied by non- white	Number reporting	Average monthly rent (dollars)	Number reporting	Average value (dollars)
6	1559 15604 20067 20067 2008 2009	11 16 13 22 23 150 15	1094 711 1127 1122	1 7 6 11 9 3 3 2	or sale	1	116432315052158	7 14 120 19 15 15 19	24 14 39 156 44 1	116 132 233 150 214	116 4 132 223 250 201 17	1 2 1 4 4 3 5 2		17 60 108 33 22 4	1 0.1 4 1 9.1 6 1 2.5 0 1 2.3 7 2 4.0 0	10 9 4 6 11 12 17 11	3.010 2.044 2.353 2.133 1.835 3.458 2.758 3.980
	210 21123 22136 2300 3304 3449 350	18 228755799 133210 15	12 107771105172	5 120 156 9 4 103 2	1 1	1 1 2	227744678123210215	158 100 317 103 542	1 06 3 3 6 4 2 2 1	22762799104	227 16 327 19 27 29 29 20 14	3 2 3 2 1 1		12 10 11 69 4 99 22	26.41 14.14 17.44 17.46 22.50 17.66 29.00 25.66	87 17 13 17 125 115 115	3.430 3.376 4.200 3.430 3.430 4.581 4.00 4.00
	3 5 1 9 0 3 7 8 8 8 3 8 8 3 8 8 4 5 3 8 8 7 3 8 8 7	37 12 20 27 14 15 22 19	16 5 10 17 11 10 14 2 8	197963522866	1	4 1 5	372 200 252 1145 219	4 8 11 18 8 14 15 20 16	231515586 115586	5293456469 11211111111	35 11 19 20 11 15 15 15	1 25 51 23 4	1	1960 10622 2176	34.42 28.83 19.30 13.16 7.85 14.83	1 2 4 0 5 1 8 4 2 7 1 1 1 2 7 1	4.708 4.008 2.586 2.566 2.509 710 400 2.114 2.27
•	3889 3890 3991 4552 4554 4564	24 16 28 17 55 23 21 70	14 123 63 63 14 125 8	10 32 9 27 17 17 8	1 2 1	1 2 2	24 16 27 17 23 31 20 7	21828185434 1434	7 4 2 6 2 5 7 1 9	2121 232 123 1476	24555 255 231 231 276	1 1 2 1 2 2 2 2 3		10337294829	1 3.30 9.66 2 9.53 1 9.00 2 7.00 3 0.00 1 0.62 1 6.5 5	1105 22 22 8 3 6	2.74: 3.56: 3.24: 3.25: 2.62: 2.66:
	5690125670 445122222222555555555555555555555555555	148 9915 142 123	15 16 3 6 1	2 77 72 10 6 3	121	4221	367 987 154 123	70 71 14 14 12	24 28 4 8 3 12 4	32 98 13 13 4 113	2 91 88 13 12 4 11	97 12 1	1	2 77 70 9 6 3	29.12 21.60 28.11 18.16 7.33	1 4 5 3 1 7 6	4.623 5.330 3.50 18 2.96
	55669 55775577577577	193 875 2013 172 83	611 213625 13625	1 2 1 7 7 7 9 0 1 0 2 5 7 6 6	1 1 3 1	3	19 3 8 7 4 19 13 19 71 83	17 8 7 4 19 13 19 65 67	71774501460	1 8 2 8 7 2 0 3 8 9 1 1 6 9 1	1828720318978	3 2 1 2 2 2 1 1 6	1 1 1	1 2 6 7 1 9 1 0 1 5 5 5 5	27.16 9.83 7.71 9.26 7.70 13.66 19.38 29.84	22 113593	70 1,00 1,60 2,16
	578 619 6221 6221 6227 628	123 78 3 20 11 13 2 16	18 4 9 1 2	102 69 3 10 9 9	2 5	1 1 1 2 2 1	122 78 30 11 13 16 5	64 48 3 14 7 13	11 3 3 11 3 12 10 4	120 73 3 19 10 11	120 73 19 10 11 11	94 8 1 1 1 1 1	3 1 3 2	100 65 39 99 9	38.04 34.30 29.01 12.44 11.77 29.63 17.83	2 2 4 1 3	3.42
	6 6 6 5 5 5 6 6 6 6 6 6 6 6 6 6 6 6 6 6	11 37528 91199 143	1 3 3	7 33 61 7 9 7 5 9 14 13	9	1 1	375 75 89 11 68 14	30 30 8 5 6 5 8 11 6	12 1 3 6 4 6 6	37 66 8 9 10 8 9	37 66 8 9 10 59 14	5 2 3	2	30 60 7 9 7 4 8 13	21.53 35.16 30.00 23.55 20.57 25.75 10.37 20.84	1	
	664 665 669	1 3 8	5	3 3			3	1 5	1 2	3 8	3 7		1	. 3	4 0.0 0	5	3.60
7	1	24	12	11	1		24	7		23	23			1.1	4 0.0 9	8	6,16

Table 3.—CHARACTERISTICS OF HOUSING FOR WARDS, BY BLOCKS: 1950—Con.

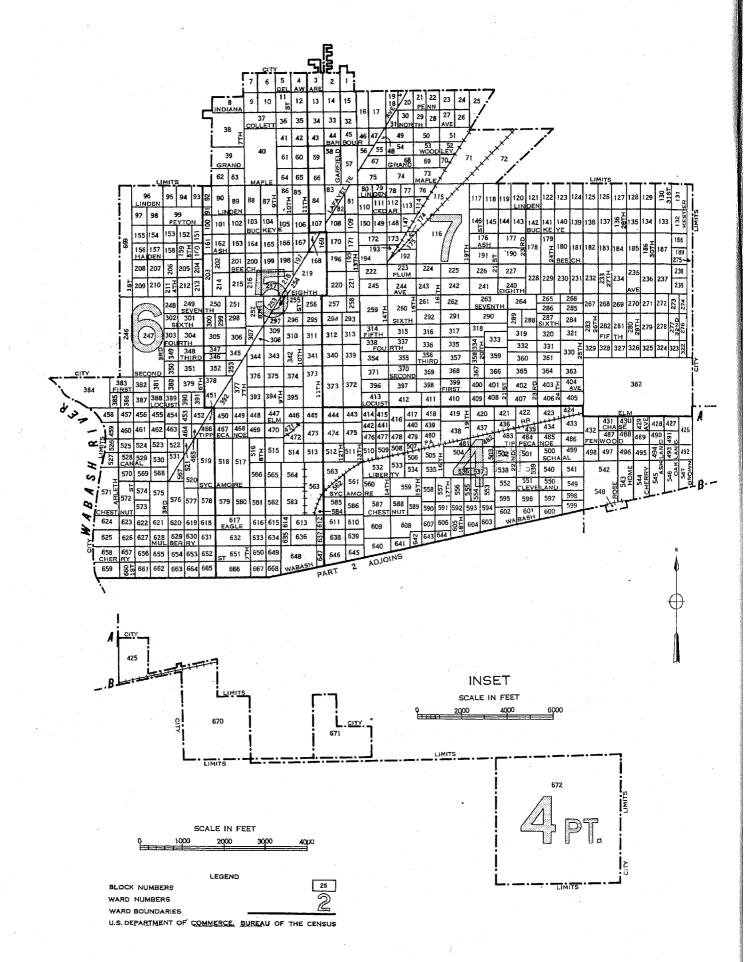
		Table	3.—CH	IARAC	reris	TICS		OUSIN		OR WA	ARDS, I	BY B	LOCK	S: 1950-		Valuet of a	ne-dwelling-
		Al	l dwelling t	inits by oc I tenure	cupancy		by co	ndition a	nd	Occ	upied dwel		ts		et monthly	unit st	ructures
Ward	Block	Total	Owner occupied	Renter occupied	Vacant non- seasonal not dilap., for rent or sale	Other vacant and non- resident	Number reporting	No private bath or dilap.	No running water or dilap.	Total	Persons roon Number reporting		Occupied by non- white	Number reporting	Average monthly rent (dollars)	Number reporting	Average value (dollars)
7	233456789 111111	18681 2242012 432	142786622 1121232	44138667	1 2	1	18 16 18 21 24 34 34 31	1 2 10 5 8 10	1 133	18 16 18 21 24 32 38 29	186 181 224 338 29 7	1		4 4 1 2 8 5 7 7	2 8.7 5 3 7.0 0 4 0.1 2 3 3.0 0 2 8.8 5 2 4.1 4	11 11 11 11 11 11 12 28 22 6	4.7775 6.045 5.531 6.676 5.3403 4.460 4.627
	22 22 22 22 22 22 22 22 22 22 22 22 22	8 2136564 1136113 113633	7 14 8 9 4 3 10 113 12 2	1 7561342321		1	8 2031656411261123	152 164 163 127	784256324	213556435 113623	212 125 103 116 112 112 112 113	4 2 1 2	2882534	7 4 6 23 13 11	16.85 18.25 9.16 13.33 25.33	1753390201111	2.353 2.440 1.960 2.100 1.800 2.480 3.358 3.140
	3334344564790	18 14 16 17 22 22 41 22	124 115 1166 1166 1155 1166	6 1 2 5 9 7 15		1.	1466251512 2251512	235 207 131 2015	1 4 2 2 7	111672551502 2251502	184 116 116 214 224 25 401	1 2	4	5 1 1 6 7 7 13 6	33,40 24,00 32,28 31,00 21,69 14,16	113455539424	48996004354 54175983854 54577198 45377198
	51 53 54 55	3 1 3 6 1 6	20	10	1 1	1	3 0 3 6 1 6	18 14 11	8 1	30 35 15	29 35 15	2		9 13 9	1811 34,61 22,44	19 17 4	4.547 3.258 3.750
	55 55 57 58 59 67	16 21 11 24 18 20	12 9 19 11 16	9 1 5 6 4	1	1	20 11 23 18 20	6 2 1	5	21 10 24 17 20	21 10 24 17 20			8 1 4 6	39.75 29.50 40.00 24.50	8 8 17 9 13	6250 5775 6688 8555 3930
	6 8 6 9	32 24	26 19	5 5		1	32	16 12	6 6	31 24	3 0 2 4	1		4 4	1 5.5 0 1 2.7 5	24 17	3.729 3.800
	71 73 74 75 76 77 78 79	25 33 32 15 22 23	17 19 20 6 10 12	7 11 12 9 12 10	1	1	2 3 3 2 3 2 1 5 2 2 2 2	17 20 17 12 17 13	11 6 3 7 1	2 4 3 0 2 1 5 2 2 2 0	23 29 31 13 21 20 20	2		12 12 12 10 8	1 6.33 2 3.77 2 9.58 3 0.77 2 4.33 4 2.30 3 5.87		2.181 3.825 4.586 3.166 3.750 4.500 4.857
	80 81 82 83 84 107 108 1110	14 10 14 33 35 13 32 217 18	1055 123 103 103 114 12	45999235836 1128836	8	1	1 4 8 12 31 34 12 38 1 6 1 8	143 112 4852 8	1 7	14 10 14 31 35 13 38 27 18	10 14 31 33 13 38 22 17	1		18 12 20 63 6	34.75 22.75 25.11 24.11 38.50 28.60 38.66 31.16	2 3 9 20 9 11 11	6.0 0 0 6.3 3 3 5.4 0 0 5.4 5 0 4.7 8 8 4.4 3 3 6.7 2 7 4.8 0 0 4.4 1 8
	112	11 13	11		1		10	2 8	1 2	11			L			10 12	3,800 3,041
	115 116 117 118 119 120 121	1 41 17 21 18 11 10	8 11 17 13	3 3 6 4 5 2 3		1	40 17 20 18 11	33 6 14 14 10 8	15 2 6 6	41 17 21 18 11 9	17 21 17 11		2 4 L 4 L 1	4		1 5	3,257 4,150 3,366 4,312 3,444 3,200 2,400
	1235 1235 1236 1238 1230 1331	13 11 6 11 12 12 12 7	8 10 5 9 10 9	3	2 2	÷	13 11 5 11 12 12 11 19 7	1 0 9 2 6 7 6 6 5 3	2 3 1	111111111111111111111111111111111111111	11 6 11 10 13 10		1	4 1 2 2 1 1		9 5 9 12 8 10 8	2,820 4,300 4,050 4,487 3,460 4,287 4,850
	132 1334 1355 1367 1378 139	10 7 11 12 6 13	5 10 12 6 11	2	1	1	11 12 5	3 8 2 2 6 7	2 5 1 1 2	10 12 12 13	10 12 12 12 12 13		1	1 1 1 1		4 11 12 6 11 10	2,963 4,116 3,666 5,181 4,950

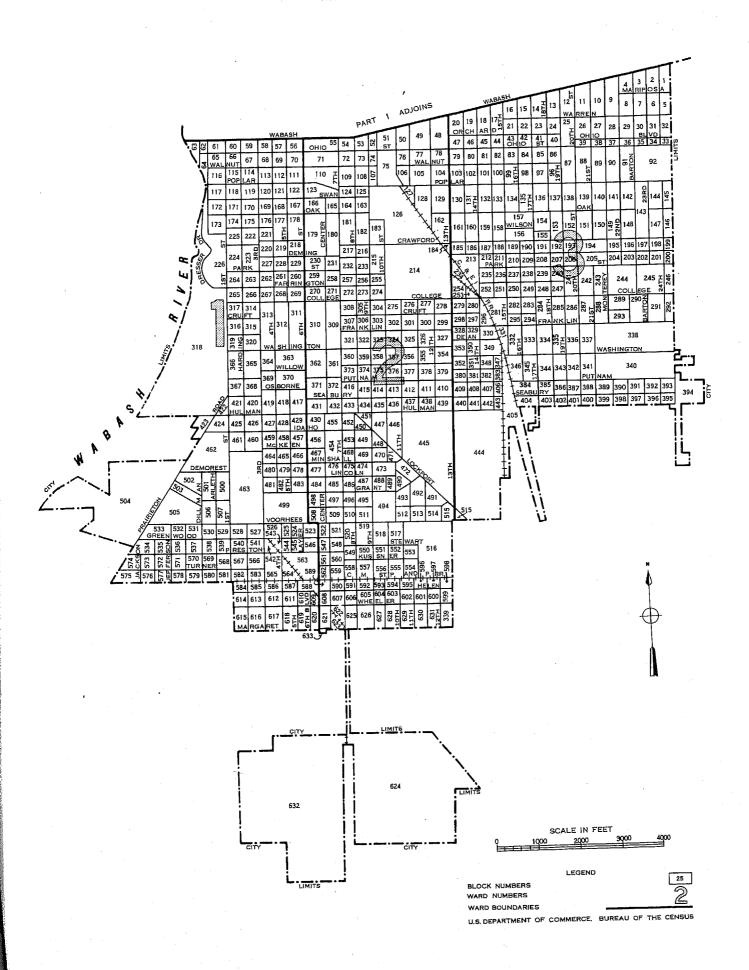
Table 3.—CHARACTERISTICS OF HOUSING FOR WARDS, BY BLOCKS: 1950—Con.

		Al	l dwelling	units by o	ceupancy		by co	velling u ndition a ing facil	ind	Occ	upied dwel	ling uni	ts		ct monthly rent ¹		ne-dwelling- tructures
Ward	Block	Total	Owner occupied	Renter occupied	Vacant non- seasonal not dilap., for rent or sale	Other vacant and non- resident	Number	No private bath or dilap.	No running water or dilap.	Total	Persons roon Number reporting	1	Occupied by non- white	Number reporting	Average monthly rent (dollars)	Number reporting	Average value (dollars)
7	141 142 143 1445 146 1489 150	19 13 19 18 20 24 5 25	1 5 5 8 9 2 5 5 5 2 5 4 1 1 1 1 1 1 1 1 1 1 1 1 1 1 1 1 1 1	4 1 4 5 5 5 9 3 1 5 1 5		1	1 6 6 2 9 7 9 3 5 5 6 9 2 1 2 2 5 6 9	1 6 1 7 4 5 2 5 7 1	10 7 11 25 43	1962 197 129 1204 256 19	186 1197 235 245 269	2 211	1 8 9 13 21	4 5 4 9 3 10 5	8.7 5 8.0 0 14.7 5 18.7 7 13.6 6 44.2 0	1445 1901 145 110	2,245 2,270 2,270 2,700 2,700 2,700 3,000 5,140
	170 171 172 173 176 177 178 180 181	196 318 225 289 1189	18 17 23 66 16 18 24 14 14 18	196257443		3 1 1 1	196 318 237 277 1189	1062 128 181 175 157	239171890 18905	12698158878 22211	1969 229 228 228 1178	1 1	12	19 6257 443	29.22 19.33 18.40 13.72 17.25 28.00	1159 1459 11412 11212 116	4,36,31 5,631 5,750 2,637 2,64 2,697 3,08 3,08
	182 183 184 1867 188 189 190 191	20 18 16 14 15 7 25 12 28	15 17 15 13 9 6 4 18 11	1 1 1 1 3 1 3 7 1 1 1 1 1 1 1	1	3	19 17 14 14 17 7 25 12 22	9 7 9 13 10 6 5 20 7	133954 4416	168 166 114 112 77 252 126	158 116 112 77 251 26	1 1 2 1 2 2 5	12	2 1 1 2 1 3 7 1 1 5	1 8.0 0 1 5.4 2 2 5.2 0	16 17 15 139 45 10	5.1 8 1 4.2 2 3 4.1 7 3 8 3.6 4 6 6 3.3 2 5 5.2 1 2 5 3 2 5 5 3 2 5
	111222222222	18 20 18 31 38 25 39 29	16 10 14 18 23 17 22 12 15	20 10 11 14 18 766	1 2	1 1 1 1 1 1	17 18 13 13 21 20 19 23	10 55 53 12 10 15 11	4117227722	18 20 18 29 35 4 25 29 18	18 29 35 4 25 29 18 21	2 1 4 1		8948317656 11	31.00 28.75 22.00 23.61 14.28 18.00 23.00	1917725814	3.7 7 6 6.63 3 6.43 5 4.53 5 3.65 2 5 3.65 2 7 4.90 0
	78990123 22233333333333333333333333333333333	2304 224 21199 112	16 17 19 6 19 16 16 11	5558 22222	1	2 1 2 1 1	220281991199112	12 7 9 4 10 4 11 7 11	55129 9608 1	21 22 28 19 18 18 12	21 20 22 8 19 18 18 13	1 1 1 3	5 5 5	4୩୩1 ଜ ା ଉଉଉ	1 4.25 1 2.66 3 5.00	1564 4666690 1111 1111 1111 1111 1111 1111 1111 11	3.686 3.437 3.355 3.712 4.664 3.706 3.186 3.41
	2339 2339 2441 2443 2445 257	137 46 166 158 136	13 63 27 14 3 29 20 9	19216730	1	1	13745554 315438 3135	135 4 107 18 109 104	12342 4264	1 5 6 4 6 5 5 7 2 2 6	1 3 6 4 3 5 5 4 4 2 7 2 2 6	2 1 2 1 1 2	3	6 1 5 7 3 9	35.66 13.40 30.14 25.00 26.55	13633323588 123588 14	1.50 3.83 4.96 4.52 4.06 3.75 4.06 3.75 3.29
	89123 556666666 226666666 2266 2266	18 16 32 24 16 66 8	10 21 22 18 18 13 4 5 8	8 59 5 2 2 1	1 2	1 2	18 2622 22165 668	10 87 8 13 4 55 6	6 2 4 8 3 3 4 5	18 261 333 15668	18 2613322 155668	1 1 2 1	5	8 4 7 3 2 2	21.25 24.25 50.14 29.33	9 20 11 14 33 7	3.611 5.315 4.836 5.700 3.500 4.600 3.865
	269 270 271 272 276	6 7 12 3	5 4 9 2	1 3 3	1		6 7 1 2 3	6 7 11 3	6 7 10 3	6 7 1 2 2	6 7 12 2	1	1 7 4	1 3 2	11.33	5 4 7 3	1.520 1.350 1.742 1.100
	278 279 280 281 282	1 16 9 11 8	15 7 10 5	1 1 1 3		1	16 9 11 8	15 7 11 8	15 7 6 7	16 8 11 8	16 7 11 8	3 1 1	2	2		1 4 7 1 0 4	1.250 2,442 2,050 1,500
	283 284 285 286	16 8 9	9 7 7	5 2	1	2	1 6 8 9	16 7 8	1 4 7 8	1 4 7 9	1 4 7 9	1	1 0 6 5	5 2	23.20	7 7 7	2,242 4,35 2,88
	287 288 289	15 3 16	11 3 11	3	1	1	15 3 16	15 2 14	14 2 10	1 4 3 1 4	1 3 2 1 4	1	1	4	13.00	12 3 10	2.28 3.10 3.24

Table 3.—CHARACTERISTICS OF HOUSING FOR WARDS, BY BLOCKS: 1950—Con.


			l dwelling ı	inits by oce			by con	elling un	nd	Occ	upied dwel	ling uni	ts		t monthly ent ¹	Value ² of or unit st	ne-dwelling- ructures
			an	u tenure	Vacant non-	Other	piumo	ing facili	No		Persons				Average		Average
Ward	Block	Total	Owner occupied	Renter occupied	easonal not dilap.,	vacant and non- esident	Number reporting	No private bath or dilap.	running water or dilap,	Total	Number reporting	1.51 or more	Occupied by non- white	Number reporting	monthly rent (dollars)	Number reporting	value (dollars)
7	290 2992 2993 2994 3115 3117 3118	18 29 75 22 19 330 311	17622337726247	1351719854	1 1	1 1	18 276 265 21 1185 330 311	6193232158 111158	3131586 18	18974 2082 133091	189649753091	1 1 1		1 1 4 1 7 1 0 7 7 5 3	33.25 26.57 23.50 26.00 31.28 31.00 17.33	14 25 21 10 24 18 21 6	4.642 5.540 4.214 3.950 3.550 5.3972 4.345 3.973
	319 320	27	2 O	7 2 2			24	13 2 8	10 2 7	27 9 8	25 9 8	1	1 1 6	6 2 2	22.33	17 6 6	3.570 4.91.6 4.100
	321 324 325 326 327 328	8 2 8 11 10 14 9 20	6 6 6 6 8 10	2 5 4 5	1	3 1	8 11 10 14 9	8 11 10 11 6 8	6 10 10 11 5	8 11 10 11 8	8 11 10 11 8 19	2 1 1 1	9 4 3	2 4 3 5	7.50 9.33 16.40 32.62	5 4 5 5 9	1.08 0 1.20 0 1.25 0 1.94 0 1.90 0 3.78 8
	3 3 3 3 3 3 3 3 3 3 3 3 3 3 3 3 3 3 3	2 2 9 8 8 8 8 0 3 3 5 3 5 5 3 5	16 19 5 4 19 31 22 218 19	6 9 3 4 9 8 8 1 2 3 1 2	1 1 2 1 1 1	1 1 3	2888880053235 2888830053235	16 16 5 4 10 10 10 8 16	12 7 5 2 3 3 7 3	22 28 8 8 29 30 33 21		1 2	3	5934998 1133	20.60 27.66 11.33 30.75 28.75 42.22 30.62 30.81 24.00 31.07	17 18 17	2800 4,2100 4,5000 4,6021 4,644 4,7783 4,529 4,44
	3 5 5 6 7 3 5 5 9 3 6 6 2 3 6 6 2 3 6 6 2 3 6 6 3 5 6 2 3 6 6 2 3 6 6 2 3 6 6 2 3 6 6 2 3 6 6 2 3 6 6 2 3 6 6 2 3 6 6 2 3 6 6 2 3 6 6 2 3 6 6 2 3 6 6 2 3 6 6 2 3 6 6 2 3 6 6 2 3 6 6 2 3 6 6 2 3 6 6 2 3 6 6 2 3 6 6 2 3 6 6 2 3 6 6 2 3 6 6 2 3 6 6 2 3 6 6 2 3 6 6 2 3 6 6 2 3 6 6 2 3 6 6 2 3 6 6 2 3 6 6 2 3 6 6 2 3 6 6 2 3 6 6 2 3 6 6 2 3 6 6 2 3 6 6 2 3 6 6 2 3 6 6 2 3 6 6 2 3 6 6 2 3 6 6 2 3 6 6 2 3 6 6 2 3 6 6 2 3 6 6 2 3 6 6 2 3 6 6 2 3 6 6 2 3 6 6 2 3 6 6 2 3 6 6 2 3 6 6 2 3 6 6 2 3 6 6 2 3 6 6 2 3 6 6 2 3 6 6 2 3 6 6 2 3 6 6 2 3 6 6 2 3 6 6 2 3 6 6 2 3 6 6 2 3 6 6 2 3 6 6 2 3 6 6 2 3 6 6 2 3 6 6 2 3 6 6 2 3 6 6 2 3 6 6 2 3 6 6 2 3 6 6 2 3 6 6 2 3 6 6 2 3 6 6 2 3 6 6 2 3 6 6 2 3 6 6 2 3 6 6 2 3 6 6 2 3 6 6 2 3 6 6 2 3 6 6 2 3 6 6 2 3 6 6 2 3 6 6 2 3 6 6 2 3 6 6 2 3 6 6 2 3 6 6 2 3 6 6 2 3 6 6 2 3 6 6 2 3 6 6 2 3 6 6 2 3 6 6 2 3 6 6 2 3 6 6 2 3 6 6 2 3 6 6 2 3 6 6 2 3 6 6 2 3 6 6 2 3 6 6 2 3 6 6 2 3 6 6 2 3 6 6 2 3 6 6 2 3 6 6 2 3 6 6 2 3 6 6 2 3 6 6 2 3 6 6 2 3 6 6 2 3 6 6 2 3 6 6 2 3 6 6 2 3 6 6 2 3 6 6 2 3 6 6 2 3 6 6 2 3 6 6 2 3 6 6 2 3 6 6 2 3 6 6 2 3 6 6 2 3 6 6 2 3 6 6 2 3 6 6 2 3 6 6 2 3 6 6 2 3 6 6 2 3 6 6 2 3 6 6 2 3 6 6 2 3 6 6 2 3 6 6 2 3 6 6 2 3 6 6 2 3 6 6 2 3 6 6 2 3 6 6 2 3 6 6 2 3 6 6 2 3 6 6 2 3 6 6 2 3 6 6 2 3 6 6 2 3 6 6 2 3 6 6 2 3 6 6 2 3 6 6 2 3 6 6 2 3 6 6 2 3 6 6 2 3 6 6 2 3 6 6 2 3 6 6 2 3 6 6 2 3 6 6 2 3 6 6 2 3 6 6 2 3 6 6 2 3 6 6 2 3 6 6 2 3 6 6 2 3 6 6 2 3 6 6 2 3 6 6 2 3 6 6 2 3 6 6 2 3 6 6 2 3 6 6 2 3 6 6 2 3 6 6 2 3 6 6 2 3 6 6 2 3 6 6 2 3 6 6 2 3 6 6 2 3 6 6 2 3 6 6 2 3 6 6 2 3 6 6 2 3 6 6 2 3 6 6 2 3 6 6 2 3 6 6 2 3 6 6 2 3 6 6 2 3 6 6 2 3 6 6 2 3 6 6 2 3 6 6 2 3 6 6 2 3 6 6 2 3 6 6 2 3 6 6 2 3 6 6 2 3 6 6 2 6 2	28 28 31 10 34 26 32	223 199 100 222 168 18	6 3 12 6 8 10 13	1 2	1 2 1	28 27 31 9 34 34 26	19	3 7 1 2 3 3 17 3	28 26 31 10 34 30 26 31	26 31 9 34 28 26 31		1 2 4 2	6 3 10 6 7 10 13 13	17.33 40.00 39.00 26.33 33.57 32.80 16.46 15.00 34.66	22 10 24 21 21 10 14	4.7 3 3 5.0 7 2 4.5 4 4 5.4 5 0 4.9 0 4 5.4 2 8 4.4 2 3 2.2 2 0 4.0 4 2 4.6 4 2
	364 365 366 367 369 371 397 397	2 5 2 7 3 2 3 2 3 2 3 2	19 19 5 21 22 19 27	6 6 5 9 1 2 5	1	1	2 5 5 2 5 5 2 5 2 5 2 5 2 5 2 5 2 5 2 5	5 6 13 9 10	1 2 6 1 4 4 2 3 5 1 1 1 2 1 1 1 1 1 1 1 1 1 1 1 1 1 1 1	25 25 25 25 25 25 25	2 5 5 5 5 5 5 5 5 5 5 5 5 5 5 5 5 5 5 5		2 1 1 1 1 1	6 5 7 7 11 4 5	52.50 3 5.16 2 5.20 2 7.28 2 2.7.2 2 2.7.2 2 2.7.0 2 5.0 2 5.0 2 5.0 2 5.0 2 5.0 2 5.0 2 5.0 2 5.0 2 5.0 2 6.0 2 6.0 2 7.0 2 6.0 2 7.0 2 7.0 3 7	17 5 20 18 17 18 17 18 25 14	7.0.2.9 5.8.5.2.0 5.6.0.4.7.7 4.6.2.8 4.5.2.8 4.5.6.5.7 4.5.6.5.7
	398 400 401 403 404 404 406	3 0 2 2 2 2 2 2 2 2 2 2 2 2 2 2 2 2 2 2	2 2 1 1 1 3 2 2 3 3 3 3 3 3 3 3 3 3 3 3	6 6 3 4 6 6 6 6 6 6 6 6 6 6 6 6 6 6 6 6	1 1 1 2		2 2 2 2 2 2 2 2 2 2 2 2 2 2 2 2 2 2 2 2	5 6 6 6 6 6 6 6 6 6 6 6 6 6 6 6 6 6 6 6	5 2 3 3 4 3 4 4 7	2 2 2 2 2 2 2 2 2 2 2 2 2 2 2 2 2 2 2 2	2 2 3 4 3 5 5 5 5 5 5 5 5 5 5 5 5 5 5 5 5 5	3 1 3 3 4 0 8 7	1 1 1 1 1	3 3 3 7 3 10 11	3 9.3 2 3.3 3 6.3 2 6.1 2 9.6 2 4.1 3 8.3	12 32 32 33 7 19 4 14 14 15 6	7.0833 5.5918 5.7185 4.6135 4.6371 4.600 5.442
	408 419 411 411 411	2 2 2	8 1 2 2 8 2 2	2 67 1 1 1 1 1 1 1 1 1 1 1 1 1 1 1 1 1 1	5	į)	8 7 9	4	3 2 3 2 3 2 5 2	8 2 8 2	9 .		11	3 4 2 1 9 0 4 3 3	$ \begin{array}{c ccccccccccccccccccccccccccccccccccc$	4.985 4.500 6.464





1950 UNITED STATES CENSUS OF HOUSING

U.S. DEPARTMENT OF COMMERCE · BUREAU OF THE CENSUS



TOLEDO, OHIO

BLOCK STATISTICS

U. S. CENSUS OF HOUSING: 1950

Volume

- I General Characteristics
- II Nonfarm Housing Characteristics
- III Farm Housing Characteristics
- IV Residential Financing
- V Block Statistics

Housing statistics for census tracts are to be included in the Population reports on census tracts.

U. S. CENSUS OF POPULATION: 1950

Volume

- I Number of Inhabitants
- II Characteristics of the Population

Succeeding volumes will cover the following subjects:

Census Tracts, Nativity and Parentage, Nonwhite Population by Race, Persons of Spanish Surname, Institutional Population, Differential Fertility, Labor Force Characteristics, Occupation, Industry, Income, Internal Migration, Education, Characteristics of Families and Households.

UNITED STATES CENSUS of HOUSING: 1950
U.S. DEPARTMENT OF COMMERCE
CHARLES SAWYER, Secretary

BUREAU OF THE CENSUS
ROY V. PEEL, Director



BLOCK STATISTICS

TOLEDO OHIO

Prepared under the supervision of Howard G. Brunsman, Chief Population and Housing Division

1950 HOUSING CENSUS REPORT VOLUME V, PART 194

UNITED STATES GOVERNMENT PRINTING OFFICE 1952

BLOCKS · CENSUS TRACTS



BUREAU OF THE CENSUS

ROY V. PEEL, Director

A. Ross Eckler, Deputy Director
HOWARD C. GRIEVES, Assistant Director
CONRAD TAEUBER, Assistant Director
MORRIS H. HANSEN, Assistant Director for Statistical Standards
ROBERT Y. PHILLIPS, Assistant Director for Operations
CALVERT L. DEDRICK, Coordinator, International Statistics
FRANK R. WILSON, Information Assistant to the Director

Population and Housing Division-

HOWARD G. BRUNSMAN, Chief WAYNE F. DAUGHERTY, Assistant Chief for Housing ROBERT B. VOIGHT, Assistant Chief for Operations HENRY S. SHRYOCK, Jr., Assistant Chief for Population EDWIN D. GOLDFIELD, Program Coordinator

Quality and Equipment Statistics—Robert C. Hamer, Chief Inventory Statistics—Carl A. S. Coan, Chief
Developmental Programs—J. Hugh Rose, Chief
Residential Financing—Junia H. Honnold, Chief
Territories and Possessions—Joel Williams, Chief
Statistical Sampling—Joseph Steinberg, Chief
Statistical Procedure—Morton A. Meyer, Chief
Processing Operations—Milton D. Lieberman, Chief

Administrative Service Division—Walter L. Kehres, Chief Agriculture Division—Ray Hurley, Chief Budget Officer—Charles H. Alexander Business Division—Harvey Kailin, Acting Chief Field Division—Lowell T. Galt, Chief Foreign Trade Division—J. Edward Ely, Chief Geography Division—Clarence E. Batschelet, Chief Governments Division—Allen D. Manvel, Chief Industry Division—Maxwell R. Conklin, Chief Machine Tabulation Division—C. F. Van Aken, Chief Personnel Division—Helen D. Almon, Chief

SUGGESTED IDENTIFICATION

U. S. Bureau of the Census. U. S. Census of Housing: 1950. Vol. V, Block Statistics, Part 194.
U. S. Government Printing Office, Washington, D. C., 1952.

For sale by the Superintendent of Documents, U. S. Government Printing Office, Washington 25, D. C., or any of the Field Offices of the Department of Commerce - Price 30 cents

PREFACE

This report presents statistics on characteristics of dwelling units by blocks for the city. The tabulations are based on data from the 1950 Census of Housing, taken as of April 1, 1950. Authorization for the 1950 Census of Housing as part of the Seventeenth Decennial Census was provided by the Housing Act of 1949, approved July 15, 1949.

The major portion of the information compiled from the 1950 Census of Housing appears in Volume I, General Characteristics; Volume II, Nonfarm Housing Characteristics; Volume III, Farm Housing Characteristics; Volume IV, Residential Financing; and Volume V, Block Statistics. Volume V consists of separate reports, issued as bulletins for each of the 209 cities which in 1940 or in a subsequent census had a population of 50,000 or more. These reports will not be bound into a single publication.

The subjects covered in both the 1950 and 1940 reports on characteristics of dwelling units by blocks are substantially similar.

This report was prepared under the direction of Howard G. Brunsman, Chief, Population and Housing Division, and Wayne F. Daugherty, Assistant Chief for Housing. Robert C. Hamer, Chief, Quality and Equipment Statistics Section, was in charge of coordinating the content and the format of the report with assistance from Carl A. S. Coan, Chief, Inventory Statistics Section; Floyd D. McNaughton, Chief, Equipment and Facilities Unit; Beulah Washabaugh, Chief, Tenure and Vacancy Unit; and Walter A. Hines. The compilation of the statistics was under the supervision of Robert B. Voight, Assistant Chief for Operations.

The collection of the information on which these statistics are based was under the supervision of Lowell T. Galt, Chief, Field Division. The geographic work, including the assignment of all block numbers and the preparation of maps, was under the supervision of Clarence E. Batschelet, Chief, Geography Division. The data were tabulated under the supervision of C. F. Van Aken, Chief, Machine Tabulation Division.

May 1952.

TOLEDO, OHIO

CONTENTS

INTRODUCTION

General Related reports	Definitions and explanations—Continued Condition and plumbing facilities Persons per room 2
Census tracts Use of data Comparability with 1940 Housing Census data Definitions and explanations Dwelling unit Occupancy and tenure	Color of occupants 2
	TABLES $P_{\Phi_{b}^{**}}$
Table 1.—Characteristics of housing for the city: 1950.	1
Table 2.—Characteristics of housing by census tracts: 1950 Table 3.—Characteristics of housing for census tracts, by blocks:	1950

Map of city, by blocks, appears following last page of tables.

VI

BLOCK STATISTICS

INTRODUCTION

GENERAL

Volume V of the Reports on Housing consists of a separate report for each of the 209 cities which in 1940, or in a subsequent census prior to 1950, had a population of 50,000 or more. Each report presents for the city, by blocks, tabulations for a limited number of subjects obtained in the Census of Housing. The subjects in these reports are similar to those in the block statistics supplements to Volume I of the reports of the 1940 Census of Housing. The subjects in this report present the number of dwelling units classified by occupancy and tenure, condition and plumbing facilities, persons per room, color of occupants, average contract monthly rent of renter-occupied and selected vacant units, and the average value of one-dwelling-unit owner-occupied and selected vacant structures. In table 1, the statistics for these subjects are summarized for the city. Table 2 contains the statistics for census tracts. In table 3, the data are presented by blocks within census tracts. Maps identifying the location of each block and the census tract boundaries are a part of this

Related reports.—Related statistics for this city are contained in the Reports on Housing, Volume I, General Characteristics; and in the Reports on Population, Volume I, Number of Inhabitants, and Volume II, Characteristics of the Population.

The Reports on Housing for each State in Volume I present data on the characteristics of dwelling units for the State by residence (urban, rural nonfarm, and rural farm), for standard metropolitan areas, urbanized areas, counties, for urban places, places of 1,000 to 2,500 inhabitants, and rural-nonfarm and rural-farm dwelling units for each county. Bach report includes the following subjects: occupancy, tenure, race of occupants, type of structure, year built, condition and plumbing facilities, water supply, tollet and bathing facilities, number of rooms, number of persons, persons per room, electric lighting, heating equipment, heating and cooking fuels, refrigeration equipment, kitchen sink, radio, television, and, for nonfarm units, the contract monthly rent, gross monthly rent, and value of one-dwelling-unit structures.

Volume I of the Reports on Population shows the 1950 population of each county and of each minor civil division within the county. It also contains figures for each incorporated place, for each unincorporated place with 1,000 or more inhabitants, and for incorporated places of 5,000 or more by wards. A special series of tables presents data for each urbanized area giving the incorporated places and portions of minor civil divisions within it.

Volume II of the 1950 Population Reports contains statistics on the general characteristics of the population. Chapter A of this volume repeats the figures on number of inhabitants as shown in Volume I; Chapter B presents demographic, economic, and social characteristics of the population; and Chapter C gives more detailed cross-classifications for States and large cities and standard metropolitan areas.

Census tracts.—Census tracts are small areas into which certain large cities have been subdivided for statistical and local administrative purposes. In most cases the tracts are permanently established, so that comparison may be made from census to census. The boundaries of tracts are established so as to include approximately equal numbers of inhabitants or equal areas; and each tract is designed to represent an area that is fairly

homogeneous in population characteristics. Although the tracted areas of some cities extend into the suburbs, the data shown in this report are restricted to the tracts within the corporate limits of the city.

Use of data,-The tabulation of housing characteristics for areas as small as city blocks provides descriptive material of considerable value for technical studies of housing in the city. The statistics will be useful in compiling totals for special types of areas that may be defined to meet the requirements of individual investigators. Users of the data should bear in mind that in practically all cases the data for a given block represent the work of only one enumerator. Consequently, housing characteristics for blocks are subject to a wider margin of error than is to be expected in the figures for tracts or wards which represent recurns made by a number of enumerators. Misinterpretation of instructions by one enumerator may cause a significant bias in the statistics for a block even though it may have a negligible effect upon the figures for larger areas. In particular, the enumeration of "condition" depended to a considerable extent upon the judgment of the individual enumerator. Also, failure to indicate the correct block number for a significant number of dwelling units may introduce errors into the block data.

Comparability with 1940 Housing Census data.—In the 1940 Census of Housing, reports entitled "Block Statistics" were issued as supplements to the first series of Housing bulletins. These supplements consisted of separate reports for each of the 191 cities which had 50,000 inhabitants or more in 1930.

In the 1950 reports, the block numbers used are different, in most cases, from those used in the 1940 reports. Therefore, to compare 1940 and 1950 data for a given block, it is necessary to locate the block on the maps to obtain the corresponding 1940 and 1950 block numbers.

The subjects in both the 1940 and 1950 reports are substantially similar. However, data on number of structures, year built, and mortgage status have been omitted from the 1950 report. Furthermore, in the 1940 reports average contract or estimated monthly rent was reported for all dwelling units while in 1950 average contract monthly rent is reported for some, and average value for other, dwelling units.

DEFINITIONS AND EXPLANATIONS

More detailed and complete definitions are presented in Volume I of the Housing Reports.

Dwelling unit.—In general, a dwelling unit is a group of rooms or a single room, occupied or intended for occupancy as separate living quarters, by a family or other group of persons living together or by a person living alone.

A group of rooms, occupied or intended for occupancy as separate living quarters, is a dwelling unit if it has separate cooking equipment or a separate entrance. A single room, occupied or intended for occupancy as separate living quarters, is a dwelling unit if it has separate cooking equipment or if it constitutes the only living quarters in the structure. Also, each apartment in a regular apartment house is a dwelling unit even though it may not have separate cooking equipment: Excluded from the dwelling unit count are large rooming houses, institutions, domitories, and transient hotels and tourists courts.

In the 1940 Census, a dwelling unit was defined as the living quarters occupied or intended for occupancy by one household.

A household consisted of a family or other group of persons living together with common housekeeping arrangements, or a person living entirely alone. However, the enumerator was not explicitly instructed to define rooms as dwelling units on the basis of cooking equipment or separate entrance.

The number of dwelling units in the 1950 Census may be regarded as comparable with the number of dwelling units in the 1940 Census. Some living quarters may have been classified as separate dwelling units in the one census and not in the other. Further, in the 1950 Census, living quarters with five or more lodgers were not tabulated as dwelling units; generally, such quarters were included in the 1940 dwelling unit ccunt. However, the net effect of these changes is probably small.

Occupancy and tenure.—Dwelling units are classified by occupancy and tenure into four groups: owner-occupied; renter-occupied; vacant nonseasonal not dilapidated, for rent or sale; and other vacant and nonresident. A dwelling unit is classified as owner-occupied if it was owned wholly or in part by the head of the household or by some related member of his family living in the dwelling unit. All other occupied units are classified as renter-occupied whether or not cash rent was actually paid for living quarters. Rent-free units and living accommodations received in payment for services performed are thus included with the renter-occupied units.

A dwelling unit is considered vacant if no persons are living in it at the time of enumeration. New units not yet occupied were enumerated as vacant dwelling units if construction had proceeded to the extent that all the exterior windows and doors were installed and final usable floors were in place. The classification "Vacant nonseasonal not dilapidated, for rent or sale" is descriptive of the vacant dwelling units reported in this classification. "Other vacant and nonresident" units include all dilapidated and seasonal vacant units as well as the not dilapidated units which were not for rent or sale.

Because of changes in enumeration procedures, the counts of total vacant units in 1940 and 1950 are not strictly comparable. In 1940, vacant units were enumerated if they were habitable; units uninhabitable and beyond repair were excluded from the enumeration. In 1950, units were included regardless of condition if they were intended for occupancy as living quarters. Therefore, no comparison should be made between the data on "vacant nonseasonal not dilapidated, for rent or sale" units from the 1950 Census and data in the 1940 Census reports.

In both censuses, dwelling units occupied entirely by nonresidents were included with vacant units not for rent or sale. Trailers, tents, houseboats, and railroad cars which were vacant were excluded from the dwelling unit inventory in both 1950 and 1940.

Condition and plumbing facilities.—Data on condition of a dwelling unit are shown in combination with data for selected plumbing facilities and are, therefore, limited to units for which both condition and plumbing facilities are reported. Plumbing facilities include water supply, toilet facilities, and bathing facilities.

The category "with private bath" includes those dwelling units reported with both a flush toilet and a bathtub or shower inside the structure for the exclusive use of the occupants of the unit. The category "no private bath" includes those dwelling units not having private flush toilet or not having private bathing facilities. The "no running water" category includes units with only piped running water outside the structure or with only other sources such as a hand pump.

A dwelling unit is "dilapidated" when it is run-down or neglected, or is of inadequate original construction, so that it does not provide adequate shelter or protection against the elements or it endangers the safety of the occupants.

Persons per room.—The number of persons per room has been computed for each occupied dwelling unit by dividing the number

of persons in the dwelling unit by the number of rooms in the dwelling unit. All persons enumerated in the Population Census as members of the household (including lodgers, servants, and other nonrelated persons) are counted in determining the number of persons that occupy the dwelling unit. The number of rooms in the dwelling unit includes all rooms available for living quarters throughout the year. Not counted as rooms are bathrooms, closets, pattries, halls, screened porches, and unfinished rooms in the basement and attic.

Color of occupants.—Occupied dwelling units are classified by color of head of household according to the definition used in the 1950 Census of Population. The group designated as "non-white" consists of Negroes, Indians, Japanese, Chinese, and other nonwhite races. Persons who are not definitely Indian or of other nonwhite race are classified as white.

Contract monthly rent.—Contract monthly rent is the rent, at the time of enumeration, contracted for by the renter regardless of whether it includes furniture, heating fuel, electricity, cooking fuel, water, or personal services.

Monthly rent for vacant dwelling units is the amount asked for the dwelling unit at the time of enumeration. The average monthly rent relates to renter-occupied dwelling units and vacant nonseasonal not dilapidated units for rent. Dwelling units which are occupied "rent-free" are not included with the units reporting rent.

Value of one-dwelling-unit structures.—Average value is shown for owner-occupied dwelling units and vacant nonseasonal not dilapidated units which are for sale only. Value is shown only if the unit is in a one-dwelling-unit structure without business and if it is the only dwelling unit included in the property. The value represents the amount for which the owner estimates that the property, including such land as belongs with it, would sell under ordinary conditions and not at a forced sale. For vacant units, value is the sale price asked by the owner.

Number reporting.—Occupancy and tenure are reported for all dwelling units, and color of occupants is reported for all occupied units. The corresponding distributions for these subjects in table 1 are based on all dwelling units and on occupied units, respectively. For all other subjects, the distributions are based on the units for which the specific characteristics are reported that is, the "Number reporting."

The number of dwelling units for which the enumerator obtained no report on a particular item is shown for the city totals only; however, the number "not reported" can easily be derived for each area in tables 2 and 3 by subtracting the number reporting from the total number of dwelling units (or total occupied).

Block identification.—A map or series of maps is included in this report showing block numbers for each block, number and letter designations for tracts, and the names of principal streets.

Blocks are identified by serial numbers, a separate series of numbers being used for each tract. Thus, the location of each block for which data are presented in table 3 may be determined by referring to the tract and block number shown on the map. Similarly, data for a specific block may be located in the table by reference to the map for identification numbers of the tract and block.

If no dwelling units are reported for a block, the block number is not listed in table 3, although it is shown on the map. Dwelling units for which the block number was not reported are indicated in the table by the symbol "NR." Detailed data are not shown for such dwelling units, nor for blocks containing fewer than three dwelling units. Average monthly rent is not shown when the monthly rent was reported for fewer than three dwelling units. Average value is not shown when the value of one-dwelling-unit properties was reported for fewer than three dwelling units. All dwelling units are included, however, in the statistics for the city and for each tract.

Table 1.—CHARACTERISTICS OF HOUSING FOR THE CITY: 1950

Subject	Number	Percent	Subject	Number	Percent
OCCUPANCY AND TENURE All dwelling units Owner occupied Renter occupied	91,864 54,483	100.0 59.3	PERSONS PER ROOM Occupied dwelling units Number reporting	90,392 89,225	100.0
Vacant nonseasonal not dilapidated, for rent or sale Other vacant and nonresident	643	39.1 0.7 0.9	1.50 or less 1.51 or more Not reported	87,626 1,599 1,167	98.2 1.8
CONDITION AND PLUMBING FACILITIES All dwelling units	91,864		CONTRÁCT MONTHLY RENT		
Number reporting With private bath, not dilapidated	89,248 79,795	100.0 89.4	Renter-occupied, and vacant nonseasonal not dilap- idated units, for rent—Number reporting	33,920	•••
Number reporting With private bath, not dilapidated No private bath, with running water, not dilapidated No running water or dilapidated Condition or plumbing facilities not reported	5,770 3,683 2,616	6.5 4.1	Total contract monthly rentdollarsdollarsdollars	1,372,417 40.46	•••
No private bath or dilapidated	9,453	10.6	VALUE OF ONE-DWELLING-UNIT STRUCTURES		
COLOR OF OCCUPANTS Occupied dwelling units	90,392	100.0	Owner-occupied, and vacant nonseasonal not dilapidated units, for sale only—Number reporting	44,169	•••
White	84 828	93.8 6.2	Total value or sale price dollars. Average value dollars	384,660,700 8,709	

¹Restricted to 1-dwelling-unit properties.

Table 2.—CHARACTERISTICS OF HOUSING BY CENSUS TRACTS: 1950

1			g units by o	occupancy		by co	welling uni ondition an bing faciliti	d	Oc	cupied dwe	elling un	its		ct monthly rent ¹		one—dwelling— structures
Census tract	Total	Owner occupied	Renter	Vacant non- seasonal not	Other vacant and	Number reporting	No private bath or	No run- ning water	Total	Persons roor		Occu- pied	Number	Average monthly rent	Number	Average value
		одваряса	оссириси	dilap., for rent or sale	non- resident	reporting	dilap.	or dilap.		Number reporting	or more	by non- white	reporting	(dollars)	unit Number reporting 44169 2507381 18941 5889 1070 95522 6677 97582 6677 975832 6677 97584 1408 1070 1428 4992 17563 4992 17563 4992 17563 17563 17563 17563 17563 17563 17563 17563 17563	(dollars)
TOTAL	91864	54483	35909	643	829	89248	9453	3683	90392	89225	1,599	5564	3 3920	4 0.4 6	44169	8,7 0 9
1 2 3 4 5 6 7 8 9	3345 1636 1471 1392 3189 2387 1394 1261 1624	3737 1353 1146 1013 191 1408 1960 782 904 1258	5190 525066 3464 12654 4654 598 3449	5 2 5 2 5 2 5 2 5 2 5 2 5 2 5 5 2 5 5 5 5 5 5 5 5 5 5 5 5 5 5 5 5 5 5 5 5	37 18 17 20 10 17 10 13 12	3288 1605 14368 1314 1851 2370 1225 1586	35 111 51 43 20 57 72 135	126 77 25 10 89 33 20 19	3256 1452 1359 315 1873 2354 1380 1244 1607	3235 1441 1353 1866 2366 2362 1240 1591	6 2 4 4 1 3 1 0 8 1 2	1 5 3 1	4939 4939 4445 14376 4478 5329	82.95 51.26 54.25 5.38 5.38 5.38 7.68 7.67	1273 998 891 152 1295 1841 588 749	13.244 11.227 10.912 8.895 6.019 10.117 8.848 7.063 7.957
112 134 156 167 199 20	1133 1141 2622 1491 1615 2308 1734 1678 1002 1547	976 9558 19584 13826 1163 87	147080728 660525 985535 65358	7 26 4 13 11 8 6 26	8 7 29 6 16 13 15 13 2	1100 1117 2570 1456 1575 1645 1645 1501	623 2251 134 193 78 143 106 50 133	369 858 781 903 235 140	11132 2567 1486 15884 1711 16598 1531	11120 14620 1457 1529 1642 1642 1590 1642	145426655642 11122	1 2 4	122684 55543 5669726 6877966 215	3 6.8 9 2 8.9 2 6 6.7 7 4 3.8 0 3 7.5 4 5 4.2 0 3 5.6 7 3 1.8 7 3 3.1 7 3 4.6 1	551 1722 619 671 979 658 837 642	7.581 4.911 18.224 7.591 11.677 5.9026 5.738 5.993
2224567890	2608 20168 2168 2371 2093 23649 17332 1735 281	947 479 4791 1660 12215 1097 164 350 871	577 2 29 577 3 29 57 5 7 5 7 5 7 5 7 5 7 5 7 5 7 5 7 5 7	8129962057 1429 1422	38230 230 317 111 2318	25933 25932 25932 25946 22579 151831 2218	172 5 777 183 5 661 5 801 5 98	242 1999 691 1549 1549 202 202	257032 191032 230530 120530 1271 1671 122	2485 1906 2306 2302 2302 1628 1233 1623 1623 1623 1623 1623	11712029412 127 127	32 2462 106 726 110 103	1516 12946 15946 805 1179 1487 11268 1322	61.49 45.76 41.64 55.92 42.68 48.64 38.61 34.11	395 174 1404 870 651 39 10	13.000 8.651 5.597 11.6991 7.558 8.576 5.890 5.687 5.314
3334567890	830 1761 1761 1996 11534 1868 1950 1233	590 867 1098 412 828 1125 347 327 1477 882	220 434 651 1553 319 401 824 503 454 338	445643697B	1575655592 115	803 1265 1710 1866 1130 1430 1839 1912 1217	71 1576 1576 1648 1656 2490 118	29 29 78 38 19 305 105 12 51	810 13749 17965 11147 1526 11171 8331 1931	800 1264 1733 1910 1142 1499 1159 826 1907 1202	154 21 34	1127 1103 1103 450 1010 857	207 395 621 1511 290 369 800 494 412 325	34261 34261 3911468 314768 88934 88934 30113 30113	692 873 228 653 967 250 179 1256	7.1 6.1 6.297 5.5724 6.386 5.447 4.681 8.213 5.874
41 42 43 44 45 46 47 48 49	1272 1376 970 1461 2310 2800 2072 1545 700	641 7551 12062 18671 1560 1560 15954 955	6168 5906 2466 4234 51193 100334 100332	28 83 13 660071	13 14 10 19 19 21 11	1236 1346 1440 2271 27440 2007 1592	1 393 1468 680 2 2 9 4 9 5 5	41 33 12 11 122 108 41 26 11	1257 1257 1257 1260 1575 2055 160	12358 12348 14262 14269 14269 14269 14269 14269 14269 14269 14269 14269 14269 14269 14269 14269 14269 14269 14269 14269 14269 14269 14269 14269 14269 14269 14269 14269 14269 14269 14269 14269 14269 14269 14269 14269 14269 14269 14269 14269 14269 14269 14269 14269 14269 14269 14269 14269 14269 14269 14269 14269 14269 14269 14269 14269 14269 14269 14269 14269 14269 14269 14269 14269 14269 14269 14269 14269 14269 14269 14269 14269 14269 14269 14269 14269 14269 14269 14269 14269 14269 14269 14269 14269 14269 14269 14269 14269 14269 14269 14269 14269 14269 14269 14269 14269 14269 14269 14269 14269 14269 14269 14269 14269 14269 14269 14269 14269 14269 14269 14269 14269 14269 14269 14269 14269 14269 14269 14269 14269 14269 14269 14269 14269 14269 14269 14269 14269 14269 14269 14269 14269 14269 14269 14269 14269 14269 14269 14269 14269 14269 14269 14269 14269 14269 14269 14269 14269 14269 14269 14269 14269 14269 14269 14269 14269 14269 14269 14269 14269 14269 14269 14269 14269 14269 14269 14269 14269 14269 14269 14269 14269 14269 14269 14269 14269 14269 14269 14269 14269 14269 14269 14269 14269 14269 14269 14269 14269 14269 14269 14269 14269 14269 14269 14269 14269 14269 14269 14269 14269 14269 14269 14269 14269 14269 14269 14269 14269 14269 14269 14269 14269 14269 14269 14269 14269 14269 14269 14269 14269 14269 14269 14269 14269 14269 14269 14269 14269 14269 14269 14269 14269 14269 14269 14269 14269 14269 14269 14269 14269 14269 14269 14269 14269 14269 14269 14269 14269 14269 14269 14269 14269 14269 14269 14269 14269 14269 14269 14269 14269 14269 14269 14269 14269 14269 14269 14269 14269 14269 14269 14269 14269 14269 14269 14269 14269 14269 14269 14269 14269 14269 14269 14269 14269 14269 14269 14269 14269 14269 14269 14269 14269 14269 14269 14269 14269 14269 14269 14269 14269 14269 14269 14269 14269 14269 14269 14269 14269 14269 14269 14269 14269 14269 14269 14269 14269 14269 14269 14269 14269 14269 14269 14269 14269 14269 14269 14269 14269 14269 14269 14269 14269 14269 14269 14269 14269 14269 14269 14269 14269 14269	25 17 5 7 11 26 32 33 12	22 51 51 7 3	576 562 186 225 382 479 1144 515 130	30409992 4109992 411066 314066 3157	508 725 1118 1640 784 1333 729 809	5.1 1 0 6.50 4 9.6667 1 4.34 0 5.35 1 6.65 6 7.32 6 6.91 4

Table 2.— CHARACTERISTICS OF HOUSING BY CENSUS TRACTS: 1950—Con.

	1		units by o	occupancy		by co	welling unit indition and oing facilitie	i I	Oc	cupied dwe	lling un	its		ct monthly rent ¹		ne-dwelling- tructures
Census tract	Total	Owner occupied	Renter occupied	Vacant non- seasonal not dilap., for rent or sale	Other vacant and non- resident	Number reporting	No private bath or dilap.	No run- ning water or dilap.	Total	Persons room Number reporting	1.51	Occu- pied by non- white	Number reporting	Average monthly rent (dollars)	Number reporting	Average value (dollars)
51 52 53 54 55	1314 863 1975	1320 947 660 1221 1538	890 352 195 736 335	7 6 1 5 7	12 9 7 13 38	2191 1284 846 1928 1819	90 110 95 109 120	21 44 64 31 66	2210 1299 855 1957 1873	1286 845 1933	1 4 2 2 3 1 1 4 2 1	109	841 329 173 689 287	3 4.3 4 3 4.5 8 2 9.8 7 3 3.6 6 3 6.0 1	1076 837 603 953 1391	6.602 6172 5.546 5,831 8.366

Table 3.—CHARACTERISTICS OF HOUSING FOR CENSUS TRACTS, BY BLOCKS: 1950

[Detailed statistics not shown for blocks containing fewer than 3 dwelling units, nor for dwelling units not allocated by blocks (designated by NR)]

		A		units by o	ccupancy		All d by co	welling u indition of	nits and ities	Oc	cupied dwe	lling un	its		ict monthly rent ¹	Value ² of c	one-dwelling - tructures
Census tract	Block	Total	Owner occupied	Renter occupied	Vacant non- seasonal not dilap., for rent or sale	Other vacant and non- resident	Number, reporting	No private	No running water or dilap,	Total	Persons root Number reporting		Occupied by non- white	Number reporting	Average monthly rent (dollars)	Number reporting	Average value (doliars)
1	123455678910	28 114 230 136 356 375	250 229 125 338 331 1	1 3 1 1 1 1 2 2 6 3	1	1 1	28 110 23 29 11 35 34 36 3	1 1		28 113 23 30 12 36 34 40 37	28 111 230 30 36 34 40 36	1.		3 10 1 1 1 22 6 2	5 4.66 6 2.0 0	20 80 21 27 12 30 31 37 26	11.450 12.751 7.921 8.807 10.841 11.9406 12.9406 14.086 13.519
	1134 1156 117 1189 1190 21	47948094656	428 1318 336 336 331 331	5139433675	1		794899 4134899 4556			479 3470 3324 455 465 465	4937094556 43343324556			194 23 156 5	5 6.0 0 5 8.6 6 4 3.7 5 5 1.6 6 6 2.1 3 6 1.1 6	418 237 24 35 19 24 130	12.29 2 15.05 4 13.01 6 12.97 9 13.57 4 11.50 0 10.37 0 12.51 6
	2345678901 22222333	4 3 2 2 7 7 5 2 2 6 9 2 2 2 2 3 2 3 2 3 2 3 2 3 3 3 3 3 3 3	3699 125 17 14 18 267	4312 14235	2		9227752692 2112222 3	1	1	4307752398 4302112223	39 20 27 17 12 29 31	1		3212 14225	61.00 80.00 71.40	34 28 18 27 14 18 20 25	12.05 4 4 1 1 2.7 2 2 5 1 1 .9 6 0
	3334 334 335 337 339 401	92 32 32 31 32 31 32 31 32 31 32 31 32 31 32 32 32 32 32 32 32 32 32 32 32 32 32	2222221040 22222223	265651 352	1 1 1		29 31 25 31 27 21 42 21	1	1	88350071398 84398	7250071392 2322233224232	1		2655551 342	51.66 65.60 58.80 54.80 71.33 75.00	4295451517 22122223512	11.88366 12.008450 12.008450 12.00767 12.0777 14.0787
	4 2 3 4 4 5 4 4 5 4 7 4 8 9 5 5 1	30 30 20 11 15 17	27 23 163 133 133 146	5 7 5 3 3 1 1	1	1 2 1	30 26 20 16 13 14 13		ī	30 20 19 11 11 11 11 11 11	30 30 19 13 11 13 16			565 131 1	5 2.60 6 5.00 6 9.40 9 0.00	2065323326 111111111111111111111111111111111	13,503 12,115 13,135 15,133 16,846 14,041 14,010 15,333 14,500
	2345678901 555555566	18 18 19 28 19 25 20	17 17 17 17 17 17 17 17 19 17 19	1 1 1 1 1	1	8	178 166 192 192 190 250	1	1	18 16 19 21 17 21 17 25 19	7869287859 11121125 1125 1125			1 1 1	78.00	11739077848 21739077848	1 4 9 7 6 9 3 1 5 9 7 6 9 3 1 5 9 7 8 2 3 1 5 9 5 9 5 1 6 1 5 9 5 1 5 7 7 5 0 1 5 7 7 5 0 1 5 7 5 0 1 5 7 5 0 1 5 7 5 0 1 5 7 7 5 0 1 5 7 7 5 0 1 5 7 7 5 0 1 5 7 7 5 0 1 5 7 7 5 0 1 5 7 7 5 0 1 5 7 7 5 0 1 5 7 7 5 0 1 5 7 7 5 0 1 5 7 7 5 0 1 5 7 7 5 0 1 5 7 7 5 0 1 5 7 7 5 0 1 5 7 7 5 0 1 5 7 7 5 0 1 5 7 7 5 0 1 5 7 7 5 0 1 5 7 7 5 0 1 5 7 7 5 0 1 5 7 7 5 0 1 5 7 7 5 0 1 5 7 7 5 0 1 5 7 7 5 0 1 5 7 7 5 0 1 5 7 7 5 0 1 5 7 7 5 0 1 5 7 7 5 0 1 5 7 7 5 0 1 5 7 7 5 0 1 5 7 7 5 0 1 5 7 7 5 0 1 5 7 7 5 0 1 5 7 7 5 0 1 5 7 7 5 0 1 5 7 7 5 0 1 5 7 7 5 0 1 5 7 7 5 0 1 5 7 7 5 0 1 5 7 7 5 0 1 5 7 7 5 0 1 5 7 7 5 0 1 5 7 7 5 0 1 5 7 7 5 0 1 5 7 7 5 0 1 5 7 7 5 0 1 5 7 7 5 0 1 5 7 7 5 0 1 5 7 7 5 0 1 5 7 7 5 0 1 5 7 7 5 0 1 5 7 7 5 0 1 5 7 7 5 0 1 5 7 7 5 0 1 5 7 7 5 0 1 5 7 7 5 0 1 5 7 7 5 0 1 5 7 7 5 0 1 5 7 7 5 0 1 5 7 7 5 0 1 5 7 7 5 0 1 5 7 7 5 0 1 5 7 7 5 0 1 5 7 7 5 0 1 5 7 7 5 0 1 5 7 7 5 0 1 5 7 7 5 0 1 5 7 7 5 0 1 5 7 7 5 0 1 5 7 7 5 0 1 5 7 7 5 0 1 5 7 7 5 0 1 5 7 7 5 0 1 5 7 7 5 0 1 5 7 7 5 0 1 5 7 7 5 0 1 5 7 7 5 0 1 5 7 7 5 0 1 5 7 7 5 0 1 5 7 7 5 0 1 5 7 7 5 0 1 5 7 7 5 0 1 5 7 7 5 0 1 5 7 7 5 0 1 5 7 7 5 0 1 5 7 7 5 0 1 5 7 7 5 0 1 5 7 7 5 0 1 5 7 7 5 0 1 5 7 7 5 0 1 5 7 7 5 0 1 5 7 7 5 0 1 5 7 7 5 0 1 5 7 7 5 0 1 5 7 7 5 0 1 5 7 7 5 0 1 5 7 7 5 0 1 5 7 7 5 0 1 5 7 7 5 0 1 5 7 7 5 0 1 5 7 7 5 0 1 5 7 7 5 0 1 5 7 7 5 0 1 5 7 7 5 0 1 5 7 7 5 0 1 5 7 7 5 0 1 5 7 7 5 0 1 5 7 7 5 0 1 5 7 7 5 0 1 5 7 7 5 0 1 5 7 7 5 0 1 5 7 7 5 0 1 5 7 7 5 0 1 5 7 7 5 0 1 5 7 7 5 0 1 5 7 7 5 0 1 5 7 7 5 0 1 5 7 7 5 0 1 5 7 7 5 0 1 5 7 7 5 0 1 5 7 7 5 0 1 5 7 7 5 0 1 5 7 7 5 0 1 5 7 7 5 0 1 5 7 7 5 0 1 5 7 7 5 0 1 5 7 7 5 0 1 5 7 7 5 0 1 5 7 7 5 0 1 5 7 7 5 0 1 5 7 7 5 0 1 5 7 7 5 0 1 5 7 7 5 0 1 5 7 7 5 0 1 5 7 7 5 0 1 5 7 7 5 0 1 5 7 7 5 0 1 5 7 7 5 0 1 5 7 7 5 0 1 5 7 7 5 0 1 5 7 7 5 0 1 5 7 7 5 0 1 5 7 7 5 0 1 5 7 7 5 0 1 5 7 7 5 0 1 5 7 7 5 0 1 5 7 7 7 7 7 7 7 7 7 7 7 7 7 7 7 7 7 7
	623 665 667 689 7071	24 23 224 26 15 17 19	23 23 21 27 6 14 14 18	1 3 1 3 1	1	2	24 23 22 24 26 15 17 15			232247 5555 15519	233224 276 155 19		1	1 3 1 3 1	75.00	33006644338 11138	15,421 15,500 15,500 15,900 17,000 15,857 16,269 15,500
*	72 73 74 75 76 77 78 79 81	24 21 38 149 16 13 18 5	207 25 22 6 12 5	3 2 9 123	24 22 23 4	1 2	24 20 37 148 6 13			23 19 34 145 6 13	23 19 33 145 6 13	1		3 2 9 1 2 0	92.66 66.11 87.87	19 17 24 11 6 11	15.157 15.029 14.833 17.363 15.583 12.818
112	8 3 8 4 8 5 8 6 8 7 8 8 8 9	8 6 9 16 14 33	1 6 4 7 4 15 14 32	1	4	2 2 2	8 6 9 4 16 14 33			1 6 4 7 4 1 5 1 4 3 3	1 6 4 7 4 1 5 1 4 3 3			1		1 6 4 7 4 1 5 1 4 3 2	12.666 11.875 13.714 14.425 10.533 11.357 12.025

Table 3.—CHARACTERISTICS OF HOUSING FOR CENSUS TRACTS, BY BLOCKS: 1950—Con.

			dwelling u			,	All dy	velling ur ndition a ing facili	nits nd		upied dwell			Contrac	t monthly	Value ² of or	ne-dwelling- ructures
Census tract	Block	Total	Owner occupied	Renter occupied	Vacant non- seasonal not dilap., for rent or sale	Other vacant and non- resident	Number reporting	No private bath or dilap.	No running water or dilap.	Total	Persons room Number reporting		Occupied by non- white	Number reporting	Average monthly rent (dollars)	Number reporting	Average value (dollars)
1	9999999999	1648 3841 552 79	16225 225 347 247 247 77	2 12 1 2 1	1	1 4 1	1647 1237 11100 1500 179			16 24 37 40 47 480 47 8	16479 33968 480 478			2 12 1 2 1	117.50	162 163 168 448 19 477	12781 1121 1284 13184 13236 13236 13216 13714
	99 100 101 102 103 104 105 106 107 109	174 17 13 134 32 58 7	7 12 14 7 13 13 30 34	8 2 3 1 1 2 4 1		2	17 14 17 15 14 386 37	30	5	1547 1783 1342 1368 37	15 14 17 8 13 13 32 37 7			124	8 1.8 7 6 3.3 3 2 3.7 5	7 11 13 7 12 13 30 6 13	12.42 12.59 10.76 12.14 12.65 12.88 11.91 11.74
	1112 1112 1114 1116 1117 1119	46 40 39 40 38 40 33 20 426	44619620022 33332214	2 4 15 10 .2 8 3	3 1	1	46 40 37 39 37 40 32 20 23			46 40 36 39 38 40 33 20 23	45 40 36 39 37 40 32 20 23 26			2 4 14 11 2 8 3	62.75 99.78 102.54 70.62 58.33	39232929700 1233292120	13.62 14.70 15.03 13.09 12.51 11.31 11.08 13.73 14.20
	123 123 123 125 126 127 1289	29 28 26 16 32 49 52 47 7	19 26 20 13 23 24 20 11 24 20 14 25	1 0 1 6 3 9 1 5 2 3 3 1 4 2	10 7	1 2 1	28 27 25 13 30 44 52 46 7	1 2 1		29 27 26 16 339 43 12 46	38 43 12		1	6162890142	100.00 77.50 83.12 93.57 160.76 72.00	21 17 10 11 17 15	14.82 17.61 14.85 23.13 13.16 12.26 10.26
	130 131 132 133 134	23 19 3 9	15 12 3 8	8 7	1		23 19 3 9			2 3 1 9 3 8 8	3 8	ì		8 7	9 1.0 0 9 3.1 4	15 10 3 8 8	16.80 16.40 15.60 16.33 15.73
2	1 2 3 4 5 6 7 8 9	12 23 24 1 31 11 15 32	23 28 11 12 28 13	2 1 1 3 3	1	2	12 23 24 31 11 15 314		-	1 2 3 4 2 9 1 1 1 5 1 4 1 1 1	23 24 29 11 15 31			2 1 1 3 3		21 23 27 11 12 27 13 11	11.1 10.8 11.56 12.16 12.16 11.6 11.6 11.5
	1 0 1 1 1 2 1 3 1 4 1 5 1 6 1 7 1 8	14 10 35 26 26 14 38	9 19 14 9 305 26 13	23 3 1 5 1 1			1224 1224 1326 234 234 236 234 236	1		122 4 1 1 2 2 2 2 2 2 3 3 3 3 3 3 3 3 3 3 3 3	11 22 14 10 35 26 14 37			1 4 1 5 1 1	107.00	1 4 9 2 9 2 5 2 6 1 3 3 2	11.8 12.6 10.5 11.0 12.8 12.3 11.8
	2 0 2 1 2 2 3 4 2 5 6 7 2 8 9 3 0 0 2 5 0 0 0 0 0 0 0 0 0 0 0 0 0 0 0 0	13 17 21 18 28 21 32 29	10 17 20 17 24 20 21 22	1 1 1 1 1 1 1 1 1 1 1 1 1 1 1 1 1 1 1		1	1 1 2 0 1 8 2 6 2 1 8 2 8 2 8 2 8 2 8 2 8 2 8 2 8 2 8 2	3 7 9 5 1	1	112	1 1 7 2 0 1 1 7 2 0 0 1 2 0 0 1 2 0 0 1 2 0 0 1 2 0 0 1 2 0 0 1 2 0 0 1 2 0 0 1 2 0 0 1 2 0 0 1 2 0 0 1 2 0 0 1 2 0 0 1 2 0 0 1 2 0 0 1 2 0 0 1 2 0 0 1 2 0 0 1 2 0 0 1 2 0 0 1 2 0 0 1 2 0 0 1 2 0 0 1 2 0 0 1 2 0 0 1 2 0 0 1 2 0 0 1 2 0 0 1 2 0 0 1 2 0 0 1 2 0 0 1 2 0 0 1 2 0 0 1 2 0 0 1 2 0 0 1 2 0 0 1 2 0 0 1 2 0 0 1 2 0 0 1 2 0 0 1 2 0 0 1 2 0 0 1 2 0 0 1 2 0 0 1 2 0 0 1 2 0 0 1 2 0 0 1 2 0 0 1 2 0 0 1 2 0 0 1 2 0 0 1 2 0 0 1 2 0 0 1 2 0 0 1 2 0 0 1 2 0 0 1 2 0 0 1 2 0 0 1 2 0 0 1 2 0 0 1 2 0 0 1 2 0 0 1 2 0 0 1 2 0 0 1 2 0 0 1 2 0 0 1 2 0 0 1 2 0 0 1 2 0 0 1 2 0 0 1 2 0 0 1 2 0 0 1 2 0 0 1 2 0 0 1 2 0 0 1 2 0 0 1 2 0 0 1 2 0 0 1 2 0 0 1 2 0 0 1 2 0 0 1 2 0 0 1 2 0 0 1 2 0 0 1 2 0 0 1 2 0 0 1 2 0 0 1 2 0 0 1 2 0 0 1 2 0 0 1 2 0 0 1 2 0 0 1 2 0 0 1 2 0 0 1 2 0 0 1 2 0 0 1 2 0 0 1 2 0 0 1 2 0 0 1 2 0 0 1 2 0 0 1 2 0 0 1 2 0 0 1 2 0 0 1 2 0 0 1 2 0 0 1 2 0 0 1 2 0 0 1 2 0 0 1 2 0 0 1 2 0 0 1 2 0 0 1 2 0 0 1 2 0 0 1 2 0 0 1 2 0 0 1 2 0 0 1 2 0 0 0 1 2 0 0 0 1 2 0 0 0 1 2 0 0 0 1 2 0 0 0 1 2 0 0 0 1 2 0 0 0 1 2 0 0 0 0	2 7 0 3 7 0 0	1	1 8	5 0.6	10 17 17 18 22 19 21 21 21	125 116 117 123 114 111 113 112
	312334 33355 3355 3378 3390	3 6 6 6 6 6 6 6 6 6 6 6 6 6 6 6 6 6 6 6	3 5 5 5 5 5 5 5 5 5 5 5 5 5 5 5 5 5 5 5	1 1 1 1 1 1 1 1 1 1 1 1 1 1 1 1 1 1 1 1	2 1 3 2 1	1	3 5 5 6	2 3 3 5 5 5 5 5 5 5 5 5 5 5 5 5 5 5 5 5	1 1	3 5 5 6	3 3 5 5 5 5 5 5 5 5 6 6 6 5 1 6 6 1 1 1 1 1	3 3 3 3 3 3 3 3 3 3 3 3 3 3 3 3 3 3 3 3		1 1	7 2.2 7 5 0.5 1 5 3.1	7 4 5 4 8 4 8 8 8 8 8 8 8 8 8 8 8 8 8 8 8	10.8 11.1 11.2 11.5 10.0 10.7 10.3

Table 3.—CHARACTERISTICS OF HOUSING FOR CENSUS TRACTS, BY BLOCKS: 1950—Con.

		All	l dwelling u	mits by oc d tenure	cupancy		by con	elling un ndition a ing facili	nd	Occ	upied dwel	ling un	its		et monthly ent ¹		e-dwelling- ructures
Census tract	Block	Total	Owner occupied	Renter occupied	Vacant non- seasonal not dilap., for rent or sale	Other vacant and non- resident	Number reporting	No private bath or dilap.	No running water or dilap.	Total	Persons room Number reporting		Occupied by non- white	Number reporting	Average monthly rent (dollars)	Number reporting	Average value (dollars)
2	412 423 445 467 489 490	331 331 298 1012 193 444	2216 162 161 161 147	106 122 17 12 135 6	2	1 1	31098526 192262 11464	1 2 1 1	1	3308899889988314653	31 30 28 197 22 172 146 53			75 12 13 13 12 125 6	41.71 63.20 49.08 39.76 44.08 39.00 55.66	20 19 13 16 81 20 14 40 42	7.720 9.368 10.138 10.2345 10.700 9.800
	51 52 53 54 55 56 57	47 629 550 766 22	42 39 42 43 54 19 20	5 21 15 12 22 7	1 2 2	1 3	47 61 59 59 74 23 22	8	2	470 555 766 22	47 60 57 54 74 22 22			19 14 12 22 7	51.25 53.84 46.78 62.16 49.77 62.14	39 34 39 39 44 15	11358 11973 10871 11005 12181 12233 12210
3	1 2 3 4 5 6 7 8 9	248 289 117 227 227 2557 22	2666842521 11842521	123 133 55 1		5	288870723372 112722372	1		248 197 117 27 207 207 207 207 207 207 207	248 289 161 272 272 206 222	1		123 133 133 455 1	4 6.5 6 4 5.6 6 3 9.3 3 8 7.5 0 4 7.6 0	2356 166 167 241 1431 21	8.391 8.860 8.750 8.500 8.941 9.5227 10.325 8.523 10.238
	112 113 1145 117 1189 120	22 43 19 14 16 20 16 10 10 10 10	18 33 18 13 16 18 14 17 29	4 6 1 1 2 1 7 3		1 1 2	20 40 19 14 16 20 15 10 24	1	1	22 39 19 14 16 20 15 24 32	21 39 19 14 16 20 15 24 32			3 5 1 1 2 1 7 3	8 1.66 5 9.60 4 2.57 7 5.00	27 18 12 16 17 10 8 15	10.500. 12.870 11.694 12.350 11.311 12.050 12.375 11.905
	21 22 23 23 24 25 26 27 28 29 39	9 34 36 39 31 55 18 323 12	8799299475422	1 6 7 9 2 8 3 7 1 2	` !	1	36 38 31 50 18	2	2	9 33 36 38 31 55 18 31 23	36 38 31 54 18 31 23			1679283712	5 7.3 3 3 8.5 7 4 6.4 4 5 5.3 7 5 3.6 6 5 4.0 0	28 23 29 40 14	13.125 11.250 13.658 11.1680 11.187 12.964 12.413 11.285
	31 32 33 35 36 37 38 39	3 1 5 2 9 2 4 2 2 6 4 7 9 3 5	26 13 25 20 17 35 45 30	4 4 5 9 3 2 1 8 4	1		2 9 1 5 2 9 2 4 2 2 4 5 7 5 9 3 5 2 2	1		3 0 5 2 9 4 2 2 6 7 7 9 4 9 4 5 5 5 5 5 5 5 5 5 5 5 5 5 5 5 5	29 24 22 46 77 49		1	3 2 4 4 4 9 31 18 4 5	6 2 5 5 5 8 2 5 5 2 7 5 5 9 8 6 4 5 3 8 4 6 1 6 4 7 5 5 6	13 23 16 13 28 28 31 26 29	12560 10807 10687 1087 11885 11336 11376 9035
	4 1 4 2 4 3 4 4 4 5 4 6 4 7 8 4 9 5 0	24 40 33 36 35 76 13 24 25	16 22 6 32 28 49 17	8 1 8 2 6 4 7 2 7 5 7		1	2483355434859	1 2		24 4 0 2 3 3 5 5 7 6 7 8 2 5 1 2 2 5 1	37 37 38 38 38 38 38 38 38 38 38 38 38 38 38		1	17 23 4 7 27 4 7 6	4 2 3 3 4 6 9 4 2 5 6 5 6 2 5 0 2 6 0 8 7 2 5 6 8 1	30 28 26 26 36 55 7 55 14 4 19	10.61
	5 1	. 22	13	9			21			5 3	2 21	-		6	4 5.8	3 9	
4	1 2 3 4 5 6 6 7 6 6 7 6 6 7 6 7 6 7 6 7 6 7 6 7	1 1 1 1 1 1 1 1 1 1 1 1 1 1 1 1 1 1 1	1 4 5 5 1 6 5 5 6 5 6 6 6 6 6 6 6 6 6 6 6 6		3 3 1 2 2 2 3 3 7 5 1		2 4 1 2 1 2 1 2 3 3 4 1 3 3 4 1 3 3 4 1 3 3 4 1 3 3 4 1 3 4 1 3 4 1 1 3 4 1 1 1 1	3 3 5 1 2 4 4	. 1	211111111111111111111111111111111111111	6 16 3 1 5 1 5 1 5 3 3 3 3 3 5 5 9 2	55 55 55 55 55 55 55 55 55 55 55 55 55		111111111111111111111111111111111111111	6 8.8 2 4 4.4 5 4 5.6	2. 47 0 20 0 22	10.07 9.46 9.60 10.28 9.89 10.58 10.08 9.05
	111111111111111111111111111111111111111	3 2 3 3	5 29 3 19 3 1		7		30	3 2	3	3 2 2 2	2 2	3	1		7 52.1 56.2 8 63.7	5 17	9.50

Table 3.—CHARACTERISTICS OF HOUSING FOR CENSUS TRACTS, BY BLOCKS: 1950—Con.

	T	able 3	-CHAP	LACTEI	RISTIC	CS OF				CENSU	JS TRA	C15,	BI BI	T	1950 – Co	T	
		A	ll dwelling ar	units by od d tenure	ccupancy		by co	welling undition a ing facili	and	Oce	cupied dwe	lling un	its	Contra	ct monthly rent ¹	Value ² of o unit s	ne-dwelling- tructures
Census tract	Block	Total	Owner occupied	Renter occupied	Vacant non- seasonal not dilap., for rent or sale	Other vacant and non- resident	Number reporting	No private bath or dilap.	No running water or dilap.	Total	Persons room Number reporting		Occupied by non- white	Number reporting	Average monthly rent (dollars)	Number reporting	Average value (dollars)
4 *	156 178 199 201 223 24	449 18 14 35 14 47 41	395531 222 123 123	1 0 9 2 1 7 6 3 2 16 8	1 1	7 1 1 2	449 182 128 308 135 41	2	1	44 48 17 14 28 30 13 45	444 48 17 122 28 30 8 13 45	1		1082 16532 145	51.60 63.18 51.66 41.60 80.00 34.35 32.00	31 37 15 10 18 25 8 86 31	1 0 1 6 1 9 6 1 3 9 7 3 7 9 2 0 5 8 1 3 6 9 4 0 0 7 4 0 0 8 5 3 1 8 2 2 5
	256789012234 223333333	46 24 29 64 75 41 25 81 119 22	30 19 135 636 632 652 4	16 8 29 14 5 3 16 45 18	3	2	4637 2741 2643 415 8115 2122	2 1 3 2 4 18	1 16	464 264 75 41 25 81 117 22	46 26 26 64 73 41 25 81 115 22	1	1	165 107 127 153 1644 18	4.62 4.80 4.5.40 4.5.41 5.1.80 3.8.66 4.1.54 2.81 2.81 2.81	21125960053 21126432655	8.766 9.466 7.92 8.686 8.226 9.236 8.416 8.755 6.566
	3567 337 339 443 443 443	21 31 36 6 3 17 49	137 116 233 63 131	7 14 5 10 3 6 17	1	1 2	21 21 25 66 37 49	2 2 2	3 2 1	20 31 23 36 6 3 17	20 31 21 33 6 3 17 48	1		7 12 4 8 3 6 13	4 0.4 2 4 0.66 4 9.5 0 3 7.3 7 2 3.6 6	10 12 15 17 26 3 11	7.75(8.10(7.33) 5.57(6.55) 5.66(6.59) 7.793
5	1 2 3 4 6 7 8 9 10	9 12 1 15 16 18 112	7 29 6 2 13 7	2 46455	1	1	35 12 18 18	93312	1 1 1	9 33 12 18 18	9 33 12 18 18 12	ಜ		2 4 5 4 5 4	2 5.0 0 3 5.2 0 3 3.7 5 4 9.6 0 2 3.7 5	2 7 3 1 1 8 6	5.11 5.23 5.33 5.50 4.66
	123 134 145 117 1189 120 21	9148720531 283121	7 11 62 19 19 8 7	2 13 2 5 3 11 6 16 8	1.		9 23 87 230 123 11	2 1 2 3 1 2	1	9 2 4 8 7 2 2 3 0 1 4 2 3 1 1	9 24 87 230 143 11	1 2		2 122 53 965 18	4 0.2 5 2 8.6 0 4 0.3 3 4 4.6 6 3 5.1 6 4 2.3 3 4 7.7 5	7 6 5 2 1 1 5 8 5 8 8	5.54 7.66 8.66 7.33 5.94 5.81
	22 23 24	23 18 30	18 10 15	5 8 15			23 18 27	2 3 5	1	23 18 30	23 18 28	1		4 7 14	4 5.0 0 3 5.0 0 3 7.6 4	1 5 5 7	5.72 6.00 6.54
6	123 4 5 6 7 8 9 0	17674614355 666776	6955 444 4430 447 447	11623 4230 1133 12318	1 1 1	2 3 2	1570693255 565776	122	1	1757 8644 577 775 665	1557 4447 557 6577 65	1		13993921200 11200 11200 17	443,500 51,005 443,745 49,745 5542,460 5542,460 5542,460	65 25 339 36 40 445 36 38	1 0 9 1 6 9 8 0 6 1 1 5 6 6 1 7 9 7 7 1 0 9 0 7 1 0 4 1 7 9 2 7 9 9 7 5 6 9 7 5 6
	1123 1145 1156 1189 1190	65061097660 8345560	2293294215 5444245555	1 2 8 7 8 7 8 5 5 5 5 5 5 5 5 5 6 6 7 8 7 8 7 8 7 8 7 8 7 8 7 8 7 8 7 8	1	1	39619966550 6456734556	1	2	64 55 61 739 47 56 60	640 5560 739 45660 5560	1	1	11 86 17 30 13 4 5	4 4.50 5 4.51 6 2.50 6	70786981 44786981 4545	9.63 9.34 10.53 11.95 11.43 10.36 10.73 9.47
	21234556782554	665 662 721 785 423 158	5667500535 6668311 11	251617001 1 1014	2	1.	60 64 67 71 681 423 15	2 1 1	2 1 2	58 65 68 71 71 87 45 25	5658 776955 4855 15	. 1		25 15 7 10 37	5 4.6 0 5 7.6 0 5 0.3 3 4 9.0 0 4 8.8 0 4 3.7 7 5 2.1 0	58 55 63 63 73 33 107	9.17 9.87 9.51 9.53 10.63 9.97 7.35 9.35
	3 5	41		41			4.1			4 1	41	2	4	41	33.75		

Table 3.—CHARACTERISTICS OF HOUSING FOR CENSUS TRACTS, BY BLOCKS: 1950—Con.

		. Al	l dwelling t	units by oo d tenure	cupancy		by co	velling u ndition s ing facili	nd	Occ	upied dwel	ling un	its	Contra	ct monthly rent ¹		ne-dwelling- tructures
Census tract	Block	Total	Owner occupied	Renter occupied	Vacant non- seasonal not dilap.,	Other vacant and	Number reporting	No private bath or	No running water	Total	Persons roon Number	1.51	Occupied by non- white	Number reporting	Average monthly rent	Number reporting	Average value (dollars)
						non- resident		dilap.	or dilap.		reporting	or more	William		(dollars)		
6	36	1													. :		
7	1 2 3	21 29 25	16 18 20 8	5 1 0 5 1		1	21 29 25			21 25 25	20 28 25			1 0 5 1	4 5.7 5 5 1.2 0 6 0.0 0	13 15 17 8	1 0 5 0 0 9 8 6 6 8 5 6 4 8 0 0 0
	4 5 6 7 8 9	28 31 32 27 27	27 29 31 26 26 24	1 1 1 1 1 5	1		28 30 32 27 27 27	1		28 30 32 27 27 29	28 30 31 27 26 29			1 1 1 1 1	47.50	27 29 31 26 26	7.88 1 8.62 0 8.93 5 9.1 7 3 8.44 2 8.57 8
	11 12 13	3 4 3 0 1 9 3 7	27 27 16 28	7 3 3			33 30 19 36	1	1	34 30 19 37	34 30 19 36			6 1 3 9 3	4 9.6 6 5 5.0 0 3 9.8 8	27 26 15 28	8.177 8.242 9.000 8.153
	14 15 16 17 18 19 20	31 24 28 23 25	28 20 25 18 20	9 3 4 3 3 4 8		2 1	31 24 28 23 25 21	1	1	31 24 28 21 24 21	31 24 28 21 23 21			3 4 3 3 4 8	36.66 39.00 56.66 30.00 47.50 5712	25 20 25 16 20 12	7,31,2 8,37,9 8,59,6 8,77,9 8,58
	21 22 23	3 0 1 1 6 6	23 9 64	6 2 2		1	27 11 65			29 11 66	7.6 11 66			5 2 2	4 7,0 0	21 6 63	9.23 12.50 9.72
	24 25 26 27 28 29	20 29 20 26 33 20	20 25 19 23 29	4 1 2 4 1		1	2·0 2 9 2 0 2 6 3 3 2 0			20 29 20 25 33 20	20 29 20 25 33 20	1		4 1 2 4 1	5 3.2 5 4 5.2 5	18 25 17 23 26 18	1115 1057 9.88 8.47 8.86 9.23
1	31 32 33 34 35	28 24 31 30 26 22	28 19 29 25 24 16	5 2 5 2 6 6	_		28 24 31 36 22 33	1 1 1	į	28 24 31 30 26 22 32	28 24 31 30 26 22	1		5 2 4 1 6 7 6 1 1	67.00 80.00 36.33 48.71	28 18 29 24 20 15	8.39 9.41 11.00 11.43 9,91 8.20 8.24
	37 38 39 40	33 31 31 34	26 25 29 32	6 22	1		30 30 34			31 31 34	31 30 34	1	1		4 2.0 0	38	9,00 8,28 7,85
	412 443 445 445 447 449 50	251 341 341 351 302 26	21159 359 31165 2274	4 3 2 2 1 0 4 7 2	1		25184150919 27929	3 1 2	1 1	25 21 38 41 35 41 30 29 25	25 20 31 35 35 29 39 29 25	1	1	1 2 2 8 3 6 1 2	4 3.1 2 3 7.00 3 7.50	219553263253 2253	8.59 8,94 11.18 11.84 10.03 9.03 8.15 8.97 7.72
	53345 5555 5555 5555 5567	24 26 48 47 43 59 53 34	35069058 43558 277	1 7 11 4 7 27 16 6	1	1 1 1 1 1	50	3 1 2 2 3	1 1	23 26 47 47 43 57 52 33	23 267 477 473 57 52 33		1	1 7 11 4 8 26 1 6	3 1.5 7 4 1.6 3 2 7.0 0 4 4.5 0 3 8.3 4 3 5.8 3 3 0.8 3	36 36 47 20 7	7.27 7.39 6.48 7.45 6.77 6.77 6.78 5.98
	61 62 63 64 65 66 67 68	26 35 23 23 28 1 28 307 421 66	19 319 18 212 228 36 9	6 4 3 4 8 1 5 1 1 1 1 1	1 1 1 1 1 1		28 128 30 46 21	1 2 2 2 2		2 5 3 5 2 2 2 2 2 2 2 2 2 2 2 2 2 2 2 2	22 28 127 29 47 20	1	1 2	66 33 44 7 14 10 12 13	5 0.9 1	29 19 15 19 20 101 32 8	6.8 7,3 8.6 8,3 7,9 7,9 7,4 10.0 10.4
	71 72 74 75 76 77	8 1 6 2 5 5 9 9 4	5 7 2 4 3 2 6	2 1 2 1 2 4 3 4	1	2	76 6 18			7 8 6 2 5 5 6 9 4	6 25 56 9			21 21 25 2 4	71.92 61.25	5 2 3 28 5 5	13.0
8	1 5	7 2 4		7 8			7 2 4	1	1	2 4				7	3 4.28 5 1.8		7.8

Table 3.—CHARACTERISTICS OF HOUSING FOR CENSUS TRACTS, BY BLOCKS: 1950—Con.

		A	ll dwelling ar	units by od d tenure	ceupancy		All de by co	welling u ndition a ing facil	nits ind ities	Oc	cupied dwe	lling un	its		ct monthly rent ¹	Value ² of c unit s	ne-dwelling tructures
Census tract	Block	Total	Owner occupied	Renter occupied	Vacant non- seasonal not dilap., for rent or sale	Other vacant and non- resident	Number reporting	No private bath or dilap.	No running water or dilap.	Total	Persons roor Number reporting		Occupied by non- white	Number reporting	Average monthly rent (dollars)	Number reporting	Average value (dollars)
8	67 89 11 12 13 15	2523 674 8614 5536	17732 133445 2446 33746 3377	1 1 1 1 5 9 3 9 3 5 2 7 8 1 8 1 9	×	1 1	281 512 532 779 613 546	74539413	52522 1	8285491 85367766536	251 251 253 253 254 277 263 253 253 253 253 253 253 253 253 253 25	2 1 1 1 1 1 1 1		105 129 129 127 237 277 218 19	49.006 49.50.20 49.50.20 49.57.50 49.57.50 49.61 40.61	194 115 202 203 217 14	5.255 5.556 5.637 5.655 7.179 7.533 5.717 8.614
	16 17 18 19 20 21 22 23 24 25	44 57 27 27 72 70 100 56 53 55	23 41 14 14 41 41 44 34	21 13 12 11 24 22 51 15 18	1	1 1 1	4 4 4 5 6 6 2 7 2 8 9 6 6 5 5 5 5	1 1 3	1 1 3	4 4 6 6 2 7 7 0 0 0 0 5 5 3 4	4 4 6 6 6 7 7 0 8 9 5 5 5 4	1	1	20 10 11 12 20 15 18 20 18 20	5 1 .6 .7 .7 .5 .5 .7 .6 .5 .5 .5 .5 .5 .5 .5 .5 .5 .5 .5 .4 .5 .4 .5 .4 .5 .4 .5 .4 .5 .4 .5 .4 .5 .4 .5 .4 .5 .4 .5 .4 .5 .4 .5 .4 .5 .4 .5 .4 .5 .4 .5 .4 .5 .4 .5 .4 .5 .4 .5 .4 .5 .4 .5 .4 .5 .4 .5 .4 .5 .4 .5 .4 .5 .4 .5 .4 .5 .4 .5 .4 .5 .4 .5 .4 .5 .4 .5 .4 .5 .4 .5 .4 .5 .4 .5 .5 .5 .5 .5 .5 .5 .5 .5 .5 .5 .5 .5	97112225894 13115225894	9,771 7,831 10,771 9,750 10,640 7,591 4,800 9,700 8,320 7,91
	26 27 28 29 30 31 32	4 4 4 7 2 4 2 0 5 3 5 5 3 0	28 25 14 13 21 29 15	16 21 10 71 25 15		1 1 1	43 47 23 19 52 51 28	3 2 7 4	4 1	4 4 4 4 2 4 2 0 5 2 5 4 3 0	43 45 23 19 50 52 30			150 200 100 293 15	4 4.06 5 1.6 0 5 1.9 0 6 6.6 6 4 5.9 6 3 1.6 9 3 7.8 6	21 17 12 12 12 24 12	9,476 9,233 10,33 11,83 9,166 6,991 7,54
9	5 6 7 8 9 10 11 12 13 14	235 1573 478 1166	19 12 55 37 8 11 27 22	4 44 3 2 11 10		3	21 42 15 7 20 44 11 34 26	33 33	ಜ ಜ	235 455 207 207 116 26	23 45 15 7 20 46 11 36 26	1 1		44 44 3 2 11 10	4 5.0 0 5 1.3 8 3 1.6 6 3 5.8 1 3 7.9 0 3 8.1 1 5 9.5 0	15 12 37 32 112 20	6.933 6.256 7.666 7.573 7.828 8.550 10.409 7.973 8.323
	15678 1181 2234 23456	58 19 67 10 30 55 13	206 6493113 4233413	35 11 13 6 10 10	1	1	57 18 67 60 30 50 54 13	1 8 5 7	1	5787 59 59 349 533 4	57 18 67 59 30 48 53 13	1 1 2		35 11 13 6 9 11	4 1.1 4 4 7.6 2 4 7.4 5 2 2.7 6 2 5.5 0 2 8.8 8 2 7.1 8	1938 538 4388 367 1	7.81 8.567 6.10 7.04 7.60 6.81
	87 88 89 51 53 53 53 53 53 6	6893830731 24738	2618844138 2272123621	16 14 7 5 4 9 5 14 10 3	1	2 2	358 339 321 339 733 231	8 1 6 2 2 5 3	1 1 5 3	360 448 332 339 753 21	36 40 38 33 22 33 39 75 33	. 2		15 11 63 4 9 4 14 10	25.26 24.18 26.00 30.00 19.00 47.44 40.00 47.71 37.50	187 187 137 137 293 116	6,34 6,331 7,30 6,76 7,50 8,18 6,79 6,79 7,34
	37 38 39 40 41 42	4 2 5 9 4 0 4 6 5 4 4 7	33 46 35 33 35 33	9 13 3 13 18 14	1	8	39 59 38 44 51 47	5 8 9	1	42 59 38 46 53 47	41 59 38 46 52 47	1		8 1 2 3 1 0 1 5 1 4	3212 3241 2533 2580 2313 2328	31 43 89 85 87 87	7.896 6.44 6.266 5.606 6.146 6.193
10	123 4567 890	3 5 8 10 8 7 10 17 7	23 8977 1055 11	1 2 2 2		3	3 5 8 10 8 6 10 17 7	1 1 4 1	1 1 3 1	3 5 8 10 8 7 10 17 7	3 5 8 10 8 7 10 17 7	: .		12 1		22 88 77 79 13 10	6.77 6.21 7.08 8.85 8.66 7.38 7.40 10.10
	1234567 1151 117 1189 1189	2901129011153	29 10 11 18 9 21 21	3 1 2 1 4 2 2		2 1	29 111 129 201 110 223	.		29 10 11 29 29 10 12 23	290 1112 290 1053 123	1		3 1 2 1	3 8.6 6 1 9.6 6	29 10 8 11 9 16 9 8	11,98; 10,85; 11,53; 10,66; 91,35; 11,37; 6,53;

TOLEDO, OHIO

Table 3.—CHARACTERISTICS OF HOUSING FOR CENSUS TRACTS, BY BLOCKS: 1950—Con.

		Al	l dwelling an	units by oc	cupancy		by co	velling ur ndition a ing facili	nd	-	upied dwel	ling un	its	Contrac	ct monthly cent ¹		ne-dwelling- tructures
Census tract	Block	Total	Owner occupied	Renter occupied	Vacant non- seasonal not dilap., for rent	Other vacant and non- resident	Number reporting	No private bath or dilap.	No running water or dilap.	Total	Persons roon Number reporting	1.51 or	Occupied by non- white	Number reporting	Average monthly rent (dollars)	Number reporting	Average value (dollars)
10	2 2 4 2 5 2 6	8 8 16	8 8 13 6	2 1	or sale	1	8 8 14 7		unap.	8 8 15 7	8 8 15 7	more		2 1	,	7 8 11 5	9,371 9,750 8,518 14,200
	27 28 29 30 31 32	7 1 6 6 9 5 1 1	6 6 9 5			1	6 6 8 5 11	1		6 6 9 5 10	6 6 9 5 10				·	6 6 9 4 9	13166 10766 11166 9250 11211
	3456789012 3333333442	53666459 554594884	402 311 382 324 231 273	18 63 17 22 11 61	1 1	1	586333554722 2464	12 6 4 6 3 1 1 9	7 2	53355458284 24284	588 4 552 54 58 24 28 4 28 4	2	1	135 35 150 87 81 1	2315 31.60 24.33 27.43 26.35 38.37 25.14 22.62	3570795572 30223221222	6.739 6.480 6.773 7.653 7.913 7.166 7.560 9.42
	4 4 4 5 6 7 8 9 9 0 1 2 5 5 5	5 4 6 4 4 6 5 8 6 5 8 6 8 5 8 6 8	5 42 35 19 32 32 30 30 39	2 1 5 1 0 1 4 2 2 1 6 1 9	1		5 4 5 5 4 6 5 5 7 6 5 5 7 6 5 5 7 6 5 5 7 6 5 5 7 6 5 5 7 6 5 5 7 6 5 5 7 6 5 5 7 6 5 5 7 6 5 5 7 6 5 5 7 6 5 5 7 6 5 5 7 6 5 7 6 5 7 6 5 7 6 5 7 6 5 7 6 5 7 6 5 7 6 5 7 6 5 7 6 5 7 6 5 7 6 5 7 6 5 7 6 5 7 6 5 7 6 5 7 6 5 7 6 5 7 6 5 7 6 5 7 6 5 7 6 5 7 6 5 7 6 5 7 6 5 7 6 5 7 6 5 7 6 5 7 6 5 7 6 5 7 6 5 7 6 5 7 6 5 7 6 5 7 6 5 7 6 5 7 6 5 7 6 5 7 6 5 7 6 5 7 6 5 7 6 5 7 6 5 7 6 7 6	2 1 8 7 1 13 8		5 4 4 3 6 4 4 6 5 4 6 5 8 5 8	5 444 364 248 446 544 346 55	1		2 1 5 7 12 21 7 16 15	3 5.6 0 2 0.4 2 3 1.8 3 2 4.6 8 2 7.2 8 2 0.2 5 3 0.4 0	50 44 46 86 88 88 88 88 88 88 88 88 88 88 88 88	8.000 8.777 9.167 7.5946 6.950 6.891 7.151 6.020
	555555555566125	316 355 352 165 208 427	27 24 28 29 14 9 14 25 37	3 12 7 2 2 6 4 17	1	2	31 35 34 30 16 14 19 42 47	3 6 3 1 2 1		30 36 35 31 16 15 18 42 47	30 36 35 29 16 14 17 42		1	3 9 7 1 2 3 4	2 4 0 0 3 6 6 6 2 8 5 7 4 0 0 0 2 6 2 5 2 6 7 1 2 6 8 7	22 19 25 26 12 7 11 8 20	8.159 6.868 9.440 9.769 9.166 8.142 10.000 8.262 7.725 7.540
	645 656 667 669	3 8 3 4 3 2 3 4 4 2 4 4	25 27 18 27 31 28	1 3 7 1 4 7 1 1			37 34 32 33 40 41	7 6	1	3 H 3 A 3 A 4 A 4 A	34 32 34 42			12 7 14 4 10	2 2.3 3 2 4.7 1 2 8.0 7 2 3.0 0 2 4.1 0 2 8.0 0	15 24 25	6.000 6.115 4.860 5.470 5.520 4.310
11	1 2 3 4 5 6 7 8 9	25 35 40 30 24	2 A 3 2	1 6 6 3 2		1 1 2	1.7 8 9 2.4	1		36 178 9 24 34 38 30 24	8 9 24 34 38 30 24		L L	51 1 56 32 8	3 5.0 0 2 4.6 0 2 1.6 6 4 5.0 0 3 0.5 0	15 8 7 21 28 31 23 21	6.2857 6.2857 5.7476 6.611 9.1603 7.603
	10 1.1 1.2 1.3 1.4 1.5 1.6 1.7 1.8	3 1 4 2 1 4 1 4 1 8 1 4 5 1 3 9	4 0 1 2 1 3 1 8 1 4 5 9	2 2 1 4 3			3 H 1 4 4 1 4 1 4 1 5 1 3 7 7	5		9	1 4 1 8 1 4 5 1 3 9		2 52 2	2	2 4.0 0	5	5.711
	2 3456 2 2 2 2 2 2 2 2 2 2 2 2 2 2 2 2 2 2 2	7 1 3 1 7 1 7 1 3 1 4 2 3	6 117 15 123 143 143 143 143 143	23		ł	73 117 115 1144 221	1 1	1	6	17711244		1 11	a	41.00	21	7.687 7.846 8.984 8.041 9.322 8.687 9.157
	3 2 3 3 4 3 5 3 5 3 7 3 9 4 0 4 1	3 1 2 9 2 4 3 6 3 6 3 7 2 8	2 2 2 3 3 3 3 3 3 3 3 3 3 3 3 3 3 3 3 3	5 6 6 7 7 7 7 7 1 0 6 3 3 6 3 6 3 6 4 1 1			31 31 32 32 32 32 32 32 32 32 32 32 32 32 32	1	. 1	3 2 2 2 2 2	31 32 34 34 35 36 36 36 36 36 36 36 36 36 36 36 36 36	L 2 2 2 2 2 2 2 2 2 2 2 2 2 2 2 2 2 2 2		5 6 9 7 2 1 1	3 5.8 3 5.8 3 1.4 4 0.4	23 3 15 4 18	8,317 8,000 8,294 9,000 8,214 7,916 7,500

Table 3.—CHARACTERISTICS OF HOUSING FOR CENSUS TRACTS, BY BLOCKS: 1950—Con.

-		A	ll dwelling ar	units by o	cupancy		by co	welling u indition in ing facil	ınd	Oc	cupied dwe	lling un	its	Contra	ct monthly rent ¹	Value* of c	ne-dwelling tructures
Census tract	Block	Total	Owner occupied	Renter occupied	Vacant non- seasonal not dilap., for rent or sale	Other vacant and non- resident	Number reporting	No private bath or dilap.	No running water or dilap.	Total	Persons roor Number reporting	1.51 or more	Occupied by non- white	Number reporting	Average monthly rent (dollars)	Number reporting	Averago value (dollars)
11	43 445 45 47 47 47	20 23 14 18 10 11 13	193 100 169 7	1 3 2 1 3 3		1	19 23 14 18 10 11	315	1 1 3	20 23 13 18 10 10	20 23 12 17 9	1	5	1 2 1 3	3 0.6 6 3 3.3 3	19 21 10 15 8	8.32 8.52 9.33 7.26 4.60 4.10 7.25
	55 5555 555555	2 3 3 3 3 4 2 3 6 4 3 6	23 21 29 26 31 30	1 1 6	s		32 231 25 42 36	3 1 4 1 1 2 2	1 1 10 2	31 23 31 26 42 36	31 23 30 26 42 36	4	6 1 6 19	7 2 10 6	3 9.7 1 3 6.2 0 3 5.3 3	2 1 2 8 2 5 2 5 2 5	5.08 (5.61 (5.63 (5.94 (6.53 (6.14 (
12	1 2 4 5 6 0 1 1 1 2 3 1 3 1 3 5	44 16 11 11 12 53 1	6 9	3 8 7		·	44 16 5 2	1 1	4 1	. 44 16 53	444 16	æ	6	37 5	3 4.4 5 2 0.6 0	4 9	8,250 7,177 3,275
	17223689 28689 3023	1123425696 1196	3 16 2 11 7 8	8 3 5 1 2 8			3 24 5 16 17 16	2 9 10	1. - 4 - 4	3 24 5 16 19 16	3 24 5 16 19 16	1	1 7 6	8 3 1 2 7	47.87 17.00 30.00 21.16 16.85	3 12 1 10 5 6	4,500 6,908 4,530 3,900 3,750
	34 35 37 38 39 40 41 42 43	9 76 18 27 14 12 25	5 3 4 12 4 9	4 4 2 6 2 5		1	9 6 5 17 27 13	4 4 5 8	1 2 1 3	9 7 6 18 26 14	9 7 6 18 26 14	121 21	7 6 3 8 6 1	4 3 1 6 2 2 5	2 2 2 5 2 6 3 3 1 4 1 6 2 4 6 3 2 2 6 0	4 1 3 10 4 8	2,27 5 1,500 4,600 5,37 5 3,61 8
	4 4 5 6 9 3 4 5 5 5 5 5 6 6 1	02 8399211265 322423	96 12248 17145 1159 1119	166 101514763156	,	1	21 2 5289210164 528425	8 1 3 8 1 1 2 4	3 7 8 1 1	252 85991112 2 322425 322425	25 1 8 3 9 9 1 1 1 2 1 2 1 2 1 2 1 2 1 2 1 2 1 2	3 3 1 1	5 11 2 6 6	165 1615 1364 22144	22.40 23.87 11.00 23.153 23.153 26.291 23.25 23.26 23.26 23.26 23.26 23.26 23.26 23.26 23.26 23.26 23.26 23.26 23.26 23.26 23.26 23.26 23.26 23.26 23.26 23.26 23.26 23.26 23.26 23.26 23.26 23.26 23.26 23.26 23.26 23.26 23.26 23.26 23.26 23.26 23.26 23.26 23.26 23.26 23.26 23.26 23.26 23.26 23.26 23.26 23.26 23.26 23.26 23.26 23.26 23.26 23.26 23.26 23.26 23.26 23.26 23.26 23.26 23.26 23.26 23.26 23.26 23.26 23.26 23.26 23.26 23.26 23.26 23.26 23.26 23.26 23.26 23.26 23.26 23.26 23.26 23.26 23.26 23.26 23.26 23.26 23.26 23.26 23.26 23.26 23.26 23.26 23.26 23.26 23.26 23.26 23.26 23.26 23.26 23.26 23.26 23.26 23.26 23.26 23.26 23.26 23.26 23.26 23.26 23.26 23.26 23.26 23.26 23.26 23.26 23.26 23.26 23.26 23.26 23.26 23.26 23.26 23.26 23.26 23.26 23.26 23.26 23.26 23.26 23.26 23.26 23.26 23.26 23.26 23.26 23.26 23.26 23.26 23.26 23.26 23.26 23.26 23.26 23.26 23.26 23.26 23.26 23.26 23.26 23.26 23.26 23.26 23.26 23.26 23.26 23.26 23.26 23.26 23.26 23.26 23.26 23.26 23.26 23.26 23.26 23.26 23.26 23.26 23.26 23.26 23.26 23.26 23.26 23.26 23.26 23.26 23.26 23.26 23.26 23.26 23.26 23.26 23.26 23.26 23.26 23.26 23.26 23.26 23.26 23.26 23.26 23.26 23.26 23.26 23.26 23.26 23.26 23.26 23.26 23.26 23.26 23.26 23.26 23.26 23.26 23.26 23.26 23.26 23.26 23.26 23.26 23.26 23.26 23.26 23.26 23.26 23.26 23.26 23.26 23.26 23.26 23.26 23.26 23.26 23.26 23.26 23.26 23.26 23.26 23.26 23.26 23.26 23.26 23.26 23.26 23.26 23.26 23.26 23.26 23.26 23.26 23.26 23.26 23.26 23.26 23.26 23.26 23.26 23.26 23.26 23.26 23.26 23.26 23.26 23.26 23.26 23.26 23.26 23.26 23.26 23.26 23.26 23.26 23.26 23.26 23.26 23.26 23.26 23.26 23.26 23.26 23.26 23.26 23.26 23.26 23.26 23.26 23.26 23.26 23.26 23.26 23.26 23.26 23.26 23.26 23.26 23.26 23.26 23.26 23.26 23.26 23.26 23.26 23.26 23.26 23.26 23.26 23.26 23.26 23.26 23.26 23.26 23.26 23.26 23.26 23.26 23.26 23.26 23.26 23.26 23.26 23.26 23.26 23.26 23.26 23.26 23.26 26 26 26 26 26 26 26 26 26 26 26 26 2	76 1023853411111111111111111111111111111111111	4,214 6,733 3,340 1,133 4,246 5,500 6,064 5,394 5,384
	66 66 77 77 77 77 77	17 12 10 4 21 36 18 45 16	14 78 45 15 18 128 11	352 518 675	1		14 12 9 4 20 4 36 18 44 16	2 6 3 2 3	1 2	172 104 204 368 456 16	17 12 10 40 36 18 44 16	1 2	8	3 5 1 6 1 1 6 1 5 1 4	28.33 26.60 24.83 30.12 44.00 32.76 26.25	1466423311229	4.7750 5.750 5.500 5.500 5.500 5.500 4.754 4.9
	8123234567	14 125 14 14 14 14 120 120 7	12 14 10 13 5 12 13 20 6	2 1 1 5 1 2 7 9	1	1	135 16 14 6 14 20 7	1 6 1 4 3 1 7	4	14 25 15 14 5 140 29 7	1255 1455 1455 14097	2 3 3 1		2 10 5 1 2 6 8	3 0.4 0 2 6.0 0 3 8.3 3 3 1.0 0	11 13 13 13 2 11 10 16	4.409 5.061 4.411 4.646 5.727 7.550 6.718 3.583
	98 99 100 101 102 114 115 116 117	1 33 19 12 18 19 12 31 49	13 14 7 22 10 9 17	20 5 4 6 9 3 14 34		1	31 19 12 28 19 11 31 49	13 2 4 3	8	339 11 28 19 131 49	32 19 11 28 19 12 13 49	1		1 7 5 3 6 7 1 1 5 3 2	3 3.5 8 2 3.4 0 3 5.0 0 2 8.1 6 4 0.1 4 3 6.8 0 3 7.7 5	5 126 20 8 14 12	6.000 5.166 5.916 5.916 5.910 8.012 4.642 6.614 7.333

Table 3.—CHARACTERISTICS OF HOUSING FOR CENSUS TRACTS, BY BLOCKS: 1950—Con.

		Al	l dwelling u	nits by oc	cupancy		by co	velling ur ndition a ing facili	nd	Occ	upied dwel	ling un	ts		et monthly ent ¹		ne-dwelling- ructures
Census tract	Block	Total	Owner occupied	Renter occupied	Vacant non- seasonal not dilap., for rent or sale	Other vacant and non- resident	Number reporting	No private bath or dilap.	No running water or dilap.	Total	Persons roon Number reporting		Occupied by non- white	Number reporting	Average monthly rent (dollars)	Number reporting	Average value (dollars)
12	119	26 1 3	23	3 1			26 ⁻	5	4 2	26 3	26		-	3	37.66	18	4.977
	124 125 126 127 128	22 2 2 6	17 6 15 3	5 7 7 3			22 13 22 6	20 6 16 3	9 2 3 2	2 2 1 3 2 2 6	21 13 22 5	1	12 12 21 4	2 7 7 2	26.14 31.00	16 5 13 3	1,275 2,100 1,769 1,700
13	2 3 4 5 7 8	29 60 35 29 3	18 41 29 22 26	1 0 1 8 6 7 1	1	1	29 60 33 27 3	3 6	2	2895 3593 284	88 555 2 8 4		1	10 14 6 7	3 5.5 0 3 9.1 4 5 1.3 3 5 5.0 0	17 28 24 20 1 6	7,735 7,660 8,125 9,875 12,333 12,500
	11 12 13	1 0 27	10	3			1 0 2 7			1 0 2 7	10 27			3	4 0.0 0	9 2 4	10.500 11.329
	1 4 1 5 1 6 1 7 1 8	35 33 36 31 22	27 28 23 22 14	7 5 13 6 7 2		1 3 1	35 32 34 30 22			34 33 36 28 21	33 32 34 26 21	1		5 13 5 6 2	4 4.4 0 7 6.0 0 1 0 1.6 9 9 1.2 0 7 8.3 3	20 22 18 19 10	13.650 14.022 15.444 14.605 13.280
	19 20 21 22 23	5 21 12 23 27	19 12 22 24	1 2	1 1 1		21 12 23 27			20 12 22 26	20 12 22 26			1		16 12 21 23	13,531 13,375 14,490 14,260
	24 25 26 27 28 29	34 33 37 16 18 24	26 22 29 12 18	7 8 8 4 5 3	1	1 2	33 36 16 18 24	1		33 30 37 16 18 24 26	32 30 36 16 18 24			6 9 7 4 5	93.83 81.66 100.71 47.25 52.00 79.33	22 17 26 12 16 18 23	14.272 16.176 14.961 10.916 12.593 13.000
	30 31 32 33	26 49 14 27	23 21 11 17	28			4 8 1 4 3 7			49 14 27	48 14 27			27 3 10	7 5.5 9 6 2.3 3 5 5.4 0		13.461 11.357 13.100
	34 35 36 37 38 39	23 38 27 20 25	17 35 20 12 11	5 7 8 13	1	1	22 38 27 20 25			2 2 3 7 2 7 2 0 2 4	22 37 27 20 24			4 2 7 7 13	4 9.7 5 5 4.8 5 6 0.0 0 6 7.6 9 5 8.6 0	3 5 1 9 8 6 5	13.766 10.828 11.76 14.121 12.83 12.200 11.72
	40 41 42 43	16 16 26 28	11 14 20 25	5 1 5 3	1	1	16 16 25 27			16 15 25 28	1 5 2 5			1 5 3	61.20 51.66	14	11,57 16,00 12,88
	4 4 4 5 4 6 4 7 4 8 4 9	14 19 15 10 36	26 40	3 3 3 1 10 22			14 18 13 10 36 62			1 4 1 9 1 5 1 0 3 6 6 2	18 13 10 36 62			3 3 2 1 10 19	6 5,6 6 7 8.3 3 5 4.5 0 3 8.8 4 3 6.2 5	15 9 9 20 25	15.22 16.20 21.72 17.33 11.15 7.98
	50 55 56 57	9 4 22 27	1	2 2 1 1			21 26	1		2 2 2 2 6	22			2 2 1 0	8 3.9 0 8 0.3 0		19.12
	60 61 62	1 4 1 6 5 0	2	5 11 28		3	1 4 1 6 4 8			1 4 1 3 5 0	13			5 11 25	7 1.0 0 7 9.8 1 8 0.4 4	L	16.14
	63 65 66 67 69 71 73	2 44 31 40 31 26 27	29 24 32 19 20	1 3 7 8 1 0 5	2		42 31 37 30 26			4 2 3 1 4 0 2 9 2 5 2 6	31 37 28 25			13 7 7 10 4 2	8 5.6 1 7 7.4 2 8 5.0 0 7 8.2 0 8 0.5 0	19 23 16	13,96 15,78 17,02 15,93 15,41 15,10
	74 76 77	3 0 1 8 1 0	26 13 10	3	1		30 17 10			2 9 1 6 1 0	15	i .		4 3	6 2.7 7 1.6	5 22 12 10 5	15,35 18,50 19,05 26,60
	78 79 80 81 83	1 2 9 3 7 4 2 1 7	5 12 25 35	116 116 9	1 1 2	1 2	4 2	27	26	1 2 8 3 4 4 1 1 3	1 127 1 34 4 0	4	9	114 4 6	146.5	5 1 3 0 24	23.80 15.00 16.43
	8 5 8 6 8 7 8 8 9 9 0 9 1	1 H 1 7 1 7 1 7 2 0 1 5	16 17 16 17 19 15	1			169			18 17 18 26 18	3 16 7 17 7 16 9 17 9 18	3 7 3 4	1	1 2 1		16 15 15 15 15	25.46 26.63 25.26 23.46 24.57

Table 3.—CHARACTERISTICS OF HOUSING FOR CENSUS TRACTS, BY BLOCKS: 1950—Con.

		A	ll dwelling ar	units by o	cupancy		by co	welling u indition oing facil	and	Oc	cupied dwe	lling un	its		ct monthly rent ⁱ	Value ² of c	ne-dwelling- tructures
Census tract	Block				Vacant non-	Other		No No	No		Persons		0		Average		A prasur
el act		Total	Owner occupied	Renter occupied	seasonal not dilap., for rent or sale	vacant and non- resident	Number reporting	private bath or dilap.	running water or dilap.	Total	Number reporting	1.51 or more	Occupied by non- white	Number reporting	monthly rent (dollars)	Number reporting	Average value (dollars)
13	933 9945 9957 998 1001	14 18 18 27 19 15 10 17 22	14 17 18 27 17 15 8 14 21	2 2 3		1	14 17 18 26 17 15 10 17	1	1	1187958071 1171	14 18 18 26 17 15 8 10 17 20			1 2 1		12 16 18 26 15 15 8 14 20	2 0.7 5 0 2 4.68 7 2 2.66 6 2 3.66 6 2 3.53 3 2 4.68 7 1 9 2 7 7 1 2 2.75 0
	103 104 105 1067 107 109 111	2032 31663 1163 115 116	173 315 114 122 15 116	3 1 1 2 1	1		19 132 16 15 22 12 11 16	1	1	20 132 16 22 12 11 16	18 131 16 16 22 12 10 15			1 1	•	16 19 15 14 20 15 11	23.062 24.775 24.400 21.357 23.200 27.950 23.636 22.100
	111457 11157 11189 11283	1 2 1 0 3 1 3 4 4 2 2 2 3 2 3 2 6	10 9 2 13 35 17 5	1 1 8 5 18 23	1	1	12 10 3 13 43 21 22 25			11 10 13 13 43 22 23	110 123 133 23 23 26	1		1 1 8 5 18 21	1 2 8.37 1 3 4.00 1 2 9.7 2 6 8.9 5	10 9 2 12 28 14	26.700 24.444 24.166 21.410 21.928 29.000
	124 125 126 127 1289 1331 1332 133	106 105 117 17 27 29	10 9 15 16 16 24 17	1221	1	1 1 1 1	8 6 10 11 1 7 17 27 29 19	1	1	1069 1516 17628 17	1069 15167 1768 1286			1 2 1		10 5 9 15 16 16 24 27	26.000 24.000 28.777 31.065 27.454 24.500 19.718 20.145 21.518 22.852
	134 135 136 137 138 139	17 20 18 17 16 12	17 20 17 15 18	7		12	17 20 18 17 16			17 20 17 15 16 12	16 20 17 15 16					17 20 16 13 16	27,470 29,350 30,46 H 30,307 30,437 28,333
14	1 2	3 4 2	15	17	1	1	34	3		3 8	. 32			16	3 8.8 1	10	5.100
	1 2 3 4 5 6 7	4 0 3 2 2 3 8	22 23 18 5	18 9 5 3			40 31 23 8	9	-	4 0 3 2 2 3 8	40 31 22 7	. 1		18 8 5 3	3 8.8 8 3 5.3 7 3 4.6 0 3 0.3 3	11 22 16 4	7.090 8.454 7.000 7.625
	7 10 11 12	1 57 33 34	16 21 22	4 0 1 2 1 2		1	5 2 3 3 3 4	4 2	4 2	5 6 3 3 3 4	55 31 30			38 12 18	7 3.1 0 4 1.0 8 3 3.4 1	15 12 16	8.600 7.708 7.531
	13 14 15 16 17 18 19 20 21 22	100 512 839 4.0 55 14 430	4939975 1214302 14302	518221151154138	1	1	90279833 3235149	8 12 1 2 1 5	3 9 2 1	100 51 819 820 55 143 90	100 49 81 39 88 40 53 14 43 88	2		50 36 21 10 11 14 40	31.607 38.807 36.809 34.35 56.42 50.000 36.75	30 72 54 132 122 138 138	6.29 6 8.89 8 7.73 0 8.73 0 8.
	3456890123 22233333333333333333333333333333333	6973682648 38648	17 21 11 6 2 19 18 30 20	4383553051382218	1	1 1 1	58 47 35 31 25 31 25 31 31 31 31	23 12 12 6 3 10 5 9 1	18 7 9 1 5 8 3	0963672628 644 3 3253	9762672698 372698	1 2 1 1 2 2		40 28 32 30 11 7	59.509 57.200 27.500 27.500 27.500 27.500 27.500 27.500 27.500 27.500 27.500 27.500 27.500 27.500 27.500 27.500 27.500 27.500 27.500 27.500 27.500 27.500 27.500 27.500 27.500 27.500 27.500 27.500 27.500 27.500 27.500 27.500 27.500 27.500 27.500 27.500 27.500 27.500 27.500 27.500 27.500 27.500 27.500 27.500 27.500 27.500 27.500 27.500 27.500 27.500 27.500 27.500 27.500 27.500 27.500 27.500 27.500 27.500 27.500 27.500 27.500 27.500 27.500 27.500 27.500 27.500 27.500 27.500 27.500 27.500 27.500 27.500 27.500 27.500 27.500 27.500 27.500 27.500 27.500 27.500 27.500 27.500 27.500 27.500 27.500 27.500 27.500 27.500 27.500 27.500 27.500 27.500 27.500 27.500 27.500 27.500 27.500 27.500 27.500 27.500 27.500 27.500 27.500 27.500 27.500 27.500 27.500 27.500 27.500 27.500 27.500 27.500 27.500 27.500 27.500 27.500 27.500 27.500 27.5000 27.500 27.500 27.500 27.500 27.500 27.500 27.500 27.500 27.5000 27.500 27.500 27.500 27.500 27.500 27.500 27.500 27.500 27.5000 27.500 27.500 27.500 27.500 27.500 27.500 27.500 27.500 27.5000 27.500 27.500 27.500 27.500 27.500 27.500 27.500 27.500 27.5000 27.500 27.500 27.500 27.500 27.500 27.500 27.500 27.500 27.5000 27.500 27.500 27.500 27.500 27.500 27.500 27.500 27.500 27.5000 27.500 27.500 27.500 27.500 27.500 27.500 27.500 27.500 27.5000 27.500 27.500 27.500 27.500 27.500 27.500 27.500 27.500 27.5000 27.500 27.500 27.500 27.500 27.500 27.500 27.500 27.500 27.5000 27.500 27.500 27.500 27.500 27.500 27.500 27.500 27.500 27.5000 27.500 27.500 27.500 27.500 27.500 27.500 27.500 27.500 27.5000 27.500 27.500 27.500 27.500 27.500 27.500 27.500 27.500 27.5000 27.500 27.500 27.500 27.500 27.500 27.500 27.500 27.500 27.5000 27.500 27.500 27.500 27.500 27.500 27.500 27.500 27.500 27.5000 27.500 27.500 27.500 27.500 27.500 27.500 27.500 27.500 27.5000 27.500 27.500 27.500 27.500 27.500 27.500 27.500 27.500 27.5000 27.500 27.500 27.500 27.500 27.500 27.500 27.500 27.500 27.5000 27.500 27.500 27.500 27.500 27.500 27.500 27.500 27.500 27.500 27.500 27.500 27.500 27.500 27.500 27.500 27.500 27.500 27.50	1115 3147 1172	7.690 6.772 6.400 5.333 4.607 5.670 6.523
	3 4 3 5 3 6 3 7 3 8 3 9 4 0 4 1 4 2	736 38 38 45 39 29 60	52 11 37 33 26 14 10	2 1 5 2 1 2 1 3 4 1 4 9 4 9	1		7153859890 2000	1 1 3 1	1 / 3 1	7163859880 3859886	7 1 5 3 8 5 9 8 8 8 6 6	1		18 16 4 1 12 12 13 11 18 49	4 1.1 1 3 1.0 0 5 2.2 5 5 7.0 7 5 6.5 4 6 7.5 0 6 2.6 7	18 44 11 36 30 22 8 7	7.216 6.261 6.727 7.944 10.423 7.772 8.500 9.071

Table 3.-CHARACTERISTICS OF HOUSING FOR CENSUS TRACTS, BY BLOCKS: 1950-Con.

		A	ll dwelling	units by o	ecupancy		by co	velling u ndition a ing facili	nd	Occ	cupied dwel	ling un	its		et monthly rent ¹	Value [‡] of o	ne-dwelling- tructures
Census tract	Block	Total	Owner occupied	Renter occupied	Vacant non- seasonal not dilap., for rent or sale	Other vacant and non- resident	Number reporting	No private bath or dilap.	No running water or dilap.	Total	Persons room Number reporting		Occupied by non- white	Number reporting	Average monthly rent (dollars)	Number reporting	Average value (dollars)
15	1 2 3 4 6 7 8 9 10 11	470 884 377 2393 61	10 77 37 16 28 115 213	3534462 4462 26612 213	2 2 1 1 1	1 1 1 1	450 831 831 531 531 531 547 341 55	130 441 1662 52 8	16 43 8 2	450 450 884 885 477 346	440 430 8448 5277 3455	1 4 1		32163333211 244121 21122	37.52 30.814 35.000 39.469 37.007 41.33 31.79	6 44 33 32 15 8 19 12 20	7.6375 5.345 6.766 6.766 6.81 5.685 5.600 5.000
	1345678901 1201	32 63 49 32 26 54 14 23 16	23 33 31 21 14 44 22 15	9 30 17 10 8 18 9 5	1	1 .1 .1	329 6491 79 437 55 123 16	3 1 4 1 1	1 1 1 1	3384269 3269 333 136	322 646 326 326 358 35 13 16	1 1 1		99 159 7596 11	38.22 40.96 36.20 33.65 37.06 41.00 75.00	18 21 18 145 4 8 225	5.638 6.972 6.095 6.225 5.756 5.365 7.1862 11.795 12.900
•	3456789018 8888883333	15 110 35 41 46 42 47 32 88	13 110 25 366 29 117	59 10 59 13 25 21 10	1	3	1 1 9 5 5 4 0 4 4 1 4 5 3 1 5	17 1 1 1 7	1	151 1095 445 444 327	14 109 359 42 422 422 86	2	1	560 158 133 249,9	3 0.6 4 4 8.7 0 4 0.0 0 4 6.0 0 4 7.2 3 4 0.5 4 3 6.2 6 4 0.4 4	13 10 29 22 32 22 22 10 6	1 4.8 5 3 1 3.3 5 0 8.2 7 5 9.8 9 0 8.2 8 6 8.5 4 0 6.3 1 6 6.3 6 6.3 6
	334 335 336 337 389 40	5 6 7 6 22 6 4 6 1 3 1 9 0	16 11 46 25 25 42	4 0 7 5 1 1 1 8 3 8 4 7		1	5 6 7 6 2 2 6 4 1 9 9 8 8 9	1 7 4 1 1 6 3	4 1 5	5 6 7 6 2 8 6 4 6 1 3 1 8 9	56 76 22 63 60 31 88	1		4 0 7 5 1 0 1 5 3 7 5 4 3	32.60 22.42 45.40 27.00 35.64 38.80 40.67	10 37 20 20 30	5.550 8.891 7.490 6.850 8.033
16	1234567890	1 4 H 5 R 1 0 R 2 3 S 5 1 4 6 6 5 0 3 2 2 1 0	127 30 42 15 27 21 18 35 28	20 27 65 8 24 24 24 14 2	1 1	1 1 1	139 566 1063 514 446 49 32	1 11 10 3	1 11	1 4 7 7 1 2 5 7 7 2 5 5 5 5 5 9 2 5 1 5 0 1 0	1 4 5 5 6 1 0 4 2 3 5 1 4 5 2 5 4 8 3 1	3 1 2 3		17 28 65 64 237 14	7217 4810 50.46 53.54 42.47 54.71 51.71	1 0 2 3 8 2 1 1 0 2 3 7 8 8 2 3 7 8	15715 100281 100285 11541 9380 9775 110555 11812
	1123 1134 1156 1167 1189 20	3 3 3 6 4 4 5 5 5 4 1 5 5 5 4 9 4 9	3 5 6 8 6 8 6 8 6 8 6 8 6 8 6 8 6 8 6 8 6	2537 4176550 32068 349	1 2 1	1 1	359445534129 4565694	1 1 1 1		3143458149 5594565694	3992243 99245 5632 9947		1	250 150 123 123 1367 2675	61.46 53.30 59.93 46.82 60.28 51.36 48.94 54.46 60.68	916209860 2332221135	11.172 13.387 11.511 9.230 9.517 11.027 10.281 11.166 11.133
	223 223 225 227 229 229 230	57844 344555 455399	179 263 451 373 174	4 0 97 17 12 4 19 15 22 15	1	2 1	5840555899 5455899	1 2 3 5 8 2	1	57830 430 4545 45333 333	5 8 8 2 0 5 4 5 5 4 7 3 3 9 3 3	1 1 1 1	1.	3 8 6 6 1 5 1 1 4 1 8 1 1 2 1 1 5	64.52 58.75 60.00 58.00 57.25 41.83 43.45 32.85 5113	3824581432 221333112	15.666 14.660 13.1024 14.9217 13.4486 10.2901 7.3814 8.654
	312 333 334 335 336 338 340	309 36 417 634 70 136 72	250099444 3444 34435	59 61 13 33 26 66 37	1	2 1	30 18 34 38 46 63 62 70 136	1 2 6	5	309 309 300 447 632 735 172	30 19 35 46 63 58 70 135 72	1 1		47 41 11 31 36 24 29 34	52.50 50.75 60.75 82.72 59.00 66.23 50.13 50.13 51.32	2109792 122602 12322	11,909 15,800 15,865 13,47,65 14,866 9,77,75 12,900
	4 1 4 2 4 4	8 2 2 7 9	4 7 8 7	3 4 1 9 2		1	ម0 27 9	5 9		81 27 9	81 26 9			3 2 1 9 2	5 0 5 6 3 8 4 7	29 6 6	8.365 5.750 7.750
17	1	37	8.5	15			37	. 2		- 37	37			14	2992	1.8	5.733

Table 3.—CHARACTERISTICS OF HOUSING FOR CENSUS TRACTS, BY BLOCKS: 1950—Con.

		A	ll dwelling ar	units by o	ccupancy		by co	velling undition a	nd .	Occ	upied dwe	ling un	its		ct monthly rent¹		ne-dwelling- tructures
Census tract	Block	Total	Owner occupied	Renter occupied	Vacant non- seasonal not dilap., for rent or sale	Other vacant and non- resident	Number reporting	No private bath or dilap.	No running water or dilap.	Total	Persons room Number reporting		Occupied by non- white	Number reporting	Average monthly rent (dollars)	Number reporting	Average value (dollars)
17	23 45 66 78 9 10	498 7735 76725 458 734	365 478 488 241 221 216	1233 234 1172 237 48 18	1	1 1 2 2 1	47712392 77664704	1 109 10 5 2 15 4	2 1 2 12	498 772 674 480 743 744	49 58 69 71 63 70 44 58 70	1		117 203 116 1196 1196 117	24.9.9 25.3.3.5 29.4.6 27.3.3.5 26.1.5 26.7.6.9 41.9.4	3035 3035 3035 4080 3141 110	5.716 5.795 5.7928 5.7928 6.0075 6.0075 9.045 6.6075
	1115678901 1111122	402 1659 159 11968	2757309 12372	136 169 127 196 186		1 2	38 41 16 24 41 14 31 44 38	3 2 1 1 2	1	40 416 25 47 15 19 45 38	40 416 24 46 13 30 17 43 38			1158 1176666 16615	37.54 32.25 30.25 40.09 38.74 44.75 32.66 39.60 36.53	20 22 4 8 12 4 8 11 24 16	5.550 6.8150 5.252 5.916 7.075 6.878 5.875 5.037
	2345678901 222222233	342 267 627 333 333 333	2907322 1222 1322 167	12260 255 1281 177	1 1 1	1	342 867 637 831 830 31	2 2 4 6 4 4 3	2 1 1	31677 4237 623 3323 3323	35 41 26 36 67 25 31 38 32	1 3 2		12 15 1213 12 11 12 12 12 12 12 12 12 12 12 12 12 1	476.3 476.3 476.5 476.5 477.7 264.8 276.4 277.6 276.4 376.6 376.6 376.6	14 10 16 8 10 10 10 15	6.335 7.250 5.706 4.812 6.650 5.087 5.180 5.961 4.346
	3345 335 335 337 390 411	21953252 453252 3353354	138 199 154 162 183	153 100 406 168 255 140	1 2	1	28 31 29 441 31 31 36 41	1 6 2 2 2 1 1 8	1	281 293 431 283 334 336 343	2 H 3 1 2 9 4 2 3 2 3 4 3 1 3 6 4 2	2 1:		11131 8538 11131 8118	3.6.4 3.5.1.6 2.7.8.0 4.4.0.8.0 2.8.9.1.1 3.8.3.1.3 3.8.3.1.3 3.8.3.5	10 16 12 13 11 11 15 15	7.020 4.683 5.187 6.083 6.500 5.866 5.363 5.138 6.000
	4243	4 0 4 0	15 17	25 23			4 0 3 7	7		4 0 4 0	4 0 3 8	1		25 19	3 3.8 0 3 7.0 5	9 11	6.1 1 1 5.4 0 9
18	1 2 3 4 5 6 7 8 9	4657059617 427	3342 189 1155 2244 331	90 39 190 104 1166	2	2	4454 2470 240 2596 3417	5737854223		2445785950 23457859507	44357858585850 2350 2370 2370 2370 2370 2370	1 1 1 1	1	78299102976	39.42 29.87 24.68 29.90 24.33 34.35 30.00	28 25 27 10 10 20 28 28	5.357 5.1675 5.5587 5.1587 5.1595 6.603 6.603
	11 12 13 14 15 16 17 18 19 20	417866336291	22 39 28 27 21 37 237 27 17	19799 1463 120	1	1	407755663342280 280	3 6 3 1 1 1 3 1		4167653 5533488 8891	4157 557 3353 422 228 230	1		1128868519	25.25 26.18 36.18 4.87 22.83 50.16 21.60 38.18 35.44	7713518298 12221311 1	7.230 5.940 5.834 7.133 5.615 6.416 5.425 4.88 H 6.833
	22345678990	1938 3219 330 556	16 38 31 18 24 19 25 1	3 157 2 13 14 5 5 13		1 2 1	192 537 238 330 546 46	1 1	2	1938 380 37 330 655 46	193 338 20 333 30 55 46	1		1 14 5 2 11 13 5 12 10	37.00 34.80 24.63 27.566 48.60 29.08 43.30	5775573149 1321112 31	5.800 6.302 6.040 5.513 5.8065 4.794 5.236
	312 333 335 336 337 339 40	25363182304 25333333	149 119 119 119 119 112 12 12	124 142 114 112 12 12 8 90	1	1 2 1	26 3260 551 336 330 330	8858155138	1 1	263 3363 531 331 330 332	25362187 553387 553335	1 2	1	1203940890 110890	23.475 27.470 27.470 27.470 27.470 27.470 27.470 27.470 27.470 27.470 27.470 27.470 27.470 27.470 27.470 27.470 27.470 27.470 27.470 27.470 27.470 27.470 27.470 27.470 27.470 27.470 27.470 27.470 27.470 27.470 27.470 27.470 27.470 27.470 27.470 27.470 27.470 27.470 27.470 27.470 27.470 27.470 27.470 27.470 27.470 27.470 27.470 27.470 27.470 27.470 27.470 27.470 27.470 27.470 27.470 27.470 27.470 27.470 27.470 27.470 27.470 27.470 27.470 27.470 27.470 27.470 27.470 27.470 27.470 27.470 27.470 27.470 27.470 27.470 27.470 27.470 27.470 27.470 27.470 27.470 27.470 27.470 27.470 27.470 27.470 27.470 27.470 27.470 27.470 27.470 27.470 27.470 27.470 27.470 27.470 27.470 27.470 27.470 27.470 27.470 27.470 27.470 27.470 27.470 27.470 27.470 27.470 27.470 27.470 27.470 27.470 27.470 27.470 27.470 27.470 27.470 27.470 27.470 27.470 27.470 27.470 27.470 27.470 27.470 27.470 27.470 27.470 27.470 27.470 27.470 27.470 27.470 27.470 27.470 27.470 27.470 27.470 27.470 27.470 27.470 27.470 27.470 27.470 27.470 27.470 27.470 27.470 27.470 27.470 27.470 27.470 27.470 27.470 27.470 27.470 27.470 27.470 27.470 27.470 27.470 27.470 27.470 27.470 27.470 27.470 27.470 27.470 27.470 27.470 27.470 27.470 27.470 27.470 27.470 27.470 27.470 27.470 27.470 27.470 27.470 27.470 27.470 27.470 27.470 27.470 27.470 27.470 27.470 27.470 27.470 27.470 27.470 27.470 27.470 27.470 27.470 27.470 27.470 27.470 27.470 27.470 27.470 27.470 27.470 27.470 27.470 27.470 27.470 27.470 27.470 27.470 27.470 27.470 27.470 27.470 27.470 27.470 27.470 27.470 27.470 27.470 27.470 27.470 27.470 27.470 27.470 27.470 27.470 27.470 27.470 27.470 27.470 27.470 27.470 27.470 27.470 27.470 27.470 27.470 27.470 27.470 27.470 27.470 27.470 27.470 27.470 27.470 27.470 27.470 27.470 27.470 27.470 27.470 27.470 27.470 27.470 27.470 27.470 27.470 27.470 27.470 27.470 27.470 27.470 27.470 27.470 27.470 27.470 27.470 27.470 27.470 27.470 27.470 27.470 27.470 27.470 27.470 27.470 27.470 27.470 27.470 27.470 27.470 27.470 27.470 27.470 27.470 27.470 27.470 27.470 27.470 27.470 27	1157024287	4.171 4.870 5.900 4.511 5.521 5.73 5.73 5.74 5.74 5.74 5.74 5.74 5.74 5.74 5.74
٠.	41 42	4 0 3 0	16 18	23 12	1		39 29	8		39 30	3 9 3 9			80	37.65 35.88	8 13	5.1 5 0 5.0 3 8

Table 3.—CHARACTERISTICS OF HOUSING FOR CENSUS TRACTS, BY BLOCKS: 1950—Con.

		Al	l dwelling an	units by oc d tenure	cupancy		by co	velling un ndition a ing facili	nd	Occ	cupied dwe	lling uni	ts ·	Contrac	et monthly		ne-dwelling- ructures
Census tract	Block	Total	Owner occupied	Renter occupied	Vacant non- seasonal not dilap., for rent or sale	Other vacant and non- resident	Number reporting	No private bath or dilap.	No running water or dilap.	Total	Persons room Number reporting		Occupied by non- white	Number reporting	Average monthly rent (dollars)	Number reporting	Average value (dollars)
18	4 3 4 4 4 5 4 6 4 7 4 8	33 33 33 35 35 37	15 21 20 19 19	18 12 13 16 14 18			33 32 30 35 32 36	1 5		33 33 33 35 35 37	33 32 31 35 33 37	1 1 2		15 12 13 16 14 18	3 2.6 0 3 8.7 5 2 8.0 0 3 2.8 7 2 5.7 1 4 7.5 0	11 15 18 17 19	5,881 5,000 5,277 4,882 4,684 5,545
19	2 3 5 6 7 8 9 10 11 12	22 165 190 419 241 234 26	125 1931 3310 336	7 10 9 11 10			16 19 20 41 29 34 26	3 8 3 2 4	2 1 3 1	16 59 20 41 29 34 26	165 190 41 29 346	1 1 1	4 3 8 8	7 10 7 10 8	3 2.2 5 3 3.7 1 3 2.3 0 2 5.0 0 2 0.6 0 2 9.0 0	9 5 1 8 27 17 21	5.0 2 2 2 6 0 7 0 6 2 7 8 6 7 8 7 8 7 8 7
. 1	13456 1166 11789 11890 12012	13 89 113 135 1214 117 29	45 86 84 10 13 15	93 154 122 123 10		1	128 9 11 135 123 177 27	1 1 1 3 1	1.	138 9 111 125 12 147 29	138 99 112 125 124 177 28	1 3	4 1 3 2	73 15 4 1 1 1 20	4 0.0 0 5 3.3 3 3 7.8 0 3 0.0 0	3 4 8 3 8 4 9 133 17	7.1 6 6 6 6 6 0 0 7 5 3 3 7 5 5 6 7 5 0 5 5 8 8 8 9 6 5 5 8 8 9
	345678901 22222331	32157 227 559 66 5	24 17 167 17 455 6	8 4 9 10 14 10 5		1	321 225 257 554 67	2 2	1	3 2 3 5 7 7 5 6 6 5 5 5	32 21 25 27 57 65 68	1 1	1 1 3 1 1 5 1 3 1 2	7 4 7 10 12 10 5	3 2.5 7 2 0.0 0 3 1.4 2 3 4.8 0 3 7.4 0 3 0.4 0	22 112 112 113 118 23 55	5.840 5.233 5.678 7.000 6.288 6.398 5.418
	3 3 3 4 9 0 4 1 1 4 2 3 4 4 4	107 156 145 8246 9	5 5 5 122 37 58 37 8	5 2 3 3 8 2 2 9 1	2		5 97 1504 45 82 45 9	3 3 4	3	10 7 156 14 45 80 46	10 7 156 13 45 80 46 9	2	13	52 31 362 291	37.00 31.03 28.33 40.77 28.55	329 108 474 37	8.000 5.511 4.650 6.064 5.704 5.673 5.400
20	1 3 4 5	6 37 38 25	17 17 17	1 19 20 9	1	1 1	6 36 37 25	3 4	3 2	5 36 37 25	5 36 37 25	1		1 19 17 9	4 0.0 5 3 1.8 2 3 2.1 1	15 10 13	2.675 4.826 6.650 6.923
	10 11 12 13 14	33 54 25 9	19 25 21 7 6	14 29 4 2			33 52 35 9	2 2	1 1 2	3 3 5 4 2 5 9 1 4	33 53 25 9	1		1 3 2 9 4 2 8	4 5.61 21.79 2 5.7 5 3 0.1 2	13 20 20 6	6.307 6.940 4.980 5.500 5.875
	15678 1189 1190 2234	19 633 27 79 735 655 32	17 50 19 41 469 469 422 17	1 13 7 37 27 26 19 12	1	1	1 9 6 3 3 7 7 7 7 8 8 6 3 4 6 3 0 3 2	9 2 2 1 1 2	1 1 1	19 33 26 77 65 29	7 4 7 3 6 4	1	1	1 12 8 32 23 19 19 12	7 0.50 4 2.00 4 2.40 2 8.47 2 9.52 2 7.21 2 6.63 2 6.00	35 30 32 21	5.7.9.5.3.5.4 7.0.2.9.1.6.2.5 7.0.2.6.2.6.2.6.2.6.2.6.2.6.2.6.2.6.2.6.2
	2 8 8 8 8 8 8 8 8 8 8 8 8 8 8 8 8 8 8 8	886759 886759 5615 8875 88776 88776	52 41 45 30 29	353 298 383 2691 2458	1 2	1.	83 85 74	5 16 12 2	2 5 6 1	87 84 74 68 52 65 53 83 57	73 68 52 61 55 28	1 1 1 1 1 1 1 1 1 1 1 1 1 1 1 1 1 1 1 1	3	341 29 362 224 36 20 41 17	31.82 33.87 26.37 35.58 37.77 40.08 44.55 41.87 30.47	28 39 16 20 28 11 6	5.185 5.185 5.185 5.255 5.495 5.4285 7.450 6.160 5.866
	35 36 37 38	6 6 5 7 6 4 3 4	3 4 3 9	31 18 22 13		. 1	6 5 5 6 6 2 3 1	8 4 8 8	6 1 4	6 5 5 7 6 4 3 4	5 4		4	28 17 21 11	3 0.8 9 3 5.8 8 3 1.3 8 4 3.7 8	34	5,743 5,879 5,123 5,638
21	1 2	4 7 8 0	23 58			1	4 6 8 0			4779	4679		1.	23	4 9.6 0 6 7.3 3	18	10.305

Table 3.—CHARACTERISTICS OF HOUSING FOR CENSUS TRACTS, BY BLOCKS: 1950—Con.

		A	ll dwelling ar	units by o	cupancy		by co	velling u ndition s ing facili	nd	Occ	cupied dwe	lling un	its		ct monthly rent ¹		ne-dwelling- tructures
Census tract	Block	Total	Owner occupied	Renter occupied	Vacant non- seasonal not dilap., for rent or sale	Other vacant and non- resident	Number reporting	No private bath or dilap.	No running water of dilap.	Total	Persons roor Number reporting		Occupied by non- white	Number reporting	Average monthly rent (dollars)	Number reporting	Average value (dollars)
21	3 4 5 6 7 8 9 10 11	96 100 164 129 129 332 72	5556654 532931	4 1 4 5 6 9 5 7 7 5 5 2 2 0 4 0	23 4 1	1 1 3 3	90 927 1160 125 125 330 70	24 42 12 14 5 5	1 2 5	99759983 1153893131 129337	920 121 158 137 93 33 71	1 1 3	. 1	21133639 44133639 6739209 4223	7 6.0 0 7 1.0 7 4 7.6 6 4 8.1 5 4 4.7 1 4 6.8 9 4 4.9 1 4 4.3 0 4 4.3 0 4 2.7 4	27 28 33 28 41 33 19 11	18.16.6 16.017 14.12.1 10.412.1 9.304 8.863 9.010 8.545 8.92.1
	13 14 15 16 17 18 19 20 21 22	5660 7550 5533333334 13334	25227 227 229 240 210 117	31 44 45 28 28 12 110 10	1	3	5739 6540 5519 12334 8	26 # 6 R 6	2	56675 6675 5501 13304 8	55 66 54 50 30 129 34 28	1	1	31 423 26 26 10 10 17 10	5 0.4 5 5 4.1 9 5 4.7 2 5 8.3 0 7 3.3 0 6 5.8 1 6 7.8 8 5 3.7 0	17 8 3 13 16 10 10 14 11	9.79 4 10.000 11.000 12.961 17.687 15.200 11.107 11.263 13.038
	245 225 227 227 227 237 237 237 237	16662278667 136278667 2278667	9 12 10 9 6 7 5 11 15 39	7 4 22 48 16 89 13 24 29 171	2 3 1 2	2 2 1	166337 52118 918625 415	1 2 2 3 2 6	1 3 2	16627266852913540	16 16 32 56 20 16 33 40 201	4	1	63 16 45 14 81 21 30 16	6 6 8 3 3 7 9 7 0 0 6 1 7 8 0 5 7 7 0 0 5 2 2 8 6 8 8 4 7	59 25 5 4 25 5 5 5 1 5	17.000 9.722 25.000 23.33 25.500 25.000 15.200 16.100
	33 34 35 36	86 107 56 109	32 21 16 18	51 84 39 88	3 1	1 1 2	82 103 55 102	3 O 3 5	7	83 105 55 106	80 104 55 105	3		4 6 8 0 3 7 8 5	6 5.6 7 5 5.8 5 5 7.4 5 4 2.7 5	16 9 6 3	21.34 12.72 8.50 11.16
22	1234567890	9 1 4 7 9 8 2 8 4 7 9 8 2 9 7 8 9 6 4 8 9	4 0 0 0 0 9 7 9 8 2 2 3 3 2 2 2 3 3 2 2 2 3 3 2 2 3 3 3 2 2 3 3 3 2 3 3 3 3 3 3 3 3 3 3 3 3 3 3 3 3 3 3 3 3	47928 327 369 61330 37	1 1 2 2	1 2 1 5	8 9 0 6 6 6 8 5 4 6 7 6 4 6 7	40 6 1 3 6 4	40 2 1 2 1 2	89978688 8743509648 19648	899646667 509628 648	1	1	4766479905 3649905	3 8 1 2 6 6 3 4 8 1 2 8 3 4 8 1 5 5 5 9 8 8 6 9 9 1 1 0 5 6 9 9 2 0 6 9 4 2 5	3 4 4 4 7 5 6 7 8 2 0 2 2 0	6.62 7.42 9.50 8.50 9.34 8.79 10.52 7.77
	112 13 14 15 16 17 18 19 20	87038 4038 5000 1000 4004	36642 112602 22938 118	51 24 19 46 88 66 31 44 16	1	1 1 1	810 314 596 1167 384 534	20 13 6 7 6 8 3	11 10 1	870 338 507 1188 407 34	86 40 357 103 118 88 40 53	1 2 2	1	4829 476 476 4428 431	4 2.8 3 4 0.3 1 5 5.8 1 4 9.4 0 4 8 2 6 5 1 5.9 6 5 0.0 9 3 8.4 2	18 9 7 12 12 14	7.25 8.05 11.71 8.33 13.91 14.57 9.83 9.12 11.14
	2234567890 2234567890	458 7551 7451 7855 1079 85576	200 100 205 319 116	226559 627553437 553437	3 2 1 1 1	3 1 1 2 3	44755776146 554	1 6 18 11 14 5 27	5 1 1 2 2 3 2 7	4465 455 455 757 855 455 455 455 455 455 455 455 455 455	4443 455 974 8533 4	1 1 3	1 5 1	43049999516 27445 426	5 0.7 0 4 9.9 1 4 6.2 0 4 3.4 1 4 1.9 1 3 1.9 3 4 0.1 4 3 8.0 5 3 2.4 8 3 3.5 0	9 13 7 9 7 14 21 8 10	9,723 10,214 12,48 5,84 5,55 5,55 8
83	1 2 3 4 5 6 7 8 9	6 527441 545946 545946	1118 149 173 117 110	5 1 4 4 4 3 3 3 7 8 7 5 5 8 8 7 5 8 8	3	2 2 1 1	6 516 546130 6430 4410	2 2 1 3 8 4 6 8 9 4	128 188 14 28 14 28 14	6 5 2 7 2 4 4 1 4 5 9 4 5 0	6 527031220 6 546459420	2 4 3 5 3 1 3	4 21 17 24 1	4 9 4 4 4 4 1 3 2 6 7 8 4 8 8 8 8 8 8 8 8 8 8 8 8 8 8 8 8 8	572857 24272 2057146 353148 40957 240957	6 4 8 18 6 8 3 1	4.91 4.75 4.00 3.61 4.15 5.51 4.76 8.33
	123 145 167 189	781 360 1762 6429 499	12 46 11 47 12 13 3	667 1336 1336 1429 74	2 4 2 2 2	2 1 1	77 215 1654 557 641 97	1 1 2 1 5 3 8 1 7	1	781 364 625 642 97	78 21 36 136 625 629 97	2 4 1 1	1	63 15 35 460 40 40 27 4	4 9.9 3 5 5.7 3 3 4 5.1 2 4 9.1 7 4 4.4 0 4 6.1 5 4 1.7 6 4 3.8 1	8 5257785	7.30 6.70 10.10 13.64 6.56

Table 3.-CHARACTERISTICS OF HOUSING FOR CENSUS TRACTS, BY BLOCKS: 1950-Con.

		Al	l dwelling u	inits by oc 1 tenure	cupancy		by con	relling un ndition ar ing facilit	nd	Occ	upied dwel	ling unit	ts		t monthly ent ¹	Value ^s of or unit st	ne-dwelling- ructures
Census tract	Block	Total	Owner occupied	Renter occupied	Vacant non- seasonal not dilap., for rent or sale	Other vacant and non-resident	Number reporting	No private bath or dilap.	No running water or dilap.	Total	Persons room Number reporting	1	Occupied by non- white	Number reporting	Average monthly rent (dollars)	Number reporting	Average value (dollars)
23	2012234 22234 234 2367 2367 2867	38 50 111 91 20 14 60 183	16 9 42 17 24	20038865170 181865170	1 1 1	1 3	36 49 110 890 13 43 59 147	6 3 4 1 3 2 4 1 7 7 7 4 1 1	3 4 2 5 4 10 1	3501 1870 1430 14601 145	38 48 110 820 143 5145 145	4 23 1 4 1	2	2287188 981886930	4 53.0.6 4 53.5.6.0.6 5 6 6 5 5 6 0.0.6 5 5 7 5 8 8 8 2	6 2 2 5 2 1 2	7.000 6.80 0
	39 301 333 334 355 367 38	49 628 70 51 554 66 21 58	6 210 20 20 20 20 10 12 22	3 9 4 1 7 4 1 1 2 2 7 0 9 5 5 5 5 5 5	1 1 1	1 4 2 1 1	66570 5512 2075	21 18 13 29 8 35	1 1 2 2 2 2 8 7	62 67 69 46 52 66 20 57	62 67 69 465 20 75	1 1 5 1 1 2 2 1 4	29 125 55 125 42	416 397 224 49 185 53	41.36 32.47 35.51 33.40 25.83 263.33 24.20 21.07	4 8 13 13 17 10	6.3 7 5 5.4 3 7 4.4 8 4 5.5 1 5 3.700 3.200
24	1 2 3 4 5 6 7 8 9	35535 35535 36335 36335 18335	22 24 30 28 22 24 18 12 31	11 11 5 5 13 10		1	334 335 3328 265 332 2633	2 2	1 1	355 355 355 350 28 11 11	334 335 335 335 28 28 133 11			10 11 5 13 6 9	4 1.0 0 5 4.3 6 5 7.4 0 4 5.2 0 5 6.3 0 6 0.0 0 5 8.0 0	18 18 26 11 11 11 11 11	6.655 8.000 7.811 10.211 111.454 113.233 24.7266 32.000
	112 113 114 115 116 118 120	61728111158 62458	6 20 45 36 40 42	1 12 13 42 21 19	1 1 1 1	1 1 1	6 32 561 81 61 19 45 57	1 2	1 2	6 72 580 580 1193 56	6 6 327 801 18 435	1		11 12 41 21 20 27	50.09 50.50 86.09 68.66 125.70	6 16 36 34 31 40 46	29,333 12,156 10,611 12,397 12,532 10,512 10,684
	1274567890 2222222222	4 4 4 2 3 1 1 1 9 5 4 1 1 1 3 5 3 0 3 0	380 109 54 110 2213	1 4 8 5	1 1	2	44 23 11 9 5 4 11 34 30 28	1	1	4 4 4 2 3 1 1 1 9 5 4 1 1 1 3 4 2 9 2 8	11 34 29			1 4 6 5	5 4.8 5 5 0.8 3 6 1.2 0	19 10 9 5 4 10 18	11.045 10.331 24.7333 33.100 30.000 17.250 11.921 11.571
	31 32 33 35 35 37 38 39 41	7 0 5 6 4 3 1 8 4 1 2 9 3 0 2 5	56 48 29 173 235 27 19	1 3 8 1 4 1 8 4 3 5 8 8 1 0	1 2	1	6 8 5 5 4 2 1 8 4 0 2 9 3 0 2 4	2 1	1	69 56 43 18 41 29 30 437	56 43 18 40 89 30 24		1	1 3 6 1 2 1 7 4 4 3 5 7 1 0	4 6.6 1 4 4.8 3 4 6.0 8 4 5.8 5 8 6 0.3 3 4 4.8 5 5 5.5 0	439 177 314 227 18 27 28	10,285 7,000 7,601 8,247 9,612 9,791 10,881 10,172 9,018 10,833
	4 2 4 4 4 5 4 6 4 7 4 8 4 9 5 1	11 21 13 14 14 10 8	11 18 12 13 13 9 8 14	3 1 1 1	1		11 21 12 13 14 10 86			11 21 13 14 10 66 19	21 12 13 14 10 7			1 1 1 1 1 0			
	5 2 5 3 4 5 5 5 5 5 6 6 1 6 6 1 6 6 1 6 6 1 6 6 1 6 6 1 6 6 1 6 6 1 6 6 1 6 6 1 6 6 1 6 6 1 6 6 1 6 6 1 6 6 1 6 6 1 6 6 1 6 6 1 6 6 1 6 6 1 6 6 1 6 6 1 6 6 1 6 6 1 6 6 1 6 6 1 6 6 1 6 6 1 6 6 1 6 6 1 6 6 1 6 6 1 6 6 1 6 6 1 6 6 1 6 6 1 6 6 1 6 6 1 6 6 1 6 6 1 6 6 1 6 6 1 6 6 1 6 6 1 6 6 1 6 6 1 6 6 1 6 6 1 6 6 1 6 6 1 6 6 1 6 6 1 6 6 1 6 6 1 6 6 1 6 6 1 6 6 1 6 6 1 6 6 1 6 6 1 6 6 1 6 6 1 6 6 1 6 6 1 6 6 1 6 6 1 6 6 1 6 6 1 6 6 1 6 6 1 6 6 1 6 6 1 6 6 1 6 6 1 6 6 1 6 6 1 6 6 1 6 6 1 6 6 1 6 6 1 6 6 1 6 6 1 6 6 1 6 6 1 6 6 1 6 6 1 6 6 1 6 6 1 6 6 1 6 6 1 6 6 1 6 6 1 6 6 1 6 6 1 6 6 1 6 6 1 6 6 1 6 6 1 6 6 1 6 6 1 6 6 1 6 6 1 6 6 1 6 6 1 6 6 1 6 6 1 6 6 1 6 6 1 6 6 1 6 6 1 6 6 1 6 6 1 6 6 1 6 6 1 6 6 1 6 6 1 6 6 1 6 6 1 6 6 1 6 6 1 6 6 1 6 6 1 6 6 1 6 6 1 6 6 1 6 6 1 6 6 1 6 6 1 6 6 1 6 6 1 6 6 1 6 6 1 6 6 1 6 6 1 6 6 1 6 6 1 6 6 1 6 6 1 6 6 1 6 6 1 6 6 1 6 6 1 6 6 1 6 6 1 6 6 1 6 6 1 6 6 1 6 6 1 6 6 1 6 6 1 6 6 1 6 6 1 6 6 1 6 6 1 6 6 1 6 6 1 6 6 1 6 6 1 6 6 1 6 6 1 6 6 1 6 6 1 6 6 1 6 6 1 6 6 1 6 6 1 6 6 1 6 6 1 6 6 1 6 6 1 6 6 1 6 6 1 6 6 1 6 6 1 6 6 1 6 6 1 6 6 1 6 6 1 6 6 1 6 6 1 6 6 1 6 6 1 6 6 1 6 6 1 6 6 1 6 6 1 6 6 1 6 6 1 6 6 1 6 6 1 6 6 1 6 6 1 6 6 1 6 6 1 6 6 1 6 6 1 6 6 1 6 6 1 6 6 1 6 6 1 6 6 1 6 6 1 6 6 1 6 6 1 6 6 1 6 6 1 6 6 1 6 6 1 6 6 1 6 6 1 6 6 1 6 6 1 6 6 1 6 6 1 6 6 1 6 6 1 6 6 1 6 6 1 6 6 1 6 6 1 6 6 1 6 6 1 6 6 1 6 6 1 6 6 1 6 6 1 6 6 1 6 6 1 6 6 1 6 6 1 6 6 1 6 6 1 6 6 1 6 6 1 6 6 1 6 6 1 6 6 1 6 6 1 6 6 1 6 6 1 6 6 1 6 6 1 6 6 1 6 6 1 6 6 1 6 6 1 6 6 1 6 6 1 6 6 1 6 6 1 6 6 1 6 6 1 6 6 1 6 6 1 6 6 1 6 6 1 6 6 1 6 6 1 6 6 1 6 6 1 6 6 1 6 6 1 6 6 1 6 6 1 6 6 1 6 6 1 6 6 1 6 6 1 6 6 1 6 6 1 6 6 1 6 6 1 6 6 1 6 6 1 6 6 1 6 6 1 6 6 1 6 6 1 6 6 1 6 6 1 6 6 1 6 6 1 6 6 1 6 6 1 6 6 1 6 6 1 6 6 1 6 6 1 6 6 1 6 6 1 6 6 1 6 6 1 6 6 1 6 6 1 6 6 1 6 6 1 6 6 1 6 6 1 6 6 1 6 6 1 6 6 1 6 6 1 6 6 1 6 6 1 6 6 1 6 6 1 6 6 1 6 6 1 6 6 1 6 6 1 6 6 1 6 6 1 6 6 1 6 6 1 6 6 1 6 6 1 6 6 1 6 6 1 6 6 1 6 6 1 6 6 1 6 6 1 6 6 1 6 6 1 6 6 1 6 6 1 6 6 1 6 6 1 6 6 1 6 6 1 6 6 1 6 6 1 6 6 1 6 6 1 6 6 1 6 6 1 6 6 1 6 6	3 1 2 2 5 1 6 4 5 5 5 6 6 4 5 5 5 6 6 4 5 5 6 6 6 6	2.4 19 16 18 41 23 17 20	8 2 6 1 1 1 9 7 1 1 2	1	1	311 22 2 6 6 5 4 5 2 5 3 5 3 5 3 5 5 5 5 5 5 5 5 5 5 5 5	1 2	2	312200000000000000000000000000000000000	3 1 2 3 5 2 5 2 5 2 5 2 5 2 5 2 5 2 5 2 5 2	3	1.	68 35 11 20 37 11	5 9.6 4 8.0 4 4.8 3 9.0 2 7.8 2 8.8	17 13 14 5 5 3 4 0 16 3 16	11.735 11.125 12.250 6.941 6.375 6.375 5.435
	6 4 6 6 6 7 6 8 7 7	150 19 49 31	7 3 9 3 9 5 1 7 5 1 1 5	7 4 1 9 1 0 1 7		3 : 1		3 4 1 1 1 3	10 1	14	7 14.7 9 19 4 34 4 24	7 9 9 4 4 4 4	1	7 5 1 6 1 6 1 6	4 0.2 3 9.9 3 6.2 5 4.1	2 0 35 7 11 0 13	5,648 4,978 10,078

Table 3.—CHARACTERISTICS OF HOUSING FOR CENSUS TRACTS, BY BLOCKS: 1950—Con.

	<u> </u>		ll dwelling	***			All d	welling u	nits ınd	T-V-	cupied dwe				1950 — Co	Value ² of	one-dwelling- structures
Census tract	Block	Total	Owner occupied	Renter occupied	Vacant non- seasonal not dilap., for rent or sale	Other vacant and non-resident	Number reporting	No private bath or dilap.	No running water or dilap.	Total	Person root Number reporting		Occupied by non- white	Number reporting	Average monthly rent (dollars)	Number reporting	Average value (dollars)
24	772 7734 7751 883 885	22298 128 8132 1334 19	20 14 17 23 25 14 19 85	98 25 53 77 18 64	1	1	8298522819	2		2929882117749	92298821649 813319	1		84 25 606 17 176 4	71.75 54.75 60.20 73.16 59.23 74.53 50.00	13 10 13 20 13 12 12 7	10.192 12.300 11.076 11.8500 10.130 8.500 13.591 13.88 11.914 12.500
	86 87 88 89 91 92	6 7 26 14 29 47 6	23 23 86 45 45	2 2 3 5 2 1	1	1 1 2	6 7 26 13 29 46			6 5 26 13 28 46 4	6 26 13 28 45 45			23 33 4 1 1	4 5.3 3 5 3.3 3 4 6.0 0	4 2 2 1 26 4 4 4 4	14.125 8.923 11.875 9.807 10.363 8.875
85	1 2 3 4 5 6 7 8 9	5 41 75 67 81 530 16 19	1517 1517 410 455 1155	25 41 28 30 10 24 1	. 1	150 1	5027810696 775319696	21 23 21 10 4	11 13 13 5	5025 725 8000 531 116	501 715000 50069 116	1 2 2	1	2405 405 25600 1024 1	2745 39820 3620 3627 40.65 42.80 2825	38 16 30 21 17 112 112	6.0 0 0 4.8 1 2 5.8 1 6 6.2 1 6 5.5 5 7 6.9 2 3 8.0 4 7 7.2 0 0 8.2 0 0
	11 12 13 14 15 16 17 18 19 20	8 H 11 O 11 9 15 5 5 5 16 3 6 11 H 8 3	675932212671 4412671	21759 128 189 200	1 2	4 3 1	89055596536 1115613176	3 9 12 8 3	1 1 1	83 110 119 153 69 16 36 116 81	839 108 122 539 165 3567	2 1 1		20 34 49 10 25 17 38	35.5.5.1 3.5.5.6.6 3.7.7.7.5 4.7.7.5 4.0.8.4 3.6.6.4 3.6.6.6 4.7.7.5 4.0.8.4 3.6.6.6 4.7.6.6 4.7.6.6 4.7.6.6 4.7.6.6 4.7.6.6 4.7.6.6 4.7.6.6 4.7.6.6 4.7.6.6 4.7.6.6 4.7.6.6 4.7.6.6 4.7.6.6 4.7.6.6 4.7.6.6 4.7.6.6 4.7.6.6 4.7.6.6 4.7.6.6 4.7.6.6 4.7.6.6 4.7.6.6 4.7.6.6 4.7.6.6 4.7.6.6 4.7.6.6 4.7.6.6 4.7.6.6 4.7.6.6 4.7.6.6 4.7.6.6 4.7.6.6 4.7.6.6 4.7.6.6 4.7.6.6 4.7.6.6 4.7.6.6 4.7.6.6 4.7.6.6 4.7.6.6 4.7.6.6 4.7.6.6 4.7.6.6 4.7.6.6 4.7.6.6 4.7.6.6 4.7.6.6 4.7.6.6 4.7.6.6 4.7.6.6 4.7.6.6 4.7.6.6 4.7.6.6 4.7.6.6 4.7.6.6 4.7.6.6 4.7.6.6 4.7.6.6 4.7.6.6 4.7.6.6 4.7.6.6 4.7.6.6 4.7.6.6 4.7.6.6 4.7.6.6 4.7.6.6 4.7.6.6 4.7.6.6 4.7.6.6 4.7.6.6 4.7.6.6 4.7.6.6 4.7.6.6 4.7.6.6 4.7.6.6 4.7.6.6 4.7.6.6 4.7.6.6 4.7.6.6 4.7.6.6 4.7.6.6 4.7.6.6 4.7.6.6 4.7.6.6 4.7.6.6 4.7.6.6 4.7.6.6 4.7.6.6 4.7.6.6 4.7.6.6 4.7.6.6 4.7.6.6 4.7.6.6 4.7.6.6 4.7.6.6 4.7.6.6 4.7.6.6 4.7.6.6 4.7.6.6 4.7.6.6 4.7.6.6 4.7.6.6 4.7.6.6 4.7.6.6 4.7.6.6 4.7.6.6 4.7.6.6 4.7.6.6 4.7.6.6 4.7.6.6 4.7.6.6 4.7.6.6 4.7.6.6 4.7.6.6 4.7.6.6 4.7.6.6 4.7.6.6 4.7.6.6 4.7.6.6 4.7.6.6 4.7.6.6 4.7.6.6 4.7.6.6 4.7.6.6 4.7.6.6 4.7.6.6 4.7.6.6 4.7.6.6 4.7.6.6 4.7.6.6 4.7.6.6 4.7.6.6 4.7.6.6 4.7.6.6 4.7.6.6 4.7.6.6 4.7.6.6 4.7.6.6 4.7.6.6 4.7.6.6 4.7.6.6 4.7.6.6 4.7.6.6 4.7.6.6 4.7.6.6 4.7.6.6 4.7.6.6 4.7.6.6 4.7.6.6 4.7.6.6 4.7.6.6 4.7.6.6 4.7.6.6 4.7.6.6 4.7.6.6 4.7.6.6 4.7.6.6 4.7.6.6 4.7.6.6 4.7.6.6 4.7.6.6 4.7.6.6 4.7.6.6 4.7.6.6 4.7.6.6 4.7.6.6 4.7.6.6 4.7.6.6 4.7.6.6 4.7.6.6 4.7.6.6 4.7.6.6 4.7.6.6 4.7.6.6 4.7.6.6 4.7.6.6 4.7.6.6 4.7.6.6 4.7.6.6 4.7.6.6 4.7.6.6 4.7.6.6 4.7.6.6 4.7.6.6 4.7.6.6 4.7.6.6 4.7.6.6 4.7.6.6 4.7.6.6 4.7.6.6 4.7.6.6 4.7.6.6 4.7.6.6 4.7.6.6 4.7.6.6 4.7.6.6 4.7.6.6 4.7.6.6 4.7.6.6 4.7.6.6 4.7.6.6 4.7.6.6 4.7.6.6 4.7.6.6 4.7.6.6 4.7.6.6 4.7.6.6 4.7.6.6 4.7.6.6 4.7.6.6 4.7.6.6 4.7.6.6 4.7.6.6 4.7.6.6 4.7.6.6 4.7.6.6 4.7.6.6 4.7.6.6 4.7.6.6 4.7.6.6 4.7.6.6 4.7.6.6 4.7.6.6 4.7.6.6 4.7.6.6 4.7.6.6 4.7.6.6 4.7.6.6 4.7.6.6 4.7.6.6 4.7.6.6 4.7.6.6 4.7.6.6 4.7.6.6 4.7.6.6 4.7.6.6 4.7.6.6 4.7.6.6 4.7.6.6 4.6.6 4.6.6 4.6.6 4.6.6 4.6.6 4.6.6 4.6.6 4.6.6 4	55488 488 3398 1547	5.850 5.841 7.039 8.894 7.455 5.644 5.948 7.259
	2123 223 225 227 227 239 230 230 230 230 230 230 230 230 230 230	97 39 61 60 13 34 102 97 27	9234526275 255175	8665825496 4122 144	1 1 1 1	2 1	97 39 61 13 4 103 26 21	7 4 2 1 1 2 2 1	2 1 1	935993416661 10922	958993416559 108859	1 1	2 5	45655825296 1444	37.71 41.31 40.28 39.25 40.75 3.21 3.50 3.50	31 118 29 182 182 37 14	7.635 7.194 6.303 6.416 5.888 6.454 7.214 5.857
	3123 333455 335333333333333333333333333333	5541865045 1865755	39 39 25 5 9 36 19 31	1871991831024		2 4 1 1 1	5 6 6 4 4 5 1 9 6 4 9 7 3 4	1 2 2 7 7	1 2 3 1 4	57 54449 11945 575 5	5553 119493 4975	1 1 1 3	1	18 15 18 99 27 29 37 23	4 0.8 3 3 8.7 3 3 1.7 7 3 8.4 4 2 3.3 3 4 4.0 0 3 1.1 3 3 3.6 4 3 2.5 6	30 31 18 4 7 25 12 14 19	7.050 7.141 7.361 5.625 5.071 5.700 4.791 7.850 6.621
86	23 4 5 6 7 8 9 1 1	8 1 1 8 4 9 3 0 4 9 4 6 5 5 3 8 7 3 5 0	37 169 115 24 27 28 35	4 3 20 15 3 4 4 0 3 0 1 1 4 5 1 5	3	1	81 18 47 30 49 45 55 73 50	7 1 7 2 1 1	7 1 5 1	80 18 49 26 49 45 45 53 73	80 18 48 49 45 37 49	-	1.	4 22 0 5 9 6 0 0 8 5 1 5 1 5 1 5 1 5 1 5 1 5 1 5 1 5 1 5	5 3 3 0 5 9 3 0 1 0 3 9 3 4 3 6 2 6 5 2 5 6 2 7 0 4 1 9 0 4 5 6 3 5 4 8 0	0536955883 18883	9.000 8.733 9.617 8.750 11.222 9.200 6.966 7.9772 9.769
	123 145 16 17 18 19 20	496 568 306 192 559 75	19741138912 381138912	3 0 2 8 3 3 1 7 8 8 3 0 1 6 2 6 3 2	1 2 1	1 1 3 2	45589881373	5 2 2 11 3 3 7 6	2 1 1 7 3	49 55 67 38 103 91 55 74	48266826830918356356373	1 2 2	2 4 13 5 15 26	7528941550 22517531250	5 4.88 3 7.88 4 3.15 5 7.72 4 9.08 4 6.81 3 7.63 4 5.76 3 7.63	101 114 15 140 86 19	9.250 5.914 7.076 7.300 10.771 16.075 7.375 6.373
	22 23 24 25 26 27 28	44 92 141 55 32 39 48	26 43 61 139 121 28	18 47 80 42 13 18	3	1	43 88 139 52 32 39 48	10 7 13 23 1 1	6 3 1	4 4 90 1 4 1 5 5 3 9 4 5	4 4 9 0 1 4 0 5 5 3 8 4 4	2 3 6 3 1	1 3 4 5 5 6 4 3 2 7 2 6 2 9	18 47 77 42 13 18	3 5.66 3 5.10 3 6.58 4 6.26 3 1.15 3 1.44 3 1.66	17 26 33 62 12 12 12	8.382 7.807 5.939 6.666 4.400 5.666 6.183

Table 3.—CHARACTERISTICS OF HOUSING FOR CENSUS TRACTS BY BLOCKS: 1950—Con.

	Ta		- CHAR dwelling u			S OF	All dy	velling un	nits		upied dwel			Contra	et monthly	Value ² of o	ne-dwelling-
				tenure		· · ·		ng tacili			Persons	per			rent ¹	ante s	
Census tract	Block	Total	Owner occupied	Renter occupied	Vacant non- seasonal not dilap., for rent or sale	and non-	Number reporting	No private bath or dilap.	No running water or dilap.	Total	Number reporting	1.51 or more	Occupied by non- white	Number reporting	Average monthly rent (dollars)	Number reporting	Average value (dollars)
26	2901233 3333333333333333333333333333333333	460 607 115 457 457 625	241 344 1147 3196	22 18 41 26 17 18 173 19	1	1	45 400 85 14 40 45 463 11	7 2 6 1 2 5 11 5	6 1 4	459 459 657 415 447 625	459 459 457 405 447 625	4 1 1	2166198532224	229 38 216 168 177 44	30.90 37.10 38.81 36.90 34.16 37.68 33.77 39.23 39.27 38.26	16 25 28 77 18 17 2	5.381 6.4824 6.68268 4.7646 5.4657 4.580
	39 40 41 42 43 44 45	40 27 52 54 25 26 88	11 15 26 24 15 11 36	29 125 289 14 51	1	2 1 1 1	257 477 534 25 85	8 3 6 24 3 5 18	3 2 2 3 5	40 27 51 52 24 25 87	38 27 50 51 23 24 86	2 2 1 6 1 1 2	3 3 4 1 1 6 6	29 125 27 11 46	30.55 28.25 29.68 34.48 25.66 36.09 34.47	11 14 7 8 3 26	4.425 4.518 6.107 6.214 6.312 5.066 5.861
27	1 2 3 4 5 6 7 8	59 70 134 73 40 11 9	6 10 13 6 8	52 53 115 65 31 11 2	7 6 1	1 1 1 1	53 632 132 69 40 9	1 37 54 48 24 8	1 39 10	58 63 128 71 39 119 115	53 57 123 71 39 10 15	1 4 2 8 2 8 2 1 9 7 7	1	46 54 114 63 29 10 2 101 73	3 9.80 4 21.2 4 2.89 3 2.63 3 41.3 3 8.20 4 9.00 3 4.80	3	6.58 3 8,400 23,000
	112 113 114 115 117 118 120	21833 22127452 4463311110	852 1722682 2	738 38 20 69 43 19 37 28 11 119	1	1 1 2 1 1 1	78 38 20 67 41 20	1 9	12 11 10 11 12 1	136	59 43 21 42 35 12	3 3 3	2 1	39 20 69 43 19	4 6 2 5 5 3 2 5 4 9 1 1 4 7 2 3 6 3 5 5 5 7 4 2 0 0 0 5 0 7 0 3 2 3 7 7 6 0	1 2 5	3.180
	223456790	58 59 34 2	4 8 8 5 4 5 4	1 1 4 1 4 9 5 4 2 9 3 8 2 7 9 6 1	1 1 3 1		1 4 9 4 3 3 6 6 6 6 6 6 6 6 6 6 6 6 6 6 6 6 6	1 2 7 1 7 2 7 2 7	1 2	5 9 3 3 8 7 8 8 3	4 9 4 8 4 9 3 1 8 7 9 8 7 9 8 7 9 8 7 9 8 7 9 8 7 9 8 7 9 8 7 9 8 7 9 8 7 9 8 7 9 8 7 9 8 7 9 8 7 9 8 7 9 8 7 9 8 7 9 8 7 9 8 7 9 8 7 9 8 7 9 8 7 9 8 7 9 8 7 9 8 7 9 8 7 9 8 7 9 8 7 9 8 7 9 8 7 9 8 7 9 8 7 9 8 7 9 8 7 9 8 7 9 8 7 9 8 7 9 8 7 9 8 7 9 8 7 9 8 7 9 8 7 9 8 7 9 8 7 9 8 7 9 8 7 9 8 7 9 8 7 9 8 7 9 8 7 9 8 7 9 8 7 9 8 7 9 8 7 9 8 7 9 8 7 9 8 7 9 8 7 9 8 7 9 8 7 9 8 7 9 8 7 9 8 7 9 8 7 9 8 7 9 8 7 9 8 7 9 8 7 9 8 7 9 8 7 9 8 7 9 8 7 9 8 7 9 8 7 9 8 7 9 8 7 9 8 7 9 8 7 9 8 7 9 8 7 9 8 7 9 8 7 9 8 7 9 8 7 9 8 7 9 8 7 9 8 7 9 8 7 9 8 7 9 8 7 9 8 7 9 8 7 9 8 7 9 8 7 9 8 7 9 8 7 9 8 7 9 8 7 9 8 7 9 8 7 9 8 7 9 8 7 9 8 7 9 8 7 9 8 7 9 8 7 9 8 7 9 8 7 9 8 7 9 8 7 9 8 7 9 8 7 9 8 7 9 8 7 9 8 7 9 8 7 9 8 7 9 8 7 9 8 7 9 8 7 9 8 7 9 8 7 9 8 7 9 8 7 9 8 7 9 9 8 7 9 9 8 7 9 9 8 7 9 9 8 7 9 9 9 9		2 1	11 44 40 42 28 91 74 61	5 6.3 6 4 2.6	1 3 3 5	
	31 32 33 34 35 36 37	7 0 6 2 6 5 1 6 7 3	10 9 2	6 0 5 3 6 3 1 6		3	5 5 6 6 6 6 6 6 6 6 6 6 6 6 6 6 6 6 6 6	30 21 22 24 25 24 25 24 25 24 25 25 25 25 25 25 25 25 25 25 25 25 25	5	7 C	68 68 16		1 3 5 4	57 52 61 16 53	4 2.9 8 3 7.4 8 3 1.8 4 1.5	8 2 5 7 2 2 2	!
28	1 22 4 5 6	22 24 60 17	5	1 6 2 2 5 1	5 7 7	ı	1 1 1 1 1 5 1	9 18 7 3 5 3	7 17	2 2 2 5 5 1	1 20 4 2 7 1	3 3 7 3	1	5 15 5 17 5 17	21.6 31.5 45.9 59.3 27.3	6 0 1 0 3	4.1 3 3
	1 0 1 4	12	1	9	>		1 1	7	7	7 1	9 '	9	1		7 26.5 8 19.6	8	1:
	1 6 1 7 1 8 2 3 2 5 2 7	4 6 3 9 1 1 3 1 3 1 5 5 7 1 1 2 7	3 1 1 1 3	3 1 1 2	7 9 1 9	1	1 4 3 1 1	0 3 9 1 5 1	7 3	1 1 4 3 1 5 5 1 1	8 4 9 3 1 1 0 2	2 1 9 1 8	. 2	6 4	7 41.6 9 22.2 7 26.2	6 2 2 5	
	31 31 33 33 33 44 44 44 44 44 44	3 2 3 5 5 5 5 5 5 5 5 5 5 5 5 5 5 5 5 5	3 5 5 1 4 6 6 6 9 4 4 1 1 1 1 1 1 1 1 1 1 1 1 1 1 1 1 1	2 1 5 4 1 3 1 0 1 1 1 1 3 2	2 9 1 2 7 0 3	6 1 2 3 5 5	2	6 1 2 5 1 5 1 4 1	3 9 1 1 6 5 1 3 1 5	9 14 6 10 5 1	5 1 7 4 1 13 1 10 3 1 8 1 3 8	4 7 9	14637 951	4 8 2	2 30.4 0 29.5 0 38.7 4 40.0	1 0 0 0 0 0 0 0 0 0 0 0 0 0 0 0 0 0 0 0	2

Table 3.—CHARACTERISTICS OF HOUSING FOR CENSUS TRACTS, BY BLOCKS: 1950—Con.

		A	ll dwelling	units by o	ccupancy		by co	velling u ndition a ing facil	ınd	Oc	cupied dwe	lling un	nits		et monthly rent ¹	Value ² of o	ne-dwelling tructures
Census tract	Block	Total	Owner occupied	Renter occupied	Vacant non- seasonal not dilap., for rent or sale	Other vacant and non- resident	Number reporting	No private bath or dilap.	No running water or dilap.	Total	Persons roor Number reporting		Occupied by non- white	Number reporting	Average monthly rent (dollars)	Number reporting	Average value (dollars)
28	51 59 60 61 62	3 2 2 5 1 4 4 1 2	3 8	3 22 126 12	10		3 20 119 9	3 68		3 25 134 12	3 23 129 10	1 17 1	3 3 1	1 19 133 10	5 3.4 2 4 9.69 3 3.7 0		
	63 64 66 67 68	1 14 86 93 12	2 5 3	12 77 88 11	3	1 2	1 4 7 2 9 0 6	5 4 6 6 9 5	19 57 5	1 4 8 2 9 1 1 2	14 79 86 10	1 7 15 3	1	12 68 63	4 5.2 5 3 6.0 1 3 8.0 0 2 4.3 3	1	
	70 71 73 74 75	4 1 2 5 3 4 1	4	3 7 2 5 3 4			38 25 3	3 3 1 3		4 1 2 5 3 4	3 8 2 5 3	3 4 1	1	37 25 3	3 6.6 2 3 2.8 0 3 3.3 3		
	76 77	12 5	1	12			12	10	1	1 2 5	12		1	11 2	17.63		
29	1 2 3 4 5 6 7 9	24 14 46 54 52 2	11 18 27 8 7 11	13 42 26 36 19 38	1	1	4024505 42505	7 13 6 3 12 23 13	1 7 19 12	2 4 6 0 5 3 4 4 2 6 4 9 2 5	24 59 52 44 26 48 25	1 2 3 3 1 4	1	10 32 26 36 18 36	2 4.6 0 2 8.7 5 2 8.1 5 2 3.6 1 2 5.1 1 2 3.9 7 2 3.2 0	7 10 16 5 4 3	5.214 4.950 5.562 5.300 2.975 3.333 4.436
	10 11	3 2 6	13	19 4	ន		3 2 6	17 2	15	3 8 4	30 3	1	б	17 5	23.47 21.60	8	3.312
	167 178 190 223 234 25	63 110 48 56 47 50 143	2 11 4 33 16 20 10 10	4277267455 1277267455	2 1 3	2 1 1 1	130751751753	916073789 1 2225	6 1 23 22 17	83108 1648 557 448 13	52119855548 1555489	3313112317	1	49661 2661 344 3541 125	23.75 22.77 35.11 32.08 27.28 28.21 28.97 42.62	1621881217	2.666 4.921 4.18 6.067
	867 889 833 833 833 833 833 833 833 833 833	53 20 85 80 96 51 53 115 116	13 16 9 14 15 63 12	318 58 68 68 47 89 51	2 1 2 1 6 2	11 1 2 9	520 71 7630 950 485 991	2 6 2 7 2 9 0 7 2 3 5 7 5 7 5	1 0 2 5 1 1 1 9 1 1 1 4 7	519 775 55317 55307 105	51 19 73 77 951 528 1004	1 11 8 8 14 10 8 5		40 117 562 735 420 109	40.536 27.14 29.33 36.334 37.28 31.88 37.41	57 ann 122	6.50 (5.21 6.50 (6.86 (
	36 37 38 39 41	67 21 66 34	6 3 5 3	56 18 56 31	s	3 5	63 21 60 29	24 5 38 21	7 10 10	62 21 61 34	60 21 55 28	7	1	55 18 50 28	3 3.6 0 3 1.4 4 3 6.9 8 4 3.8 2	1 1 1	
	4 2 4 3 4 4	5 3 10		5 3 1 0			5 3 10	5 3 10	3 8	5 3 10	5 3 10	4	-	4 3 10	4 0.0 0 3 8.3 3 3 1.3 0		
30	4 5 8 9 10 11 12 13 14 15	122 466 231 250 557	13179966239	2 11 29 17 15 15 197 118	1 1		1225 252 252 252 253 250 257	2 6 6 8 9 17 117 12 2	5 5 5 17 3 17 1	152662 4662 332494 57	1286682 46623 1593 1593 1593	1 2 1	3	2 11 27 16 13 11 17 27 17	3 4.27 3 3.55 3 6.31 3 8 3.09 2 7.00 5 0.25 2 6.80 2 9.70	128 118 142 123 135 17	4.7537 5.937 5.635 4.6635 3.6100 4.1.22 5.48
	16 17 18 19 20 21 22 23 24 25	47 49 73 516 56 61 47 68	0273253113 32732233133	156558248837555	1 1 1 1	3	493 739 425 445 445 444 444	2 8 7 21 5 14 27 14 16 11	1 8 4 15 8 8 8 6 14	45 48 72 51 46 53 64 68	4 4 8 7 1 5 0 6 5 5 9 4 8 6 6 7	1 4 6 3 1		1857487748 23223232323	56.50 51.33 52.40 52.7.75 52.9.86 53.366 53.87	212 112 1120 212 211120	4,740 5,683 4,300 7,837 5,810 4,400 4,356 3,108 5,020
	26 27 28 29 31 31 33	729 59 64 87 30 50 96 4	1905997 2059 2053 2053	527 378 473 288 650	2 1 2 1	1	70 57 64 84 80 94 64	9 13 12 7 7 11 31 27	9 13 2 7 9 1	71 57 63 80 50 93 63	69 56 63 86 30 50 93 63	1 1 5 3		5755451743	34.90 41.32 34.60 33.55 25.04 32.70 37.01 32.09	12 13 11 19 4 12 11	5.375 6.461 6.954 7.073 6.366 5.618 4.100

Table 3.—CHARACTERISTICS OF HOUSING FOR CENSUS TRACTS, BY BLOCKS: 1950—Con.

		A	ll dwelling ar	units by o	ccupancy	•	l by re	welling undition	inits	T	cupied dwe			Contra	et monthly	Value ² of	one-dwelling-
Census tract	Block	Total	Owner occupied	Renter occupied	Vacant non- seasonal not dilap., for rent or sale	Other vacant and non- resident	Number reporting	No private	No running	Total	Person roor Number reporting		Occupied by non- white	Number reporting	Average monthly rent (dollars)	Number reporting	Average value (dollars)
30	3567 3567 3390 4123	556 9386 513 101 644 677	144 129 168 24 185 3	416 763 732 747 356 262	5 4 1 1	1 1 3 3 1	556 84 86 51 101 59 60 77	19467 337 125 125 125 12	19 15 11 6 10 3 19	550888 888 4081 6613 6616	55 50 84 82 47 100 61 63 60 76	11181111		40 39 773 31 73 365 455 42	31.82 32.64 38.64 37.34 38.12 32.75 32.75 43.66	55437 11333 225	7.700 6.800 9.500 5.1171 6.052 5.50 4.617 5.50 4.616
	4 4 4 5 4 6 4 7 4 8 4 9 5 3	37 22 22 21 42 10	18 16 7 5 6 11 2	17 5 15 15 31 8	ક	2	37 22 12 22 20 40 10	11 13 14 23	9 12 6	35 22 20 21 42 10	35 22 12 20 21 42 10	1 1 2		16 5 16 15 29 6	3 0.3 7 3 0.3 3 4 2.4 0 3 6.5 0 2 4.4 6 3 8.2 7 2 4.5 0	6 1 2 6 4 5 4	6.08 3 6.84 1 6.86 6 4.75 0 3.52 0 3.37 5
31	23 4 5 6 7 8 9 10 11	78 57 53 46 49 46 8	11167251736 222331736	27 28 22 12 12 12 12 12 12 12	1 1	1 1 1	6447943944394458	13 13 3 7 3	3 7 2 1 4 3	78693548658	7866057 454357 4448 8	1 3 1 1		6 24 29 20 19 17 18 12	23.16 24.66 40.13 33.50 28.90 32.70 41.61 38.08	1 14 17 18 22 17 20 8	6.607 6.176 7.361 6.4676 6.569 6.8852 10412
	13 14 15 16 19 20 22 22	75538142852 2852	27455949 19241 1222	9 1 7 1 2 2 3 6 1		1 1 1	33352 42852 32852	1 1 2 1 1 2 1	1 1 1 1 1	55871428558 55568 8888	35241142852 52142852	1	·	9 11 2 3 6 11 2	3622 3433 3009 2833 2816	24 34 38 38 17 219 19	7.90 8 6.53 4 6.50 2 5.90 2 7.95 2 6.55 8 8.58 9 8.18 4
	23 24 25 26 27 28 29 31	26 18 29 26 17 17 25	24 18 28 23 11 25 11 25 11 25 11 25 11 25 11 25 11 25 11 25 11 25 11 25 11 25 11 25 11 25 11 25 11 25 11 25 11 25 11 25 11 25 11 25 11 25 11 25 11 25 11 25 11 25 11 25 11 25 11 25 11 25 11 25 11 25 11 25 11 25 11 25 11 25 11 25 11 25 11 25 11 25 11 25 11 25 11 25 11 25 11 25 11 25 11 25 12 12 12 12 12 12 12 12 12 12 12 12 12	2 4 2 1 4 2 1	1		26 18 18 16 17 18 6	3 1 3 2 1	1	26 129 20 112 112 6	26 18 26 17 25 6			4 3 2 1	26.25	23 14 21 21 14 12 16 4	6265 8100 8590 7338 67500 85512 7125
33	1 2 3 4 6 7 8 9 10	857 1713 1023 1023 2666	1 27 18 37 68 1 25 20 22	7 3 1 0 3 3 4 6 3 0 1 2 1 1 6 4	1	6	65 146 460 983 555 26	4 2 4 2 2 3 2 3	4 1 2 2	8 5 7 5 8 8 8 8 8 8 8 8 8 8 8 8 8 8 8 8	7 5 14 47 9 3 3 3 3 3 3 3 3	1		7 3 7 31 45 31 10 6 4	2 2.7 1 31.33 3 2.1 4 3 4.1 9 3 0.5 1 3 7.4 1 3 7.8 0 2 4.4 0 3 7.1 6 1 8.7 5	125 110 59 216 216	7.100 7.318 6.526 6.047 6.750 5.356 5.356
	111567 11567 11890 11901	36 376 129 555 315 3631	26 24 26 26 29 20 21 21 25 26	8 14 14 43 27 15 9 21 15		1	35 38 74 126 51 330 30 26 31	4 1125 5525 252	1	3 4 3 7 6 7 6 1 2 9 5 5 5 3 0 5 2 3 1	326 374 12535 305 261	1 1 1	1 2	7 14 13 41 25 15 6 11 15	35.42 26.78 29.23 30.00 24.44 30.60 26.66 22.36 27.00	20 147 60 177 233 233	6.442 6.2650 6.4686 6.2650 6.0876 6.0876 6.7669
	234567B	47 53 100 91 82 45 59	24 36 74 84 53 28 45	21 17 23 6 29 15	1 1 1	2 1	47 53 96 85 78 43 56	19 13 8 22 8 14	5 1 4 2	453708358 99838 598458	43369980 80048	2 4 1 2		19 15 18 3 25 15	21.94 39.66 21.33 28.33 20.64 32.73 24.76	15 30 55 77 36 22 40	6.366 6.770 6.372 7.036 7.402 5.445 5.360
33	23456789	70 107 88 45 41 56 48 111	256 400 333 336 66	44 516 45 82 15 32 43 3	1 1	1	67 106 84 44 38 52 44 106 99	2 4 5 2 4 7 1 3	11 2 2 1 3 1 0	69 107 88 45 45 45 4111	66 107 88 44 40 55 48 110	5 4 4 1 5	420 47 19 119 102 1096	41 50 43 14 71 14 41 32	27.00 25.08 36.88 37.28 28.61 45.07 32.21	250545838 332222355	5.1664.9146.26668.0887.3958.50755.9162

Table 3.—CHARACTERISTICS OF HOUSING FOR CENSUS TRACTS, BY BLOCKS: 1950—Con.

		T	ll dwelling				All do	welling u	nits and		cupied dwe			Contra	ct monthly	Value* of o	one-dwelling-
Census tract	Block	Total	Owner occupied	Renter	Vacant non- seasonal not dilap., for rent or sale	Other vacant and non- resident	Number reporting	No private bath or dilap.	No running water or dilap.	Total	Persons roos Number reporting		Occupied by non- white		Average monthly rent (dollars)	Number reporting	Average value (dollars)
33	10 112 12 13 14 15 16 17 18	725 5594 5134 4993 4444	3825955255 2265255453	1442 322 128 97 140	1	1	359 947 552 449 449 43	3 7 8 3 7 2 1	3 5 7 1 4	372 554 47 542 49 49 49 43	37 51 94 47 50 41 49 48 43	3 4 1 1	347 91 457 457 51 4 61 3 2	12312 12312 11	288.066 5.8866 5.88.0167 288.1266.728 3.79.060 3.79.99 2.800 3.79.99	1014199972 20222	3,933 4,800 4,447 4,323 7,917 56,75 6,232 6,786
	201223 2234 2267 227 229 30	530288 489926617 66017 44	3888331159B B	1 8 5 6 4 4 8 8 8 8 8 8 1 5 2 4 4 8 1 5 2 4 4 1 6	. 1	1	53025768012 4575645	9 13 9 18 11 19 15 3 1	8 15 8 25	5347991017 4676645 44	500 426 668 760 415 43	2 1 3 9 4 3 4 1	75254 779 621	1756455505 1225505 123511 1235505 111 125505	3544370 24370 24370 26160 290.660 200.660 200.660 200.660 200.660 200.660 200.660 200.660 200.660 200.660 200.660 200.660 200.660 200.660 200.660 200.660 200.660 200.660 200.660 200.660 200.660 200.660 200.660 200.660 200.660 200.660 200.660 200.660 200.660 200.660 200.660 200.660 200.660 200.660 200.660 200.660 200.660 200.660 200.660 200.660 200.660 200.660 200.660 200.660 200.660 200.660 200.660 200.660 200.660 200.660 200.660 200.660 200.660 200.660 200.660 200.660 200.660 200.660 200.660 200.660 200.660 200.660 200.660 200.660 200.660 200.660 200.660 200.660 200.660 200.660 200.660 200.660 200.660 200.660 200.660 200.660 200.660 200.660 200.660 200.660 200.660 200.660 200.660 200.660 200.660 200.660 200.660 200.660 200.660 200.660 200.660 200.660 200.660 200.660 200.660 200.660 200.660 200.660 200.660 200.660 200.660 200.660 200.660 200.660 200.660 200.660 200.660 200.660 200.660 200.660 200.660 200.660 200.660 200.660 200.660 200.660 200.660 200.660 200.660 200.660 200.660 200.660 200.660 200.660 200.660 200.660 200.660 200.660 200.660 200.660 200.660 200.660 200.660 200.660 200.660 200.660 200.660 200.660 200.660 200.660 200.660 200.660 200.660 200.660 200.660 200.660 200.660 200.660 200.660 200.660 200.660 200.660 200.660 200.660 200.660 200.660 200.660 200.660 200.660 200.660 200.660 200.660 200.660 200.660 200.660 200.660 200.660 200.660 200.660 200.660 200.660 200.660 200.660 200.660 200.660 200.660 200.660 200.660 200.660 200.660 200.660 200.660 200.660 200.660 200.660 200.660 200.660 200.660 200.660 200.660 200.660 200.660 200.660 200.660 200.660 200.660 200.660 200.660 200.660 200.660 200.660 200.660 200.660 200.660 200.660 200.660 200.660 200.660 200.660 200.660 200.660 200.660 200.660 200.660 200.660 200.660 200.660 200.660 200.660 200.660 200.660 200.660 200.660 200.660 200.660 200.660 200.660 200.660 200.660 200.660 200.660 200.660 200.660 200.660 200.660 200.660 200.660 200.660 200.660 200.660 200.660 200.660 200.660 200.660 200.660 200.660 200.660 200.660 200.660 200.660 200.660 200.660 200.	25575567046 2374236	4.412 4.208 5.394 4.606 4.834 4.984 5.276 5.300 4.347
34	1 2 3 4 5 6 7 8 9	116 412 423 455 567 119	11 69 157 157 27	15553957267 34548	3	2 1 1 5 2	1449 4130 45582 5514	3 10 9 7 6 17 20 51	1 1 12 11	116 412 421 431 404 567 57 114	115 418 336 40 45 45 50 10	2 1 4	1 5 2 11 10 7	155394723 13454 84	2 9.7.16 22 4 44.62 3 7.9.15 23 5 15.13 20 4 15.9.9 7 4 4 2.2 4 24.2 4 24.2 4 24.2 4 24.2	522627717 17	8.300 8.416 6.428 6.014 7.982
	11 13 14 15 16 17 18 19	8234935505 1515217277	2 7 8 11 43 43 25	18 3 6 3 8 1 8 8 2 2 4 5 7 2	1 2	1 3 1	1513615594 7267	2 17 7 28 21 31	1 2 4 19 21 3	16031985503 72577	184238225593 428272693	- 9 2 4 2 7	3 5 9 8 2 4 4 5 1 7 2 5 1	17 37 35 39 16 32 24 44 74	3 2 8 8 6 8 8 9 8 8 9 8 8 9 8 2 7 3 7 5 2 8 3 2 8 4 4 2 7 5 5 1 4 4 1 9 7	12 4 4 7 3 30 14	7.008 6.250 3.550 7.214 11.233 4.583
	3456789012 8888888333	13710261 52261 15653	18 15 23 36 15 4	2902025 122025 14227 1455		3 1 2	12118661787 14487	8 18 7 33 12 12 83 120 79	8 7 21 3 10 72 7 79	137 117 225 116 661	135 1142 25 11565 85	3 2 1 3 3 7 1 5 10	1136640 312112 11169	128980225 32273684 54	28.5.5.7.0 28.5.5.7.0 28.5.5.7.0 28.5.5.2.2 28.5.2.2 28.5.2.2 28.5.2.2 28.5.2.2 28.5.2.2 28.5.2.2 28.5.2.2 28.5.2.2 28.5.2.2 28.5.2.2 28.5.2.2 28.5.2.2 28.5.2.2 28.5.2.2 28.5.2.2 28.5.2.2 28.5.2.2 28.5.2.2 28.5.2.2 28.5.2.2 28.5.2.2 28.5.2.2 28.5.2.2 28.5.2.2 28.5.2.2 28.5.2.2 28.5.2.2 28.5.2.2 28.5.2.2 28.5.2.2 28.5.2.2 28.5.2.2 28.5.2.2 28.5.2.2 28.5.2.2 28.5.2.2 28.5.2.2 28.5.2.2 28.5.2.2 28.5.2.2 28.5.2.2 28.5.2.2 28.5.2.2 28.5.2.2 28.5.2.2 28.5.2.2 28.5.2.2 28.5.2.2 28.5.2.2 28.5.2.2 28.5.2.2 28.5.2.2 28.5.2.2 28.5.2.2 28.5.2 28.5.2 28.5.2 28.5.2 28.5.2 28.5.2 28.5.2 28.5.2 28.5.2 28.5.2 28.5.2 28.5.2 28.5.2 28.5.2 28.5.2 28.5.2 28.5.2 28.5.2 28.5.2 28.5.2 28.5.2 28.5.2 28.5.2 28.5.2 28.5.2 28.5.2 28.5.2 28.5.2 28.5.2 28.5.2 28.5.2 28.5.2 28.5.2 28.5.2 28.5.2 28.5.2 28.5.2 28.5.2 28.5.2 28.5.2 28.5.2 28.5.2 28.5.2 28.5.2 28.5.2 28.5.2 28.5.2 28.5.2 28.5.2 28.5.2 28.5.2 28.5.2 28.5.2 28.5.2 28.5.2 28.5.2 28.5.2 28.5.2 28.5.2 28.5.2 28.5.2 28.5.2 28.5.2 28.5.2 28.5.2 28.5.2 28.5.2 28.5.2 28.5.2 28.5.2 28.5.2 28.5.2 28.5.2 28.5.2 28.5.2 28.5.2 28.5.2 28.5.2 28.5.2 28.5.2 28.5.2 28.5.2 28.5.2 28.5.2 28.5.2 28.5.2 28.5.2 28.5.2 28.5.2 28.5.2 28.5.2 28.5.2 28.5.2 28.5.2 28.5.2 28.5.2 28.5.2 28.5.2 28.5.2 28.5.2 28.5.2 28.5.2 28.5.2 28.5.2 28.5.2 28.5.2 28.5.2 28.5.2 28.5.2 28.5.2 28.5.2 28.5.2 28.5.2 28.5.2 28.5.2 28.5.2 28.5.2 28.5.2 28.5.2 28.5.2 28.5.2 28.5.2 28.5.2 28.5.2 28.5.2 28.5.2 28.5.2 28.5.2 28.5.2 28.5.2 28.5.2 28.5.2 28.5.2 28.5.2 28.5.2 28.5.2 28.5.2 28.5.2 28.5.2 28.5.2 28.5.2 28.5.2 28.5.2 28.5.2 28.5.2 28.5.2 28.5.2 28.5.2 28.5.2 28.5.2 28.5.2 28.5.2 28.5.2 28.5.2 28.5.2 28.5.2 28.5.2 28.5.2 28.5.2 28.5.2 28.5.2 28.5.2 28.5.2 28.5.2 28.5.2 28.5.2 28.5.2 28.5.2 28.5.2 28.5.2 28.5.2 28.5.2 28.5.2 28.5.2 28.5.2 28.5.2 28.5.2 28.5.2 28.5.2 28.5.2 28.5.2 28.5.2 28.5.2 28.5.2 28.5.2 28.5.2 28.5.2 28.5.2 28.5.2 28.5.2 28.5.2 28.5.2 28.5.2 28.5.2 28.5.2 28.5.2 28.5.2 28.5.2 28.5.2 28.5.2 28.5.2 28.5.2 28.5.2 28.5.2 28.5.2 28.5.2 28.5.2 28.5.2 28.5.2 28.5.2 28.5.2 28.5.2 28.5.2 28.5.2 28.5.2 28.5.2 28.5	1 2 1 2 2 2 8 5 1 4	3.936 3.475 3.700 4.385
	334 335 336 337 340 442	87 129 93 7 31 18 1	38 4 2	499 1299 7 28 18		1	86 128 78 6 30 17	75 1 4 2 23 13	7 4 1 4 1 9 6	87 129 93 7 30 18	87 127 89 7 30 15	1 4 21 6 7	87 126 72 7 19 12	48 128 83 7 26 17	2829 2856 29.71 20.42 33.57 35.70	28	3,775
	43	40	2 4	133			135 36	5	1	135	133 40	1.7	36	133	30.51 29.25	19	4.952
35	1234567890 1256789012	699937411166 55 838638028	55 255 550 657 437 453 444 47 48 153 151 158 35	1 14 18 18 2 14 6 11 9 5 7 12 10 15	1	1 2	67 67 67 61 111 66 55 64 77 61 26 77 60 87 61 87 87 87 87 87 87 87 87 87 87 87 87 87	1769272215 5 263773H	3 6 1 1	368 61546 5 232675 8	69837411146 36875466 515446 52386880 8	23 1 1 1	6	1 14 15 17 20 24 10 18 56 95 7 11 19 14	20.35 35.53 24.88 20.55 31.25 26.70 31.80 31.00 43.44 28.00 23.45 22.00 26.78 30.33	49 41 48 52 86 33 19 34 0 126 45 48 31 2	677318 67785640 8787640 8787640 8787640 8787640 8787640 8787640 8787640 8787640 8787640 8787640 8787640 8787640 8787640 8787640 8787640 8787640 8787640 8787640 8787640 8787640 8787640 8787640 8787640 8787640 8787640 8787640 8787640 8787640 8787640 8787640 8787640 8787640 8787640 8787640 8787640 8787640 8787640 8787640 8787640 8787640 8787640 8787640 8787640 8787640 8787640 8787640 8787640 8787640 8787640 8787640 8787640 8787640 8787640 8787640 8787640 8787640 8787640 8787640 8787640 8787640 8787640 8787640 8787640 8787640 8787640 8787640 8787640 8787640 8787640 8787640 8787640 8787640 8787640 8787640 8787640 8787640 8787640 8787640 8787640 8787640 8787640 8787640 8787640 8787640 8787640 8787640 8787640 8787640 8787640 8787640 8787640 8787640 8787640 8787640 8787640 8787640 8787640 8787640 8787640 8787640 8787640 8787640 8787640 8787640 8787640 8787640 8787640 8787640 8787640 8787640 8787640 8787640 8787640 8787640 8787640 8787640 8787640 8787640 8787640 8787640 8787640 8787640 8787640 8787640 8787640 8787640 8787640 8787640 8787640 8787640 8787640 8787640 8787640 8787640 8787640 8787640 8787640 8787640 8787640 8787640 8787640 8787640 8787640 8787640 8787640 8787640 8787640 8787640 8787640 8787640 8787640 8787640 8787640 8787640 8787640 8787640 8787640 8787640 8787640 8787640 8787640 8787640 8787640 8787640 8787640 8787640 8787640 8787640 8787640 8787640 8787640 8787640 8787640 8787640 8787640 8787640 8787640 8787640 8787640 8787640 8787640 8787640 8787640 8787640 8787640 8787640 8787640 8787640 8787640 8787640 8787640 8787640 8787640 8787640 8787640 8787640 8787640 8797640 8797640 8797640 8797640 8797640 8797640 8797640 8797640 8797640 8797640 8797640 8797640 8797640 8797640 8797640 8797640 8797640 8797640 8797640 8797640 8797640 8797640 8797640 8797640 8797640 8797640 8797640 8797640 8797640 8797640 8797640 8797640 8797640 8797640 8797640 8797640 8797640 8797640 8797640 8797640 8797640 8797640 8797640 8797640 8797640 8797640 8797640 8797640 8797640 8797640 8797640 8797640 8797640 8797640 8797640 8797640 879764

Table 3.—CHARACTERISTICS OF HOUSING FOR CENSUS TRACTS, BY BLOCKS: 1950—Con.

2)		A	ll dwelling ar	units by o	cupancy		by co	velling un ndition a ing facili	nd	Oce	cupied dwe	lling un	its		ct monthly rent ¹	Value ² of o	ne-dwelling- tructures
Census tract	Block	Total	Owner occupied	Renter occupied	Vacant non- seasonal not dilap., for rent or sale	and non-	Number reporting	No private bath or dilap.	No running water or dilap.	Total	Persons room Number reporting		Occupied by non- white	Number reporting	Average monthly rent (dollars)	Number reporting	Average value (dollars)
35	23 245 26 27 28 29 30	429 57 57 149 174	34 28 36 44 40 111 30	8 10 19 2 13 5 19 42	2	1	4375663557 51574	4 7 6 11 4 10 6 7	25	488 5567 5149 577	426 356 57 157 172	1 4		8 1 2 1 3 1 4 1 4 4 3	28.75 25.62 21.84 25.61 32.50 20.57 17.00 33.09	222 334 3462 357 27	6.424 5.045 6.879 6.350 5.466 5.3125 4.429
36	123 45 67 89 10	28 13 55 12 4 9 46 23	21 12 36 31 87 87 65 319	7 17 4 4 14 1 1 1		.1	263342 5342 1258 422	2 4 1 3	1 2	283 153 153 141 763	25 122 55 126 36 7 443	1 1	27281 14139 21	6 1 15 3 4 10 1 1 10 4	21.66 30.00 29.00 27.00 33.20 24.00 40.75	16 10 29 28 28 28 27 6	3,987 5,6150 8,344 6,187 6,222 6,166 4,214 5,812
	11 12 13 14 15 17 18 19 21	16 17 22 43 19 51 41 32 40 16	13 12 16 29 13 33 33 31	35 64 17 17 89 94		1	11 16 22 40 19 51 39 32 40	1 2 1 8 4	1 1 1	16723439 151432403405	11 17 22 43 18 50 38 40 13	1 1 3	1 8 9 37 121 131 1	1554 1557 17982	2 6.4 0 2 5.4 0 2 5.8 0 2 3.8 0 3 6.5 7 2 2.6 2 2 5.6 2	10935085708 12085709	5.670 4.788 5.076 5.420 4.671 5.256 5.690 6.50
	223 234 256 27 28 29 31	7 3 3 4 4 4 4 4 3 9 4 0 4 0 4 7 2 6 7 9	5787 378 229 2344 48	16 15 6 18 11 16 13 2	1 2	1	72 33 43 43 38 40 40 46 26 76	5 3 11 11 12 4 8	4 3 8	733344439404726	733444439404726676	1 1 2 2 2 4	13 28 28 34 24 115	14 14 5 14 18 10 14 13 29	3 6.3 5 3 3.7 8 2 3.6 0 2 0.5 7 3 5.5 0 2 4.8 0 2 7.2 1 2 4.6 9 2 4.8 6	.513639939 5132121223	6.525 6.085 5.5569 4.888 5.398 5.394 5.2947 7.094
	323 334 367 378 391 423	76395544292223	593 76 122 317 119 46	17 10 2 19 2 10 2 3 3 7			763 954 142 122 751	9 3 2 8 13 2 11	3 3	73 95 4 2 9 2 2 3 5 1 4 2 9 2 2 3 5 5 5 5 5 5 5 5 5 5 5 5 5 5 5 5 5	763955429 5544292 772 51	1 2 2 1	10 34	16 9 2 18 2 10 2 3 22 7	32.43 33.66 25.05 33.10 23.33 22.90 28.28	52 55957922 52 3 21144	5.259 5.765 5.765 4.440 4.875 6.271 5.116
	4 4 4 5 4 6 4 7	5 3 2 6 1 7 1 2	46 22 13 8	7 4 4 4 4			5 2 2 6 1 7 1 2	2 5	1 3	53 26 17 12	51 26 17 12	1	1	7 4 4 4	30.28 32.50 28.75 21.25	43 20 13 7	5,227 4,955 4,376 4,885
37	4 5 7 8 9 1 1 8 2 1	66 66 4 12 20 2	2	6 59 4 11 18	4 1 1	1	5 6 7 4 1 1 1 5 2	5 48 4 11 18	5 16 4	6 6 61 4 11 18	6 6 61 4 11 18	2 1 7 2 7 5	31 4 9	5 4 60 4 12 16	39.40 30.50 26.31 32.00 34.41 22.75		
	22 23 24 26 27 30 31	3 1 2 1 2 11 17 376	3 6 3	8 11 373			11 16 368	5 6 1	2 4 1	11 17 376	11 17 375	1 1 31	11 16 373	8 11 365	30.25 31.00 30.15	:	2.525
	32 33 34 35 36	376 20 25 21 40 59	8 20 19 29	1 1 5 2 1 0 2 8		1 1 1	18 35 21 36	7 6 9	5 8 7	19 25 21 39 58	18 25 21 39 56	3	18 24 18 29	9 5 2 8 2 4	30.22 17.80 22.75 33.37	19 19 23	4.360 4.078 5.494 5.226 4.315 6.076
	38 39 40 41 44 45 46 47	47 41 38 122 33 5	27 18 19 5	20 23 19 7 3			45 39 37 12 3 2	7 5 6 6 1 4 21	3 3 3 4 10	47 41 38 12 3 3 5 35	3 2 5	1 1	37	19 23 19 7 3 1 4 22	30.73 26.43 20.00 10.71 23.33 20.00 20.95	10 16 3	5,880 5,768 3,333

Table 3.—CHARACTERISTICS OF HOUSING FOR CENSUS TRACTS, BY BLOCKS: 1950—Con.

		A	ıll dwelling aı	units by o	ceupancy		by co	welling u indition a ing facil	and	Oc	cupied dwe	lling un	its	Contra	act monthly rent ¹		one-dwelling- structures
Census tract	Block	Total	Owner occupied	Renter occupied	Vacant non- seasonal not dilap., for rent or sale	Other vacant and non- resident	Number reporting	No private bath or dilap.	No running water or dilap.	Total	Persons roor Number reporting		Occupied by non- white	Number reporting	Average monthly rent (dollars)	Number reporting	Average value (dollars)
37	901234569 45555555555555	632 518 489 489 216	17 18 28 33 21 23	46 24 23 15 27 16		-	600 420 507 477 39	3 2 1 3 8 4 1 7 9	16 2 1 3 1	632 518 489 6	62 41 47 48 39	1 0 5 1 2 6 5		466 24 23 15 27 16	31.60 30.79 36.69 20.00 27.48 20.68	9233355 125 15	3.177 3.558 5.234 4.433 3.533 3.780
38	45 10 11 12 13 16 17 180	939 1105 1105 249 12165 335	32 4 3 1 5 2 4 11 13	6 10 147 197 115 25 22	1.	1 1	8390529050 111529050 12350	7 10 7 5 16 1 3 10	1 29 4 4	92 12 10 10 24 19 36 35	6 82 12 10 10 21 19 13 13 13 13 13 13 13 13 13 13 13 13 13	21 3 1 5 2	2 1 2	6 10 14 7 4 18 17 14 25 21	5 2 0 0 0 1 8 1 5 0 0 1 5 1 8 2 5 0 0 1 5 1 8 2 5 0 1 5 1 8 2 5 1 8 1 5 1 6 2 8 1 5 1 8 1 5 1 8 1 5 1 8 1 8 1 5 1 8 1 8	1122 11347	9.1 6 6 5.8 7 5 4.5 0 0
	21 22 24 25 26 28 29 31 32	44 19 39 39 50 13 60 30 25	113 112 114 112 112 68	30 11 26 22 35 9 23 34 22 16	35. 4	211 221	4498337 55038 5575 25	9 5 4 10 17 33 7 34	2127211	41 14 37 34 49 50 156 88	41 14 33 49 51 56 84	1 3 7 3 1 2	1	3543172516 31223 3216	32.90 51.50 2.55.50 2.55.00 3.9.5.60 2.9.5.67 2.2.5.6	4 3 5 5 8 1 9 9 3 6	4175 5000 5200 54375 6409 3288 41383 4566
	3567890123 333334444	3 6 6 6 1 1 1 1 5 8 8 8 1 1 6 1 1 1 6 1 1 6 1 1 6 1 1 6 1 1 6 1 1 6 1 1 6 1 1 6 1 1 6 1 1 6 1 1 6 1 1 6 1 1 6 1 1 6 1 1 6 1 1 6 1 1 6 1 1 6 1 1 6 1 1 6 1 1 6 1 1 6 1 1 6 1 1 6 1 1 6 1 1 6 1 1 6 1 1 6 1 1 6 1 1 6 1 1 6 1 1 6 1 1 6 1 1 6 1 1 6 1 1 6 1 1 6 1 1 6 1 1 6 1 1 6 1 1 6 1 1 6 1 1 6 1 1 6 1 1 6 1 1 6 1 1 6 1 1 6 1 1 6 1 1 6 1 1 6 1 1 6 1 1 6 1 1 6 1 1 6 1 1 6 1 1 6 1 1 6 1 1 6 1 1 6 1 1 6 1 1 6 1 1 6 1 1 6 1 1 6 1 1 6 1 1 6 1 1 6 1 1 6 1 1 6 1 1 6 1 1 6 1 1 6 1 1 6 1 1 6 1 1 6 1 1 6 1 1 6 1 1 6 1 1 6 1 1 6 1 1 6 1 1 6 1 1 6 1 1 6 1 1 6 1 1 6 1 1 6 1 1 6 1 1 6 1 1 6 1 1 6 1 1 6 1 1 6 1 1 6 1 1 6 1 1 6 1 1 6 1 1 6 1 1 6 1 1 6 1 1 6 1 1 6 1 1 6 1 1 6 1 1 6 1 1 6 1 1 6 1 1 6 1 1 6 1 1 6 1 1 6 1 1 6 1 1 6 1 1 6 1 1 6 1 1 6 1 1 6 1 1 6 1 1 6 1 1 6 1 1 6 1 1 6 1 1 6 1 1 6 1 1 6 1 1 6 1 1 6 1 1 6 1 1 6 1 1 6 1 1 6 1 1 6 1 1 6 1 1 6 1 1 6 1 1 6 1 1 6 1 1 6 1 1 6 1 1 6 1 1 6 1 1 6 1 1 6 1 1 6 1 1 6 1 1 6 1 1 6 1 1 6 1 1 6 1 1 6 1 1 6 1 1 6 1 1 6 1 1 6 1 1 6 1 1 6 1 1 6 1 1 6 1 1 6 1 1 6 1 1 6 1 1 6 1 1 6 1 1 6 1 1 6 1 1 6 1 1 6 1 1 6 1 1 6 1 1 6 1 1 6 1 1 6 1 1 6 1 1 6 1 1 6 1 1 6 1 1 6 1 1 6 1 1 6 1 1 6 1 1 6 1 1 6 1 1 6 1 1 6 1 1 6 1 1 6 1 1 6 1 1 6 1 1 6 1 1 6 1 1 6 1 1 6 1 1 6 1 1 6 1 1 6 1 1 6 1 1 6 1 1 6 1 1 6 1 1 6 1 1 6 1 1 6 1 1 6 1 1 6 1 1 6 1 1 6 1 1 6 1 1 6 1 1 6 1 1 6 1 1 6 1 1 6 1 1 6 1 1 6 1 1 6 1 1 6 1 1 6 1 1 6 1 1 6 1 1 6 1 1 6 1 1 6 1 1 6 1 1 6 1 1 6 1 1 6 1 1 6 1 1 6 1 1 6 1 1 6 1 1 6 1 1 6 1 1 6 1 1 6 1 1 6 1 1 6 1 1 6 1 1 6 1 1 6 1 1 6 1 1 6 1 1 6 1 1 6 1 1 6 1 1 6 1 1 6 1 1 6 1 1 6 1 1 6 1 1 6 1 1 6 1 1 6 1 1 6 1 1 6 1 1 6 1 1 6 1 1 6 1 1 6 1 1 6 1 1 6 1 1 6 1 1 6 1 1 6 1 1 6 1 1 6 1 1 6 1 1 6 1 1 6 1 1 6 1 1 6 1 1 6 1 1 6 1 1 6 1 1 6 1 1 6 1 1 6 1 1 6 1 1 6 1 1 6 1 1 6 1 1 6 1 1 6 1 1 6 1 1 6 1 1 6 1 1 6 1 1 6 1 1 6 1 1 6 1 1 6 1 1 6 1 1 6 1 1 6 1 1 6 1 1 6 1 1 6 1 1 6 1 1 6 1 1 6 1 1 6 1 1 6 1 1 6 1 1 6 1 1 6 1 1 6 1 1 6 1 1 6 1 1 6 1 1 6 1 1 6 1 1 6 1 1 6 1 1 6 1 1 6 1 1 6 1 1 6 1 1 6 1 1 6 1 1 6 1 1 6 1 1 6 1 1 6 1 1 6 1 1 6 1 1 6 1 1 6 1 1 6 1 1 6 1 1 6 1 1 6 1 1 6 1 1 6 1 1 6 1 1 6 1 1	14914928 12928 12118	21 35 12 11 16 14 78	1 1 1	1 2 4	5549193876 343814876	0361592117 1117	8 10 10 7	35445 3601 44886 116	54556013886 223886 116	4 1 2 2	1	2152 211 1187 1167	2 9 7 6 2 9 5 5 1 3 1 0 9 3 0 5 4 2 4 5 5 2 4 8 3 1 1 7 3 0 8 3 3 8 2 5	9 7 5 17 7 10 18 9 7	4.611 4.714 4.500 4.394 4.214 4.150 4.377 5.422 5.071 6.642
39	123456789010	51522074677 522492227	1964204950 212311 20	3638860826 2 161	1	1	51512953776 200000000000000000000000000000000000	1 2 5 12 3		4512064776 51524922 2	51511944776 523922 26	1 1 1		2 53 7 7 5 8 8 2 5 16 8 2 5	2 8 5 5 3 2 0 0 3 6 6 5 4 2 1 4 3 3 4 4 4 9 7 5 4 2 3 7 3 2 4 0	2557812211549	5,948 5,300 6,705 6,587 6,286 8,409 5,933 5,236
	112 123 145 167 178 190	248 53128 5310 5310 5428 21	20677 114322 194 114322 194	2 2 4 1 3 7 8 1 3 9 7	-	2 2	24 65 29 31 130 28 408 21	3 7 1 4 3 1	3	2481080 313080 3381	247 318 130 29 388 21	1	1	3 21 3 13 7 6 13 7 5	3 3.0 0 2 9.0 9 2 8.3 3 4 1.8 4 3 0.0 0 3 4.1 4 2 9.1 6 3 2.0 7 3 1.8 5 4 1.0 0	180 406 92 120 120 195 111	7.88 H 5.58 8 7.038 6.666 4.45 B 4.235 5.655 5.113 7.481
	2234567890 234567890	38 12 16 12 12 12 27 20 23	23 33 15 23 44 45 43 44 44 16	15 9 1 6 8 35 7	1 2		38 36 16 22 22 26 20 22	1 1	1	38 36 15 21 22 27 13 27 23	37 36 11 21 22 21 26 19 22	1		1 5 8 1 6 8 3 5 5	36.46 52.00 32.62 34.83 18.75 34.00 31.00 41.80	22 22 22 23 23 23 23 24 24	6.761 10.379 7.675 5.665 5.700 7.217 8.611 10.714
	312 333 34 35 37 38 39 40	37 239 27 113 39 28 31	28 16 24 9 21 33 22 28	97 13 22 62 63			37 22 27 11 23 28 28 31	2		37 23 9 27 11 23 39 29 28	373 927 113 39 28 39 28 31	1	1	76 3226263	37.57 38.33 46.66 51.50 49.00 23.33	234 737 237 295 295 291	7.5607 7.8552 7.6557 8.8550 8.7618 8.7618 8.578 8.785
	41 42 43 44	1 4 8 6 2 2 6	13 8 55 23	1 4 3		.3	12 8 61 26	3		1 4 8 5 9 2 6	12 8 58 26		1	1 3 3	3 9.3 3 4 5.0 0	11 8 45 17	8136 7312 8168 7505

Table 3.-CHARACTERISTICS OF HOUSING FOR CENSUS TRACTS, BY BLOCKS: 1950-Con.

		А	ll dwelling an	units by o	ccupancy		by ec	welling u indition a	ınd	Oc	oupled dwe	lling un	its		ct monthly rent ¹		one-dwelling- structures
Census tract	Block	Total	Owner occupied	Renter occupied	Vacant non- seasonal not dilap., for rent or sale	Other vacant and non- resident	Number reporting	No private bath or dilap.	No running water or dilap.	Total	Persons roor Number reporting		Occupied by non- white	Number reporting	Average monthly rent (dollars)	Number reporting	Average value (dollars)
39	5678901234 444455555	36 30 4 124 241 26 37 28 34	30642 127333266 232266	64 278352B			399 4441 841 841 838 83	1 5		36 30 4 14 24 41 26 37 28 34	350 330 144 241 236 234	1 2	1	54 2673528	4 5.0 0 6 0.0 0 	22442652866 22 1122212	103536 9,936 6,533 8,987 8,636 10160 9,317
	5578901834	45782815555555555555555555555555555555555	3967871318315	61 11 31 11 33 21	1	1.	437 18 18 18 36 15 19 35 16	1	1	4578118555956	427 118 118 155 155 155 155 16	1		4 1 3 1 1 3 2 1	5 7.5 0 6 9.3 3 4 7.66	37 16 37 17 33 186 133 15	9.843 11.362 6.666 9.928 10.370 8.909 9.708 10.287 8.653
	65676690772374	18967878372	16664867359 1922	2 2 1 1 2 2 3		1	1886 286 288 783 72			18966878372 26878372	18965878372 285878372			2 2 1 1 1 2		16 21 26 27 67 35 19	9.518 10.9315 9.5165 9.285 6.800 8.285 7.1660 9.326
	75 76	1 5 9	13	2 1			15 9		i	1 5 9	15 9			1 1		1.3° 8	7.692 8.875
40	1234567890 10	793626516 4341223445	5686541265708	9 117 18 5 9 16 3	2	` 1	6936255051 4341223445	11 7 8 11 17 8 14 12 3	32 1 6 4 6 8 8	5956865061 4541885445	260.6265051 -4341223445	3 3	1 19 22 34 31 17	10 9 16 18 5 9 136 23	35.10 30.33 37.87 21.12 29.60 34.66 82.63 53.43	00015196555 221112222 2222	5.195 5.179 5.179 5.374 5.374 3.1527 3.4684 4.777
	123 123 115 116 118 119 120	21795720520 24795720520	1282709385 1282319385	1413821245	1	1	21325520500 2132411240	3	2	2469555 241052 4105240	24685420509 24120509	1		113 11 19 21 113 15	26.54 24.33 36.45 44.88 28.90 41.46 32.20	9 122 21 33 10 10 21	4,077 5,953 7,585 6,353 6,353 6,353 6,463 6,463 6,163
	21 22 23 24 25 26 27 28 29 20 20 20 20 20 20 20 20 20 20 20 20 20	346057 3796412 42	23 21 6 4 21 30 27 22 19	115 216 99 22 10			32605786411 3786411	1 3 1 1 7	1 5	3 4 3 6 1 0 3 7 3 9 3 6 2 4 2 1 4 2	336 105 37 39 35 24 21 42	3		11 15 1 16 9 6 1 10	31.27 38.06 32.68 33.11 35.00	17 17 8 4 16 24 24 20 19 28	5.44 1 5.26 2 5.26 5 5.36 5 5.72 6 5.72 6 5.97 8 7.82 1
	334 335 336 337 38 39 41	11380 833 841 186 18	10 17 58 19 31 13 50	1605 2539 465	1 1 1 1	1 1	11 22 80 22 21 41 18 67	3 2 1 3	1 2	1138 783 221 40 176 616	11 23 78 23 21 40 17 66 15	1		1 6 1 9 5 2 9 4 16 5	6 9.3 3 3 0.7 3 3 9.6 0 2 7.8 8 3 5.0 0 3 3.1 2 3 4.8 0	10 16 51 17 16 28 13 44 11	10.150 11.656 7.1660 4.435 5.975 5.520 5.927
41	4 5 6 7 8 9 11 13 14 15	911 466622 142142 57	61 23 18 7 18 14 27 37	3 3 3 2 1 8 1 6 2 4 2 7 2 7 3 5	1	3	931 456 858 421 431 77	15 7 6 1 11 32 15	10 1 1 4 1	9315 2312 2314 2142 572	9415 4563142 142541 71	3 1 4 4 1 1 2	6	29 317 14 24 26 34	2 5.9 6 2 7.8 7 6 0.7 8 3 4.8 8 2 5.7 1 3 1.8 3 2 4 7.5 7 3 1.9 6 3 6	56 26 74 43 99 195	3838 5838 5838 5538 553 563 481 54 54 54

Table 3.—CHARACTERISTICS OF HOUSING FOR CENSUS TRACTS, BY BLOCKS: 1950—Con.

	T	T	ll dwelling				All d	welling t	ınits						1950 – C		
			aı	nd tenure	1	<u> </u>	by co	ndition ing facil	and lities	00	cupied dwe		its .	Contra	ict monthly rent ¹	Value' of unit	one-dwelling- structures
Census tract	Block	Total	Owner occupied	Renter occupied	Vacant non- seasonal not dilap., for rent or sale	and non-	Number reporting	No private bath or dilap.	No running water or dilap.	Total	Person roon Number reporting		Occupied by non- white	Number reporting	Average monthly rent (dollars)	Number reporting	Average value (dollars)
41	17 18 19 20 21 22	52 76 79 23	28 34 30 14 3	24 39 48 9	1	2	52 73 77 22	5 3 3 3	1 1 2 3	52 73 78 23	52 71 78 23			24 37 47 9 1	3 3.0 8 3 0.5 6 3 0.5 9 2 9.3 3	18 22 17 12	5.28 H 4.26 H 5.43 S 6.44 1
	23 24 25 26	7 1 3 2 3 1 3 1	31 12 14 14	39 20 17 17		1	67 32 29 29	ន	7	70 32 31 31	70 32 30 30	3		3 36 16 16 16	30.66 25.77 29.12 31.75 42.31	18 10 12 8	4.411 7.650 6.958 6.412
	27899311333 33433	35 51 38 43 47 47 47 36	205 205 202 202 202 203 203 203 203 203 203 203	1538134535 12211535	-	3	347 347 447 446 448 3	7 12 6 1 6 2	1 2 2 1 3	35 48 43 47 47 47 36	33 48 37 43 46 46 29 36	2 3		12 31 18 20 20 13 12 3	3 3.3 3 28 8.1 9 3 4.2 5 3 4.6 5 2 5.3 8 1 7.0 0	137 100 181 1824 2717 26	7.000 4.928 5.080 5.805 4.888 4.220 5.488 4.182 4.380
42	1 2 3 4 5 6 7 8 9	21 22 42 39 22 31 29 62 68	8 1410 86 117 118 40	12 91 19 16 114 11 28 28		1	213284880924839924	3 1 1 5 3	1 1 1 2	Q329471928 2243223266	2032 242 247 270 292 447 3292 664	1		118 217 160 131 116 25	28.72 29.85 37.85 35.53 35.90 35.90 37.22	26 15 10 29 14 130 32	7.666 7.613 8.050 6.288 7.285 5.923 6.600 6.478
	11 12 13 14 15 16 17 18 20	428111154528 953476633	394421 2187 447 553	1 0 48 25 19 26 15 10 17	1 1 1 1 1 1	1 1 2	42 96 49 31 41 73 62 38	4 7 4 2 3 1 2 2	3 2 1	42 97 49 31 40 74 62 32 38	42 96 46 30 37 62 31 38	1 1 1 1	1	8 46 22 19 17 25 12 17 17	28.62 43.90 45.78 35.88 33.36 68.36 37.83 37.83	24 25 8 12 45 46 49 14	4.691 7.375 6.312 7.795 6.795 6.795 6.795 6.795 5.607
	1234567890 2222222222	5 0 4 1 6 6 3 9 4 4 3 2 3 5 7 4 5 6	25 23 26 17 21 27 22 32 429	238933619411 23193619411	1 1	1	4149326540 4335540	6 3 11 6 9 1 1 4 14	6 2 9 3	4 8 1 2 9 3 2 6 6 5 5 4 6 0	471 619 432 432 545 459	1 1 1 4	1 1 7	27 5360 184 199	30.82 31.52 31.30 33.70 36.27 36.87 36.87 37.75 37.75 37.75 37.75	177 147 1014 111 265 19	6.000 6.205 7.928 6.714 7.550 7.214 6.318 6.326 6.080 4.815
43	1 23 4 5 6 7 8	14 40 11 7 25 21	11 35 7 7 25	3 5 4			14 40 11 7 25	1		1 4 4 0 1 1 7 2 5	14 40 11 7 25		1 2 1	2 4 4	4 6.25 4 9.50 3 4.25	10 33 5 7 25	7.230 7.666 81.00 12.857 11.064
1 1 1 1 1 1 1 1 1 1 1 1 1 1 1 1 1 1 1	10	2 4 1 6 9	2 4 1 6 9				2 4 1 6 9			2 4 1 6 9	2 4 1 6 9		1 1		3 4.00	24	10,229 9,250 12,375
	11 12 13 14 15 16 17 18 19 20	25714608 3334608 228733	27 26 26 24 27 25 24 27 27 27 27 27 27 27 27 27 27 27 27 27	3 9 5 7 2 3 3 3 1 0 3	1	1	24 35 31 34 26 28 17 82 3	5 3	1 5 3	246 3313 336 287 287 83	24 35 31 336 20 28 16 81 3	•		3 8 4 7 2 3 3 3 4	1 9.00 4 1.37 4 5.00 4 7.28 6 0.00 4 0.66 4 3.75	20 26 23 21 24 16 24 14 69	6.350 7.134 7.913 8.000 9.937 8.093 9.258 9.692 8.053
	21 22 23	3 1 1 6 1 3 5 2	29 16 24	111			30 16 134	1	1	31 16 135	30 16 135	3	2	2 111	3 0.9 8	27 16 24	8.407 8.412 11.812
	23 24 25 26 29 30 31 32	19 3 9 6 9	18 3 6 5 8 6	1 2 1 1 1 1	1		19 3 9 6 9 7	1		19 3 8 6 9	19 3 8 6 9	1		1 2 1		18 3 6 5 8	10722 12333 7833 6540 4487 4533
	33 34 35 36	1 4 9 4 4 4 4 4 4 4 4 4 4 4 4 4 4 4 4 4	1 1 7 2 3	3 2 2 1		nal nat d	1 4 9 4 4			1 4 9 4 4	1 4 9 4 4			3 2 2 1	3 6.6 6	11 7 2 3	8.818 6.500 6.166

TOLEDO, OHIO

Table 3.—CHARACTERISTICS OF HOUSING FOR CENSUS TRACTS, BY BLOCKS: 1950—Con.

		Al	l dwelling u	inits by oo d tenure	cupancy		by co	velling un ndition a ing facili	nd	Occ	upied dwel	ling un	its		et monthly rent ¹	Value of o	ne-dwelling- ructures
Census tract	Block	Total	Owner occupied	Renter occupied	Vacant non- seasonal not dilap., for rent or sale	Other vacant and non- resident	Number reporting	No private bath or dilap.	No running water or dilap.	Total	Persons room Number reporting	per 1.51 or more	Occupied by non- white	Number reporting	Average monthly rent (dollars)	Number reporting	Average value (dollars)
4 3	3789 339 401 423 445 445	48 186 188 120 120 14	36478128 178128 11864	1 2 1 1		1 2	48 186 188 212 119 118	1	1	48 185 181 212 212 110 114	48588129 1129 1114	1		1 2 1 1		3647812 122754	7.5282 11.96175 11.3557 12.35652 12.3780 12.071
	47 48 49 50	7 27 19 17	7 22 16 14	1 2 3	1	3	7 25 18 17			7 23 18 17	7 20 17 17			1 2		7 22 15 14	9.857 9.545 11.800 10.857
44	1 2 3 4 5 6 7 8	7 3 40 50 27 28 5	7 2 31 41 20 16 3	1 9 7 1 1 2		2 1	73 40 46 27 28 10	1 3 1 1		7 3 40 48 27 27 5	7 3 40 46 27 27 27 5			1 9 5 6 11 1 4	3 6.7 7 3 5.0 0 3 7.5 0 3 4.0 9	7 2 27 37 19 14	6.28 5 6.68 5 5.70 0 5.50 5 5.76 4 4,00 0
,	10	52 32	45 34 29	15 14		4	57 52 32 25	8	s	60 48 32	60 48 32	1		15 13	37.46 40.84 36.66	41 31 26	6,726 7,125 9,000
	1234567890	12755709456 22223233	220374193	3125435353		1	25 25 25 27 30 29 24 34	2	1	27 25 25 27 30 24 34	27 25 25 27 30 24 34 36	2	1	1243343553	4 9 2 5 6 5 0 0 3 6 3 3 4 1 7 5 4 6 6 6 5 4 2 0 4 1 6 6	220264983 22223	8,953 9,978 10,800 10,654 9,076 8,916 8,652 9,035 8,775
	21 223 234 236 236 239 239 239	3 4 3 4 5 5 0 7 9 9 9 9 4 1 5 3 4	329244336681	2 1 4 3 6 4 5 3 1 3	1		332587799 2272994	1	1	3 2 3 3 5 0 7 9 9 9 9 4 15 3 4	340 311 24 307 27 27 29 34	1		2 1 3 2 6 4 4 3 3 2 2 2 2 2 2 2 2 3 2 3 3 3 3 3 3	4 8.3 3 4 5.5 0 3 6 2 5 2 8.7 5 4 0.0 0 4 4.6 0	16	8.890 9.590 9.7959 8.4815 7.3112 7.850
	3123345 3345 3356 3368 3401	2673445 22345 34645 54542	5212221338 222233443	1 5 2 2 3 6 15 1 12 4			267 273 244 344 345 454 42			26 27 23 24 35 34 46 54 45	38 45 54 45		1	4 2 2 3 5 5 9 1 4	5 2.0 0 3 6.6 6 4 5.6 6 5 5.8 6 3 6.8 8 3 8.7 5	20 22 32 27 30 39 43	8.672 9.5521 9.621 8.992 10.092 8.387 9.167 9.861
	443 445 445 447 449 5	4 4 2 9 1 4 1 H 2 2 2 4 2 9 1 0 2 4	33 28 9 16 19 22 29 21	1 1 1 5 2 3 2			43 29 14 17 22 24 29 10	1		4 4 2 9 1 4 1 2 2 4 9 1 2 4 2 9 0 2 4	17 22 24 29 10		1.	10 1 5 2 3 2	4 3 6 0 2 0 0 0 5 1 6 6	26 7 14	10.107 9.865 9.785 9.057 8.965 9.440 9.965 9.388 7.731
4.5	23 44 55 67 78 99	7 8 6 3 4 9 3 9 2 0 4 0 5 1	102 60 22 25 32 16 32 43	2 4 7 4 8		1	157	2 2	3 2 3	5 1 6 0 8 4 9 9 2 0 0 4 0 1 3 6 6 1 5 6 6 1 5 6 6 1 1 1 1 1 1 1 1 1 1	156 77 61 49 39 20 40		1 3	1518 518 364 7 45 7	4 3.1 6 3 7.3 0 3 8.3 ° 6 8.1 ° 3 7.0 0 5 5.0 0 6 0.4 °	7 4 5 4 5 4 5 4 5 7 4 5 7 2 2 2 4 5 5 6 5 6 5 6 5 6 6 6 6 6 6 6 6 6 6 6	23.172 6.837 9,076 9,613 9,866 8,653 10,719
	1 1 2 1 3 4 1 5 1 6 1 7 1 8 0 2 1 2 2	63 51 34 25 28 15	37 41 33 32 21 16 16 13	172 18 18 18 18		1	5 5 5 6 1 4 6 3 4	a		5651	5655 5655 5655 5655 5655 5655 5655 565			169 177 100 128 14	51.85 52.64 44.1 51.0 50.1 55.0	7 3 4 3 5 7 3 1 6 6 1 3 1 8 1 1 0	13.151 13.111 12.03! 13.184 11.046 13.050 14.37!

Table 3.—CHARACTERISTICS OF HOUSING FOR CENSUS TRACTS, BY BLOCKS: 1950—Con.

		A	ll dwelling a	units by o	ccupancy	,	by co	welling u indition ping facil	and	Oc	cupied dwe	lling un	its	Contra	ct monthly rent ^I	Value ² of unit	one-dwellin g - structur e s
Census tract	Block	Total	Owner occupied	Renter occupied	Vacant non- seasonal not dilap., for rent or sale	Other vacant and non- resident	Number reporting	No private bath or dilap.	No running water or dilap.	Total	Persons roor Number reporting		Occupied by non- white	Number reporting	Average monthly rent (dollars)	Number reporting	Average value (dollars)
45	23 24 25	1 5 1 2 2	14	1			15			15 12	15 12			1		13	12.423 12.944
	26 27 28 29	11	11 3	1			114			11	11					11	17.09 0 16.66 6
	30 31 32	1 1 4 1 4 3 0	11 4 14 25	5			11 4 14 27			1 1 4 1 4 3 0	11 14 27			4	102.75	11 3 9 19	16.95 4 10.833 15.333 16.421
	33 34 35	2 8 2 2 3	25 18 3	3 4			2 B 2 1			2 8 2 3	28 22 3			3 4	7 5.0 0 8 2.0 0	21 16	14.59 S
	36 37 38 39 40 41 42	20 16 16 12 3	19 16 14 12 3	1 2			34966237	1 2		20 16 16 12 3	3 20 16 12 3 7			1		3 4 18 16 14 12 3	30.000 131.25 13.000 13.31.2 15.41.6 9.33.3 24.71.4
	4 3 4 4 4 5 4 6 4 7 4 8 4 9	24 14 7 23 21 7	23 14 7 22 8 6	1 1 1 3 1 2			24 14 7 23 21 7		<i>y</i>	2 4 1 4 7 2 3 -2 1 1 2	2 4 1 4 7 2 2 2 1 7 1 2	1		1 10 1 2	65,60	23 14 7 22 8	14891 13964 1392H 14040 14750
	5 0 5 1 5 2	6 37 14	5 31 11	1 6 3			37 14			5 37 14	6 37 14			1 5 3	4 0.6 0 6 5.0 0	8 5 29 9	16.975 16.900 16.948 24.222
	53 54 55 56 57 58 59	7 33 8 18 13 38	5 8 17 13 34	2 6 1 2		3	7 31 8 18 13 37			7 31 8 18 13 36	7 31 8 18 18 12 36			2 5	47.00	22 8 17 13 33	13750 15090 14250 16376 21038 18939
	60 62 65	19 15 21	16 11 20	3 4 1			19 15 21			19 15 21	19 15 20	1		3 4	6 5.0 0 5 5.0 0	1 4 9 20	14125 8857 9233 13325
	667 669 771 773 775	20 17 17 19 17 21 120	1671851195	2 1 2 1 2		1	20 17 17 19 19 17 20 11 20 6			20 17 17 11 19 17 21 110	2077 1171 1197 1105			1 1 2		176 179 175 115 1185	14.705 16.6807 17.000 17.333 17.5466 15.285 17.5994 25.890
	76 77 78	1 1 2 2	11	1			12			12	12					11	25.045
	80 81 82 84 85 86 87	3 9 10 13 9 10	2 9 10 10 7 10 4	1		3 2 1	29 10 13 8 10	1	1	3 9 10 10 7 10	2 9 10 10 7 10					1 9 10 10 6 8 4	19055 19600 19600 19500 20875 12750
	88 91 92 95 96 97 99 100	10 20 30 17 29 21 25 4 4	58 18655 1828 28	5 2 4 2 4		2	800 307 813 82 44	1 1	1	10 20 30 17 29 21 23 44	8 20 30 17 26 21 23 4	1		2 2 4 2 3 3	40.25	56 24 12 22 23 34	12900 11043 11300 10607 9747 9.595 10013 9833 18000
	101 102 103 104 105 106 107	15 7 39 23 51 7	15 6 37 20 49 7	1 2 3 2			15 7 39 22 51	37		15 7 39 23 51	15 7 39 22 51	1		1 2 2 2 2		14 6 37 20 7	9,064 7,666 11,900 12,700 7,000 9,357
	108 109 110	1 1 9 1 0	1 1 8 2	1 8		,	1 1 8 1 0	1		1 1 9 1 0	11 8 10		1	1 8	9 7,5 0	10	8.85 0 8.08 3
	111 112 113	2 4 2 4 2 0	4 18	6			24			2 4	24			6	80.66	4 1 5	15,750 9.566
	114 115 116 117	20 10 25 18	19 10 25 17	1			20 10 25 18			20 10 25 18	20 10 25 17			1		19 10 24 16	9.58 9 9.96 0 11.70 H 10.70 6

Table 3.—CHARACTERISTICS OF HOUSING FOR CENSUS TRACTS, BY BLOCKS: 1950—Con.

	Ta		- CHAR I dwelling 1	200			All dy	velling un	its		upied dwel				et monthly		ne-dwelling- ructures
'			an	d tenure	Vacant		plumb	ing facili	ties		Persons	per					
Census tract	Block	Total	Owner occupied	Renter occupied	non- seasonal not dilap., for rent or sale	and non-	Number reporting	No private bath or dilap.	No running water or dilap.	Total	Number reporting	1.51 or more	Occupied by non- white	Number reporting	Average monthly rent (dollars)	Number reporting	Average value (dollars)
45	118 119 1121 122 123 124 126 128	35 198 766 946	355 1987 66845	1 1		î	35 159 87 669 46			35,98766946	35 18 18 76 66 94 5	1		1		3 15 18 8 7 6 6 8 4	20,000 18,833 19,187 19,185 20,333 21,966 31,250 35,000
	129 130 131 132	4 1 6 13	4 6 13				3 6 13			4 6 13	4 6 13					6 13	29.500 25.083 27.230
46	167890123 113415	1559 1859 1859 3 554	109 99 135 68 185 303	5 6 5 10 13 14 14		1	13 1213 554	2 16 2 8 12 11 2 11	1 11 3 9 6 1 2	1559 1859 2135 1344 24	1559 1559 1859 1359 135444	1 1 2 1 1 1 1 1 1 1 1 1 1 1 1 1 1 1 1 1	1	4 4 5 9 1 3 1 3 1 2 1 0	2 1.0 0 2 6.7 5 1 9.4 0 2 5.8 8 2 2.4 6 2 8.5 3 2 6.1 6 2 4.4 0	879 133 155 145 261	3.812 3.448 5.300 4.769 4.400 3.360 3.735 5.000 4.923 5.363
	16 17 19 20	27 20 6	15 14 3	1 1 6 3 2	1		27 20 6 3	7 6	6 4	26 20 6 3	26 20 6 3		1	11 3 3 2	27.00 28.66 20.00	1 1 1 3 3	4,227 6,061 3,666
	24 26 27 29	1 0 3 21 6	6 2 18 4	3 1 3 2		1	8 20 6	8 6 3	5 2 2	9 3 21 6	9 3 21 6	1		1 3 1	4 5.0 0	1 1 8 4	3.050 5.377 7.625
	32 33 34 35 36 37 38	20 28 40 15 25 27	22	5 1 22 7 4 3 4 5	1	1	20 26 39 14 25 26	1 6 3 4 3	4 1 2 2	20 27 40 14 25 27	20 27 39 14 25 27	1	3	7	1 9.3 3 1 9.0 9 2 5.7 1 1 9.6 6 2 6.0 0 2 7.2 0	12 28 8 22 21	4.066 3.466 4.307 4.162 4.500 4.833 3.944
	39 40 41	22 52	18	4	1		20 51	9	3	22	22 51	1	L 2	9	2 6.2 5 2 0.1 1	. 35	5.411 6.788
	42 43 46	3 1 1 7	13	11	ļ		31 16	4 3	3 3	31 17	31 17	1		104	2 4.2 0 3 9.2 5		6.111 6.681
	47 48 50 51 52 53	1 2 2 1 8 3 4 1 0 3 7 4 0	10 15 28 8	6 2 15			11 17 31 10 37 40	1 1 12	1	18 18 34 10 37	18 33 10 37		1 1	а	28.60	13 25 6	5,400
	556 58 59 60 61 62 63	3 6 5 9 2 4 1 2 3 9 5 0 4	2 3 7 6 1 2 3 7 6 1 7 7 8 9 1 7 9 1 9 1 9 1 9 1 9 1 9 1 9 1 9 1 9	1 2 2 6 3 1 3 6 9 1 5 1 5 2 1 5 2 1 5 2 1 5 2 1 5 2 1 5 2 1 5 2 1 5 2 1 5 2 1 5 2 1 5 2 1 5 2 1 5 2 1 5 2 1 5 2 1 5 2 1 5 2 1 5 2 1 5 2 1 5 2 1 5 2 1 5 2 1 5 2 1 5 2 1 5 2 1 5 2 1 5 2 1 5 2 1 5 2 1 5 2 1 5 2 1 5 2 1 5 2 1 5 2 1 5 2 1 5 2 1 5 2 1 5 2 1 5 2 1 5 2 1 5 2 1 5 2 1 5 2 1 5 2 1 5 2 1 5 2 1 5 2 1 5 2 1 5 2 1 5 2 1 5 2 1 5 2 1 5 2 1 5 2 1 5 2 1 5 2 1 5 2 1 5 2 1 5 2 1 5 2 1 5 2 1 5 2 1 5 2 1 5 2 1 5 2 1 5 2 1 5 2 1 5 2 1 5 2 1 5 2 1 5 2 1 5 2 1 5 2 1 5 2 1 5 2 1 5 2 1 5 2 1 5 2 1 5 2 1 5 2 1 5 2 1 5 2 1 5 2 1 5 2 1 5 2 1 5 2 1 5 2 1 5 2 1 5 2 1 5 2 1 5 2 1 5 2 1 5 2 1 5 2 1 5 2 1 5 2 1 5 2 1 5 2 1 5 2 1 5 2 1 5 2 1 5 2 1 5 2 1 5 2 1 5 2 1 5 2 1 5 2 1 5 2 1 5 2 1 5 2 1 5 2 1 5 2 1 5 2 1 5 2 1 5 2 1 5 2 1 5 2 1 5 2 1 5 2 1 5 2 1 5 2 1 5 2 1 5 2 1 5 2 1 5 2 1 5 2 1 5 2 1 5 2 1 5 2 1 5 2 1 5 2 1 5 2 1 5 2 1 5 2 1 5 2 1 5 2 1 5 2 1 5 2 1 5 2 1 5 2 1 5 2 1 5 2 1 5 2 1 5 2 1 5 2 1 5 2 1 5 2 1 5 2 1 5 2 1 5 2 1 5 2 1 5 2 1 5 2 1 5 2 1 5 2 1 5 2 1 5 2 1 5 2 1 5 2 1 5 2 1 5 2 1 5 2 1 5 2 1 5 2 1 5 2 1 5 2 1 5 2 1 5 2 1 5 2 1 5 2 1 5 2 1 5 2 1 5 2 1 5 2 1 5 2 1 5 2 1 5 2 1 5 2 1 5 2 1 5 2 1 5 2 1 5 2 1 5 2 1 5 2 1 5 2 1 5 2 1 5 2 1 5 2 1 5 2 1 5 2 1 5 2 1 5 2 1 5 2 1 5 2 1 5 2 1 5 2 1 5 2 1 5 2 1 5 2 1 5 2 1 5 2 1 5 2 1 5 2 1 5 2 1 5 2 1 5 2 1 5 2 1 5 2 1 5 2 1 5 2 1 5 2 1 5 2 1 5 2 1 5 2 1 5 2 1 5 2 1 5 2 1 5 2 1 5 2 1 5 2 1 5 2 1 5 2 1 5 2 1 5 2 1 5 2 1 5 2 1 5 2 1 5 2 1 5 2 1 5 2 1 5 2 1 5 2 1 5 2 1 5 2 1 5 2 1 5 2 1 5 2 1 5 2 1 5 2 1 5 2 1 5 2 1 5 2 1 5 2 1 5 2 1 5 2 1 5 2 1 5 2 1 5 2 1 5 2 1 5 2 1 5 2 1 5 2 1 5 2 1 5 2 1 5 2 1 5 2 1 5 2 1 5 2 1 5 2 1 5 2 1 5 2 1 5 2 1 5 2 1 5 2 1 5 2 1 5 2 1 5 2 1 5 2 1 5 2 1 5 2 1 5 2 1 5 2 1 5 2 1 5 2 1 5 2 1 5 2 1 5 2 1 5 2 1 5 2 1 5 2 1 5 2 1 5 2 1 5 2 1 5 2 1 5 2 1 5 2 1 5 2 1 5 2 1 5 2 1 5 2 1 5 2 1 5 2 1 5 2 1 5 2 1 5 2 1 5 2 1 5 2 1 5 2 1 5 2 1 5 2 1 5 2 1 5 2 1 5 2 1 5 2 1 5 2 1 5 2 1 5 2 1 5 2 1 5 2 1 5 2 1 5 2 1 5 2 1 5 2 1 5 2 1 5 2 1 5 2 1 5 2 1 5 2 1 5 2 1 5 2 1 5 2 1 5 2 1 5 2 1 5 2 1 5 2 1 5 2 1 5 2 1 5 2 1 5 2 1 5 2 1 5 2 1 5 2 1 5 2 1 5 2 1 5 2 1 5 2 1 5 2 1			2 4 2 4 1 2 1 3 9 1 5 0	2 8 2 8 1 1 1 6 8 8 9 5 5 1 4 4 1	3 4 1	35 63 94 23 13 43 47 16	68933344	3 3 3 3 7	1 2	1 2 2 6 2 6 6 7 7 1 1 5 3 1 1 1 1 1 1 1 1 1 1 1 1 1 1 1 1	1 8.6 1 0.3 3 2.1 1 9.5 1 9.8 2 7.6 2 3.9	5 2 5 5 5 5 5 5 5 5 5 5 5 5 5 5 5 5 5 5	5.320 3.700 6.205 5.485 6.000
	6 5 6 6 6 7 6 8 6 9 9 7 1 2 7 3 4 4 7 4 4 7 4 4 7 4 4 7 4 4 4 4 7 4 4 4 4 4 4 4 4 4 4 4 4 4 4 4 4 4 4 4 4	3 1 4 4 1 4 3 4 3	7 30 5 32 3 32 5 5 12 1 2 2 3	1 5 1 6 7 1 5 1 6 7 1 5 1 6 7 1 7 1 7 1 7 1 7 1 7 1 7 1 7 1 7 1	5 7 3 7 3 5 4 7	1	1. 34 48 1. 44 1. 44 1. 33 1. 33	4 6 6 5 5 5 5 5 5 5 5 5 5 5 5 5 5 5 5 5	5 5 9 1 4 4	3 6 3 5 4 8 4 1	3 3 4 1 3 5 5 1 4 1 4 1 3 1 4 1 4 1 4 1 4 1 4 1 4 1 4	5 4 3 5 5 4 0 8 4	1	1 1 3 1 3 3 3 5 3 6 3 6 1 1 1 1 1 1 1 1 1 1 1 1 1 1 1 1	29.0 26.7 24.8 25.0 17.7 4 16.7 24.2	0 2 2 3 6 1 2 6 6 1 6 6 1 5 1 6 5 1 6 6 1 7 6 6 1 7 6 6 1 7 6 6 1 7 6 6 1 7 6 6 1 7 6 6 1 7 6 6 1 7 6 6 1 7 6 6 1 7 6 6 1 7 6 7 6	4,863 6,500 4,575 6,000 5,167 7,5941 5,168
	7 5 7 6 7 7 7 8	3 3	3 2 2 1 1 1 1 1 1 1 1 1 1 1 1 1 1 1 1 1	2 2 :	5		1 3	5 2 9 1	e 2	3 3	7 3	7 9	1	5 2	5 23.7 9 24.6	8 1	
47	- 1 - 3	2 3 5	7 9	7 5 4 5	2 4 2	1 2		7 7 8 7	1 3 6 7	5 5 5	7 7	9 7 7 8 7	2 1	1	2 21.5	50	9 5.655 5 5.071 3 3.833 5 2.460

Table 3.—CHARACTERISTICS OF HOUSING FOR CENSUS TRACTS, BY BLOCKS: 1950—Con.

		A	ll dwelling an	units by o	cupancy		by co	velling u ndition a ing facil	ınd	Oe	cupied dwe	lling un	its	Contrac	ct monthly ent ¹	Value ¹ of o unit s	ne-dwelling tructures
Census tract	Block	Total	Owner occupied	Renter occupied	Vacant non- seasonal not dilap., for rent or sale	Other vacant and non- resident	Number reporting	No private bath or dilap.	No running water or dilap.	Total	Persons root Number reporting		Occupied by non- white	Number reporting	Average monthly rent (dollars)	Number reporting	Average value (dollars)
47	7 8 9 10 11 12 13 14 16 17	37 200 100 203 34 27 43	117755999128 342828	26 34 17 14 15 6 18	4	1 1	3 16 20 15 5 20 3 3 4 3 3 4 3 3	2 3 1 2 1 3 3	1 1	3 17 20 50 198 34 27 31	3 16 20 8 50 197 34 27 31	1 2		2324565528 145528	3 0 3 3 2 3 7 5 2 2 1 3 2 9 9 8 2 5 2 0 5 4 0 0 3 5 0 0	11 17 4 30 47 28 18	5.609 6.764 7.250 6.216 4.093 6.490 4.505
	18 26 27 28 29 30 31 36	3 1 21 4 219 25 3 7 6	1 16 1 5 24 2 3 3	2 5 3 208 1 1 3	2	1 1	3 21 211 24 3 6 5	1 1 2 3 2 4	1 3 1 3 4	3 21 4 213 25 3 65 4	3 21 4 211 25 36 54	1 1 1		2 5261152	1 9.6 0 3 2.6 2 2 0.0 0	1 14 13 21 23 33 4	5.28 5 8.50 0 7.0 4 7 5.1 0 0 4.3 3 3 1.3 7 5
	37 38 31 42 43 44 45 47	693 11637 2237 40	49 118 20 20 311 268	2 23636855 152		1	693 114 222 36 31 41 39	1 5 3 4	1 3 2	6931 12637 12037 140	6 9 13 125 23 37 39 40 40	1 1 1		2 23 63 63 68 11	31.66 31.83 45.00 30.50 33.62 31.07 36.81	19 116 17 19 289 22 19	6.750 8.227 5.416 5.429 5.417 4.709 6.247
	8901234590 555556	0103185959 56725434 3	28457779549 253137723 29	28 29 35 10 14 11 13	1	1 2	45502 5518 4348 38	15 16 10 2 5	1 2 1 3 3	501931858458434 37	500 693 518 348 37	1 2 2	·-1	27 29 31 13 10 12 7	2 9.7 7 3 8.0 6 3 4.2 2 3 1.4 0 3 2.2 2 3 6.3 3 2 7.3 3	16 233 111 334 29 24 26	6.618 6.026 5.869 1 0.045 7.806 7.845 6.255 6.000 6.815
	6666667890	1443714927 4443221155	33604850608 1110608	78499543 118		1 1 1	41333714806 556	3 7 1 1	4	4443704916 55	4443704906 55	1		6736944388	3 6.0 0 2 7.2 0 4 7.0 0 5 8.8 8 4 0.2 5 2 7.5 3 4 1.5 0 2 7.8 7	339 339 334 99 168 42	7,341 7,212 7,77 7,644 7,600 7,111 6,18 7,67 6,48
and	71 72 73 74 75 76 77 78 80	6791569194 445448525	37380 3380 3387 3390 3190	9211582704 1111 1112	3	1	46691569093 445443525	3 6 2 3 1 2 1 2	1	4 5 9 1 5 6 9 7 9 4 4 3 4 7 8 5 4 4 3 4 7 8 5 4 4 8 5 4 8 5 4 8 5 4 8 5 4 8 5 4 8 5 4 8 5 4 8 5 4 8 5 4 8 5 4 8 5 4 8 5 4 8 5 4 8 5 4 8 5 4 8 5 4 8 5 4 8 5 4 8 5 5 4 8 5 5 4 8 5 5 5 5	4 4 5 9 0 5 5 9 6 9 3 4 2 5 5 5 5 6 9 3 5 5 5 6 9 3 5 5 6 9 3 5 5 6 9 5 6 9 5 6 9 5 6 9 5 6 9 5 6 9 5 6 9 5 6 9 5 6 9 5 6 9 5 6 9 5 6 9 5 6 9 5 6 9 5 6 9 5 6 9 5 6 9 5 6 9 5 6 9 5 6 9 5 6 9 5 6 9 5 6 9 5 6 9 5 6 9 5 6 9 5 6 9 5 6 9 5 6 9 5 6 9 5 6 9 5 6 9 5 6 9 5 6 9 5 6 9 5 6 9 5 6 9 5 6 9 5 6 9 5 6 9 5 6 9 5 6 9 5 6 9 5 6 9 5 6 9 5 6 9 5 6 9 5 6 9 5 6 9 5 6 9 5 6 9 5 6 9 5 6 9 5 6 9 5 6 9 5 6 9 5 6 9 5 6 9 5 6 9 5 6 9 5 6 9 5 6 9 5 6 9 5 6 9 5 6 9 5 6 9 5 6 9 5 6 9 5 6 9 5 6 9 5 6 9 5 6 9 5 6 9 5 6 9 5 6 9 5 6 9 5 6 9 5 6 9 5 6 9 5 6 9 5 6 9 5 6 9 5 6 9 5 6 9 5 6 9 5 6 9 5 6 9 5 6 9 5 6 9 5 6 9 5 6 9 5 6 9 5 6 9 5 6 9 5 6 9 5 6 9 5 6 9 5 6 9 5 6 9 5 6 9 5 6 9 5 6 9 5 6 9 5 6 9 5 6 9 5 6 9 5 6 9 5 6 9 5 6 9 5 6 9 5 6 9 5 6 9 5 6 9 5 6 9 5 6 9 5 6 9 5 6 9 5 6 9 5 6 9 5 6 9 5 6 9 5 6 9 5 6 9 5 6 9 5 6 9 5 6 9 5 6 9 5 6 9 5 6 9 5 6 9 5 6 9 5 6 9 5 6 9 5 6 9 5 6 9 5 6 9 5 6 9 5 6 9 5 6 9 5 6 9 5 6 9 5 6 9 5 6 9 5 6 9 5 6 9 5 6 9 5 6 9 5 6 9 5 6 9 5 6 9 5 6 9 5 6 9 5 6 9 5 6 9 5 6 9 5 6 9 5 6 9 5 6 9 5 6 9 5 6 9 5 6 9 5 6 9 5 6 9 5 6 9 5 6 9 5 6 9 5 6 9 5 6 9 5 6 9 5 6 9 5 6 9 5 6 9 5 6 9 5 6 9 5 6 9 5 6 9 5 6 9 5 6 9 5 6 9 5 6 9 5 6 9 5 6 9 5 6 9 5 6 9 5 6 9 5 6 9 5 6 9 5 6 9 5 6 9 5 6 9 5 6 9 5 6 9 5 6 9 5 6 9 5 6 9 5 6 9 5 6 9 5 6 9 5 6 9 5 6 9 5 6 9 5 6 9 5 6 9 5 6 9 5 6 9 5 6 9 5 6 9 5 6 9 5 6 9 5 6 9 5 6 9 5 6 9 5 6 9 5 6 9 5 6 9 5 6 9 5 6 9 5 6 9 5 6 9 5 6 9 5 6 9 5 6 9 5 6 9 5 6 9 5 6 9 5 6 9 5 6 9 5 6 9 5 6 9 5 6 9 5 6 9 5 6 9 5 6 9 5 6 9 5 6 9 5 6 9 5 6 9 5 6 9 5 6 9 5 6 9 5 6 9 5 6 9 5 6 9 5 6 9 5 6 9 5 6 9 5 6 9 5 6 9 5 6 9 5 6 9 5 6 9 5 6 9 5 6 9 5 6 9 5 6 9 5 6 9 5 6 9 5 6 9 5 6 9 5 6 9 5 6 9 5 6 9 5 6 9 5 6 9 5 6 9 5 6 9 5 6 9 5 6 9 5 6 9 5 6 9 5 6 9 5 6 9 5 6 9 5 6 9 5 6 9 5 6 9 5 6 9 5 6 9 5 6 9 5 6 9 5 6 9 5 6 9 5 6 9 5 6 9 5 6 9 5 6 9 5 6 9 5 6 9 5 6 9 5 6 9 5 6 9 5 6 9 5 6 9 5 6 9 5 6 9 5 6 9 5 6 9 5 6 9 5 6 9 5 6 9 5 6 9 5 6 9 5 6 9 5 6 9 5 6 9 5 6 9 5 6 9 5 6 9 5 6 9 5 6 9 5 6 9 5 6 9 5 6 9 5 6 9 5 6 9 5 6 9 5 6 9 5 6 9 5 6 9 5 6 9 5 6 9 5 6 9 5 6 9 5 6 9 5 6 9 5 6 9 5 6 9 5 6 9 5 6 9 5 6 9 5	1		9 110 115 12 18 22	3 4.7 7 4 2.8 1 5 1.0 0 3 8.7 3 5 2.8 3 5 9.8 3 4 3.3 3 4 0.5 0	35 23 37 28 34 23 26 19	7.505 7.700 8.400 6.575 7.399 9.065 7.200 7.136 7.000
	812 814 815 8167 8190 91	5835034314 5835034314 18414	220421 121 3884	3288931538 11538	1 1 2	1	53488 1844 1844	2 1 13 4 10 2	1 7 1 5	53224034512412	5322 424 203 123 123 123	2 1 3	6	3139,2931528 11318	3 9.0 6 3 2.9 1 3 3.0 8 3 2.1 0 1 8.0 0 3 4.2 7 3 5.5 3 6 4 7.1 2	14 17 1 7	6.450 7.588 6.714 4.332 6.380 8.770
	99945 9999 9999 9999	36 37 49 31 40 59	5 10 24 20 19 26	375 275 186 134	1 3	1	33670974 3354 3354	16 4 3 2 1 7 9	16 1 1 2	36 37 49 30 37 58 46	3 4 3 6 4 7 3 0 3 6 5 6 4 4	1		95299936 133	2 5.27 4 3.95 4 2.59 4 7.22 3 7.36 3 0.54 3 4.9 7	2 16 17 18 13	7.650 7.500 5.653 5.333
48	12345678	23 36 41 18 45 47	3 6 2 1 8 2 3 2	30 35 37 37 25		2	37715546 2414 4	20 24 7 7	7 4 8	3 36 41 16 45 47	37 41 15 45 47	2 5 2 4 1	3	5 3 1 3 6 8 1 5	3 2.0 0 2 9.1 0 2 3.1 4 3 7.5 2 2 7.2 6	. 3 1 4 2 26	6.333 5.250 5.269

Table 3.—CHARACTERISTICS OF HOUSING FOR CENSUS TRACTS, BY BLOCKS: 1950—Con.

•		A	ll dwelling an	units by od d tenure	cupancy		by co	velling u ndition a ing facili	nd	Occ	cupied dwe	lling un	its		ct monthly rent ¹	Value of o	ne-dwelling- tructures
Census tract	Block	Total	Owner occupied	Renter occupied	Vacant non- seasonal not dilap., for rent or sale	Other vacant and non- resident	Number reporting	No private bath or dilap.	No running water or dilap.	Total	Persons room Number reporting		Occupied by non- white	Number reporting	Average monthly rent (dollars)	Number reporting	Average value (dollars)
4.8	9 10 11 12 13 15 16 17 18	3055 7786 261 263 4158	777249350 193520 10	2 8 8 4 4 7 8 8 8 0 8 5 2 8 5	23	1 2	27377612264157	18 1 4 4	2 1 2	30 15 75 86 21 36 40 13 35	28 17 85 28 28 28 28 33 27	1 1 1	1 1	258478788 44787188	2 9 0 9 2 7 6 0 3 3 3 7 5 4 8 5 7 5 3 8 5 1 2 3 0 6 0 2 0 2 5 3 5 7 2	1 18 17 6 18 13 4	7.1 5 5 3.5 6 6 4.7 7 6 6.1 6 6 5.8 9 6 1 1 4.0 0 0
	20 21 22 23 24 25 26 27 28 29 29 29 29 29 29 29 29 29 29 29 29 29	35328894299 14894299	13 40 14 23 23 40 46	226240552 2356252 2352	3 2 1	1 2	36 49 31 18 47 57 43 41 57	6 4 1 4 3 5 2 9 16	1 1 2	35028580298 14580298 57	359 38 38 44 57 40 429 77	1 1	1	221 4346142 231235	3 4 2 3 3 2 7 9 4 9 4 1 4 8 5 0 4 7 5 2 9 4 7 0 6 3 7 6 1 4 6 8 5 3 8 4 2	9 15 12 15 10 16 15 10	8,077 8,500 10,500 6,708 8,033 8,723 7,718 7,800 8,020
	30 31 33 34 35 36 37 38 39 40	61 57 14 34 25 11 21 39 53	413 144 291 88 1133 23	20 14 5 33 6 10 24 28	2	1 2	5564 5514 52114 11983 55	5 5 1 2 1 4	5 5 1	61 57 134 211 114 237 51	61 57 14 34 24 11 14 19 37	3	1	204 5216919 22	48.50 30.92 40.00 31.66 54.88 38.09 39.68	34 37 14 28 17 64 8 15	6,926 7,078 8,1205 7,625 6,925 8,235 8,233
	4123445 445467 467 4890	425266558103 553765	314 318 318 318 324 227 338	10 11 28 17 30 11 16 23 15	1 1 1	1	435265556893 55556893	4 4 8		41 35 61 35 55 55 37 60 50 50	41 34 61 35 54 38 70 60 53	2		100 21 21 22 12 12 13 13	39.70 39.80 41.2.1 34.48 35.4.48 360.715	248 1266 1161 1167 334 331	6.7396 7.70075 8.3768 9.5163962 7.3394 6.403
	12345789 555555555	452 423 155 163 526	21 18 22 11 32 14	24 24 11 4 7 22 12	2	3	44 41 32 15 16 37 25	9		452 423 156 163 546	44 41 33 15 16 3 54	1 2 2		23 24 9 3 7 20 10	35.30 38.58 47.77 39.00 43.85 30.60 31.20	17 12 16 11 7 3 17	6,735 7,937 7,318 7,666 6,941 8,000
49	1 2 3 4 5 6 7 8 9 10	19 21 57 69 74 15 12 28	11 8 38 33 24 42 13 113 28	8366 366 490 2579		3 1 1 1	19 21 56 69 733 15 16 20 37	2 6 4 5 6 1 2 6	1 2 8	19 214 55 69 78 116 37	191 253 673 815 116 37	1 2		82 114 36 40 40 24 78	39.68 39.68 40.28 40.66 37.67 38.15 38.75 38.75 38.75	957 271 293 110 116	6.7440 5.260 5.792 8.871 7.000 7.392 6.292 5.463 6.184
	1123 1155 1156 1189 120	40 17 39 84 75 46 43 49 40	3 4 2 2 4 5 4 4 0 3 2 4 4 2 4	6 5 1 1 3 4 3 4 3 2 2 9 1 7 1 6 2 0	2 1		39 17 38 83 73 42 48 38	2 5 4 8 2 1 1	1 2	40 17 37 82 74 46 43 49 40	39 17 36 82 74 46 43 49 40	3		4 5 12 33 35 20 8 17 16 19	32.00 27.20 41.41 36.51 33.91 34.50 30.94 33.75 27.84	28 199 326 130 27 207	8.410 6.858 6.710 5.940 5.32 7.750 8.006 6.655 5.350
	123 4 5 6 7 8 9 0	30 26 15 17 21 29 15 10 36	23 16 14 13 18 22 10 8 26	68 1,33 77 52 103	1	2 1	305 157 217 219 150 361	5 6 1 2 1	1 1 1	2945 1129 1295 1138 2062	294561 2951 1062 1082	1		5 8 1 3 2 7 5 2 1 0	2 4.00 3 5.50 4 9.66 3 8.28 3 6.00 5 4.50	216 14 118 127 835	5.871 5.812 11.842 5.863 5.411 7.957 6.156 7.36
	31 32 33 34 35 36 37	5 3 6 2 1 3 9 9 1 7 2 6	35 31 15 30 21 11 20	185 256 97 6		1	52 561 37 38 16 24	1 3	2	53 551 339 37 26	51 56 21 38 38 17 26	1		16 25 6 9 16 6	29.25 32.80 51.66 48.55 34.87 32.33 29.33	28 28 11 24 20 11 17	5.750 6.503 7.118 6.883 5.485 5.485 6.482

Table 3.—CHARACTERISTICS OF HOUSING FOR CENSUS TRACTS, BY BLOCKS: 1950—Con.

	1 T	able 3.	-CHAI	CACTE	312110	S OF				CEMPC	JO I.KA	.C.1.3,	נת דת	LUCKS:		/*** 	
	-	A	ll dwelling ar	units by o	ccupancy		by co	welling u ndition a ing facil	and	Oc	cupied dwe	lling un	its		ct monthly rent ¹	Value ² of o	ne-dwelling- tructures
Census tract	Block	Total	Owner occupied	Renter occupied	Vacant non- seasonal not dilap., for rent or sale	Other vacant and non- resident	Number reporting	No private bath or dilap.	No running water or dilap.	Total	Persons roor Number reporting		Occupied by non- white	Number reporting	Average monthly rent (dollars)	Number reporting	Average value (dollars)
4 9	38 39 40 41 42 43	5 6 28 39 4 4 9	3 9 4 1 2 1 3 5 3 5	17 27 4 5			5 6 5 5 8 9 4 4 9	22 1 3 1	1	5 6 28 3 9 4 4 9	5 6 2 8 3 9 4 4	1		1 52 6 4 5 3	3 6.2 6 3 5.5 0 3 7.5 0 4 9.0 0 4 2.6 6	35 17 35 34 4	7.054 7.600 6.594 5.710 6.000
5 0	1 2 3 4 5 6 7 8 9	21 26 30 20 32 166 38 19	111 216 220 129 139	1 0 5 9 4 1 2 4 7 7		2.	206 309 326 336 338 197	1 1	1	216 320 322 166 337 377	20 20 30 20 32 136 38 17 37	1	2	9593237648	2005 1005 155 155 155 155 155 155 155 155	1994828719 11022129	6.783 7.072 7.368 7.388 5.316 7.746 7.465 7.572
	11 12 13 14 15 16 17 18 19 20	3 4 1 0 2 5 4 6 3 8 6 3 1 9 8	2 9 8 14 37 29 50 16 7	5 12 10 9 8 13 3	1	1	34 10 24 46 35 63 19 8	1 4 2 2 1	1	3 4 10 2 4 4 6 3 7 6 9 8 8	3 4 10 2 4 4 6 3 7 6 3 1 9 8	1		3 1 2 9 8 8 1 3	27.33 37.77 35.12 35.00 32.98 41.66	2 8 8 8 8 8 8 8 8 8 8 8 8 8 8 8 8 8 8 8	6.914 6.125 6.150 7.367 7.243 6.466 6.250 15.825
	22 23 24 25 26 27 28 29 30	15 24 31 27 20 13 4 25	15 226 23 18 12 4 20	22 5 4 22 1 5 1			152 317 203 134 252	5524 513	1 3	15 24 31 27 20 13 4 25	15 24 31 27 20 13 4 25 2	1	1	2 4 3 1 1 1	39.25 46.00 27.20	15 21 24 23 18 10 4	3,706 8,676 6,975 5,478 6,555 4,555 4,416 3,8
5 1	1 2 3 4 6 7 8 9 10 11	7756750 46750 4340 460	6427161227 231423227 2327	1 3 9 6 9 9 5 5 6 3 2		1	765 8547 347 3407 480	11 522 5123	1 1 1 1	77556750 44750 44754245	77556750789 24454245	1		1 3 9 6 8 7 5 1 6 3 1	31.00 34.77 30.837 36.14 43.40 34.93	63 232 338 24 26 211 16	7,916 6,333 6,580 6,894 6,937 6,903 7,0215 6,656
	12 13 14 15 16 17 18 19 20	3 4 1 1 3 0 1 3 3 6 4 9 7 4 7 4 4 4 3 9	18 70 99 15 33 25 34 31	16 10 4 21 15 22 10 8		1	31 13 13 13 13 13 13 13 14 14 14 14 14 14 14 14 14 14 14 14 14	1 3 1 2	1	34 110 130 336 47 44 39	34 110 130 136 47 46 44 39	1	1 8	16 49 49 15 15 219 7	3 4.8 0 3 3.1 1 2 2.0 0 2 7 4.8 0 3 7 6.0 9 3 7 6.0 9 3 9 0.0 9	14 18 18 12 22 17 29 25	5.864 9.0455 6.987 4.258 6.764 6.751 5.900
	22 23 24 25 27 28 29 31	416 244 42333 1685 1994	310 24 321 99 69 74	1 0 5 5 5 4 2 3 1 6 0 9 1 9	1	1	386 244 425 131 633 840 100 92	2 4 5 16 5	1 2 4 2	41 25 24 44 426 1322 852 1023	405 2244 4262 13625 1091	3	13 14 11	96 35 38 33 127 17	31.00 36.33 31.33 25.26 43.52 36.25 41.52	20 17 26 20 74 26 26 63 67	4.710 4.811 6.145 5.853 5.120 6.845 8.846 7.077 6.480
	33 33 33 33 33 33 33 33 33 33 40 41	8926451525 411525	69 76 59 36 23 35 7 4	19 11 21 18 11 384 1	1 1 3	2 1 1 3	85 86 81 534 421 11 4	5 324	1 3	887 804 534 411 15	88 84 78 53 415 11 4	1	n	15 10 17 17 11 377 3	3 3.4 0 4 0.1 0 3 6.3 5 3 7.1 1 4 3.5 6 2 3.3 3	62 58 46 26 26 28 3 14	7.403 6.728 6.7285 7.206 7.553 4.333 6.500
	43 44 45 46 47	18 42 45 7 20	10 20 25 1 17	8 22 19 6 3		1	18 41 43 7 19	1 4 2 1	8	1 8 4 2 4 4 7 20	18 40 44 7 19	1	æ	7 21 18 6 2	3771 2990 2955 3350	9 11 19 16	5,400 5,272 5,273 6,100
5 2	1	. 20	13	7	İ		20	1	*	20	19	1		7	4 5.7 1	13	5 & 0 0

Table 3.—CHARACTERISTICS OF HOUSING FOR CENSUS TRACTS, BY BLOCKS: 1950—Con.

			- CHAR				All dy	velling u ndition a ing facili	nits .nd		upied dwel			Contra	et monthly ent ⁱ		ne-dwelling- ructures
Census tract	Block	Total	Owner occupied	Renter occupied	Vacant non- seasonal not dilap., for rent or sale	and non-	Number reporting	No private bath or dilap.	No running water or dilap.	Total	Persons roon Number reporting		Occupied by non- white	Number reporting	Average monthly rent (dollars)	Number reporting	Average value (dollars)
5 2	23 4 5 6 7	34 31 49	2 24 12 20	2 10 29 29 6			4 34 21 48 6 21	3 1 9	1 7	4 34 24 29 4 22	4 34 21 49 6 21	1		299 296 12	2 4.8 8 3 7.4 4 3 6.0 3 4 0.0 0 3 5.0 8	2 13 9 15	5.08 4 7.35 5 7.0 3 3 5.0 0 0
	90 112 113 115 115 17	22 61 46 64 39 18 12 18	39 25 29 22 11 10 11	21 20 35 16 1 7	1	1	58 45 63 39 18 11 17 21	5 1 5 1 2	1 1	60 45 64 38 18 11 21	58 45 63 38 18 11	1 1 1 2	2 1	16 20 35 15 7	4 0.0 6 3 5.5 0 3 6.2 5 3 5.7 3 3 6.4 2 2 9.1 6	33 20 20 15 29 10 10 25	5.506 6.085 6.385 5.200 4.366 5.090 5.700 5.700
	112216789012334	266 107 248 1231 2297 250 200	255 9500000974119712295	11 1248231223415	1.		3 4 5 1 0 7 4 4 7 2 3 1 2 2 6 6 4 4 9 1 9	1 2 9	2 1	266 0744823097500	266 107447230677500 12500 12500	1 1		1 1 2 3 8 2 3 1 1 3 4 4 1 5	3 5.00 2 9.4 4 5 0.0 0 3 3.3 3 3 0.7 5 3 9.6 0	95 1960 109 175 148 177 12	5.30 2 2 2 0 7 1 1 4 7 7 5 .6 2 0 2 2 0 7 1 1 4 7 7 5 .4 2 4 1 0 5 .4 2 4 1 0 5 .4 2 4 5 .5 5 5 5 5 5 5 5 5 5 6 0 0 0 0 0 0 0 0 0
	35 36 37 38 40 41 42 43 44 45	20 1115 166 189 151 118 14	8 11 2 16 16 18 13 126 13	2 3 1 2 2			91156 159 14118 144			10 15 16 18 19 15 11 28	9 10 5 16 18 19 15 11 27	1		2 3 2 1 2 1	3 3.3 3	7 11 2 16 14 18 12 10 24	6.357 7.700 8.187 7.571 6.288 8.050 6.183 7.130
	44455555555555666666666666666666666666	2 4 1 2 5 2 2 9 5 5 1 1 6 6 7 0 7 0	48 222 234 237 277 270 385 200 277 141 111 654	3 3 3 5 5 5 5 1 1 3 6 6 5 5 1 1 1 7 7 5 1 1 4	1 1 1	1 1 1 2 2	41 248 248 155 266 434 29 55 186 78	1 3 5 8 18 18 2 2	1 2 2 10 5	4122589336359326828551166768	41 248 248 248 248 248 248 248 248 248 248	1 2 1 1 1	1	2 3 5 5 1 3 3 6 5 1 2 1 2 1 5 5 5 1 1 1 1	2 4.66 3 0.40 3 3.00 2 8.23 2 3.16 2 9.30 1 9.00 3 6.20 2 8.00 3 9.00 3 0.00	489 1933 1225 1582 1582 200 165 144 109 62	6.02610 76.714468 76.14468 45.36151 47.1440 45.536151 47.1400 45.536168830 66.1688830
5 3	1 2 3 5 6	3 9 5 0 6 8 2 2 1 3	23 38 52 13	15 11 15 8 3	1	1 1 1	3 9 5 0 6 8 2 2 1 2	3 1 4 3	1 3	38 49 67 21 13	38 49 67 21 13	2	3 7		3 6.4 2 4 9.0 0 4 3.7 5 2 2.6 2 1 4.0 0	37 45 9	6,676 6,694 7,206 5,000 3,777
	10112345678 10112345678 1112345678 111671189012212345678 111671189012222345678	13755912275591101488598994441114688	1762553366419663572266357226663572266635722666357226663572266635722666357226663572266635722666652	61 44 22 23 33 33 26 92 26 92 14 31 18 84 22		3 1	2 3 7 1 2 5 6 5 5 5 9 1 1 9 5 7 3 9 6 5 5 9 9 8 3	9 1 1 1 1 1 3 0 1 3 4	6 4 25 6	2 3	28 40 23 11 14 16		.]	2 3 3 8 2 1 1 9 2 8 1 1 3 6 8 1 1 8 8 8 8 1 1 1 1 1 1 1 1 1 1 1 1	2 5.10 2 1.22 2 0.00 1 8.72 3 2.66 2 5.16 2 7.00 2 3.75	161 223 1225 1225 1335 1375 1357 1357 1268 1168 61	4.899.3087907.3489.359.369.379.379.379.389.379.379.389.389.389.389.389.389.389.389.389.38

Table 3.—CHARACTERISTICS OF HOUSING FOR CENSUS TRACTS, BY BLOCKS: 1950—Con.

		A	ll dwelling an	units by o	ccupancy		by co	welling undition a	ınd	Oce	cupied dwe	lling un	its	Contra	ct monthly rent ¹	Value ¹ of o unit s	ne-dwelling tructures
Census tract	Block	Total	Owner occupied	Renter occupied	Vacant non- seasonal not dilap., for rent or sale	Other vacant and non- resident	Number reporting	No private bath or dilap.	No running water or dilap.	Total	Persons roor Number reporting		Occupied by non- white	Number reporting	Average monthly rent (dollars)	Number reporting	Average value (dollars)
5 3	35 37 38	6 10 24	3 7 19	3 3 5			6 10 22	1 3 3	1 3 1	6 1 0 2 4	6 10 23	2 2	5 2	3 3 3	51.66 31.66 16.66	2 6 17	4.016 4.552
5 4	1 2 3	26 7 5	22 6 4	4 1 1			26 7 5			2 6 7 5	26 7 5			4 1 1	3 2.5 0	20 6 3	6.050 5.900 5.100
	4 5 6 7 8 9	30 36 41 81 59	22759 239 283	8 9 15 39 31	1	3 1	30 36 40 79 54 13	4 2 8 1 1	1	30 36 40 78 59	30 36 40 78 55	1 1	-	7 8 15 36 30 7	3 9.1 4 3 1.2 5 2 9.3 3 3 4.5 5 3 7.7 0 4 3.5 7	17 23 20 28 15	4.38 F 5.56 S 5.52 C 5.92 F 5,73 C
	123 145 1567 1890 201	29247893985 5385	1275617 1225327 12449	1759 1217 2217 2333 26		1 2 1	25922792774 36537	2 3 4 2 4 2 3 9	1 4 1 2	29 647 47 43 65 77 5 75	291 6442 7488 516 5375	2		132 137 1186 1111 233 126	3 0.9 3 2 9.8 4 3 9.4 1 3 2.7 2 3 1.1 2 3 2.4 5 3 4.8 0 3 6.3 1 3 1.3 0 3 8.0 3	8 16 26 26 24 27 17 17 39	6,500 6,530 6,30 6,30 6,30 6,30 6,30 6,30 6,30 6,
	2345678901 22222331	841120 851450 850 850 850 850 850 850 850 850 850 8	3642605515 63311333333	20 15 26 20 13 20 13 19 27	1	1 1 1	87112. 87112. 447303	3 1 7 3 4 3 1	131 22 231	850012008202 4548202	8000000 800000 4007000 400700	1 1		20 123 24 117 185	33.75 30.78 31.47 31.88 33.79 20.10 33.81 27.57 33.22 40.40	525 255 107 321 228 28	5.5 3 0 6,3 2 0 8.1 5 5 0 5.2 1 5 5 5.7 1 2 3 5.4 3 5 5.5 4 6
	2345678901 33333333344	9242970575 454432423	2549457690 252521512	7903523985			9032940554 454432423	1 1 3 3 5 1	1 1 1	9242970575 443724575	9142970575 447247335	1		7 187 122 122 137 8 13	31.85 37.88 31.94 45.50 36.75 25.00 23.37 33.30	17 23 44 55 55 15 17 14	5.470 5.390 6.3120 4,673 7.117 6.89
	433 445 445 447 449 50	17 30 35 19 55 70 28 124	6085536 225346 1	110640532 120512	1	1	170559477 24	3 1 5 4 1	1 4 2 1	17 334 19 55 68 24	17 30 34 19 54 67 27	2	1	1 1 5 4 2 0 2 5 1 2 1 2	23.72 35.11 27.00 36.75 29.90 34.68 37.00	14 20 13 29 35 11	7.375 5.675 5.307 5.751 5.657 6.775
5 5	1234567	16 9 7 81 8 25	8 9 4 5 6 2 2	6 3 17 2	1	8	15 8 6 77 23	4 1 1 1.4	7	1 4 9 7 7 3 8 2 4	14 9 7 71 8 23	1	1 1	3 2 14 2	2 5.6 6	6 8 4 53 5 15	5,25,0 6,00,0 6,37,5 6,53,9 6,70,0 6,14,6
	8 9 10	7° 2 4	6 4			1	3 2	1	1	6	6 4					3	7,333
	1123 1156 1167 1190	1 5 6 18 10 4 13 75	5 5 14 9 3 10 3 50 3	1 1 1 3 20		5	5 6 1 9 3 1 0 2 3 6 3	1 1 1	1	5 6 18 10 4 13 70 3	5 6 1 8 9 4 1 1 7 2	1		1 3 1 2 2 20	2 8.3 3 3 9.0 5	3 5 11 5 3 8 8 2 41 3	6.1.6.6 5.400 6.909 7.400 3.1.63 5.839 2.500
	212345567890	5 4 7 4 5 9 6 8 9 7	4474585856	1 1 1			4373475697	æ	and the state of t	5474596897	4474595897	1		1 1 1 4	1925	3474583856	3,000 3,857 4,857 5,360 5,300 4,000 4,000 5,00

Table 3.—CHARACTERISTICS OF HOUSING FOR CENSUS TRACTS, BY BLOCKS: 1950—Con.

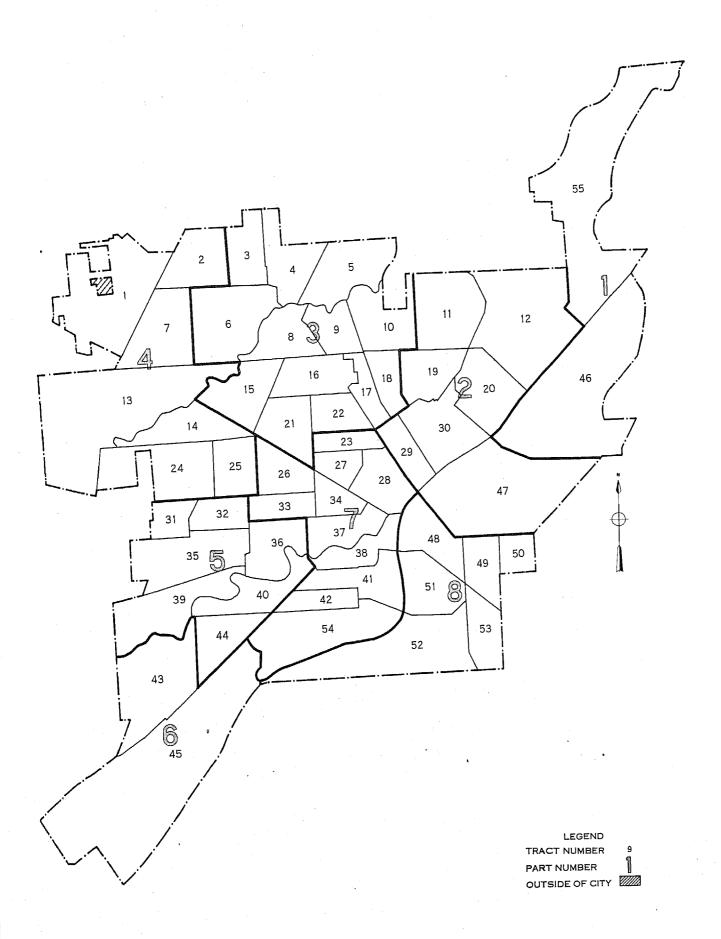
		A		units by or id tenure	cupancy		All dy by co	welling undition a	nits ind ities	Oc	upled dwe	lling un	its		ct monthly		ne-dwelling- tructures
Census	Block				Vacant non-	Other		No.	No		Persons	per n			Average		A
tract	- :	Total	Owner occupied	Renter occupied	seasonal not dilap., for rent or sale	and non-	Number reporting	private bath or dilap.	running water or dilap.	Total	Number reporting	1.51 or more	Occupied by non- white	Number reporting	monthly rent (dollars)	Number reporting	Average value (dollars)
5 5	33345678990 341	22 9 3 9 1 1 7 5 3 1 4	228 188 129 198 720 111	3411833 23513		2 2	109360053 12609153 14	2 1 9 12 1	1 8 9	252 2937 1271 1955 114	229 1212 1212 14	1		2511630513 2513	27.56 21.50 45.00 40.05 25.60	21 17 81 14 73 10 10 8	6.19177 6.19177 5.5.524 8.8446 6.4888 5.875
	445679018 5518	3 R 4 6 6 1 3 4 9 2 3	26 3 6 13 4 4	1 2 1			4 38 4 6 13 4 9	1	-1	4 38 4 6 13 4 9	38 4 6 13 4 9			1 12 1	3 6.5 0 3 2.0 0	3 23 3 6 13 4 3	6.066 7.434 13.000 8.466 8.769 10.175 8.333
	534 555 557 559 661 662	5 1 3 7 4 2 9 7 7	5 3 7 4 7 6 6	1 1		2	3 7 4 7 6 7			5 3 7 4 7 7	5 3 7 4 7 7			1 1		5 37 4 7667	9.000 12.166 9.500 12.625 10.971 11.500 18.766 11.214
	634 665 667 667 669 771 773	85 247 59 101 415	7811587552	1736 13663			85 37 59 1111 45	1 2 1 5	1 1 2 1	85 4 7 5 9 0 1 1 1 1 5	85 247 59 101 1415	1 1 1 3	1	7 3 5 1 3 4 6 3	5 2.0 0 4 8.3 3 4 4.0 0 1 8.6 6 2 8.0 0 2 8.0 0 3 5.0 0	6411557542 3	6.583 7.500 10.100 9.400 5.660 4.100 4.200 5.000
	745 776 778 812 813 814	53 159 1660 228 235	38593 117 117 27 21	2 4 2 3 3 2 1 4		1 1 1	1 5 9 6 6 6 0 2 2 8 5 5 5 5 5 5 5 5 5 5 5 5 5 5 5 5 5	1	1	525 159 1560 1201 225	52595 1595 1160185	1		2 4 2 1 2 1 1 4	3 2.7 5 6 8.7 5	3758 11279 11958	552800 1116728 116978 64825 10873 10873
	85 87 88 89 991 993 94	13 21 35 11 18 13 10 16	10 19 19 18 13 9 15	3 4 2 3 2 1		1	13 20 34 11 18 13 79 16	1113	1 1 3	139 234 118 137 9	139 231 314 118 137 9			34 H 20 2 1 1	52.56 27.50	6 4 19 29 17 13 6 9	10.550 8.000 9.026 8.655 7.888 9.858 13.538 12.333 10.192
	95 96 97 98 99	3 0 1 0 5 2 3 3	29 10 5	7			30 10 4	,1	1	30 10 5	30 10 4	1		6	57.50	2 8 1 0 3	9.171 9.940 7.000 9.940
	100 101 102 103 104	35 12 21 5 14	33 9 20 4 13	2 3 1 1 1		-	35 12 21 5 14	1 2	1 2	35 12 21 5 14	35 12 20 5	1		1 1	4 0.0 0	32 8 19 4 12	10.171 8.000 9.394 9.000 9.166
	105 106 107 108 109 110 111 112 113	4 2 3 3 1 8 9 6 1 2 1 4	4 25 25 195 2	1 5 2 1			30 17 9 6	3 1 1	3	4 22 30 18 9 6	4 22 30 18 9 6	2.		1 3	4 0.0 0	4 20 24 15 9 4	6,925 7,700 7,658 12,300 10,944 12,350
	116 117 118 120 121 122 123	10 4 3 5 8 11 16	8 4 3 3 5 11 16	4	2	2 1	8 4 3 4 8 11 16			8 4 3 3 5 1 1 1 6	7 4 3 3 5 11 16					8 4 3 3 5 1 1 6	9.85 0 8.27 5 15.00 0 8.56 6 8.74 0 9.64 5 9.85 6

Table 3.—CHARACTERISTICS OF HOUSING FOR CENSUS TRACTS, BY BLOCKS: 1950—Con.

		A		units by o	ecupancy		by co	welling u ndition a ing facil	ind	Oc	cupied dwe	ling un	its		et monthly rent ¹	Value ² of c unit s	ne-dwelling- tructures
Census tract	Block				Vacant	Other vacant		No	No running		Persons roon		Occupied		Average		Average
		Total	Owner occupied	Renter occupied	seasonal not dilap., for rent or sale	and	Number reporting	private bath or dilap.	water or dilap.	Total	Number reporting	1.51 or more	by non- white	Number reporting	monthly rent (dollars)	Number reporting	Average value (dollars)
5 5	124 125 126 127 128 129 130	13 14 18 23 28 47	. 12 14 17 16 24 39	1 6 4	1	1	13 14 18 22 28	3 2 2	3	1 2 1 4 1 8 2 2 2 8 4 6	12 3 14 18 22 28 46	1	ŝ	1 6 4 5	5 0.3 3 2 8.0 0 4 0.0 0	12 11 17 12 23	6.983 8.333 9.145 9.452 9.708 8.456 7.882
	131 132 133	3 6 5	3 3 5	3			3 4 5			3 6 5	3 6 5			2		33	10,900 13,600
	134	13 17	11 16	2			12 17			13 17	13 17		·	2		10 16	7,900 11,093
	136 137 138 139 140 141 142 143	3 1 8 3 6 20 18 6	20 7 3 5 19 13	1 1 1 1 3	1 1	1	22 7 3 6 20 16	2	1	31 8 3 6 20 16	22 7 3 6 20 15			6 1 1 2 1	23.83	16 6 3 4 17 10 4	10.625 12.6333 11.125 957 11.620
	144 146 147	6 12 4	3 2	1 2 2			5 9 4	1		6 12 4	5 11 4	1		3 11 2	3 4.0 0 3 3.4 5	1 2	
	148 149 150 151	24 6 7 28	23	1 6 5 2 3	1	1	23 6 7 26	1 13	1	2 4 6 6 2 7	23 6 6 26	1 1	1 1 2	5 6 22	32.60 23.50 21.09	30	7.120

¹For renter - occupied dwelling units and vacant nonseasonal not dilapidated units, for rent.
²For owner - occupied dwelling units and vacant nonseasonal not dilapidated units, for sale only.

PO 205



TOLEDO, OHIO. BY CENSUS TRACTS AND BLOCKS: 1950 PART 2 OF 8 PARTS

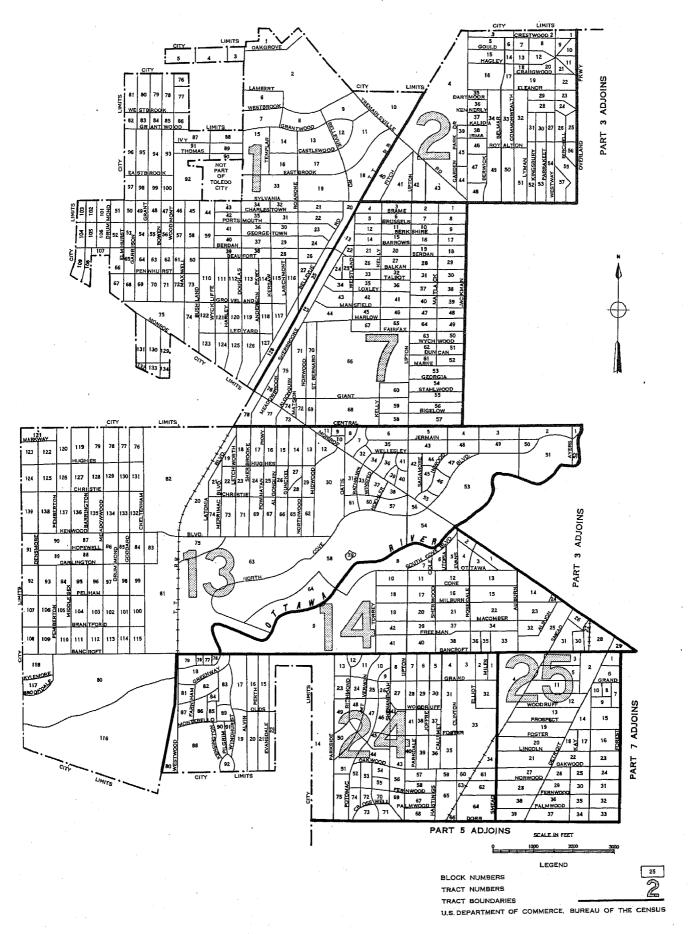


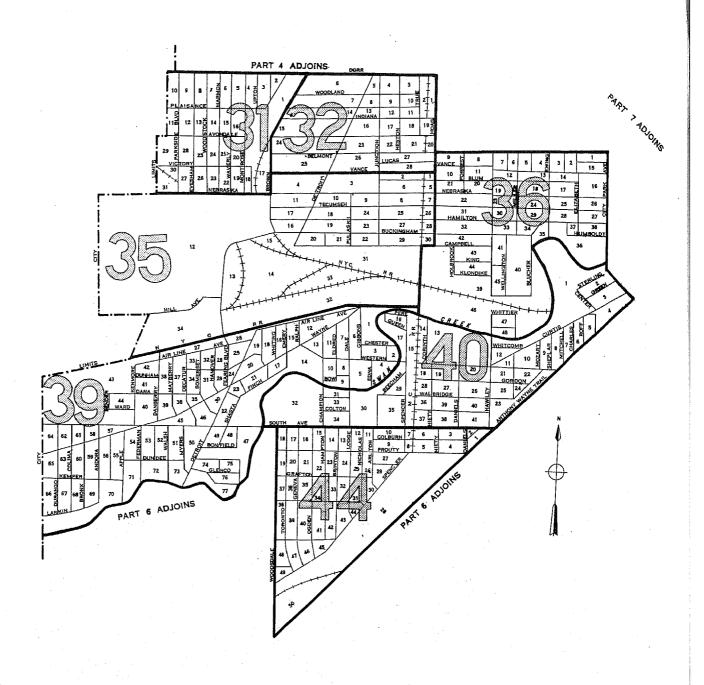
TOLEDO, OHIO, BY CENSUS TRACTS AND BLOCKS: 1950 PART 3 OF 8 PARTS




U.S. DEPARTMENT OF COMMERCE, BUREAU OF THE CENSUS

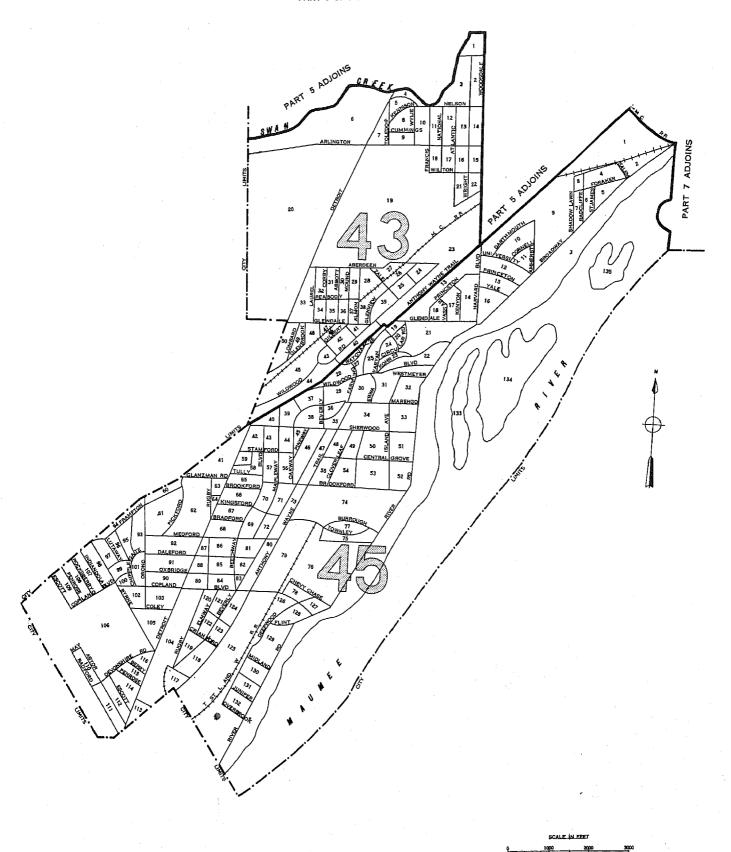
TOLEDO, OHIO, BY CENSUS TRACTS AND BLOCKS: 1950 PART 4 OF 8 PARTS








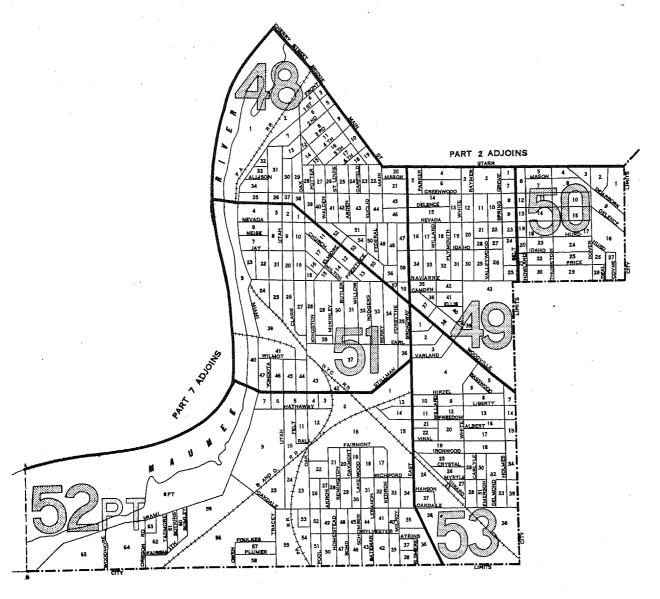
TOLEDO, OHIO. BY CENSUS TRACTS AND BLOCKS: 1950 PART 6 OF 8 PARTS




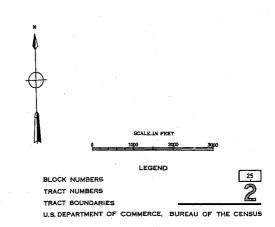


U.S. DEPARTMENT OF COMMERCE, BUREAU OF THE CENSUS

TOLEDO, OHIO, BY CENSUS TRACTS AND BLOCKS: 1950 PART 8 OF 8 PARTS








1950 UNITED STATES CENSUS OF HOUSING

U. S. DEPARTMENT OF COMMERCE - BUREAU OF THE CENSUS



TOPEKA, KANS.

BLOCK STATISTICS

U. S. CENSUS OF HOUSING: 1950

Volume

- I General Characteristics
- II Nonfarm Housing Characteristics
- III Farm Housing Characteristics
- IV Residential Financing
- V Block Statistics
 - Housing statistics for census tracts are to be included in the Population reports on census tracts.

U. S. CENSUS OF POPULATION: 1950

Volume

- I Number of Inhabitants
- II Characteristics of the Population

Succeeding volumes will cover the following subjects:

Census Tracts, Nativity and Parentage, Nonwhite Population by Race, Persons of Spanish Surname, Institutional Population, Differential Fertility, Labor Force Characteristics, Occupation, Industry, Income, Internal Migration, Education, Characteristics of Families and Households.

UNITED STATES CENSUS of HOUSING: 1950
U.S. DEPARTMENT OF COMMERCE
CHARLES SAWYER, Secretary

BUREAU OF THE CENSUS
ROY V. PEEL, Director



BLOCK STATISTICS

TOPEKA KANSAS

Prepared under the supervision of Howard G. Brunsman, Chief Population and Housing Division

1950 HOUSING CENSUS REPORT VOLUME V, PART 195

UNITED STATES GOVERNMENT PRINTING OFFICE 1951

BLOCKS · WARDS



BUREAU OF THE CENSUS

ROY V. PEEL, Director

A. Ross Eckler, Deputy Director
Howard C. Grieves, Assistant Director
Conrad Taeuber, Assistant Director
Morris H. Hansen, Assistant Director for Statistical Standards
Robert Y. Phillips, Assistant Director for Operations
Calvert L. Dedrick, Coordinator, International Statistics
Frank R. Wilson, Information Assistant to the Director

Population and Housing Division-

HOWARD G. BRUNSMAN, Chief WAYNE F. DAUGHERTY, Assistant Chief for Housing ROBERT B. VOIGHT, Assistant Chief for Operations HENRY S. SHRYOCK, Jr., Assistant Chief for Population EDWIN D. GOLDFIELD, Program Coordinator

Quality and Equipment Statistics—Robert C. Hamer, Chief Inventory Statistics—Carl A. S. Coan, Chief
Developmental Programs—J. Hugh Rose, Chief
Residential Financing—Junia H. Honnold, Chief
Territories and Possessions—Joel Williams, Chief
Statistical Sampling—Joseph Steinberg, Chief
Statistical Procedure—Morton A. Meyer, Chief
Processing Operations—Milton D. Lieberman, Chief

Administrative Service Division—Walter L. Kehres, Chief Agriculture Division—Ray Hurley, Chief Budget Officer—Charles H. Alexander Business Division—Harvey Kailin, Acting Chief Field Division—Lowell T. Galt, Chief Foreign Trade Division—J. Edward Ely, Chief Geography Division—Clarence E. Batschelet, Chief Governments Division—Allen D. Manvel, Chief Industry Division—Maxwell R. Conklin, Chief Machine Tabulation Division—C. F. Van Aken, Chief Personnel Division—Helen D. Almon, Chief

SUGGESTED IDENTIFICATION

U. S. Bureau of the Census. U. S. Census of Housing: 1950. Vol. V, Block Statistics, Part 195.
U. S. Government Printing Office, Washington, D. C., 1951.

For sale by the Superintendent of Documents, U. S. Government Printing Office, Washington 25, D. C., or any of the Field Offices of the Department of Commerce - Price 20 cents

PREFACE

This report presents statistics on characteristics of dwelling units by blocks for the city. The tabulations are based on data from the 1950 Census of Housing, taken as of April 1, 1950. Authorization for the 1950 Census of Housing as part of the Seventeenth Decennial Census was provided by the Housing Act of 1949, approved July 15, 1949.

The major portion of the information compiled from the 1950 Census of Housing appears in Volume I, General Characteristics; Volume II, Nonfarm Housing Characteristics; Volume IV, Residential Financing; and Volume V, Block Statistics. Volume V consists of separate reports, issued as bulletins for each of the 209 cities which in 1940 or in a subsequent census had a population of 50,000 or more. These reports will not be bound into a single publication.

The subjects covered in both the 1950 and 1940 reports on characteristics of dwelling units by blocks are substantially similar.

This report was prepared under the direction of Howard G. Brunsman, Chief, Population and Housing Division, and Wayne F. Daugherty, Assistant Chief for Housing. Robert C. Hamer, Chief, Quality and Equipment Statistics Section, was in charge of coordinating the content and the format of the report with assistance from Carl A. S. Coan, Chief, Inventory Statistics Section; Floyd D. McNaughton, Chief, Equipment and Facilities Unit; Beulah Washabaugh, Chief, Tenure and Vacancy Unit; and Walter A. Hines. The compilation of the statistics was under the supervision of Robert B. Voight, Assistant Chief for Operations.

The collection of the information on which these statistics are based was under the supervision of Lowell T. Galt, Chief, Field Division. The geographic work, including the assignment of all block numbers and the preparation of maps, was under the supervision of Clarence E. Batschelet, Chief, Geography Division. The data were tabulated under the supervision of C. F. Van Aken, Chief, Machine Tabulation Division.

November 1951.

TOPEKA, KANS.

CONTENTS

INTRODUCTION

	Page		Page
General	1	Definitions and explanations—Continued	
Related reports	1	Persons per room	2
Use of data		Color of occupants	
Comparability with 1940 Housing Census data	1	Contract monthly rent	
Definitions and explanations	1	Value of one-dwelling-unit structures	
Dwelling unit	1	Number reporting	
Occupancy and tenure			
Condition and plumbing facilities	2 [Block identification	4
	TAB	LES	
			Page
Table 1.—Characteristics of housing for the city: 1950			
Table 2.—Characteristics of housing by wards: 1950			3
Table 3.—Characteristics of housing for wards, by blocks: 1950			

Map of city, by blocks, appears following last page of tables.

VΙ

BLOCK STATISTICS

INTRODUCTION

GENERAL

Volume V of the Reports on Housing consists of a separate report for each of the 209 cities which in 1940, or in a subsequent census prior to 1950, had a population of 50,000 or more. Each report presents for the city, by blocks, tabulations for a limited number of subjects obtained in the Census of Housing. The subjects in these reports are similar to those in the block statistics supplements to Volume I of the reports of the 1940 Census of Housing. The subjects in this report present the number of dwelling units classified by occupancy and tenure, condition and plumbing facilities, persons per room, color of occupants, average contract monthly rent of renter-occupied and selected vacant units, and the average value of one-dwelling-unit owner-occupied and selected vacant structures. In table 1, the statistics for these subjects are summarized for the city. Table 2 contains the statistics for wards; these are the only statistics for wards that will be published from the 1950 Census of Housing. In table 3, the data are presented by blocks within wards and block areas. Maps identifying the location of each block and the ward boundaries are a part of this report.

Related reports.—Related statistics for this city are contained in the Reports on Housing, Volume I, General Characteristics; and in the Reports on Population, Volume I, Number of Inhabitants, and Volume II, Characteristics of the Population.

The Reports on Housing for each State in Volume I present data on the characteristics of dwelling units for the State by residence (urban, rural nonfarm, and rural farm), for standard metropolitan areas, urbanized areas, counties, for urban places, places of 1,000 to 2,500 inhabitants, and rural-nonfarm and rural-farm dwelling units for each county. Each report includes the following subjects: occupancy, tenure, race of occupants, type of structure, year built, condition and plumbing facilities, water supply, tollet and bathing facilities, number of rooms, number of persons, persons per room, electric lighting, heating equipment, heating and cooking fuels, refrigeration equipment, kitchen sink, radio, television, and, for nonfarm units, the contract monthly rent, gross monthly rent, and value of one-dwelling-unit structures.

Volume I of the Reports on Population shows the 1950 population of each county and of each minor civil division within the county. It also contains figures for each incorporated place, for each unincorporated place with 1,000 or more inhabitants, and for incorporated places of 5,000 or more by wards. A special series of tables presents data for each urbanized area giving the incorporated places and portions of minor civil divisions within it.

Volume II of the 1950 Population Reports contains statistics on the general characteristics of the population. Chapter A of this volume repeats the figures on number of inhabitants as shown in Volume I; Chapter B presents demographic, economic, and social characteristics of the population; and Chapter C gives more detailed cross-classifications for States and large cities and standard metropolitan areas.

Use of data.—The tabulation of housing characteristics for areas as small as city blocks provides descriptive material of considerable value for technical studies of housing in the city. The statistics will be useful in compiling totals for special types of areas that may be defined to meet the requirements of individual investigators. Users of the data should bear in mind that in

practically all cases the data for a given block represent the work of only one enumerator. Consequently, housing characteristics for blocks are subject to a wider margin of error than is to be expected in the figures for tracts or wards which represent returns made by a number of enumerators. Misinterpretation of instructions by one enumerator may cause a significant bias in the statistics for a block even though it may have a negligible effect upon the figures for larger areas. For example, the enumeration of "condition" depended to a considerable extent upon the judgment of the individual enumerator. Also, failure to indicate the correct block number for a significant number of dwelling units may introduce errors into the block data.

Comparability with 1940 Housing Census data.—In the 1940 Census of Housing, reports entitled "Block Statistics" were issued as supplements to the first series of Housing bulletins. These supplements consisted of separate reports for each of the 191 cities which had 50,000 inhabitants or more in 1930.

In the 1950 reports, the block numbers used are different, in most cases, from those used in the 1940 reports. Therefore, to compare 1940 and 1950 data for a given block, it is necessary to locate the block on the maps to obtain the corresponding 1940 and 1950 block numbers.

The subjects in both the 1940 and 1950 reports are substantially similar. However, data on number of structures, year built, and mortgage status have been omitted from the 1950 report. Furthermore, in the 1940 reports average contract or estimated monthly rent was reported for all dwelling units while in 1950 average contract monthly rent is reported for some, and average value for other, dwelling units.

DEFINITIONS AND EXPLANATIONS

More detailed and complete definitions are presented in Volume I of the Housing Reports.

Dwelling unit.—In general, a dwelling unit is a group of rooms or a single room, occupied or intended for occupancy as separate living quarters, by a family or other group of persons living together or by a person living alone.

A group of rooms, occupied or intended for occupancy as separate living quarters, is a dwelling unit if it has separate cooking equipment or a separate entrance. A single room, occupied or intended for occupancy as separate living quarters, is a dwelling unit if it has separate cooking equipment or if it constitutes the only living quarters in the structure. Also, each apartment in a regular apartment house is a dwelling unit even though it may not have separate cooking equipment. Excluded from the dwelling unit count are large rooming houses, institutions, dormitories, and transient hotels and tourist courts.

In the 1940 Census, a dwelling unit was defined as the living quarters occupied or intended for occupancy by one household. A household consisted of a family or other group of persons living together with common housekeeping arrangements, or a person living entirely alone. However, the enumerator was not explicitly instructed to define rooms as dwelling units on the basis of cooking equipment or separate entrance.

The number of dwelling units in the 1950 Census may be regarded as comparable with the number of dwelling units in the 1940 Census. Some living quarters may have been classified as separate dwelling units in the one census and not in the other. Further, in the 1950 Census, living quarters with five or more

lodgers were not tabulated as dwelling units; generally, such quarters were included in the 1940 dwelling unit count. However, the net effect of these changes is probably small.

Occupancy and tenure.—Dwelling units are classified by occupancy and tenure into four groups: owner-occupied; renter-occupied; vacant nonseasonal not dilapidated, for rent or sale; and other vacant and nonresident. A dwelling unit is classified as owner-occupied if it was owned wholly or in part by the head of the household or by some related member of his family living in the dwelling unit. All other occupied units are classified as renter-occupied whether or not cash rent was actually paid for living quarters. Rent-free units and living accommodations received in payment for services performed are thus included with the renter-occupied units.

A dwelling unit is considered vacant if no persons are living in it at the time of enumeration. New units not yet occupied were enumerated as vacant dwelling units if construction had proceeded to the extent that all the exterior windows and doors were installed and final usable floors were in place. The classification "Vacant nonseasonal not dilapidated, for rent or sale" is descriptive of the vacant dwelling units reported in this classification. "Other vacant and nonresident" units include all dilapidated and seasonal vacant units as well as the not dilapidated units which were not for rent or sale.

Because of changes in enumeration procedures, the counts of total vacant units in 1940 and 1950 are not strictly comparable. In 1940, vacant units were enumerated if they were habitable; units uninhabitable and beyond repair were excluded from the enumeration. In 1950, units were included regardless of condition if they were intended for occupancy as living quarters. Therefore, no comparison should be made between the data on "vacant nonseasonal not dilapidated, for rent or sale" units from the 1950 Census and data in the 1940 Census reports.

In both censuses, dwelling units occupied entirely by nonresidents were included with vacant units not for rent or sale. Trailers, tents, houseboats, and railroad cars which were vacant were excluded from the dwelling unit inventory in both 1950 and 1940.

Condition and plumbing facilities.—Data on condition of a dwelling unit are shown in combination with data for selected plumbing facilities and are, therefore, limited to units for which both condition and plumbing facilities are reported. Plumbing facilities include water supply, toilet facilities, and bathing facilities.

The category "with private bath" includes those dwelling units reported with both a flush toilet and a bathtub or shower inside the structure for the exclusive use of the occupants of the unit. The category "no private bath" includes those dwelling units not having private flush toilet or not having private bathing facilities. The "no running water" category includes units with only piped running water outside the structure or with only other sources such as a hand pump.

A dwelling unit is "dilapidated" when it is run-down or neglected, or is of inadequate original construction, so that it does not provide adequate shelter or protection against the elements or it endangers the safety of the occupants.

Persons per room.—The number of persons per room has been computed for each occupied dwelling unit by dividing the number of persons in the dwelling unit by the number of rooms in the dwelling unit. All persons enumerated in the Population Census as members of the household (including lodgers, servants, and other nonrelated persons) are counted in determining the number of persons that occupy the dwelling unit. The number of rooms in the dwelling unit includes all rooms available for living quarters throughout the year. Not counted as rooms are bathrooms, closets, pantries, halls, screened porches, and unfinished rooms in the basement and attic.

Color of occupants.—Occupied dwelling units are classified by color of head of household according to the definition used in the

1950 Census of Population. The group designated as "nonwhite" consists of Negroes, Indians, Japanese, Chinese, and other nonwhite races. Persons who are not definitely Indian or of other nonwhite race are classified as white.

Contract monthly rent.—Contract monthly rent is the rent, at the time of enumeration, contracted for by the renter regardless of whether it includes furniture, heating fuel, electricity, cooking fuel, water, or personal services.

Monthly rent for vacant dwelling units is the amount asked for the dwelling unit at the time of enumeration. The average monthly rent relates to renter-occupied dwelling units and vacant nonseasonal not dilapidated units for rent. Dwelling units which are occupied "rent-free" are not included with the units reporting rent.

Value of one-dwelling-unit structures.—Average value is shown for owner-occupied dwelling units and vacant nonseasonal not dilapidated units which are for sale only. Value is shown only if the unit is in a one-dwelling-unit structure without business and if it is the only dwelling unit included in the property. The value represents the amount for which the owner estimates that the property, including such land as belongs with it, would self under ordinary conditions and not at a forced sale. For vacant units, value is the sale price asked by the owner.

Number reporting.—Occupancy and tenure are reported for all dwelling units, and color of occupants is reported for all occupied units. The corresponding distributions for these subjects in table 1 are based on all dwelling units and on occupied units, respectively. For all other subjects, the distributions are based on the units for which the specific characteristics are reported, that is, the "Number reporting."

The number of dwelling units for which the enumerator obtained no report on a particular item is shown for the city totals only; however, the number "not reported" can easily be derived for each area in tables 2 and 3 by subtracting the number reporting from the total number of dwelling units (or total occupied)

Block identification.—A map or series of maps is included in this report showing block numbers for each block, number and letter designations for wards and block areas, and the names of principal streets.

Blocks are identified by serial numbers, a separate series of numbers being used for each ward or for a group of wards. Thus, the location of each block for which data are presented in table 3 may be determined by referring to the ward and block number shown on the map. Similarly, data for a specific block may be located in the table by reference to the map for the identification numbers of the ward and block.

In some cities "block areas" have been established to facilitate the numbering of blocks in groups of less than 1,000. This may cause a break in the sequence of block numbers within a ward. Where this occurs each part of the ward that is in a separate block area is distinguished on the map, and in the table the data are shown for blocks in numerical order within each block area section of the ward. When a boundary of a ward cuts through a block separating the block into segments, the statistics for each segment are tabulated in the ward in which it is physically located on the map. In such cases, to obtain the statistics for the entire block it is necessary to add the statistics for all segments.

If no dwelling units are reported for a block, the block number is not listed in table 3, although it is shown on the map. Dwelling units for which the block number was not reported are indicated in the table by the symbol "NR." Detailed data are not shown for such dwelling units, nor for blocks containing fewer than three dwelling units. Average monthly rent is not shown when the monthly rent was reported for fewer than three dwelling units. Average value is not shown when the value of one-dwelling-unit properties was reported for fewer than three dwelling units. All dwelling units are included, however, in the statistics for the city and for each ward.

TOPEKA, KANS.

Table 1.—CHARACTERISTICS OF HOUSING FOR THE CITY: 1950

Subject	Number	Percent	Subject	Number	Percent
OCCUPANCY AND TENURE			PERSONS PER ROOM	3	
All dwelling units	26,231	100,0	Occupied dwelling units	25,589	
Owner occupied. Renter occupied Vacant nonseasonal not dilapidated, for rent or sale Other vacant and nonresident	339	61.5 36.1 1.3 1.2	Number reporting. 1.50 or less. 1.51 or more. Not reported.	25,243 24,334 909 346	100.0 96.4 3.6
CONDITION AND PLUMBING FACILITIES All dwelling units	26,231		CONTRACT MONTHLY RENT		
Number reporting	25,654 19,075 4,721	100.0 74.4 18.4	Renter-occupied, and vacant nonseasonal not dilapidated units, for rent—Number reporting	8,908 367,063	
No running water or dilapidated. Condition or plumbing facilities not reported	1.858	7.2	Total contract monthly rentdollarsdollarsdollars	41.21	•••
No private bath or dilapidated	6,579	25.6	VALUE OF ONE-DWELLING-UNIT STRUCTURES		
COLOR OF OCCUPANTS Occupied dwelling units	25,589	100.0	Owner-occupied, and vacant nonseasonal not dilapidated units, for sale onlyNumber reporting	13,581	•••
WhiteNonwhite	23,581	92.2 7.8	Total value or sale price	99,311,600 7,313	•••

^{*}Restricted to 1-dwelling-unit properties.

Table 2.—CHARACTERISTICS OF HOUSING BY WARDS: 1950

	1	All dwelling	units by o	occupancy		by co	welling unit ndition and ing faciliti	d	Oc	cupied dwe	lling un	its		ct monthly rent ¹		ne-dwelling- tructures
Ward				Vacant non-	Other		No	No run-	-	Persons roon		Occu-		Average	-	Average
	Total	Owner occupied	Renter occupied	seasonal not dilap., for rent or sale	vacant and non- resident	Number reporting	private bath or dilap.	ning water or dilap.	Total	Number reporting	1.51 or more	pied by non- white	Number reporting	monthly rent (dollars)	Number reporting	value (dollars)
																Ē
TOTAL	26231	16132	9457	339	303	25654	6579	1858	25589	25243	909	2008	8908	4 1,2 1	13581	7,313
123456789	4162 6320 2477	1214 2456 2796 1239 18581 2925 2830 284	8487 360677 11176 456 1869 38	13668377236	251032 66242 1400	2065 4089 26123 2653 2653 1129 11829	11699 12779 12719 1501 201 1476	5037 1399 1307 40 65 24	2062 4063 6163 2409 2653 3037 1111 3769 322	2045 3988 6074 2386 2621 2988 1098 3726 317	210 319 137 64 87 40 29 16	314 435 66 784 8	763 1495 1257 1146 770 411 154 8 35	27.06 29.37 46.50 40.22 35.66 41.50 55.48 46.02	978 2094 1874 933 1549 2348 854 2685 266	3,459 6,924 6,759 5,369 5,709 11,652 8,906

¹For renter - occupied dwelling units and vacant nonseasonal not dilapidated units, for rent.

²For owner - occupied dwelling units and vacant nonseasonal not dilapidated units, for sale only.

Table 3.—CHARACTERISTICS OF HOUSING FOR WARDS, BY BLOCKS: 1950

[Detailed statistics not shown for blocks containing fewer than 3 dwelling units, nor for dwelling units not allocated by blocks (designated by NR)]

		A	ll dwelling ar	units by o	ccupancy		by co	welling u ndition a ing facil	ınd	Oc	cupied dwe	lling un	its		ct monthly rent	Value ² of o	ne-dwelling tructures
Ward	Block	Total	Owner occupied	Renter occupied	Vacant non- seasonal not dilap., for rent or sale	Other vacant and non- resident	Number reporting	No private bath or dilap.	No running water or dilap.	Total	*Persons room Number reporting		Occupied by non- white	Number reporting	Average monthly rent (dollars)	Number reporting	Average value (dollars)
1	P.	ART IN I	BLOCK AR	EA A													
	12267901231 12333333 113333	18 36 4 4 14 16 9 13	1377 172 127389	5892427313	1	1	186644 444 1469 13	15 25 20 1 4 11 36 7	286 55982	18 35 26 4 5 4 14 6 9	18 35 25 45 46 146 92	565 BRBRR	1 1501 2	2682415513	21.66 27.87 11.75 22.20 37.00 48.00	1025 1225 124 276	2.7 5 0 2.7 0 4 2.2 8 6 3.6 2 5 2.7 0 0 4.1 1 6
	13567890 13390 1442 1443 1444	18 21 21 29 4 29 17 95	13 12 20 8 3 24 16 7	58111512		. 1	18 21 29 49 26 95	12 11 1 2 9 2 8	51 3161	18 20 21 29 17 5	18 20 21 9 4 29 17 9	121		4771 1512	13.25 22.71 34.00	122 129 83 226 145	3.2 7 5 5.0 6 6 7.0 6 8 6.2 8 7 4.5 7 7 8.6 8 2 5 2.3 0
	145 146 147 148 149 150	11 8 16 6 4 17 22	10 6 11 6 3 10	1 2 5 1 7			11 8 16 4 17 22	4 10 2 3 9	2 2 4 1 1 4 5	11 8 16 4 17 22	11 8 16 4 17 22	2 1 1 5	1	1 1 4 1 6	4125 27.50 1916	10 4 10 6 2 7	3.5 5 (3.9 0 (2.5 3 (3.7 5 (3.2 8 5 3.1 9 2
	152 153 154	15 23 21	9 12 13	1 1 7	1		15 23 21	13 6	3 1	1 4 2 3 2 0	14 23 20	1 3	2	1 0 8	51.75 34.30 40.25	10 12	3.688 4.304 4.500
	1556 1557 1559 156623 16663 1664	23444 2440 222 231 231	15360 106555327 117	10 7 4 4 8 10 16 4 2	1	1 1 1	234 244 244 226 230 230 29	7 14 18 9 10 12 10 21 8	1193 11821	21334 234 2235 2229 19	2221235969 221222221	3 5 1	1 7 12 1	59634994 1441	3 6 2 8 8 2 6 6 6 5 3 5 5 6 7 8 8 8 3 1 7 7 3 5 6 2 5 6 6 6 6 6 6 6 6 6 6 6 6 6 6 6 6	14 10 11 9 12 11 11 10	4143783 19367 1987 1387 1378 1378 1378 1378 1378
	165 166 168 169 170 171	20 13 23 10 3	16 8 16 6	4 57 3 3 7	-	1	20 13 23 9	9 5 10 3 2 11	1 2 3	20 13 23 9 3	20 13 23 23 22	1 1 1 1	1	4 4 6 3 2 6	33.75 42.50 23.66 22.66	12 7 11 6	429 312 431 433
	172 173 174 175	30 20 22 23	17 11 12 13	13 10 10			30 20 22 23	13 7 14 11	25 8 8	2 3 2 0 3 0 3 0	30 20 22 23	2 1 3 5	4	13 8 8	30.38 31.25 25.12 35.60	12 10 11 7	3.7 3 4.2 2 3.4 4 5,2 8
	176 177 178 179 180 182 183 184 185	34555532684	71138937584 27184	6312760511019	1		3454521574 212131223	59996655573	4 2 5 4 2 1 2 7 1 5	214555532683 1255532683	214555572683 12131223	5 3 1 1 1 3	1 19 3 1	5 10 7 6 9 5 9 9 1 9	27.00 19.70 26.28 33.55 29.60 31.22 25.89	15 11 4 7 14 5 13 15	510 3351 201 3370 450 470 483
	186 187 188	3 0 6 2	1 4 4	1 4		2	3 0 6	24	8	2 8 6	28 6	7	-	13	32.69	12	3.5 0 5.1 6
	189 190 191 192 193	13 18 34 39	5 10 16 15	8 1 8 2 3	1		13 17 33 37	5 6 4 18	2 1 2 1	13 18 34 38	13 18 33 38	1		8 7 17 24	35.37 20.42 35.29 29.20	5 7 13 9	4.28 3.9 B 4.5 7 5.1 6
	194	23	11 9	12	1	2	23	18	4	23 24	23 24	2		10 16	40.60 26.18	6 6	3.0 6 4.0 0
	196 1978 1998 2002 2003 2004 205	16 12 15 18 18 18 18 13 15 18 13 15 13 13 13 13 13 13 13 13 13 13 13 13 13	128128832 1128832 1146	3 6 4 5 4 2 9 3 8 5 1 2 1 5	1 1 1	1	164562123112311	5 10 18 11 15 19 10	1 7 4 4 2 2 10 11 14 3	15 157 202 235 21	15457202320 12122320	2 1 2 2 3 3 4 7	3 1 1 5	4 5 3 6 3 3 7 3 6 3 1 7 3 6 4 4	37.50 17.00 18.33 24.33 30.61 19.23 30.56 27.00	12 18 9 18 7 6 26 6	3.7 0 2.7 9 2.4 0 3.2 3 4.4 2 3.7 0 4.0 5 6.0 0 2.7 6
	206 207 208 209 210 211 212	21 15 31 33 34 33 16	11 11 10 15 15	10 11 18 22 25 16	1	2	2 0 4 1 1 0 4 3 3 3 3 5 1 6	11245228	4 1 16 2 10 8 6	2159 2159 2331 3316	2 15994 2 2 3 3 1 6	2 1 3 3 1	14 10 10	99917 211 24 15	27.00 19.33 32.22 18.82 24.90 19.95 31.26	9 3 6 3 13 15	2.7 0 2.9 6 3 3.5 0 0 3.5 0 0 3.5 0 3.5 0 3.5 0

For renter – occupied dwelling units and vacant nonseasonal not dilapidated units for rent. For owner – occupied dwelling units and vacant nonseasonal not dilapidated units for sale only.

Table 3.—CHARACTERISTICS OF HOUSING FOR WARDS, BY BLOCKS: 1950—Con.

	T	T	ll dwelling	units by o			All d	welling u	nits		77. m 11			T	O—Con.	Value of o	ne-dwelling-
			ar	nd tenure	Vacant			ing facil		Oe	cupied dwe		108		rent¹	unit s	tructures
Ward	Block	Total	Owner occupied	Renter occupied	non- seasonal not dilap., for rent	Other vacant and non-resident	Number reporting	No private bath or dilap.	No running water or dilap.	Total	Number reporting		Occupied by non- white	Number reporting	Average monthly rent (dollars)	Number reporting	Average value (dollars)
1	213 215 216 217	2 1 6 1 8	7	5 11	or sale		6	6 11	7	5	5	2		5	26.00		
	21901222222222222222	18 12 28 17 5 13	1 3 4 4 2	15 13 13 1		1.	16 12 25 16 5	17 7 4 10	7 7 1 4 4 3 8	18 11 28 17 5	16 11 25 16 5 12	216112	5 4 10 2 6	5 6 2 11 12 19	35.66 15.90 35.25 21.22	5 8 12 4 4 2	1.660 1812 1891 2950 1625
1	1 1	ART IN E	LOCK AR	EAB 2			3			3	-			_			
	2346790112 112	127 735 150 88 18	12424 114468	2 1 1 4 6 3 2 10		1	127355508 1508 18	1 4 6 1 1 1 1 9 5 3 9	1341163536	12635 1507 88	3 126 35 150 7 8 18	1 1 5 2 3	1 22 1 1 4 2	1 1 1 4 6	1 4.50 23.83 26.80	1 11 3 2 4 9 9 2 6 8	3809 3500 1850 2388 3366 3516 3150
	13	14 14	9 10	5 4			1 4 1 4	6 7	4 4	1 4 1 4	1 4 1 4	2 3	10 13	5 3	20.20	8 10	3,387 2,350
	15 16 19 20 21 22	2 5 10 6 7 16	3 5 3 5 5	3 5 3 4 11			6 9 6 7 16	4 8 5 7 16	3 7 1 4 11	10 6 7 16	6 10 6 7 16	1 6	5	3 4 2 2 11	4 6.6 6 1 1 .2 5 1 4.0 9	2 4 2 2 3 3 3	3025 1766
	23	10 10	5 8	S 5		1	8 10	8 7	2	10	10	1	4 3	8 8	2 1.0)	3 8	1233
	25 26 27 28 29 30	18 10 13 20 3	6 9 5 1 2 5	10 1 7 5 1	1	2 1 1	18 10 13 12 3	17 9 11 8	17 7 8 5	16 10 12 18 3	16 10 12 18 3	7 3 1 1 5	7 6 9 7 3 3	8 1 5 1 3 3	11.25 17.40 18.20 15.00	5 9 4 12 2 5	2300 1733 1800 2158
	31 32 33 34	12 9 5 31	9 5 3 1 8	3 3 3 2 1 5 3		1	12 9 5 29	9 5 1 11	5 1 6	12 8 5 27	1 2 8 5 2 5	1	7 6 3	3 2 14	25.00 30.66 33.64	259535	2,000 2,800 3,333 3,500
	35 37 38 39 40 41 44	12 12 3 1 2 3 1 2	3		1		12	2	1	3	11 3	1	3	3	1933	3	800
	45 46 47	962	3 3	6		-	9 6	9 6	5	9 6	9 6	4	4 3	6 3	10.33 8.66	. S	
	4 8 4 9 5 0	3 4 1	3	2			3 4	3	3.	3	3		3	æ		2	
2	6456789012 6777	12211593706 123111393706	12180162643 11111 22	561431163			14 26 23 10 15 13 17 36	3334312166	3 1 1 1 1	1264 1159 1159 1159 1159 1159	13 23 23 23 15 15 13 17 25	1 1 2 3	1 1	45 143 1143	38.00 32.80 35.00 46.66 35.50 28.66	11 18 18 18 16 12 10 18	7353 657425 55465 5577 5577 6375 6375 6406 5706 5706
	73 775 776 778 1001 1004	0062930254 2225	207 207 1207 1537 1700	3654 3425	1	1	20 20 26 21 19 20 22 23	3 3 7 5	1 1	200629301224	11251930124 2224	2 2		2644 2325	32.83 35.75 36.25 39.33 28.60	20 116 114 114 115 119 117	619122 619122 619733 61352 61352 61352 61352 61352 61352 61352 61352 61352 61352 61352 61352 61352 61352 61352 61352 61352 61352 61352 61352 61352 61352 61352 61352 61352 61352 61352 61352 61352 61352 61352 61352 61352 61352 61352 61352 61352 61352 61352 61352 61352 61352 61352 61352 61352 61352 61352 61352 61352 61352 61352 61352 61352 61352 61352 61352 61352 61352 61352 61352 61352 61352 61352 61352 61352 61352 61352 61352 61352 61352 61352 61352 61352 61352 61352 61352 61352 61352 61352 61352 61352 61352 61352 61352 61352 61352 61352 61352 61352 61352 61352 61352 61352 61352 61352 61352 61352 61352 61352 61352 61352 61352 61352 61352 61352 61352 61352 61352 61352 61352 61352 61352 61352 61352 61352 61352 61352 61352 61352 61352 61352 61352 61352 61352 61352 61352 61352 61352 61352 61352 61352 61352 61352 61352 61352 61352 61352 61352 61352 61352 61352 61352 61352 61352 61352 61352 61352 61352 61352 61352 61352 61352 61352 61352 61352 61352 61352 61352 61352 61352 61352 61352 61352 61352 61352 61352 61352 61352 61352 61352 61352 61352 61352 61352 61352 61352 61352 61352 61352 61352 61352 61352 61352 61352 61352 61352 61352 61352 61352 61352 61352 61352 61352 61352 61352 61352 61352 61352 61352 61352 61352 61352 61352 61352 61352 61352 61352 61352 61352 61352 61352 61352 61352 61352 61352 61352 61352 61352 61352 61352 61352 61352 61352 61352 61352 61352 61352 61352 61352 61352 61352 61352 61352 61352 61352 61352 61352 61352 61352 61352 61352 61352 61352 61352 61352 61352 61352 61352 61352 61352 61352 61352 61352 61352 61352 61352 61352 61352 61352 61352 61352 61352 61352 61352 61352 61352 61352 61352 61352 61352 61352 61352 61352 61352 61352 61352 61352 61352 61352 61352 61352 61352 61352 61352 61352 61352 61352 61352 61352 61352 61352 61352 61352 61352 61352 61352 61352 61352 61352 61352 61352 61352 61352 61352 61352 61352 61352 61352 61352 61352 61352 61352 61352 61352 61352 61352 61352 61352 61352 61352 61352 61352 61352 61352 61352 61352 61352 61352 61352 61352 61352 61352 61352 61352 61352 61352 61352 613
	105 106 107 108 109 111 111 1113 1114 115	2 10004047662 122232222222222222222222222222222222	19 3971303625	5 10 3 7 4 3 7	1	1	16 18 20 4 30 27 26 26 20 22 26 26 26 26 26 26 26 26 26 26 26 26	4 6 4 6 8 7 4 4 7 4	12215211	2 112212222222222222222222222222222222	1190494665 22222235 2552	1 1 4	5	3 7 2 1 7 3 2 1 7	36.66 36.71 30.71 15.66	1 1 8 4 1 2 2 1 8 3 6 2 9 4 4	5 3 4 5 5 5 4 4 5 5 3 4 5 5 8 5 5 8 5 5 8 5 5 8 5 5 8 5 5 8 5 5 6 6 6 6

¹For renter - occupied dwelling units and vacant nonseasonal not dilapidated units, for rent.

²For owner - occupied dwelling units and vacant nonseasonal not dilapidated units, for sale only.

HOUSING-BLOCK STATISTICS

Table 3.—CHARACTERISTICS OF HOUSING FOR WARDS, BY BLOCKS: 1950—Con.

		A	ll dwelling	units by o	cupancy		by co	welling u ndition s ing facil	und	Оск	cupied dwe	lling un	its		et monthly rent ¹		ne-dwelling tructures
Ward	Block	Total	Owner occupied	Renter occupied	Vacant non- seasonal not dilap., for rent or sale	Other vacant and non- resident	Number reporting	No private bath or dilap.	Nó running water or dilap,	Total	Persons room Number reporting		Occupied by non- white	Number reporting	Average monthly rent (dollars)	Number reporting	Average value (dollars)
2	116 117 118	23 34 3	18 30 1	4 4 2		1	23 34 3	5 10	1 1	22 34 3	2 2 3 4 3	1 2		4 4 2	33.75	17 29	4.6 0 4.6 0
	119 120 121 122 237	12 20 18 22	11 13 11 14	1 7 6 8		1	12 20 17 21	4 6 15 12	2 7 4	12 20 17 22	12 20 17 22	2 5 1	1 2	1 6 5 8	24.66 20.00 22.62	12 10 13	4.7 0 4.5 2 2.5 9 2.7 1
	239 240	22	14	13		1	2 O 3 S	21 18	11	21 21	19	1	8 11	6 9	2050	12 5	1 & 5 2 1 0
	241 2445 2445 2446 2447 2449 2551 2552	19 18 16 17 15 22 16 15	6 4 10 13 12 12 17 12 12 12	13 4 8 4 3 5 7 3		1 1 1	17 18 16 17 15 22 26 15	177108 1391728	1 1 3 1 2 1 1 1 1 1 1 1 1 1 1 1 1 1 1 1	19 18 15 17 12 22 15	17 17 17 15 17 15 22 21 14	1 1 6 5 2 2 1 0 7 4	7 1 4 3 4 1	1 2 4 8 2 1 5 6 3	1316 2625 11.75 17.40 14.33 23.00 33.33	3 4 10 15 13 11 15 15 11	8 0 3 2 3 3 3 2 2 3 2 3 2 2 4 2 2 9 3 4 7 0 4 7 0
	3 4 5 5 6 7 8 9 0 0 1 2 2 2 2 2 2 2 2 2 2 2 2 2 2 2 2 2	2153 288 3312 1157	17 133 123 32 14 14 47	3 2 3 4 8 4 5 1 0	1	2	21538612957 1157	13 7 1 2 3 4 4 11 12 44	1 1 1 8 11	205368802957 1157	20 15 12 20 12 20 20 21 21 27 21 27 21 27 57	5 3 1 11	1 3 1	12 347 35 11 18	3333 2025 3214 3333 3100 28.05	17 12 13 22 34 21 6 12 14	3.5 1 3.8 0 5.6 8 5.6 8 3.2 3 3.5 4 2.5 3 2.6 3
	2655 26667 2667 2669 2777 278	12 12 18 18 13 1313	16 2 8 16	2 2 5 15 3	-		18 4 13 31 31 3	2 3 2 10 31	1 1 5 20 2	18 13 31 31 3	3 18 4 13 31 31	1 2 1 9	7 2 12	2 2 4 13 3	16.00 13.46 11.66	4 16 2 8 15	2.9 7 3.3 5 2.3 3 2.4 4
	279 280 281	33 27	15 15 2	15 11 2		3	31 25 3	26 15 3	19 5 1	30 26	2623	2	2 2 5 2	13 10	1930 16.80	10 13 2	2.27 3.01
	290 291 292 293 294 296 297	10 37 38 21 27 18	1 21 15 14 21 11 23	8 15 23 7 6 7	1 1	1	10 35 38 21 27 18	899 188 182 125	1 1 10 10 7 5	9 36 38 21 27 18 34	96 38 21 27 18	1 6 9 5 2 6 3	3 6 8 7 4 5 3	13 18 7 5 5	2937 2153 1638 1042 1920 1480 1712	16 14 14 21 11 21	3.7 2.6 2.4 1.8 1.7
	299 3001 3001 3003 3004 3005 3007	31 17 20 12 42 17 10 45 6	25 12 19 10 21 17 4	6 3 1 39 4 3	1	1 1 1 1 1	31 17 19 11 42 17 10 45 5	23 10 12 2 12 13 4	14 3 1 2 5 4 3 3	3159 111 4150 455	3 1 1 5 1 9 1 0 4 1 1 5 1 0 4 5 5	4 2 2 1 1 3 1 2	8	39 4 2	17.40 21.75 39.33 21.25 11.00 22.50	24 129 100 117 4 11	1.4 ° 3.3 ° 4.1 ° 5.4 ° 5.5 ° 5.5 ° 5.5 ° 5.5 ° 5.5 ° 5.5 ° 5.5 ° 5.5 ° 5.5 ° 5.5 ° 5.5 ° 5.5 ° 5.5 ° 5.5 ° 5.5 ° 5.5 ° 5.5 ° 5.5 ° 5.5 ° 5.5 ° 5.5 ° 5.5 ° 5.5 ° 5.5 ° 5.5 ° 5.5 ° 5.5 ° 5.5 ° 5.5 ° 5.5 ° 5.5 ° 5.5 ° 5.5 ° 5.5 ° 5.5 ° 5.5 ° 5.5 ° 5.5 ° 5.5 ° 5.5 ° 5.5 ° 5.5 ° 5.5 ° 5.5 ° 5.5 ° 5.5 ° 5.5 ° 5.5 ° 5.5 ° 5.5 ° 5.5 ° 5.5 ° 5.5 ° 5.5 ° 5.5 ° 5.5 ° 5.5 ° 5.5 ° 5.5 ° 5.5 ° 5.5 ° 5.5 ° 5.5 ° 5.5 ° 5.5 ° 5.5 ° 5.5 ° 5.5 ° 5.5 ° 5.5 ° 5.5 ° 5.5 ° 5.5 ° 5.5 ° 5.5 ° 5.5 ° 5.5 ° 5.5 ° 5.5 ° 5.5 ° 5.5 ° 5.5 ° 5.5 ° 5.5 ° 5.5 ° 5.5 ° 5.5 ° 5.5 ° 5.5 ° 5.5 ° 5.5 ° 5.5 ° 5.5 ° 5.5 ° 5.5 ° 5.5 ° 5.5 ° 5.5 ° 5.5 ° 5.5 ° 5.5 ° 5.5 ° 5.5 ° 5.5 ° 5.5 ° 5.5 ° 5.5 ° 5.5 ° 5.5 ° 5.5 ° 5.5 ° 5.5 ° 5.5 ° 5.5 ° 5.5 ° 5.5 ° 5.5 ° 5.5 ° 5.5 ° 5.5 ° 5.5 ° 5.5 ° 5.5 ° 5.5 ° 5.5 ° 5.5 ° 5.5 ° 5.5 ° 5.5 ° 5.5 ° 5.5 ° 5.5 ° 5.5 ° 5.5 ° 5.5 ° 5.5 ° 5.5 ° 5.5 ° 5.5 ° 5.5 ° 5.5 ° 5.5 ° 5.5 ° 5.5 ° 5.5 ° 5.5 ° 5.5 ° 5.5 ° 5.5 ° 5.5 ° 5.5 ° 5.5 ° 5.5 ° 5.5 ° 5.5 ° 5.5 ° 5.5 ° 5.5 ° 5.5 ° 5.5 ° 5.5 ° 5.5 ° 5.5 ° 5.5 ° 5.5 ° 5.5 ° 5.5 ° 5.5 ° 5.5 ° 5.5 ° 5.5 ° 5.5 ° 5.5 ° 5.5 ° 5.5 ° 5.5 ° 5.5 ° 5.5 ° 5.5 ° 5.5 ° 5.5 ° 5.5 ° 5.5 ° 5.5 ° 5.5 ° 5.5 ° 5.5 ° 5.5 ° 5.5 ° 5.5 ° 5.5 ° 5.5 ° 5.5 ° 5.5 ° 5.5 ° 5.5 ° 5.5 ° 5.5 ° 5.5 ° 5.5 ° 5.5 ° 5.5 ° 5.5 ° 5.5 ° 5.5 ° 5.5 ° 5.5 ° 5.5 ° 5.5 ° 5.5 ° 5.5 ° 5.5 ° 5.5 ° 5.5 ° 5.5 ° 5.5 ° 5.5 ° 5.5 ° 5.5 ° 5.5 ° 5.5 ° 5.5 ° 5.5 ° 5.5 ° 5.5 ° 5.5 ° 5.5 ° 5.5 ° 5.5 ° 5.5 ° 5.5 ° 5.5 ° 5.5 ° 5.5 ° 5.5 ° 5.5 ° 5.5 ° 5.5 ° 5.5 ° 5.5 ° 5.5 ° 5.5 ° 5.5 ° 5.5 ° 5.5 ° 5.5 ° 5.5 ° 5.5 ° 5.5 ° 5.5 ° 5.5 ° 5.5 ° 5.5 ° 5.5 ° 5.5 ° 5.5 ° 5.5 ° 5.5 ° 5.5 ° 5.5 ° 5.5 ° 5.5 ° 5.5 ° 5.5 ° 5.5 ° 5.5 ° 5.5 ° 5.5 ° 5.5 ° 5.5 ° 5.5 ° 5.5 ° 5.5 ° 5.5 ° 5.5 ° 5.5 ° 5.5 ° 5.5 ° 5.5 ° 5.5 ° 5.5 ° 5.5 ° 5.5 ° 5.5 ° 5.5 ° 5.5 ° 5.5 ° 5.5 ° 5.5 ° 5.5 ° 5.5 ° 5.5 ° 5.5 ° 5.5 ° 5.5 ° 5.5 ° 5.5 ° 5.5 ° 5.5 ° 5.5 ° 5.5 ° 5.5 ° 5.5 ° 5.5 ° 5.5 ° 5.5 ° 5.5 ° 5.5 ° 5.5 ° 5.5 ° 5.5 ° 5.5 ° 5.5 ° 5.5 ° 5.5 ° 5.5 ° 5.5 ° 5.5 ° 5.5 ° 5.5 ° 5.5 ° 5.5 ° 5.5 ° 5.5 ° 5.5 ° 5.5 ° 5.5 ° 5.5 ° 5.5 ° 5.5 ° 5.5 ° 5.5 ° 5.5 ° 5.5 ° 5.5 ° 5.5 ° 5.5 °
	308 309 310	7 10 1	4 7	3			10	4 8	3	7 10	7 8	2		2 3	33.00	4 7	3.7° 3.4°
	3112 312 313 314 315 316 317	3 24 10 24 25 26	16 9 3 15 20 19	3 8 1 3 9 5 7			3 2 4 1 0 2 2 2 5 2 5	3 14 5 3 18 11	2 4	3 24 10 6 24 25 26	3 24 10 6 22 25 26	1 1 2	1 2 8 4	3 8 1 7 4 6	31.00 24.50 24.00 26.50 24.83	16 8 3 13 19	3.8 3.2 3.5 2.4 3.3 3.2
	9901 1222 3322 3322 3322 3333 3333 3333 33	47 34 33 66 41 31 31 31	26 14 9 14 16 14 7 3	19 187 234 445 288 28	1 1 1	21 1211	45 31 16 33 582 40 35 6 34	18 26 11 29 44 46 19 22	2 5 2 2 2 5 1 1 1 1	4526 31628 5563 5513 134	4306 316 318 5619 3583 33	5 3 1 5 16 10 5 10	7 1 5 10 1 1	158 187 232 445 427 25	2933 2011 1814 1713 2192 24.84 31.54 31.54 33.56	2068389525 1	3.1 2.4 2.8 2.1 3.0 4.4 3.9 5.3
	338 339 340 343 344 345 346	62 64 30 43 38 31 30	19 22 12 30 22 17	41 39 15 13 15 15	2.	3 3 1	630 630 438 310	31 34 14 26 24 22 22	1 17 2 4 3 1	60 61 27 43 37 30	60 61 27 43 37 30	4 3 1 4 5 5	1	39 39 15 10 15 12	30.82 29.15 33.40 25.10 18.33 28.50 20.12	9 14 12 3 18 15 13	61 32 32 27 34 28 24

¹For renter - occupied dwelling units and vacant nonseasonal not dilapidated units, for rent.

²For owner - occupied dwelling units and vacant nonseasonal not dilapidated units, for sale only.

Table 3.—CHARACTERISTICS OF HOUSING FOR WARDS, BY BLOCKS: 1950—Con.

		_ A	Il dwelling ar	units by o	ccupancy		by co	welling u indition in ing facil	ınd	Oe	cupied dwe	lling un	its	Contra	et monthly rent!		one-dwelling- tructures
Ward	Block	Total	Owner occupied	Renter occupied	Vacant non- seasonal not dilap., for rent or sale	and non-	Number reporting	No private bath or dilap.	No running water or dilap.	Total	Persons roos Number reporting		Occupied by non- white	Number reporting	Average monthly rent (dollars)	Number reporting	Average value (dollars)
2	78901234456 44455555555 33333333333333	68 31 190 105 16 138	2224 2221 221 1	Q595Q15Q45	1		280505051 10517 117	52 2066 254 102	1 5 12 2 3 7 8	28 31 190 151 163 17	68 30 190 15 162 17	1 1 1 4	1	&69.5&15&56	32.20 19.00 30.00 35.00 33.00 30.33	49711748478	297100 297100 377055775555 2272742 2272742 23136
	7890123456 5556623456 66666666666666666666666666666666666	71119558485	16 10 20 14 14 15 8 7	111511			71119468475	11688811811	1	17 121 219 115 116 8 4 8 5	71119568485	1 1 1 1		111141	4 0.0 0	15 20 13 12 15 6	2.680 3.775 4.883 4.740 4.050 5.025
	36690 337737737756	1904637874	10491832692	5137 4272	1	1	10 19 10 14 23 17 18 27	8 1 2 3 8 8 1 1 1	2 4 1 1	109 104 253 168 264	1904 1145 1145 1126 1121	1 2 1 1	1	5135 5271	35.80 33.33 29.60 25.00 37.57	10 11 9 10 13 12 14 15	4555 4455 4447 4470 4470 4475 4475 4475
	77890145678 88888888888888888888888888888888888	2992595659 2122 14521	1112 40 22 22 22 22 22 22 22 22 22 22 22 22 22	551918133319	1 3 1	1	2991593628 1593628	8151216981 12281	3 1 2 5 22	2122 14531	21861573539 2188 14581	1 211223	7 3 6	4 4 13 10 18 14 20 18	3000 3000 3000 3000 3000 3000 3000 300	1421 121 1355 281	3.785 3208 4.277 4.287 4.280 5.200
	3990 3990 4003 4003 4005 4006	53522 47208 1528	257 141 1 597 219	52599542319 2	2	1 1 3	5161947288 148	204 122 47 323	6 18 2 2 3	57522 142	54 555 524 724 144 724 724	3 1 2	1 1 1 4 1	523 1 2 2 2 6	2499 9699 9699 3445 37 3875 3875 27	2894 5915	11250 5633 5500 2020 2955 4073
	4009 4112 4113 4115 4116	216850 250 250 250 250 250 250 250 250 250 2	7337 2337 225 22608 18	14 19 15 8 77 10 14 5	1 1 1	2	1385023158 24223334158	48 15 12 24 24 18 14 14 14	3 2 2 1 2	21 22 28 29 32 32 41 50	21255922056	1 2 3 1	1 7 6	13937768538	2012857 3012857 3012857 3012857 30154665 301685	1 112129497	5.0 8 5 5 4 4 4 4 4 1 5 5 7 7 4 5 5 3 7 8 5 5 3 7 8 5 5 3 7 8 5 5 3 7 8 5 5 3 7 8 5 5 3 7 8 6 5 7 8 6 7 8 7 8 7 8 7 8 7 8 7 8 7 8 7 8 7
	417 419 420 421 422 423 426 427	35949329 222 232 232 232 35	16 15 20 5 3 11	5 10 9 14 5 9	1 1 1	2 5 2	21 26 29 23 8 23	6 10 11 15 8 14	211233	21 25 29 19 8 20	21 25 29 17 20 39	2 4 3	4 1 3 4	4 8 8 13 3 10	30.00 29.00 31.85 18.07 20.33 23.20	14 12 14 4 9	4.807 3.500 4.250 2.250 2.175 2.244
	428 429 431	93 53 24	28	61 34 24	1	4	87 51 23	5622	28	8 9 5 2 2 4	85 49 24	2 5 2	1	6 0 3 3 2 3	32.43 43.42 43.17	13 8	2,791 5,300 6,100
	PAI 393 394 395 432	59 28 3 3	OCK ARE	4 9 2 5 3			5 5 2 7 3 3	23		59 28 3	55 28 3	2		45	4 0.0 4 4 5 3 9 3 2.0 0	1 1	
	433 434 435 436 437 439	1 14 53 37 6	4 8 3 1	10 45 34 5 5			13 50 35 6	7 13 2 1	1	1 4 5 3 7 6 5	1 4 5 3 3 6 5		131	8 4 2 3 0 5	57.75 51.28 57.76	2 5 1	8.900
	440 441 443	5 4 4 5	2	4 2 37	1	1	5 3 32	14		4 4 4 4 3	4 4 4 2	6	1	3 2 3 5	36.00	. 1	•

For renter - occupied dwelling units and vacant nonseasonal not dilapidated units for rent.

For owner - occupied dwelling units and vacant nonseasonal not dilapidated units for sale only.

HOUSING—BLOCK STATISTICS

Table 3.—CHARACTERISTICS OF HOUSING FOR WARDS, BY BLOCKS: 1950—Con.

-		A	ll dwelling ar	units by o	ecupancy	,	All d	welling u ondition o	ni ts ind		cupied dwe				et monthly		one-dwelling- structures
Ward	Block	Total	Owner occupied	Renter occupied	Vacant non- seasonal not dilap., for rent or sale	Other vacant and non-resident	Number reporting	No private bath or dilap.	No running water or dilap.	Total	Persons roor Number reporting		Occupied by non- white	Number reporting	Average monthly rent (dollars)	Number reporting	Average value (dollars)
3	4 4 4 5 6 7 4 4 4 4 7 7 5 6 4 7 7 7	1608840116 54636344 16	1000322451	32314970 13	4 3 1	1	4298432 4342070 4070	10 15 22 46 48 14	1 8 5	47 467 538 33 41 14	476788391 414	14 22 22 14	1	950443979 4144979 13	3340.037 340.037 355.05.63 480.037 500.03 410.03 410.03 410.03 410.03 410.03 410.03 410.03 410.03 410.03 410.03 410.03 410.03 410.03 410.03 410.03 410.03 410.03 410.03 410.03 410.03 410.03 410.03 410.03 410.03 410.03 410.03 410.03 410.03 410.03 410.03 410.03 410.03 410.03 410.03 410.03 410.03 410.03 410.03 410.03 410.03 410.03 410.03 410.03 410.03 410.03 410.03 410.03 410.03 410.03 410.03 410.03 410.03 410.03 410.03 410.03 410.03 410.03 410.03 410.03 410.03 410.03 410.03 410.03 410.03 410.03 410.03 410.03 410.03 410.03 410.03 410.03 410.03 410.03 410.03 410.03 410.03 410.03 410.03 410.03 410.03 410.03 410.03 410.03 410.03 410.03 410.03 410.03 410.03 410.03 410.03 410.03 410.03 410.03 410.03 410.03 410.03 410.03 410.03 410.03 410.03 410.03 410.03 410.03 410.03 410.03 410.03 410.03 410.03 410.03 410.03 410.03 410.03 410.03 410.03 410.03 410.03 410.03 410.03 410.03 410.03 410.03 410.03 410.03 410.03 410.03 410.03 410.03 410.03 410.03 410.03 410.03 410.03 410.03 410.03 410.03 410.03 410.03 410.03 410.03 410.03 410.03 410.03 410.03 410.03 410.03 410.03 410.03 410.03 410.03 410.03 410.03 410.03 410.03 410.03 410.03 410.03 410.03 410.03 410.03 410.03 410.03 410.03 410.03 410.03 410.03 410.03 410.03 410.03 410.03 410.03 410.03 410.03 410.03 410.03 410.03 410.03 410.03 410.03 410.03 410.03 410.03 410.03 410.03 410.03 410.03 410.03 410.03 410.03 410.03 410.03 410.03 410.03 410.03 410.03 410.03 410.03 410.03 410.03 410.03 410.03 410.03 410.03 410.03 410.03 410.03 410.03 410.03 410.03 410.03 410.03 410.03 410.03 410.03 410.03 410.03 410.03 410.03 410.03 410.03 410.03 410.03 410.03 410.03 410.03 410.03 410.03 410.03 410.03 410.03 410.03 410.03 410.03 410.03 410.03 410.03 410.03 410.03 410.03 410.03 410.03 410.03 410.03 410.03 410.03 410.03 410.03 410.03 410.03 410.03 410.03 410.03 410.03 410.03 410.03 410.03 410.03 410.03 410.03 410.03 410.03 410.03 410.03 410.03 410.03 410.03 410.03 410.03 410.03 410.03 410.03 410.03 410.03 410.03 410.03 410.03 410.03 410.03 410.03 410.03 410.03 410.03 410.03 410.03 410.03 410.03 410.03 41	39755567 1111	1 23 3 3 3 5 5 0 0 0 0 5 4 0 0 0 0 4 1 4 0 0 4 5 2 5 8 2 8 5
	47794883 488344883 48835 5331	610447315605 447315605 425	4 9 4 5 6 8 0 1 7 3 2 3	541827845537 1323397	3 1	2 2	575313999327 42399327 117	28158055835 1055835	1112 1 1512	550273564600 47364600 120	54824154258 54442554258 11	2 1 1 7	1 2	9 0070613517 5334103035	4 0.01 4 2.73 4 8.40 5 11.00 4 7.78 4 2.72 3 9.48 4 2.67	1 1511 45 49	12800 10250 6600 4125 6444
	234456789901 55555555555555555555555555555555555	9904602084 8846624322	115431112302 1112112	1145 1599 1172	1	1	9772502884 2236624222	13246320533 1533	1	299046601974 222	879144877774	1 1 1	59 5	844402996552 11114	3 4.7 2 3 9 1.2 8 4 4 2 9 5 5 6 1.4 4 4 8 8 8 1 4 7 4 6 6	49 162 127 6138 76	11,005 5,455 6,037 8,714 8,530 8,530 8,585 8,585 8,585 8,585 8,585 8,585
	5 4 2 5 4 3 5 4 4 5 4 6	32 45 48 45 38	15 24 22 21 20	17 21 26 23 17	1	1	32 45 47 44 38	22 16 13 14	8 2 1	32 45 48 44 37	32 45 48 44 37	1 2 2	1 11 25 1	17 20 23 17	5 0.6 4 4 2.4 5 3 1.9 6 3 9.7 8 4 4.7 0	7 15 16 12 16	6071 5433 4306 5500 4593
3	18890 1990 1993 1993 1994 1995 1997	657151134563 14563	18 15 15 17 17 17 20 13	# 42244268431 11268431	3 2 2	1	4775134162 656233314223	265 113 10 125 11	6 2 6 4 3	0795933465 6568231463	07559550 6562251425	5521	2 6 12 1	2223158039 4423111 211	3646 4371 6092 4692 45.00 4180 4183 4078	108395113987	7.56.64 9.56.36.64 9.56.36.64 9.57.7.5 9.56.7.5 9.56.7.5 9.56.7.5 9.56.7.5 9.56.7.5 9.56.7.5 9.56.7.5 9.56.7.5 9.56.7.5 9.56.7.5 9.56.7.5 9.56.7.5 9.56.7.5 9.56.7.5 9.56.7.5 9.56.7.5 9.56.7.5 9.56.7.5 9.56.7.5 9.56.7.5 9.56.7.5 9.56.7.5 9.56.7.5 9.56.7.5 9.56.7.5 9.56.7.5 9.56.7.5 9.56.7.5 9.56.7.5 9.56.7.5 9.56.7.5 9.56.7.5 9.56.7.5 9.56.7.5 9.56.7.5 9.56.7.5 9.56.7.5 9.56.7.5 9.56.7.5 9.56.7.5 9.56.7.5 9.56.7.5 9.56.7.5 9.56.7.5 9.56.7.5 9.56.7.5 9.56.7.5 9.56.7.5 9.56.7.5 9.56.7.5 9.56.7.5 9.56.7.5 9.56.7.5 9.56.7.5 9.56.7.5 9.56.7.5 9.56.7.5 9.56.7.5 9.56.7.5 9.56.7.5 9.56.7.5 9.56.7.5 9.56.7.5 9.56.7.5 9.56.7.5 9.56.7.5 9.56.7.5 9.56.7.5 9.56.7.5 9.56.7.5 9.56.7.5 9.56.7.5 9.56.7.5 9.56.7.5 9.56.7.5 9.56.7.5 9.56.7.5 9.56.7.5 9.56.7.5 9.56.7.5 9.56.7.5 9.56.7.5 9.56.7.5 9.56.7.5 9.56.7.5 9.56.7.5 9.56.7.5 9.56.7.5 9.56.7.5 9.56.7.5 9.56.7.5 9.56.7.5 9.56.7.5 9.56.7.5 9.56.7.5 9.56.7.5 9.56.7.5 9.56.7.5 9.56.7.5 9.56.7.5 9.56.7.5 9.56.7.5 9.56.7.5 9.56.7.5 9.56.7.5 9.56.7.5 9.56.7.5 9.56.7.5 9.56.7.5 9.56.7.5 9.56.7.5 9.56.7.5 9.56.7.5 9.56.7.5 9.56.7.5 9.56.7.5 9.56.7.5 9.56.7.5 9.56.7.5 9.56.7.5 9.56.7.5 9.56.7.5 9.56.7.5 9.56.7.5 9.56.7.5 9.56.7.5 9.56.7.5 9.56.7.5 9.56.7.5 9.56.7.5 9.56.7.5 9.56.7.5 9.56.7.5 9.56.7.5 9.56.7.5 9.56.7.5 9.56.7.5 9.56.7.5 9.56.7.5 9.56.7.5 9.56.7.5 9.56.7.5 9.56.7.5 9.56.7.5 9.56.7.5 9.56.7.5 9.56.7.5 9.56.7.5 9.56.7.5 9.56.7.5 9.56.7.5 9.56.7.5 9.56.7.5 9.56.7.5 9.56.7.5 9.56.7.5 9.56.7.5 9.56.7.5 9.56.7.5 9.56.7.5 9.56.7.5 9.56.7.5 9.56.7.5 9.56.7.5 9.56.7.5 9.56.7.5 9.56.7.5 9.56.7.5 9.56.7.5 9.56.7.5 9.56.7.5 9.56.7.5 9.56.7.5 9.56.7.5 9.56.7.5 9.56.7.5 9.56.7.5 9.56.7.5 9.56.7.5 9.56.7.5 9.56.7.5 9.56.7.5 9.56.7.5 9.56.7.5 9.56.7.5 9.56.7.5 9.56.7.5 9.56.7.5 9.56.7.5 9.56.7.5 9.56.7.5 9.56.7.5 9.56.7.5 9.56.7.5 9.56.7.5 9.56.7.5 9.56.7.5 9.56.7.5 9.56.7.5 9.56.7.5 9.56.7.5 9.56.7.5 9.56.7.5 9.56.7.5 9.56.7.5 9.56.7.5 9.56.7.5 9.56.7.5 9.56.7.5 9.56.7.5 9.56.7.5 9.56.7.5 9.56.7.5 9.56.7.5 9.56.7.5 9.56.7.5 9.56.7.5 9.56.7.5 9.56.7.5 9.56.7.5 9.56.7.5 9.56.7.5 9.56.7.5
	99901567890 11222222222	5 2 2 1 2 2 2 3 1 2 5 5 5 5 5 5 5 5 5 5 5 5 5 5 5 5 5 5	1949116929	195951861176	-	1 1 1	6434583195 52212223325	53 2105853	1	32212292095 32212222322	5454292095	1 2 2	3 1 9	195951861175	46.47 39.40 51.00 35.00 35.00 52.27 45.71 59.00	1638042586 11586	6708 67087 59750 7115 71586 71100 71003 6375
	1254567890 55555555556 22222222222	2642855185 333464775	3730004764 8188881111	9.80 973 927 0 11 24 255 0	112122251	. 1	2642855185 3355464775	2547644902 1 12	1 1 1	3539733934	3539732934 64675	3 5 2 1	5 2 2	9 1809 2449 5591	49283 54644 4737 45113 4803 4803 5043	180 193 1148 7815	5,916 5,800 7,236 8,884 6,250 6,752 8,037
	261 262 263	4 1 8 1	11.	28 8		æ	4 <u>1</u> 8	10		3 9 8	39 8			28	4217	5	14.340
	264 2655 2667 2667 2669 271	35 40 27 12 26 19 24	15 20 9 16 13	19 18 7 8 8 2	1		5072694 5421212	24 14 5 17	4	3 4 4 0 2 7 1 2 2 6 1 8 2 4	34 40 25 126 183	1	7 7 1	19 18 7 2 8 2 11	50.89 46.11 46.85 45.75 48.09	9 15 14 13 15 12	16,000 5,733 9,821 9,833 8,807 10,000 6,708
	23 4 5 6 8 9 0 1 2 27 1 1 1 1 1 1 2 2 2 3 3 3 5 3 5 3 5 3 5 3	18479595633 1823 1823	90 31 14 187 11 11 11 11	6339004551 11111 1111	2	1 1 1 1	6779497678 1277227122	4254385 5	2	55,78481653 33223122	5178381621 1233223122	1 2 3 1 1	3 9 19 5	5237993530 1993530	5 2 4 0 4 3 3 3 1 4 0 0 4 6 6 4 3 7 7 5 5 4 3 4 5 3 0 5 5 1 7 6 5 5 3 7 6	9632963044	714486620 554486620 54486620 545600 14560 1588

¹For renter - occupied dwelling units and vacant nonseasonal not dilapidated units for rent.

²For owner - occupied dwelling units and vacant nonseasonal not dilapidated units for sale only.

Table 3.—CHARACTERISTICS OF HOUSING FOR WARDS, BY BLOCKS: 1950—Con.

		A	l dwelling an	units by od	cupancy		by co	velling un ndition a ing facili	nd	Oce	cupied dwel	ling uni	ts		et monthly rent ¹	Value* of o	ne-dwelling - tructures
Ward	Block	Total	Owner occupied	Renter occupied	Vacant non- seasonal not dilap., for rent or sale	Other vacant and non- resident	Number reporting	No private bath or dilap.	No running water or dilap.	Total	Persons room Number reporting		Occupied by non- white	Number reporting	Average monthly rent (dollars)	Number reporting	Ayerage value (dollars)
3	3456789012 88888883333 35555555555	2226072269 11 12	14308668316 11216	5818203852 1393443212	2 1 2 1 1	1	2925961246 14555433	4 7 9 66 9 4 12	1	911168 25045551168 4333	251168611158 1 45555433	33 82	1 2 9	7888768958 1383333818	419.11475 6470.7.6.9 453.7.6.8 453.7.6.8 553.6.8	853268 107 141	10250 13200 16666 6583 8200 7500 6642 8750 6454
	3345778990 3333333344134884	2057501233 33343234	1888 1222 123 123 123	92221184788	1 1 1	4 2 1	27057500023 33334000234	2 2 5 10 7 9 5 6 12 9	1 1 1 5 3	270075509022 233334209022	26 20 37 35 40 28 19 30	1 4 1 2	11 18 22 32	8232081886 111886	48.75 49233550 4923550 4659613 4678 278	127 1206 142 1292 132	8.608 9.135 6.166 7.875 6.0503 10.333 4.791 3.175 4.775
	5678901 8888999 333333333333	742 141 522 47 49	79 21 21 25 25 24 31	11 29 17 3 18	1 1	1	70 139 221 17 39	28 34 57 4 11	26 2215	73 1503 1524 1749	7 21 13 49 21 417 417 36	1 1 3 1 1	16 28 17 49	3 118 7 142 16	1933 4190 37.67 41.42 3135 25.83	7 17 2 11 18 14 59	3,442 4,147 7,909 9,443 2,957 1,766 4,793
	4444567890 444444444444444444444444444444444444	3123752150	21247 1147 216 115	1379 199 195 25 344	1 2 1	4	3127659 597659 459	139 15 146 4 5	559 23	312344 59	3123631 458	3 1 1 2 1	1693 101 1	10 6 8 20 24 34 44	33.50 18.87 318.00 44.55 48.41 46.35 53.09	9233282 111111 11111 56	5.88 8 4 8 3 3 9 3 7 5 7 7 7 6 8 3 3 6 4 9 0 9 7 5 9 9
	4 4 5 5 5 5 6 7 8 9 0 1 4 5 5 6 6 6 6 6 6 6 6 6 6 6 6 6 6 6 6 6	13413097137 1341497127	11 11 1196744	2 0418790323	1 2 1	1 1 1 1 1	37 1653 412 448 486 177	7 339 144455	3	38 15513886067 27	37 1551138869967	1 1 4	1.	2 9518799023 23 221311	44.36 577.00 527.038 555.014 46.334 49.166 42.669	10 25 7 33 89 7 10 8	7.2 1 0 0 0 0 0 0 0 0 0 0 0 0 0 0 0 0 0 0
	44455555555555555555555555555555555555	548415888	37065817 115817 1169	18 14 98 4 110 77 15	1 1 2 2 1	1 1	564442472215	4133184455	1	544532227134 24132222	5453227134 132222	1 1		16 14 89 4 12 9 7 7	5 0 0 0 4 4 7 5 9 6 6 1 4 7 5 9 6 5 3 7 2 5 5 8 8 5 5 8 8 5 2 4 7 7 8 7 2 6 7 7 6 7 6 7 6 7 6 7 6 7 6 7 6 7 6	2502446330116	6,2,4 4 5 6,2,3 4 1 6,2,3 4 1 7,3,9 6 2 7,0,2 3 6 8,5 5 8,5
	0123456789 333333333333 55555555555555	2537576357	1211221122	1357347554	1 1 1	1	257275757 257275757	1083455285 155285	1	253235476356 2532353343	2532353556 2532353343	3 1 1	3	121 131121	55.73 53.08 40.88 34.88 45.50 45.62 59.73 462.7	69 1167 1177 1152 1152	7,833 9,831 6,817 6,176 6,313 5,791 6,783 6,783
	0123563456 555555555555555	8 23 37 1 9 4 27 2 3 4 22 2 3 4 3	1872 11623 1 22363	103024369514	1 2 1	2 2	8023718327 2223347	1 22	1.	28023598217 2123417	280235952123417	1	i	1 0 38 255 4 9 5 3 11 1 1	5 4 3 0 0 5 7 7 5 5 5 5 0 0 5 6 6 0 3 5 5 5 5 5 5 5 5 5 5 5 5 5 5 5 5 5 5	1413 8500 200 319	6,899 6,199 7,043 6,250 6,600 6,713 6,430 6,600
	587 588 589 590 591 592	30 41 38 26 30 15	2325 237 177 127	6 8 10 7 13 3	2	1 1 1	30 41 37 26 30 15	26772		9 4 5 8 8 8 8 1 5	29 39 35 26 30 15			5 7 10 13 3	55,00 44,28 53,80 37,57 51,15 53,3	19 15 13	6,9 1 6 6,4 8 1 6,3 6 6 5,2 6 6 5,5 1 6

For renter - occupied dwelling units and vacant nonseasonal not dilapidated units for rent.
For owner - occupied dwelling units and vacant nonseasonal not dilapidated units, for sale only.

HOUSING-BLOCK STATISTICS

Table 3.—CHARACTERISTICS OF HOUSING FOR WARDS, BY BLOCKS: 1950—Con.

,	1	T					,	welling u		FOR V	VAKDS	, ы	BLOC	KS: 195	60—Con.		
		A	ll dwelling ar	units by o	ecupancy	,	by co	ndition a	and	Oc	cupied dwe	lling un	its		et monthly rent ⁱ	Value of c	one-dwelling- structures
Ward	Block	Total	Owner occupied	Renter occupied	unap.,	Other vacant and non- resident	Number reporting	No private bath or dilap.	No running water or dilap.	Total	Person root Number reporting		Occupied by non- white	Number reporting	Average monthly rent (dollars)	Number reporting	Average value (dollars)
4	P	ART IN I	II BLOCK AF	UEA A]						
	2352345 2888888888888888888888888888888888888	6238983121 12542	3 15 85 12 16 6	3 2 3 11 29 24 15	1 2 1	1	6 3 8 15 28 5 40	3 4 5 12 17 12 12	1 3 4 2 5	6 3 8 19 27 50 40 21	6 3 8 15 27 49 40 21	2 5 1 4	1 4 1 12	2 3 9 13 30 24 14	28.6.6 26.44 32.92 43.40 32.95 23.00	1 4 6 13 10 12 3	4125 5750 3150 7400 5291 6666
	328 329 331 3332 3333 334 3389 390	30 462 477 20 18 230 18	10 12 21 10 12 1	30 33 41 37 166 198 27	1 2 2 1	1 2	30 461 469 181 227 18	20 20 20 16 99 155 14	1 1 3	30 452 47 17 18 20 28	30 45 62 47 17 17 19 27	1 3 1 1	1 2 1 1	3939583058 333113058	38,33 37,66 46,85 45,85 43,20 32,00 23,48 28,9	6 6 9 8 1	6166 6666 5833 11312
4	391 392	51 42	3 9 LOCK AR	47 31	1	2	50 38	39 17	1	5 0 4 0	50 37	4 3		48 29	37.47 41.75	1	
• • • • • • • • • • • • • • • • • • •	71 72 73 74 75 76 77 78	6 6 7 8 4 9 1	4 4 6 6 4 33	2 2 1 4 16			5 6 6 7 8 9 6	3 17 1	22	6 6 7 8 4 9 6	5 6 7 8 4 9 6	1 1		1 2 1 4 15	28.75 42.86	4 4 6 4 3 24	9.6 2 5 61 0 0 7.4 1 6 62 5 0 4.3 3 3 4.8 6 2 4.0 0 0
	79 80	21 5	1 6 3	4 2		1	2 1 5	17	12	2 O 5	2 O 5	1	6	3 2	13.56	15	2.453 5.933
	81 82 83 84 85 867 87 8114	9109296704	11 15 16 10 16 16 10 10 10 10 10 10 10 10 10 10 10 10 10	8 6 3 9 2 3 3 1 4	1		19 21 20 19 11 26 70 27	2 2 3		9199296704	11199 11129 1129 1129 124	1		7 6 4 8 2 3 3 1	38.42 44.66 32.75 39.87 63.33 80.00	10 14 16 9 10 14 22 10 18	7.1 5 0 6.1 2 1 4.6 6 2 5 7.4 5 5 0 8.8 2 8 1 0.6 5 0 9.8 3 3 0 8.5 0 0
	115 116 117 118 119 120 121 122	######################################	205 208 125 118 118	3 3 4 9 14 1 1 1	8	1	28685645	2 1 7 9 4 2	3 1	28 28 27 56 45 25 26 45	2 8 4 4 7 5 5 6 4 5 5 6 4 5 5 6 4 5 6 6 6 6 6 6 6	1 2		3 6 7 12 10 6	46.00 41.66 50.00 40.42 36.08 53.50 50.00	20 23 18 14 14 13 14	8195 6869 5388 5314 6876 7521 3625
	124	17 33	9	8 15	1		33	21	6	17 32	17	1 2	4 2	6 15	31.00 31.53	7	3.385 3.583
	126 127 128 129 130 1332 1334 135	47 34 29 38 33 33 24 16	13 165 24 14 157 24 157 24 1	34 17 4 14 17 12 11	1 6 2		41 31 28 38 33 30 25	23 18 6 16 8 6 11	6825	47 33 29 38 31 27 28 24 16	46 39 39 317 28 45	1 7	2 1	33 17 14 15 14 12	31.53 45.30 31.17 36.75 38.64 39.28 59.28 39.25	12 11 18 112 112 124 14	3.583 3.962 5.818 4.116 6.845 6.291 8.6287 8.714
	1373 1354 15567 1557 1550 11550	23 119 123 248 2019	221710545558	1 2 1 3 7 13 5 14	1	2	22 118 12 13 22 45 20 31 9	5 6 3	3	23 11 19 12 13 22 47 29 8	2 3 0 8 1 2 2 2 5 2 9 8	2	1	1 2 1 3 7 13 13	81.66 59.28 41.30 47.60 31.53	21 1160 147 121 117	84 28 92750 9400 1000 1000 17500 5500
	161 162 163 164 165 1667 1668 169	40 444 359 430 435 430 435 435 435 435 435 435 435 435 435 435	21122224912	18 112 24 232 113 117 117 117	3 3 1	2	734477 437 437 437 3384	169 23 12 14 15 11 15 16	14 9 4	39 26 44 34 54 43 37 30 83	395344 334 344 37 364 37 37 384	1 4 2 1	2 1 5 5 5	16 10 29 26 32 20 14 15	40.31 33.80 47.24 43.61 37.46 40.30 38.71 35.62 41.86 46.63	16 12 10 11 15 17 16 19	4.718 61.91 61.60 51.81 5.306 5.8818 6.593 6.915
	171 172	35 19	22	13	1		3 4 1 9	10	2	3 5 1 8	3 5 1 8		1	12	39.41 54.50	15	6700 7181,

For renter - occupied dwelling units and vacant nonseasonal not dilapidated units, for rent.

For owner - occupied dwelling units and vacant nonseasonal not dilapidated units, for sale only.

TOPEKA, KANS.

Table 3.—CHARACTERISTICS OF HOUSING FOR WARDS, BY BLOCKS: 1950—Con.

		Al	l dwelling	units by o	cupancy		by co	velling u ndition s ing facili	.nd	Occ	upied dwel	ling un	ita		et monthly ent ^t		ne-dwelling ructures
Ward	Block	Total	Owner occupied	Renter occupied	Vacant non- seasonal not dilap., for rent or sale	and non-	Number reporting	No private bath or dilap.	No running water or dilap.	Total	Persons room Number reporting		Occupied by non- white	Number reporting	Average monthly rent (dollars)	Number reporting	Average value (dollars)
4	177901237456 11888556	9486089 38833889 899	58991153 11991155 1156115	169 177 115 115 139 26	523	1	927 327 330 230 2638 86	3 3 3 9 6 9 9 2 7 2 3	1 2 5	94869895561 23222538	94869895561	1 1	3	1596454489 111114886	3 4 2 6 2 8 4 4 5 2 2 8 4 3 9 7 2 1 4 3 8 4 2 7 4 4 4 5 8 8 8 7 8 8 8 8 7 8 8 8 8 8 8 8 8 8 8	112 12 19 8 9 55 87	8.25 8.22 10.18 8.54 5.62 6.13 5.26 6.74
۰. 5	187	61	14 LOCK AR	ERA A	3		61	9		5 8	5 8	1		46	4 4.8 6	5	7.50
	4 5 5 4 5 5 6 7 8 9 4 5 5 5 4 5 5 5 4 5 5 9 9	416371692 15	21 7 22 22 25 10 8	2 0 8 1 4 6 6 1 2	1	1	40 16 3 26 31 16 8	11 6 12 18 5 1	1 2 1	4153 26161 169 15	39 153 261 169 15	1	1 16 8	18 9 1 3 4 6 1	43.77 39.22 25.00 26.25 39.50	15 4 1 21 21 8 8	4.1.2 2.3.0 3.5.1 5.4.3 4.5.0
	460 4656 4667 4668 4668 4678 4672	27 37 115 27 18 72 18 72 12	22 27 10 16 11 21 3	5 9 3 5 9 7 1 10 14	2	2 1	27 35 12 157 187 324 12	9 24 9 8 10 7 25 4	1 8 5 8 7 4 1 1 7 4 1	27 36 13 15 26 15 31 12	26 36 13 155 28 31 12	1 3 1	17 9 15 24 14 5 31	4 8 8 2 6 6 1 1 1 4	43.75 30.37 36.50 33.00 20.80 46.00	20 21 90 12 11 16 38	4.00 3.20 2.55 3.45 1.5 4.86
	486 487 4889 4991 4993 4994 4996 4997	48 58 45 17 86 7 177 310 4	12 14 22 13 4 5 5 11 20 24	36 41 21 3 4 1 2 6 10 18	1 1 1	1	46 58 437 18 67 17 329	7 21 21 4 8 3 7 16 6 1	52 617 1204 1	48 55346 18667 17004	48 54 43 18 67 160 329 4	3 1 2 1 3	8 5 67 28 27 4	31 42 21 4 4 1 2 4 7 17	47.32 39.09 39.80 56.25 13.75 17.25 18.00 36.17	6 1081135550924	5.7 5.30 5.30 1.5 1.5 1.5 2.32
	9903456789 555555555555555555555555555555555555	19 13 4 13 6 16 16 9 22	16 11 4 2 3 5 10 9	3 2 1 3 1 4		2	16 13 4 3 6 6 15 22	7 6 2 2 2 5 14 9	2 1 2 10 8 18	19 13 4 366 14 22	17 13 3 6 12 22	1 2	10 9 4 1 11 11 9 22	2 2 1 1 4 7	18.50 22.00	16 11 4 23 4 9 9	3.5 3.5 3.0 3.8 3.8 1.8 1.2 1.3
	5 1123456789 5511116789	13 21 14 10 35 65 2	9 12 3 10 6 3 2	4 8 2 4 4 4 3 2 3		1	13 21 5 14 10 35 65	11 15 4 11 10 3 4 6	10 12 4 9 10 3 4 6	13 20 5 14 103 55 55	13 20 5 14 10 35 5 5	1 1 1	12 19 5 14 10 3 5 5	3 7 2 2 4 3 2 2	15.00 15.28 16.75 11.66	9 11 3 10 4 3 2 3	1.4 2.2 1.7 1.5 5 5
	2345678978 2222222244 555555555555555555555555555	70114 361 341 341 3728	378 177 1225 225 206	43 66 174 218 118 40 116 12	1	1 2 1	7 10 14 35 41 28 40 64 34 27	3 29 22 15 18 12 14 10 12	3 2 9 18 135 142	70444 1341 2405 38	7 104 134 41 28 40 63 36 28	1 3 2 2 3 2 1	12 1 1 28 13	43 6 17 23 107 37 152	38.75 48.33 16.50 29.88 37.73 18.60 30.35 49.05 36.73 35.91	26 B2 9 1 1 9 1 1 4 1 1 3 1 3	5,0 3,0 4,6 5,3 2,7 4,3 4,4 4,1,7
	5 5 5 5 5 5 5 5 5 5 5 5 5 5 5 5 5 5 5	200289122253	15 18 6 8	5 2 1 1 1 2	1		20 20 8 9	6 6 2 3	2 3 1 1	20 20 7 9	20 20 7 9	2	20 13	1 1 2	21.50	14 15 6 8	2.6 3.7 4.5 4.2
	5 6 5 5 6 6 5 6 7	25 14 15	1 6 9 1 2	7 4 3	1	1 1	25 14 15	20 10 7	6 5 3	23 13 15	23 13 15	1 1	23 11 14	5 3 2	35.80 10.33		2.6 2.4 3.5

For renter - occupied dwelling units and vacant nonseasonal not dilapidated units for rent.
For owner - occupied dwelling units and vacant nonseasonal not dilapidated units for sale only.

HOUSING—BLOCK STATISTICS

Table 3.—CHARACTERISTICS OF HOUSING FOR WARDS, BY BLOCKS: 1950—Con.

		7	all dwelling	units by o	ccupancy		by co	welling u ondition a oing facil	and	00	cupied dwe	Iling ur	nits	Contra	act monthly rent ¹	Value of unit	one-dwelling structures
Ward	Block	Total	Owner occupied	Renter occupied	Vacant non- seasonal not dilap., for rent or sale	Other vacant and non- resident	Number reporting	No private	No running water or dilap.	Total	Persons room Number reporting		Occupied by non- white	Number reporting	Average monthly rent (dollars)	Number reporting	Average value (dollars)
5	55577774567 55777775777 5577775777	11175 11175 1122 1125	7037 142 143 159	333 138 90 10 127 9	1	1 1	11375326565 1122 1125	12004 1004 2776	2 1 4 1 3 1 4	11365325565 1122 1125	03655225545	1 2 5	2 459 1144 1459	3337991249	32.00 31.03 35.21.4 28.7.7 30.7.7 35.7.7	69143041153	377453 377753 377723 337720 344035 4413300 544035
	5789 5788 5588 5588 5588 5588 5588	16 231 40 17 14 8	11 11 13 31 9 31 10	12 12 8 9 8	1	1	1223 1 7 1 1 1	5820 10 8133	1 1 5 3	15 23 21 40 17 13	15 231 40 17 133	1 2	159 16 1 14	1 1 1 1 1 1 1 1 1 1 1 1 1 1 1 1 1 1 1	4 0.0 0 2 5.3 3 1 5.2 5 4 4.5 6 3 1.6 6 4 6.6 6	10 11 13 26 4	3.600 3.854 4.400 4.407 4.875 4.166 6.222
	8 9913456899 8 89999999999 5 5555555555	1 11132029942	3 8 15 7 7 20	ଷ ଅଷ୍ଟର	4	1	3 9 19 14 22	3 3 4 6	1	3 10 18 9 10 22	3 10 18 9 10 22	1 1 1	1	2 3162	2733 30.66	2 8 135 20	3.100 4.437 5.076 9.500 8.755 7.550
	601 603 604 605 606 607 608 609 610	1923438692 122 122 22 2	10 82 22 11 25 80	1 1 1 1 1 2	1		89 22 23 43 18 25 29 22	1 2		12 92 23 12 8 8 9 2 2 3	1 29 23 4 2 8 5 9 2 2	1		1 1 1		118 210 204 128 238 200	8 4 9 5 7 2 1 2 1 7 2 9 3 1 2 1 2 2 9 3 1 1 2 2 9 3 1 1 2 1 1 1 1 6 7 9 1 6 0 0 0 0 0 0 0 0 0 0 0 0 0 0 0 0 0 0
	612 613 615 616	3 1 15 1	1 12	3		1	3 15	2 7	1	3 14	3 14	1	4	1 2		1 9	4,477
5	593	ART IN BI	OCK ARE	AB.						.						-	
	595 596 597 5997 5990 602 602	1417114590 21332222	14 120 193 150 175 207 15	9 17 11 8 8 5 12 5	1	1	315112490 2135122290	5 3 1 7 1 1 7 4 2 4 4	3 3 2 2	3 117 3 137 2 2 2 2 2 2 2 2	21179913 22222222222222222222222222222222222	1 2 1	10	10 16 11 87 5 11	5 1.6 0 3 9.0 0 3 9.6 3 4 8 1 2 4 5 0 0 4 5 2 0 3 4 0 9 3 8 7 5	7 114 15 113 114 116 111 112	7.642 4.181 5.178 5.935 7.359 67.714 7.125 7.625
	627 628 631 631 633 634	21 23 18 17 17 17	19 14 14 14 11	2 9 3 2 6 10	1	1 1 3	20 23 16 17 17	1 13 1 8	1 1 1	21 23 17 16 17	21 23 17 16 17		2 1 2 3	28326	37.62 43.66 33.33 46.66	19 13 11 12 11	6.152 6.907 6.272 4.375 3.272 5.590
	635 636 637	25 26	18 19	7 7			25 26	6 2		25 26	25 25	1		7 7	43.28 51.71	15	7,000 5,730
	638 6669 6670 6772 6773 6775	121112138 11111111	80 13 13 16 10 17 5 8	1951	1	1 1 1 1 1 1	1098 1564 1292 118	7 2 3 1 2 2		9984641928	98834300 211120 107	1		185	38.00 63.00 37.50 58.33 29.00 35.75	96129 1677 17363	6.744 7.468 8.5000 7.628 8.647 10.006 7.230
	6778901237 668888888888888	17537779823	111967646	4 4 3 1 1 5 1 2		1	155277797	2 135326	2 13	155 127 77 97	15 14 11 7 7	1	1 2 5 4 7	4 4 3 1 1 4 1	38.75 40.75 52.66	99836635	5,666 6,000 4,875 8,333 2,666 4,833 8,333 2,120
	690	5	5	2			5	7	1	13	13		1	2		11	3,954 7,200

¹For renter - occupied dwelling units and vacant nonseasonal not dilapidated units for rent. ¹For owner - occupied dwelling units and vacant nonseasonal not dilapidated units for sale only.

Table 3.—CHARACTERISTICS OF HOUSING FOR WARDS, BY BLOCKS: 1950—Con.

,		A	ll dwelling ar	units by o	ccupancy		by co	velling u ndition a ing facil	ınd	Ос	cupied dwe	lling un	its		et monthly rent ¹		ne-dwelling tructures
Ward	Block	Total	Owner occupied	Renter occupied	Vacant non- seasonal not dilap., for rent or sale	Other vacant and non- resident	Number reporting	No private bath or dilap.	No running water or dilap.	Total	Persons room Number reporting	n 1,51	Occupied by non- white	Number reporting	Average monthly rent (dollars)	Number reporting	Average value (dollars)
5	691 709 7101 7112 7113 71158 719	28 66 39 105 102 2	2 2 3 3 3 2 8 4 5 7	6321166		1	275638959	3 1 3 7 3 6	1 1 5 1 2	28 65 3 9 10 10	28 65 3 9 10 5	3	1 1 7	4 3 2 1 6 3	37.50 44.33 28.83 20.00	1 1 55	6.8 3 3 5.3 3 3 4.6 4 2 2.6 8 0 3.9 0 0
	72223 72223 72223 7223 7225 7222 7222 72	3 7 129 12 14 11 6 14	3 7 9 8 9 10 7 5 5	3123411	1	1	3 7 12 9 12 14 11 6 4	23 1 8 1 13	1 1 3 1	3 7 12 9 11 13 16 6 14	37 129 111 113 116 64	1	1 1 3	212331	27.56 46.56	3 7 9 7 8 8 7 4 5 1	21.666 6.100 4.31: 5.076 4.87: 4.420 5.000 2.840 18.71:
	730 731 733 734 735 736	12 7 10 6	10 7 4 6 4	2 2 3 4 2			12 8 7 9 6	2 3 3 3	2 3 2	12 9 7 10 6	12 9 7 10 6	1	1	2 1 3 3 2	4 2.6 6 2 2.5 6	8 7 3 6 1	1 6.8 7 8 8 7 8 8 5.3 3 3 2.7 5 6
6	1234568901 555555566	10 29 11 7 3 4 11 18	7 24 10 7 3 3 4	35 1 7 55 2			10 29 11 7 2 4 11	3 6 1 2 2 4 3	3 4 1 1 2	10 29 11 7. 3 4 11	9 29 11 7 3 3 11 8	1 1 1 1	1	22 4 1 1 6 5 2	30.00 32.50 33.20	73 107 22 10 10	5,3 5 5,6 8 6,4 0 4,7 1
	6556789901 6666689901	231657 31657 1173 1173 1173 1173	124 1055 123 123 123	29 25 25 26 3			31 31 65 157 31 5 16 25	23133	2	31 31 157 117 315 165	31 31 15 17 31 16 25	1		282526	53.62 51.00 49.66 41.66	1 4 7 10 2 5 6 0	5.00 7.25 6.38 7.33 9.97 11.80 10.96
	934599599999999999999999999999999999999	25 9 0 1 5 5 1 4 4 4 4 1 2 1 6	21 68 94 12 13 10 13	4 3 2 6 1 2 6 1 2 3			25 9 10 15 14 14 14 12 16	1 3	1 1	25 10 15 14 14 12 16	25 9 10 15 14 14 12 16		1	4315105100	47.50 42.66 53.00 50.00	20687415301	8.08 5.43 6.14 4.87 6.00 5.30 4.92 3.96
	102 103 104 105 106 107	58 18 9 19 12 10	37 14 7 16 12 9	2 1 3 2 3	1		53 17 9 19 12 10	11 2 1	7 2 1	58 17 9 19 12 10	51 12 8 19 12 10	6	:	18 3 1 3 1	4294 4000 53.66 59.33	26 13 6 15 12 9	5.38 6.20 7.58 6.08 7.62 9.44 7.66
	109 110 111	28 5 26	2 4 5 2 0	6			28 5 24	8		2 B 5 2 6	2 8 5 2 6			5	5 2,0 0	5 16	9,00 10,81
.•	1128 1339 1442 1443 1445 1447	8488897606 13322	63326664171 21664171	2155233455	1	,	8 4 8 8 7 9 5 5 0 5 2 5	1 42 13613	2	8 4 8 1 1 1 1 1 1 3 7 3 7 5 0 6	8 4 187 117 133 205	1	1	@ 155@ 1 @ 555	4220 63.00 39.00 38.33 42.00	53111640257 121113211	11.20 13.33 11.50 7.81 6.81 6.90 7.47 5.73
	14490 1551 1577 1772	30 28 19 24 9 6 22 30	22 22 17 17 6 14 17 15	8 6 2 7 3 5 8 3 2 1 2			30 27 19 24 9 6 21 30	1 7 3 4 3 2	3	30 28 19 24 96 22 30	26 28 19 24 96 21 29 17	1 4		8 5 1 7 3 4 8 1 3	45.00 44.20 37.14 58.33 38.50 47.50 51.61	191544 1144 114 114	7.9 2 61.0 8.8 6 12.05 31.25 9.1 6 8.1 8

For renter - occupied dwelling units and vacant nonseasonal not dilapidated units, for rent.
For owner - occupied dwelling units and vacant nonseasonal not dilapidated units, for sale only.

HOUSING-BLOCK STATISTICS

Table 3.—CHARACTERISTICS OF HOUSING FOR WARDS, BY BLOCKS: 1950—Con.

		A	ll dwelling ar	units by o	ccupancy		by co	welling u ndition a ing facil	ınd	Oce	cupied dwe	lling un	its		ct monthly rent ¹		ne-dwellin tructures
Ward	Block	Total	Owner occupied	Renter occupied	Vacant non- seasonal not dilap., for rent or sale	Other vacant and non- resident	Number	No private bath or dilap.	No running water or dilap.	Total	Persons room Number reporting		Occupied by non- white	Number reporting	Average monthly rent (dollars)	Number reporting	Average value (dollars)
6	203 204 205 207	9 10 11 2	5 6 8	4 4 3			9 10 11	4		. 9 10 11	9 10 11			3 4 3	4333 6625 5833	3 5 8	823 902 911
	208 210 211 212 213 214	20 16 19 26 5	19 13 17 22 5	1 3 2 4	-		20 16 19 26 5	1		20 16 19 26 5	20 15 19 26 5	1		1314	5 6.6 6 5 9.5 0	17 11 17 20 4	8.0 7 6.4 5 9.0 6 7.3 6 8.0 6 8.1 2
	215 216 217 218 219 220	17 7 5 26 27 27	15 7 5 19 26 24	1 6 1 3 2 2	1	1	17 7 4 24 27 27			16 75 25 27 27	15 7 25 27 27	1		1 5 1 3	6720 52.00	13 5 4 18 24 21	7.9 : 7.9 : 9.5 : 11.7 : 8.6 : 8.3 :
	221 222 223 224	7 11 18	5 11 10	2 8			11 18	2		11 18	7 11 18	1 2		2 2 6	44.16	1 3 11 9	9.0 (8.0 (7.7)
	57890143145 222255555555555555555555555555555555	20 10 17 12 13 13 13 16	17685472 11285	3 22 13 151	2 1		20 10 16 13 13 13 13	1 2 2 2 1	1 2 1	20 10 17 10 12 13 31	20 10 17 5 10 12 13 31	1 1 1	1	2 1 4 1 3	48.75 50.00	17 6 7 15 6 10 12 23	7.3: 11.3: 10.5: 8.6: 9.0: 6.1: 6.1: 6.7: 12.2: 9.5: 9.7:
	236 237 238 239 240 241 2443 2444 274	23 17 26 11 10 21 21 21	214 214 1199 1198	131 12425	1	1	21 21 26 11 26 11 121 14 21	1 1	1	29 27 25 110 214 121 23	2 9 2 2 6 4 1 1 1 1 1 1 1 1 1 1 2 2 3			131 12426	55.00 40.50 45.83	9 16 11 22 11 9 19 19	81 82 93 84 95 81 79 84 77
	2777890123 2777888888888888888888888888888888888	15 17 16 22 19 16 29 12 29 12 29	1073017 2217 1222 1222	5 3 2 2 13	_	1	1576 2219 1447 2279	2 4 1		1576221965599	15 17 16 22 21 19 16 28 9	1	1	5 3 2 2 2	46.40 51.00	8 17 10 18 20 15 15 23	10.7 8.4 9.0 9.0 10.6 10.6 9.6 7.7
	28678901234 88886999999	2591 2591 2511 2511 1111 1111	20 20 171 23 114 110 14	14162112	1	1 1 1 2 1	23 25 19 21 16 16 12 13	5	1	214 129 129 115 1122 114	214 129 129 115 1122 114			131 62112	68.33 59.16	19 20 17 21 21 12 13 10	9.5 9.0 7.9 8.4 8.4 9.5 10.5
	295 296 297 298 299 300 301	6 20 14 19 4 16 25	5 16 14 18 4 13	1 3 1 5	2	1 1 2	5 20 14 19 4 16 25	1		6 19 14 18 4 14 23	6 19 14 18 4 14 23	1	-	1 3	5 3 .3 3 3 6 .2 5	5 14 12 18 3 13	134 7,7 8,2 6,8 10,0 6,9 8,4
	303 304	16 13	13	а	1		12			15 13	15			\$		13 13	8,8 8,9
	305 306 307 308 309 310 311 312 313 345	29 23 17 24 16 21 22 45 12	25 25 11 10 17 13 1	1 1 2 5 4 1 5 6 1	2	1	27 22 17 24 16 21 22 45	2 4		26 23 17 24 15 27 24 12	25 227 217 21317 2252 413	1		111531 551	55.60 38.33 45.40 52.00	26 20 15 17 8 20 16 39	102 109 108 84 73 79 70 80
	346 347 348 349 350 351 352	24 22 90 21 9 21 9	19 19 17 19 47	5 3 2 1 1		1	24 22 19 20 10 4		# 	12 24 22 19 20 10 4 8	1 2 4 2 2 9 0 0 1 4 8	2	1	1 5 1 2 1 1	62.00	10 17 17 17 19 8 4	9,8 11.7 10.4 10.4 22.2 8.1

For renter - occupied dwelling units and vacant nonseasonal not dilapidated units for rent.

For owner - occupied dwelling units and vacant nonseasonal not dilapidated units, for sale only.

Table 3.—CHARACTERISTICS OF HOUSING FOR WARDS, BY BLOCKS: 1950—Con.

		A	ll dwelling ar	units by o	cupancy		by co	welfing undition a	nd	Ос	cupied dwe	lling un	its	Contra	ct monthly rent ^t	Value ² of c	ne-dwelling tructures
Ward	Block	Total	Owner occupied	Renter occupied	Vacant non- seasonal not dilap., for rent or sale	Other vacant and non- resident	Number reporting	No private bath or dilap.	No running water or dilap.	Total	Persons roos Number reporting	1.51 or more	Occupied by non- white	Number reporting	Average monthly rent (dollars)	Number reporting	Average value (dollars)
6	5555556666 55555566666	3769911139113 1113943	36 15 18 18 10 12 17 13	11 11 11 11 11 11 11 11 11 11 11 11 11		1	376 199 111 213 113 113	1	1	3768 119 111 213 114 3	37679111381330	1		11 1 1 2	5318	363 187 110 1127 1138	1353 1237 1237 1250 1883 12,34 9,71 18,35 8,73
	36667901233 377770 377770	15 19 21 18 22 21 21 28	13 18 21 16 16 21 20 16 16	2 1 1 2 5 1 1 1		1	15 19 21 18 221 217 28	1 1	1	159 21 21 21 21 21 27 27	1931811177 2122277			2 1 1 5 1 1 10	4 9.8 0	13 18 21 15 15 13 14 16 15	8.63 13.67 9.76 9.70 9.80 9.80 11.53 8.29
	405678990234114	1834 2246 1122 12593 13	15 18 19 16 17 19 17 18 16 10	355 132731	1	1	1834 216 122 123 125 13	1		1834 246 1182 1295 911	12216829591 1221121211		1	254 132731	38.00 44.50 61.00 70.00 67.56	15 17 16 17 18 17 13	783 722 707 789 1075 1075 1238 1035 965 792
	415 416 417 418	23 22 21 22	21 19 19 21	2 3 2 1			23 22 21 22			23 22 21 22	23 22 21 22	1 1		2 3 2 1	5 8.3 3	20 18 18 20	1054 1005 1221 1062
7	1234567890 10	1 11 13 16 11 17 12 7 9	9 11 12 8 10 9 6 6	2 1 2 3 4 3 1	1 2	2 1 1	11361142697	232466122	2 2 2 1 1	11241142697	11240 112697	1	1	1123332	4 0.0 0 3 0.0 0	9 10 12 8 8 8 6 4 5	225 548 558 508 541 655 548 678 678
	123 145 115 118 119 20	126738622999	13341240 111240 12176	252411113	1	1111	1565862299	2 6 2 4 6	2 2 3	1357 1365 1289 1219	3528551289 12111 1211	2	1 1 1	1 1 2 4 1 1 1 1 3	3 8.7 5 2 6.6 6	13 23 12 10 10 10 21 16 12	7.8 6 6.9 5 5.8 2 5.7 0 7.8 1 7.0 0 6.3 6 5.7 9
	1 2 3 4 5 6 7 8 9 0	11211122 19	1 1 2 2 2 2 2 2 2 2 2 2 2 2 2 2 2 2 2 2	2 18 23111124 11	1	1	11211122 1	2 2 2 1 8 4 1 3 4	1	2684516848 11221122 1	12 167 145 126 284 18	1 2	1	2 1 7 2 3 1 1 1 1 2 4	48.57 32.66 47.00 61.25 22.50	8 14 17 11 10 9 14 15 2	5.68 5.62 5.47 5.22 5.00 5.82 6.25 5.11
	31 32 33 34 35 37 38 39 40	187961179011 211221	1585 158 158 1167 1169	4 2 1 3 2 2 3 1 2	1 2	1 1	7796179011	7432224262	2 2 1 2 2 1 2 2 1	7786168071	17 17 18 16 216 119 117 21		1	3 1 1 1 3 1	3 8.3 3 4 5.0 0	11 14 18 17 13 16 15 19	6.0 5 5.6 0 5.9 2 5.6 0 6.5 1 5.6 2 5.3 3 5.3 6 6.5 6
	41 42 43 44 45 46 47 48 49 50	18907118816505 1816505 18	1762114 1144114 1173 12	5 14 5 4 4 4 4 5 6	1	1	1 8 9 0 7 7 7 7 6 5 0 5 1 7 1 1 2 5 1 7	214622 135 2	2 1 1 1 3 2	1 807886405 18	1680711881164 2171881164 1180118	1 1 1	1	4 4 4 3 3 3 3	29.00 33.75 43.75 36.25 50.66 46.66 43.33	1 2 7 1 5 1 1 1 1 1 1 1 1 1 1 1 1 1 1 1 1 1	68 8 8 8 8 8 8 8 8 8 8 8 8 8 8 8 8 8 8

For renter - occupied dwelling units and vacant nonseasonal not dilapidated units, for rent.
For owner - occupied dwelling units and vacant nonseasonal not dilapidated units, for sale only.

HOUSING-BLOCK STATISTICS

Table 3.—CHARACTERISTICS OF HOUSING FOR WARDS, BY BLOCKS: 1950—Con.

		T	ll dwelling				Ali de	welling u indition a	nits und		cupied dwe		-	Contra	oct monthly		one-dwelling- structures
Ward	Block	Total	Owner occupied	Renter	Vacant non- seasonal not dilap., for rent or sale	Other vacant and non- resident	Number reporting	No private bath or dilap.	No running water or dilap.	Total	Persons roor Number reporting		Occupied by non- white		Average monthly rent (dollars)	Number reporting	Average value (dollars)
7	55345555555555661	18 18 24 7 13 15 10 12 19	151 118 1139 1139 118	3761221111			178272 12272 1150629	459417321	1004 00 1	18 18 247 13 15 10 12	188 183 77 150 106 129	1 4 1 1 2 2	1	274121 111	4257 3500	12 9 16 5 11 12 9 5	51222 51222 5581 33318 4498 4498 4400 52023
	62 79 81 82 83 84 85 86 7	19 19 13 15 12 11 11	16 18 9 4	1 1			19 19 12 5	1 2		19 19 13 5	19 18 12 5	1		2 1 3 1	48.33	15 17 7 3	5.613 6.588 6.814 4.333
	88991235679	61165 1155 1157 1177 11	6 9 14 9 15 13 26	2212			10 16 11 15 14 27	4 6 3 1 3 1	3 5	6 11 16 5 11 15 14 27	6 1165 1155 147 11	3 1 1 1		1 2 1 1 1		67 134 99 143 26	2.8 0 0 2.6 7 1 4.6 1 5 7.2 5 0 6.3 2 1 5.9 0 0 6.0 2 6 5.6 8 0
8	173 342 3443 3744 3775 3776 3778	112572 22122 32232	17 15 20 22 25 18	4 6 7 7 6 2		1	2247 221 221 223 230	4 11 5 3 2 3	2 1	21 215 227 221 20	21157 2113 2310	1	18 21 10 1	4 5 7 4 6 1	27.50 30.60 22.85 42.50 46.00	16 14 8 19 22 23	6.4 3 7 4.5 5 0 6.0 8 7 6.7 6 3 6.2 5 0 1 0.3 0 9 5.9 0 6
	37 9 0 1 5 5 6 7 8 9 9 9 9 9 9 9 9 9 9 9 9 9 9 9 9 9 9	9 QOJ9QB5QBQ 3 Q33QQQQAQQ	2 1252122222	16 7334414647	1	2 1 1	8 1018172272 8 23322223272	7 23 2 7 6	2	9 0059084081 5 85588888888	3 9038274081 3 1332222323		1	16 7 3 3 4 3 1 3 7 4 8	52.00 42.00 45.00 33.66 43.50 52.00 42.66 53.71 48.752	14 968 224 17 25 122 122 128	7.3 3 5 7.0 0 0 8.2 9 2 9.5 8 3 1 2 4 7 8 9 6.6 5 9 6.6 5 9 7 2
	90112345678	17 16 7 26 21 13 21 17 20 21	173551951590	2 1 8 2 1	1 2	1 1 2	17 167 261 130 17 20			17 15 26 21 21 21 21 20 21	17 13 55 25 27 17 20 20			1 1 7 2	73.00	17 13 6 24 21 10 113 18	10.270 11.369 9.5545 11.5442 10.850 9.818 12.9255 13.472
	429 431 433 433 433 433 433 433 433 433 433	2 1 2 1 4 1 8 5 6 7 2 2 2 2 2 2 2 2 2 2 2 2 2 2 2 2 2 2	7 10 6 6 2 5 0 5 0 2 2 2 2 2 2 2 2 2 2 2 2 2 2 2 2 2 2 2	4 25893516	1	1	2 1 2 1 3 0 8 5 5 6 2 2 2 3 5 2 2 2 2 2 2 2 2 2 2 2 2 2 2 2	3 3 3		2121418566 221418566	2 1 2 2 1 4 1 8 5 6 6 6 2 2 2 2 2 2 2 2 2 2 2 2 2 2 2 2	-	1	4 25 8 8 3 5 7	3925 5620 4537 5337 50.00 61.00	16006195959 12195959 12195959	9281 82750 7450 8476 7978 8836 8836 8840 9757
	439 440 441 447 465 466 468 469 470	21 27 24 30 36 34 24 18	20 24 21 24 20 26 20 15	1 2 2 5 15 6 3	1	1 1 1 1 1	19 27 24 28 23 22 21 21 29	ଷ ଅଧ୍ୟ ଅଧ୍ୟ	1 2	21 22 23 23 23 23 23 23 23 23 23 23 23 23	2153 2941137 2170	-1	1 1 1	122 555332	4620 5520 4020 71.66 56.66	16 24 20 18 16 20 18 13	11.625 10.362 8.945 7.766 8.687 8.950 9.750 9.750 10.305
	471 472 473 474 475	19 22 23 24 20	18 18 20 21 20	1 4 1 2	1	1 1	19 22 23 24 20	1	-	19 22 21 23 20	19 22 21 23 20	-	1	1 4 2 2	52.50	18 17 18 19 20	9,022 10,529 9,361 11,421 13,925

For renter - occupied dwelling units and vacant nonseasonal not dilapidated units, for rent.
For owner - occupied dwelling units and vacant nonseasonal not dilapidated units, for sale only.

Table 3.—CHARACTERISTICS OF HOUSING FOR WARDS, BY BLOCKS: 1950—Con.

		A	ll dwelling ar	units by o	ccupancy		by co	velling u ndition s ing facili	ind	Oc	cupied dwe	lling un	its		et monthly rent ⁱ	Value of o	ne-dwelling tructures
Ward	Block	Total	Owner	Renter	Vacant non- seasonal not	Other vacant and	Number	No private	No running water	Total	Persons	n.	Occupied	Number	Average monthly	Number	Average value
	ļ	Total	occupied	occupied	dilap.,	non-	reporting	bath or dilap.	or dilap.	10081	Number reporting	1,51 or more	by non- white	reporting	rent (dollars)	reporting	(dollars)
. 8	476 477	5 19	5 18	1		-	. 5 19			5 19	5					5	1350 1333
	479 480 481 482 483 484 486	17 11 17 24 18 15	17 10 16 19 17 15	1 1 4 1	1	-	17 11 17 24 18 15	:		17 117 23 18 15	59 17 117 218 115 110			1 3	6333	18 17 10 16 20 16 14	1291 1410 1487 1290 1612 1596
	487 488 489 490 491 492	14 10 18 9 12	14 10 18 9 12	1			14 10 18 9 12 8		-	14 10 18 9 12	1 4 1 0 1 8 9 1 2 8			1	,	14 10 17 9 12	1652 2090 1673 1716 1958 2883
	494 495 496 498 499	2 7 8 12 2	7 8 12				7 8 11	5 5		7 8 1 2	6 8 12					6 8 11	4000 2906 2381
	500 5002 5003 5005 5006 5006 5008 5009 510	122 122 17 114 2 8 27 36	11 12 21 16 11 24 6 4 27 30	1 1 2 1	1	1	122 227 17 128 27 27 36	2		1122 1122 1124 857 234	1.1 1.2 2.7 1.1 2.4 8.5 2.7 3:4		1	11 11 2	*:	9 12 216 11 24 6 37 29	2400 2566 1430 1528 1131 1285 1375 1170
	5112 5113 5114 5115 5116 5117 5118	31 19 18 15 18 3	29 17 16 14 16 2 12	1 2 2 1 2 1 5 7		1	31 19 18 15 18 3	1 2 2	1 1	30 19 18 15 18 17 20	30 19 18 15 18 27 17		1	2 1 1 2 1 5 7	3520 39.00	29 15 15 12 14 2	11.5 4 9.4 6 12.9 6 11.9 4 8.6 2 11.5 7 8.8 3
	5190 5227 534489 5555 5555 5555 5555	159 628 54380911221078	117 234637865111111111111111111111111111111111111	1 11 247 144 146 433 441	2	1	149 51189 1207 1207 18	8 8 3		12 54333127111111111111111111111111111111111	158 5408 5309 1200 117	1	1	10 1827542231	57.60 48.95 49.33 50.71 45.60 48.75 58.33	14 1 171904 115607	9.9 7 7.1.26 88.4.15 14.2.7.12 11.17.7 10.07
	55.578.9.05.55.55.55.55.55.55.55.55.55.55.55.55.	167 110 117 113 113 147	154 100 111 111 123 7	1 2 5 6 3		1	16 17 10 16 17 12 12 3	6.1	1	11605732347	166 104 147 133 123 47	1	1 2	1 4 5 2	41. 25 56.00	15 13 10 8 9 8 11 3	9,3 8 10.5 1 11.5 8 6,9 8 12.0 0 31.0 0 34.0 0 15.6 6
	5667 5668 55689 5772 5773 5775	1265 115 115 114 113 114	126 158 139 100 100 110	324 44 32 3	1	1	165 115 114 114 114 114		T. LANGE AND THE CONTRACT OF T	1 6511534324	1 2 6 5 1 1 1 1 1 1 1 1 1 1 1 1 1 1 1 1 1 1			5255222	50.00 38.33 48.33	11 6 15 8 11 8 9 9	227 241 271 91 116 77 94 108
	576 5778 5579 5588 56004 6005	11 12 6 12 9 247 105 18	8 10 5 11 14 19 12 8	3 1 1 2 7 7 103 1	23	1 1	11 126 129 247 102 103 17	8 2		11 12 13 22 104 103 18	11 16 127 216 1013 17			2 1 1 3 1 0 7 9 1 10	75.00 53.00 51.85 36.79 85.00	8 9 5 11 6 7 15 12 7	18.1 (16.8) 20.5 15.6 14.5 6.9 8.5 14.3 9.0
	606 607 608 609 610 611 612	14 14 9 6 7 43	12 14 7 4 5 39	1 2 2 2 3	1	1	14 14 84 7 439			13 14 9 6 7 42 9	12 14 9 5 7 42 8			1 2 2 3	26.00	12 14 7 3 4 39	1025 1026 1756 1966 1746 161

For renter - occupied dwelling units and vacant nonseasonal not dilapidated units for rent.

For owner - occupied dwelling units and vacant nonseasonal not dilapidated units for sale only.

HOUSING—BLOCK STATISTICS

Table 3.—CHARACTERISTICS OF HOUSING FOR WARDS, BY BLOCKS: 1950—Con.

		A	ll dwelling ar	units by o	ccupancy		byco	velling u ndition s ing facil	ınd	Oc	cupied dwe	lling un	its		et monthly rent ¹	Value of c	ne-dwellin tructures
Ward	Block	Total	Owner occupied	Renter occupied	Vacant non- seasonal not dilap., for rent or sale	Other vacant and non- resident	Number	No private bath or dilap.	No running water or dilap.	Total	Persons root Number reporting	1.51 or more	Occupied by non- white	Number reporting	Average monthly rent (dollars)	Number reporting	Average value (dollars)
8	613 614 615 616 617 619 620 621 622	834 1128 121 121 139 22	52 2 16 121 112 17 19	1121111211	1 1	1	8 3 11 18 12 13 19 19	2	5. 4.	8333 112 172 121 13 19 20	7 3 112 117 12 21 13 19 20	1		1 110 110 1 2 1	3940	523 1620 1160 1160	1220 963 1462 1908 1500 1521 992
	683 624 625 640 641 642 643 644 645	7 11 12 13 20 20 15 26	776833831883225	1 1 1 2	1 11 1	2 1	7 6 11 113 119 119 15 222	.1 -1	:1	7 8 6 10 13 19 19 15 22 5	7 8 6 10 13 19 19 14 19		1	1 2 1		7 8 6 8 12 19 18 12 2 6	134 920 1225 1025 1041 1102 1288 2047 2066
	647 648 648 650 651 653 653 655 655 655	59 116 121 121 120 120 120 120 120 120 120 120	57 1149 1193 1185 1185	321110121	1	.1 1	55 119 114 114 116 201 15	11 1	6	19 16 20 14 10 16 19 20	5 19 16 20 14 10 16 19 20 15	111111111111111111111111111111111111111	31	1 1 1 7 1	1 5.28	5 15 19 12 8 6 18 17	2660 1793 1103 1062 9373 810 986 1058
and the second s	65.7 65.5.9 65.60 66.61 66.65 66.65 66.65 66.65 66.65 66.65 66.65 66.65 66.65 66.65 66.65 66.65 66.65 66.65 66.65 66.65 66.65 66.65 66.65 66.65 66.65 66.65 66.65 66.65 66.65 66.65 66.65 66.65 66.65 66.65 66.65 66.65 66.65 66.65 66.65 66.65 66.65 66.65 66.65 66.65 66.65 66.65 66.65 66.65 66.65 66.65 66.65 66.65 66.65 66.65 66.65 66.65 66.65 66.65 66.65 66.65 66.65 66.65 66.65 66.65 66.65 66.65 66.65 66.65 66.65 66.65 66.65 66.65 66.65 66.65 66.65 66.65 66.65 66.65 66.65 66.65 66.65 66.65 66.65 66.65 66.65 66.65 66.65 66.65 66.65 66.65 66.65 66.65 66.65 66.65 66.65 66.65 66.65 66.65 66.65 66.65 66.65 66.65 66.65 66.65 66.65 66.65 66.65 66.65 66.65 66.65 66.65 66.65 66.65 66.65 66.65 66.65 66.65 66.65 66.65 66.65 66.65 66.65 66.65 66.65 66.65 66.65 66.65 66.65 66.65 66.65 66.65 66.65 66.65 66.65 66.65 66.65 66.65 66.65 66.65 66.65 66.65 66.65 66.65 66.65 66.65 66.65 66.65 66.65 66.65 66.65 66.65 66.65 66.65 66.65 66.65 66.65 66.65 66.65 66.65 66.65 66.65 66.65 66.65 66.65 66.65 66.65 66.65 66.65 66.65 66.65 66.65 66.65 66.65 66.65 66.65 66.65 66.65 66.65 66.65 66.65 66.65 66.65 66.65 66.65 66.65 66.65 66.65 66.65 66.65 66.65 66.65 66.65 66.65 66.65 66.65 66.65 66.65 66.65 66.65 66.65 66.65 66.65 66.65 66.65 66.65 66.65 66.65 66.65 66.65 66.65 66.65 66.65 66.65 66.65 66.65 66.65 66.65 66.65 66.65 66.65 66.65 66.65 66.65 66.65 66.65 66.65 66.65 66.65 66.65 66.65 66.65 66.65 66.65 66.65 66.65 66.65 66.65 66.65 66.65 66.65 66.65 66.65 66.65 66.65 66.65 66.65 66.65 66.65 66.65 66.65 66.65 66.65 66.65 66.65 66.65 66.65 66.65 66.65 66.65 66.65 66.65 66.65 66.65 66.65 66.65 66.65 66.65 66.65 66.65 66.65 66.65 66.65 66.65 66.65 66.65 66.65 66.65 66.65 66.65 66.65 66.65 66.65 66.65 66.65 66.65 66.65 66.65 66.65 66.65 66.65 66.65 66.65 66.65 66.65 66.65 66.65 66.65 66.65 66.65 66.65 66.65 66.65 66.65 66.65 66.65 66.65 66.65 66.65 66.65 66.65 66.65 66.65 66.65 66.65 66.65 66.65 66.65 66.65 66.65 66.65 66.65 66.65 66.65 66.65 66.65 66.65 66.65 66.65 66.65 66.65 66.65 66.65 66.65 66.65 66.65 66.65 66.65 66.65 66.65 66.65 66.65	10 4 7 4 18 17 16 16 18 18	99 44 77 44 177 165 155 222 176	n +1 H1%	1		110 44 77 44 118 117 116 126 233 118			10 47 18 17 16 23 18	10 4 7 4 11.8 11.7 1.66 1.65 2.33	and the second s		1 1 1 1 2 2		9 4 7 4 15 16 16 12 2	1416 1779 2041 1825 172 118 1066 855 87
	667 6993 6993 6993 6993 6993 6993 6991	10084551130 1215120 1	12 10 9 7 5 7 12 13	5	33 44		150 100 100 123 123 133 132 132 132			15000881313131 1215431	15 10 10 8 8 121 13 50 41 20	3 .		11 12 11 12 12 12 12 12 12 12 12 12 12 1	71.66 '79.08 '79.88 '73.79	11 10 9 7 9 7 12 13	10.5 14.9 11.05 11.05 11.25 7.66 85
	702 703 704 705 706 707 784	78 41 41 10 10 17	48 14 28 5	24 27 2 2	5 11 5 9 17	1	78 41 41 10 10 17	28		72 41 50 15 5	77.2 41 30 10 5	1		25 27 2 2	669.7,2 \$ 7.00	52 14 37 10 17	9.63 62:1 61:1 9 63:3 7.00 7.00 7.00
9	738	3 2	2	1	24.0		3			3	3		1	1	•	1	
	740 741 742 743	2 3 11 1	2 3 9	2			3 11	7	4	3 11	3 11	1	1 1	æ) 	3 4	8.0 6 9.0 5
	745 746 748 750	1 1 2 2 2	7	. 4		1	12	11	6	11	11	1	8	3	1833	5	3.5 (
	7523 7553 7556 7557 7560 761	8 5 7 6 13 10 6 7 13 9	5575 10954 118	2 1 1 1 2 1	1	1 1 1 2	8 57 63 10 6 6 13 9	1 1 2	2 2 1	7 5 7 6 1 1 9 5 1 3 9	7 5 7 6 1 9 5 5 1 2 9	1	1 2	1 1 1 2 1		55651854 1187	498 340 1308 890 837 1418 1120 1175 885
	762 763 764	17	14	2		1	17	1		16	15			2		14	917
*	765 766 767 768 769	9 5 1 2 12	11	2		1	9 5	1 2	1	9 5	11	2		2	:	1 1 1 1 1 1	7.5 0 6.3 6

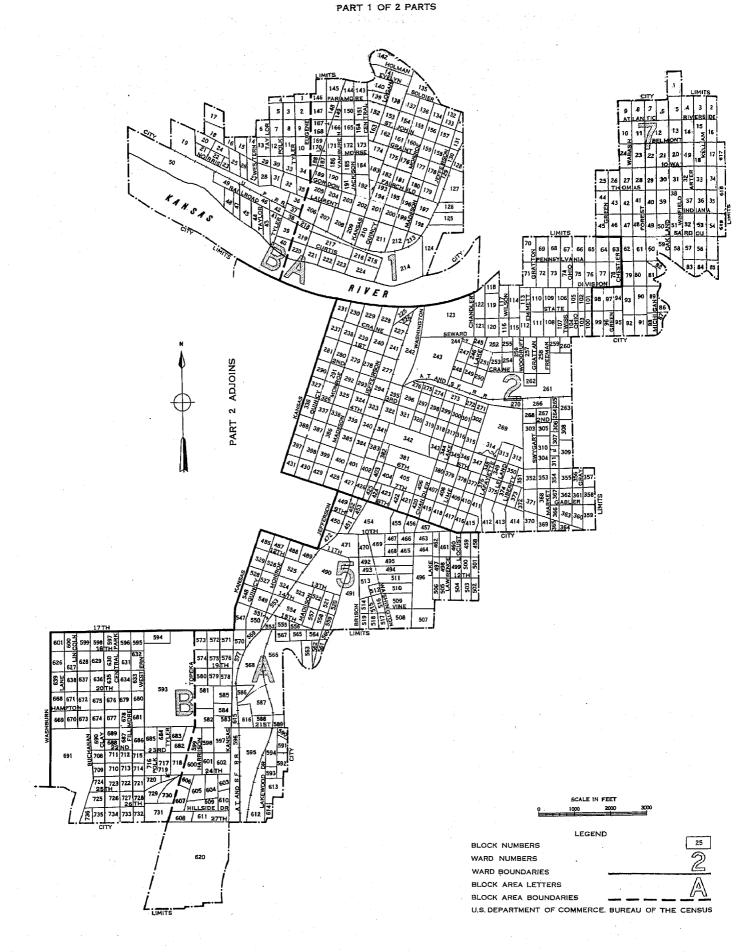
For renter - occupied dwelling units and vacant nonseasonal not dilapidated units, for rent. For owner - occupied dwelling units and vacant nonseasonal not dilapidated units, for sale only.

Table 3.—CHARACTERISTICS OF HOUSING FOR WARDS, BY BLOCKS: 1950—Con.

		A	ll dwelling ar	units by o	cupancy	;	by co	All dwelling units by condition and plumbing facilities			Occupied dwelling units				act monthly rent!	Value of one-dwelling- unit structures		
Ward	Block		Owner	Renter	Vacant non- seasonal	Other	l:	No	No running			Persons per room			Average			
		Total	occupied	occupied	not dilap., for rent or sale	and non- resident	Number, reporting	private bath or dilap.	water	Total	Number reporting	1.01	by non- white	Number reporting	monthly rent (dollars)	Number reporting	Average value (dollars)	
9	770 7771 7772 7774 7776 7777 7778 7780 780 781	8585541187 90 12221 1	4265229087 89 12211	3 3 2 2 2	1: 2: 1	1	85855524118790	245 2 12		75854221087 99	7585429087 99			3 3 2 2 2	50.00 30.00	50. 14. 14. 22. 18. 7. 8. 9.	5400 9300 5675 96995 8191 7770 86285 10487 10488	

¹For renter - occupied dwelling units and vacant nonseasonal not dilapidated units, for rent.

²For owner - occupied dwelling units and vacant nonseasonal not dilapidated units, for sale only.



TOPEKA, KANSAS, BY WARDS AND BLOCKS: 1950

PART 2 OF 2 PARTS

