U.S. CENSUS OF HOUSING: 1960

Series HC(3)-256

CITY BLOCKS


# Trenton, N.J.

Prepared under the supervision of WAYNE F. DAUGHERTY, Chief Housing Division



U.S. DEPARTMENT OF COMMERCE Luther H. Hodges, Secretary

BUREAU OF THE CENSUS
Richard M. Scammon, Director (From May 1, 1961)
Robert W. Burgess, Director (To March 3, 1961)





# BUREAU OF THE CENSUS

RICHARD M. SCAMMON, Director (From May 1, 1961) ROBERT W. BURGESS, Director (To March 3, 1961)

A. Ross Eckler, Deputy Director
Howard C. Grieves, Assistant Director
Conrad Taeuber, Assistant Director
Morris H. Hansen, Assistant Director for Statistical Standards
Charles B. Lawrence, Jr., Assistant Director for Operations
Walter L. Kehres, Assistant Director for Administration
Calvert L. Dedrick, Chief, International Statistical Programs Office
A. W. von Struve, Acting Public Information Officer

#### Housing Division-

WAYNE F. DAUGHERTY, Chief
DANIEL B. RATHBUN, Assistant Chief
BEULAH WASHABAUGH, Special Assistant
MILTON D. LIEBERMAN, Chief, Coordination and Research

Decennial Operations Division—GLEN S. TAYLOR, Chief Electronic Systems Division—Robert F. Drury, Chief Field Division—Jefferson D. McPike, Chief Geography Division—William T. Fay, Chief Population Division—Howard G. Brunsman, Chief Statistical Methods Division—Joseph Steinberg, Chief

Library of Congress Card Number: A61-9347

#### SUGGESTED CITATION

U.S. Bureau of the Census. U.S. Consus of Housing: 1960. Vol. III, City Blocks.
 Series HC(3), No. 256.
 U.S. Government Printing Office, Washington, D.C., 1961.

For sale by the Superintendent of Documents, U.S. Government Printing Office, Washington 25, D.C. or any of the Field Offices of the Department of Commerce - Price 25 cents.

Trenton, N.J.

Table 1.—CHARACTERISTICS OF HOUSING UNITS, FOR THE CITY: 1960

Subject	Number	Percent	Subject	Number	Percent
All housing units	34,913	100,0	Occupied housing units—Con.		
CONDITION AND PLUMBING			COLOR		
Sound	29,312 28,023	84.0 80.3	White Nonwhite	27,652 5,995	82.2 17.8
Lacking some or all facilities  Deteriorating  With all plumbing facilities	29,312 28,023 1,289 4,329 3,752	3.7 12.4 10.7	PERSONS PER ROOM		
Lacking some or all facilities With flush toilet No flush toilet	577 567	1.7	1.00 or less	30,840 2,807	91.7 8.3
No flush toilet	10 1,272	3.6	AVERAGE NUMBER OF ROOMS		
Occupied housing units	33,647	100.0	Owner occupiedRenter occupied	6.3 3.8	
TENURE			VALUE AND RENT		
Owner occupied.	19,664 13,983	58.4 41.6	Average valuedollarsdollarsdollars	9,600 68	•••

NOTE . -- On the map for Trenton approximately 900 blocks are identified.

Table 2.—CHARACTERISTICS OF HOUSING UNITS, BY BLOCKS: 1960

/		W		All housin	g units	by condit	ion and pl	umbing					Оссі	pied hou	sing units			
				Sound			Deterio	rating			Ow	ner occupi	ed	Ren	ter occup	ied		1.01
Blocks within census tracts	Total popu- lation	Total	Total	With all plumbing facilities	Lack- ing some or all facil- ities	Total	With all plumb- ing facil- ities	Lack some facili With flush toilet	or ali	Dilap- idated	Total	Average value (dollars)	Average number of rooms	Total	Average con- tract rent (dollars)	Aver- age num- ber of rooms	Occu- pied by non- white	or more per- sons per room
2 3 4 5 6 7 8	3053 115 129 309 137 18 275 62 125 290	948 31 43 94 41 7 84 20 35 82	777 26 36 89 32 7 80 13 30 46	741 25 36 84 30 6 78 10 30	36 1 5 2 1 2 3	158 57 59 • • • • 4 7	146 3 6 5 6  1 7 4 31	12 2 1		13	717 24 26 81 37 72 15 30 65	6500 6500 7500 7000 6500 6500 6500 6500	6.8 6.0 6.1 5.9 5.9 5.7 5.6	208 7 14 11 4 12 5 4 14	65 71 68 67 ••• 47 56	4.0 7.0 4.1 4.6 4.6 4.6		52 55 53 4 4 ••4 13
11 12 15 16 17 18 20	301 290 133 276 211 352 30	93 93 53 89 64 111	46 59 53 89 58 106 7	46 58 47 80 56 104 7	1 6 9 2 2	43 31  6 5	42 29  6 5	1 2 *** *** ***	•••	3	69 78 29 58 45 76	6500 7500 8000 7000 6000 7000	5.9 6.3 6.6 6.2 5.7 6.1 5.8	22 14 20 29 16 33	99 68 59 68 57 62	4.9 3.9 3.3 4.0 4.6 4.1	5	2 3 1 2 6 4
2	*3937 26 104 131 42 299 126 226 302	1251 12 31 45 13 98 44 74 100	86 29 46 57	1026 9 30 43 13 83 29 46 56	15	200 3 1 1 12 14 24 43	14 24 40	11		10	75	7500 6500 6000 6000	5.8 5.8 5.8 5.7 5.9	13 13 14 22	61 41 52 58	5.1 5.2 4.7 5.2	•••	38  1 6 1 3
11 12 13 14 16 17 18	71 237 169 *95 84 112 153 116 179 270	31 30 34 44 39	50 31 30 29 4> 38 54	4 71 47 29 30 29 43 38 54	1 3 2	17 3  5 1 1		1			10 62 45 20 27 28 39 31 51	5500 7000 7500 9000 8000 9000 10000	5.9 5.8 6.1 5.9 6.1 6.2 6.2	9299	537 37 81	5.0 6.2 4.7 5.2	1	2 3 1 1 2
21 22 24 25 26 27 28	153 195 127 138 87 114 92	56 42 39 28 33 25	55 33 31 28 30 25	53 33 31 28 30 25	2	8	7 8 3	1 2			46 36 37 26 29 23	6000 6500 8000 9500 9500 9500	6.0 5.6 6.1 6.2 6.2		58	4 4 4 4 4 4 4 4 4 4 4 4 4 4 4 4 4 4 4 4		1 2
3 2 3 4	106	45 31 22	45 30 22	44 30 22		•••	1	2	1	•••	35 26 18	9500 3 10500 3 11000	5.7	1	77 16:3	1 4 .		3

# Table 2.—CHARACTERISTICS OF HOUSING UNITS, BY BLOCKS: 1960—Con.

				All housi	ng units	by condit	ion and p	umbing						Осси	pied hou	sing units			
, l				Sound			Deteri				C	wner	occupie	:1	Ren	ter occup	ied		1.01
Blocks within census tracts	Total popu- lation	Total	Total	With all plumb- ing facil- ities	Lack- ing some or all facil- ities	Total	With all plumb- ing facil- ities	Lack some facil With flush toilet	or all	Dilap- idated		V	verage /alue ollars)	Average number of rooms	Total	Average con- tract rent (dollars)	Average num- ber of rooms	Occu- pied by non- white	or more per- sons per room
5 6 7 8 10 11 12 13	142 50 26 75 63 88 35 73 65	53 12 6 19 20 25 13 26 20 27	50 11 6 19 20 25 11 24 18	45 11 6 19 20 25 10 24 18 27	5	2 2 2	2 2 1	2			1 1 2 2 1	7 9 7 1	8500 8000 9000 9500 8500 7000 6500 8500 9000	6.0 6.3 6.7 6.2 5.7 5.6 5.5 5.7	14 5 2 ••• 3 4 3 4	59	5.4		' '''
16 17 18 19 20 21 23 24	52 48 99 90 81 69 87 103 84	17 14 30 27 23 19 35 40 30	26 23 19 35 40 26	26 23 19 34 40 24	1	1 4 1	1 1 1 1 1 1 1 1 1 1 1 1 1 1 1 1 1 1 1 1			•••	. 2	7 4 16 19 19 19 19 19 19 19 19 19 19 19 19 19	10500 8000 9000 8500 9500 7500 8000 8500	6.1 5.5 6.3 6.7 5.3 6.7 5.3 6.7 5.3	9	66	5.6	0	2
26 27 28 29 30 31 32 34	57 128 126 99 85 82 133 66 86	33 29 33 38 30 30	39 41 32 33 35 35 36 36 36	37 41 32 32 33 35 36 36 37 37	1	2					1	14 50 57 23 26 30 31 18 18	6500 5500 7000 8000 8000 8000 9500 9500	5 • 2 5 • 4 5 • 6 6 • 1 5 • 8 6 • 3 5 • 5	1	4 0 6 2 7 5 0 10	7 4.0 7.3	2 4 2 8	
36 37 38 39 40 41 42 43		17 3. 3. 3. 3. 3. 3. 3. 3. 3. 3. 3. 3. 3.	1 3 2 3 3 3 3 3 3 3 3 3 3 3 3 3 3 3 3 3	7 3 2 3 3 5 7 1 3 5 7 7 3 7 3 7 9 3 7 3 7 3 7 3 7 3 7 3 7 3	7		2				1	12 13 24 15 23 20 15 13 29	13000 9500 9500 7000 13000 10000 9500 10500	6 • 2 5 • 3 6 • 0	1 1	3 · · · · · · · · · · · · · · · · · · ·	5 5 5 6 4 6 4 6 4 6 4 6 6 4 6 6 4 6 6 6 6	7 9 0 8	14 14
46 47 48 49 50 51 55 56	72 142 151 18 92	3 2 3 2 4 7 4 3 2 4 4 7	5 1 27 2 7 2 9 4 5 2	6 1 9 2 7 2 8 3 9 4	6 9 7 8 9 5 9		2	2				15 13 23 24 33 45 5 24 38 45	9000 10000 9000 8500 9500 13500 8500 9500	6.0 6.0 5.0 5.0 5.0 5.0	1 1 3 3 3 3 3 3 3 3 3 3 3 3 3 3 3 3 3 3	2 7 3 . 5 5	70 4	2	::  ''
58 59	11		7 3		7 ::			1			::  '	32	9500				69 4		::  ''
4	13 16 18 18 19 19	7 4 4 5 6 5 4 4 3	5 L 2 L 0 5 8 5 4 L	5 4 5 4 14 4 18 5 14 1 11 2	5 •• 4 •• 8	5 3	7 6	7 6			38 11	26 33 35 37 34 33 30 10 27	7500 8500 7500 6000 8000 7500 6500 7000	5. 6. 5. 5. 6. 6. 5. 6. 6. 6. 6. 6. 6. 6. 6. 6. 6. 6. 6. 6.	6 5 7 1 1 0 4	12 8 15 23 25	62 3 69 4 65 3 56 3 58 3 58 3 46 3	7 3 5 8 6 6 9 8	16
13 14 15 16 17 18 19 20 21	11 10 14 *18 *14 11 *30	9 1. 6 2. 6 4 6 7 4 0 4 0 4 8 10	11 10 14 14 14 12 17	11 4 56 41 4 28 5 51 56 38	10	2 1 2 3 4	2 3 17 11 11 17	2 3 4 0 1 17	3	1	2 22 25 2	45 34 18 20 18 21 16 74	650 650 900 550 600 750 600 650	5 0 0 5 0 0 5 0 0 5	4 2 5 4 5 4 7	11 7 21 22 23 38 21 24 30	61 4 67 3 59 4 67 4 59 4 61 3 57 4 52 3	.3	15
24 26 27 28 29 30 31 32 33	* 12 * 12 • 14 • 29 • 16 • 16	14 18 15 19 13 13	50 10 59 12 14 28 16	28 40 36 36 32 26 46	45 37	2 1	3 6 2 2	2 3 2 2 2 2	1 3		•••	30 19 27 30 30 29 18 32 26	750 800 800 500 700 600 650 750	5 5 5 6 6 6 6 6 6 6 6 6 6 6 6 6 6 6 6 6	2	9 14 13	56 4 61 4 62 55 55 59 64 72 1	1.7 3.2 1.8 3.6 3.6 1.1	1
35 36 37	.   9	2	36	23			5 13 12	2	••		1	18 19 19	600 750 650	0 5	·8 ·9 ·3	17 13 9	60	+•1 4•2 3•9	

## Trenton, N.J.

## Table 2.—CHARACTERISTICS OF HOUSING UNITS, BY BLOCKS: 1960—Con.

				All housin	ng units	by condi	ion and p	lumbing		Tues			Оссі	ipied hou	sing units			a Tankilli pirat,
D) 1				Sound			Deteri	orating			Ov	ner occupi	ed	Ren	ter occup	ied		
Blocks within census tracts	Total popu- lation	Total	Total	With all plumb- ing facil- ities	Lack- ing some or all facil- ities	Total	With all plumb- ing facil- ities		king or all ities No flush toilet	Dilap- idated	Total	Average value (dollars)	Average number of rooms	Total	Average con- tract rent (dollars)	Average number of rooms	Occu- pied by non- white	1.01 or more per- sons per room
38 39 40 41 42 44 45 46	47 24 60 117 70 116 56 97 111	18981 4115 4552 566	11 8 28 41 31 42 24 35 16	117 28 38 311 24 22 28 16	1  1  7	5 1  3 1	5 1	1		2	9 15 31 17 25 15 27 26	9000 9500 10000 8000 7000 7500 7000 10000	5.4 5.7 6.5 6.3 5.7 5.9 5.6 6.6	7508141964105	68 60 66 59 61 79	3.40 5.07 3.79 3.65 4.53 4.53 5.52		1
49 50 51 52	**50 **60 12 *90	17 19 6 33	17 19 5 31	17 19 5 31	•••	1 2	1 2	•••	•••	•••	13 12 2 21	7000 9500 9500	5.9 6.1 5.9	4 5 4 10	69	3.2	***	3
5	4312 123 15 49 25 140 110 159 243 168	1380 38 8 18 49 34 52 67	1316 37 7 11 7 43 31 50 63 48	1283 37 70 10 7 43 30 50 62 48	33	60 1  7 1 5 3 2 4	58 1 ••6 1 4 5 2 4 2	1		1	1057 29 6 13 7 34 25 39 52 32	7000 6500 8500 6500 7000 7000 8500 8500 6500 7000	5.8 5.3 5.3 5.4 6.0 5.7 6.1 6.1	294 7 5 15 8 10 14	72 64 59 62 55 66 94	4.7 4.4 4.4 4.2 4.2 4.5 7	1	47 4 ••• ••• 1 4
10 12 13 14 15 16 17 18 19 20	165 69 59 128 278 67 159 160 235	550134 5794 8257 65624	455045591	4930124 20124 24824 5971	1 4 1 2	1 2  1 7 10 3	1 2  1 7 10 3			***	39 22 15 29 65 16 55 44 17	7500 7000 6500 6000 6500 7000 7000 7500 7000	5.7 5.7 6.1 5.7 5.6 5.6 5.6 6.6 5.8	11 34 12 14 8 5 12 12 7	67 65 57 90 55 53	4.5.4.2.1 5.4.4.2.1 4.4.2.1		2 3 4 1 1 1
21 22 23 24 25 26 27 28 29	342 144 175 195 177 97 124 177 191	14104925 104555745 1045574567	101 410 529 59 44 48 69 35	99 39 52 59 31 43 60 32	2 2 1 1 2 9 3	1	1			1	83 33 40 48 45 23 39 37 51	7000 8000 7500 8000 6500 6500 7500 7000 6000 7500	5.9 7.0 6.2 6.4 5.7 5.8 5.4 5.4 5.7	21 9 9 4 13 9 6 16 16	66 134 61 65 56 66 62 111	4.8 3.8 5.0 4.0 4.0 4.0 4.0 4.0 4.0 4.0		6 3 1 2 1  2 2
31	161	56	56	55	1	•••	•••	•••	•••	•••	44	6500	5•5	12	124	4.7	7	2
6 2 3 4 5 6 7 8	*5201 206 138 154 175 173 103 56 136	1487 60 41 48 57 55 37 16 43	1457 58 40 48 57 54 37 16 42 36	1434 58 39 45 54 54 36	23	28 2 1	23 2 1 1	5	4	2	1185 52 34 44 45 41 20 16 30	10000 10000 9500 8500 9500 14500 10000 12000	6.2 6.4 6.1 6.3 6.0 5.9 6.4 6.1	278 8 7 4 10 13 17	76 67 74 78 75 72	4.1 5.0 4.6 4.1 3.7 3.8 4.5		40 1 2 1 2 1 2
10 11 14 15 17 18 19 20	118 98 212 115 158 191 113 222 239 106	35 29 63 44 59 40 63 80 38	348 57 48 57 48 60 80 38	34 27 57 57 42 58 37 62 80 36	1 1 3	1 2 1	1 1 2 1			2	29 23 54 28 36 49 32 49 53 28	9500 9000 10500 10000 10000 11000 10000 10000 9500	6.2 6.07 6.2 5.8 5.9 5.8 6.4 6.5 6.5	6 8 10 8 9 7 13 25	75 72 77 74 194 66 78 73 73	5.7 4.8 3.6 5.0 4.1 3.9 3.7 4.3 3.3		2 2 2
22 23 24 25 26 27 28 29 30	150 82 123 149 91 92 108 147 82	46 25 35 50 28 33 29 42 27 36	46 25 35 47 26 33 29 38 26 36	44 25 35 47 26 25 29 38 26 36	8	3 2	1 2	2		***	39 16 31 35 19 18 17 37 21 26	12500 11500 11000 11000 11000 14000 8000 10000	5.8 6.4 6.3 5.9 6.0 5.9 7.6 6.0 5.7 6.7	6 5 4 15 9 14 10 4 5	44 73 73 62 73 62 93	3.5 6.0 3.7 3.1 2.5 4.7 3.8 4.0		) 3 1 2 1 1 2 2 2
32 33 34 35 37 38 39	110 79 75 83 134 91 **328 90	27 24 25 23 39 25 1 25	26 23 25 23 39 24	26 23 25 23 39 24		1	1			***	24 21 21 22 38 22 21 27	13000 9500 12000 9500 10000 9000	6.2 6.2 6.4 6.4 6.8 6.1 5.7	3 3 3 1 1 3		***		1 1

Table 2.—CHARACTERISTICS OF HOUSING UNITS, BY BLOCKS: 1960—Con.

T				All housir	g units	by condit	ion and p	lumbing					Оссі	pied hou	sing units			
D) 1				Sound			Deteri	orating			Ow	ner occupi	ed	Ren	ter occup	ied		1.01
Blocks within census tracts	Total popu- lation	Total	Total	With all plumb- ing facil- ities	Lack- ing some or all facil- ities	Total	With all plumb- ing (acil- ities	Lack some facili With flush toilet	or all	Dilap- idated	Total	Average value (dollars)	Average number of rooms	Total	Average con- tract rent (dollars)	Average number of rooms	Occu- pied by non- white	or more per- sons room
41•••	128	35	35	35	•••			•••	•••	•••	34	10500	6•4	1	•••	.,.	,,,	
7	*3567 246 206 246 149 **340 *106 147	1013 67 68 58 71 45 83 28 46 64	929 60 63 55 70 40 75 21 32 55	904 60 62 51 69 40 73 17 30	25 1 4 1 2 4 2	79 77 5 3 15 5 6 13 9	62553745 104	16 2  5 3 5	1	5  3 1	642 57 46 30 50 52 48 18 30	8500 7500 8500 9000 8500 10500 8500 10500 8000 7500	6.3289 6.55.7 6.65.8 7.66.9 5.8	345 10 20 26 21 9 34 9	73 152 76 50 111 70 54 63 57	4.0 5.1 4.4 4.0 4.7 4.0 3.9 3.3 3.5		6
11 12 13 14 15 16 17 18	243 103 161 129 217 189 222 183 220	66 30 53 44 57 54 57 53 69	66 29 53 39 54 46 53 50 68	65 29 51 38 53 46 51 48 67	1 2 1 2 2 1	1 5 3 8 4 3	5 5 7 4 3	1			50 16 27 25 29 31 36 31 52	8000 8000 11000 10000 9000 7500 7500 7000 6500	6.3 6.6 6.5 7.1 6.4 6.0 5.8 6.3	15 14 25 18 27 22 17 22	64 65 54	4.2 3.9 3.7 3.4 4.0 3.7 4.1 3.5 3.6	1	
1 2 3 4 5 8 9	*2924 264 284 254 *216 303 *276 4 129	939 8 77 84 60 102 92 5 37	8 70 82 59 93 73	805 8 69 79 58 83 70	32 1 3 10 3	90 7 2 1 9 19 5 2 6	77 6 2 1 8 15 5 2	12	1	12	529 45 43 29 32 49 1 28	6000	5.9 5.8 6.6 5.9 6.5 5.5	369 40 32 40 28 65 38 1 9	56 56 55 65 61	4.1 5.1 3.4 3.7	20	
11 15 16 17 18 19 20 21	156 90 57 *397 50 70 443 52	57 25 16 129 15 23 150 14	19 16 119 8 20 137	48 18 16 117 6 18 133 14	2 2 4	8 6 3 7 3 12	7 6 6 3 10	1 2 1	1	7	28 18 10 86 7 18 103	6500 5500 6000 7000 6500	5.6 5.9 5.8 5.7 5.9 7.3 5.7	22 6 6 54 8 5 44 3	63 65 53 55	3.5 4.5 4.6 4.5	3	
9 2 3 4 5 7	*6619 188 230 **108 **29 151 **407 290 59	79 25 7 77 264 122 31	68 77 21 1 61 239	1590 555 75 19 1 56 67 91 31	428 13 2 2 2 172 20	464 5 2 4 6 15 24 11	2 1 3 23 11	131 2 3 6 12 1	•••	113	571 30 38 11 25 13 22 1	8000 10000 8500	6.1 5.4 7.2 7.6 5.6	227 99 30	63 65 65 65 65 65 65 65 65 65 65 65 65 65	3.1 3.6 3.4 3.1 1.7 2.4 3.9	1 1 1 2 2	
11 12 13 14 15 20 21 22	145 241 **231 *294 *139 *130 108 119	88 32 105 35 21 35 41 47	63 32 105 35 21 27 36 45	55 25 90 33 17 27 34	8 7 15 2 4	8 4	20  8 2	5	•••		13 9 19 17 24 20 15	9000 9000 11500 8500 1 7500 5000 6 6500	8 · 1 6 · 0 8 · 2 8 · 0 6 · 5 5 · 8	73 22 81 15 15 19	71 2 84 7 76 5 71 6 66 7 70	2.9 3.0 5.8 2.5 2.5 3.8 3.8 3.8	76	
30 31 33 35 36 37 38 39	33 131 238 90 346 328 150 67 107	110 108 52 94 108 55 19	35 101 46 94 103 46	34 81 44 89 98 46 11	20 2 5 5	75 75 6 4 8 4	21 7 3 • 4 5 4	3		1 1 4	34 40 19	9000 7500 8000 9 8500 9 9000	5.3 4.3 6.2 7.0 6.6	90 90 33 50 62 32	55 55 56 57 57 57 57 57 57 57 57 57 57 57 57 57	3.0 3.0 3.0 3.0 3.0 3.0 3.0 3.0 3.0	1 1 1 1 1 1 1 1 1 1 1 1 1 1 1 1 1 1 1	
41 43 44 45 46 47 48 49 53	21 40 111 23 32 72 429 **312 187 67	87 9 16 29	18 87 9 14 12 22 44	11 21 9 14 9 22 43	3	23 34 46	1 21 32 44	1 22 22 2	• • •	673	5	8500 9 8000 2 8500	5.7	20 87 1 23 64 65 65	7 40 3 •• 1 6! 3 5: 4 6! 2 7! 8 6!	3.1 5 3 5 3 2 3 4 3 4 3	50 50	222
54 56 57	16 72 64 **31	23	22	20 14	15		1		•••	: :::	19	7 7500	6.6	1 2	3 5	B 3.1	9 3	3

Trenton, N.J.

## Table 2.—CHARACTERISTICS OF HOUSING UNITS, BY BLOCKS: 1960—Con.

				All housin	ng units	by condit	ion and p	olumbing				ing a constant	Осс	upied hou	sing units			
p., .				Sound			Deteri	orating			Ov	vner occupi		·	iter occup			
Blocks within census tracts	Total popu- lation	Total	Total	With all plumb- ing facil- ities	Lack- ing some or all facil- ities	Total	With all plumb- ing facil-	some	king or all ities No flush	Dilap- idated	Total	Average value (dollars)	Aver- age num- ber of	Total	Average con- tract rent (dollars)	Aver- age num- ber of	Occupied by non-white	1.01 or more per- sons per
61	365	156	140	135	10es 5	16	ities	toilet	toilet			<b>#</b>	rooms			rooms		room
10							14	2	•••	•••	22	7500	5•6	123	64	3.2	18	23
2 4 7 8 9 10	*6231 355 53 59 267 57 159 262 *484 222	1797 96 20 18 70 16 42 68 129 71	973 30 11 11 10 14 7 9	909 29 11 10 14 7 6	64	605 9 6 8 5 1 6 7 5 5 4 1 2 2 5 3 2 4 1 3 2	533 51 9 6 58 12 25 50 29 26	65 4 4 2 3 12 6		222 11 1 2 1 8 79 29	731 45 2 15 23 3 8 18 43	7000 7500 9000 8000 6500 6500 7500 8500	6.1 5.8 6.1 6.9 6.0 6.5	987 48 15 3 46 13 31 47 86 50	61 74 60 93 61 69 59	4.139.2595.24 4.4.595.2595.24 3.4.595.24	678 55 43 43 12 50 113 32	264 19 20 16 34 13 29
13 14 15 17 18 19 20 21	*115 40 53 **113 62 105 40 173 95 179	55 15 16 20 16 23 15 54 47 56	28 14 14 3 10 10 42 42 37	23 14 14 3 10 10 37 39 36	5  5 3	2 - 2 2 5 5 5 5 5 8 18	18 1 2 2 5 18 2 7 5	1 1 2		5 15 1 3 2 3	17 8 10 10 11 5 26 12 34	12500 6000 5500 6000 9000 8000	5.8 6.5 7.0 5.9 6.4 6.0 6.7 6.4	34 15 8 10 6 11 9 23 29	5500300295555555555555555555555555555555	2.609 3.409 4.55 4.55 4.75 4.75 4.75 4.75	.7 .28 .65 8 .5	2 2 2 7 1 4 1 3
24 25 26 27 29 30 31 33	87 115 132 53 110 132 201 *156 310 41	39 38 53 19 42 46 68 41 73	25 31 45 14 34 32 40 20 65	24 30 37 12 33 31 37 19 60	1 8 2 1 3 1 5	14 7 8 5 8 12 22 19 7	9 5 8 12 20 17 6	2 2 1	1	2 6 2	18 23 32 8 20 23 32 19 44	7000 6500 7500 7000 6000 5500 6500 5500	6.27 6.42 6.58 5.7 5.6	19 13 19 8 18 20 32 20 26	5551181429 5566566566	3.1 4.3 3.0 4.3 3.7 4.9 4.0 4.7 5.4 4.2	10 5 ••• 9 17 23 8	1 1 1 3 3 6 6 15
34 35 37 38 40 41 44 46	*387 257 33 36 61 *221 24 83 22	108 70 11 8 20 45 5 13 6	48 67  3 1	45 60 3 1	37	53 3 5 4 33 4 7	46 3 4 4 33 4 7	7	0 0	7 11 3 13 11 1 3	49 34 ••• 24 12 14 6 26	5500 5500 ••• 9000 ••• 5500 7000	5.9 6.2  6.3  6.8	51 35 11 5 14 31 4	54 704 643 71. 67. 58	4.9 4.9 2.1 4.6 3.3 5.5 4.7	45 44 15 17 35 8 13	16 9 5 2 6 14 2 7
48 49 51 54	139 33 2 *514 75	45 11 2 121 19	43 10 121 15	38 10 120 15	5  1	2 1 ••• 4	1	•••	1	•••	30 7 13 8	6500 5000 5500 6500	6.1 5.9 5.2 6.1	13 4 107 9	39 ••• 49 58	4.8 4.2 5.3	51 7	37 4
11 1 2 3 5 6 7 8	*6758 *514 137 88 71 91 221 222 **133 *266	2523 176 63 39 24 24 77 95 30 63	2434 159 63 39 24 24 71 95 30	2390 140 63 39 24 24 69 92 30 63	44 19	89 17	78 10	11 7	0 0 0 0 0 0 0 0 0 0 0 0 0 0 0 0 0 0 0		1120 75 28 16 23 16 40 28 22	11500 9500 15000 18500 10500 9500 9000 9000 11000 9000	7.3 7.1 6.8 6.9 7.0 6.4 7.7 5.9 7.8 7.3	1305 89 35 22 	79 76 78 88 83 669 72	3.9 4.3 3.4 3.5 5.3 4.1 3.6 4.5 5.0	596 104 ••• 13 47 35 26	118 9 1 1 2 4 4
10 11 13 14 15 16 17 18 19	*691 *466 *219 *234 217 214 209 210 110	200 142 78 79 114 82 74 106 43	199 142 78 72 110 82 74 92 42 53	197 142 78 68 110 82 74 90 42 53	2	7 4	7 4 •••				79 83 23 43 49 51 26 27 38	9500 8000 12000 9000 10500 9500 10500 14500	7.3 6.6 7.6 7.1 7.3 6.7 6.8 6.9 7.4	109 52 52 80 30 19 77 14	79 86 69 72 101 68 75 74 76	4.0 4.4 3.6 4.0 3.4 4.1 4.4 3.4 4.3	153 66 32 36	32 20 7 4 1 ••• 2 4
21 22 23 24 26 27 28 29 30	*175 206 194 161 144 250 82 1 172 66	69 71 71 51 47 127 24 1 112 31	60 61 71 51 47 127 24  112 31	60 61 71 51 47 127 24 		9	9 7	3	***		54 49 41 43 25 20	10000 10500 12000 13500 14500 28000 27000 27000 15500	6.9 7.1 7.2 8.1 8.6 8.8 9.2	12 18 26 7 12 99 3	77 73 76 89 85 100  88 68	3.9 4.4 4.0 4.1 3.9  3.5	2	5 2 2 2 2 2 2 2 2 2 2 2 2 2 2 2 2 2 2 2
32 33 34 35 36 37 38	79 80 47 84 65 *189 27 *91	32 50 13 34 20 57 16 33	32 49 9 33 20 43 16 33	32 46 9 33 20 43 16 32	3	14	1 4 1			•••	25 7 7 18 1 5 5	9500 8500 9000 	6.6 7.1 8.0 7.1  7.8 6.4	7 43 5 16 19 50 10 23	78 70 59 70 65 65 82	4.1 2.5 4.6 4.3 6.1 6.1 4.3 3.8	1 3	1 1 2 1 1 2

## Table 2.—CHARACTERISTICS OF HOUSING UNITS, BY BLOCKS: 1960—Con.

				All housir	ng units l	oy condit	ion and pl	umbing					Occi	ipied hou	sing units			
D. 1	İ			Sound			Deterio	rating			Ov	ner occupio	ed .	Ren	ter occup	ed		1.01
Blocks within census tracts	Total popu- lation	Total	Total	With all plumb- ing (acil- ities	Lack- ing some or all facil- ities	Total	With all plumbing facilities	Lack some of facili With flush toilet	or all	Dílap- idated	Total	Average value (dollars)	Average number of rooms	Total	Average con- tract rent (dollars)	Average number of rooms	Occu- pied by non- white	or more per- sons per room
40 41 42	55 73 36	33 48 21	33 48 21	30 48 21	3	• • •		• • • •	•••	•••	1 8 2	•••	7.4	32 39 19	73 71 80	2.9 2.9 3.7		1+1
12 2 3 4 5 7 8 9 10	*4318 190 110 151 228 101 107 66 233	1569 64 42 55 84 37 41 33 82	1566 622 554 554 377 413 828	1561 62 42 53 82 37 41 33 82 8	2 2	3 2	2	1 1			938 40 25 31 35 25 25 12	16000 11500 21000 14500 10500 13500 11500 12500	7.5 8.4 7.9 7.3 7.1 7.8 6.6	594 22 16 24 43 12 16 15 25 8	92 96	3.9 4.4 3.5 3.6 3.7 3.8 4.8 4.4 3.0	40	27
12 13 14 17 18 21 23 24	132 5 68 49 31 72 64 53 58	51 23 13 11 22 15 17 21	13 11 22 15 17 21	51 23 13 11 22 15 17 21					•••	• • • • • • • • • • • • • • • • • • • •	26 21 13 10 22 15 15 18	20000 26000 26000 21000 24000 26000 22000	7.2 7.9 7.3 6.9 7.0 7.1 6.5 6.6	1		2.9		10
30 31 32 33 34 35 36 37 38	27 290 44 51 205 80 82 90 74	9 134 16 18 79 22 24 26 22 27	134 16 18 79 22 24 26 22	9 134 16 17 79 22 24 26 22	1				•••		10 15 14 14 20 24 24 15	15500 16500 15000 12500 11500 14000 13000	6.2 7.2 6.7 6.8 7.0 6.8	123 1 2 30 2 	94	3.8		111
40 · · · 41 · · · · 42 · · · · 43 · · · · 44 · · · · 45 · · · · 46 · · · · 47 · · · · 50 · · · · 51 · · · ·	113 70 44 60 79 66 80 81 104 *101	25 17 20 25 23 22 31	25 16 20 25 23 22 31 54	20 25 23 22 31 54	•••	1	1				20	13000 13000 13000 13000 18500 15500 17000 23000	7 · 1 6 · 4 6 · 6 7 · 4 6 · 9 8 · 1 7 · 8 7 · 4	3 3 5 6 1 11 31	99	5.8 5.8 5.2		1
52 53 56 57 58 59 61	61 38 54 *165 135	18 18 16 76 47	20 18 16 76 47 52	20 18 16 76 47 52	•••				***		10	1 22000 1 15500 1 12000 1 12500 1 20000	7 · 8 6 · 0 6 · 1 6 · 9	59 59	95 95 9 85 1 115 5 92	3.9 5.4 2.	1 16	
13 2 3 4 5 7 8	15 133 172 65 113 30 19	5 4 5 4 6 5 4 6 5 6 5 6 5 6 5 6 5 6 5 6	3 43 4 54 4 40 40 2 12	45 45 46 36 13	2	• • •					31	14000 12500 5 12500 9 17000 7 13000 2 17500	6.7 6.6 7.7 0 6.6	30 30 30 30 30 30 30 30 30 30 30 30 30 3	5 2 4 139 0 79	5.0	7	
10 13 14 15 16 17 18 20	**81 208 184 246	20 1 20 3 80 4 80 5 10	20 20 20 20 20 20 20 20 20 20 20 20 20 2	20 20 20 30 30 30 30 30 30 30 30 30 30 30 30 30	2 1 3 4 5 4		3 2				1 1 3 3 7	8 18500 5 18500 0 14000 7 14500 3 15000 0 12500	7 · 6 · 6 · 6 · 6 · 6 · 6 · 6 · 6 · 6 ·	9 1 5 2 4 9 1	5 8 9 10 8 11 1 9 0 8 0 9	3. 3. 3. 2. 1. 2. 6. 1.	* * * * * * * * * * * * * * * * * * *	
22 24 25 26 27 32 33 34	202 202 116 34 30 70 63	5 4: 6 4: 10 2: 5 2: 6 4: 10 2: 10 2:	3 43 3 43 3 10 9 25 9 19 7 17	5 69 69 10 10 10 10 10 10 10 10 10 10 10 10 10	2 1		2 2				2	0 950 9 950 4 1750 9 2000 8 2800 5 2900 9 2600 6 3300 6 2700	5.0 0 6.0 0 8.0 0 9.0 0 8.0 0 8.0 0 8.0 7.0	8 1 3 1 5		8 6.4.	166	
37••• 38••• 39•••	. 48	3 1	1 14		4	.	• • • •	• • • •	•   ••	.	•   1	5 2800 4 4100 8 3100	0 7.	6	• • • • • • • • • • • • • • • • • • • •		• • • •	•

## Trenton, N.J.

## Table 2.—CHARACTERISTICS OF HOUSING UNITS, BY BLOCKS: 1960—Con.

	Ī			All housin	g units l	by condit	ion and pl	umbing		- <u>w</u>			Occi	ipied hau	sing units			
				Sound			Deterio				Ov	ner occupi		·	ter occup	ied		1.01
Blocks within census tracts	Total popu- lation	Total	Total	With all plumbing facilities	Lack- ing some or all facil- ities	Total	With all plumb- ing facil- ities	Lack some of facili With flush toilet	or all	Dilap- idated	Total	Average value (dollars)	Average number of rooms	Total	Average con- tract rent (dollars)	Average number of rooms	Occu- pied by non- white	or more per- sons per room
40 41 42 44 50 51	97 51 48 57 57 **418 14 90 **70	30 13 15 15 18 58 4 22 14	30 13 15 15 18 58 	30 13 15 15 18 58  22 14	•••						29 13 14 14 18 51 17 14	32000 29000 32000 33000 30000 15500 29000 21000	7.4 7.8 7.8 8.9 8.8 7.1 9.5 8.6	1  7  5	94	7.1	4 4 4 4 4 4 4 4 4 4 4 4 4 4 4 4 4 4 4 4	
54 55	27 12	3		•••		•••	:::	•••	•••	:::		•••	10.4	:	:::		•••	
14, 1 3 5 6 7 8 9 10	*8719 89 151 250 41 72 82 92 165	2593 26 35 66 13 7 25 29 31	35 64 13 7 24 26 26	2494 23 33 63 13 7 24 26 25	31	63 3 2 1 3 5 5	 1 3			5	1311 17 28 44 9 7 19 24 26	12000 12500 11500	6.4 6.8 6.5 6.8 6.3 6.6 5.8 6.3 6.0	1218 7 7 17 3  5 5	:::	4.1 5.9 4.0 4.7 4.6 3.8	606 10 20 31 	1
12 13 14 15 16 19 20 21	78 77 131 448 205 550 146 109 78	29 26	21 32 143 64 166 41 25 26	143 63 166 41 25 26	1	3					24 17 27 52 59 2	17000 11500 9500 10500	6.4	158 38	71 57 58 48 62	5.9 5.8 5.62 5.2 5.12 4.5	6 3 15 46 48 18 2 7 2 15	20 4 35 10 3
23 24 25 26 31 33 34 35	696 19 116 52 170 72 *104 102 101	55 20 54 26 37 42	5 34 20 53 25 32 35	5 34 20 53 25 30 27 40	2 8	1 1 1 4 6	1 1 4 6			1	26 12 34 15 16 27 25	8500 11000 7000 7500 8500 7000 9000	6.6 6.7 5.9 5.5 5.6 6.7	20 10 18 13	80 67 68 80 78 64 72	4.1 3.9 5.7 4.6 3.4 3.2 3.1	, , ,	2 2 2 2 1
37 38 39 40 41 43 44 46	177 213 149 106 **182 199 *206	57 57 57 52 47 52 68	5 58 73 7 57 52 6 52 47 52 68 58	58 73 57 52 47 52 68 58	•••	3 5	5				50 30 20 31 40 40	9500 9500 910000 10000 12000 10000 9500	7·1 7·3 6·6 7·5 7·4 6·6 7·1	14 21 18 26 11 19	80 74 70 80 71 80 80 71 71	4-8 3-5 4-2 3-0 4-1		2
47 48 49 50 51	158 106 40 914	5! 29	5 52 7 1 1 223	50 29 1 223	2	6	6	***			3 2:	1 11000 3 9000 5 6500 2 9000	6 • 2 5 • 0 6 • 7	21	2 68 1 ••• 1 •••	3 3 6	201	7
15 4 5 6 7 8 9 10	288 442 131 59 146 *111	3 76 2 9 1 4 2 25 3 3 1 3 2 10	6 63 1 83 1 6 5 3 5 3 4 32 8 13	54 577 63 53 53 53 54 54 54 54 54 54 54 54 54 54 54 54 54	9 6	30	9 6 29 22 1 1 1 1 1 6 1 6	1 1 1 1 1 1 1 1 1 1 1 1 1 1 1 1 1 1 1 1	4 4 4		1 4 5 1 1 1 1 1 1 1 1 1 1 1 1 1 1 1 1 1	7 9000 2 5500 9 6500 1 6500 3 6500 0 10000 2 10500 9 6500	7.0 5.9 6.4 0 6.2 7.9 7.9	2 3 1 2 3 1 2 3 1 2 2 3 1 2 3 1 2 3 7	8 70 8 70 7 80 2 90 4 60 5 70	3.7 4.5 4.5 3.6 3.6 5.7 2.6 5.7 5.7 5.7 4.8	7 67 5 91 2 27 5 11 5 33 5 32 2 15 9 25	7 136
12 13 14 15 16 17 18 20 21 23	180 *175 ***44 62 219	5 33 5 41 8 1 2 2 9 5 2 4	3 6 4 6 6 7 5	29 8 6 6 7 8 8 8 8 8 8 8 8 8 8 8 8 8 8 8 8	3	2: 2: 5:	21 5 5 23 5 5 23 5 23	1			1 1 2 2 3 3 4 3 3	8 8000 6 6500 5 8000 2 •• 8 6500 9 8500	7.2	1 1 2 1 1 2 1 1 4 1 1 6 6 4	4 70 5 60 6 5 8 6 6 6 8 7	0 4.4 0 5.1 6 4.6 8 4.1 6 4.8	30 31 38 33 33 34 35 40	1 1 1 1 1 1 1 1 1 1 1 1 1 1 1 1 1 1 1 1
24 25 27 28 29 31	31° **56 33° **41°	7 8 8 2 3 1	1 4 9	i   1		3: 2:	2 26 4 22 8 6 3 10	2 2			8 2	6 750 6 500 5 7 550 6 600	0 6. 6. 6. 0 5.	6 5 0 1 4 7	8 7 0 5 5 10 4 • • • • • • • • • • • • • • • • • • •	5 3.0	9 2	9

# Table 2.—CHARACTERISTICS OF HOUSING UNITS, BY BLOCKS: 1960—Con.

			Γ	All housi Sound	ng units	by condi	tion and p			1				upied hou	sing units	l	·	,
Blocks	Total				Ι		II	orating			Ov	vner occupi	ed	Ren	nter occup	ied		1.01
within census tracts	popu- lation	Total	Total	With all plumb- ing	Lack- ing some or all	Total	With all plumb- ing	some faci	ities	Dilap- idated	Total	Average value	Aver- age num-	Total	Average con- tract	Aver- age num-	Occu- pied by non-	more per- sons
				facil- ities	facil- ities		facil- ities	With flush toilet	No flush toilet			(dollars)	of rooms		rent (dollars)	ber of rooms	white	per room
32 33 34 35 36 37 38 41	237 88 57 53 56 232 306 30 216 189	70 325 21 21 71 74 10 48 51	19 10 4 18 42 26 10 12 21	19 10 4 12 38 26 8 12	6 4	46 17 21 17 25 43 25 22	45 14 21 17 25 43 •••	1 3		55.45.45.44.16	44 22 13 9 10 50 44 5 3 3 9	7500 7000 7000 6500 7000 8000 10000 7000	6.37 6.37 6.29 6.9 7.66 7.66	25 6 9 10 9 20 26 5 12	65 63 73 60 80 75 77 77 62 64	8549665665 4544545254	545 154 7663 6448	1
6-A 2 5 10 11 13	*2963 198 61 57 22 111 169 **195	1472 45 25 22 5 33 69 16 18	819 41 24 13 2 32 55 77 13	556 41 19 13 2 31 37 34 13	263  5  1 18 43	4554 4554 4554 4554 4554 4554 4554 455	337 4 1 9 3 1 6 5 3	118	* * * * * * * * * * * * * * * * * * *	198	138 23 1 4 1 4 8 8 2 2	9500 8500	6.5 7.5  7.1 8.3	1165 222 24 16 4 27 59 72 10	62 89 54 72 66 64 48 67 53	2.60 2.50 2.50 2.69 2.41 2.41 2.41 2.41	205 31 10 4 21 9	18
15 16 17 18 20 22 23 25	225 **29 104 235 *206 253 260 128	5 99 53 82 132 103 92 100 115	5 79 9 46 ••• 7 48	56 641 41 48	23 3 5	20 7 70 111 11 28 52 101	20 7 51 72 3 25 46 68	19 39 8 3		12 21 92 57	5 5 8 10 26	8000 11500	7.8 5.4 5.0 6.9	45 948 469 102 88 59 96	53 50 53 76 54 64 50	······································	55 54 54 54	2 1+ 2 1 2 1
27 · · · 28 · · · 29 · · · 30 · · · 31 · · · 32 · · · 33 · · · 34 · · · ·	88 45 36 75 37 19 88 15	79 95 13 68 25 15 55	75 95 13 68 25 15 48	17 3 11 68 23 13 47 6	58 92 2 2 2 2 1	7	7				3  1  6 7 1	• • •	5.2	75 38 12 61 22 7 42 10	41 53 57 150 48 59 64 45	1.5 1.3 4.3 1.8 4.0 3.9 3.5	2	* 1
6-B 2 3 4 5 6 7 9	*2081 *707 21 **52 271 179 201 471 32 7	643 145 7 80 77 46 153 9 4	281 9 1 41 35 42 143	273 9 1 41 30 40 142	8	129 31 4 22 31 11 14 9	104 29 4 22 19 11 13 2	25 2 12 1 7	•••	233 105 3 57 5 2 1 9	219 53 1 40 36 36 28 13 5	8500 7500 7500 7500 10500 12000 11000 6000	6.4 6.1 6.3 6.7 6.5 8.0 4.2	401 88 5 38 38 10 24 137 4	68 71 42 77 75 68 135 54	3.2 2.8 3.2 3.3 3.5 3.5 3.6 	417 79 6 51 57 35 28 133 8	122 3 1 1 1 2
2 3 4 6 9 10 11 12	*6820 **65 116 43 9 2 30 107 95	1902 40 16 5 1 10 38 28 31	1465 40 16 5 10 38 28	1455 39 16 5  10 38 27 31	10	393	384	9	•••	44	1035 25 13  7 23 23 24	8500 7500 8500  7500 8000 8000 8000	6 · 1 5 · 1 5 · 6 · · · · 5 · 0 5 · 8 5 · 9 5 · 5	829 ••• 14 3 5 ••• 2 15 5	59 59  68 55	4.0 3.9 5.0 5.0	537	22
14 15 16 17 18 20 24 26 27	127 77 82 189 75 175 105 26 91 71	42527592 5592 835 225	42 10 7 34 18 40 32 8 25	41 10 7 33 18 36 32 8 23	1	14 11 23 7 18	14 11 21 7 18	2	•••	1	27 14 19 36 17 44 29 6 21	7000 5500 9500 9000 9000 8000 9000 8500 10500 9000	5.9 6.1 6.6 6.1 5.4 6.0 5.7 6.7 6.3	13 10 3 17 7 14 3 2 2	61 67 82 57 102	5.4 4.2 3.3 4.7 3.9	17 9 14 	0 P P P P P P P P P P P P P P P P P P P
28 29 30 31 32 33 34 35 36	*410 169 417 58 253 421 42 *418 90 1135	113 53 98 16 61 107 12 92 26 375	46 37 64 10 57 107 6 55 19	46 37 64 10 57 107 6 55 19	2	67 16 27 6 4	64 14 27 6 4	3 2		7	74 29 80 12 11 1 1 178 8	8000 7500 7500 9500 10000  8000 8500 8500	5.9 5.8 6.4 6.7 6.0 6.1 5.9 6.3	34 22 18 1 50 106 1 14 6 366	40 59 56  52 68  66 64 48	4.1 4.0 4.5 4.2 4.2 4.4 5.3	21 70 5 28 23 5 71 1	i i i 2 1
38 39 40 41	255 132 154 101	58 35 42 28	41 14 41 20	41 14 41 20	•••	13 20 1 8	13 20 1 8	• • •	• • •	4	49 31 34 18	8500 9500 9500 6500	6.6 7.2 6.4 5.9	9 4 7 7	129 ••• 69 77	4.0 4.7 5.0	45 17 9	

# Table 2.—CHARACTERISTICS OF HOUSING UNITS, BY BLOCKS: 1960—Con.

			The later to the l	All hous	ing units	by condi	tion and	plumbing	10 to 10		1		0		-	A. M		
Blocks				Sound				riorating		T	0	wner occup		upied ho	nter occu		Τ	Т
within census tracts	Total popu- lation	Total	Total	With all plumb- ing	Lack- ing some or all	Total	With all plumb- ing	some	king or all lities	Dilap- idated	Total	Average value	Aver- age num-	Total	Average con- tract	Aver- age	Occu- pied by	1.01 or more per-
•				facil- ities	facil- ities		facil- ities	With flush toilet	No flush toilet			(dollars)	ber of rooms	Total	rent (dollars)	ber of rooms	non- white	sons per room
42 44 45 47 48 49	63 111 101 68 142 146 366	29 23 29 29 19 27 33 95 15	21 20 18 28 19 21 28 7	21 20 18 28 19 21 28 7		7 3 11 1 6 5 81	77 30 10 1  6 5 80 6	1		7 6	18 20 21 21 15 25 32 71	9000 8000 8000 10500 9000 9500 9000 8500 7500	6.4 5.9 6.5 6.5 6.5 6.7 7.2	10 3 7 8 4 2 1 21	56 69 69 •••	5.9 5.6 3.9  4.1	11 16 19 12 9 24 19 49	1 1 2 3 1 10 4 11
18 6 7 8 9 10 11 12	16 25 5 86 67 62 51	1287 5 7 3 26 20 18 14 4	1209  7  25 19 17 14	1197 3 7 25 19 17	12	70	1 1	2		8	1029 7 7 23 17 15	8500 9500 9500 9500	6 · 1 5 · 6 6 · 5 5 · 8 6 · 3 6 · 0	237	65	4.8	95	67
14 15 16 17 18 21 23 24	51 48 119 92 85 87 29 67 46 80	14 12 35 26 23 30 9 21 14 23	14 12 35 16 23 29 9 20 12 23	14 12 35 16 23 29 20 12 23		10	10				12 11 25 21 16 25 7 16 10	7500 10500 9500 7000 9000 7000 6000 6000 6500 6000	5.5 6.5 6.1 6.0 6.0 6.1 6.0 6.0 5.8	1 10 5 7 4 2 5 4 9	69 54 76  58	4.0 4.2 5.0  5.2	2 5 5 3	1 1 3 2 1 2
25 26 28 29 30 31 32 34	119 *78 6 12 19 84 114 105 125 192	27 17 1 4 20 33 40 42 46	27 15  20 33 39 39	26 15  20 33 39 37 45	2	2	1 3	•••			20 13  19 28 24 24	8500 8000 8500 8500 8500 9000	7.1 6.0 6.1 5.9 6.0 6.2 6.3	6 2  1 5 14 18 5	70 71 64	6.2  5.2 4.7 5.4	15	4 2 4 1 1 3
36 37 38 41 43 45	147 44 187 *208 77 189 115 123 77 240	40 12 54 53 18 60 35 33 31 70	40 11 54 50 18 60 35 32 31	40 11 50 18 59 35 32 86	1	3	3	0 0 0 0 0 0 0 0 0 0 0 0 0 0 0 0 0 0 0	•••	1	36 11 15 15 15 15 15 15 15 15 15 15 15 15	6500 8500 6500 7500 5500 8000 7500 9000 8000	5.8 5.9 5.9 5.0 6.0 6.0 5.7 6.2	120128442014	59 62 56  120 75	5.1 5.2 4.4 4.7	18 23 6 5	1 4 8 1 3 2 1
47 48 49 51 52 54 58 59	155 254 147 **59 114 136 130 76 27 41	44 70 50 14 42 39 39 21 10	42 68 49 14 39 20 17 5	40 68 49 14 38 28 26 17 5	1 1 1 1 1 1 1 1 1 1 1 1 1 1 1 1 1 1 1 1	2 2 1 1	22 1			1	41 68 31 10 29 34 36 19 6	10000 9500 9500 9000 8000 8000 7500 8500 6000 9500	6.6 6.4 6.3 6.7 6.0 6.1 5.9 6.7 5.7	1292333232	63	3.6		3 2
2 3 4 5 7 8 9 10	*2674 367 195 131 229 34 107 190 226 **49	746 101 48 31 66 10 29 45 69	582 95 36 19 47 10 29 45 62 13	551 92 35 19 45 10 29 45 57	31 3 1	152 5 9 10 17  7	127 4 9 9 15	24	1	12 1 3 2 2	494 76 32 22 58 7 26 36 55 7	6000 6500 7500 6000 6000 7000 6500 6000 14500	5.9 5.9 5.0 5.0 5.0 6.0 6.0 7.9	229 24 14 8 6 3 9	59 90 62 63 58 ••• 52 43	58542 9 20	194 36 26 25 20	101 11 12 7 6
12 13 15 17 18 20 21 22 23 24	*197 25 42 135 123 131 32 178 100 183	49 8 13 41 48 37 15 51 22 50	49 8 12 33 25 15 8 25 18 33	47 8 12 33 17 14 5 23 16 32	2  8 1 3 2 2	1 8 23 20 7 25 4	7 14 17 5 23	1 1 9 2 2 2 2 2 2 2 2 2 2 2 2 2 2 2 2 2	1	2	33 8 10 16 11 22 7 24 16 28	6000 5500 6000 5500 4500 3500 5500 6000 4500	6.5 5.9 5.6 5.9 5.4 5.4 5.4 5.6 6.3	14 2 24 33 14 6 26 6	70 56 56 59 53 51 46 53	5.4 4.9 3.2 4.5 4.5 4.5 4.5	5 1 7 17 5 20 8 20	7  6 11 7  5
20	*3207 131 204 223 39	785 30 50 51 8	614 19 46 45 8	574 18 45 45 8	40	155	115 10 4 5	40	• • • •	16	364 17 31 34 5	7000 6500 6500 6500 7000	6.5 5.9 6.5 6.4 6.4	389 13 18 16	68 53 111 70	3.9 6.1 4.5 4.7	562 22 40 35	141 4 6 10 1

## Table 2.—CHARACTERISTICS OF HOUSING UNITS, BY BLOCKS: 1960—Con.

				All housir	ng units	by condit	ion and p	lumbing					Оссі	pied hou	sing units			
Blocks	<b></b>			Sound			Deterio				Ov	ner occupie	ed	Ren	ter occup	ied		1.01
within census tracts	Total popu- lation	Total	Total	With all plumb- ing facil- ities	Lack- ing some or all facil- ities	Total	With all plumb- ing facil- ities	Lack some facil: With flush toilet	or all	Dilap- idated	Total	Average value (dollars)	Average number of rooms	Total	Average con- tract rent (dollars)	Average number of rooms	Occu- pied by non- white	or more per- sons per room
7 8 9 10 11 20 21 22 23	*436 *345 30 249 *209 **62 28 181 **327 **123	94 76 10 52 52 50 74 21	74 61 2 36 33 4 43 50 21	70 54 1 33 28 4 34 46 21	47135 94	19 15 8 25 18 1 22 6 13	17 9 7 21 15 1 6 12	2661433	0 0 0 0 0 0 0 0 0 0 0 0 0 0 0 0 0 0 0	1 1 1 1 1 1 1 1 1 1 1 1 1 1 1 1 1 1 1 1	56 41 30 26 1 29 24	7000 7500 6500 6000  7500 8000 11500	6.4 6.9 6.6 6.0 6.8 6.3 7.4	37 31 9 32 20 4 21 17 44 10	63 66 62 53 72  37 64 66	4.55.488.084.084.9	829 59 54 54 45 ••• 40 54 54	27 14 2 13 10  8 13
24 25 26 27	*83 59 42 *436	20 13 11 136	20 13 11 128	20 13 11 123	5	8	***	1	•••	•••	7 12 10 30	7500 7500 8000 9000	6.3 7.3 6.0 6.5	13 1 100	78 *** 78	5.2  3.4	14 10 5 87	2 1 2 24
21 2 3 4 5 6 7 8	*6330 52 78 63 45 23 202 157 *214	2006 21 24 15 17 7 71 49 60 55	1576 18 22 15 15 7 69 49 59	1531 18 22 15 15 7 63 49 59	45	268 3 2 2 2	240 3 2  2	28		162	1118 19 22 15 16 5 38 47 45	17500 11500 10000 8500	6.6 7.3 6.8 6.8 6.6 7.0 6.6 6.1 6.3 7.0	810 2 1 1 1 32 2 9	65	3.6  3.7  6.1 4.1	411    1 11 27	158 *** 1 1 3
10 11 12 13 14 15 17 18 19	187 139 137 277 162 116 53 132 97	60 42 46 77 49 35 19 44 33	56 37 37 75 49 34 19 42 26	55 33 36 71 49 34 19 39 26	1 4 1 4 3 3 3 3 2 2	2 4 6 2 1 2 7	1 4 3 2 1 1 2 7	3		2 1 3	28 15 28 53 45 31 12 28 24	7000 7500 8000 9000 14000 13000 10000	6.3 7.0 6.5 6.9 6.2 6.6 7.1 6.5 6.6	31 24 14 21 3 7 13 8 27	74 75 71 *** 80 69	4.2 3.9 3.4 4.4	10 12 17	77 22 1 5 5 1 1 1
21 22 24 25 27 28 29 30	**264 328 138 *231 50 76 242 38 **159	73 110 52 80 17 26 72 17 40 36	46 25 43 10 6 2 11 6 39	25 40	3	23 53 8 22 7 4 29 3	23 46 8 12 6 4 25 3	77 100 1		4 32 1 48 4 20 32 8	44 66 30 23 6 12 26 3	7500 7500 7000 7000 5500	6.7 5.8 6.6 7.4 5.8 7.3 6.9	25 377 18 53 10 12 43 12 16	65 58 83 52 57 64 73	3.5 4.1 2.7 4.2 3.4 3.4 2.8 4.1	56 10 23 68 15	3 10 6 13 2 4 13 3 2
32 33 35 37 38 40 41 42	*497 **157 **103 101 60 167 94 **153 **391 214 *241	141 45 37 33 23 56 31 56 133 65	23 51 31 56 125 65	33 23 45 31 56 125 65		53	8	2		5	60 19 20 23 15 27 17 22 40	11500 11500 9500 13000 11000 10500 9500	7.4 6.0 6.3	1	71 71 76 89 74 77 61 89	3.3 4.9 4.0 3.4 4.0 3.2 2.9		18 3 4 111 13 1 13 4 8
22 2 3 4 5 6 9	*6746 54 36 60 48 50 33 210 *339	2056 19 13 18 14 20 12 48 81	17 10 18 13 20 11 45 74	1943 17 10 18 13 20 11 44 71	29	76 1 3  1	74 1 3  1	2		8	1487 15 12 16 12 17 9	9000 9500 8000 9000 9000 9000 9000 6500 6500	6.4 5.6 5.6 5.9 5.3 6.7 6.3 5.4	511	71		36	i i i i i i i i i i
11 12 13 14 15 16 17 18	202 84 139 196 36 136 221 151 94 234	58 31 47 58 12 48 65 43 45 72	30 42 55 11 48 63 31	30 42 53 11 46 63 31	2	1 2 12 6	4 3 1 2 12 6	1	• • •		51 51 55 55 55 55	8 10000 8000 8500 8500 8000 6 6000 8500 8500	6-1 5-9 5-7 5-5 5-9 6-0 5-9	23 9 9	59 69 54 65 66 66 66 66 66 66 66 66 66 66 66 66	4.5 4.5 4.5 5.5 5.5		2 2 2 5
21 22 23 24 25 26 27 29	183 136 162 106 *256 235 278 163 **194	52 36 54 29 71 70 90 45	36 52 29 67 68 84	34 52 29 67 68 83	1	2 4 2 6	2 4 2 6		• • •		32 34 16 60 54 67	8000 10500 11000 8500 8500 7 10000 5 11000	6.8 6.4 6.6 6.6 6.6 6.6	20 12 10 11 15	72 3 73 70 70 80	3 · 8 · 4 · 3 · 4 · 4 · 6 · 4 · 6 · 4 · 6 · 6 · 6 · 6	5	2 3

Trenton, N.J.

## Table 2.—CHARACTERISTICS OF HOUSING UNITS, BY BLOCKS: 1960—Con.

["Total population" contains no persons in group quarters unless preceded by asterisk: one asterisk (\*) denotes less than 10 percent; two asterisks (\*\*), 10 percent or more]

				All housi	ng units	by condit	ion and p	lumbing					Оссі	apied hou	sing units			
				Sound			Deteri	orating			Ov	vner occupi	ed	Ren	ter occup	ied		1.01
Blocks within census tracts	Total popu- lation	Total	Total	With all plumb-	Lack- ing some	Total	With all plumb-	Laci some facil	or all	Dilap- idated	Total	Average value	Aver- age num-	Total	Average con- tract	Aver- age num-	Occu- pied by	or more per- sons
			Total	ing facil- ities	or all facil- ities	Total	ing facil- ities	With flush toilet	No flush toilet		T O(a)	(dollars)	ber of rooms	rotar	rent (dollars)	ber of rooms	white	per room
31 32 33 34 35 37 38 39 41	95 211 196 152 500 124 145 221 164 200	27 61 641 51 149 36 45 66 28 47	27 64 51 138 35 67 43 66 27	27 57 62 49 133 39 36 42 65 27	225	7	7		•••	4	24 52 45 32 52 25 25 29 45 31 50	8000 8500 6500 7000 7000 7500 9000 8500 11000 11000	6.3 6.2 6.3 6.4 6.6 6.0 7.2 6.6 6.9 6.8	3 9 15 15 91 14 5 22 14 14	66 53 68 81 64 75 68 81 75	3.9 4.3 4.3 4.1 3.9 3.8 4.1 4.0 3.4	3 37 6 16 4	1 4 3 2 26 25 1 1
43 44 45	90 150 114	33 61 42	31 60 42	31 60 42	•••	2		•••	•••	:::	28 39 31	12000 11500 12000	6.4	20 10	73 65	3.5 5.2	1	i
23	**3358 **3358	49 49	49 49	48 48	1 1	:::		:::	:::	***	5 5		4.6 4.6	44 44	43 43	5.2 5.2	2 2	3
24 1 2	**1397 6 **1391	4 3 1	:::	:::	•••	:::	:::	• • • • • • • • • • • • • • • • • • • •	•••	•••	•••	•••	***	•••	:::	•••	***	•••

☆ U.S. GOVERNMENT PRINTING OFFICE: 1961-612765/4

U.S. CENSUS OF HOUSING: 1960

Series HC(3)-257

CITY BLOCKS

Union City, N.J.


Prepared under the supervision of WAYNE F. DAUGHERTY, Chief Housing Division



U.S. DEPARTMENT OF COMMERCE Luther H. Hodges, Secretary

BUREAU OF THE CENSUS

Richard M. Scammon, Director (From May 1, 1961) Robert W. Burgess, Director (To March 3, 1961)





# BUREAU OF THE CENSUS

RICHARD M. SCAMMON, Director (From May 1, 1961)
ROBERT W. BURGESS, Director (To March 3, 1961)

A. Ross Eckler, Deputy Director
HOWARD C. GRIEVES, Assistant Director
Conrad Taeuber, Assistant Director
Morris H. Hansen, Assistant Director for Statistical Standards
Charles B. Lawrence, Jr., Assistant Director for Operations
Walter L. Kehres, Assistant Director for Administration
Calvert L. Dedrick, Chief, International Statistical Programs Office
A. W. von Struve, Acting Public Information Officer

#### Housing Division-

WAYNE F. DAUGHERTY, Chief
DANIEL B. RATHBUN, Assistant Chief
BEULAH WASHABAUGH, Special Assistant
MILTON D. LIEBERMAN, Chief, Coordination and Research

Decennial Operations Division—GLEN S. TAYLOR, Chief Electronic Systems Division—Robert F. Drury, Chief Field Division—Jepperson D. McPike, Chief Geography Division—William T. Fay, Chief Population Division—Howard G. Brunsman, Chief Statistical Methods Division—Joseph Steinberg, Chief

Library of Congress Card Number: A61-9347

#### SUGGESTED CITATION

U.S. Bureau of the Census. U.S. Census of Housing: 1960. Vol. III, City Blocks.
 Series HC(3), No. 257.
 U.S. Government Printing Office, Washington, D.C., 1961.

For sale by the Superintendent of Documents, U.S. Government Printing Office, Washington 25, D.C. or any of the Field Offices of the Department of Commerce - Price 20 cents.

Table 1.—CHARACTERISTICS OF HOUSING UNITS, FOR THE CITY: 1960

Subject	Number	Percent	Subject	Number	Percent
All housing units	19,145	100.0	Occupied housing units—Con.		
CONDITION AND PLUMBING			COLOR	ì	
Sound With all plumbing facilities	15,331 14,130	60.1 73.8 6.3	White Nonwhite	18,502 43	99.8 0.2
Lacking some or all facilities  Deteriorating  With all plumbing facilities  Lacking some or all facilities	2,995 2,284	15.6 11.9	PERSONS PER ROOM	16,782	90.5
With flush toiletNo flush toilet	710	3.7	1.01 or more	1,763	9.5
Dilapidated	519	4.3	AVERAGE NUMBER OF ROOMS		
Occupied housing units	18,545	100.0	Owner occupied	5.2 3.9	***
TENURE			VALUE AND RENT		
Owner occupied	4,063 14,482	21,9 78.1	Average valuedollarsdollarsdollarsdollars	13,100 63	•••

NUTE .-- On the map for Union City approximately 290 blocks are identified.

Table 2.—CHARACTERISTICS OF HOUSING UNITS, BY BLOCKS: 1960

				All housir	ng units	by condit	ion and p	lumbing					Оссі	ipied hou	sing units	untimentary or	out of the state o	
				Sound			Deteri	orating			Ov	vner occupí	ed	Ren	ter occup	ied		1.01
Blocks within census tracts	Total popu- lation	Total	Total	With all plumb- ing facil- ities	Lack- ing some or all facil- ities	Total	With all plumb- ing facil- ities	l.ac) some facil With flush toilet	or all	Dilap- idated	Total	Average value (dollars)	Aver- age num- ber of rooms	Total	Average con- tract rent (dollars)	Average number of rooms	Occu- pied by non- white	or more per- sons per room
C-61 2 3 4 5 6 7	3540 49 170 94 293 551 124 392 62 126	1298 21 61 35 108 232 49 139 32	921 21 51 31 71 96 47 113 27	841 18 45 27 70 95 40 110 15	80 3 6 4 1 7 3 12	330 10 4 37 136 2 26	228 10 3 9 111 2 26	102 1 28 25		47	217 9 15 15 19 16 16 13 4	12000	5.27 5.3 4.1 5.4 4.4 5.8 5.0	1040 11 44 20 83 213 27 125 27	69 61 67 68 68 63 94 70 60	3.7 3.7 3.9 3.4 3.4 4.0 3.9 2.5	1	146 4 2 13 32 4 14 7
10 11 12 13 14	558 582 89 163 135 152	200 199 25 48 43 68	165 167 25 41 12 16	150 153 19 41 12 12	15 14 6	35 32 7 13 27	16 15 7 8 21	19 17 ••• 5 6	***	18 25	54 34 3 3 1 7	11000	5.3 5.4  4.9	141 155 22 45 42 57	68 69 103 86 63 56	4.0 4.2 4.0 4.4 3.5 2.9	1	16 24 6 5 10
C-62 2 3 4 5 6 7 8	*3490 **99 208 553 78 371 368 190 155	1312 31 65 239 32 142 139 69 58	1055 29 63 199 25 109 110 64 45	1003 29 57 195 21 103 106 64 44	52 6 4 4 6 4	135 2 2 37 6 33 1	121 2 32 4 30 1	14		122  3 1 28 5 14	325 15 23 46 18 26 31 16 28 32	14000 11500 19500 21000 12000 10000 14000	5.7 5.7 5.1 6.6 5.0 4.9 5.3	924 15 39 173 13 110 102 52 29	74 64 85 88 70 74 71 86 55	4.0 4.7 4.5 3.5 4.5 3.8 4.0 3.8 4.9		92 1 8 13 1 10 17 6 1
10 11 12 13 14 15 16 17 18	149 210 104 94 62 90 *211 17 91 *183	48 80 46 39 21 28 83 31 66	35 43 36 29 2 28 83 9 20 66	35 43 33 25 2 22 73 9 20 66	6 10	2 3 18 	18	0 0 0 0 0 0		11 34 10 10 1	16 10 13 14 ••• 4 12 3 2	8500	5.6 4.1 4.6 5.5  5.2	30 66 32 25 18 24 67 4 25	61 78 71 69 74 64 •••	***	•••	4612324
G-63 2 3 4 5 6 9	*3353 542 534 464 88 347 213 86 86	1227 200 185 165 28 118 77 29 33	906 141 174 158 27 34 27 22 16	869 139 164 156 26 32 23 23 15	37 2 10 2 1 2 4	290 58 11 6  72 50 7	216 47 9 1  68 28 5 6	74 11 2 5  4 22 2 11		31 1 1 1 12	243 27 65 9 10 19 14 8 10	9000 7500 9000	5.2 5.4 5.2 5.6 6.3 5.5 4.8 5.4 5.4	950 167 117 155 17 99 60 21 21	63 68 73 62 53	3.5 4.5 3.7 5.1 4.0 4.1 4.2	1	138 28 8 17 1 18 11 2 2
10 11 12 13	*207 25 158 187	91 7 57 74	89 6 55 57	89 6 50 53	*** 5 4	2 1 2 17	2 1 12	2 5	• • • •	***	13 14 19	9500	4.8 4.5 5.6	73 6 39 54	49 58	3.5	• • • •	5 1 12 7

## Table 2.—CHARACTERISTICS OF HOUSING UNITS, BY BLOCKS: 1960—Con.

				All housin	ng units	by condi	tion and p	dumbing					Occi	apied hou	sing units			
				Sound			Deteri	orating			Ov	mer occupi			iter occup			
Blocks within census tracts	Total popu- lation	Total	Total	With all plumb- ing	Lack- ing some or all	Total	With all plumb- ing	some fạcil	king or all ities	Dilap- idated	Total	Average value	Aver- age num- ber	Total	Average con- tract	Aver- age num- ber	Occu- pied by non-	or more per- sons
				facil- ities	facil- ities		facil- ities	With flush toilet	No flush toilet			(dollars)	of rooms		rent (dollars)	of rooms	white	per room
14	227	104	44	38	6	45	35	10	•••	15	21	17500	5•1	80	60	3.2	•••	5
1 2 3 4	*2730 402 147 153 40 47	945 126 48 58 16	869 106 44 56 16	794 106 42 42 15	75 2 14	70 20 4	37 20 1	33 3	•••	6  2	208 32 10 7 4	11000	5.1 5.7 5.5 4.1	715 94 38 47 12	60 71 51 51 58	3.9 4.1 4.3 4.0 3.8	3	101 16 3 5
6 7 8 9	175 137 **34 181	64 46 8 67	12 61 46 8 61	12 58 46 8	15	3	1	2	•••	4	14 21 1	9500 11500	5.2 5.1 4.6	11 48 24 6 52	35 58 68 76 64	4.9 4.0 3.7 4.2 4.2		5 5 9
10 11 12 13 14 15 16 17	117 59 159 101 **152 171 277 152 *226	43 18 62 34 51 61 97 48 86	53 18 32 34 51 61 97 48 85	32 18 30 29 37 54 96 47	1 ••• 5 14 7 1 4 6	30	7	23			7 7 10 10 6 25 13 12 18	11000 10000 13500	5.7 5.0 4.5 4.7 4.5 4.9 5.1 5.6	34 11 52 23 44 33 83 35 68	58 48 51 55 52 57 65 46 74	3.9 4.1 4.2 4.3 3.1 4.3 3.7 4.3		1 1 1 1 1 1 1 1 1 1 1 1 1 1 1 1 1 1 1
2-65 2 3 4 10 11 12 13	*2544 171 63 111 214 179 70 164 127	1012 59 19 53 117 73 21 62 55 67	785 32 8 18 36 69 13 55	739 24 8 11 36 63 13 53 50 49	46 8 7 6	122 90 102 43 43 43 45 5	95 9 10 17 31 3 2 3	26 5 12 1		105 18 1 13 38  6 5	161 10 8 9 9 10 4 7 7	12000	5.8 6.0 4.7 5.4 5.1 5.1 4.6 5.2	818 47 11 42 105 58 17 54 48	60 52 69 42 49 59 66 67 70	3.6 3.8 5.7 3.5 3.2 3.4 3.9 3.5 4.0	2	89 22 11 64
15 16 17 18 22 24	*181 243 164 408 57 32 174	57 93 74 172 23 10 57	43 82 74 172 12 10 57	37 77 73 171 12 10 52	6 5 1 1 •••	11	4 1  9	1	1	6 10	14 23 9 3 8 5 14	12000	6.2 5.8 4.4 5.6 4.8 5.2	42 68 58 165 13 5	73 58 62 64 48 68 58	4.3 4.0 3.3 3.2 3.8 4.4 4.1		20
-66 · · · · · · · · · · · · · · · · · ·	*3252 948 *187 *308 180 129 **100 267 129 133	1153 259 65 108 65 48 26 98 45	949 253 983 983 48 21 36 29 33	803 259 48 82 61 43 21 36 27 30	137 5 16 2 5	174 12 10 2 4 57 3	142 7 6 2 4 57 3	3.54		39  1 5 13	225 1 16 39 32 18 12 16	13000 10500 12000	5.3 5.4 5.5 5.5 6.1 4.6	893 257 47 69 33 30 13 91 29	62 60 56 57 62 67 77 85 71	3.8 4.1 3.7 4.1 4.0 4.0 4.8 3.5 4.7	1	113
10 11 12 13 14 15 16	126 221 108 65 77 46 37 191	66 88 69 26 35 14 21 74	63 69 57 19 13 12 9	.39 63 13 9 13 12 9	24 6 44 10	2 15 10 7 11 2 12 14	2 13 7 6 11 2 4 7	2 3 1  8 7	000 000 000 000 000 000	1 4 2 11	19 28 3 8 8 1 1	16000	5.3 5.4 5.8 5.6	40 59 61 18 22 12 16	63 62 52 59 46 53 53	2.8 3.7 1.8 3.2 3.9 4.7 2.8 4.2	1 2 2	
1 · · · · · · · · · · · · · · · · · · ·	1450 16 128 69 125 56 213 110 224 107	511 49 24 46 22 77 41 75 41	455 • 40 22 43 20 74 41 75 41	417 36 19 41 19 74 41 71	38 4 3 2 1	55 8 2 3 2 3	23 2 3 2 3	32 5		1	135 12 11 19 11 16 7 23 8	14500 10500 16000 11500 18500	5 · 1 4 · 6 5 · 1 4 · 9 5 · 2 5 · 3 6 · 0 7 5 · 1	370 37 12 27 11 61 32 52 33	65 76 56 64 55 72 90 64 73	3.7 3.7 4.2 3.7 4.4 3.6 3.7 3.9 3.5		50
-68 1 3 4 5 7 9 12	*2817 *136 338 248 362 494 76 *211 60 430	1071 63 121 93 143 174 34 84 20	954 57 121 93 97 151 29 84 20	795 34 111 66 72 136 28 73 20	159 23 10 27 25 15 11	106 6 46 18 5	51 2 35 13	55 4		11	182 10 19 23 25 23 6	12000 10000 10000	5.0 4.9 5.1 5.5 4.3 4.3 4.5	105 849 51 99 67 116 145 21 81 16	53 44 56 48 52 54 59 57	3.8 3.8 3.8 3.8 3.8 3.7 3.5 4.3 3.6 5.3	1 2	100 11 11 3
14	194 268	64 101	63 72	62 69	1 3	1 23	:::	1 23	•••	• • • 6	20 28	•••	5.0 5.5	43 70	59 56	4.6 3.4		

Table 2.—CHARACTERISTICS OF HOUSING UNITS, BY BLOCKS: 1960—Con.

				All housin	ng units	by condit	ion and p	umbing					Occu	pied hou	sing units	***********		
				Sound			Deterio	rating			Ov	vner occupi	ed	Ren	ter occup	ied		1.01
Blocks within census tracts	Total popu- lation	Total	Total	With all plumb- ing	Lack- ing some or all	Total	With all plumb- ing	Lack some facili	or all	Dilap- idated	Total	Average value (dollars)	Aver- age num- ber	Total	Average con- tract	Aver- age num- ber	Occu- pied by non-	or more per- sons
				facil- ities	facil- ities		facil- ities	Dush toilet	flush toilet		Marine Programmy stan	(donars)	of rooms		rent (dollars)	of rooms	white	per room
C-69 2 2 5 6 8 9	*2413 244 167 172 213 197 196 189 196 210	865 100 64 54 85 80 71 71 60	652 57 44 33 46 76 62 66 35 33	595 44 36 33 41 57 59 64 34	57 13 8  5 19 3 2	141 22 13 9 27  5 5 20	114 20 6 9 23  20 26	27 27 7 4 1	*** *** *** *** *** *** *** *** *** **	721. 721. 7212. 124. 4. 57	217 16 11 13 11 15 15 21 14 12	15000 9500 13500 12500	3345377502 4.5377502 4.555	627 83 53 40 72 63 56 48 45	65 47 50 57 54 73 64 63 64	4.0 3.1 3.8 4.3 3.7 3.5 4.2 4.3 4.4	1	79 12 6 8 12 8 7 3
11 12 14 15	*156 *217 *152 *104	55 70 46 38	49 70 45 36	46 70 43 36	2	6 1 2	2 1 2	4 • • • •	•••	***	26 25 21 17	17000	5•7 6•1 7•0 6•4	26 44 23 17	70 81 73 75	4.9 5.0 4.0 4.9		1 3 4
C-70 2 4 5 7 9	*3600 28 54 240 179 194 149 *210 282 56	1326 10 19 94 66 75 51 68 120	702 6 58 3 19 36 68 103 18	648 69 58 33 19 36 68 102	54	560 4 10 36 63 45 8	471 40 35 63 45 8	1	***	111 7	203 4 7 5 6 10 16 11 22		4.7 5.6 4.4 3.7 4.5 4.8 5.95 4.5	1070 6 12 86 59 63 31 57 94	56 76 69 66 57 57 58 71 60			152 15 12 7 7 6 11
12 13 14 15 16 17 18 20	223 404 280 246 311 211 110 89 158 176	75 136 99 95 101 91 61 28 56	51 82 27 6 14 76 25 28 30 43	48 77 26 6 14 53 24 26 30	3 5 1 23 1 2 1 2	12 39 72 89 68 15 36	12 11 69 81 55 11 17	28 3 8 13 4 19		12 15 19	15 15 15		4.4 5.4 4.0 4.0 4.0 4.0 4.0 4.0 4.0	65 117 79 78 82 75 47 20 45	48 55 66 45	3.8 3.7 3.7 4.1 3.7 3.5 4.6 4.1	***	29 11 14 4 16 5
C-71 2 3 4 5 6 9	*4320 99 190 205 332 167 73 154 219	1497 32 83 74 128 53 20 76 76	83 74 119 51 12 53 72	1338 30 81 74 119 51 12 48 72	46 2 2 2 5	105	3 4	2		2	14 25 37 33 23	27000	5.6 5.4 5.4 5.4 5.4 5.4	37 94 30 11 41 50	67 83 77 84 68 93 76	4.7 3.6 4.8 3.7 4.6 4.9		8
11 12 13 14 15 16 17 18	96 206 198 158 184 **78 260 **130		67 71 55 64 85 11	10 56	5 1  1 2		7  4 19 29			:::	20	13500		76 30	66 65 73 81 66	H + 5 H + 4 H + 5 H + 5 H + 5 H + 5 H + 5 H + 5 H + 5		••
21 22 23 24 25	216 100	65 37 53	29 65 35 48	28 62 35 36	12	2	2	***			21	10000 15000 17000 14000	5.5 6.0 6.8 5.1	16 40 15 27	73	4.4		
C-72 1 2 3 4 5 6, 7	246 248 211 121 352 212 151	90 110 88 41 136 78 61	34 82 69 33 136 78 61	31 78 63 32 136 78 49	6 1 12 8	49 21 18 8	36 11 17 8	13			1 1 2 1 1 1 1 1 1 1 1 1 1 1 1 1 1 1 1 1	7 17000	5.2 5.4 6.3 4.8 5.1	73 87 60 30 120 61	5 5 6 6 6 6 6 6 6 6 6 6 6 6 6 6 6 6 6 6	4 · 0 3 · 9 4 · 1 3 · 9 4 · 1 3 · 9 4 · 1 4 · 1	7	1
10 11 12	116	40	ı∥ 40	53 40	2	:			:::	:::	2	0 15500	6.1	. 16	3 50	5 4.9		•
C-73 2 3 4 5 6	481 131 141 408 308 125	180 44 53 137 128 42	163 38 50 135 128 1128	153 27 49 135 122 41	10		2	6			1 1	7 10000 9 0 3 12000 7 12500 7 10000	5.1 5.1 5.1 5.1 5.1	1 100	64 44 65 7 6 6 5 6 6	6 4. 9 4. 5 3. 1 4. 1 4. 9 4.	5 4 4 0 4 1	

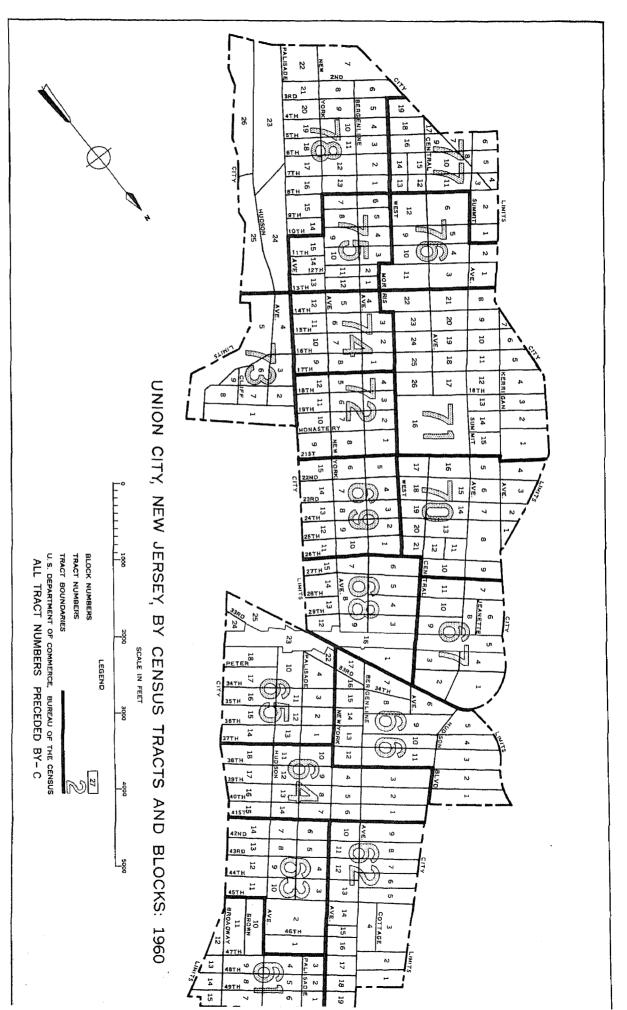
## Table 2.—CHARACTERISTICS OF HOUSING UNITS, BY BLOCKS: 1960—Con.

				All housir	g units	by condit	ion and p	lumbing					Occi	ipied hou	sing units			
Blocks	m . 1			Sound			Deterio				Ow	ner occupi	ed	Ren	ter occup	ied		1.0
within census tracts	Total popu- lation	Total	Total	With all plumb- ing	Lack- ing some or all	Total	With all plumb- ing	Lack some facil	or all	Dilap <sub>7</sub> idated	Total	Average value (dollars)	Aver- age num- ber	Total	Average con- tract rent	Aver- age num- ber	Occu- pied by non- white	or mor per sor pe
				facil- ities	facil- ities		facil- ities	Tlush toilet	flush toilet			(donars)	ol rooms		(dollars)	rooms	winte	100
9•••	2	1	•••	•••		•••	•••	•••	•••	•••	•••	•••	•••	•••	•••	•••	•••	
-74 1 2	*2129 156 **96	770 50 26	756 50 26	745 50 26	11	10		2	•••	4	192 19 17	12500 10500	5.3 5.4 5.7	567 31 9	70 116 73	3.7 4.0 5.3	1	
3 4	163 116	63 43	62 43	62 41	2		•••	:::	:::	***	17	12500	5 • 1 5 • 5 5 • 1	45 25 33	57 64 59	3.8 3.8 3.6		
5	120 248 208	45 85 87	43 84 84	41 80 84	4	2	2	•••	***	1 3	12 16 4	• • •	5.3	68	63	3.8		
7••• 8••• 9•••	221 221	78 95	78 95	78 94	1				:::	:::	21 15	10500	4•7 4•8	55 78	82	3.7 3.3	***	
10 11 12	**132 283 166	31 117 50	30 117 44	30 117 42		1	1 •••		:::	•••	18 20 16	11500 14500	5.9 5.0 5.7	12 96 32	70		1 1	
-75 1	*2962 95	1114 38	1029 38	876 25	153 13	49	45	4		36	195 10	11000	5.3 5.9	865 27			1	,
3	90 286	30 120	30 117	70	8 47	3	3		:::	:::	16	• • • • • • • • • • • • • • • • • • • •	5.0 4.6	18	54	3+6	:::	
4 5	202 283 190	80 99 82	80 75 82	60 57 60	20 18 22	24	24	•••	:::		18 8 14		4.9 4.8 5.1	55 86 65	52	3.8 3.9 3.5	1	
7••• 8•••	268 245 203	97 99 71	97	97 94 65	5	:::	-::	• • • •			10 14 14	9500		84 83 55	82 62	3.7 3.4		
10	78	29	29	24	5			•••		•••	13		5.8	15	50	4.3	<b> </b>	
11	119 *119 182	49 35 76	48 19 69	47 16 69	3	9 5	7 3	2 2	:::	7 2	7 12 20	8500 11500		22	44	3.7		·
14	303 *299	100 109	71	69 101	2 3	3 4	3 4	:::	:::	26 1		11500	6.2	70	64	4 • 4		١.
-76 1 2.,.	*2511 142 154	909 45 59	706 45 59	664 45 55	42	170	143	27	:::	33	201 11 11	11000	5.3	34	103	4 + 5	• • •	•
3	186 230	70	70 75	66 75	4	:::	:::		:::	1	20	11000	5.1	48 49	73	4.6		:
5 6	327 352	111	53 105	40 89	13 16	57 27	57 26	1	:::	8	11		4.9	98	1 54	3.9	• • •	•
9 10 11	227 *235 302	78 85 122	58	61 55 122	3	17 23	17 14	9		4	25 24 32	9000 11000	5.0	57	/ 51	3 · 6	• • •	• [
12	356	122	Ŋ.	56	2	45	28	17		19	1	***	1 .		1	ŧ	l .	1
-77	*2086 93	828 44		262 32	91 12	308	209	99	•••	167	70	14000	• • •	4 1	. 50	3 - 8		
3	291 22		7	80 7	27	12	1	11	:::	• • • • • • • • • • • • • • • • • • • •	10	•••	• • • •	6	5 66	4 . 3	• •	•
4 5	198 118		64		35 8						8	16500	4.9		↓  5:	L 4 • 2	1	•
7••• 8•••	48	11	11	8	3						2	• • • •	<u> </u>		69	4 - 3	5	:
9				17		19				•••	7		1	10:	1 4	3.7	,	-
11	190 *62	79	21	21		58 15	32 13	26 2		9	4		: :::	15	9 50	5 3.5		•
13 14 15	98	32	. 2	1 1 2	1	27 7	1	6	• • • •		1		• • • •	. 3:	1 4	3 - 8	3	
16	89	38	.∥ 3	2	1		15	1	•••	19	1			37	7 4:	5 3.4 3 3.5	2	•
18	117	55	i) 5	5	• • • •	14	13	1	• • •	36	. ] 5	• • •	5 • 2					
1 2	184	77	·   23	17	6	50	29	21		4	20		4 • 5	5 52	2 4	3 3.3	5	٠l
3	186	56 74	36	36 44	•••	16	16	• • • •	•••		18	11000	4 . 8	3 3	5 5 2 5	5 4.: 5 3.:	5	
5 6	317	97	96	96 26		3	9		:::		17	10500	5.9	9:	9 4	8 3.	4   **	
8 9 10	180	65	5 48	48		12	! 9	د ا ا	• • •		5 28	900	5 5 5	3 3	4 4	8 3.	9	
11	286	92		62	. 1	. 16		i 1			5 12		5.4	7 5:	3 4	4 3.	8	
13 14	166	66	66	55 47	11			:::			2:	3	4 · 5	7 2	4 4 9 6	1 4.	1 **	•• ]
15 16 17	365	132	131	. 133		د   ا		1		• • • •		5	. 4 - 2	2 12	5 7	2 3.	в   • •	
18	260	92	90	) ( 83	s   7		≥∥ 1	.   1	•••	• • • •	. 2	1000	5 5 .	5 7	1 6	5 3. 5 3.	8	

## Union City, N.J.

## Table 2.—CHARACTERISTICS OF HOUSING UNITS, BY BLOCKS: 1960—Con.

				All housir	g units	by condit	ion and p	lumbing					Оссі	pied hou	sing units			
				Sound			Deteri	orating			Ov	ner occupi	ed.	Ren	ter occup	iéd		1,01
Blocks within census tracts	within popu-	Total	Total	With all plumb-	Lack- ing some	Total	With all plumb-	Lack some facil	or all	Dilap- idated	Total	Average	Aver- age num-	m	Average con- tract	Aver- age num-	Occu- pied by	or more per-
			lotai	ing facil- ities	or all facil- ities	lotai	ing facil- ities	With flush toilet	No Ilush toilet	į	LOTAL	value (dollara)	ber of rooms	Total	rent (dollars)	ber of rooms	non- white	gons per room
20 21 23 24	*214 202 200 413	74 79 77 187	71 63 76 187	71 60 74 183	3 2 4	3 15 1	3 15 1	•••	•••	· · · · · · · · · · · · · · · · · · ·	14 24 16 26	12500 32000	4•7 5•3 5•6 5•8	59 51 60 158	77 59 78 94		***	3 2 3 10



UNION CITY, NEW JERSEY

U.S. CENSUS OF HOUSING: 1960

Series HC(3)-258

CITY BLOCKS


# Albuquerque, N. Mex.

Prepared under the supervision of WAYNE F. DAUGHERTY, Chief Housing Division



U.S. DEPARTMENT OF COMMERCE Luther H. Hodges, Secretary

BUREAU OF THE CENSUS
Richard M. Scammon, Director (From May 4, 1961)
Robert W. Burgess, Director (To March 3, 1961)





## BUREAU OF THE CENSUS

RICHARD M. SCAMMON, Director (From May 4, 1961)
ROBERT W. BURGESS, Director (To March 3, 1961)

A. Ross Eckler, Deputy Director
Howard C. Grieves, Assistant Director
Conrad Taeuber, Assistant Director
Morris H. Hansen, Assistant Director for Statistical Standards
Charles B. Lawrence, Jr., Assistant Director for Operations
Walter L. Kehres, Assistant Director for Administration
Calvert L. Dedrick, Chief, International Statistical Programs Office
A. W. von Struve, Acting Public Information Officer

#### Housing Division-

WAYNE F. DAUGHERTY, Chief
DANIEL B. RATHBUN, Assistant Chief
BBULAH WASHABAUGH, Special Assistant
MILTON D. LIEBERMAN, Chief, Coordination and Research

Decennial Operations Division—GLEN S. TAYLOR, Chief Electronic Systems Division—Robert F. Drury, Chief Field Division—Jepperson D. McPike, Chief Geography Division—William T. Fay, Chief Population Division—Howard G. Brunsman, Chief Statistical Methods Division—Joseph Steinberg, Chief

Library of Congress Card Number: A61-9347

#### SUGGESTED CITATION

U.S. Bureau of the Census. U.S. Census of Housing: 1960. Vol. III, City Blocks.
Series HC(3), No. 258.
U.S. Government Printing Office, Washington, D.C., 1961.

Table 1.—CHARACTERISTICS OF HOUSING UNITS, FOR THE CITY: 1960

Subject	Number	Percent	Subject	Number	Percent
All housing units	60,930	100.0	Occupied housing units—Con.		
CONDITION AND PLUMBING			. COLOR		
Sound With all plumbing facilities Lacking some or all facilities Deteriorating With all plumbing facilities Lacking some or all facilities Lacking some or all facilities With flush toilet No flush toilet Dilapidated	4,510 3,331 1,185 499 686	89.3 87.2 2.1 7.4 5.5 1.9 0.8 1.1	White Nonwhite PERSONS PER ROOM  1.00 or less 1.01 or more AVERAGE NUMBER OF ROOMS		97,4 2.6 86.0 14.0
Occupied housing units	57,287	100.0	Owner occupied	5.3 3.6	***
TENURE	'		VALUE AND RENT		
Owner occupied	39,592 17,695	69.1 30.9	Average valuedollarsdollarsdollars	14,900 73	

NOTE .-- On the map for Albuquerque, approximately 3,900 blocks are identified.

Table 2.—CHARACTERISTICS OF HOUSING UNITS, BY BLOCKS: 1960

		E AME invited to the second		All housir	ng units	by condit	ion and p	lumbing	and where the same		70 m	Samuel Comment	Occi	pied hou	sing units	***************************************		electoristic con
				Sound			Deteri	orating			Ow	ner occupio	ed	Ren	ter occup	ed		
Blocks within census tracts	Total popu- lation	Total	Total	With all plumbing facilities	Lack- ing some or all facil- ities	Total	With all plumb- ing facil- ities	Lac some facil With flush toilet	or äll	Dilap- idated	Total	Average value (dollara)	Average number of rooms	Total	Average con- tract rent (dollars)	Aver- age num- ber of rooms	Occu- pied by non- white	1.01 or more per- sons per room
1-A···· 2··· 32··· 34··· 35··· 36··· 37··· 39···	*8171 1193 19 63 59 68 36 118 59	2027 327 5 17 12 19 8 27 14	2025 326 57 17 12 19 8 27 14	2024 325 5 17 12 19 8 27 14	1	2	2		•••		1810 301 5 15 11 17 8 24 10 38	16000 18500 18500 17000 16000 14000 15500 14000 13500	6.32 6.84 6.55 5.4 5.1 5.4 5.7	127 2 1 1 1 1 3 3 3 8	111	5.8	7	150 11  4 4 1 5
40 41 42 43 44 67 68 69	*158 65 146 160 168 5 3 181 146	35 18 38 44 40 1 2 36 33 31	35 18 38 44 40  36 33 31	35 18 38 44 40  36 33			•••	•••	•••		31 14 33 32 38  31 27 26	13500 13000 13000 13000 14500 14500 11000 14500	5.3 5.4 5.8 5.8 5.8 5.8	2 3 1 3 1 •••• 4 3				515,64 1062
72 73 74 75 76 78 79 80	56 73 57 151 177 137 30 171 71	19 22 12 36 44 37 6 41 17	19 22 12 36 44 37 6 41 17	19 22 12 36 44 37 6 41 17				•••			10 15 11 30 36 32 5 36 15	16000 14500 13000 13500 12500 12500 14000 11000	5.9 5.8 6.0 6.0 5.9 5.8 5.6 5.9 5.2	3 2 1 6 6 2 1 5 2 2	108	5.8 5.8 5.2	1	1 3 1 3 2  1 3 2
82 83 84 85 86 87 88 89	101 62 117 88 72 123 23 43 83	35 12 24 23 17 29 5 10 19	35 12 24 23 17 29 5 10	35 12 24 23 17 29 5 10						***	28 9 20 15 17 27 5 9 18	9500 10500 11000 20000 15500 18000 17000	4.9 6.0 5.7 5.7 6.4 6.0 6.4 6.2 5.9	4 2 4 4 1		***		1 3 5 1 2 1 2 1
119 120 123 128 130 131 132 134	107 116 22 139 120 76 78 158 210	25 26 8 34 30 17 21 33 51	25 26 8 34 30 17 21 33 51	25 26 8 34 30 17 21 33 51					0 0 0	•••	23 25 7 32 29 17 21 31 47	17000 17000 16500 18000 18000 16500 15000	6.1 6.3 6.0 6.0 6.6 6.5 6.2 5.9	1 2 1  2 3	0 0 0 0 0 0 0 0 0 0 0 0 0 0 0 0 0 0 0	***	1	1 1 2 1 1 5 5
135 136	77 50	18 11	18 11	18 11		•••	:::	:::	•••	***	16		6.4		***	:::	***	1 2

## Table 2.—CHARACTERISTICS OF HOUSING UNITS, BY BLOCKS: 1960—Con.

				All housin	g units l	by condit	ion and p	lumbing					Оссі	ipied hou	sing units	<del></del>		
				Sound			Deteri	orating			Ow	ner occupi	ed	Ren	iter occup	ied		
Blacks within consus tracts	Total popu- lation	Total	Total	With all plumb-	Lack- ing some or all	Total	With all plumb-	Laci some facil	or all	Dilap- idated	Total	Average value	Aver- age num-	Total	Average con- tract	Aver- age num-	Occu- pied by non-	or more per- sons
	······································			ing facil- ities	facil- ities		ing facil- ities	With flush toilet	No flush toilet			(dollars)	ber of rooms		rent (dollars)	ber of rooms	white	per room
137 138 139 140 141 143 144 158	172 110 145 56 90 120 95 66 138 55	42 32 33 13 24 33 25 16 35 14	42 32 33 13 24 33 25 16 35	42 32 33 13 24 33 23 16 35				0 0 0 0 0 0			38 28 33 13 22 33 22 15 34	16000 17000 18500 17500 17500 16500 19000 17500	6.4552253349 6.66.66.65	2 2 2 2 2 2 2 2 2 2 2 2 2 2 2 2 2 2 2 2		• • • • • • • • • • • • • • • • • • • •		1
162 163 164 165 166 167 168 170	71 93 90 145 116 129 113 101 102 70	18 22 34 30 30 36 24 20	18 22 34 30 30 30 24 21	18 22 22 34 30 30 26 24 21		1			•••		16 22 21 33 29 30 24 20 22 14	19000 18000 18000 17500 18000 19000 16000 13500 14500	6.8 6.4 6.2 6.3 6.2 6.2 6.2 6.2 6.2	2			1	1 1 2 2 2 3 3 3 3 3 3 3 3 3 3 3 3 3 3 3
172 173 174	83 65 43	18 15 11	18 15 11	18 15 11	•••	• • •			•••	•••	15 15 10	14500 14500 14500	6.4 6.7 6.2		• • • •		•••	1 2
1-B 51 52 53 60 70 71	*3257 74 15 17 4 4 5 13	867 29 9 4 2 8 4 5 5	8 *** 5	8699 8 299 8 5 5 5 6	1	1	1		•••		720 20 3  1  4 3	18000	5.7	1	• • •	4.6	8	88
74 75 76 78 79 80 81 82	76 158 62 130 824 116 184 101 151	24 37 16 36 193 31 49 26 38	38	192 31 48 26 38	1	1	1		•••		14 27 11 32 189 27 42 23 28 26	18500 12500 12000 12000 12500	4 • 7 5 • 3	8 10 4 2 3 3 6 1	106	4.3 4.5	1	3
84 85 87 89 90 95 96 102	57 54 93 34 53 51 58 39	26 9 14 17 22 14	11 26 9 14 17 22 14	11 26 9 14 17 22 14		0 0					10 10 19 9 14 12 13	28000 16000 29000 28000 31000 33000 31000	6.7 5.3 6.6 6.1 6.5 6.8	5	98	5-2		
107 110 111 112 114 115 116	170 15 66 *39 10 55 37 69 93	3 15 10 3 14 7 7	15 10 14 7	15 10 14 7 14 20				•••	0 0 0	•••	42 14 10 12 7 12 19	12000 14000 14000 14000 15000 13500	5.2 5.4 5.5 5.7 5.7 5.9	1		• • •		
119						:::	III		:::		21 11					•••		
1-C 2 3 4 5 6 7	149 130 65 68 77 90	33 35 31 31 31 31 31 31 31 31 31 31 31 31 31	33 35 31 17 17 21 22 23	33 35 31 17 17 21 21 21 23	1						16 19 21	12000 14000 13000 12000 12500 17500 17500	4.8 6.0 5.3 5.1 5.1 5.4 5.4	12	89 5 109 5 102	4 · 2 · 2 · 3 · 4 · 2 · 3 · 4 · 4 · 4 · 4 · 4 · 4 · 4 · 4 · 4		
10 11 12 13 14 15 16	139 139 121 12 130	9 34 9 34 1 35 3 3: 1 2: 2 2:	1 34 1 34 1 34 1 34 3 3: 7 2:	34 34 34 34 34 33 33 7					•••		32 32 32 31 23	21000 21000 21000 21000 21000 21000 32000	6 · 5 5 · 8 6 · 1 5 · 7 6 · 1 6 · 6 6 · 7		2			

## Table 2.—CHARACTERISTICS OF HOUSING UNITS, BY BLOCKS: 1960—Con.

	<u> </u>			All housi	ng units	by condit	ion and p	lumbing			*		Осе	upied hou	sing units	~		
Blocks				Sound			Deteri	orating			Ow	ner occupi	ed	Ren	ter occup	ied		1.01
within census tracts	Total popu- lation	Total	Total	With all plumb- ing facil-	Lack- ing some or all facil-	Total	With all plumb- ing facil-	some facil With	king or all ities	Dilap- idated	Total	Average value (dollars)	Aver- age num- ber of	Total	Average con- tract rent	Aver- age num- ber of	Occu- pied by non- white	0r more per- sons per
				ities	ities		ities	flush toilet	flush toilet				rooms		(dollars)	rooms	***************************************	room
22 23 24 25 26 27 32 34	11 9 15 9 11 17 112 114 109	7 6 3 5 31 31 31	7 6  5 31 31 31	7 6  5 31 31 31			0 0		***	***	3 5 4 28 28 24	32000 16500 16500 16500	7·2 7·2 ··· 5·3 5·3	33	117	***	1	35 15
36 37 38 39 40 41 43 45	135 41 81 96 87 48 58 99 91 73	31 10 23 21 25 14 16 32 23 19	31 10 23 21 25 14 16 32 29 35	31 20 23 21 25 14 16 32 23 23				•••	•••	* * * * * * * * * * * * * * * * * * *	25 8 18 17 25 9 12 27 15 27	17500 17500 17500 17500 14500 13000 15000 10500 12500	5 6 5 6 5 6 5 6 5 6 5 6 5 6 5 6 5 6 5 6	66 224 .545946	124 102 87 91	5.3 4.8 4.6 4.2 4.0		5 12221147.8
47 48 49 51 53 54 57 58	145 141 75 85 87 97 85 74	42 34 19 19 24 23 25 16	42 34 19 19 24 23 23 16	40 34 19 19 24 23 16 16	2				•••		29 25 16 16 21 21 16 15 14	9500 12500 11500 17500 17000 18000 17500 24000	45.16.45.268 45.55.5668	10 6 2 3 1 2 6	87 98	3.8 5.2  5.0	1	8 9 2 2 2 2 5 2 1 1 · · ·
59 60 61 62 64 65 67 68	68 52 59 41 72 64 45 17 29	2 17 12 14 9 18 18 9 4	17 12 14 9 18 18	17 12 14 9 18 18		* • • • • • • • • • • • • • • • • • • •				***	17 12 14 8 16 18 9	25000 24000 24000 11500 14000 14000 14000	6.9 6.7 6.5 5.0 5.1 5.1 6.1	1 2	•••	*** *** *** *** *** ***		2 2 2 3
70 74 75 76 77 87 88 89	64 20 42 49 20 10 92 118 129 85	19 6 12 12 5 23 28 32 24	19 6 12 12 6 5 23 28 32	19 62 12 65 23 28 32 24		0 0 0	4 4 0 4 0 0 4 0 0 4 0 0 6 0 0 6 0 0 7 0 0 7 0 0 7 0 0				18 4 10 8 6 5 21 20 20	18500 14000 13000 12500 17500 16500 12500 12000	5.7.3 5.40 5.40 5.45 5.55 5.55 5.55	1 2 4  1 2 7	107	5.0	1	1 3 4 5
91 92 93 94 95 96 103 104	100 *81 44 172 132 36 59 29 47	23 25 13 47 39 13 17 7	23 25 13 42 33 11 17 7	23 25 13 41 33 11 17 7	1	56 2	562				20 21 10 34 24 8 16 10	12000 10500 10000 11000 10000 10500 18000 18000	047047075. 544444055.	3 4 1 11 14 5	83	4.0 4.1 4.2		4 3 2 8 6 3
106 107 113 114 115 117 119 120	30 90 13 157 40 34 76 60 104	9 27 5 41 16 9 20 12 26	9 27 5 40 16 9 20 12 26	97 27 40 16 9 19 12 26 31	1	1	1				50 48 28 19 15 125 28	10500 10000 12000 18500 17500 19500 18000 19000	3.6 4.5 4.9 5.3 6.8 5.6	4 6 12 2 4 4	77	4.0	1	2 4 11 1 2 1 2
122 124 125 127 128 130 131 132	115 92 78 17 85 56 103 115 111	29 28 25 6 26 16 19 34 24	29 28 25 6 26 16 19 34 24	29 28 25 6 26 16 19 34 24 29				0 0 0 0 0 0		***	27 24 20 14 16 18 21 23 28	18500 17000 19500 17000 18000 18000 18500 18500 17500	6.1 5.7 6.2 5.4 6.1 5.8 5.9 6.6 6.7	2 4 1 10 10 1 9	170	3.0	1	1 1 1  4 5 2
134 135 136 137 138 139	119 69 118 157 173 100 143	30 18 31 39 47 23 35	30 18 31 39 47 23 35	30 18 31 39 47 23	• • •	• • •		•••	•••	***	29 18 30 39 45 22 35	17000 16000 17000 17500 17000 17000 16500	6.7 6.3 6.3 6.7 6.5 6.7	*** *** 1 1	• • •	* * * * * * * * * * * * * * * * * * *		1 1

## Table 2.—CHARACTERISTICS OF HOUSING UNITS, BY BLOCKS: 1960—Con.

	1																	<del></del>
				All housing Sound	ng units	by condit	<u>.</u>	lumbing orating						ipied hou				
Blocks within census tracts	Total popu- lation	Total	Total	With all plumb- ing	Lack- ing some or all	Total	With all plumb- ing	Lacl some facil	or all	Dilap- idated	Total	Average	Aver- age num-	Total	Average	Aver- age num-	Occu- pied by	1.01 or more per- sons
				facil- ities	facil- ities		facil- ities	With flush toilet	No flush toilet			(dollars)	of rooms		rent (dollars)	ber of rooms	white	per room
141 142 143 144 145 150	89 36 175 149 150 120	24 8 37 38 37 27 38	24 8 37 38 37 27 38	24 8 37 38 37 27 38				* * * * * * * * * * * * * * * * * * *		•••	23 6 36 37 36 27 22	16000 16000 17500 17500 18500 17500 18500	6.855 6.55 6.55 6.55 6.55	2 1 1 1	156	3.5	1	*** 4 *** 2 3
151 152 153	123 106 118	27 24 28	27 24 28	27 24 28	• • •	• • •		•••	:::	:::	24 21 25	18500 18000 19000	6 · 1 6 · 8 7 · 1	1 2	***	•••	•••	1
154 156 157 159 160 161 163 164	82 6 36 36 74 42 63 81 90	20 13 9 20 11 17 21 20 25	20 13 9 20 11 17 21 20 25	20 13 9 20 11 16 21 20 25	1						20 11 9 20 10 13 19 14 23	18500 18000 18000 18500 18500 18500 19000 18000	6.7 5.44 6.57 5.55 5.55 6.59 6.59	1 3 1 5 2	127	5.6	1	1
166 167 168 170 171 173 174 175	130 47 44 58 49 58 59 110 130	29 15 14 14 14 13 25 36 20	29 15 14 14 14 13 25 36 20	29 15 14 14 14 13 25 36 20							27 13 11 12 12 13 13 25 30 20	18000 20000 17500 17500 16500 18500 16500 19500 13000	9 67 4 N 9 8 4 N N 5 5 5 5 5 5 5 6 5 5	2 2 1 2 1	•••			2 1 2 2 2 3 2
177•••	36	12	12	12	•••	•••	•••	•••	•••	• • • •	8	12500	4•8	2	•••	•••	1	•••
1-D 2 3 4 5 8 9 10	7018 105 44 58 79 71 62 98 106	1788 26 11 14 17 21 15 24 26 27	17 21 15 24 26	1786 26 11 14 17 21 15 24 26 27	2					**** *** *** *** *** ***	1532 24 10 12 17 19 12 22 22	14500 20000 19500 13500 13500 23000 14500 14500 14500	5.5 0.0 0 5 1 5 4 6 5 6 6 6 6 6 6 6 6 6 6 6 6 6 6 6 6	183 1 *** 2 *** 1 2 2 3	107	5.1	7	167
13 14 15 16 19 20 21 22	102 130 132 77 60 106 192 218 167	28 30 32 17 16 24 44 48 39	30 32 17 16 24 44 48 39	28 30 32 17 16 24 44 48 39				000			23 27 29 16 14 21 36 47 32	14500 14000 15000 17500 18000 14000 14000 14500 14500	3328325355 666666666666666666666666666666666	2 3 2 1 1 3 6	115	5.8	1	• •
24 25 27 28 29 30 32 34	31 85 83 100 60 44 68 4 85	10 20 23 16 13 16 1 20 40	20 20 23 16 13 16	10 20 23 16 13 16 ••• 20						***	10 19 17 17 13 12 16	13000 13000 12500 13500 22000 20000 12000 12500	4.9 5.2 5.0 5.0 7.2 7.3 5.0 5.1	3 6 3 *** 5 8	122 122 92 98	5.0		
35 36 37 38 39 41 42 45	158 116 77 87 85 70 115 80 33 80	42 29 21 20 20 17 35 16 8	29 21 20 20 17 35 16 8	42 29 20 20 20 17 35 16 8 21	1						35 16 14 17 19 15 31 15 7	11500 12500 12500 12500 13500 13000 12000 15500	5.3 5.0 5.1 5.1 5.1 5.3 6.4	5 8 6 3  2 1 1	108	5.0	1	
47 48 49 50 51 53 54 55	103	11 31	27 26 31 15 35 13 26 11	11					•••		20 26 24 30 15 18 10 18 8	14500 14500 14500 14500 13500 14500 13500 11000 12500	6.455292798 6.665554.9	15 15 2 5 2	147	4.1 5.0	1	
58 59 60		22 17	22 17	22 17	:::	***	•••	•••	•••	•••	18 14 15 24	10500 10000 12500 15500	5•0 5•4 5•7 6•1	8 7 1 2	86 95	4.4		2

## Albuquerque, N. Mex.

## Table 2.—CHARACTERISTICS OF HOUSING UNITS, BY BLOCKS: 1960—Con.

				All housir	ng units	by condi	ion and p	lumbing	-to-option of the	21 War W 7			Oces	spied hou	sing units		***	Kennada anggan
n				Sound			Deteri	orating			Ov	ner occupi	ed	Ren	ter occup	ied		
Blocks within census tracts	Total popu- lation	Total	Total	With all plumb- ing facil- ities	Lack- ing some or all facil- ities	Total	With all plumb- ing facil- ities	Lack some facil With flush toilet		Dilap- idated	Total	Average value (dollars)	Average number of rooms	Total	Average con- tract rent (dollars)	Average number of rooms	Occu- pied by non-, white	I,01 or more per- sons per room
62 63 64 66 67 68 70 71	40 55 66 75 154 86 36 7 147 39	9 17 18 20 37 24 10 2 38	9 17 18 20 37 24 10	9 17 18 20 37 24 10		•••	•••		•••		9 16 17 20 32 23 9	13000 13000 14500 14500 17500 23000 14500 13500	041138 65555 5611 65555 5611 5555	1 4 1 1		**** **** **** **** ****		1 2
73 74 75 76 77 80 81 82	94 97 80 86 111 78 76 117 116	24 24 21 23 26 21 29 27 32	24 24 23 26 21 29 27 32	24 24 23 26 21 28 27 32	1	•••		•••	•••		21 23 17 21 26 21 16 24 23 25	14000 13500 15000 18000 18000 17000 12500 11500 14500	1589091540 55555655656	3 1 2 2 2 6 3 5	98	2.5		1 3 2 2 7 6
84 85 86 90 93	57 77 87 1 84 126	17 23 22 1 21 33	17 23 22 ••• 21 33	17 23 22 21 33		•••		***	***	•••	16 17 14 18 29	15500 11000 10500 13500 12500	5.4 5.9 5.2 5.0	3 5 1		5.0	***	3 5
8 9 10 11 12 13 14 15	8083 63 40 34 74 171 141 129 221	2040 18 11 9 18 44 33 27 55	2036 18 11 9 18 44 33 27 55	2035 18 11 9 18 44 33 27 55	1	4	4		•••		1784 16 10 9 9 16 40 30 20	14000 13000 13500 13500 13500 12500 13500 13500 13500	5.67.68 5.55.55.77 5.55.55.55.55.55	173 1 1 1 2 2 3 3 7	109	5.4   5.6	11	4
17 18 19 20 21 23 24 25 26	61 135 137 92 55 35 678 208 131 124	14 36 29 23 14 12 163 44 35	14 36 29 23 13 12 163 44 35	14 36 29 23 13 12 163 44 35		1	1		•••	***	13 34 28 21 13 6 149 38 30	16000 17000 16500 17500 18000 18500 16000 14000 13500	6.99 5.88 5.55 5.55 5.55 5.55	2 1 1 1 1 1 1 6 2	122	5.4	***	2 4 1 1 15 3
27 30 48 69 70 71 72 75 76	84 1170 126 109 95 81 105 73	24 321 28 25 28 22 28 22 22 22 22 22 22 22 22 22 22	24 318 28 25 22 18 24 22 29	23 318 28 25 22 18 24 22 29	1	3	3000 3000 0000 0000 0000		000		21 276 21 22 20 16 20 19	13500 15000 13000 12500 13500 14000 13500 12000 13000	5.6.2 5.5.2 5.5.2 5.5.5 5.5.5 5.5.5	1 21 55 3 2 1 4 2	115	5.5 5.4	1	22 7 2 2 6
77 78 79 80 81 83 84 85	116 190 130 147 103 100 89 50 61	25 43 39 33 28 25 21 16 16	25 43 39 33 28 25 21 16 16	25 43 39 33 28 25 21 16 16		•••			•••	***	24 37 21 28 23 22 18 13 14 8	13000 13000 13000 13000 12500 13000 13500 13500 13500	5.7 5.7 5.2 5.9		114 112 113 97	5.7 5.0 5.4	1	24 1 2 2 2 2 2 2 2 2 2 2 2 2 2 2 2 2 2 2
87 88 90 91 92 93 95	1112 181 56 127 84 78 88 110 89	286 444 130 120 201 201 201 201 201 201 201 201 20	286 42 14 32 20 21 22 24 24	286 42 14 32 20 21 22 22 24 24		•••			•••	***	271 36 12 29 15 16 18 18 21	13500 13500 13500 13500 12500 12500 12500 13000 12500	5.5 5.7 5.6 5.3 5.5 5.5	5 4 3 4 2	97	5.0	1	
97 98 99 100	94 126 153 <b>13</b> 6	27 33 39 37	27 33 39 37	27 33 39 37	•••	•••	•••	:::	***	•••	22 26 36 32	13500 13500 13000 13000	5+3 5+1 5+2 5+6	1	107			:
2-A 2 3 4	*13219 15 65 80	3209 5 17 21	3165 5 15 21	3160 5 15 21	5	42	41	:::	***	2	2927 4 13 20	15000	4.8	1 2		•		

## Table 2.—CHARACTERISTICS OF HOUSING UNITS, BY BLOCKS: 1960—Con.

				All housin	ng units	by condit	tion and p	lumbing					Оссі	ipied hou	sing units			
D11				Sound			Deteri	orating			Ow	ner occupi	ed	Ren	ter occup	ied		10.
Blocks within census tracts	Total popu- lation	Total	Total	With all plumb- ing facil- ities	Lack- ing some or all facil- ities	Total	With all plumbing facilities	Lack some facil With flush toilet	or all	Dilap- idated	Total	Average value (dollars)	Aver- age num- ber of rooms	Total	Average con- tract rent (dollars)	Average number of rooms	Occu- pied by non- white	or more per- sons per room
5 6 7 8 10 11 14 15	931 1086 24 61 78 50 35 149 8	258 272 6 14 18 13 9 37 3 49	258 272 6 14 18 13 9 37	257 270 6 14 18 13 9 37	1 2	•••					242 263 6 14 18 13 9 34	15000 8000 21000 22000 21000 21000 20000 16000	29866870 ·5	2 2	•••		3	25 4 1
17 18 19 20 21 23 24 26 27	123 81 51 145 152 120 146 118 133	31 18 14 37 35 35 38 25 32 34	31 18 14 37 35 35 38 25 32 34	31 18 14 37 35 35 38 25 31		•••			•••	***	29 17 13 36 34 30 33 24 30	15000 14500 16000 17000 16000 15500 14000 12500 14500	5.7 6.6 5.4 5.7 5.4 5.3 5.1 5.1	1 1 1 1 1 1 2			1	3 3 3 6 7
28 29 30 31 33 34 36 38	164 111 202 82 129 178 125 25 26 186	39 31 46 18 31 37 27 5 8	39 31 46 18 31 37 27 5 8	39 31 46 18 31 37 27 5 8 44		2		*** *** *** *** *** ***	•••		38 28 46 17 29 31 23 5 7	14000 15500 16000 15500 15000 12500 23000 20000 17500	5.7 5.2 5.8 6.0 5.9 6.1 7.2 6.2	1 2 5 3	103	6.0		
39 40 41 42 43 45 46 47	136 78 95 116 132 123 83 204 82 42	31 20 25 29 34 26 18 50 17	31 20 25 29 34 26 18 50 17	31 20 25 29 34 26 18 50 17					•••		30 20 25 29 32 26 18 48 16	21000 21000 21000 21000 21000 21000 21000 18000 17000	6.4 6.7 6.4 6.2 6.5 6.4 6.9 7.1	2	***		1	•••
49 50 51 52 53 54 55 56 57	100 104 134 145 163 160 165 105	31 33 37 39 35 23 42	23 42	24 27 29 28 28 35 23 42	•••	1 4 4 9 11	4 4 9 10	1			22 19 26 30 29 32 28 20 35	13000 12500 13500 13000 12500 12500 12000 11500 12500	5.8 5.8 5.8 5.7 6.1 5.9 6.3	1 5 5 7 5 6 3 5 2	96 99 94 108	5.6 5.0 5.6 5.8	1	
59 60 61 63 64 65 66 67 68	121	40 57 31 29 25 16	40 57 31 29 25 16	40 57 31 29 25 16		•••		•••	•••		27 33 4 47 27 26 22 16 10 22	11000 10500 12500 14500 14500 16500 16000 17500	5 · 8 5 · 8 6 · 1 6 · 0 5 · 6 5 · 6 5 · 6 5 · 6	11 7 1 8 1 3 2	103	5.3		
70 71 72 74 76 77 78 81	110 198 39 86 125 189 198 132 64	45 11 19 26 39 43 39	45 10 19 26 38 43 39 27	45 10 19 26 38 43 39 27		1	1	•••	•••		26 42 11 19 23 34 41 31 22	12500 15500 15500 16000 13500 11500 12000 12500 12500	5 · 1 5 · 4 5 · 5 5 · 8 6 · 0 6 · 3 6 · 1 6 · 0 5 · 7	2 5 1 6	94 93 92	5.6	4 4 4	
82 83 84 85 86 89 90 91	114 165 77 116 121 114	33 25 37 19 28 28 27 26	33 25 37 19 28 28 27	33 25 37 19 28 28 27 26	***			•••			16 29 23 34 18 26 22 24 25 24	12500 13000 12500 13000 13000 15000 16500 16500 17000	5.6 5.7 5.7 5.5 6.1 6.2 6.4 5.9	22 11 16 33 11	129	5.8		
93 94 95 96 97 98	93 106 116 95	26 28 26 21 21	26 28 26 21 21	26 28 26 21 29	•••	***				***	39 24 28 26 21 29 29	17000 20000	5.7 6.0 6.1 6.9 7.0 6.4 6.1	•••	• • •			

## Albuquerque, N. Mex.

## Table 2.—CHARACTERISTICS OF HOUSING UNITS, BY BLOCKS: 1960—Con.

				All housir	ng units	by condit	ion and n	lumbing	<u></u>			. mai saa wati mi	Oces	apjed hou	sing units		a de la constante de la consta	
				Sound				orating			Ow	ner occupi		·	ter occup			
Blocks within census tracts	Total popu- lation	Total	Total	With all plumb- ing facil- ities	Lack- ing some or all facil- ities	Total	With all plumbing facilities	Lack some facil With flush toilet	or all	Dilap- idated	Total	Average value (dollars)	Average num- ber of rooms	Total	Average con- tract rent (dollars)	Average number of rooms	Occu- pied by non- white	or more per- sons per
100 101 102 103 104 105 106 107	114 128 79 12 120 131 **20 86 19	30 30 18 3 29 32 5 19 6	30 30 18 29 32 5 19 6	30 30 18 29 32 5 18 6	1						28 30 17 25 26 2 16 4	20000 20000 20000 17500 13500	6.1 6.5 6.8 5.9 6.2	2 1 1 6 3 3	108	5.B		1 1 2 1
110 111 112 113	165 114 105 88	33 29 24 18	32 29 24 18	32 29 24 18	•••	1 •••	1	:::	•••	•••	32 26 21 18	14500 14000 14000 14000	6.1 6.0 6.1 5.8	···	•••	***	•••	8 3 1 4
2-B 2 3 5 6 7	*8830 74 135 139 140 140 47 53 66	2454 18 35 36 35 12 15 17	2446 18 35 36 35 36 12 15 17	2441 18 35 36 35 36 12 15 17	5	8	8		*** *** *** *** ***		2011 18 34 35 34 35 12 15 16 38	13000 23000 20000 18500 18500 18500 21000 19500	5.2 5.6 6.1 5.9 6.2 6.0 6.3 6.1 6.0	374	81	4.5	13	300 2 1 3 3 1 2 1
11 12 13 15 16 17 18 19	144 145 161 126 127 125 150 64 28 55	38 38 39 37 38 38 38 15 7	38 39 37 38 38 38 15 6	38 38 39 37 38 38 15 6		1	1	•••	•••		37 38 38 35 37 36 37 14 7	17000 17500 17000 16500 15500 15500 15500 15500	5.8 6.2 6.0 6.0 6.0 6.1 5.9 5.7	1 2 1 1 1 1		***	2	1 2 2 1 1 1
21 22 24 25 26 27 28 29	83 69 68 77 63 65 65 56 68	00000000000000000000000000000000000000	20 18 20 20 20 20 20 20 20	20 18 20 20 20 20 20 20 20		2		•••			10 9 14 15 15 14 16 14	15000 10500 8500 12000 11000 9500 9000 11000 9000	4.5 4.4 4.8 4.4	7 10 6 5 3 5 6 3 3	85 71 71	3.0	i	65554453216
31 32 33 34 35 36 37 38 40	57 71 74 65 51 **69 63 65 66	20 20 19 20 19 17 20 20 20		20 20 19 20 18 17 19 20 20		1	1	•••	•••		15 13 17 13 12 14 18 16 17	9500 10000 10500 10000 9000 10500 11000 10000 11000	4.6 4.9 4.3 5.0 4.6 4.8	27 4 2 2 4	75	3.7	• • • •	1 3 2 4 2 4 1 1 3
41 42 43 45 45 47 48 49	66 27 28 77 56 77 90 59 55	20 10 19 16 20 25 13 20 20	20 10 19 16 20 25 13 20	20 10 10 19 16 20 25 13 20 20		•••			,		14 76 14 11 19 24 11 10	10500 10000 9000 10500 9500 9500 12000 13500 9000	5.3 4.3 5.0 4.5 5.1 5.1 5.4	2 3 5 4 1 2 7	95	4.6		1 1 5 3 3 2 3 2 5
51 52 53 55 56 57 58 59	64 83 77 20 27 28 68 75 72 62	17 20 18 5 10 10 20 20 20	5 10 10 20 20 20	10		•••		•••	•••	***	15 14 17 5 7 10 15 18 17	13000 11000 13000 12000 9500 10000 10000 9500	5.1 5.2 5.2 4.7 4.8 4.5 4.5	5 3 4 2 2	74		•••	4 4 1 1 2 4 5 6 2
61 62 63 64 65 67 68 69 70	60 52 60 57 63 56 60 61 60 82	20 16 24 19 21 20 20 20 20 20	16 23 19 21 20 18 20 20 20	20 16 23 19 21 20 18 20 20 20		1 2	2	•••	•••		15 13 19 15 16 17 18 19 8 17	10000 8000 9000 10000 10000 10500 10000 11000	5.2 3.7 4.0 4.5 4.6 4.9 4.7 4.3	5 3 4 1 1 1 9	99 74	4.0	1	22 32 32 13 33 1

## Table 2.—CHARACTERISTICS OF HOUSING UNITS, BY BLOCKS: 1960—Con.

				All housi	ng units	by condit	ion and p	lumbing					Occi	ipied hou	sing units			458442
Blocks				Sound			Deteri	orating			Ov	ner occupi	ed	Ren	ter occup	ied		1.01
within census tracts	Total popu- lation	Total	Total	With all plumb- ing facil- ities	Lack- ing some or all facil- ities	Total	With all plumb- ing facil- ities	Lack some facil With flush toilet	or all	Dilap- idated	Total	Average value (dollars)	Average number of rooms	Total	Average con- tract rent (dollars)	Average number of rooms	Occu- pied by non- white	or more per- sons per room
72 74 75 76 77 81 82 83	43 47 73 77 79 25 30 70 79 73	10 9 17 18 20 10 20 20 20	10 9 17 18 20 10 10 20 20	10 9 17 18 20 10 10 20 20							8 7 16 18 20 10 5 16 14	10000 21000 23000 21000 18500 20000 10500 10500 10000	5.4 6.4 6.2 6.7 4.4 4.4 4.4	221	81	4.0	**** **** **** **** ****	2 2 5 5 5 5
85 86 87 88 90 91 92 96	72 86 26 54 51 48 26 4 19 70	20 20 7 14 14 14 7 4 14	20 20 7 14 14 7	20 20 7 14 14 7				•••	•••	100	17 17 7 12 9 10 5	9500 13500 9000 11000 10000 10500 11000	4.4 5.1 4.0 4.8 4.4 4.4 4.8	33 2 4 4 2 2 2			1	33 2
98 99 100 101 103 104 105 106	46 12 13 26 42 64 37 56 36	11 44 7 12 16 12 16 12	11 7 12 16 12 16 12	11 7 12 16 11 16 12	1				•••		11 5 12 13 7 14 7	19000 11000 12000 10500 10500 10500 11500	6.5 5.0 4.9 5.0 4.7 4.9 4.6 4.8	2 2 3 2 4	•••			1 2 3 3
108 109 110 111 112 113 114 116 117	50 38 34 32 45 **30 25 1 99 37	16 16 12 12 15 8 10 1 39	39	16 16 12 12 15 8 10				•••			12 9 12 15 3 10		4.8 3.8 4.0 4.5 5.1 2.9 2.8 4.7	3		3.6		1 1 2  2  7
134 135 136 137 138 140 141 142	30 54 101 73 44 44 77 108 16	7 13 20 20 14 14 20 30 4	13 20 20 14 14 20 30	20 20 14 14 20 30		0 a 0 0 0 0 0 0 0 0 0 0 0 0 0 0 0 0 0 0		•••	•••		5 7 17 13 12 13 14 23	10000	5.3	2 5 3 6 2  6	98 98 81 70	5.2 3.8  4.2 4.7	3	4
144 145 146 150 153 153	81 82 64 45 129 47 80 97 100	20 28 30	20 14 10 7 10 20 28 30	20 14 10 7 10 20 28 30		•••	***			•••	15 17 11 9 5 7 18 27 13	14000 11000 14000 11500 11500 12000 11500	5.9 5.7 5.2 5.4 5.2 5.4	2 2 2 16	449	5.3	:::	3 1 1 3 1 2 3
156 157 158 159	80 46 93 94 88	20	12 20 23	12 20 23	•••	•••	•••	•••		***	17 12 11 20 5	11000 12500 12000	5.3 5.7 5.3	9	74	•••		2 4 5
3 5 25 26 27 28 29	36 2 55 96 37 132 6	1 12 24 9 38 2	12 24 9 38	12 23 9 38	1	13	3	• • •			12 24 9 34	41000 22000 32000 14000	9.0 6.3 6.6 5.1	4		5.4		1 2
33 34 35 36 37 38 43 44	15 13 30 29 76 26 27	14 14 20 6	13 9	13			1	* * * * * * * * * * * * * * * * * * *		• • •	16	17000 18000 21000 30000	5.4 5.7 6.0 5.5 7.0		114	4.6		1

## Albuquerque, N. Mex.

## Table 2.—CHARACTERISTICS OF HOUSING UNITS, BY BLOCKS: 1960—Con.

			T - Null-ty	All housi	ng units	by condi	tion and p	olumbing	***************************************				Оссі	upied hou	sing units	·		· · · · · · · · · · · · · · · · · · ·
n				Sound			Deter	orating		T	Ov	ner occupi	ed	Rer	iter occup	ied		
Blocks within census tracts	Total popu- lation	Total	Total	With all plumbing facilities	Lack- ing some or all facil- ities	Total	With all plumbing facilities	some	king or all ities No flush toilet	Dilap- idated	Total	Average value (dollars)	Average number of rooms	Total	Average con- tract rent (dollars)	Average number of	Occu- pied by non- white	1.01 or more per- sons per room
46 47 50 51 52 53 56	2 30 17 19 20 20 50 59	1056875599 11599	**9 5 6 8 7 15 14 9 19	95 6 8 7 15 14 9		1	1	•••	•••		94 55 77 15 14 9	31000 42000 42000 40000 30000 22000 28000 22000	6.4 6.8 6.7 7.3 7.1 6.3 5.8			1 0 0 0 0 0 0 0 0 0 0 0 0 0 0	1 0 0	1
58 59 60 62 64 65 67 68	15 38 13 *** 80 58 72 74 78 31	473 1970099 1989	7 19 17 20 20 19	7 19 17 20 20	•••	•••		•••			7 19 14 16 17	34000 22000 12000 12000 25000	8.6 7.3 5.9 5.4 5.7 5.8	2 4 3	***	***		2
70 71 72 73 74 75 76 78	64 41 36 *63 74 96 73 17 53 28	28 13 13 13 12 28 18 15 15 8	28 13 17 22 28 18 5 15	28 13 17 22 28 18 5 15	•••	•••	•••	•••		***	7 12 12 17 20 24 18 5	13000 13500 15500 22000 22000 34000 36000 37000 38000 40000	45555666550 4555666678	21	147	4.2		1
80 81 82 83 84 85 86 87 88	22 129 136 122 140 40 51 38 45	699 492 52 148 148 151 18	69 49 52 52 14 18 12 15 17	6 49 49 52 52 14 18 12 15		1		•••	•••	***	5 441 49 49 49 130 75	34000 12000 12000 11500 12000 11500 13000 13500 11500	7.98 4.69 4.99 4.99 4.99 5.55	17 8 9 4 5 2 8 2	76 93 72 91 	3.1 3.9 3.6 4.6	***	1 3 2 4 1
90 92 93 94 96 97 98	79 73 74 57 76 79 69 79 83 74	24 20 20 18 19 20 20 20 25	24 20 20 18 19 20 20 20 25	24 20 20 18 19 20 20 25		•••		•••	•••	• • • • • • • • • • • • • • • • • • • •	20 17 20 17 19 18 19 24	11500 12500 18500 19000 20000 17000 18500 23000 27000	555566565666	4 3 ••• 1 1 1 1	•••	***	1	1
100 101 102 103 104 105 106 107 108	18 9 24 48 53 53 67 88 69 70	3 2 1 1 5 1 6 1 5 2 7 2 4 2 3 2 4	11 15 16 15 27 24 23	11 15 16 15 27 24 23 24		•••		•••		***	11 14 16 15 20 18 23 22	21000 22000 21000 18500 13500 15500 15500	5.7 6.42 5.4 6.4 5.4 5.5 5.5	5 5 5	107	5.2 5.4	i	
111 112 113 114 115 116 117 118 119	92 69 69 78 61 34 66 72 78 63	28 24 24 24 21 22 21 22 19	28 24 24 22 11 20 23 21 19	28 24 24 22 11 20 23 21		•••			•••		24 20 21 24 16 9 18 20 17	14500 12500 12500 13500 14500 18000 13500 13500 18000	5.3.3.1.1.2.2.8.5.5.5.5.5.5.5.5.5.5.5.5.5.5.5.5.5	4 3 3 5 1 2 3 4 1	265	4.6	1	2
121 122 123 124 125 126 127 128 129	70 56 40 43 58 58 93 24 31	24 19 16 14 22 19 36 12 12	24 19 16 14 22 19 36 12 12	24 19 16 14 22 19 36 12 12					***		21 14 15 13 21 17 32 8 9	18000 14500 19500 20000 17500 20000 13500 13500 13000	6.2 5.9 6.5 5.8 6.3 5.5 5.1 5.1	3 4 1 2 3 4 3	•••	•••		1
132 133 134 135 136 137	123 38 89 79 20 62 39	37 15 29 29 6 19	37 15 29 29 6 19	37 15 29 29 6 19	• • • • • • • • • • • • • • • • • • • •	* * * * * * * * * * * * * * * * * * *	•••	* * * * * * * * * * * * * * * * * * *	***	•••	36 13 24 25 6 10 13	18500 15500 15500 16500 17500 16000	6.3 5.9 6.0 6.3 5.7 5.7	1 3 4 •••	90	4.1	•••	1

## Table 2.—CHARACTERISTICS OF HOUSING UNITS, BY BLOCKS: 1960—Con.

	1		<del></del>	All housin	g units l	y conditi	ion and pl	umbing	7				Occu	pied hou	sing units	<del></del>		
Blocks	_		,	Sound			Deterio				Ow	ner occupio	:d	Ren	ter occup	ied		1.01
within census tracts	Total popu- lation	Total	Total :	With all plumb- ing	Lack- ing some or all	Total	With all plumb- ing	Lack some of facili	or all	Dilap- idated	Total	Average value (dollars)	Aver- age num- ber	Total	Average con- tract rent	Aver- age num- ber of	Occu- pied by non- white	or more per- sons per
				facil- ities	facil- ities		facil- ities	flush toilet	flush toilet			(62.11.1)	of rooms		(dollars)	rooms		room
139 140 141 142 143	62 153 49 58 15 **147	20 45 15 16 4 7	20 45 15 16	20 44 15 16	1	* * * *	• • • • • • • • • • • • • • • • • • • •	• • •	• • • •	•••	17 42 15 14	16000 17500 14500 15000	6.1 6.3 5.8 5.8	3 2  2	79	3.4	2	1
2 3 4 5 7 9 10 11	8933 9933 345 245 2663 663	2719 7 11 10 7 19 20 18 18 20	2682 7 11 10 7 19 20 18 18	2681 7 11 10 7 19 20 18 18 20	1	37	37			***	2154 7 10 9 7 11 19 12 14 17	19500 16500 16000 17000 19000 10500 12500 10500 10500	8131088014 5556645555	477 1 1 1 5 1 5 4	102	4.2  5.2 4.6	•••	140 1 2 1 2 1
13 14 15 16 17 18 19 20 21	68 61 34 60 51 37 79 53 109	20 17 10 16 13 9 23 12 28 29	12	20 17 10 16 13 9 23 12 28 29			•••		•••		18 15 6 11 11 8 21 9 26	13000 16000 14500 14000 15000 14500	5.1 5.5 5.5 5.4 5.8 6.0 5.7 6.1 5.9	2 4 5 2 1 1 3		6.0		1 1 1 2 2
23 24 25 26 27 28 30 31	42 93 74 109 41 71 100 16 37	8	29 22 28 10 21 26	8				•••	0 0		12 24 19 26 10 21 24	15500 16000 15500 24000 15000 23000	6.0 6.2 6.3 6.2 7.2 5.8 6.3	2 2 2		• • • • • • • • • • • • • • • • • • • •		1 1 2 2
33 34 35 36 37 38 40 41	112 106 53 86 68 61 42	33 33 18 39 26 22	30 33 33 18 39 26 22 22 12	33 33 17 39 26 22	1		•••	•••		:::	28 27 31 31 16 11 25 19	20000 14500 15000 13500 14500 17500 14000 18000	5.4 5.1 4.6 4.4 4.8 4.7 5.2	24	75	3.0		1 2 1 1
44 45 46 47 48 49 50 51	57 18 42 42 43	11 12 13 15 15 15 15 15 15 15 15 15 15 15 15 15	14 14 6 6 6 6 6 6 6 6 6 6 6 6 6 6 6 6 6	10		2					10	33000 33000 3000 3000 3000 3000 3000 3	7.4	•••				2
54 55 56 57 58 60 61 62	100 100 100 100	2 2 3 3 B 2 B	8 18 9 2 7 2 9 2 1 3 1 2	1 18 18 18 18 18 18 18 18 18 18 18 18 18		• • •					2° 2' 2'	7 10500 9 17000 7 17500 6 17500 8 17000 8 17000 5 18000	4.5 4.2 6.4 6.0 6.1 6.3 5.8	1	3	6 4.	3	2 1 1
64 65 66 67 68 70 71 72	66 8 6 5 5 3 2 2 1 3	2 2 2 3 0 1 1 1 2 1 0 0 0 0 0 0 0 0 0 0 0 0 0 0	4 2 1 2 2 2 2 7 1 1 8 5 7	20 20 20 20 10 10 10 10 10 10 10 10 10 10 10 10 10	2		5 6				1 1	2 13500 4 12500 4 10500	4 · 6 · 5 · 6 · 2 · 6	3 1 2 5 4 6 5 7 • • •	1 8 7 9 8 7 5 9 1 · · · · · · · · · · · · · · · · · ·	9 3.0	6 8	1 3
74 75 76 77 78 85 86 88	6	6 1 2 1 1 3 5 5 60 1 19 1	8 1	1 1 1 8 1 1	7						1 1	2 41000 4 39000	5 6 6 6 6 6 6 6 6 6 6 6 6 6 6 6 6 6 6 6	7 1 1 3 4 9	1			

## Table 2.—CHARACTERISTICS OF HOUSING UNITS, BY BLOCKS: 1960—Con.

			<del>11000 </del>	All housi	ng units	by condi	tion and p	olumbing		manifest systems and			Occ	upied hou	ising units		· ·	· · · · · · · · · · · · · · · · · · ·
DI 1				Sound				orating		<u> </u>	Qv	vner occupi		T	nter occup			
Blocks within census tracts	Total popu- lation	Total	Total	With all plumb- ing facil- ities	Lack- ing some or all facil- ities	Total	With all plumb- ing facil- ities	Lac some faci With flush		Dilap- idated	Total	Average value (dollars)	Aver- age num- ber of	Total	Average con- tract rent (dollars)	Aver- age num- ber of	Occu- pied by non- white	1.01 or more per- sons per
89 90 91 92 93 95 96 98	128 87 69 34 21 34 43 83 81 88	34 23 15 9 5 16 19 20 20	34 22 15 9 5 8 16 19 20	34 22 15 9 5 8 16 19 20		1	1	toilet	toilet		32 23 15 9 5 7 15 18 17	22000 25000 34000 35000 35000 30000 23000 15000	5.9 6.0 6.4 6.1 8.2 7.1 6.2 6.1 6.5	1	•••	rooms		2 1 1 2
99 100 101 102 103 104 105 106 107	61 73 55 28 36 34 35 43 30 42	21 20 19 8 11 12 12 12 12 12	21 19 19 8 7 10 12 12 12	21 19 19 8 7 10 12 12 12	•••	1 2	1 4 2			• • • •	18 18 18 7 7 9 10	14000 14000 24000 28000 10500 12000 10000 13000 10500	2745463664 5455444444	2 2 1 3 4 3 2 1 2	•••		1	121.3112
109 110 111 112 113 114 115 116 117	75 74 73 37 21 92 116 61 42 50	26 21 20 9 8 27 33 18 12	26 21 20 9 8 27 33 18 12	26 21 20 9 8 27 33 18 12	•••		•••				16 20 17 9 8 24 31 10	16500 16000 15500 18000 27000 30000 30000 21000 12500 10000	55555555555555555555555555555555555555	10	96	4.1	•••	1 1 1 1 1 1 1 1 1 1 1 1 1 1 1 1 1 1 1 1
119 120 121 122 123 124 125 126 127	47 43 34 51 38 74 84 77 77 50	13 12 8 12 10 20 20 20 20	12 12 8 12 10 20 20 20 20 18	12 12 8 12 10 20 20 20 20 18			1			•••	10 10 3 8 9 17 18 20 17	11500 11000 11500 20000 19000 18500 16500 17500 19000	5.0 4.4 4.9 6.3 5.7 5.7 6.1	215541213	82 	4.2		2232
129 130 131 132 135 136 137 138 140	83 79 46 60 22 32 48 41 18	20 23 12 19 10 9 12 12 7	20 23 12 19 10 9 12 12 7 49	20 23 12 19 10 9 12 12 7 49	•••	4 0 0 4 0 0 6 0 0 7 0 0 7 0 0 8 0 0 8 0 0 8 0 0			0 0 0 0 0 0 0 0 0 0 0 0 0 0 0 0 0 0 0 0	•••	20 21 12 17 8 8 11 10 7	19500 16000 29000 26000 34000 36000 27000 26000 17000	5.7 5.5 7.2 6.2 6.8 6.4 7.1 6.1 6.0 5.9	1 2		***	1	1
141 142 143 1445 146 147 148 149	63 110 21 83 33 52 79 69 74 44	24 39 8 23 10 16 23 17 21	24 39 7 23 10 16 23 17 21	24 39 7 23 10 16 23 17 21		1	1			•••	24 39 7 20 9 16 22 16	22000 25000 36000 30000 27000 25000 23000 21000 20000 16000	5.9 6.7 6.7 7.2 6.2 6.2 6.7 5.8	22	77	4.2	1	1
151 152 153 154 155 156 157 158 159	67 65 66 49 69 17 34 39	17 16 13 16 20 28 6 12 12	17 16 12 16 20 28 6 11	17 16 12 16 20 28 6 11		1	1 1 1 1 1				17 12 11 15 19 1 2 5 8	21000 21000 25000 23000 24000  9500 11500 12000	6.5 7.0 6.6 6.3 5.6  4.0 4.4	3N 1 24 4 6 4 1	96 92	3.4		1 1 3 1 2
161 162 165 166 167 168 170 175	38 37 34 23 16 32 29 56 43	11 12 1 12 6 6 12 8 25 27	10 12 6 6 12 4 25 27	10 12 12 6 6 12 4 25 27		1	1				9 7 10 4 5 7 1	9500 11500 10000 11500 9500 15500	4.6 5.1 4.7 4.0 4.6 4.7	2 3 1 1 5 7 18 20	74 86	4.2 4.1 3.9 3.8	•••	2 1 3
177 178 179 180 181 182	63 97 67 103 93 34 27	18 31 22 40 50 14 9	14 31 22 40 50 14	14 31 22 40 50 14		4	4	•••	•••		4 9 12 15 9 13 8	14000 17000 19500 16500 17000	5.2 6.0 5.8 4.8 5.9 5.6	14 21 10 25 41	74 82 80 86 82	4.3 4.0 3.2 3.5 3.5	1	3

## Table 2.—CHARACTERISTICS OF HOUSING UNITS, BY BLOCKS: 1960—Con.

			<i>11</i> :	All housir	g units	by condit	ion and p	umbing					Occu	ipied hou	sing units			
Blocks	_			Sound			Deterio				Ov	ner occupio	:d	Ren	ter occupi	ed		1.01
within census tracts	Total popu- lation	Total	Total	With all plumb- ing facil- ities	Lack- ing some or all facil- ities	Total	With all plumb- ing facil- ities	Lack some of facili With flush toilet	or all	Dilap- idated	Total	Average value (dollars)	Average number of rooms	Total	Average con- tract rent (dollars)	Average number of rooms	Occu- pied by non- white	or rnore per- sons per room
5 2 3 4 5 6 7	*7238 29 22 44 45 36 35 29 41	2693 6 6 10 12 12 12 11 12	2663 6 10 12 12 12 11 12	2657 6 10 12 12 12 11 11 12	6	29	27	2		1	1645 6 6 10 9 7 12 10 10	17000 12500 16500 17000 13000 13000 13000 13500	5.55.7 5.57 6.07 5.75.9 5.99	923  3 4 1 2	90	3.7	1	112
10 11 12 13 14 15 16 17	32 29 31 43 32 44 35 39 27	11 10 12 12 10 10 12 12 11	12 12 10 10 12 12				•••		•••		10 10 9 8 10 10 10 7	12000 12000 14500 13000 11000 11500 12500	5.3 5.7 4.9 5.3 6.3 4.4 4.8	1 2 3  1 5	229	4.6		
20 21 22 23 24 25 26 27 28	20 1 359 31 77 48 57 71 *94		160 10 42 26 28 21	157 10 42 26 28 21	3	0 0 0		•••	0.0		27 27 2 4 2 15	14000	6.0	128 77 39 16 25 20	89 103 71 78 84	4.6 3.2 3.3 3.4		•••
30 31 32 33 34 35 36 37	65 65 51 61 63 53 64 63 72	21 20 27 28 29 25 20	21 20 25 28 28 25 25 20 20 20 20 20 20 20 20 20 20 20 20 20	21 20 25 28 25 25 20 20		2	2	2	0 0 0 0 0 0 0 0 0 0 0 0 0 0 0 0 0 0 0		19 19 20 15 20 15 20	15500 17000 13500 14000 12500 13500 20000 23000	5.2 5.4 5.5 5.4 6.4 6.6	11 9	90 87 83 91 83	3.9 4.7 4.1 3.4	1	
40 41 42 43 44 45 46 47	77 89 66 40 84 53 24 45	24 24 3 3 1 3 1 3 3 1 4 3 3 1 3 3 1 3 3 3 3	24 4 24 9 19 3 13 9 29 6 16 8 15	24 24 24 29 3 3 3 29 3 3 4 3 4 3 4 3 4 3 3 4 3 4 3 4 3 4 3		• • • • • • • • • • • • • • • • • • • •					21 21 12 22 11 11 11 11 11 11 11 11 11 1	3 19500 3 21000 7 17000 2 16500 1 13500 1 14000 7 16000 7 16000	5.6 5.8 5.3 5.5 5.7 4.8 5.8		96	4.6		
50 52 53 54 55 56 57 58	48 55 48 20 49 20 31	3 1 1 1 1 1 1 1 1 1 1 1 1 1 1 1 1 1 1 1	3 11 4 14 6 16 0 16 0 16	3 13 4 14 5 6 6							1	20000 3 17000 2 18500 5 21000 9 13500 9 13000	5 · 8 6 · 3 5 · 9 5 · 8 5 · 6 5 · 4 5 · 3					
61 62 63 64 65 66 68 69	2 1 1 6 8 6	8 7 1 6 2 2 2 3 5 2 2 2 2 2 2 2 2 2 2 2 2 2 2 2	5 8 4 2 5 2 2 2 3 2 2 2 2 2 2 2 2 2 2 2 2 2 2	•   • •	5						1 1 2 2	0 14000 8 16500 3 13000	6 · 5 · 6 · 5 · 6 · 5 · 6 · 5 · 6 · 5 · 6 · 5 · 6 · 6	1 1 1 1 1 1 1 1 1 1 1 1 1 1 1 1 1 1 1 1	4 7 2 8 1	7 3.1	2	
71 72 73 74 75 76 77 78 79 80	6 8 8 9 13 12 4	0 2 7 2 0 3 9 3 1 3 3 4 1 2	6 2 8 2 9 3 3 3 3 3 5 3 1 27 2	6 5: 2: 3: 3: 3: 3: 3: 3: 3: 3: 3: 3: 3: 3: 3:	6 · · · · · · · · · · · · · · · · · · ·						1 2 2 3 3 3 3 1 2 2	4 14000 5 15000 2 17000 1 20000 3 18000 2 1700 0 1450	5.5 5.5 5.6 5.6 6.7 6.7 5.6 5.6 5.6 5.6 5.6 5.6 5.6 5.6 6.7 5.6 6.7 5.6 6.7 6.7 6.7 6.7 6.7 6.7 6.7 6.7 6.7 6	3 3 8 9 2 1 7	9 8 8 8 3 · · · · · · · · · · · · · · · ·	8 4.	3	
81 82 83 84 85	: 5	57 2 50 2 78 3	24 2 26 1 35 3	2 19 13 3	2		2	2 2 7 2 1			1 1	6 1150 6 1150 2 1250 3 1200 1 1200	0 5 · · · · · · · · · · · · · · · · · ·	1 9 1 7 1	8 8		5 9 ••	1 1

## Albuquerque, N. Mex.

# Table 2.—CHARACTERISTICS OF HOUSING UNITS, BY BLOCKS: 1960—Con.

				All housi	ng units	by condi	tion and p	olumbing			<del></del>		Occ	upied hou	sing units			Station of the last of the las
Blocks				Sound	,		Deteri	orating			Ov	vner occupi	ed	Ren	iter occup	ied		
within census tracts	Total popu- lation	Total	Total	With all plumb- ing facil- ities	Lack- ing some or all facil- ities	Total	With all plumb- ing facil- ities	some	king or all ities No flush toilet	Dilap- idated	Total	Average value (dollars)	Average number of rooms	Total	Average con- tract rent (dollars)	Average number of rooms	Occu- pied by non- white	1.01 or more per- sons per room
86 87 89 90 91 92 94	68 57 28 59 85 79 67 60 4	30 8 2 4 2 2 4 2 2 4 2 2 2 4 1	30 20 7 24 22 42 36 29 24	30 20 7 24 22 42 36 29 24		1	1	•••			20 17 6 12 12 11 9 10	12500 13000 16000 22000 15000 14000 16000 16000	867896066 455544544	10 2 1 11 9 27 26 16	78 90 83 82 82 84 91	3.6 4.1 3.8 3.1 2.4 3.9	1	1
99 100 101 102 104 105 106 107	9 2 13 19 18 13 28 30 22 33	31 65 75 78 90	65 7 5 7 8 9	65 7 5 7 8 9				000	0 0 0 0		55 57 4 7 8 9	32000 28000 35000 34000 34000 23000 23000		*** *** *** *** ***	•••			*** *** *** *** *** *** ***
109 110 111 113 115 116 117 119 120	68 73 63 4 10 68 56	23 17 3 6 23 22 1 23	23 22 17 6 23 22	23 22 17 6 23 22	.,.	0 0 0 0 0 0 0 0 0 0 0 0 0 0 0 0 0 0			•••		20 22 14 17 17 18	13500 13000 13000 13000 12000 13000	5.77955.5.5.5.5.5.5.5.5.5.5.5.5.5.5.5.5.	5 4 4 4 4	72	4.0	1	1
122 124 125 127 135 140 141 142	3 2 2 4 7 2 9 2 7 5	1 14 16 4 13 1	14 16	14		5 y 0 5 y 0 6 y 0 6 y 0 6 y 0 7 y 0 8 y 0 8 y 0				***	1			13 15 15	114	5.2 5.5		***
145 149 150 153 156 157 158 159	2 1 76 8 15 9 **42 15 10	1 40 9 6 3 10 6 4	40 8 6	40 8 6		1 0 0 0 1 0 0 0 1 0 0 0 0 0	1				36 1 1 2 2	15000	2.6	455 455 44 44 44	86 81	3.4	1	*** 3 *** 2 *** ***
162 165 166 167 169 170 171 179	20 6 41 36 7 1 25 9 4	7 24 22 2 1 10 5 2	24 22 10 5	7 24 22 22 10 5				1 0 0 0 0 0			2 1	23000	5.8	20 18  8 1	91 84  177	3.8 4.1 4.3		1 
182 185 186 208 209 210 211 213 214	36 12 25 1 3 60 15 42	17 6 1 1 1 4 1 21 10 20	17 6  21 10 20	17 6  21 10 20				0 4 8 0 0 0 0 0 0 0 0 0 0 0	0 0 0 0 0 0		1 2			16 4  16 6 15	80  91 85 83	1.0  3.9 4.0 3.8	***	14
215 216 217 218 220 221 222 223 224	63 53 32 41 39 44 51 80 82	26 16 12 14 15 14 13 20 27 28	26 16 12 14 15 14 13 20 27 28	26 16 12 14 15 14 13 19 27 28	1						23 15 9 11 11 14 13 17 24 27	16500 31000 29000 18500 27000 23000 26000 18000 16000 17000	6.0 7.6 6.7 5.5 7.0 6.4 7.2 6.1 5.8 5.9	2 1 3 2 2 2 2 2 2 2 2 2 2 2 2 2 2 2 2 2			***	1
225.,, 226, 227, 233, L60,	79 52 31 7 4	22 17 18 2	22 17 18	22 17 18	•••	• • •	•••	• • •	•••	•••	22 14 5	23000 24000 30000	6.0 6.4 6.6	1 12	89	2.3	•••	•••

#### Table 2.—CHARACTERISTICS OF HOUSING UNITS, BY BLOCKS: 1960—Con.

<u></u>		7		All housin	ng units	by condit	ion and p	lumbing					Occu	pied hou	sing units			
				Sound			Deteri	orating			Ow	ner occupi	ed	Ren	ter occup	ied		1.01
Blocks within census tracts	Total popu- lation	Total	Total	With all plumb- ing facil- ities	Lack- ing some or all facil- ities	Total	With all plumb- ing facil- ities	Lack some facil With flush toilet	orall	Dilap- idated	Total	Average value (dollars)	Average number of rooms	Total	Average con- tract rent (dollars)	Average number of rooms	Occu- pied by non- white	1.01 or more per- sons per room
6-A 7 11 12 13 14 15 16 17	3624 92 131 100 112 136 119 135 181 42	950 24 33 23 27 30 33 37 41	938 24 33 23 27 30 33 37 41	936 24 33 27 27 30 33 37 41	2	1				11	862 23 30 21 26 27 31 36 39	21000 15000 15000 15500 16500 16500 16500 16500	60.8 5.8 5.9 60.0 5.0 60.0 60.0	50 1 3 2 1 3 1	102	5.5	1	51 2 2 2 4 2 1 5
19 · · · 20 · · · · 21 · · · · 22 · · · · 23 · · · · 25 · · · · 26 · · · · 27 · · · · 28 · · · · 29 · · · ·	164 73 70 70 52 12 36 90 82 43	36 19 19 20 13 10 20 19	36 19 19 20 13 10 20 19	36 19 20 13 10 20 19		0 0 0 0 0 0 0 0 0 0 0 0 0 0 0 0 0 0 0	· · · · · · · · · · · · · · · · · · ·	· · · · · · · · · · · · · · · · · · ·	0 0		31 15 19 20 13 ••• 10 19 17	16500 16000 17000 16500 16500 25000 21000 17000	5.00 6.82 6.55 6.55 6.59	4 4 4 4 4 4 4 4 4 4 4 4 4 4 4 4 4 4 4 4			1	5 2
32 33 35 47 52 57 58 59	18 114 12 6  11 99 79 70 39	5 34 1 1 29 19 19	5 31  29 19 19	5 31  29 19 19		0 0 0 0 0 0 0 0 0 0 0 0 0 0 0 0 0 0 0	•••				28 ••• ••• 27 19 19	34000 27000  30000 27000 20000 20000	7.2 6.3  6.7 6.6 6.0 5.9	1	000	• • •		# 4 b   # 4 b
61 62 63 64 65 67 68 69	38 83 59 53 22 36 39 25	10 21 16 13 2 5 10 10 9	10 21 16 13 5 10 10 9	10 21 16 13 5 10 10 9				000	•••		9 20 15 10 4 9 10 9	24000 33000 25000 27000 25000	6.2 6.2 7.7  6.9 6.1 6.6	1	000	• • • •		1 1 1 1 1 1 1 1 1 1 1 1 1 1 1 1 1 1 1 1
71 72 73 74 75 76 78 79	42 46 51 58 68 42 32 56 74	13 12 13 15 18 10 7 20 19	13 15 18 10 7 20	13 15 18 10 7 20			•••	•••	•••		11 12 13 13 17 10 7 17 18 16	36000 24000 17500 17500 18500 21000 22000	7 · 1 6 · 8 6 · 5 6 · 1 6 · 3 5 · 8 5 · 9	2	•••			1 1 1 1 1 1 1 1 1 1 1 1 1 1 1 1 1 1 1
81 84 91 93 94 96 97	36 23 47 33 20 9 6 11 8	5 2 2 2	10	5				•••	•••	5	9 7 5	10500 12000 13000	4.7 4.7	3 1 2				1
102 103 104 105 106 107	16 26 28 40 40 47 30 22		11 9 10 12 12	11 9 10 12 12 10	***	000	•••	***	• • •		3 8 8 9 11 11 8	29000 25000 27000 24000 23000 22000	6.6 6.4 5.8 6.1 6.3					
6-B 1 3 4 6 7 8 9	*7185 65 26 34 21 64 48 31 *113	9	18 8 9 6 17 16	18 8 9 6 17 16		260			•••		18 7 6 4 13 12	14500 13000 13500 15000 15000	5.3 5.5 5.6 5.8	2				1
11 12 13 14 15 16	66 60 87 46 41 81 92	21 10 9 23 22	13 21 10 9 23 22	13 21 10 9 23 22		0 0 0		:::	• • • • • • • • • • • • • • • • • • • •	•••	19 10 9 15	16500 11500 15000 15500 12500	6.1 5.3 5.8 6.2 4.9 5.8	• • •	3 8	4.0		3 2 4 3

#### Table 2.—CHARACTERISTICS OF HOUSING UNITS, BY BLOCKS: 1960—Con.

<del></del>					·				J					. 11		-		- 1000000000000000000000000000000000000
				All housir	ig units	by condit						ner occupie		<u> </u>	sing units ter occup	incl		
Blocks within census tracts	Total popu- lation	Total	Total	With all plumbing facilities	Lack- ing some or all (acil- ities	Total	With all plumb- ing facil- ities	Lack some facil With flush toilet	or all	Dilap- idated	Total	Average value (dollars)	Average number of rooms	Total	Average con- tract rent (dollars)	Average number of rooms	Occupied by non-white	1.01 or more per- sons per room
19 20 21 23 24 26 27 28	36 87 87 25 6 24 74 63 61	9 19 16 6 3 6 33 26 19 26	9 19 16 6 33 25 16 25	9 19 16 6 32 25 16 25	1	1 3	1 3			***	9 18 15 6 15 7 13	17500 15500 18000 17500 18000 10500 9000 7000 10000	6.205	10 10 15 5	67 78 54 72	3.3 3.8 3.0 3.8	1	1 1 5 1 3 4
30 31 32 33 34 35 36 37 38	84 69 51 89 82 73 48 75 74 72	19 19 13 21 20 16 16 20 17	19 13 21 20 16 20 17 17	19 13 21 20 16 16 20 17		•••		***	**** **** **** **** **** **** **** ****	****	14 17 12 21 17 13 14 19 13	13000 13500 13500 15000 13500 15000 12500 12500 11000	1382904384 665656555555555	5 1 3 3 2 1 3 3	•••	5.2	1	5 11 22 15 24
40 41 42 43 44 45 47 48 50	53 63 60 51 35 5 12 40 76	18 16 13 15 10 1 5 13 26	18 16 13 15 9 ••• 5 12 25 46	18 16 13 15 9 ••• 5 12 25 45		1	1	•••				10000	4.5 5.0 5.0 4.3 4.7 4.7 4.3 4.4	7 2 8 4 4 3 5 14	99	2.8		2 4 3 4 1  5 6 8
52 53 54 55 56 57 58 60	152 109 25 56 70 71 52 155 166	51 48 14 23 25 24 19 55 62	50 43 14 23 13 20 16 54 46 27	48 42 14 23 13 20 15 54 46 27	1	7 4 1 1 15 8	1 1 1 15	***		5	3 6 5 7 6 15 21	15500 13000 7500 9000 9500	5.0 4.1 4.8 4.0 5.0 4.3 4.4 4.1 5.1	16 10 35 36	76 85 70 68 69 73 74	3.0 3.3 3.7 3.3 3.4 3.2 3.2	2	11 3 4 8 12
62 63 64 65 66 68 69 70	112 131 140 15 44 98 144 64 62	41 54 63 18 22 39 47 28 30	18 19 11	35 42 45 17 22 17 18 19	1	15	10 15 1 22 6			15	8 17 2 2 13 14 17 5	8500 9000 8500	4.3 4.1 4.4 4.5 4.8 4.4 4.4	12 12 15 26	96 96 101 76 76 67	3.6 3.6 3.6 3.5 3.5 3.2	3	9 5 7 14 1
72 73 74 75 76 77 79 80 81	15 61 50 80 47 44 125 45 9	36 19 28 60 28	11 15 27 10 26 60 28	10 15 26 10 26 60 28	1	5	5 5 6			32	14 12 13 7 7 12 12 17 17 17 17 17 17 17 17 17 17 17 17 17	9500 11000 10000 9500	4 • 8	18 8 41 2	5 65 3 76 3 16 3 84 5 9:	3.5 3.5 2.4 3.6 3.6 3.6 3.6 3.6	3	1 8 1 4 5
84 85 86 87 88 90 91 92	183 12 19 19 56 37	1 36 4 8 1 19	21 22 7 14 45	21 2 2 7 14		15	15		3		1 2	1 1 1 1 1 1 1 1 1 1 1 1 1 1 1 1 1 1 1	3.2	3 1 1 2 2	99	2 2 2 2 2 2 2 2 2 2 2 2 2 2 2 2 2 2 2 2	7	10 1 6 3
96 100 101 102 103 105 106 107	29 14 35 25 14 93 96	11 5 21 9 3 37 49	21 9 25 43	21 9 23 43		2 10		2			2	10000	2.7	1 3 3 2 5	1 6 7	7 3. 7 2. 2 2. 1 2.	565	1 102
109 112 114 115 116	23 82 62 196	5 55 2 55 2 92 9 98	7 5 55 6 8 2 92 9 95	7 7 7 5 5 5 5 5 5 5 5 6 5 6 6 6 6 6 6 6		17	17 17				86	2	3.	2 1 3 1 9	7 7 0 8 6 7 1 7	8 4.	3 · · · · · · · · · · · · · · · · · · ·	14

#### Table 2.—CHARACTERISTICS OF HOUSING UNITS, BY BLOCKS: 1960—Con.

**************************************			·	All housir	ng units	by condit	ion and p	lumbing					Occu	pied hou	sing units			
			<u> </u>	Sound			Deteri	orating			Ow	ner occupi	ed	Ren	ter occup	ied		1.01
Blocks within census tracts	Total popu- lation	Total	Total	With all plumb- ing facil- ities	Lack- ing some or all facil- ities	Total	With all plumb- ing facil- ities	Lack some facili With flush toilet	or all	Dilap- idated	Total	Average value (dollars)	Average number of rooms	Total	Average con- tract rent (dollars)	Aver- age num- ber of rooms	Occu- pied by non- white	or more per- sons per room
119 120 121 122 123 124 125	24 128 3 41 17 124 130 52	8 33 2 16 49 49 15	8 33 15 15 46 9	8 33 15 15 39 42	4	1	1			3	2 30 8 29 37 2	7000	3.8 3.9 4.2 3.5	6 3 7 7 9 11	58 72 71 66 58	2.8 4.0 3.3 3.1 3.8	2	4 9 1 1 6 8 5
7 22 55 56 57 58 59 60 61	3907 109 67 37 133 117 160 163 61	1210 52 20 19 31 32 38 40 18	1196 52 19 19 31 32 38 39 18	1184 52 19 19 31 32 38 38 17	12	14	1		3		994 30 18 11 30 32 35 37 16	13500 14000 14000 13000 13500 13500 13500 13500	4.2 5.0 5.1 5.0 5.0 5.1	144 2 1  1  2 2 1		3.5	1	219 *** 2 1 7 3 7 5 1 2
63 64 65 66 69 71 72	47 49 105 72 65 77 83 67 62	10 4 12 24 20 20 22 22 20	10 12 24 20 20 22 22 22 20	10 12 24 20 20 22 22 22 20 18		•••			•••		9 11 23 19 18 17 15 14	11500 14000 14500 12500 11500 11500 10500 10500	4.7 5.5 5.1 4.8 4.5 4.5 4.7	1 1 1 1 1 7 4 5	87	4-1	1	3
74 75 76 77 80 81 82	89 83 80 68 73 72 72 84 34	23 21 20 20 20 23 20 24 8	20 20 23 20 24 8	24	100						17 20 20 19 19 16 20 20 8	11500 13000 12500 13000 15000 12000 13000 11000	5.2 5.3 5.3 4.6 5.0 4.4 2.9	7	78	***	***	2 1 2 4 2 4 5
84 85 86 87 89 91 91 93	165 81 22	16 39 139 1 53 34 7 18 1	39 139 50 33 6 18	138 49 33 6 18	1	2  3 1 1	1	2	1	***	3 25 139 52 24 6 16	4000	2.7 2.6 2.5 3.3	1 9 1 2	66	2.3		8 18 19 6 3 8
95 97 98 99 104 107 118 114	81 51 21 3 9 34 2	23 16 6 1 2 1 8 1	16 6	16	1	0 0 0		• • • •			20 12 3	11000	4.7	3			4 4 4	2 1 2 2
116 130 131 202 206 210 211	11 8 29 5 2 62 152 48 2	21 21 48 15	21 48	7 ••• 21 48 15	:::	2		0 0 0 0 0 0 0 0 0 0 0 0 0 0 0 0 0 0 0 0			· · · ·		3.3 3.6 3.3 3.0	12	82	2.5		2  4 16 4
214 215 216 219 220 226 231	51 34 20 27 12 32 13	3 15 8 7 8 4 10	15 7 7 8	7 7 8 10 5		1		***	• • •		2		3.7		69	2.5		3 3 1 3 3
250						•••	•••	***	•••	• • • • • • • • • • • • • • • • • • • •	17	41000	8.2					١.
8 1 4	232	61		61		• • •			• • •			.	• • • •	, 50	6 11	5 • 1	в  ••	. 4

#### Table 2.—CHARACTERISTICS OF HOUSING UNITS, BY BLOCKS: 1960—Con.

-				All housir	g units	by condit	ion and p	umbing	**************************************				Оссі	ipied hou	sing units			
Blocks within census tracts	Total popu- lation	Total	Total	Sound With all plumb- ing facil-	Lack- ing some or all facil-	Total	Deterion With all plumbing facil-	Lack some facili	or all	Dilap- idated	Ov	Average value (dollars)	Aver- age num- ber	Ren Total	Average con- tract	Aver- age num- ber of	Occu- pied by non- white	01 or more per- sons per
9 1 2 3 4	*10061 349 107 18 32 94	3277 112 39 7 11 40	3064 107 36 3 10	3034 107 35 3	30 l	138 5 3 4	137 5 3 4	flush toilet	flush toilet	75	1716 89 6 1	14000 14500 10000	5.0 3.4 4.5	1264 22 32 6 7 24	(dollars) 94 65 108 77 89	rooms	24	379 31 4 2
5 6 7 8 9	20 230 25 104	12 100 11 33	9 95 8 29	34 9 95 8 28	1	5 2 2	6 3 5 2 2 2	• • •	***	1 2	7 3 46 2 18	12500 9500	3.6 5.2 5.7	44 7 15	81 84 69	2.7 4.0 2.9	1	12
10 12 13 14 15 16 17 20	48 22 5 70 110 98 40 92 23	18 11 2 26 39 47 23 26 10	18 10 25 22 45 19 15 9	18 10 25 22 45 19 15 9		1 7 2 2 7	1 7 2 2 7			10 10 2 4	6 3 2 5 3 2 5 4	***	3.5	11 3 18 31 39 16 18 6	103 93 85 82 80 78	4.1	1	1 3 4 5 4 2
24 25 26 27 29 30 31 32	5 96 84 83 72 69 1 27 10	2 32 34 37 29 33 1 14 5	32 34 37 29 33	32 34 37 26 33 ••• 14 5	3				* 6 * 6 * 6 * 6 * 6 * 6 * 6 * 6 * 6 * 6	•••	14 10 3 5 2		4 · 8 4 · 8 4 · 8	18 17 30 23 28	84 87 107 68	4 · 1 3 · 4 3 · 4 3 · 0	1	
34 35 36 37 38 40 41 42	63 84 37 56 106 64 108 71 66	20 24 12 19 26 21 39 34 20	20 24 12 18 26 21 39 34 20 20	20 24 12 18 26 21 38 34 20 20	1	1	1		* * * * * * * * * * * * * * * * * * *	***	17 17 7 8 16 15 13 12 14	12500 11500 13000 11500 12000 11500 12000 11500	5 • 1 5 • 4 4 • 7 4 • 6 4 • 6	24 18	191 78 171 88 90	4.2 4.5 3.5 3.5	1	**
44 45 46 48 50 51 52 55	77 85 38 24 85 102 81 64 71	23, 20, 10, 10, 38, 37, 29, 20, 23, 6	23 20 10 10 28 16 ••• 12 21	23 20 10 10 28 16		39 16 5	9 16 5 1			7	4	15000 15500 9500 9000	5.6 3.0 4.2	31 16 20 10	98 83 76 0 68	4.0 3.1 3.1 2.7 4.2		•
57 59 59 61 62 63 64 65	3 36 20 35 80 2 75 199 113	6 10 31 1 26 63 32	10 4 8 25 26 61 32 39	25 26 61 32	1 1	4 2 2 3 3	2 1 3 2 2 2 2 2 2 2 2 2 2 2 2 2 2 2 2 2			3	14	10500 10500 11000	3 · 6 4 · 5 3 · 2 5 · 0		5 7t	3.2 4.0 3.1 2.2 3.1 3.1 5.0		4 1
67 68 69 70 71 72 73 74 76	81 71 95 23 1 26	11 20 21 26 7 1 8 50	26 7 5 50	20 21 26 6  5	1	• • • •	3				15	10500 11000 10500 11000 9500	5.0 5.0 5.0 5.0 5.0	7 3	5 6 4 8	5.0 7 5.0 5.0 5.0 5.0 5.0		
78 79 80 81 82 85 86 87	19 75 61 102	29 34 5 5 23 16 23 20	18 28 5 23 16 23 20	18 28 5 23 16 23 20	•••		10		***		1 1 2	29000 1 17000 5 16000 1 15000 3 13500	5.0 5.0 5.0 5.0 5.0	2	1 9	3 4 4 4 4 4 4 4 4 4 4 4 4 4 4 4 4 4 4 4	5	1
89 90 91 92 93 94	97 81 76 89	24 25 25 24 24	24 24 25 24 24	24 24 25 24 24		1	1				10 11 11 20	12500 11000 10000 12500 12000	5 · 1 0 · 4 · 1 0 · 5 · 1	2 3 4 1	1 4 5 6 3	3.0 7 3.	6	

#### Table 2.—CHARACTERISTICS OF HOUSING UNITS, BY BLOCKS: 1960—Con.

-				All housir	g units b	oy condit	ion and pl	umbing			***************************************	<del></del>	Occu	pied hou	sing units			-
p				Sound			Deterio	orating			Ow	ner occupi	ed	Ren	ter occup	ied		1.01
Blocks within census tracts	Total popu- lation	Total	Total	With all plumb- ing facil- ities	Lack- ing some or all facil- ities	Total	With all plumb- ing facil- ities	Lack some facili With flush toilet	or all	Dilap- idated	Total	Average value (dollars)	Average number of rooms	Total	Average con- tract rent (dollars)	Average number of rooms	Occu- pied by non- white	or more per- sons per room
96 97 98 100 101 102 103 104	18 59 74 84 *77 82 101 79 66 70	9044304310 2222224310	90 24 24 23 24 23 24 23 24 20	90 204 24 23 19 24 21 20 18	2 2 1 2	1	1				1 13 18 17 16 16 15 14	15000 11000 10000 10500 11500 10000 11500 11000	4.6 4.4 4.5 4.5 4.5 4.5 4.5 5.6	8 5 10 6 4 5 7 7 5	88 87 116	3.3 4.0 4.1 4.2 4.0 4.0 4.3 5.4	**** **** **** **** ****	33 55 4 5 3 1 2
106 107 108 110 111 112 113 114	54 82 95 81 94 102 85 117 74 86	16 24 22 21 20 20 20 45 19	16 24 22 21 20 20 20 45 19	16 24 21 21 20 20 20 45 19	1						12 22 17 16 16 17 15 12 14	14000 14500 15500 14500 14500 15000 15000 13500 14500	5.3 5.4 5.6 5.3 5.4 7.2 6.9 5.4 6.1	3 2 3 5 4 2 3 31 5	95	5.0 5.0 3.7 5.6		3 2 4 1 1 2 2 2
116 117 118 120 122 123 125 126	85 78 67 101 55 33 33 57 107	20 20 24 12 10 10 29 58	20 20 24 12 10 10 29 58 50		2		•••		•••		19 20 20 21 9 8 9 2	22000		2 2 2 1 1 2 2 4 4 39	95 100 93	3.8	:::	3 2 1 1
133 134 135 136 139 140 141	80 6 **8 78 75 70 89 79 101	20 20 17 22 19 22	17 17 22 19 22	18 16 17 22 19	1	1 3	• • • •	•••			15 15 15 16 16 18	14000 17000 16000 15500	5.2 5.3 6.8 7.0 6.3	5	111	6.2		1 2
144 145 147 148 149 150 151	84 83 88 102 74 62 92 99 21	20 20 19 20 20 17 21	20 19 20 20 20 17 21	20 19 20 20 20 17 19	2		:::	•••		***	14 19 20 19 18 18 16	16500 15500 18000 15000 15500 18500 17000	5.9 6.5 6.9 6.3 6.2 7.1 6.3	2	131	5-E		1 1 1 1 1 1 1 1 1 1 1 1 1 1 1 1 1 1 1 1
160 166 168 169 170 171 172	16 27 74 72 107 45 61 42	23 21 51 12 15	7 8 23 21 51 12 15	8 23 21 50 12 15	1						14	16500 17000 16500 17000 15500	5.4 5.3 5.3 5.3 5.3 5.3 5.8 5.2 5.2	2.	299 1	2.1	2	2 3
175 176 177 178	18 7	2 4				• • • •		• • • •			• • •							
10 1 3	939	226	226	226		;			• • •	• • • •		• • •	•   • • •	21	B 10	7 5.	5	3 15
11 2 3 4 6 7 8 9	24 102 63 34 94 63 27	13 25 1 1 12 38 30 13	13 27 3 2 3 3 3 3 3 3 3 3 3 3 3 3 3 3 3 3	13 27 23 12 12 35 20 20 20 20 20 20 20 20 20 20 20 20 20	3	2	2 2 2				2! 12 10 11 11	14000 14000 12000 14500 13000 14000 14000	5.2 5.2 5.2 5.3 5.3 5.3 5.3 5.3 5.3 5.3 5.3	2	8 0 8 1 1 10 4	3,	7	1 111
11 12 13 14 15	36 19 35	19	1 1 1 1 1 1 1 1 1 1 1 1 1 1 1 1 1 1 1	1 1 1 1 1 1 1 1 1 1 1 1 1 1 1 1 1 1 1	3		1	• • •			1	5 2700	0 6.1 0 7.2 0 6.1	1 2 5 7	2 2 1			

#### Table 2.—CHARACTERISTICS OF HOUSING UNITS, BY BLOCKS: 1960—Con.

				All housin	g units b	y conditi	ion and pl	umbing						pied hou	sing units			
D1- 1				Sound			Deterio				Ow	ner occupie	ed .	Ren	ter occupi	ed		1.01
Blocks within census tracts	Total popu- lation	Total	Total	With all plumb- ing facil-	Lack- ing some or all facil-	Total	With all plumb- ing facil-	Lack some facili With flush	or all	Dilap- idated	Total	Average value (dollars)	Average num- ber of	Total	Average con- tract rent (dollars)	Average number of rooms	Occu- pied by non- white	or more per- sons per room
17 18 19 20	55 67 79 85 49	19 17 26 23	18 15 14 22 16	18 15 14 22	ities	1 2 12 1	1 2 12 1	toilet	toilet	•••	18 17 15 20 8	19000 16000 15000 15000 17500	7 • 1 6 • 1 5 • 5 6 • 0 6 • 0	1 ••• 3 8	88 157	4.0	1	2 2 1
22 23 24 25 26	56 35 49 76 69	26 15 20 24 19	10 14 18 14 19	10 14 18 14 19		11 1 2 9	11 1 2 9		***	1	13 14 14 21 15	11500 11500 12000 15500 18000	5.1 5.0 5.2 5.6 6.1	11  6 3 4	82	3.9	1	1 2 1
27 29 30 31 32 34 35	62 10 47 14 55 41 11 31	18 4 14 6 16 15 3 7	16 12 6 16 15	16 12 6 16 15		2	2		***		16 14 5 16 14	22000 21000 24000 26000	6.6 6.4 5.4 7.1 7.1 8.5	2 1 1 1		0 0 0 0 0 0		
38 39 40 41 42 43 44 45 46 47	9 99 40 54 82 131 150 105 22 59	2 29 15 16 26 39 46 34 10	15 16 25 39 45 33	27 11 16 25 37 43 33 10	2 4	1	1			•••	20 11 13 25 32 38 27 8	20000 14500 12500 13500 15500 13500	5.5 5.2 5.2 5.7 5.5 5.1 5.1	7 2 2 1 7 6 6 2	102	4.8 5.0		2 1 1 1 1 1 1 1 1
48 49 50 51 52 53 54 56	47 169 121 75 8 28 26 41 34	16 53 39 21 2 7 7 7 9	53 39 21 7 7 9	16 51 35 19  7 7 7 9	2 4 2	* * * * * * * * * * * * * * * * * * *				• • • •	13 36 33 15 7 7 8	15500 14500 18000 42000 40000 40000 36000	7.5	128	104	4.8		
58 59 60 61 62 63 65 66 68	39 36 60 46 72 72 13 71 86	16 16 18 17 4 23	9 15 13 17 17 23 32	32		1 3 1	1 3 1	• • •		1	2	27000 26000 23000 23000 35000 35000 15500	7.0 6.8 6.9 7.9 7.9 5.7		3			
69 70 71 72 73 74 75 78 81	15 12 37 29 37	1 1 1 1 2 2 2 2 2 2 2 2 2 2 2 2 2 2 2 2	11 9 3 1 1 1 1 1 1 1 1 1 1 1	13		2					1	17500 33000 33000 35000	7 · 2 7 · 7 7 · 7 7 · 7 7 · 8 7 · 8 8 · 8		* * * * * * * * * * * * * * * * * * *			
82, 83 84 85 86 87 88 90	27 33 16 30 30 48 30	10 10 10 10 10 10 10 10 10 10 10 10 10 1	5 10 5 12 5 12 6 14 14 14 14 14 14 14 14	6 10 5 13 13 12 14 14 14 14 14 14 14 14 14 14 14 14 14	1	• • •					1 1 2 3	5 3800 8 3500 5 3400 2 2900 9 3900 2 2400 7 1500	9 9 6 6 6 6 6 6 6 6 6 6 6 6 6 6 6 6 6 6		1 1 2 2 6 10	6 4.	5	
92 93 94 95 96 97 98 100	80 114 110 110 110 110 110 110 110 110 11	20 30 30 31 33 33 7 2 9 1 1 8 2 1	4 32 3 32 1 2 1 1 1 0 20 7 1	2 32 2 32 3 33 4 21 1 12 7 1 17	2	••	2	2			2 3 3 1 1 2	0 1300 1 1500 1 1450 1 1250 0 1700	0 5. 0 5. 0 5. 0 5. 0 5.	1 2 5 1 5 1 1 5 5 1 1 5 5 1 1 1 5 5 1	7 9	5 3.	8	2
103 104 105 106 107 108	54 55 55	1 1 1 1 1 1 1 1 1 1 1 1 1 1 1 1 1 1 1	5 1! 4 1	18 15 15 16 16 16	3 5 6						1	7 1950 5 1700 5 3300 3 2300 7 1950 5	0 5. 0 6. 0 6. 7.	5 5	2 1 3 1 7			

#### Table 2.—CHARACTERISTICS OF HOUSING UNITS, BY BLOCKS: 1960—Con.

				All housin	g units l	by condit	ion and pl	umbing				- 100 margine 2 cm	Occu	pied hou	sing units			
ļ				Sound			Deterio				Ow	ner occupi	ed e	Ren	ler occup	ied		1.01
Blocks within census tracts	Total popu- lation	Total	Total	With all plumbing facilities	Lack- ing some or all facil- ities	Total	With all plumbing facilities	Lack some of facili With flush toilet	or all	Dilap- ida ted	Total	Average value (dollars)	Average number of rooms	Total	Average con- tract rent (dollars)	Average number of rooms	Occu- pied by non- white	or more per- sons per room
111 112 113 114 115 116 117 118 120	87 59 38 16 55 145 54 54 51	20 14 29 14 22 54 22 20 9	17 13 13 22 54 21 22 22	16 13 13 22 54 21 22 22 29	1	3 4 1	3 4 1		****  ***  ***  ***  ***  ***  ***  ***	2	20 16 9  6 2 13 17	23000 14500 21000  13000 15000	6.7 5.6 5.9 5.7 5.3 5.5	2 5 16 39 7 4 21	90	4.1	1 1 1 1 1 1 1 1 1 1 1 1 1 1 1 1 1 1 1	1 1 1 1 1 1 1 1 1 1 1 1 1 1 1 1 1 1 1 1
122 123 124 125 126 128 129 130	68 79 54 57 61 90 65 69	22 21 20 19 22 34 18 24 12	22 21 20 19 22 34 18 24	22 21 20 19 22 34 18 24 12					* • • • • • • • • • • • • • • • • • • •		17 14 16 13 16 31 14 21	14000 13500 16000 15500 18500 16000 15500 13000	5.26.9 5.55.7 5.7 5.7 5.7 5.7 4.8	3 6 2 5 4 3 3	101			4 + 1
132 134 134 135 136 138 139 140	50 64 73 75 46 61 53 45 63	17 19	15 22 32 25 12 16 20 17 19	15 22 32 25 12 16 20 17 19		1	1				12 18 11 14 12 12 19 15 14	12500 12500 15500 15500 14500 14500	5.2 5.6 5.3 5.4 5.6 6.1	2 4 19 10 4 4	75	343	111	
142 143 144 145 147 150 151 152	632 95 21 111 38 34 134 78	28 7 41 12 12 54	27 28 7 39 12 9 34	27 28 7 39 12 9 33		20 20 20 9	20 20			•••	100 100 66 77 99 22	15000	5.0 5.5 4.3 4.8	4 j 23	81 126 7 76 0 82 5 92 8 85	4 · 1 5 · 4 · 1 6 · 3 · 6 7 · 3 · 6 7 · 3 · 6 7 · 3 · 6		
154 155 156 157 158 160 161	64 32 5 73 36 48 67 67	12 3 26 10 15 21 20	12 26 10 15 21 20	12 26 10 15 21 20		15		1		:::	13	15000 15000 22000 15000 15000 15500	5.7 6.4 5.9 5.6 6.3 5.4		1 · · · · · · · · · · · · · · · · · · ·	5.		
166 168 169 170 171 172 173 174	63 63 69 57	193 7 3 18 3 24 3 21 3 32 5 27	15	19 7 17 17 24 21 22 20		11	11 6				18 15 17 12	15500 14000 12500 12500 12500 10500	5 · 1 5 · 8 5 · 0 5 · 0 7 · 0 8 · 0 9 · 0	2	4	3 4. 1 5. 5 3.	1	
177 178 179 180	3.	16	10	16			:  :::	:::		:  :::	:		: :::	1.	3 9	5 3.	2	
12 2 3 4 5 11 16 29	185 7: 5: 3: 5: 1: 2:	70 34 35 19 13 15 15 15 15 15 15 15 15 15 15 15 15 15	3 1 1 1 1 1 1 1 1 1 1 1 1 1 1 1 1 1 1 1	69 34 19 12 12 5 25				1				1200 1550 1550 1500 1 1200	0 4.6	5 2 3 1 1 1 1 · · · · · · · · · · · · · · ·	1 9 8 7 9 7 1 7 7 7	7 3. 4 2. 1 3. 4 3.	796665	2
30 31 32 34 35 36 37 38	7: 58: 9: 6: 6: 5: 9:	5 2: 5 2: 5 2: 5 2: 7 2: 7 2: 7 3: 7 3: 7 3:	2 1 2 2 4 2 2 4 2 2 1	3 23 9 19 4 24 7 27 4 24 2 22 9 19 2 32							2 2 2 2 2	5 1150 1100 5 1450 1 1250 3 1250 2 1200 2 7 1150	0 4.9 0 4.9 0 6.2 0 5.0 0 5.0 0 4.1	2 2 0 7 1 1 2 2 2 2 2 3 3	2 2 2 2 1 7		6	

## Table 2.—CHARACTERISTICS OF HOUSING UNITS, BY BLOCKS: 1960—Con.

				All housi	ng units	by condi	tion and p	olumbing	<del></del>				Оссі	upied hou	sing units		udaya, New musika	
<b>D1_</b> _1				Sound	r	-	Deteri	orating			Ow	ner occupi			iter occup		·	
Blocks within census tracts	Total popu- lation	Total	Total	With all plumb- ing facil- ities	Lack- ing some or all facil- ities	Total	With all plumb- ing facil- ities	Lac some facil With flush toilet	king or all ities No flush toilet	Dilap- idated	Total	Average value (dollars)	Average number of rooms	Total	Average con- tract rent (dollars)	Average number of rooms	Occupied by non-white	or more per- sons per room
53 54 62 63 64 65 66 67 68	17 30 71 40 28 71 71 65 80 74	7 10 25 14 8 20 23 22 22	3 9 25 14 8 20 19 22 21	2 9 25 14 8 20 19 22 22 1	1	4	4	1	2	***	1 15 6 8 8 18 19 18	10500 10500 13000 12500 12500 12000 13500	**************************************	2 6 8 6 10 4 3	61 164 78 94	445 445 445 445 445 445 445 445 445 445	3	1 2 1
70 71 72 73 74 75 76 77	44 48 117 36 27 22 50 44 97 49	22 14 33 12 9 7 15 12 24 18	22 12 29 12 7 14 9 20 8	22 12 29 12 9 7 14 9 20	1	2 4  1 3 3	2 4  1 3 3	•••		1	2 11 30 97 6 12 10 18 9	2000 13000 12500 11500 13000 11500 11500 6000	6.13 5.17 4.50 4.55 4.75 4.57	19 2 3 3 2 1 3 2 6 9	79  98 50	3.1  4.2 3.2	***	1 2  1 1 2 9
80 81 82 83 84 85 86 87	165 35 96 48 44 63 74 42 22	37 8 25 12 17 16 23 12 8 5	13 8 20 8 17 15 23 12 7	13 8 20 8 17 15 23 12 7		17 5 4	10	3	4	7	21 19 8 16 15 17 8 7 5	5000 11000 12500 11500 12000 14000 13500	4.58 4.9 4.9 5.10 5.16 4.8	14 4 4 1 1 5 4	34	3.3  4.2	1	18 2 4 3 2 4 1
91 92 93 94 95 96 97 98 102	8 18 50 38 40 46 20 20 8	2 6 12 8 10 10 5 6	6 11 8 10 10 5 6	6 11 8 9 10 5 5	1	1	1			***	60 10 8 10 5 5	15000 17500 16500 15000 17500 16000 14500	5.3 5.9 5.9 5.0 5.0 5.0	1	*** *** *** *** *** ***		1	1 1 1 1 1 1 1 1 1 1 1 1 1 1 1 1 1 1 1 1
108 109 110 114 115 116 117 118 119	56 34 17 21 115 43 88 204 88	13 6 4 27 9 19 44 19	13 6 6 26 9 19 44 19	13 6 6 26 9 19 44 19		1	1	4 0	0 0 0 0 0 0 0 0 0 0 0 0 0 0 0 0 0 0	•••	9 5 3 19 8 14 31 14	12500 13000 ••• 9000 8000 8500 8500 9000	5.8 6.2 4.0 3.6 4.2 4.1 4.2 4.4	4 1 2 4 13 4 3	62	3.B 4.1	10 10 5 9 26 9	2 3 12 4 9 19 9
121 129 132 133 134	61 21 191 198 15	14 5 44 46 3	14 5 44 46	14 5 44 46	•••	• • •	•••	* • • • • • • • • • • • • • • • • • • •	•••	• • • • • • • • • • • • • • • • • • • •	13 4 35 36	6500 9000 9000	4.0 4.0 3.9	10	72 71	4•1 3•8	31 35	7 2 20 24
13 2 3 4 5 6 7 9	*5656 41 60 72 *77 92 139 63 130 89	1411 12 18 20 17 23 34 21 29	715 6 7 14 13 19 28 11	538 6 6 11 11 17 20 7	177 1 3 2 2 8 4	346 266 44 2953	181 15 5 1 2	47 1 2 2 2 5	118	350 4 5 ••• 4 1 24	748 7 11 11 9 7 13 10 12 8	6500 8500 7500 7500 8500 7500 8000 7000 9500 9500	4.4 3.9 5.0 4.8 5.7 4.3 3.8 4.7	609 5 6 8 6 16 19 10 17	050011116555 4475555	0855045044 505505050 505505050	326 3 11 12 5  2	576 4 6 6 9 17 7
11 12 13 14 15 16 17 18 19	*90 56 75 17 91 69 91 63 4	24 17 23 6 24 20 21 14 2	11 14 7 3 4 14 14	10 13 6 3 3 9 14	1 1 1 5 5	9 3 11 13 6 7 3	5 3 6 1 11 4 4 3	2 2	1 2	4 5 2 7 11	9 7 4 12 7 8 8	8500 9500 8000  6000 9000 7000 10500  7000	4.7 4.4 5.0 4.4 5.6 4.6 5.0	14 8 16 2 10 11 10 6	54 49 37 100 47 57 32	5.44 5.710 5.710 5.710 8.88	15 10 14 4 13 13 9	10 3 2 9 4 11 6
21 22 23 24 25 26 27 28 29	115 100 46 81 55 92 55 54 506 *274	25 25 17 19 16 20 25 14 122 72	11 ••• 8 10 4 8 4 59 48	7 8 10 4 8 4 37	22	4 5 8 7 2 10 5 2 30 18	4 4 5 6 2 10 3 2 11 5	1 2 1	1  2  15	10 20 6 4 4 6 12 8 33	11 11 8 9 11 6 7 6 75 28	6000 4500 7000 7000 7500 5500 6000 5500 6500	4.4 4.6 4.5 4.4 4.0 4.4 4.0 4.3	14 15 15 14 12 86 19	40 32 49 46 45 35	25.000000000000000000000000000000000000	3 2 4 16 11 18 15 5 10	12 10 3 10 3 8 9 4 60 33

#### Table 2.—CHARACTERISTICS OF HOUSING UNITS, BY BLOCKS: 1960—Con.

***************************************	<del></del>		**************************************	All housin	g units	by condit	ion and pl	umbing					Осси	pied hou	sing units			
		Ţ		Sound			Deterio	rating			Ow	ner occúpi	ed	Ren	ter occupi	ied		1.01
Blocks within census tracts	Total popu- lation	Total	Total	With all plumb-ing facil-ities	Lack- ing some or all facil- ities	Total	With all plumbing facilities	Lack some of facili With flush toilet	or all	Dilap- idated	Total	Average value (dollars)	Average number of rooms	Total	Average con- tract rent (dollars)	Aver- age num- ber of rooms	Occu- pied by non- white	or more per- sons per room
31 32 33 34 35 37 38 39	36 145 116 72 56 97 74 64 30	14 38 33 20 17 30 18 18 18	9 24 24 8 11 19 14 10 14 7	8 23 21 7 8 18 14 10 14	1 3 1 3 1	2 10 7 9 3 6	163	1 2 2	1	342535481	6 23 18 13 11 19 13 9	5500 6000 6500 6000 10000 7000 6500 6000 5000	3.7 4.7 4.4 4.8 5.2 4.8 4.1 4.0 4.2 4.8	8 13 13 6 6 9 5 9	46.13.48 55.48 44.0 •	3.5 3.1 2.8 3.0 3.7 3.4 3.2 3.3	10 18 10 15 8 10 2 7 5 2	3 12 9 5 4 7 10 9 4
41 42 43 45 46 47 48 49	5 32 70 45 138 27 406 236 26 38	2 7 15 10 33 6 90 54 8	55 36 31 36 55 36 7	365957755	1 1 2 1 28 19 2	32 17 12 2	2 6 1 3 3	1 4	2 1 2 3 3 29 17	12	5 8 8 17 5 57 29 4	5000 5500 5000 5500 5500 5000 5500		1 6 2 15 1 31 23 3	43 34 29 26	2.8	1 2 	3 17 4 39 30 1 3
51 52 53 54 55 56 57 58 59	63 82 97 23 43 95 58 111 45	13 17 18 6 8 23 13 21 10	13 14 14 5 4 21 12 10 6	8 10 8 1 13 8 7 3	5464384333	3 2 4 1 1 9 2	1 1 1 1 2 1	1	2 2 2 1 6 2 1	2 1 1 2 2 2 2	12 13 12 4 4 12 6 11 5	5000 6000 6000 6000 5500 4500	4 • 1 •	1 4 5 2 3 9 6 10 5	33	3.4	1 1 1 1 1 1 1 1 1 1 1 1 1 1 1 1 1 1 1 1	8 12 2 5 11 7 14 5
61 63 64	18 32 1	7 3	5	3	2	3	•••	• • •	3	1	3	•••	***	5			• • • •	
14 2 4 5 6 7 8	*5622 30 82 14 8 107 *85 *98 41 61	26 20	553  33 20 8	122 16 5	113  21 4 3	460 1 2 4 5 11	5	102	73	636 9 26 5 39 12 1	1 3 9 12	10000	5.4	820 9 22 4 38 28 12 19	48 42 30 35 42 35	3.4 3.2  2.3 1.5 2.6 1.8	14	3 12 1 1:: 12 11 8
11 13 14 15 17 18 20	**66 96 75 67 41 77 56 62 96	29 24 13 24 18 21 38	9 24 26 11 9 16 10 12 17	13 8 10 14	2 2 3	7 3 2 2 1 2 6 18	2 2 2 2 2 6	3 1   1 12 13	1	4 1 11 4 7 6 3 3	14 13 6 7 12 7 9	10000 8000 11500 11000 6000 7000 8500	4.4 3.8 4.4 4.8 4.7 4.4 5.0	25	42 47 40 29 29 23 27 40	3.1 2.7 2.6 3.2 3.1 1.6 2.9		7 6 3 5 5 5 10
22 23 24 25 26 27 28 29 30	306 61 16 78 53 64 46 71 184 232	19 5 21 21 32 21 24 52	2 4	4 7 15	2 2 2		3  8 15 13 25	18	1	60 16 5 21 19 6 2 1 8	9 3 9 3 5 8 12 27	7500 8000 6500 7500 7000	4.6 5.3 5.0 4.3 4.8	12 16 10 9	35 28 25 38 39 39 33 34	3.3 2.4 2.7 3.4 3.6 3.6 3.6 3.6	5 5 7 1 1 2 2 • • •	5 2 7 4 6 16 13
32 33 36 37 38 40	72 63 78 83 64 104 75 50 30	15 17 20 13 23 19 10	11 7 5 14 6 5	5 10 7 5 12 6 5	1 1 2 2	4	7 4 8 6 6 5 3	1	1	3 4 1 6	11 15 11 17 11 10	5500 5500 5500 5500 5000 5500	4.5 5.2 4.9 4.7 4.8 4.5 4.4 3.6	4	5	3.6	2	4 7 8 6 8 9 6 5
42 43 44 46 47 48 49 50	29 535 156 66 42 150 114 67 280 274	130 37 17 9 61 37 18	25 10 6 8 12 3	51 19 9 6 7 11 3	200 66 11 11 11 11 11 11 11 11 11 11 11 11	6 1 6 1 6 7 7 3 9 3 9	11 4 1 2 6 6 6	10 3 3 3 1 9	3	15 4 1 2 45 7 8 42	79 16 11 6 16 21 8	5000 5500 5000 5000 5000 5500 8000 8000	3.8 4.2 4.2 5.0 3.6 4.0 4.8 4.3	3: 1: 10: 5:	36 36 36 36 36 36 36 36 36 36 36 36 36 3	2 · · · · · · · · · · · · · · · · · · ·	8 8 • • • • • • • • • • • • • • • • • •	76 1 18 5 3 1 17 11 7 2 37 6 26
52 53	60 <b>7</b> 3			5 1		_	7 3		•••			6000			B 40			4 4

#### Table 2.—CHARACTERISTICS OF HOUSING UNITS, BY BLOCKS: 1960—Con.

				All housir	ng units l	by condit	ion and pl	umbing					Occu	pied hou	sing units		· · · · · · · · · · · · · · · · · · ·	
				Sound			Deterio	orating			Ow	ner occupi	ecl	Ren	ter occup	ied		1.01
Blocks within census tracts	Total popu- lation	Total	Total	With all plumbing facilities	Lack- ing some or all facil- ities	Total	With all plumb- ing facil- ities	Lack some facili With flush toilet	or all	Dilap- idated	Total	Average value (dollars)	Average number of rooms	Total	Average con- tract rent (dollars)	Average num- ber of rooms	Occu- pied by non- white	1.01 or more per- sons per room
54 55 56 57 58 60 63 64	44 69 119 63 100 86 83 94 54	11 14 31 18 30 17 21 19 12	21 14 10	19 12 10	2 2	1 1 5 2 7 1 9	11524	2	3	10 13 26 16 2 2 2 2 19 10	5 17 10 8 7 9 10 7 8	7000 7000 5500 7000 5500 5500 6000 6000	4.65 4.65 3.9 4.9 4.9 4.9 4.9 4.1 5.1	6 9 14 8 19 10 12 8 5	33 31	3.8 3.6 2.8 3.5 3.2 3.3 2.9 2.9 3.1	2444	4 8 11 4 8 11 10 10 6
15 3 4 5 6 9 10	*4298 **92 **112 62 **38 36 **75	1573 1 51 34 28 23 16 19 24	1367 45 30 26 22 16 11 24	1265 43 30 26 21 15 4	102 2	188 6 3 2 1	142	42	4 ••• ••• ••• •••	18	524 ••• 9 13 9 7 6 2 5	11000 14500 14500 14000 12500 26000	4.9 4.5 5.5 5.4 4.2 6.4	910 31 18 17 11 10 14	57 142 60 55 55 53	2.7 3.6 3.4 3.6 3.7	174	261 2 6 1 5
13 14 19 20 21 23 24 25	26 14 26 **49 60 71 15 63 69	12 15 17 29 25 30 8 28 34 24	12 15 17 29 23 24 6 21 27 23	12 15 17 28 22 24 5 21 24 22	1 1 1 3 1	26 2 5 7	6 2 3 7	2	**** *** *** *** ***	2	5 3 6 5 14 7 1 5 7	16000 30000 15000 17500		7 4 10 22 10 21 7 20 24	63 61 65 61 61 63	2.9 2.6 4.3 2.6 2.7 3.5	** <b>.</b> 6	1 5 3 2 2
27 28 30 31 32 33 34 35	59 **34 27 9 56 79 *72 63 73 68	34 14 17 3 23 40 27 23 42 37	34 14 17 23 38 16 22 36 33	30 14 17 23 32 16 18 33 29	4 3 4	2 11 1 4		· · · · · · · · · · · · · · · · · · ·	* * * * * * * * * * * * * * * * * * *	***	7 3 8 ••• 9 6 9 8 6	9500 16500	5.1 5.4 4.8 5.4 5.4 5.0	25 10 6 13 28 12 13 26 27	72 56 114 59 53 53	3.9 3.7 3.4 2.9 3.1 2.8 2.8	1	1
38 39 40 41 45 47 48 49	75 49 33 35 8 68 32 75 55	24 19 17 28 2 20 15 17 20	17 19 17 28 ••• 18 12 14 20 28	14	1 4  2 5	2 3		3	1	* * * * * * * * * * * * * * * * * * *	7 5 4 5 5 11 10	8000 8000 10500	5.4 3.0 3.8 3.6 5.6 5.0	16 12 13 15 16 6 6 8	50 63 63 54 42 55 47 55 55	3.4 2.9 2.9 3.7 2.8 4.0 3.9	1 1 1 1 1 1 1 1 1 1 1 1 1 1 1 1 1 1 1 1	
51 52 53 54 55 57 58 59	54 *107 106 77 32 121 104 *97 23	26 24 51 44 16 37 31 26 7	39 34 13 20 31 26	23 24 19 34 10 18 31 26 7	20	11 10 3 17	9 3 13	3 1	* * *		12 12 3 5 9 11 15	9000 11000 10500 11500 10000 12500	5.8 4.2 5.3 4.9 5.2 7.8	10	50 50 63 41 53 53 54 53 54 53 54 52	4.1 2.3 3.3 3.6 3.6 3.6 3.6 3.6 3.6	1 1 1 1 1 1 1 1 1 1 1 1 1 1 1 1 1 1 1 1	1
61 62 63 64 65 66 67 68 69	91 75 99 **32 51 78 63 95 56	29 21 25 5 14 18 21 25 20 20	21 25 5 12 16 18 21	25 4 12 15 18 20	1 1	1 1 2 3 4 2	1 2 3 3	1		• • •	15 11 2 7 4 10	7000 8500 7500 9000 8000 7000	4.9 5.5 4.6 5.7 5.2 4.5 4.4	14	5 4 5 5 7 48 9 59 50 50 50 50	7 3.5 3.6 3.6 3.7 3.7 3.7 3.7 3.7 3.7 4.7 2 4.0	7	
71 72 74 75 76 77 78 79 80	26 7 64 68 64 74 61 *105	19	7 15 18 16 14 14	15 15 16 14 12	3	4 3 5 8	1 6 3 4 3 5	1			10	7 6500 7 7500 6 6000 7 8500 7 10500 6 6500	4.0 4.7 4.6 4.2 5.0 4.9 5.0	1 1 1 2	1 40 1 40 1 40 4 50 9 50 1 5	6 3.4 0 3.6 6 3.3 6 4.6 9 3.1	1 1 2 2 2 2 2	2
82	68	22	15	14	1	6	5	•••	3	.   1	. 14	7000	4 • 3	1	7 4	0 2.	9	7
16 1 2	**82	35	35	35				4		•••			• • • •	3.		9 3.	2 .	1

#### Table 2.—CHARACTERISTICS OF HOUSING UNITS, BY BLOCKS: 1960—Con.

				All housin	g units l	oy condit	ion and pl	umbing	<del></del>				Occu	pied hou	sing units			
				Sound			Deterio	orating			Ow	ner occupie	:d	Ren	ter occup	ied		1.01
Blocks within census tracts	Total popu- lation	Total	Total	With all plumb- ing facil- ities	Lack- ing some or all facil- ities	Total	With all plumb- ing facil- ities	Lack some facili With flush toilet	or all	Dilap- idated	Total	Average value (dollars)	Average num- ber of rooms	Total	Average con- tract rent (dollars)	Average number of rooms	Occu- pied by non- white	or more per- sons per room
3 4 5 7 8 9 10	30 38 **53 **37 32 8 **21 *61 *61	24483458645 2458645	22 13 28 23 24 5 8 16 34	22 13 28 23 24 5 8 16 34		1	1	***	***		2 7 3 3 4 3 3 10 7	10500  9500 13500	5.3  4.5 5.4	18 6 25 20 15 2 5 6 22	83 68 89 69 89 76 76	1.7 3.8 3.5 3.4 3.0  3.4 4.5 3.0	1	8 1 
13 14 16 17 19 21 21 23 24	40 73 33 **34 26 32 11 **63 40 37	21 36 17 10 10 25 10 26 16 24	21 36 10 10 21 10 22 15 24	21 36 6 9 10 21 10 22 14 24	1	9	8	· · · · · · · · · · · · · · · · · · ·		4	11 6 2 2 4 1 1 6 5 7	12000 11000  18000	4.9 4.8  5.3 3.7	7 24 13 7 6 22 7 15	64 78 57 62 63 79 63 73 64 63	3.7 2.7 4.0 2.0 2.6 3.3 3.3	1 3 1 1 •••• 2 ••••	1 1 1 1 1 1 1 1 1 1 1 1 1 1 1 1 1 1 1 1
25 26 28 29 30 31 32 34 35	**59 16 46 51 29 24 39 **80 4	9 12 37 20 14 16 22 38 3	37 20 13 16 20 37	5 12 37 20 10 15 20 37	3 1	1	2			1	1 4 4 3 2 9 3	16000	5.4	9 10 27 14 11 11 11 34	59 70 88 67 64 71	3.1 2.8 3.6 3.6 3.4 3.0 2.9	1 1 1 1 1 1 1 1 1 1 1 1 1 1 1 1 1 1 1 1	111
36 37 38 39 41 42 43 45	8 67 52 61 34 49 13 **40 45 **15	3 35 28 25 17 20 4 12 24 8	35 25 24 17 20 12 24	35 24 24 17 20 12 23	1	3	3 1		•••		9 6 9 8 10 6 5	16500 13500 10500	5.6 5.5 5.2 5.8 5.7 5.3 4.8	23 19 14 5 10	71 67 67 79	3.6 3.9 4.0 3.0		1
46 47 48 50 51 53 54	43 **62 34 **69 53 27 33 45 29	14 22 11 25 25 13 18 20 16 43	20 11 25 25 13 16 20	14 20 11 25 25 13 15 20 16 42	1	2	2	•••	•••		9 6 6 6 12 2 7 2 5	15000 11500 10500 18000	6.2 5.5 6.3 5.5 4.9 7.1 7.2 4.1	5 15 5 16 12 9 17 11 31	75 75 75 75 75 75 84	3.6 3.6 3.5 3.5 3.6 3.6 3.6	3	2 41
56 57 58 59 60 62 63 64	75 54 11 21 54	17 29 24 40 22 5 6 25 14	27 23 40 22 5 1 20	21 5 1 20 12	1	1 1 5 5	1  5 5 2	•••		***	6	14000 12000 11500	5.5 5.5 5.0	14 4 19 13	72 72 73 82 82 84 84 85 74	3.6	5	
67 68 69 70 71 73 74	42 65 44 71 34 58 40 5	32 21 26 19 27 14	31 21 26 19 27 14	29 21 26 19 26 14	1			3		1	2 9 5 4	19000	5.8	15 17 13 21	7 8 7 8 8 8 8 8 8 8 8 8 8 8 8 8 8 8 8 8	2.1 3.1 3.1 3.1 3.1 3.1 3.1	5	1
17 3 4 5 6 7 8 9	*5549 34 38 50 44 43 45 45 39	2266 14 13 16 16 14 14 15	14 13 16 15 14 14 15	14 13 16 15 14 14		55	1				13 8 14 15 14 14 14	13500 15000 16500 15000 16500 16500 16500 16500	5.9 5.8 6.0 6.1 6.5 6.3 6.1		8.5	5 4.6	6	
12 13 14 15 16 17	21	16 8 18	16	16 8 18				• • •	• • •		12 6 15	21000 25000 23000	7.3 7.0 6.6		3 2 3 1 1			: ::

## Table 2.—CHARACTERISTICS OF HOUSING UNITS, BY BLOCKS: 1960—Con.

				All housi	ng units	by condi	tion and p	olumbing					Occ	upied hou	sing units			Piga menera ayan a
Blocks	_ ,			Sound			Deter	iorating			Ov	vner occupí	ed	Rer	iter occup	ied	······································	Γ
within census tracts	Total popu- lation	Total	Total	With all plumb- ing facil- ities	Lack- ing some or all facil- ities	Total	With all plumb- ing facil- ities	some	king or all lities No flush toilet	Dilap- idated	Total	Average value (dollars)	Average number of rooms	Total	Average con- tract rent (dollars)	Average number of rooms	Occu- pied by non- white	1,01 or more per- sons per room
19 20 21 23 24 26 27 28	37 28 43 78 53 54 44 52 62 39	12 15 13 23 21 20 19 19 18	12 15 13 23 21 20 19 19 18 12	12 15 13 23 21 20 19 19 18				•••	•••		12 11 18 17 19 13 18	20000 16500 15000 14000 14000 12500 17000 15500	7.5.98 5.66 5.65 5.66 5.7 6.4	22 5 2 1 4 1 1 3	94	5.4		
31 32 34 35 36 37 38 40	57 16 39 30 15 37 3 9 33 45	20 4 12 12 4 16 2 4 12 20	20 12 12 16  12 20	20 12 12 16  16 							17 8 9 10	13500 16000 14500 13000 12500 14000	5.6 5.4 5.7 5.5 5.5 5.5	3 2 5 1	95	4.6		
42 45 46 47 48 49 52 53	14 21 12 10 9 29 57 49 107 58	8 10 6 4 5 12 23 20 60 29	8 9 6 12 22 20 59 27	8 9 6 12 21 20 59 27	1	1	1				5 6 2 · · · · · · · · · · · · · · · · · ·	15500 19500 18500 15500 15000 13000	5.0 · · · · · · · · · · · · · · · · · · ·	2 2 4 4 5 1 6 1 2 6 1 2 1 2 1 2 1 2 1 2 1 2 1 2 1	84 65 68 70	4.2 2.8 3.6 5.0	1	• •
55 56 57 58 59 61 62 63	37 19 41 53 78 97 55 63 99	17 10 23 28 33 38 14 26 41	16 6 21 28 33 38 13 23 35 39	16 6 21 28 33 37 13 23 35 35	1	1 4 2 3 6 4	1 4 2	0 0 0 0 0 0			11 55 20 16 23 7 18 9	15000 14500 16500 12500 11500 14000 16500 13500	6.2 5.2 5.9 5.3 6.0 4.8 5.1	5 17 24 15 13 11 17 21	77 55 66 69 73 77 65 74	2.8 3.6 3.7 2.9 3.6 3.8 4.2 4.2 3.0 3.1	· · · · · · · · · · · · · · · · · · ·	• •
65 66 67 68 70 71 72 73	79 109 82 89 61 68 52 60 51	43 49 43 25 25 27 24 28	40 47 41 43 25 25 27 24 24	40 47 38 43 25 25 26 24 24	3	3 2 1	3 2 1		* • • • • • • • • • • • • • • • • • • •	1	11 15 18 16 17 19 19 17 15	11500 9000 11000 13500 13000 14500 14500 14500 17500	4.5 4.5 4.5 5.7 6.6 5.8 5.8	29 32 23 25 55 57 54	76 69 69 66 92 ••• 82 79 82	3.0 3.2 2.8 3.0 4.6 3.4 3.8 3.0 4.4	1	• • •
75 76 77 78 80 81 82 83	**44 58 53 59 54 56 72 67 76	18 17 19 24 20 21 23 27 30 21	18 17 19 24 20 21 23 27 30	18 17 19 24 20 21 23 27 30 21							12 12 17 19 19 18 23 20 23	17000 15500 16000 13000 17000 12000 18000 15000 14500	4682996889 5555545555	6 5 1 5 3 7 6 2	73 108 110  81 73	4.0 5.8 5.8  5.3 3.3	1	
85 86 87 88 90 91 92 93	70 72 66 79 56 77 71 79 79	28 28 24 33 24 33 31 31 37 35	28 24 33 24 32 31 31 35	28 28 24 33 24 32 31 31 35		1	1	•••	***		21 22 20 19 20 16 13 11 12	16000 16500 15000 12500 12500 12000 12000 12000 12000 11000	7367266509 56555544509	7 6 4 13 18 19 23	75 76  74  77 78 86 75	2.3 3.3 3.5 3.5 3.5 3.8 4.3 3.7	1	
95 96 97 98 100 101 102 103	70 85 99 81 98 102 88 69 51 87	37 45 37 31 40 42 35 36 27 38	36 41 37 31 40 35 30 34 27 38	35 41 37 31 40 35 30 34 27 38	1	652	6 5 2			1	14 15 19 20 13 10 13 11	9000 10000 11000 9500 14000 15000 11000 11500 10500	4.4 4.8 4.4 5.4 4.9 5.0 7.0 5.4	19 24 15 10 27 26 19 22 15	83 72 77 76 69 71 73 77 71 66	4.1 3.3 3.5 3.6 3.6 3.6 3.6 3.6	2 2 3	1 4 3 5 5 1 1
105 106 107	93 88 49	43 36 25	43 36 24	43 35 24	1	:::	:::		• • • •	• • • •	16 13 11	11500 12500 7000	4.3 4.4 3.6	25 22 11	68 80 96	3.5 4.2 3.5	1	
2	**1304 40	78 12	77 12	77 12		1	1			:::	43 11	23000	6.6	34	69	3.0	7	7

#### Table 2.—CHARACTERISTICS OF HOUSING UNITS, BY BLOCKS: 1960—Con.

	<del></del>			All housir	ng units	by condit	ion and p	lumbing					Occi	pied hou	sing units			
F	Í			Sound			Deteri	orating			Ov	ner occupi			ter occup	ied		1.0:
Blocks within census tracts	Total popu- lation	Total	Total	With all plumb- ing facil- ities	Lack- ing some or all facil- ities	Total	With all plumb- ing facil- ities	Lack some facil With flush toilet	or all	Dilap- idated	Total	Average value (dollars)	Average number of rooms	Total	Average con- tract rent (dollars)	Average number of rooms	Occu- pied by non- white	1.01 or more per- sons per room
3 4 5 7 8	49 **1070 **27 17 **39 **62	14 28 5 5 4	14 28 5 5	14 28 5 5	* 1 *	* * * * * * * * * * * * * * * * * * *		***	* • • • • • • • • • • • • • • • • • • •	***	13 1 5 5	26000 22000 27000 18000	6.8 6.0 7.0	26 ••• ••• 5	69	3.1	7 ••• ••• •••	116
19 2 3 7 8 9 10 11	**1251 **56 **48 50 59 **80 **94 *66 **66	465 6 20 18 20 28 21 19	460 6 20 18 25 19 27 21	457 6 20 18 25 19 27 21	3	1	1		* * * * * * * * * * * * * * * * * * *	1	271 19 18 22 13 14 16	24000 36000 32000 31000 34000 25000 23000 22000	6.8 7.5 7.8 7.8 7.8 7.8 7.6	163 6 1 1 1 6 12 3	81 ••• ••• 79 91	3.7 3.0  3.3 3.8	1	6 *** *** *** *** *** ***
13 14 15 16 19 20 21 24	44 35 13 74 54 28 14 56 73	17 16 8 45 21 11 5 31 35 52	17 16 7 43 21 11 5 31 35 52	17 16 7 43 21 11 5 31 35 52		* * * * * * * * * * * * * * * * * * *				1 2	16 14 5 7 8 10 5 11 19 20	20000 18500 28000 26000 24000 22000 23000 19500 16000	6.8 6.6 6.0 7.3 6.9 5.4 5.5 7.0	13 33 13 1 17 15 25	79 93  86 78 71	3.5 4.1 3.4 3.9 3.6	1	100
25 26	**118 **55	47 20	47 20	44 20	3	• • •	•••	• • •	•••	•••	28 8	18000 18500	6•4 5•9	15 11	80 70	3.5 3.3	:::	3
20	*3383 5 155 *192 63 155 171 89 46	897 44 59 18 38 40 26 9	457 24 33 17 21 32 20 9	314 18 16 8 21 13	143 6 17 9 13 11 7 5	203 18 22 1 14 5	75	31 2 4	97 15 12 1 13 5 4	237	421 24 25 7 17 25 10 7	7500 5000 6000 5500 4000 6500 4000	4.00	429 15 29 11 18 14 12	32 28 33 22 28 38 37	2.9 3.2 3.1 2.9 2.8 2.9 2.7	55	20 14
11 12 13 14 15 17 18 19	137 140 71 272 150 31 314 **59 386 25	35 57 15 66 37 80 9 112 7	25 22 7 38 20 47 8 65 2	15 15 21 18 18 28 55 2	10 7 2 17 2 19	9 8 7 18 13 2 21 1 28 3	2 3 9 7 2 8	1 5 4 6 1 2	9 5 4 4 2 2	1 27 1 10 4 4 12	19 12 8 32 21 3 42 4 60 5	4500 9000 8500 6000 6500	4.2 4.3 4.4 3.8 4.4 3.5 4.2 3.2	16 32 7 32 14 4 4 34 5 48 2	33 28 34 32 40 27	3.1 2.6 3.3 3.3 2.9 2.7 4.6 2.8		
22 23 24 25 26 27 28 29 31	*120 66 76 48 56 62 126 **130	27 16 20 10 18 24 33 26 5	15 20 10 16	14 15 10 15 1	1 5	9125	9  1  5 2 1	***  ***  ***  ***  ***  ***  ***  ***  ***  ***  ***  ***  **		18  24 27 24 3	12 7 11 4 7 5 19 8 4	10500 11000 13000 16500	5.0 6.0 4.4 4.1 4.2 4.3 3.6	15 9 6 10 18 14 18	33 38 30 31 42	3.9 2.9 3.4 2.8 3.3 2.1 2.9 3.0	5 ••• 2 3	12 14
34••• 35••• 36•••	**5 32 *87	12 24	•••	•••	:::	*** 1 1	1 1		***	11 23	4 · · ·	9500	5.6	8 15		3.3 2.7	5 16	
21 2 3 5 8 9 10 11 12	*3785 31 34 16 13 13 29 6	1729 9. 20. 4 4 5. 13. 3	1303 3 5  5 6	1095 2 5 5 6 6 8	208	333 2 1	226	95	12 2	93	405 2 2 3 3	16500	5.7	1186 8 15  3 7	54 36 23 54	2.7 2.9 2.3	80	153
13 14 15 18 19 20 21 22 23	63 62 4498 79 61 455 556 68 7.	32 28 26 26 24 21 17 35	32 16 24 16 22 23 18 9 10 18	31 15 21 16 19 23 18 9 10 18	3	92 94 ••• 5 4 7 18	7 18			1 1 2	9 3 6 4 12 8 5 12 13 11 15	11500 11000 11500 8000 13500 12000 12500 17000 14000	5 · 8	19 19 17 22 12 15 17 3 18	53 55 59 60 61	3.3 3.5 3.6 3.5 3.4	1	

## Table 2.—CHARACTERISTICS OF HOUSING UNITS, BY BLOCKS: 1960—Con.

				All housi	ng units	by condi	tion and p	lumbing		Control of the contro	<del></del>		Occi	pied hou	sing units	-70-7 a. day		
Blocks				Sound			Deteri	orating			Ov	ner occupi			ter occup			
within census tracts	Total popu- lation	Total	Total	With all plumb- ing facil- ities	Lack- ing some or all facil- ities	Total	With all plumb- ing facil- ities	Lac some facil With flush toilet		Dilnp- idated	Total	Average value (dollars)	Average number of rooms	Total	Average con- tract rent (dollars)	Average number of rooms	Occu- pied by non- white	l.01- or more per- sons per room
25 26 27 28 30 31 32 33	49 40 47 50 26 **74 47 67 55 23	14 15 11 26 9 23 19 25 18	13 10 15 4 11 11 15 7	13 10 14 4 11 15 7	1	12113 1259 8	12 12 12 12 5 9 8	2		2 3 1 3	11 79 11 6 7 11 10 7	17000 17000 16000 14000 18000 15000 17000 17000	7.5 7.1 7.1 7.5 6.5 6.6 6.6	3 7 2 12 15 7 15 10	78 54 70 68 65 52	-1-8-5555 -4-2-55555		1 1 2 2 2 1 4 2
36 37 39 40 41 42 43 44	26 **68 26 27 43 **78 34 6 24	10 31 15 12 12 22 26 5	9 28 2  8 12 21 3 7	9 28 2  8 11 21 3 7	1	13 13 12 4 7 5 2	13 13 3 4 7 12	9		3	054.504.65	21000 22000 18500 13500	6825	450 101 17 12 18 18 14	63 46 48 69 57 58	-855496 	23	1 2 4
46 47 48 50 52 57 59	13 53 9 7 63 12 34 **24 28 4	4 25 6 5 43 5 37 4 12	23 6 5 43 4 27	23 6 5 23 4	20	10	1		10	1	92 37 11 1	12500	4.7	16 3 1 30 4 29	51 46 49	3.5 2.2 1.0	25	2
61 63 70 71 72 73 74 75	**30 7 3 14 29 1 **12 **75 50 49	35 32 1 4 29 35 32	5 32 32 28 35 27	1 5 18  28 9 27	14	1		1		1	1 1 1 1 8	29000	4.5	24 24 27 27 24	47 47 65 39 62	1.2 1.1 1.1 1.6 2.4	13	2
78.,. 79 82 83 85 86 88 90	43 5 28 37 41 25 36 3 8 56	26 4 18 21 19 14 24 1 8 55	26 18 21 19 14 24  8 55	26 18 21 11 12 22	8 2 2			1 0 1 1 0 0 1 0 0			6 3 8 10 2 1	31000 14000 14000	5.3	18 14 12 8 12 19	65 66 68 61 63 127	3.7 3.2 3.6 3.0 3.6 3.7	**** **** **** **** ****	1 ••• ••• 1 ••• •••
96 97 199 101 102 103 105 106	18 10 43 24 38 55 56 28 42 30	15 8 35 20 10 26 41 26 15	4 8 3 20 8 19 4 26 10	4 3 1 1 8 19 ••• 1 10	5 2 19 4 25	23 1 6 15	2	11 21  15		9	2 1 2 3 2 5	30000	5.2	15 8 33 19 7 19 41 26 13 8	36 76 47 51 52 43 41 26 52 61	1+1 1+8 1+3 1+3 3+0 3+7 1+1 1+0 2+9 3+6	5 2 2 8 5 2 1	2 ••• 4 2 8 1 5
108 109 110 111 112 113 115 115	**114 23 61 75 116 **67 34 63 82 16	27 17 35 24 48 30 20 23 28	26 17 35 24 15 21 14 17 24	13 13 35 24 15 21 14 17 24	13	33 9 5 6 4	1 18 5 4 2	15 4 1 4		1	586956687	11500 18000 13500 18000	5.6 6.2 5.2 5.2 5.4 5.4 6.1 5.0	18 7 23 13 43 21 12 14 20	46 54 57 58 50 53 50 53	3.0 2.9 3.0 4.3 2.8 2.8 2.7 2.8 3.4	1 2 2	1 2 11 2 2 4
118 119 120 121 122 123 124	27 *96 12 23 4 27	10 32 5 7 1 20 35	2 21 4 5 20 27	20 4 5 20 23	1	8 9 1 1 	1 9 1 1 1	7	•••	1	1 6 3 4	10500	5.0	8 26 2 3 17 24	41 48  55 49	2.9 2.7  2.9 2.9	1	3 7 1
22 2 3 4 5 6 7 8	*3386 *132 78 20 60 **58 73 42 35	1428 74 43 6 27 23 26 16	1408 73 42 6 21 21 26 16 12	1389 64 42 6 21 21 26 16 12	19	13	10 1 1 1	1	1	7	583 9 10 6 10 3 18 7	23000 18000 20000 42000 37000 18500 11500	6.0 5.6 6.6 9.0 6.4 5.8 4.9 4.7	734 57 31 15 19 6	75 61 73 *** 71 70 89 81	3.4 2.8 3.5 2.4 3.5 4.2	11	103

## Table 2.—CHARACTERISTICS OF HOUSING UNITS, BY BLOCKS: 1960—Con.

1				All housir	ng units	by condit	on and p	umbing			<del></del>	<del>nago za sasana</del> nda.	Occu	pied hou	sing units			
				Sound			Deterio	orating			Ow	ner occupi	ed	Ren	ter occupi	ied		1.01
Blocks within census tracts	Total popu- lation	Total	Total	With all plumb- ing facil- ities	Lack- ing some or all facil- ities	Total	With all plumbing facilities	Lack some of facili With flush toilet	or all	Dilap- idated	Total	Average value (dollars)	Average num- ber of rooms	Total	Average con- tract rent (dollars)	Average number of rooms	Occu- pied by non- white	or more per- sons per room
9 10 11 12 13 16 17 18	**38 81 7 31 16 19 29 23 68	11 25 4 10 4 10 10 24 5	25 10 10 10 10 24 5	9 25 10 10 10 10 24		2	2			•••	5 25 10 9 7 10 24 4	35000 42000 29000 23000 36000 33000	4.8 7.0 8.5 8.4 7.0 7.6 7.5	3		3.2	***	000 000 000 000 000 000 000 000 000
20 23 24 25 26 27 28 29 30	36 50 26 60 37 25 32 41 37	15 17 9 21 13 12 21 25 12	15 17 9 21 13 12 21 25 12	15 17 9 21 13 12 21 25 12					•••		12 16 8 19 12 8 2 4 9	18000	6.5 6.5 6.7 7.3 5.9 4.5	1 1 2 1 3 18 17 3	70 78 78	3.3		***
32 33 34 35 36 38 39 40	88 34 38 34 24 61 56 59 47		60 26 21 20 15 31 24 26 27	60 26 20 20 15 31 24 26 27 29	• • •	• • • • • • • • • • • • • • • • • • • •		•••			3 4 4 7 6 7 8 11	17500 16000 12000 9500 18000	5.0 5.2	52 19 16 11 7 23 16 10 12	80 67 72 67 69 60 83 62	3.9 3.6 3.6		2 3 4 1 1
42 43 44 45 46 47 49 50	44 74 82 58 22 37 28 74 45 56	42 31 11 18 26 35	22 42 42 31 11 18 26 35 21 20	11 18 24 35	2			•••			6 2 5 7 6 5 7 10 6	20000 14500 14000 28000 29000	5.3 5.2 4.7 7.2 6.3	14 27 35 22 4 11 12 25 12	82 76 79 87 74 83	3.7 3.2 3.3 3.8 2.9 3.4 3.8		2
52 53 55 56 61 62 64	52 49 69 29 17 47 78 42 68 79	18 20 10 6 23 49 18 20	18	18 20 10 6 23 46 17	1	2	•••	1	0 0 0 0 0 0 0 0 0 0 0 0 0 0 0 0 0 0 0	2		28000 25000 29000 22000	6.6 6.2 6.6 5.8 4.3	10 10 10 10 10 10 10 10 10 10 10 10 10 1	65 7 7 8 7 1 1 26	3 3 1 3 2 5 3 5 3 5 5 3 5 5 5 5 5 5 5 5 5 5 5		1
65 66 67 68 70 71 72 76	78 42 81 61 88 77 61 8	13 25 18 20 15 18 3	13 25 18 20 15 17	12 25 18 20 15		1	1	•••	0 0 0		10	10500	5.7 4.9 4.3 4.7	10	5 50 7 50 5 51 7 51 7 51	7 3.5 3.6 3.6 3.6 3.6 3.6 3.6 3.6	2	2 1
78 79	107					_			•									
23 4 5 7 9 10	663 15 37 34 15 35 88 35 56	12 12 6 13 28 12 14	10 10 10 10 10	2 10 11 12 12 12 12 12 12 12 12 12 12 12 12		11					2:	2 13500 1 1000	2 · 6 · · · · · · · · · · · · · · · · ·	1	7 7 5 6	1 2 1 2 1 3 3 3 3 3 3 3 3 3 3 3 3 3 3 3	7 3 6 7 3 4 4	111111111111111111111111111111111111111
13 14 15 16 23 24 25 27	10 13 5 10 11 2 156 45	5 5 1 2 1 1 1 1 3 4	1		8	1 1		5 1		7 1	2 2	7. 600 2000	0 4.8		7 2	0 2		10 10 10 10 10 10 10 10 10 10 10 10 10 1
24	7624 46					B 19									9 6	7 3.	4	28 45

#### Table 2.—CHARACTERISTICS OF HOUSING UNITS, BY BLOCKS: 1960—Con.

				All housin	ng units	by condit	ion and p	lumbing		40 <b>-7</b> 42-7-4-8-8	*************		Occ	upied hou	sing units	<b>4</b>	<del></del>	
Blocks				Sound			Deteri	orating			O۷	ner occupi	ed	Ren	ter occup	ied		101
within census tracts	Total popu- lation	Total	Total	With all plumb- ing facil- ities	Lack- ing some or all facil- ities	Total	With all plumb- ing facil- ities	Lac some facil With flush toilet	or all	Dilap- idated	Total	Average value (dollars)	Average number of rooms	Total	Average con- tract rent (dollars)	Average number of rooms	Occu- pied by non- white	1.01 or more per- sons per room
6 7 8 9 10 12 17 18	231 18 202 131 78 19 4 48 73	67 46 31 16 4 1 15 17 38	67 41 29 16  11 17 38	67 41 29 16  9 17 38	2	52	5 2	•••			55 40 27 16  11 17 34	8500 8500 8500 8000 13500 14000	5.09634.55.4	6 3	88	5.0	1	10 8 7 6
20 21 22 23 27 28 30 31	13 27 2 131 53 122 69 62 125 20	5 6 1 43 17 28 16 17 30	5 6 38 17 28 16 17 29	5 6 36 17 28 16 17 29	2	5	4	1			20 15 27 15 13 21	9500 27000 13000 13000 8500	7.3 5.1 5.7 5.0 5.1 4.4	16 1 1 1 2 9	64	2.6	2	1 9 2 7 4 6
33 36 42 43 45 46 48 49	6 15 20 24 213 50 84 64 71	1 3 6 46 13 20 15	6 45 9 20 15	45 6 20 15	····	3	1	•••	3		38 8 15 13	11500 6500 15500 11500 8500	4.9 4.4 5.3 4.7	2 8 5 2 2	74	4.1 2.6 4.0		1 14 3 4 5
52 53 54 55 57 58 60 61	22 86 42 14 63 44 104 82 78	6 20 12 2 10 19 12 33 19	6 20 10 8 13 6 20 18	6 19 10  8 13 6 16 18	1	2 2 6 6 9 1	2 6 6 9	* * * * * * * * * * * * * * * * * * *	•••	4	5 16 9 15 9 21 14	10000 9000 8500 7500 8000 8000 8500 8500	4.8 4.8 4.2 4.0 4.4 3.8 4.4 4.8 4.7	1 4 1 2 3 11 5 3	56 53	3.4	1 2	152 34 58 86
63 64 65 66 70 71 72 73	73 91 96 46 63 27 45 48 12	17 23 21 15 17 4 7 11 10 2	17 23 21 15 17  6 9	17 23 21 15 17 4 8	2	2	2	****		1	11 11 15 11 12 6 9	12000 9500 12500 10000 10500 7500 12000	5.1 4.7 5.0 4.5 4.8 4.0 4.8 5.4	5	65 64 58	4.0 3.6 4.3 3.6	1	3 7 7 1 4  2 3 4
75 76 77 80 81 83 84	203 57 11 33 89 91 58 52 78 137	44 15 4 11 25 20 12 25 34	38 15 11 24 23 19 11 25 34	36 14 11 24 23 19 11 25 34	2	1211	3  1 2 1	1	1	1	31 12 8 17 18 16 11 14 31	8000 8000 15500 10000 9500 10500 11000 11500	4.5 4.9 5.9 5.0 4.3 5.4 5.4	11 2  8 6 3 1 8 3	61	4.2 4.9 3.2	1	18 4 ••• 2 3 7 2 2 2 2
86 87 88 90 91 93 94 95	127 101 106 78 59 25 35 27 62	27 27 27 20 17 8 7 6	22 25 23 14 17 5 6 12	22 25 23 14 17 5 6		5246.52.5	5 2 4 6  3 2	1	1		22 17 21 16 11 2 7 4	11000 11000 12000 10500 11000	4.9 5.1 5.1 4.9 4.5 4.1	4 10 3 4 6 6	78	4.1 4.8 4.3	1	12 3 7 4 1 1 4 3 8
97 98 99 100 101 102 103 104 105	16 75 37 48 54 65 48 29 52 39	542 120 190 239 1982 9	4 20 12 14 19 21 16 5 21	20 12 14 19 21 16 5 21		14 ••• 11 11 20 13	1 4 ••• 1 1 1 2 1 3			5	3 12 10 8 11 10 6 5 11 8	11500 12500 9000 10000 13000 12000 13500 5500	4.5 4.8 4.5 4.8 4.8 4.8 3.7 4.3 8	2 10 2 11 8 12 11 2 11	62 66 68 65 69	3.5 3.5 3.5 3.4 2.2 2.2	2	182124634
107 108 109 110 111 112	37 106 62 361 176 63	11 36 16 133 60 16	10 34 10 96 45 12	10 32 10 93 44 12	3 1	1 2 4 18 7 4	1 4 11 6 4	1	7	2 19 8	7 19 12 87 25 9	11500 9000 9000 9500 7500 10000	5.3 4.0 4.7 3.4 4.0 5.1	3 12 4 39 29 7	50 56 67 61	2.8 2.3 3.1 3.7	2 2	10 5 27 18 6

#### Table 2.—CHARACTERISTICS OF HOUSING UNITS, BY BLOCKS: 1960—Con.

				All housir	ng units	by <b>co</b> ndit	ion and p	umbing					Occu	pied hou	sing units			Polanda
	l			Sound			Deterio	orating			Ow	ner occupi	ed	Ren	ter occup	ied		
Blocks within census tracts	Total popu- lation	Total	Total	With all plumb- ing facil- ities	Lack- ing some or all facil- ities	Total	With all plumb- ing facil- ities	Lack some facil: With flush toilet	or all	Dilap- idated	Total	Average value (dollars)	Average number of rooms	Total	Average con- tract rent (dollars)	Average number of rooms	Occupied by non-, white	i.01 or more per- sons per toom
115 116 117 118 129 120 124 125 126	65 7 42 7 69 105 87 28 61 29	22 3 15 29 27 6 15	14 12 18 39 25 4	14 12 18 39 24 4	1	2 2 3 3	8 1  1  2 2 3		•••	2	12  8 12 11 12 6 9	11500 6000 11000 7000 10000 6000	4.7 4.1 4.9 3.5 4.8 3.9	7 5 7 25 10	86  63 84 87  57	3.0 2.4 3.3 2.2 3.7 3.7 3.0	2	5 14 1.3 14 82 73
127 128 129 131 131 132 134 141	3 12 21 17 20 10 10 2 7	12568231221	5 2 2	5 2 2		4 6	4 6		•••	***	3 2 3			2 3 5	**************************************	3.6	· · · · · · · · · · · · · · · · · · ·	1
152 153 154 155 156 164 165	63 120 128 55 66 2 68 70 32 2	16 32 32 11 22 1 21 20 8	16 32 32 11 22 20 15 6	16 32 32 11 22 20 15 6		15 N	152		•••	***	16 30 31 10 16 15 14 7	11500 11000 11000 11000 11000 11000 9000 8500 9000	5.1 5.0 5.0 5.0 5.3 4.7 4.6 5.3	1  4 3		•••		24651
168 169, 170 177 178 180 181 182	30 13 4 198 28 89 26 32 1 6	11 5 1 47 6 23 7 9	10 36 6 23 2	10 36 6 23 2		8	5	2	1	3	7 4 43 6 23 3 9		4.0 4.7 5.0 5.0	4		•••	2	14 2 1 3
184 185	6 2	2 1	***	:::	:::	:::	:::	•••	•••	•••	:::	•••	***	:::	***		:::	***
25 3 4 5 6 7 8 9	*4528 129 194 225 85 432 64 198 84 76	1192 42 61 63 17 104 13 46 15	866 39 51 41 9 84 13 45 15	809 39 49 41 9 80 13 45 15	57	306 3 9 22 7 19	3 2 21 7	12	159	1 1 1	843 26 41 46 14 82 13 34 15	13500 13000 13500 11000	4.5 6.0 5.3 3.9 4.5 4.9 5.1 4.9 4.8	301 14 18 13 2 21	66 48 64	3.5 2.7 3.5 3.2	1 1 3	11 26 8 37 3
11 12 13 14 15 17 18 20 22	110 58 201 682 138 38 62 63 220	29 14 46 168 37 10 21 16 50	21 9 23	6 13 36 32 5 21 9	11 11 6	16 7 30 115 5 5 7 26	2 6 41 5 3  2	1	111 524 70 11	1 6	9 35 106 24 4 15	8000 7000 6500 11500 12500 7500	4.3 4.3 4.5 5.3 3.8 4.4	13 5 10 47 10 5 5 9	23 29 65 53	3.6 2.6 2.7 4.1 3.2 3.6 4.1 3.0	1	6 23 67 9 5
23 24 25 26 27 28 29 30 31	114 182 85 *421 109 48 35 132 263	29 42 36 122 36 14 8 43 76	35 105 35 14 6 43 75	18 35 105 35 14 5 43 72	15	1 16 1 1	10011	2	4	1	22 29 82 21 12 4 37	6500 11500 12000 12500 13000 14500	5.9 5.0 5.2 5.3 3.7 3.6	14 2 4 4	46 44 55	2.6 3.6 3.2 3.9		25 1 21 4 1 5 10 28
26 2 3 4 5 8 9	*2415 98 5 53 36 94 49 213 168 239	770 26 2 24 11 23 24 52 50	19 1 5 ••• 21 13	18 1 5 20	1	224 7 10 3 6 22 16	2 10 2 6 19	43	1	18 9 21	16 3 6 10 7 40 24	5500 9000 8000	5.7  3.7 4.3 3.6 4.7 4.5	11 11 22	42 68 30 69 43	2.9		6 4 3 11 4 14 15
11	119 128	53 33				•••		:::			49 14		3.2 3.6					

#### Table 2.—CHARACTERISTICS OF HOUSING UNITS, BY BLOCKS: 1960—Con.

	_:			All housin	g units	by condit	ion and pl	lumbing					Occu	pied hou	sing units			and the second second
p	]			Sound			Deterio	orating			Ow	ner occupie	d	Ren	iter occup	ied	•	1.01
Blocks within census tracts	Total popu- lation	Total	Total	With all plumb- ing facil- ities	Lack- ing some or all facil- ities	Total	With all plumbing facilities	Lack some facili With flush toilet	or all	Dilap- idated	Total	Average value (dollars)	Average number of rooms	Total	Average con- tract rent (dollars)	Average number of rooms	Occu- pied by non- white	or more per- sons per room
13 14 16 17 18 19 21 21	25 21 **15 133 65 69 46 20 49 219	10 13 49 16 26 18 9 16	2 39 11 18 16 6 16 43	35 7 17 16 6 16 43	1 4	4 9 5 8 2 3	4 62 12 5	2 3 7	1	11	4 6 22 6 10 7 6 14 40	13000 15500 14500 15500 17500	5.0 5.4 5.0 5.4 5.1 5.0 6.2 5.1	3 6 24 10 15 10 2 2	50 52	3.7 3.66 2.8 2.9 3.4	· · · · · · · · · · · · · · · · · · ·	2 1 7 7 6 2 1
24 25 26 29 30 31	170 21 7 41 23 20 215 54	41 6 2 30 12 6 79 20	17 15 5 4 28	17 15 5 4 27	1	21 2 14 7 1 39	19 14 7 1 25	13	2 1  1 3	3 4 1 1 12	21 2 8 4 3 28	8500 8500 11000	4.4 4.1 4.2 4.8	19 4 16 8 3 47	60 57	3.9 2.9 3.8 2.7 2.5	10	14 3  3 19 6
27 2 3 4 5 6 7 8	*4779 57 48 30 74 58 67 93	1641 26 17 11 27 21 23 20 28	12	1199 23 12 9 21 19 14 15 9	48 1 2 ••• 4 •• 2 1 3	355 2 3 2 2 2 7 4 7 7	2 4 6	34 1 2	34  5	39	794 14 12 8 18 12 10 10	11500 12500 8000 8000 8000 9500 7000	5.0 4.9 5.1 5.0 4.7 5.3 4.7 4.7 5.2	689 7 4 3 6 7 10 10	57 48 66 55 90 29	4.3 3.2 3.4 2.8	60  1 3 1 5	269 1 1 1 4 3 6 7 9 5
10 11 12 13 14 15 16 17	*507 *171 78 220 58 46 55 55 40 8	146 50 26 56 19 14 19 21 18	64 14 8 26 15 10 19 21	64 12 8 26 15 9 17 21 18	1 2	77 36 17 28 4 4	54 30 16	5 1 1 1 	18 5	5 1 2	78   26   13	8500 7000 11000 8000 7000 7500 9500 10000 8000	4.6 4.6 5.2 5.1 4.3 5.1 4.4 4.7	57 18 11 26 7 1	50 50 52 43 6 59 7 43 7 59	3.3 3.5 2.9 3.3  3.8 4.2	4	36 14 5 16 4 2 2 4
20 21 22 24 25 26 27 28	43 75 115 146 35 191 42 **29	16 27 35 57 14 62 10 5	33 11 10 4	9 33 11 9 4	8	4 4 5 5 26 1	19	7	1	3	24 22 13 34 4	9500 9000 9500 11500	5.1 4.8 4.7 5.0	12	7 51 1 56 1 54 1 53 7 51 7 56	3.8 3.0 3.0 4.0 2.9	1 7	2 4 8 17 16 4 2
30 31 32 33 34 35 36 37	229 112 53 **62 72 73 60 72 63	23 28 18 22 21	16 10 23 27 18 21 20	30 16 10 23 27 17 19	1 2	1	11 11 11 11 11 11 11 11 11 11 11 11 11	2	1		25 25 10 11 12 12	9500 8500 10000 10500 11500 9000 8000	5.0 5.0 5.2 5.5 5.5 4.8 4.7	1	8 52 8 56 2 55 3 56 9 6	2.9 4.1 3.0 3.6 3.4 4.7 3.8	2	3 2 4 3
40 41 42 43 44 46 47 48 49	60 19 29 33 78 99 61 **19	9 14 14 23 35 22	9 14 14 22 21 22	9 14 14 22 21 20	2	14	111	3	• • • •		12	12500 2 8500 8 8000 7 9500 11500	5.7 5.1 4.9 4.6 5.3	1 2 1	4 56 1 70	3 3.4 3 3.6 3 3.2 3 3.3	4	5 6 5
50 51 52 53 54 56 57 58 59	46 34 57 20 41 43 28	12 11 27 7 22 14 14	7 18 5 22 13 14	7 18 5 22 13		2	6 4 9 2 1 1 1 1 1 1 1 1 1 1 1 1 1 1 1 1 1 1		• • •		1	1 1 2000 1 1 2500 1 1 2500 1 1 2500 1 1 2500 1 1 1 2 1 2 1 2 1 2 1 2 1 2 1 2 1 2 1 2	5.2 5.2 5.2 5.2 5.2 5.2 5.2	1	2 60 5 60 6 68	3.0 3.5 2.8 4.4 3.3	1	5 1 3
60 61 62 63 64 65 66	48 53 68 48 80 76	17 22 21 12 13 13 13 13 13	13 21 12 13 13 13 13 13 13	13 19 12 12 13 13 14 14 15 16 17 18 18 18 18 18 18 18 18 18 18 18 18 18		3 3 8 4	3 8 4				1 1:	9 13500	6 · 0 6 · 2 5 · 7 5 · 6 5 · 6 5 · 6	1 2	7 59 7 67	3.9 3.9 3.9 2 3.9 2 3.2 4 2.6	1	4

#### Table 2.—CHARACTERISTICS OF HOUSING UNITS, BY BLOCKS: 1960—Con.

			<del>- i</del>	All housir	g units l	by conditi	on and pl	umbing					Оссі	pied hou	sing units			
	ľ			Sound			Deterio	rating			Ow	ner occupi	:d	Ren	ter occup	ied		1.01
Blocks within census tracts	Total popu- lation	Total	Total	With all plumb- ing facil-	Lack- ing some or all facil-	Total	With all plumb- ing facil-	Lack some of facili With	or all ties No	Dilap- idated	Total	Average value (dollars)	Average number of	Total	Average con- tract rent (dollars)	Aver- age num- ber of	Occu- pied by non- white	or niore per- sons per
28 1	1225 23 30 16 8 14 14 40 28 26 25 22 40 25 57 77 10 10 10 10 10 10 10 10 10 10 10 10 10	9 13 16 13 5 4 19 1 20	33 1 1 5 10 15 10 17 14	315 33 33 33 34 4 4 8 8 15 9 9 4 4 10 10	21	101 3 3 1 1 5 4 6 7 7 2	89 1 1 5 4 5 7 7 4 3 1 2 6	flush toilet	flush toilet	3	153 3  2  6 6 4  3 5 5 4 1 1 2	11500	4.9 4.5 4.6 4.2	223 34 45 24 15 54 86 66 10 10	51  50 65 63	3.2	1 2 2 2 2 2 2 2 2 2 2 2 2 2 2 2 2 2 2 2	86 33  4 2 12  5 6 12
49 50 51 52 53 54 60 62 63 64 65	11 25 125 145 56 24 31 16 23 28 24 17	15 15 15 15 15 15 15 15 15 15 15 15 15 1	7 6 6 6 6 6 6 6 6 6 6 6 6 6 6 6 6 6 6 6	7 7 5 5 14 6 6 10 10 10 10 10 10 10 10 10 10 10 10 10	1	33 22 22 22 22 22 22 22 22 22 22 22 22 2	2 2 2	1	1	1	5 3 8 4 4 4 2 3	14500 12000 12000	5.6	11	45 36 36 36 36 36 36 36 36 36 36 36 36 36	2.55 3.33 3.23 3.44	2	2 5 1 1 1 1 1 1 1 1 1 1 1 1 1 1 1 1 1 1
67 70 71 73 74 76 76 80 81	35 28 42 24 5 43 25 37	5 15 15 15 15 15 15 15 15 15 15 15 15 15	5 8 8 8 8 8 8 8 8 8 8 8 8 8 8 8 8 8 8 8	7 8 8 8 8 8 8 8 8 8 8 8 8 8 8 8 8 8 8 8		2 5 7	2 2 5 7	0 0 0 0 0 0 0 0 0 0 0 0 0 0 0 0 0 0 0 0				10500	5.2	1	5 5: 5 5: 6 5:	8 3.4 4.5 3.2 3.3 4.3 3.3	9	5 2 3 3 2 4 4 2 2 1 1 2 2
29 2 3 4 5 7 8	40 43 52 278 *170 300 70	1 1 1 1 1 1 1 1 1 1 1 1 1 1 1 1 1 1 1	3 11 4 16 5 8 6 3 4 4 8 8 2	3 1: 4 1/ 6 16 8 8 6 3 1 4 9 8 2	5 5 5 6 1 8	10	10010	0 0 0 0 0 0 0 0 0 0 0 0 0 0 0 0 0 0 0			10 11 15 15 15 15 16 16 16 16 16 16 16 16 16 16 16 16 16	11500 10500 13500 13500 10000 12000 12000 17500	5. 5. 5. 5. 4. 6. 4. 6. 4. 6. 7. 8. 8. 8. 8. 8. 8. 8. 8. 8. 8. 8. 8. 8.	2 2 2 5 2 2 5 5 1 2 2 5 5 1	2 · · · · · · · · · · · · · · · · · · ·	4 3. 1 3. 9 3. 0 3.	66.377.2	2 16 2 12 1 15 1 15
10	24 11 64 2 2 11 **5	9 2 2 1 1 0 0 0 3 1 6 3 2	8 4 0 7 7 4 5 5 6 0	8 0 7 7 7	8 0 7 7 7  9 1	3	3				3	8 1200 1400 5 1600 5 850 700 8 700 5 900	0 4. 0 5. 0 4. 0 4. 0 4. 0 4.	8 66 1 00 8	0 5 2 2 2 5 5 3 1 4	3 3	0 2 6 5	2 3
22 23 24 25 26 27 29 30	2 43 2 48 6 8 2	8 1 7 16 0 4 15 2 2 19 2	109 16 8 13 11 2 12 2 2 6 10 3	0 15 6 15 7 13 11 2 11 2 6 3 21 2	9 8 6	1 1	2 2 2 2 2 3 3 10 3 10 1 1 1 1 1 1 1 1 1 1 1 1 1 1		3		7 1 6 1 1 2 1 2 2 2	7 800 0 850 3 ••	0 3. 0 4. 5. 0 5. 0 5. 0 5. 0 4. 0 4.	95 5 6 5 6	2 4 9	52 3: 71 3: 11 3:	.3	1 2 2 1 2 1 2 1 2 1 2 1 1 1 1 1 1 1 1 1

## Table 2.—CHARACTERISTICS OF HOUSING UNITS, BY BLOCKS: 1960—Con.

<del></del>				All housin	ng units	by condi	tion and p	lumbing					Occ	upied hou	sing units		*****	Harry Const.
DI. 1				Sound			Deter	orating			Ov	vner occupi		·	iter occup			
Blocks within census tracts	Total popu- lation	Total	Total	With all plumb- ing facil-	Lack- ing some or all	Total	With all plumbing	some facil	king or all ities	Dilap- idated	Total	Average value	Aver- age num- ber	Total	Average con- tract	Aver- age num- ber	Occu- pied by non-	1,01 or more per- sons
***************************************				tacil- ities	facil- ities	-	facil- ities	With flush toilet	No flush toilet			(dollars)	of rooms		rent (dollars)	of rooms	white	per room
32 33 34 35 36 37 38	55 17 7 26 22 55 40 58	34 8 1 6 5 14 14	33 8 5 5 14 13	32 8 5 3 14 12	2	1	1	1			7 4 5 3 11 7	7500 8500 9000 7500	4.6  5.4 4.9 4.4 5.3	10 4 ••• 1 2 3 5	66 ••• ••• 41 66	3.3  3.2 3.9	· · · · · · · · · · · · · · · · · · ·	4 2 3 3 3
40	52 -	1 25	24	24	•••	1	1	•••	•••		13	12000	5.2	5	65	3.6		***
42 43 45 46 47 48 50	7 35 86 9 154 124 130 65 264	3 15 24 2 50 41 35 19 82 56	15 23 44 40 35 19 77 55	15 20 42 33 35 17 72 53	2 7 2 5 2	1	1 3 1 	3	•••	7	5 11 30 19 25 10 40	8500 6500 7500 9500 8000	44 · · · · · · · · · · · · · · · · · ·	6 7 14 20 9 8 37	49 46 40 49 56 48 68	2.50 3.4 3.46 3.3 3.6	1 3 4 5 7	11 11 12 9 8 22
52 53 54 55 56 57 58 60	25 6 20 47 50 39 112 164 93 23	11 4 14 18 13 27 48 26	14 17 13 27 46 26	14 17 13 27 45 26	1	1	1	**** **** **** **** **** ****	**** *** *** *** *** *** ***	5	13 14 13 22 31 21	10500 9000 9000 11000 11000 12500	5 · · · · · · · · · · · · · · · · · · ·	2 1 3 5 14 3	79 84	4.8 4.9	***	2  4  1 8 4 6
62 63 64 65 66 67 68 70	58 101 141 14 142 50 43 38 30	21 59 64 4 48 24 14 17	8 55 37 ••• 22 24 4 15 9	8 54 37 ••• 21 23 4 15 9	1	11 4 26 10  8 2	11 2 26 4 8 2		6	16	10 36 21 22 13 4 7	12500 12500 11500 10000 9000 14500	046680.64 524 45 45	9 10 36 20 11 7 7 2	49 66 55 59 48	2.9 2.1 2.8 3.5 3.5 3.6	1 4 10 2 5	4 10 6 19 2 4 3
72••• 75••• 76••• 77•••	21 15 62 52	17 4 16 18	12 12	12 9	3	17 - • • • 4 4	9 ••• 1 3	8 2	1	2	1 •••• 7 11	19500 8000	4.9 4.1	11 ••• 7 5	149 59	1.0 3.9 3.0	•••	4 6 5
30 2 4 5 7 8 9 10	**1691 593 42 **121 7 **188 16 261 10 31	412 168 11 36 3 4 6 57 4	205 101 10 17  4 21	198 101 10 14  4 21	3	175 57 1 14  2 30	127 44 1 9	11 3	37 10  7	32 10 5	275 133 11  5 43	10500 14000 10000 10000 15500 6000	4.8 5.1 4.7  4.8 4.6	103 26 23	59 78 50 52	3.6 3.4 3.7 4.1	21	104 36 2 3
12 13 14 15 21 23	25 48 51 233 17 48	8 16 12 57 9 11	6 5 23 23 5	6 4 3 20 2 5	3	2 10 7 29 7 5	2 4 3 20 7 4	1 1 1	5 3 8	1 2 5	4 10 9 38 2 7	5500 4500 6500 7500	3.8 4.4 4.6	4 2 17 6 4	69	3.1 3.8	1	3 6 3 21
31 2 3 4 5 7 8 9	2854 35 181 15 4 108 151 10 355 294	807 7 42 4 1 29 33 3 102 73	753 7 35 ••• 20 31 ••• 97 58	703 4 31  16 26  91	50 3 4  4 5	36 1 3 2	12	3	21	18	621 6 27  20 23	13500 6000 6500  6500 12000  12500 9500	4.8 3.8 4.0 4.3 4.9 5.1 4.5	152 1 13  5 9	57 35  54 41	3.6 3.6 3.0 3.7 3.8 3.7	11	172 4 17  11 13  23 26
11 12 13 16 17 24 25 26	174 517 136 31 9 2 9 23 79 28	50 87 40 9 4 1 3 9 22 8	46 85 39 9	44 81 38 9	2 4 1	3 2 1	1 2 1		2	1	38 73 26 9  6 20 5	12500 16500 20000 24000	4.6 5.1 5.8 5.9  5.5 6.1	9 11 13  3 2	48 50 86	3.6	1 3	12 19 6 1
28 29 30 31	25 97 116 13	5 39 39 4	5 39 39	5 38 39	i 	•••		•••	• • •	• • •	38 30	15000 16000	3.6 4.6	1, 1, 6	50	2.8	1	1 2 8

#### Table 2.—CHARACTERISTICS OF HOUSING UNITS, BY BLOCKS: 1960—Con.

				All housir	ng units	by condit	ion and pl	umbing			**************************************		Occu	pied hou	sing units			
D.				Sound			Deterio				Ow	ner occupi	ed	Ren	ter occup	ied		1.01
Blocks within census tracts	Total popu- lation	Total	Total	With all plumb- ing facil- ities	Lack- ing some or all facil- ities	Total	With all plumb- ing facil- ities	Lack some facili With flush toilet	or all	Dilap- idated	Total	Average value (dollars)	Average number of rooms	Total	Average con- tract rent (dollars)	Average number of rooms	Occu- pied by non- white	or more per- sons per room
32 33 34 36 37	62 166 69 268 55 22	19 44 24 85 16	18 43 24 83 15	18 42 24 79 15	4	1 1 1 1	1 1 1 1	•••	• • • •	1	16 37 18 67 12 5	14500 12500 14500 16000 17500 18500	5.0 4.7 4.7 4.5 5.9	3 6 6 15 4	62 63 65	3.5 3.2 3.3	111 13 3	4 11 2 7 1
32 2 3 4 6 7 8	*5846 #19 56 286 32 7 18 51 156	1734 111 18 85 12 4 8 16 57 20	1390 77 15 75 9 ••• 7 14 55	1376 72 15 72 9 ••• 6 14 55	14 5	293 30 1 10 3	250 20 1 9 3	12 4	31 6	51 4 2	1083 59 11 56 8 ••• 5 11 38 12	10500 8000 8000 10000 9500 10500 12000 11500	4.9 4.2 4.6 4.6 4.7 4.7 4.9	549 44 7 26 3 ••• 3 4 12	70	3.6 3.5 3.0 3.9  3.5 3.7	***	345 37 4 14 
10 11 12 13 14 15 17	59 41 106 317 93 44 71 128 198	18 12 31 88 23 16 22 36 64 13	22 36	30 78 21 16 22 36 63		1 9 2	1 9 2			1	13 62 67 18 11 18 29 37	13500 20000 10000 12000 11000 9000 16000 12500 10000 8500	5.9 6.5 4.9 5.1 4.9 4.7 5.7 4.9	4 6 7 19 4 3 3 4 22	66 59	4.6	1	2 1 4 18 6 1 7 14 2
20 21 22 23 24 25 27 28	30 26 17 *184 100 109 187 395 192	26 31 56 105 62	12 8 41 25 31 54 99	11 8 41 25 31 54 99	***	13 13 2 6 4	2 6 4	1	2	1	4 5 8 33 25 26 42 78 41 8	9000 11000 9000 10000 9500 8500	4.8 5.1 5.1 5.0 5.0 4.9	10 26 17	66 52 62 59 63	3.2 3.2 5.0 3.1 4.1 3.4	1 1 1 1 1 1 1 1 1 1 1 1 1 1 1 1 1 1 1 1	3 9 22 11
30 31 32 33 34 35 36 37	128 98 42 68 261 23 33 *305 99	21 16 24 78 8 8 66 22	18 50 8 66 22	5 3 18 49 8 8 8 66	1	20 11 9 6 28	11 8 6	3	6 1	17 5 4	19 11 5 8 41 4 6 56 21	9500 9500 8500 16000 14000	4.8 4.6 4.4 4.4 5.5 5.3	9 9 16 33 4 2 9	53 56 66 60	3.6		11 3 4 25 1 •••
40 41 42 43 44 45 46 47 48	130 135 277 28 100 43 25 26 26	41 91 7 34 13 13	22 89	22 89 5 27 4 8	2	19 22 55 6	1 5 9 5 6	•••	2	• • • •	24 29 49 3 19 2 2 4 4	8000 11500 8500	4.6 5.1 4.6	9 37 3 11 9 7 3	55 55 50 44 70	3.4 3.5 3.7 3.7 4.4 4.4	77	12 12 3 6 4 1
50 51 52	69 143 77	36	,	9			15	1	3 5			9500	4.9	12	42	2 2.6	3 (	5 2 13 7
33 2 3 4 5 6 8	227 514 249 62 47 30 17	78 156 69 17 16 16 17	7 17 15 15 15 15 15 15 15 15 15 15 15 15 15	70 143 0 60 7 17 5 15 3 7		19	5 11 8 1	1 1 1 1 1 1 1 1 1 1 1 1 1 1 1 1 1 1 1 1	17	2	68 133 57 15 12 6 4	7500 16500 14000 17500 14500 8000	3.5 5.4 5.1 5.4 4.9 4.5	15	50 50	3.3	2	1 23 10 2 1 3 1 1 1 1
10 · · · · · · · · · · · · · · · · · · ·	213 381 978 120 90	5 76 5 56 1 119 271 3 271 3 271 2 22 2 27	6 6 4: 0 10: 1 26: 3 3 2 2: 4 2: 7 2	7 67 63 41 55 98 22 25 <sup>1</sup> 1 30 1 2: 4 21	2 3 7 4 5 5 7	12 12 13 13 13 14 14 14 14 14 14 14 14 14 14 14 14 14	8 9 8 8 6	1		3	47 40 82 197 25	9500 11500 11500 11500 12000 15000 15000 15000	4 • 6 • • • • • • • • • • • • • • • • • •	1334	7 6 6 6 6 6 6 6 6 6 6 6 6 6 6 6 6 6 6 6	3 3 3 3 3 4 4 1 1 1 1 1 1 1 1 1 1 1 1 1	6 2 9	18 31 47 7 4 5
20 21 22 23 24	61	8 2 0 2 7 2	1 2 7 2 0 2	1 2	7			•••	• • •		16	10000	5 • 1 9 • 4 • 9 9 • 4 • 5		5 7 6 4 7	7 4.	0 ::	3

## Table 2.—CHARACTERISTICS OF HOUSING UNITS, BY BLOCKS: 1960—Con.

				All housis	ng units	by condit	ion and p	lumbing					Осс	upied hou	sing unita			
				Sound			Deteri	orating			O۷	vner occupi	ed	Rer	iter occup	ied	<u> </u>	
Blocks within census tracts	Total popu- lation	Total	Total	With all plumb-	Lack- ing some	Total	With all plumb-	Laci some facil		Dilap- idated	Total	Average	Aver- age num-	T - 1	Average con- tract	Aver- age num-	Occu- pied by	0r more per-
			Total	ing facil- ities	or all facil- ities	TOTAL	ing facil- ities	With flush toilet	No flush toilet		I OTA	(dollars)	ber of rooms	Total	rent (dollars)	ber of rooms	non- white	sons per room
25 26 27 28 30 31	208 57 58 86 182 69 **160	57 18 21 29 67 20 27	57 18 20 29 56 19 26	57 18 17 29 54 19 25	3 2	;;;;;;;;;;;;;;;;;;;;;;;;;;;;;;;;;;;;;;	 1  5	1	1	4	47 13 11 21 31 15 14	10500 10000 11000 11500 14500 12500 13000	4.9 5.10 5.00 4.7 5.1	9 4 8 5 32 4 12	66 75 67 83	3.8 2.9 5.2 3.0 3.3	1	10 1 2 3 12 12
1	13	3	•••	•••	• • •	•••	•••	• • •	:			• • •		•••	:::	• • •		•••
5	2	i	:::	• • • •	• • • •				•••	:::			* * * *	***				
8	6	4	:::		***	:::		• • • •	•••	•••	***	•••	• • •	411	•••	***	•••	•••
18	1 3	2						•••	***			• • •	• • • •	***	:::	• • • • • • • • • • • • • • • • • • • •		
27•••	15 14	2						• • •	• • • •	***	•••	***	• • •	•	•••			
31	44	11	8	5	3	3	3	•••	•••	•••	9	42000	6,8	2	•••	•••	•••	2
35	3 3	1		:::	•••	***		•••	***	•••	:::	:::		:::	:::	•••	•••	***

## U.S. CENSUS OF HOUSING: 1960

Series HC(3)-259

CITY BLOCKS


## Las Cruces, N. Mex.

Prepared under the supervision of WAYNE F. DAUGHERTY, Chief Housing Division



U.S. DEPARTMENT OF COMMERCE Luther H. Hodges, Secretary

BUREAU OF THE CENSUS
Richard M. Scammon, Director (From May 4, 1961)
Robert W. Burgess, Director (To March 3, 1961)





## BUREAU OF THE CENSUS

RICHARD M. SCAMMON, Director (From May 4, 1961) ROBERT W. BURGESS, Director (To March 3, 1961)

A. Ross Eckler, Deputy Director
Howard C. Grieves, Assistant Director
Conrad Taeuber, Assistant Director
Morris H. Hansen, Assistant Director for Statistical Standards
Charles B. Lawrence, Jr., Assistant Director for Operations
Walter L. Kehres, Assistant Director for Administration
Calvert L. Dedrick, Chief, International Statistical Programs Office
A. W. von Struve, Acting Public Information Officer

#### Housing Division-

WAYNE F. DAUGHERTY, Chief
DANIEL B. RATHBUN, Assistant Chief
BEULAH WASHABAUGH, Special Assistant
MILTON D. LYBBERMAN, Chief, Coordination and Research

Decennial Operations Division—Glen S. Taylor, Chief Electronic Systems Division—Robert F. Drury, Chief Field Division—Jefferson D. McPike, Chief Geography Division—William T. Fay, Chief Statistical Methods Division—Joseph Steinberg, Chief

Library of Congress Card Number: A61-9347

#### SUGGESTED CITATION

U.S. Bureau of the Census. U.S. Census of Housing. 1960. Vol. III, City Blocks.

Series HC(3), No. 259.

U.S. Government Printing Office, Washington, D.C., 1961.

For sale by the Superintendent of Documents, U.S. Government Printing Office, Washington 25, D.C. or any of the Field Offices of the Department of Commerce - Price 25 cents.

Las Cruces, N. Mex.

Table 1.—CHARACTERISTICS OF HOUSING UNITS, FOR THE CITY: 1960

Subject	Number	Percent	Subject	Number	Percent
All housing units	8,453	100.0	Occupied housing units—Con.		
CONDITION AND PLUMBING		İ	COLOR		
Sound With all plumbing facilities Lacking some or all facilities Deteriorating. With all plumbing facilities Lacking some or all facilities With flush toilet No flush toilet Dilapidated	1,364 827 537 252 285	79.1 77.1 2.0 16.1 9.8 6.4 3.4	White	7,554 220 6,071 1,703	97.2 2.8 78.1 21.9
Occupied housing units	7,774	100.0	Owner occupied	5.2 3.6	•••
TENURE			VALUE AND RENT		
Owner occupied Renter occupied	4,995 2,779	64.3 35.7	Average valuedollars Average contract rentdollars	12,000 62	***

NOTE. -On the map for Las Gruces approximately 710 blocks are identified.

Table 2.—CHARACTERISTICS OF HOUSING UNITS, BY BLOCKS: 1960

<del></del>			,	All housir	g units	by condit	ion and p	lumbing			i		Öccı	pied hou	sing units			
Blocks				Sound			Deteri	orating			Ov	ner occupi	ed	Ren	ter occupi	ied		1.01
within block number- ing areas	Total popu- lation	Total	Total	With all plumb- ing facil- ities	Lack- ing some or all facil- ities	Total	With all plumb- ing facil- itics	Lucl some facil With flush toilet	or all	Dilap- idated	Total	Average value (dollars)	Aver- age num- ber of rooms	Total <sub>.</sub>	Average con- tract rent (dollars)	Aver- age num- ber of rooms	Occu- pied by non- white	or more per- sons per room
1 2	11504	3414 1 2	2633	2570	63	504	340	81	83	277	1916	13000	5.1	1229	60	3.5	182	728
7 9 10 11 12	2 19 8 11 3	1 5 3 1 8	5	5		2		2	***	•••	5	10500	5.4	2	***	***	•••	1
19 27 28 29	*414 12 39 21 48	9 99 3 10 5 15 7	9 85 10 2 14	9 80 10 2 14	5	8	2	2	6	6	8 77 9 5	24000 9500 20000 30000	7.0 5.4 6.0	16	34	2.7	8	45 1 2
31 32 33 34 39	21 66 24 115 5	15 7 33 3	7 15 7 33	7 15 7 33		•••		•••	***	•••	7 15 7 28	33000 16000 27000 21000	6.9 5.5 6.4 6.1	2	•••	•••	•••	1
40 41 43 44 45 46 47 48	50	10 18 14 17 4 6 7 10 14 55		10 18 14 15 5 7 10		1	1				10 18 13 14  4 5 10 12 46	15500 17000 20000 15500 15500 14000 17500 19500	5.85 5.2 5.8 5.9 6.2 4.2	1 3 1 1 1 2 9	44	3.6		2
50 52, 53 54 56 59 61 62	44 67 105 *114	9 8 11 15 26 24 11 50 39	3 8 11 15 26 24 11 9 11	3 8 11 26 24 11 7 11 52	2	2   14 11	7	1	6	27 17	3 8 11 13 26 22 11 34 22 31	11500 11000 11500 12000 12000 11500 5500 8000	5.1 3.9 4.4	1 1 1 16 16 16		3.0 2.7 3.9	7	5 1 2 3 2 3 2 29 17 4
64 65 66 67 68 70 71 72	250 16 86 33	7 4 11	18 20 8 59 28 2	18 20 8 59 28 2		2 9 2 4	2  9  1 4	i ::-	2	8  1	17 20 8 54 12 4	20000	6 · 1 5 · 5 3 · 5	19 15 2	71			5
74 75	131 71	4 <sub>1</sub> 29	41 29	41 29		:::		:::		•••	17 16						:::	4 2

## Table 2.—CHARACTERISTICS OF HOUSING UNITS, BY BLOCKS: 1960—Con.

		<del></del>		All housir	og units	by condit		lumbina										
Blocks	-			Sound	7	- Contain	Deterio				Ow	ner occupi			sing units			
within block number- ing areas	Total popu- lation	Total	Total	With all plumb-	Lack- ing some or all	Total	With all plumb-	Laci some facil	or all	Dilap- idated	Total	Average value	Aver- age num-	Total	Average con-	Aver- age num-	Occu- pied by	i.01 or more per-
				ing facil- ities	facil- ities		ing facil- ities	With flush toilet	No flush toilet		rotai	(dollars)	ber of rooms	iotai	rent (dollars)	ber of rooms	non- white	sons per room
76 77 78 79 80 81 82 83 84	215 33 40 94 78 57 60 8	72 12 33 27 14 19 3 5	66 9 12 28 21 14 19	66 9 12 28 21 14 19		3 6	3 6	100	2	2	44 9 7 22 15 11 13	16000 22000 22000 12000 11000 11000	5.6.6.6.9 5.4.9 5.7	21 *** 4 5 9 3 5	57 73	4.1 3.6 4.1 4.6	***	2
86 87 88 90 91 92 93 95	120 64 51 40  29 177 205 84	37 19 13 11 7 58 44 24	37 19 13 11 7 31 13	37 19 13 11  7 31 12 1	1	27 17 14 5	24 10 6	1 4 5 2	2 3 3 1	14	17 13 12 10 7 21 23	16000 17000 17000 16000 14500 9000 5500	5.8 6.1 5.8 5.8 5.7 4.8 4.2 5.0	17 6 1  31 20 13	64 90  60 39	3.0	1  1 12 12	1.2
96 97 100 101 102 104 105 107 108	40 301 37 79 48 38 14 24 22	10 74 10 21 15 8 5 5 8 2		20 10 21 15 4 5	10	22		1	17	1 4 4	7 48 8 16 15 6 5 7	5000 5000 8500 8500 8500 8500	4.6 3.8 5.0 5.0 5.0 5.0 2.8 4.6	3		2.7	177 19 10	4(
110 111 113 113 114 115 116 117	**75 37 24 72 71 113 80 45 30 25	11 8 5 18 20 29 29 29 23 9	1 6 7 26 23	3 1 1 6 7 26 23 9	1	3 6 3 7 7 13 3	1 1 2 3 12 3	1 4 1 5 4	1	10 7 9	8 3 4 4 10 16 11 7 4 2	5500 7500 18000	4.8  4.1 4.1 5.4	2 5 14 7 11 15 15 4	43 28 29 54 72 77	2.9 3.6 3.0 3.3	***	1
120 121 122 123 124 125 126 127 128		15	15 28 36 7 8 30 11	15 28 36 7 8 30		1	II .	•••		•••	10 9 13 19 5 2 19 7 5	18500 14500 29000 18000 19500 22000 15000	6.5 6.3 6.6 5.7 7.2  6.3 5.9	14	69 82 *** 82 77 75 66	4.0 4.8 3.8 4.7 5.4		
130 131 132 133 134 135 136 137	25 33 35 26 19 32 35	10 11 16 5 5 10	7 8 16 5 4 10	7 8 16 5 4 10 9	• • •	3 3 3 	1				7374456958	10000 8500 12000 8500		10	78	3.0	• • •	
140 · · · · · · · · · · · · · · · · · · ·	25 25 6 3 12 5	6 6 3 1 1 1 4 3 5 6 6 6 6 6 6 6 6 6 6 6 6 6 6 6 6 6 6	9 4 3 6 3 6 3 6 3 6	8 33 2 12	1		6 2 6 9		100	4	5 4  6 18 1	10500	5.0  6.3 5.2 3.2	1 7	45 67 69	4.4		
151 153 154 155 157 158 159 160	2: 17: 3: 2: 4: 2: **4.	5 60 1 17 7 5 3 18 5 11	59 7 16 9 17	58 16 8 7 16 5 1	1	1 1 2 4	1 1 4	1	1	1 2	7 42 2 3 7 3 4		5.3 3.8 4.3	16 10 5 10 4	58 48 49 64 42	2.4	3	
163 164 165 166 167 171	7 4 18 3	0 2 4 1 9 5 5	0 1	7 7 7 7 3 12 5 5 5	1	10	19	1	4	[ 4	7	7500 7500		30	45	3.0	16	1

#### Las Cruces, N. Mex.

## Table 2.—CHARACTERISTICS OF HOUSING UNITS, BY BLOCKS: 1960—Con.

				All housi	ng units	by condit	ion and p	lumbing	Resident Committee			refrance according	Оссі	apied hou	sing units			
Blocks				Sound			Deteri	orating			Ow	ner occupi	ed	Rer	ter occup	ied		
within block number- ing areas	Total popu- lation	Total	Total	With all plumb- ing facil- ities	Lack- ing some or all facil- ities	Total	With all plumb- ing facil- ities	Lack some facil With flush toilet	or all	Dilap- idated	Total	Average value (dollars)	Aver- age num- ber of rooms	Total	Average con- tract rent (dollars)	Average number of rooms	Occu- pied by non- white	or more per- sons per
173 175 176 177 178 180 181 182	33 28 128 79 63 53 57 49 49	8 10 24 24 15 21 8 13 15	6 6 8 6 4 4 8 12 11	6 4 8 6 3 4 8 11 11	2	24 10 87 6 • 1 24	245336	275	3 2 1	6 10 4 11	4 369 8 7 3 7 2 7	4000 4500 10500 7500	4.1 3.4 3.6 5.1	4 5 8 11 6 9 5 6	51 39 31 39 42  57	3.6 3.5 2.4 3.3 2.8 3.8 3.8 3.8	4 4 1 3 4 1	4 259954533
184 185 186 187 188 190 191 192 193	78 **67 49 35 24 16 20 26 12	23 22 15 12 18 9 9 4 8	16 22 15 6 9 8 9 7	16 20 15 6 9 8 9 7	2	7 15 3	15 3	2			15 8 4 3 2 7 7 6	16000 18500 23000	4.7 5.6  5.7 6.0 6.7	6 13 10 13 6 1 1 3	43 63 77 55 72	2.3 3.2 3.6 3.4 4.2	1 5	1
194 195 196 197 198 200 201 202	48 18 26 45 23 16 44 44 40 52	18 3 7 15 13 7 17 17 19		18 7 15 13 4 15 13 16		3 2	3	1			15 6 6 6 3 5 4 6	9000 13000	5+0 5+2 5+2 5+0 3-2 4+7 4-8	2  8 2 3 10 6 9	57 74 57	2.5 4.3 3.4	•••	1 2 1 2 3 3
204 205 206 207 208 210 211 212	31 39 14 50 49 4 48 47 25	17 14 7 14 12 1 15 14 7	15 12 7 13 12 ••• 13 13 6	15 12 7 13 12 12 11 6	1 2	2 2 1 2 1 1	2 1  2 1 1	2			7 9 3 8 6 ••• 4 7 2	7000 8000 7000 7500	3.6 4.7 4.5 4.7	65 26 6 6 5 5 6 5 6	54 62 63 53 56	3-8 4-0 4-0 3-6 3-3		11 44 44 44 44 44 44 44 44 44 44 44 44 4
214 215 216 217 218 220 221 222	55 54 30 57 92 63 8 56 24	10 14 12 14 18 21 2 29 10	6 14 12 14 12 20 ••• 27 10	27 10	3	6	1 1 2	•••	5	***	4 77 3 6 4 17	9000	5.2 5.4 5.4 6.2	14	70 62 38	4.6 3.8 3.3 2.9	4	14
224 · · · · 225 · · · · 226 · · · · 227 · · · · 228 · · · · 229 · · · · 230 · · · · 231 · · · · 233 · · · · 234 · · · ·	6 15 7 29 38 55 76 12 14 30	4 6 3 16 20 27 36 5 4 8	10 19 27 36 5	6 10 19 27 36 4	1	2 1	2 1	•••	•••	44	5 4 3 11 9	13500	5.4	11 12 12 20	57 91 68	4 4 1 3 4 1 9 4 2	2	
235 236 237 238 240 241 242 243	52 70 54 73 71 66 79 69 48 27	12 17 10 21 20 20 19 15 16	9 14 10 15 10 10 7 5 6	8 8 10 14 10 10 7 5 5	1	3 3 6 8 8 11 4	3 1 5 6 7 4	2 1 3	5	2 1 6 6	6 9 5	9500 8000 5500	4.7 5.7 4.0 5.2 4.9 5.4	14	34 5 69 4 45 5 40 5 39 5 53	2.4 4.4 5 2.6 3.3 2.4 2.6 2.6 2.6 2.6 2.6	3 3	1
245 246 247 248 249 250 251 252 253	25 **22 5 29 9 23 49	1 8 3 6 16 7	5 10 4	4		1 5 1 3	1  1 5			1	7	9000	5.1	1	6	7 3.5		
255 256 257 258 259 260	40 20 46 62 8	7 13 16	• • • •	2 7 5 8	3	8 5	1 2	6 3	1	7	5 1 3 6	4500 8500	5.0		5 50 3 35 0 45	2.9	3	5

#### Table 2.—CHARACTERISTICS OF HOUSING UNITS, BY BLOCKS: 1960—Con.

	T			All housi	ng units	by conditi	ion and pl	umbing					Occu	pied hou	sing units		×	
Blocks				Sound			Deterio				Ow	ner occupi	<del></del> -		iter occup	ed		1.51
within block number- ing areas	Total popu- lation	Total	Total	With all plumb- ing	Lack- ing some or all	Total	With all plumb- ing	Lack some of facili	or all	Dilap- idated	Total	Average value (dollars)	Aver- age num- ber	Total	Average con- tract rent	Aver- age num- ber	Occu- pied by non- white	i.01 or more per- sons per
				facil- ities	facil- ities		lacil- ities	flush toilet	flush toilet			(	of rooms		(dollars)	of rooms	, , , , , , , , , , , , , , , , , , ,	room
262 263 265 266 267	18 26 22 65 26	6 12 10 20 14	10	12 10 16	•••	4 3	4 3	• • •	•••	3	3 6 7 4 2	24000 22000	5.8	2 3 3 16 7	67	3.3		1 111 4 2
8 2 3 4 5 6 7 8	*7495 41 7 35 102 36 8 38	12		6 6 7 7 7 3 8 8 1 4 4 4 4 4 4 4 4 4 4 4 4 4 4 4 4 4		761 2  5 21 6 3 7	446 2 10 2	153 2 2 11 4 3	162	107 1 1 2 1	6 5 6 2	6500	5.1 6.0 4.0 5.6 4.2	907 1 6 20 6	38 35 41	2.7	7	3 15 3 15
11 12 14 15 16 17 18 20	6 32 36 43 14 5 108 12 59	2: 1: 1: 3: 2:	2 3 3 1 3 1 3 3 4 3 4 3 4 3 4 3 4 3 4 3 4	5 15 3 1 1 1		21	21	•••	3	6	15	22000	4.5	1	77 66 70 48 9 5 8 5 7	3.	5	9
22 23 24 26 27 28 29 30	5	2 1 2 3 5 3 5 3 1	5 5 6 6	9 6 1 4 6 8		111 29	7 15		•••		1 1 1 1 1 1 1 1 1 1 1 1 1 1 1 1 1 1 1	7000	4.5	1 2 2	4 5 6 4 1 5 4 2 3 6 3 3	7 3.	8 7 6 5	1 1 1 7 11 2 5
33 34 35 36 37 40 41 42	7 3 4 **3	3 2 0 1 9 4	9104525754	14 1 4 8 4 7	8 2 7	122	7	4			1 1 2	3	5.9	1	1 4 6 3 1 4 4 4 4 4 4 4 4 4 4 4 4 4 4 4 4 4 4	2 30	7	3 6 1 2 2 2 2 2 2 2 2 2 2 2 2 2 2 2 2 2 2
44 45 46 47 49 50 51 53		94   19   66	34 10 35	31 7 10 31	5 4 8 7 8 8 4 27	1	1 2 2 2			1	1 2 1	2 3 4 3 1500 9 1100 1 1 1 1 1 1 1 1 1 1 1 1 1 1 1	0 5.4 0 5.4	9 1	12 5	50 2 57 4 56 3 53 4 54 2	0 B	1 5
54 57 58 59 61 62 63 64 65	*	5 *9 15 57 24 7 87 96 38 56	11 19 6	11 4 2 14 8	13		7 6 3	1 1 3 3 1 5 5 7 7 5 5 5 5 7 7 5 5 5 5 5 7 7 5 5 5 5 5 7 7 5	2 8	1	1 1 2	1 4 5	4.	2	12 1 18 15	74 37 27 37 49 22 41 3	.8 .1 .9	11
66. 67. 69. 70. 71. 72. 73. 74. 75.	1	50 03 65 49 29 24 34 100	23 30 17 17 8 5 5 5 12	8 15 12 5 3 1 4 13 25	9 5 3 4	3	15 1 11 5 4 1 13 3	2 2 3 3 2 1	1	2 7 1 1 8	i	3	5.00 4.00 4.00 4.00 4.00	564	7 10 7 1 2 1 13	53 31 33 31 33 34 34 34 34 34 34 34 34 34 34 34 34	3.0	1
77° 78° 79° 81° 82° 83° 84° 85° 86° 87°	*	56 43 44 *28 9 49 13 51 75	12 10 9 5 2 16 4 15 28	5	4 6 1 5	••	5 5 3 4 8 7 7	1 7	2 2	2	3	5	3.00 5.00 5.00 5.00	8	2 5 2 8	52 35 	3.4	***

Las Cruces, N. Mex.

#### Table 2.—CHARACTERISTICS OF HOUSING UNITS, BY BLOCKS: 1960—Con.

				All housi	ng units	by condi	ion and p	lumbing		- <del> </del>	rne to bloom		Осец	ipied hou	sing units	-		
Blocks				Sound				orating			Ow	ner occupi		<del></del>	ter occup			
within block number- ing areas	Total popu- lation	Total	Total	With all plumb- ing facil-	Lack- ing some or all facil-	Total	With all plumb- ing facil-	Lack some facil	or all	Dilap- idated	Total	Average value (dollars)	Aver- age num- ber	Total	Average con- tract rent	Aver- age num- ber	Occu- pied by non- white	1.01 or more per- sons per
				ities	ities		ities	flush toilet	flush toilet			,	rooms		(dollars)	of rooms	Wille	room
88 90 91 92 93 95 96	47 **47 86 21 8 44 25 47 3	16 33 7 4 16 6 10	15 17 6  3 1 7	14 17 6 3 1 7	1	16 16 13 4 2	10 10 13 4 2	4 T O	2	1	12 11 11 11 11 11 11	17000	5.8	3 17 3 8 2 6	49 66	3.3 3.3 4.3	1	1 2 2 3 2 3 2 2 2 2 2 2 2 2 2 2 2 2 2 2
98 99 100 101 103 104 105 106	20 45 91 89 *41 *321 62 57 41 78	5 10 25 36 27 77 20 16 14 24	30 211 31 31 55 55 9	3 10 21 31 30 2 5 5 30 8	1	2  3 5 26 45 17 9	2 35 26 17 9	6 3	22 5 8 5	1 1 1 2 2 1	1 6 18 10 1 5 1 6 9 9	24000 18000 15500 7500 4500 4000 5500	7.5 6.6 6.3 4.1 4.3 4.4 3.9	4 6 20 18 20 13 3 4	75 81 58 45 31	3.8 3.7 2.0 3.5 2.5	3	1 2 2 31 7 4
108 109 110 111 112 113 114 115	80 45 38 54 87 28 23 36 106 84	19 9 12 13 18 9 3 9 25	14 15 14 2 • 4 18	12 1 3 1 3 1 18 11	2	4 2 5 5 1 1 7 7 5 6 4	2 1 3 3 4 2 3 3	1  3  1	11 12 4 5 5 6 6 6 6 6 6 6 6 6 6 6 6 6 6 6 6 6	1 6 2 7 3	7 10 8 9 3	9000 5500 4000 6000  13500 5000	5 · · · · · · · · · · · · · · · · · · ·	10 8 2 3 8 5 • • • • • • • • • • • • • • • • • • •	45 32  28 17  54 45	2.6 2.8  2.8 2.0	0 0	8 6 3 5 10 4  3 13
118 119 120 121 122 123 126 127 128	32 50 84 21 48 50 2 44 20 70	8 13 26 7 10 11 6 4 13	7 10 13 4 3 6	7 10 13 4 3 5 5	1	1 32 35 5 5 4	1 1 2 3 3 1	28	2 3 3	1 2	7 9 10 4 7 10  4	10500 9000 4000 6500 6000	3.9 4.7 3.5 4.0 4.0	1 4 13 1 3 1	41	3.1	1	3 5 9 1 6 5 5
130 132 133 134 135 136 137 138 144	37 36 90 95 72 240 49 4 86	10 16 29 31 18 77 14 3 22 7	19 23 21 18 57 14	1 9 23 21 18 57 14	1	8 6 6 9 20	6 6 8 20	1	6	1 1	7 4 16 10 18 59 12	4500 13000 13000 12000 13500 15500 16500	3.1 5.7 5.7 5.7 5.7 5.7 5.7 5.7 5.7 5.7	3 9 10 19 17	74 75 121 63	3.1 4.5 3.9 4.3	1	4 1 2 3 1
146 147 148 149 150 153 155	56 59 35 21 *34 *12	17 15 10 10 7 1 9	17 14 10 10 3	17 14 10 10 3		4 5	1 4 2	1	2		16 11 7 6 1	16000 13000 11500 10000	5.6 5.6 5.9 5.0 4.4	3 3 4 5	68	3.8	1	1 1 1 3
157 158 159 160 161 162 163 164 165	21 53 19 47 12 2 2 46 66 42	6 17 4 12 7 2 2 13 16 17	11 10 4  7 16	11 10 4  7 16 12		25 23 3 5 4	1 5 2 3  5		1	1	4 3 11 3  6 16 8	9000 9000 8000 10500 12500	5.0 4.3 5.1 5.1	1 12  1  7	58	3.4		2 2
167 168 169 170 171 173 174 175	2 4 3 **175 8 156 79 11 12	2 1 60 7 53 22 4 4	55244 442	55 2 44 22		5 4 8	52 8		2	1 1	47 3 33 19	17000 17000	3.4 5.9 5.9	13	60	3.4		9  7 1
182 183 184 185 186 187	104 24 71 61 65 66 *104	31 4 17 16 21 19 29	26 17 16 20 19 28	26 17 16 20 19 28	***	1	1		•••	•••	27 17 16 18 19 24	16500 17000 18500 20000 21000 17500	5.6 5.6 6.4 6.2 5.7	1		***	***	2

#### Table 2.—CHARACTERISTICS OF HOUSING UNITS, BY BLOCKS: 1960—Con.

	1	amil marinisani		All housi	ng units	oy conditi	on and pl	umbing	<del></del>		<del></del>		Occu	pied hou	sing units			
Blocks	ŀ			Sound			Deterio				Ow	ner occupio	:d	Ren	ter occup	ied		1.01
within block number- ing arcas	Total popu- lation	Total	Total	With all plumb- ing	Lack- ing some or all	Total	With all plumb- ing	Lack some c facili	or all ties	Dilap- idated	Total	Average value	Aver- age num- ber	Total	Average con- tract rent	Aver- age num- ber	Occu- pied by non-	or more per- sons
aicas				facil- ities	facil- ities		facil- ities	With flush toilet	No flush toilet			(dollars)	rooms		(dollars)	rooms	white	per room
189 190 191	10 4 6	4 2 1				•••	:::	•••	•••	:::	•••	***	•••	•••	:::			***
1 · · · · · · · · · · · · · · · · · · ·	*10348 11 23 28	2735 4 6 8	••	5 6 4 4		99 ••• 3	41	18	40	18	1927 2 5	10500	5.3	643 4 2		4.0	14	491 1 3
6 7 9 10	26 27 4 14 31	1 3	:		4	1	1	1	•••	***			***					4
13 14 15	31 7 7	1 2					:::		•••		· · · ·				:			
17 18 19 20 21	]		5	3 2 4	1 1	1	1	1			5	4500 3500	3.7 4.2 3.6		1			3
29 29 30 31 32	14	1 2	i 3 3					•••	• • •	: :::					: ::		$\  ::$	: :::
33 34 36 37 38 40	5	1 9 8	902932	5 8	3 a 5 3		5			5 2	1 2	6000	3.4		3			5 5
41 45 48 49 50 51	1 2 1 7	1 0 8 3	2	7 3	1 1	22	3	1		2	1	650	0 4	6	2 1 3			2 2 9
59 61 64 67 75 79 80 81 82.		20 18 17 5 5 17 25 17 25 14 27 29	34 53 7 54	2 4		2	3 3 1	1		3		2 5 450	0 3.	8	-			1 5 1
83. 84. 85. 86. 87. 89. 90. 91. 93.		37 21 13 13 27 20 7 19 2	5	4	4					1					1			1 4 3 3
95. 96. 97. 98. 99. 100. 101. 102. 103.	**	174 36 56 128 128 19 32 61 2	35 9 14 26 34 10 11 8 17	35 9 14 26 34 10 11 5	14 26 34 10 11 4	1 2	3	2	2			5 45 9 50	00 5 00 5 00 6 00 6 00 6	3 0 8 2	1 1 5 8 1 7 2 5	88 00 54 2	5.6 5.4 2.4	1 2 2 4 8
110 111 112 113 114		4 36 24 38 61 44 13 **58	3 9 5 12 20 15 7 9 11 11	9 2 12 14 13 7 8 9	7 2 11 13 12 7 8	2 1 1 1	3 6 2	1 2	5			5 2 4 7 80 3 5 8 8 8 8 8 8 8 8 8 8 8 8 8 8 8 8 8 8	00 4	.8 .4 .8	4 3 7 9 11 1 4	74 55 56	3.4	3 1 3 5 4 4 4 4
	6 7	15 16	4	6					- 1								:::	:::

#### Las Cruces, N. Mex.

#### Table 2.—CHARACTERISTICS OF HOUSING UNITS, BY BLOCKS: 1960—Con.

				All housir	ng units	by condit	ion and p	lumbing		71 T.		······································	Occu	pied hou	sing units			
Blocks				Sound			Deteri	orating			Ow	ner occupio	ed	Ren	ter occup	ed		1.01
within block number- ing areas	Total popu- lation	Total	Total	With all plumbing facilities	Lack- ing some or all facil- ities	Total	With all plumbing facilities	l.aci some facili With flush toilet	or all	Dilap- idated	Total	Average value (dollars)	Average number of rooms	Total	Average con- tract rent (dollars)	Average number of rooms	Occu- pied by non- white	or inore per- sons per room
118 119 120 121 122 123 124 126 126	51 19 84 158 36 24 27 7 34 23	11 4 21 41 11 8 9	11 21 41 11 8 9	11 21 41 11 8 9			1 0 0 1 0 0 2 0 0 1 0 0 1 0 0 1 0 0 1 0 0	* * * * * * * * * * * * * * * * * * *			10 18 31 9 8 8	14000 12500 11000 10000 10000 11000	6.1 5.7 5.3 5.1 5.1 5.9	28 2	198	5.1		2 5 5
128 129 130 131 132 134 135 136	37 46 77 36 41 37 47 84 41	12 11 20 16 17 12 14 17	12 10 16 17 11 12 9	12 10 20 16 17 11 12 9	1	1 2 8 1	1 2 3		*** *** *** 5		9 6 9 5 4 6 10 8 5 7	8000 7000 8000 8000 8000 6500 5500	4.034 4.034 5.21 4.14 5.45 4.14 5.14 5.14 5.14	1 5 10 11 11 4 4 8 6	54 86 75 58 58	4.8 4.0 3.3 3.5 3.6 4.2	100	1 5 6 1 2 4 13 3
138 139 140 141 142 143 145 145	54 91 *259 113 105 84 125 154 103	14 22 65 25 26 21 31 38 26		14 22 65 26 21 31 38 26		0 0 0	•••	•••	•••	0 0 0 0 0 0	4 13 52 25 25 21 29 36 20 26	9000 10000 12000 11500 12000 11500 11500 11000	4.9 5.2 5.2 5.2 5.2 5.2 5.2 5.2 5.2	9 8 10 1 1 1 1 6 5	88	4.0 3.5 5.2  4.5 4.6		67 100 44 3
148 149 150 151 152 153 154 156	83 120 78: 34 67 50 57 71 41:	21 30 24 9 18 33 18 17	33	21 30 24 9 18 33 18 14				1			14 24 17 6 14 9 12 10 3	9000 9000 9000 8000 9000 8500 9500	5.2 5.5 4.7 4.6 4.6 4.9	65 44 23 77 5	64	5.2 4.4 3.3 3.2	1	2 6 4 2 2 3 3 7 6 1
159 160 161 162 163 164 165 166	*28 45 26 37 40 41 68 7 13	8 15 6 7 8 14 19 4 2	8 14 5 6 6 13 19	6 11 5 6 4 13 19	3		1	1	1	1	2 5 4 6 4 9	4500 8000	3.8 4.3 4.2 5.2	1 1 1 1 1 1 1 1 1 1 1 1 1 1 1 1 1 1 1	78		***	
172 173 174 175 176 177 178 180	27 27 44 102 83	12 7 12 25	12 7 12 25 23 23 20 14	12 7 12 25 23 23	•••	* • • • • • • • • • • • • • • • • • • •	:::				12	11000 10000 10500 10000 11000 10500 10000	5.5 5.7 5.6	3		***		
182 183 184 185 186 187 189 190	164 130 111 103 176 110 78	25 45 26 26 27 46 24 24	25 45 26 26 27 46 24 21	25 45 26 26 27 46 24 21					***	***	22 22 26 37 22	10500 10500 11000 10500 11000 11000 12000	5.4 5.5 5.8 5.5 5.7 5.3 5.5	1.	85	5.3		
192 193 194 195 196 197 198 200	32 31 17 4 70 105 47	13 4 1 16 26 11 27	13 16 26 11 27	13  16 26 11 27				0 0 0 0 0 0 0 0 0	***		11 20	12500 13500 13500 10500 10000 11500	5 · 1 5 · 5 5 · 5 5 · 5 5 · 5			5.2 5.4 5.4		• •
202 204 205 206 207 208	45 20 62 10 29	12 11 17 4 9	12 11 17 •••	12 11 17					•••		13	12000	4 • 6		2			

#### Table 2.—CHARACTERISTICS OF HOUSING UNITS, BY BLOCKS: 1960—Con.

				All housin	g units l	by condit	ion and pl	umbing			· · · · · · · · · · · · · · · · · · ·		Occuj	pied hou	sing units			
Blocks				Sound			Deterio	rating			Ow	ner occupie	d	Ren	ter occupi	ed	1	
within block number- ing areas	Total popu- lation	Total	Total	With all plumbing facilities	Lack- ing some or all facil- ities	Total	With all plumb- ing facil- ities	Lack some of facili With flush toilet	rall	Dilap- idated	Total	Average value (dollars)	Average number of	Total	Average con- tract rent (dollars)	Average number of rooms	Occu- pied by non- white	1.01 or more per- sons per room
210 · · · · 212 · · · · 213 · · · · 215 · · · · 215 · · · · 216 · · · · 217 · · · · · 218 · · · · · 218 · · · · · · 218 · · · · · · · · · · · · · · · · · · ·	15 5 77 14 109 72 76 60 38	16 10		10					•••		4 14 23 16 14 9	12500 12500 10000 10500 12500 16500	6.1 5.7 4.9 5.1 5.7 6.2	2 4 6 5 8 7	80 87 92			3 4
219 220 221 223 225 226 229 230	**98 107 57 119 157 175 144 76	30 24 17 27 46 45 39 18	29 24 17 27 46 45 39 18	29 24 17 27 46 45 39 18			1	•••			16 25 44 42 35 18	13500 12500 12500 12500 13500 13500 14500	5.5 5.5 5.9 6.2 6.1	12			1	1 6 3 3 2 2
232 234 235 238 249 241 242 243	10 59 83 31 24 36	2 18 3 24 1 12 6 10 5 18	17 24 12 6 10	17 24 12 6 10							22	11500	6.6	1	B 69 11 66 68 9 69	2.1 8 4.1 9 3.1	3	1
246 247 248 250 251 252 253	**1 **5 2	8 2 1 2 1 2 2 4 1 4 1 4 1 4 1 4 1 4 1 4 1	2 12 12 12 12 12 12 12 12 12 12 12 12 12	2 12 5 16 5 16					•••			11000	5.0	1	5 6 7 7 5 7	1 3.	7	1 1

## U.S. CENSUS OF HOUSING: 1960

Series HC(3)-260

CITY BLOCKS

# Albany, N.Y.


Prepared under the supervision of WAYNE F. DAUGHERTY, Chief Housing Division



U.S. DEPARTMENT OF COMMERCE Luther H. Hodges, Secretary

BUREAU OF THE CENSUS

Richard M. Scammon, Director (From May 1, 1961) Robert W. Burgess, Director (To March 3, 1961)





## BUREAU OF THE CENSUS

RICHARD M. SCAMMON, Director (From May 1, 1961) ROBERT W. BURGESS, Director (To March 3, 1961)

A. Ross Eckler, Deputy Director
HOWARD C. GRIEVES, Assistant Director
Conrad Taeuber, Assistant Director
Morris H. Hansen, Assistant Director for Statistical Standards
Charles B. Lawrence, Jr., Assistant Director for Operations
Walter L. Kehres, Assistant Director for Administration
Calvert L. Dedrick, Chief, International Statistical Programs Office
A. W. von Struve, Acting Public Information Officer

#### Housing Division-

WAYNE F. DAUGHERTY, Chief
DANIEL B. RATHBUN, Assistant Chief
BEULAH WASHABAUGH, Special Assistant
MILTON D. LIEBERMAN, Chief, Coordination and Research

Decennial Operations Division—GLEN S. TAYLOR, Chief Electronic Systems Division—Robert F. Drury, Chief Field Division—Jefferson D. McPike, Chief Geography Division—William T. Fay, Chief Population Division—Howard G. Brunsman, Chief Statistical Methods Division—Joseph Steinberg, Chief

Library of Congress Card Number: A61-9347

#### SUGGESTED CITATION

U.S. Bureau of the Census. U.S. Census of Housing: 1960. Vol. III, City Blocks.
Series HC(3), No. 260.
U.S. Government Printing Office, Washington, D.C., 1961.

For sale by the Superintendent of Documents, U.S. Government Printing Office, Washington 25, D.C. or any of the Field Offices of the Department of Commerce - Price 25 cents.

Table 1.—CHARACTERISTICS OF HOUSING UNITS, FOR THE CITY: 1960

Subject	Number	Percent	Subject	Number	Percent
All housing units	46,204	100.0	Occupied housing units-Con.		
CONDITION AND PLUMBING			COLOR		
Sound With all plumbing facilities Lacking some or all facilities	37,730 35,249	81.7 76.3	White Nonwhite.	40,499 3,080	92.9 7.1
		5.4 14.8 11.1	PERSONS PER ROOM		
With all plumbing facilities.  Lacking some or all facilities.  With flush toilet.  No flush toilet	1,725 1,717 8	3.7 3.7	1,00 or less	41,247 2,332	94.6 5.4
Dilapidated	1,622	3,5	AVERAGE NUMBER OF ROOMS		
Occupied housing units	43,579	100,0	Owner occupied	6.3 4.3	:::
TENURE			VALUE AND RENT		
Owner occupied Renter occupied	17,288 26,291	39.7 60.3	Average valuedollarsdollarsdollars	15,300 56	:::

NOTE .-- On the map for Albany approximately 1,100 blocks are identified.

Table 2.—CHARACTERISTICS OF HOUSING UNITS, BY BLOCKS: 1960

			· · · · · · · · · · · · · · · · · · ·	All housi	ng units	by condit	ion and p	lumbing					Occi	upied hou	sing units			
				Sound			Deteri	orating			()v	vner occup	ecl	Rei	ter occup	ed		1.01
Blocks within census tracts	Total popu- lation	Total	Total	With all plumb- ing	Lack- ing some or all	Total	With all plumb- ing	some facil	ities	Dilap- idated	Total	Average	Aver- age num- ber	Total	Average con- tract	Aver- age num- ber	Occu- pied by non-	or more per- sons
				facil- ities	facil- ities		facil- ities	With flush toilet	No flush toilet			(dollars)	of rooms		rent (dollars)	ol rooms	white	per room
A-1 1	*4047 41	1174 12	955 10	945 10	10	175 2	154 2	21		44	435 12	10000	6.1	705	47	4.8	26	150
2 3,	397 356	86 106	86 83	86 82		21	21			2	6 52	26000 4500	7.7 5.9	80 52	49 38	4.4	2	31 11
4 5.,.	918	213 4	213	212	i						5		4.0	208	47	4.3	3	64
6	29 66	10 23	9 20	9 20	• • • •	1 3	1 3	***		•••	10 19	13000 12500	6.4	•••	• • • •			•••
8 9	*71 116	19	31 16	16 31	• • • • • • • • • • • • • • • • • • • •	10	10			8	19 22	12500 13000	6.4	25	63	4.6		2
12	87	31	18	18	•••	7	7	•••	•••	6	12		6.0	19	55	4.8	•••	2
14	72 244	25 70	11 11	11 11	• • •	8 47	4 34	4 13		6 12	6 23	4500	6.3 5.5	17 35	32 35	5.1 5.7	15	
16	138	46	32	29 34	3	14	12	. 2			16	5000 6500	5.5 5.6	28 21	35 42	4.8 5.4		3
18.,,	137 *102	41 28	35	35	•••	4	4	•••	:::	2	20 13	9000	6.2	20 15	107	5.4		5
20	*158 154	41 52	26 34 52	26 34 51	1	7	7	• • •	• • • • • • • • • • • • • • • • • • • •		14 28	14000	5.9	27 23	52 56	5.2	2	10 3 1 5 3 3 2
22 23	160 103	53 30	48 29	48 29	•••	5 1	5 1	• • • • • • • • • • • • • • • • • • • •	•••	,,,	24 16	11000	6.5	26 14	50 63	5•4 5•6		3
24 25	88 97	31 36	31 36	31 36	•••				• • • • • • • • • • • • • • • • • • • •	***	17 23	9500 10500	6.0	13 13	54 53	5•1 5•6		1
26 27	37 69	14 25	14 15	14 15	• • •	7	7		***		6 17	4500	6.5 5.5	7	58 39	5.6	1 :::	1
28	56 47	16 11	8	8	• • •	7	7	• • • •	• • • •	1 2	8	6000	5.8	8 7	41 32	4.8	1	3 2
30	89 87	33 27	26 15	24 14	2	7 12	5 12	2	:::	•••	10 14	4500 5000	6+4	20 13	35 30	4.8 5.6	2	2
A-2	*3735	1239	826	811	15	343	294	49		70	351	15000	6.1	813	62	4.8	241	108
1 5	91 89	26 28	26 28	26 28	* * *	***	***	• • •	:::	***	26 28 32	23000 23000	6.0	411	***	***		2 3
6 7	744 **45	344 12	344 12	344 12		***			***	• • • •	12	23000 23000	6.1	280	98	4.1	•••	
9	26 14	8	8	8	***	***				***	8	18500	6.5				***	:::
10.,.	**41	2	:::			***		•••	***	***	***		• • •					
12	138	49	38	38	,	5	5	•••	•••	6	30	12500	6.8	18	141	5.8	•••	1
15	278 209	68 71	68 63	68 58	5	8	8	:::			2 24	8500	5.9	66 47	49 35 33	4.3 5.4	5	26 4
17***	68° *487	23 152	18 66	18	5	3 66	3 59	7	:::	20	10 50	6500 5500	6.7	97	34	5.6	47	10
20	545 10	147	77	76	1	63	55	8	***	7	44	6000	6.0	97	38	5.3	43	23
23	13 154	3 32	:::	:::		29	23		• • • •	3	11	5000	6.1	21	70	6.2	14	8
25	376 232	117	47 9	44	3	68 60	49 54	19	:::	17	29 28	5500 4500	6 · 2 5 · 8	78 50	32 35	5.1 5.3	41 54	16
27	173	66	16	15	i	38	35	3	···	12	14	•••	6.1	41	37	4.8	27	[ 4

## Table 2.—CHARACTERISTICS OF HOUSING UNITS, BY BLOCKS: 1960—Con.

200				All housir	ng units	by conditi	on and pl	umbing					Осси	pied hou	sing units			
n.				Sound			Deterio	rating			Ow	ner occupie			ter occup			
Blocks within census tracts	Total popu- lation	Total	Total	With all plumbing facilities	Lack- ing some or all facil- ities	Total	With all plumbing facilities	Lack some of facili With flush toilet	or all	Dilap- idated	Total	Average value (dollars)	Average number of rooms	Total	Average con- tract rent (dollars)	Average number of rooms	Occu- pied by non- white	or more per- sons per room
A-3 3 5 6 7 10	*6036 8 122 149 54 227 4 10 3	1843 4 36 38 15 64 1 4	1597 11 29 15 62	1544 11 29 15 62	53	236 25 9	205	30	1	10	914 20 24 8 45	12000 12000 12500 12500	6.1 5.6 5.9 5.8 6.5	883 15 14 7 18	48 47 47 52 61	5.4 4.6 4.4 5.0 4.8	13	104
13 14 15 16 17 19 20 21	**49 58 58 21 421 12 11 19 89 78	12 28 18 5 124 4 3 54 24 28	12 28 18 5 121  54 28	12 28 18 5 121  5 24 28	***	2	2			1	8 18 13 5 90  4 21 27	14000 12000 9000 13000 14500 	5.6 6.3 6.1 5.8 6.4	4 10 5 32 	***	5.2	1	1
23 24 25 26 28 29 30 31	73 89 44 197 22 183 489 61 204 *222	24 28 13 59 7 57 133 16 65	24 28 13 51 7 53 72 12 63 65	24 28 13 51 6 52 71 12 61 64	1 1 1 2 2 1	61 4 2 4	8 4 59 4	2		•••	24 25 11 27 5 22 37 7 28 25	19500 22000 21000 9500  10000 7000 8000 12000	6.5 6.8 6.5 6.4 5.4 6.5 5.9 5.4 6.4 7.0	2 2 32 34 91 91 36	52 43 39 43	5.3		1
33 34 35 36 37 39 40 41 44	163 **30 *130 20 96 12 663 618 358	190 195 120	53 9 37 5 29 155 185 114 93	51 9 35 36  148 173 111 87	2 2 2 3 7 12 3 6	35 8 6	29 8 6	5	1	2	5 5 19 3 17 90 83 44 53	10000 6500 8500 7500 8000 7500	6.4 6.8 7.2 6.5 6.1 6.0 6.2 6.0	47 4 18 2 12 12 97 103 71	62 48 46 42 53	5.8 5.8	2	· '
46 47 48	376 157 83	57	105 38 6	95 38 6	10	14 17 17	10 11 12	4 6 5	•••	2	60 24 4	5500 4500	5.7 6.0	59 29 17	35	5.0		.
A-4 10 12 14 15 16 17	*5988 33 181 103 635 110 22 36 18	11 51 27 264 36 8			1	108 2 9 2 3 3	105 2 9 2 2	1		1	1268 11 47 25 114 36 8 11	5500 9000 16000 22000 27000 29000 20000	.,,	864 4 2 144	87	3-3	2)	
20 · · · 21 · · · · 22 · · · · 23 · · · · 24 · · · · 25 · · · · 26 · · · · 27 · · · · 28 · · · · 30 · · · · · 30 · · · ·	62 109 9	26 21 29 4 34 2 21 44 7 35 2 291	26 21 29 34 21 44 33	26 21 29 34 21 44 33		2	2	•••		•••	13 19 17 24 31 19 33 21 43	19000 20000 21000 16000 16500 17000 18500	5.6 5.1 6.8 6.0 6.4 6.2 6.2	20 4 4 3 2 11 12 246	85	5.5 5.5 4.6	• • • • • • • • • • • • • • • • • • • •	
31 32 33 34 35 36 37 38 39	140 89 77 33 44 77 44 56	9 27 24 24 3 12 3 14 7 26 1 22	27 22 11 13 26 21 21 21	27 22 11 13 26 22		2 1 1	2 1 1	•••			12	18500 18500 20000 19000 19000 22000	6.0 6.8 7.0 7.0 7.1 6.1 5.7 6.1	12	2 112	4.6 6.4 2.4 3.6	4	
41 42 43 44 45 47 48 49	6 42 3 11 17 *7 6 6	0 24 1 157 6 14 7 36 2 4	7 152 1 152 1 25 1 25 1 26 1 26 1 26 1 26 1 26	152 152 152 153 153 154 154 154 154 154 154 154 154 154 154	2	5 2 14 12	14 12	***			19 70 9 29 38 22 22	22000 23000 16000 17000 17000 18000 16000	6.3 6.6 6.6 7.6 7.0 6.0	8	7 9: 4 ••• 1 •••	5.4	1	
51 52							7	2	:::						7 8			

# Table 2.—CHARACTERISTICS OF HOUSING UNITS, BY BLOCKS: 1960—Con.

<del></del>		,		All housi	ng units	by condi	ion and p	lumbing					Occi	pied hou	sing units			
				Sound			Deteri	orating			Ow	ner occupi	ed	Ren	iter occup	ied		
Blocks within census tracts	Total popu- lation	Total	Total	With all plumb- ing facil- ities	Lack- ing some or all facil- ities	Total	With all plumbing facil-ities	some facil With flush	ities No flush	Dilap- idated	Total	Average value (dollars)	Aver- age num- ber of	Total	Average con- tract rent (dollars)	Aver- age num- ber of rooms	Occu- pied by non- white	1.01 or more per- sons per room
53 54 55 56 57 58 59	434 75 62 488 73 79 80 93	147 29 24 176 26 31 30 33	144 29 24 142 26 31 30	144 29 24 142 26 31 30	•••	34	34	toilet	toilet	***	64 27 23 69 25 22 16 22	16000 19500 18500 20000 18500 13500 13500	6.4 6.2 6.2 7.4 6.2 5.7 6.1	79 2 1 105 1 9 13	80  86 81 103 69	5.4 ••• 4.6 ••• 5.7 4.2 5.8	* * * * * * * * * * * * * * * * * * *	2
A-5 2 3 4 5 6 8 9	**7547 166 86 113 145 270 308 317 152 109	2006 51 31 39 56 95 107 99 66 41	1977 51 31 39 55 95 107 98 66 41	1944 51 31 39 55 95 106 98 66	33	29	27	2		* * * * * * * * * * * * * * * * * * *	1008 25 18 26 28 41 49 55 23	15500 11500 16500 12000 19500 19500 18500 17000 16500 12500	6.7 6.4 6.3 6.2 5.9 7.4 7.8 7.3 7.6 7.0	949 26 11 13 26 54 55 40 16	77 58 61 92 77 121 157 77 57	4.9 6.0 4.5 5.5 5.5 4.4 3.8 5.0 3.0	.2	36 3 1  1  5
10 12 13 14 15 16 17 18	113 83 29 105 156 170 116 171 117 **82	38 29 12 39 55 58 40 60 36	38 29 12 37 55 55 40 60 36	38 29 11 30 53 55 40 60 36 20	1 7 2	2	3	• • • • • • • • • • • • • • • • • • •	•••		23 12 2 16 25 25 29 47 23 8	13000 15000 9000 10500 13500 10500	6.4 7.0 5.9 6.0 6.3 6.1 6.8 5.9	15 17 9 22 28 29 10 12 13	64 63 50 45 59 68 55 58 71 68	5.5 4.4 5.7 5.8 5.8 5.9 4.7 5.9		1
20 21 23 24 25 26 27 28 29	28 37 85 77 111 47 96 **87 60 *91	10 16 28 26 34 22 37 22 29 32	10 16 27 26 34 22 37 22 29 32	10 16 27 26 34 22 36 22 29 32	1			0 0 0 0 0 0 0 0 0 0 0 0 0 0 0 0 0 0 0	0.0 0.0 0.0 0.0 0.0 0.0 0.0 0.0	1 0 1 2 0 0 0 3 0 0 0 4 0 6 0 0 6 0 0 6 0 0 6 0 0 6 0 0 6 0 0 6 0 0 6 0 0 6 0 0	6 8 9 14 25 6 16 12 10	13000 18000 13000 17000 20000 18000 18500	6.3 6.4 7.3 6.1 7.1 7.2 9.4 6.6 7.2	2 8 18 12 9 16 21 10 17	57 90 76 76 87 65 91 79	3.8 4.7 5.3 5.6 4.4 3.2 5.4 3.5 4.5	1	1 1 1
30 31 32 33 34 35 37 38	60 57 129 114 **229 36 177 217 138	23 18 46 41 16 49 81 51	23 18 46 41 16 37 78 50 43	23 18 46 41 16 37 77 50 43	1	12	12	0 0	•••		14 10 11 19 10 20 48 36	18500 12500  14000 16500 12500 15000	5.6 6.0 5.9 6.3 6.7 7.3 6.8 6.4	9 8 35 21 5 29 32 15	78 69 65 85 70 69 66 71	3.1 5.3 4.8 5.6 4.8 5.8 5.6 5.3	.1	1 1 2 2 2
41 42 43 45 46 47 49 50	**228 **570 **210 160 166 1 140 172 **158	38 83 56 52 3 48 57 52 4	36 83 56 51 47 57	36 68 56 51 47 57	15	2	1	2 0		***	11 28 30 36 21 31 27	20000 18500 13000 14500 11500 15500	7.6 8.2 6.3 6.3 6.3 6.4	27 47 25 16 27 24 23	67 80 73 68 72 71 58	3.4 4.0 5.6 5.9 5.9 5.9 5.9		1 3
52	**931	. 12	12	12	•••	•••	•••	•••	•••	•••	2	•••	•••	10	65	4.0	•••	•••
A-6 2 3 4 5 6 7	*4787 129 88 185 129 *174 **170 27 127 *201	1741 50 32 69 47 60 29 9 45	1572 23 26 19 38 44 18 9 41 65	1483 222 164 34 40 15 41 64	89 1 4 3 4 4 5	107 23 6 10 8 15 5	78 22 4 5 4 1	2 1 N 4 4 4 4 4 4 4 4 4 4 4 4 4 4 4 4 4 4	1	62 4 40 1 1 6	538 4 6 6 18 29 6 1 19	8000 5000 8500 6000 6000  9000 6500	5.9 5.7 5.5 5.2 5.6 5.7 6.0 5.9	1116 42 26 59 26 29 22 8 25 33	47 51 34 31 48 33 35 57 52 60	5.0 4.8 4.9 4.5 5.4 4.9 4.5 6.3 5.1	1	83 4 6 3 6
11 12 13 14 15 16 17 18	86 176 *425 91 171 **249 138 304 288 52	36 47 150 40 60 86 60 111 103	36 47 150 40 60 86 60 110	34 449 40 60 86 56 99 85	2 1 1 1 1 1 7 1		1				6 21 46 13 27 26 20 27 26	9000 12000 9000 5500 9500 9500 10500 6000 6500	6.5 6.2 6.1 6.5 6.3 5.5 5.7 6.2 6.0	28 25 100 24 29 51 37 81 75	63 62 59 60 57 51 48 47 37	4.9 5.9 5.4 4.0 5.6 5.0 4.8 5.2 4.5	3	57 11 18 36 3
21 22 23 24 25	**150 225 248 237 218	40 83 102 99 84	38 80 96 95 68	36 67 93 87 62	2 13 3 8 6	1 2 6 4 11	1 2 6 4 9	***	***	1	4 46 40 39 24	6500 7500 7500 11000	5.9 5.5 5.7 6.3	33 36 60 53 57	43 42 44 47 40	4.2	•••	4 5 2 4 2

#### Table 2.—CHARACTERISTICS OF HOUSING UNITS, BY BLOCKS: 1960—Con.

				/	All housin	g units !	by conditi	ion and pl	umbing		<u> </u>			Occu	pied hou	sing units		<del></del>	
-					Sound			Deterio				Ow	ner occupie	ed l	Ren	iter occupi	ed		<u> </u>
Blocks within census tracts	Total popu- lation	Tote	1	Total	With all plumb-	Lack- ing some	Total	With all plumb-	Lack some o facili	or all	Dilap- idated	Total	Average value	Aver- age num-	Total	Average con- tract	Aver- age num-	Occu- pied by	1.01 or more per- sons
	· · · · · · · · · · · · · · · · · · ·			Total	ing facil- ities	or all facil- ities	Total	ing facil- ities	With flush toilet	No Ilush toilet		Total	(dollars)	of rooms	Total	rent (dollars)	ber of rooms	non- white	per room
26 27 28 29	*91 113 188 *107	1 :	46 50 71 47	40 47 68 47	40 47 68 47	•••	3 3	3 3 3	•••	•••	3	5 8 25 11	9000	5.2 5.3 6.0 5.8	29 37 45 31	42 45 49 51	4.7 4.6 5.1 4.6		3 5 2
2 3 4 5 6 7 8 9	*6477 136 136 58 200 234 279 **367 372	1 1 1	73 50 50 23 62 85 08 43 24	1824 50 50 21 56 84 101 127 120	1740 50 50 20 54 78 96 108 112	84 1 2 6 5 19 8	419 2 4 1 7 16 2	368 1 4 7 14 2	51		2	841 1 16 33 29 33 40 49	7500 9500 8000 6500 8000 7500	5.8 5.8 5.5 5.5 6.0	1355 48 48 6 28 54 70 98 69	53 42 44 50 47	4.8 3.8 5.8	1	1 2 2 4
11 12 13 14 16 20 21 22 23	305 136 137 14 43 23 139 131		00 50 50 14 43 45 45 34	98 50 50 3 14 6 25 38 16 21	97 50 50 3 14 6 25 38 15		2  2  18 7 18	7 18		•••	•••		13000 13000 7500	5.7	18	90 90 90 5 5 5 5 5 5 5 5 5 5	3.9 4.0 6.2 6.1 5.7		
25 26 27 29 30 31 32 33	26: 380 29: 44: 36 20: 15: 8: 25:	5 5 1 1 4 6 8	86 119 113 173 132 71 48 33 93	61 35 10 146 121 63 48 33 93	133 110 57 48 33	13	71 100 24	61 83 19 7 5	10 17 5 2		13	3 41 3 31 3 41 2 50 2 36 19	5500 7500 6000 6500 6500 9 4000 9 5500	5.6 6.5 5.8 5.8 6.0 6.2 6.3 5.9	7: 8 12: 7: 3: 2: 1: 6	5 39 1 47 2 48 2 38 5 39 4 30 1 30	5. 7 4. 3 5. 5 5. 5 5. 5 5.	2 1 3 1 5 1 5 1	6 6 0 6 2
35 36 37 38	16	4	39 54 42 49 50	31 28 42 24 25	42 42 24		26	26		• • •		10	9500 5 11000 11000	5.9	2 2	1 5' 6 4' 9 5	7 5. 9 5. 9 5.	6 7 5	i .
A-8 2 3 4 5 6 8	**26 **15 **15 20	33 30 39 32 31 38	329 86 85 60 49 44 90 64 67	1034 66 83 57 49 39 90	5 7 4 9 8 3 8 3	1 11 12 12 12 12 12 12 12 12 12 12 12 12	5 11	1 3 2 20	2 2 1			6 30 1 30 2 1 • 2 • 2 • 1	0 8500 6 7500 9 3 5	5 6 6 6 6 6 6 6 6 6 6 6 6 6 6 6 6 6 6 6	1 5 1 4 8 3 6 3 5 6 5 5	5 5 7 4 19 4 15 4 15 3 17 3 10 7 19 4	4 5. 5. 0 5. 1 5. 7 5. 3 3.	4 4	1
10 11 12 13 14 15 16 17	*2°	74 91 45 42 04 07 07 35	96 97 129 137 96 36 35 44	12° 10° 8° 3°	7 9 9 12 5 9 6 8 6 3	5 4 5 4 6 ••• 6	2 · · · · · · · · · · · · · · · · · · ·	6 2 1 7 2 3 1	7 9			33 6 2 . 2 . 1 8 2	4 600 5 1 0 650 7 2 800 1 500 4	6. 5. 6. 6. 6. 6.	4 5 9 8 1 10 6 4 3 5	58 4 37 4 52 5 53 5 19 4 29 4	8 4 0 4 14 5 17 6 10 4	5 5 6 8	24 23 11
A-9 2 3 5 6 7 8	2 2 3 3 4 4 1	07 93 55 57 44 42 76 506	1793 87 91 118 125 188 46 51 109	3 1 1 16 3	1 2 8 1 0 3 3 15	27 88 9 11 59 37	1 7 7 7 1	30 2 18 4 72 7 75 6 17 1 4 6	3 10 17 15 3 6	7 7 2 8 2 1		26 25 3 3 16 4 5 7 2 5 7 3 7 3 7	7 700 39 450 45 500 28 55 550 13 •• 13 450 25 450	00 6. 00 5. 00 5. 00 5. 00 5. 00 5.	3 9 9 5 0 1 0 2 7	47 46 63 83 33 31 38 73 88	53 5 540 5 51 4 51 4 51 4 51 5 42 5 42 5 55 4	•5 •6 •6 •4 •3 •4 •6	20 13 15 19 10 4 3 35 40
10. 11. 12. 13.	::   3	581 561 528 534	270 195 205 178	5 2	10	22 40	14	46 13 15 10	52 1 57	8 .		27 1 50 6	58 350 41 450 62 400 56 500	00 6	9 1	45 25	34 5 32 5	• 4 • 1 • 1	143 99 51
6. 7. 8.		276 141 362 364 385 259 232 71 54		9 8 3 0 6 5 8	8 86 84 15 78 51	8 62 75 91 69 49	24 9 24 9	75 43 31 18 28 37	16 72 32 1 22 11 24 20	3 . 3 . 9 . 7 . 4 .		12 17 16 4 ••• 6	2 .	00 60 00 60 00 50 00 60 00 50	5 4 4 5	23 37 94 95 63 60 18	33 5 44 3 45 4 50 3 38 4 29 4 36 4	3.6 3.5 1.2 3.8 1.4 1.7	560 24 70 84 83 23 35 16

Table 2.—CHARACTERISTICS OF HOUSING UNITS, BY BLOCKS: 1960—Con.

				All housi	ng units	by condi	tion and p	olumbing					Oce	upied hou	ising unite	1 <del>111111111111111</del> 11		
Blocks				Sound			Deteri	orating			Ov	vner occupi	ed	Rer	iter occup	ied		1
within census tracts	Total popu- lation	Total	Total	With all plumb- ing facil- ities	Lack- ing some or all facil- ities	Total	With all plumb- ing facil- ities		king or all ities No flush toilet	Dilap- idated	Total	Average value (dollars)	Average number of rooms	Total	Average con- tract rent (dollars)	Average number of rooms	Occu- pied by non- white	1.01 or more per- sons per roon
10.,. 11 14 15 16 18	**281 376 *423 *295 25 2	130 228 169 148 20	80 207 126 111 18	34 95 117 91 18	46 112 9 20	43 20 43 32 2	24 6 33 21 2	19 14 10 11	100	7 1 5	13 24 18 14 2	5000 6500	6.5 6.0 5.5 6.8	91 176 138 122 14	43 47 53 49 51	3.3 2.7 3.6 3.0 3.8	22 67 91 40	1 1 1
2 3 4 5 6 7 8 9	**1781 98 154 **136 269 **248 18 3 **35	662 35 54 43 40 9 32 22	292 53 12 12 24 20 5	207 3 11 9 24 15 2	85 2 2 3 5 5 3	254 23 25 17 59 20 4	195 14 19 13 53 13	58 9 4 66 1	1	116 7 18 15	77 77 11 5 13 4 1	7000 6500 5500	6.4 6.0 7.5 6.2 6.2	538 23 37 35 63 30 8	37 29 27 33 48 42 39	3.462 4.62 4.65 4.5 4.1 3.9 4.2 1.3	285 15 34 33 51 16	•
11 12 17 18 19 21 22 23	1 4 21 5 32 44 108 69 65	1 4 21 4 11 21 35 43 27	21 11 21 21 5	11 8 17 20 5	10	14 12 8	14 11 5	1 3		26	1 2			21 11 19 31 37 22	60 36 48 30 29 26	1.1 4.5 5.8 5.2 3.0 2.8	10 18 9 5	
25 26 27 30 32 35 37 38 39	22 22 1 10 15 46 17 *107 84	22 14 4 7 15 27 17 28 21	22 14 7 15 4 17 2	22 10 7 15 3 1 2	1 16	23	8 26 7	15		14	11 13 3	000 000 000 000 000 000 000		22 9 • 7 15 26 16 25 18	33 43 46 46 46 339 2	1.0 2.9 1.7 2.0 2.2 1.0 5.5	12 18 1 21 7	
40 41 42 61	39 47 11 4	14 10 4 4	3 2	2	2	4 2	1 2 •••	3	•••	7 6	6 7 •••	10500 4000	6.8	8 3	22	4.8	4 5	,
12 2 3 4 5 8 9	*1897 *158 **43 168 **120 54 80	1349 53 10 143 86 31 35 4 3	1090 4 143 77 9 1	859  4 131 73 9 1	231	231 53 6  9 22 34	176 47 6  7 22 19	55 6  2 		28	77 10 1 5 2 8 8	11000 7500  6000	6.2 8.7 5.8 4.1 5.5	1067 39 9 121 66 21 25	61 45 72 68 59 96 32	2.8 5.2 3.0 2.8 3.5 5.4	43	
11 12 13 14 15 17 18 19 20	5 234 *126 20 **37 128 123 143 6 *47	2 199 87 9 41 100 55 120	184 74 9 36 100 18 106	134 55 7 26 88 18 98	50 19 2 10 12 8	15 13 5 35 10	12 3 4 25 8	3 10 1 10 2		2 4	10 2 2 2 2 3 9 2	* * * * * * * * * * * * * * * * * * *	7.3	146 67 6 19 77 45 111	54 64 51 64 33 53	2.66 3.45 66 6 . 0	1	•
22 23 24 25 26 27 28 29 31	7 77 32 45 21 7 4 13	2 72 19 37 20 3 2 6 4	72 12 9 19  6	59 10 9 19	13 2	7 6 1	7 6 1			22	1 1 1 1 1 1 1 1 1 1 1 1 1 1 1 1 1 1 1 1			68 16 20 16	68 80 60 63  39	1.3 3.7 2.9 2.8 	5 16 1	•
35 36 37 40	10 41 68 20	7 36 82 16	7 32 82 9	7 31 4 6	1 78 3	7	4	5	•••	•••	1	•••	• • • • • • • • • • • • • • • • • • • •	5 34 62 16	68 55 41 47	3.0 2.0 1.2 2.4	••• 9 2	•
A-13 2 3 4 5 6	*3455 *391 279 219 370 *294 461 239	2069 290 186 134 252 210 326 149	1528 224 162 124 136 101 233	942 104 96 75 92 43 147	586 120 66 49 44 58 86	507 66 24 10 114 107 83 45	217 28 7 9 43 32 42	290 38 17 1 71 75 41		34 2 2 10	196 25 24 14 26 15 14	8500 14000 10000 9000	5.3 5.4 6.4 5.9 3.6 4.4	1537 204 137 97 175 158 241 124	48 46 44 49 47 55 49	2.6 2.3 2.2 2.8 2.2 2.0 2.7 2.1	101 2 3 2 25 1	14 1 1 1 1 2

#### Table 2.—CHARACTERISTICS OF HOUSING UNITS, BY BLOCKS: 1960—Con.

				A	ll housin	g units l	oy condit	on and p	lumbing						ipied hou	sing units			
Blocks	Total				ound T			Deterio		,		Ow	ner occupi		Ren	ter occup			1.01
within census tracts	popu- lation	Tota	ر 1 لد	Гotal	With all plumb- ing	Lack- ing some or all	Total	With all plumb- ing	Lack some facili	or all ties	Dilap- idated	Total	Average value	Aver- age num- ber	Total	Average con- tract	Aver- age num- ber	Occu- pied by non-	more per- sons
- Marie - America - Americ	· <b>***</b>				facil- ities	facil- ities		facil- ities	With flush toilet	No flush toilet			(dollars)	of rooms		rent (dollars)	of rooms	white	room
8 9 10 12 13	47 *147 *202 *306 **199 **213 *88	12	29 58 92 22 65 01	28 57 88 90 60 73 48	15 45 54 83 54 63	13 12 34 7 6 10	1 4 26 3 16 7	1 14 24 2 10	2 1 6 6	***	6 2 12	1 10 16 24 5 13	6500 8000 6000	8.1 6.0 6.2 6.4 4.8	28 37 72 88 54 78 44	53	2.5 4.1 3.0 3.8 3.5 2.8 2.5	5	
4-14	*3395 5 **173 67 **75 *335 101 394	2	40 1 79 2 32 58 23 67 00	79 32 58 223 67 293	1844  79  32 58 219 64 281	87  4 3 12	105	74	30		4	224 6 5 7 23 5 17	14500 14500 18500 14500 27000	7.0	1665 71 23 38 178 49 270	75 61 76 70 60	3.8 3.3 3.2 4.1 2.3		
11 12 13 14 15 16 17	221 *361 *351 **237 332 *219 **219		43 97 32 54 87 41 49 74	143 197 114 141 142 119 146 74	141 197 97 139 122 105 139 68	2 17 2 20 14 7	18 13 44 22		23	1	3	17 43 16	12500 5500 8000 11500 10500	6.8 6.9 6.6 6.7 7.6 8.6	175 91 129 130 111	97 60 54 55 1 67	4.0 3.3 2.5 2.9 3.1	5 1.	1 3 2 6
A-15 2 3, 4 5 6 7	*25° *15° **5	2 5 2 5 8 7 2	94 106 98 70 28 70 81 59 12	1607 77 97 69 28 68 79 53 7	1591 75 97 69 28 68 78 53		29 1 1 1 2 2 2 5	1 1 2 2 1 5		• • •		45 47 27 13 37 24	7 12000 7 12000 7 12000 7 11500 9 12500 1 10500	6.4 6.3 6.4 7.3 6.4 6.5	60 44 51 51 51 51 51 51 51 51 51 51 51 51 51	0 66 9 6 1 6 7 5 2 6 1 6 2 10 8 6	5. 1 4. 3 4. 5 6. 4 5. 4 4.	5 3 3 4 2 8 8 4 9	
10 11 12 14 15 16 17	15 18 *20 1 4 9 1 **15	4 5 7 3 0 6 7 8 8	41 55 70 12 34 45 47 57	40 53 64 6 12 34 43 46 55	40 53 64 6 12 34 43 46			2				1 2 3	2 1650 950 5 2 2000 3 6 2000 0 2300	0 6.5 0 5.6 6.6 0 6.6 7.6	2 6 6 2 0 2 2 5 1 1	3 7 1 6 1 7 6 0 7 6 7 8 7	6 5. 5 4. 6 5. 2 5.	7	
20 • • 21 • • 22 • • 23 • • 24 • • 25 • • 26 • • 27 • • 28 • •	. 20 21 . **35 . **2 . *1	12 71 51 87 12 95	90 69 67 101 47 49 60 95 322	80 59 49 83 47 49 60 87	80 41 81 44 44 66	5	5 1 5 1 5 1 5 1 5 1 5 1 5 1 5 1 5 1 5 1	7 1 1 6 1 1 1 1 1 1 1 1 1 1 1 1 1 1 1 1	7	6		1 2 2 2 1 1 • 2	1 1500 4 1350	7 · 7 · 6 · 4 · 7 · 6 · 6 · 6 · 6 · 6 · 6 · 6 · 6 · 6	8 3 0 3 0 7 8 5 2 4	57 6 58 6 71 6 56 6 26 7	8 3 7 5 2 3	1 2 4 4	1 2 1 1 1 1 1 1 1 1 1 1 1 1 1 1 1 1 1 1
A-16 2 3 4 5 6 7. 8.	*4 *4 2 1	98 39 86 06 78 14 33 62 99	1709 149 148 77 66 32 48 18 27	1670 145 145 77 63 32 45	13 14 7 6 3 4	8 7 3	1	3	3			3	15 1550 1600 1450 150 1500 18 1550 1900 18 220 27 180	00 7 00 6 00 7 00 6 00 6 00 6 00 6 00 6	3 8 8 2 1 4 7	81 78 44 34 4	56 4 33 4 58 4 73 4 82 5	.9 .9	1
10. 11. 12. 13. 14. 15. 16.	*	125 119 59 82 77 113 109 46 189	41 34 21 33 24 40 41 14 68	3 2 3 2 4 4 1 6	1 1 3 4 0 1 4 7	34 33 .24 .40 .41 .41 .67			••			• • • • • • • • • • • • • • • • • • • •	25 160 17 140 20 165 15 165 18 210 22 165 20 155 10 155 23 200 9 140	00 6 00 6 00 6 00 6 00 6 00 6 00 6		17 1 18 6 18 18	82 75 80 84 80 80	1.4 1.2 1.5 5.4	
22 23 24 25 26 27 28	***	13 83 31 11 160 111 267 188 *160 225	46 8 6 3	2 2 1 1 8 1 7 7	1	22 11 45 53 83 64 38	3 2 2 2	8 2 1	8 2 1			•	17 185 10 140 17 19 29 95 18 90	600 6 600 6 600 6	•8 •8	5 1	72 64 56 60	5.3	***

# Albany, N.Y.

# Table 2.—CHARACTERISTICS OF HOUSING UNITS, BY BLOCKS: 1960—Con.

<del></del>					. ,			umbing					Occu	ipied hou	sing units			
				All housin Sound	g units l	by condit	ion and pl				Ow	ner occupi	ed	Ren	ter occup	ied		1.01
Blocks within census tracts	Total popu- lation	Total	Total	With all plumbing facilities	Lack- ing some or all facil- ities	Total	With all plumb- ing facil- ities	Lack some facili With flush toilet	or all	Dilap- idated	Total	Average value (dollars)	Average number of rooms	Total	Average con- tract rent (dollars)	Average number of rooms	Occupied by non- white	or more per- sons per room
30 31 32 33 35 35 36	255 109 27 24 9 18 32 243 287	77 39 8 8 2 5 9 77 117	72 37 5 8  5 9 77	72 36 5 8  5 9 77 116	1	5 2 3	4 2 3	1	0 0 0 0 0 0 0 0 0 0 0 0 0 0 0 0 0 0		41 18 6 5 4 7 55 45	11500 9000  14000 14500 16000	6.2 6.3 6.0 5.6  6.9 6.4 6.1	36 20 2 3 3 1 2 20 70	86 68  71 79	5.7 5.6   5.4 4.4	***	6
A-17, 2 3 4 5 6 8	*4980 125 70 8 18 18 57 42 104 51	1624 36 20 2 4 5 15 12 28	1525 36 20 4 15 12 28	1510 36 20  4 15 12 28 11	15	99	1	000	0 0 0 0 0 0		800 30 19  4 15 12 27	22000 24000 35000 13500 23000 25000 23000	7.1 8.0 8.7  5.1 7.5	787	82	4.4		2
10 12 13 14 15 16 17 18	69 77: 31: 30: 65: 58: 121: 138: 48: 25:	24 26 10 24 22 60 42 12 8	24 26 10 24 22 53 42 12 8	24 26 9 10 24 22 53 42 12 8	***	· · · · · · · · · · · · · · · · · · ·	7				22 26 9 10 24 11 20 26 12	25000 27000 32000 38000 37000 29000 21000 26000 28000	8 • 1 7 • 8 8 • 2 8 • 8	1 11 37 16	93	:::		2
21 22 23 25 27 28 29 31	229 **532 9 *146 98 68 274 184 23 21	71 85 3 54 47 24 96 94 13	67 79 52 47 24 96 93	67 79 52 47 24 84 93	12	2	2 1 2 2				65 1 29 4 18 37 29 2	14500 24000 15000	6.4 7.7 6.8 6.9	55 83 25 42 65 60	76 76 76 88 72 65	4.9 4.3 3.6 5.5 4.1 2.7	2	1 1 2 2 2 2 1
33 34 35 36 37 38 40 41	82 149 166 193 88 25 40 27 110	25 52 46 56 28 16 11 12 59	25 38 41 52 28 11 12 59	59	3	14 5 4				•••	16 18 21 28 14	14500 17500 16000 17500	7.4 7.0 6.6 7.0 5.3	23 26 14	82 84 95 78 73 114 87	4.9 6.3 5.7 3 4.2 4.0 4.0		2 2 2 2 2 2 2 2 2 2 2 2 2 2 2 2 2 2 2 2
43 44 45 46 47 48 49 50 51	213 123 118 65 33 23 37 54 93	16	5 16 18 28	36 19 12 5 16 18 28		2	•••			•••	22	20000 25000 22000 22000 16500 15000 2 18000	7.6 7.0 7.7 0 6.7 0 6.8 0 6.6	35	90 96 96 97 97 97 97 97 97	4.5 4.5 6.7 4.5 6.7	2	1
53 54 55 56	130 132 124 81	38 55	29	35 29	***	1 3 26	26				19	14000	7.0	35	3 78	3 4.0		1
A-18 1 3 4 6 7 8	154 51 5 28 40 27	16 3 2 6 12 9	54 15 ••• 5 11 9	54 15 5 11 9	***	40 2 1 1 1 2	1 •••• 1 1 ••••				40 13 14 15 12	15000 14000 14000 15000 15000 16000 14000	5.7 5.2 6.0 5.1 5.3 5.8		5 86 5	5 4.1		1 2
11 12 13 14 16 16 17 18 20	19 62 54 52 68 15 70 50	15 16 24 5 22 16 16 16 16	29 15 14 19 3 20 16	29 15 14 19 3 3 3 20 16 7 5			1 2 5 5 2 2 2 2 1				11 12 12 12 12 12 12 12 12 12 12 12 12 1	5 14000 5 13500 6 11500 14500 5 11000 8 11500 4 14500 5 13000	5.8 5.0 5.5 5.5 5.2 5.2 5.4 5.6		2	3.5		1 1 2

#### Table 2.—CHARACTERISTICS OF HOUSING UNITS, BY BLOCKS: 1960—Con.

				All housir	ng units	by conditi	ion and pl	umbing					Occu	pied hous	sing units			
DI.				Sound			Deterio	rating			Ow	ner occupie	ed	Ren	ter occupi	ed		1.0
Blocks within census tracts	Total popu- lation	Total	Total	With all plumb- ing facil- ities	Lack- ing some or all facil- ities	Total	With all plumb- ing facil- ities	Lack some of facili With flush toilet	or all	Dilap- idated	Total	Average value (dollars)	Average number of rooms	Total	Average con- tract rent (dollars)	Average number of rooms	Occu- pied by non- white	per sor pe
22 23 24 25 26 27 28 29 30	50 64 3 56 62 22 25 63 88	16 17 1 16 15 5 8 18 28 35	15 15 14 15 5 7 18 28	15 15 14 15 5 7 18 28 35		1 2	1 2 2 2 1	•••			13 15 15 13 5 8 14 28 30	14000 17000 13000 15000 15000 12500 13000 13000	5.8 5.8 5.5 5.6 5.6 6.14 8	3 2 1 2 3		- 0 0 0 0 0 0 0 0 0 0 0 0 0 0 0 0 0 0 0	0 0	
32 33 34 35 36 37 38 40	66 45 34 24 84 230 8 60 70 27	28 16 14 30 69 2	16 14 8 30 69	69 16 19	***	1	1	0 0 0 0 0 0	•••		7 8 9 6 19 57	14000 13500 11500 14000 15000 14000 14500	5.9 6.0 5.5 5.5 5.5 7.2	20 8 5 2 11 12 •••	63 75 69 87	4.2 4.3 3.2 4.0 4.7 5.1 4.3	**************************************	
42 45 46 47 48 50 51 52	26 51 12 40 45 55 46 62	1; 20 1; 21 22	12	129		1				3	19 7 15 23	14000 15000 20000	6.3 5.1 6.2	5	64	5.6 3.0		
54 55 63 64 65 67 74	136 146 45	2 4 4 5 1	4 4 4 5 1 2 · ·	26 4 4 4 5	1						25 37 39	28000 17000 16500 19000	7.7 5.7 6.0 6.4		72	3-4-1	5	
82 83 84 85 86 87 89 90	15: 23: 1: 1: 3: 6: 13: 5:	5 4 9 7 8 1 5 1 0 1 3 5	9 4 8 7 4 · · · · · · · · · · · · · · · · · · ·	8 41 6 7	1	1 2	2				3° 5° 10° 10° 10° 10° 10° 10° 10° 10° 10° 10	7 16500 7 17500 0 22000 7 17500 1 17000 5 21000	5.9 6.0 6.2 5.8 5.8 5.8		2	4.4	9	
92 93 96 98 99 100 101	9 10 12 8 12	4 2 1 4 2 18 18	19 10 18 14 14 15 10 10 10 10 10 10 10 10 10 10 10 10 10	27 2 29 4 30 3 44 4 50 3 29 2	7						2 2 3 2 3 2 2 2 2	5 3200 8 2300 8 2500 2 1850 2 2100 4 1850 6 2400	7 · 6 · 6 · 6 · 6 · 6 · 6 · 6 · 6 · 6 ·	1 · · · 3 · · · · · · · · · · · · · · ·	1 7	8 4. 8 4.	9	
104 105 106 108 109 110 112 113		91 14 02 53 71 72 91	18 28 18 20 49 30	54 28 28 20 20 48 30	8	2		1			22	2 3300 6 3100 7 3100 9 2800 6 3000 2400 2400 1 2000	0 7. 0 7. 0 7. 0 7. 0 7. 0 6. 5.	2 2 0 8 5 2 8	1		4	
114. 115. 116. 117. 118. 120. 121. 122. 123.		11 44 42 71 52 87 63 82 34 86		14 9 18 14 20 20 20 22	14 20 20 22 12		2	2 1				3 2400 1 2200 6 2000 12 2200 20 2700 8 2700 22 2700 12 2500 22 2700	5. 00 7. 00 5. 00 6. 00 6. 00 7. 00 7.	7 1 8 3 5 8 2	1			**
125. 126. 127. 128. 129. 130.	***	91 40 45 469 58	28 41 14 16 18 17	41 14 16 18 17	41 · · · · · · · · · · · · · · · · · · ·		••   ••	••			•	26 2400 36 2100 14 2800 16 2800 17 2100	00 7 00 7 00 7	5 . 2	1			

Table 2.—CHARACTERISTICS OF HOUSING UNITS, BY BLOCKS: 1960—Con.

		p-1001000000000000000000000000000000000		All housi	ng units	by condi	tion and p	olumbing		*****			Occi	ipied hou	sing units	200-100-100-100-100-100-100-100-100-100-	arang angga	
T				Sound	710,000,000,000,000		Deter	orating			Ov	vner occupi	ed	Ren	ter occup	ied		1.01
Blocks within census tracts	Total popu- lation	Total	Total	With all plumb- ing facil- ities	Lack- ing some or all facil- ities	Total	With all plumb- ing facil- ities	some	king or all ities No flush toilet	Dilap- idated	Total	Average value (dollars)	Average number of rooms	Total	Average con- tract rent (dollars)	Average num-ber of rooms	Occu- pied by non- white	or more per- sons per room
132 134 136 137 138 140 141	55 36 50 41 52 34 **411 71 76	1 10 15 11 18 13 7 90 19 22	10 15 11 18 13 7 90 19 22	10 15 11 18 13 7 88 19 22			*** *** *** *** *** ***				8 15 10 17 13 7 25 18 21	21000 20000 23000 21000 24000 42000 29000 24000 24000	6.40 5.47 6.49 6.49 5.55	2 1 1 1 61 1	95	4.8		1 2
145 146 147 148 150 151 152 153	74 107 258 72 81 139 74 144 72 84	27507 9274 9274 9270 9270 9270	27 350 27 240 250 27 30	27 35 90 27 24 40 23 50 27 30	•••	0 0	***	*** *** *** *** *** *** ***	4 0	***	11 34 13 26 19 22 22 47 27	20000 18000 24000 20000 27000 19500 20000 14500 13500	5.4687 5.555.65.65 5.655.65 5.655.65	16 174 18 18	89 90 99 94	4.9 5.0 5.2 4.5	***	1
A-19 1 2 4 6 7	*7161 **74 115 148 128 139 89 147 98	29 75 15 15 14 14 14 14 14 14 14 14 14 14 14 14 14	29 2178 155 35 40 49 44 23 42 28 47	29 2175 15 35 40 49 44 23 42 28	3	25	25	0 0 0 0 0 0	0 0	4	1924 15 34 40 49 43 22 41 27	18500 16500 19000 22000 21000 16500 17500 17000 18500 18000	5.6 6.3 7.2 6.9 6.1 5.6 6.8 6.7 6.1	260	79 *** *** *** *** ***	5.6	6	55
10 11 12 13 14 15 16 17	704 35 102 145 122 201 136 139 150	216 41 41 41 41 41 45 46 46	215 16 41 41 58 61 41 45 46	215 16 41 41 38 61 45 46		1		0 0 0 0 0 0 0 0 0 0 0 0 0 0 0 0 0 0 0 0	* * * * * * * * * * * * * * * * * * *		206 15 38 33 28 32 27 42 47	16000 16000 17500 17500 16500 18500 17500 15500 17000	6.1 5.9 6.5 6.1 6.1 6.1 5.8	6138 10814312	115 86 82 79 72	5.3 5.1 6.0 5.7 5.4	* * * * * * * * * * * * * * * * * * *	1 1 1 1 1 1 1
20 21 22 24 25 26 27 28	139 162 94 149 184 143 64 55 84	447 55 49 54 54 20 29 56	44 46 34 45 54 38 24 20 29 56	44 45 34 44 54 58 24 20 29 56	1	1 1 3 3	3	0 0		1	40 38 27 37 45 35 23 17 28 47	20000 15000 14500 17000 15500 20000 16000 18500 17500	6.2 6.3 6.2 7.0 6.3 5.9 5.9 6.3 6.1	398119213	72 76 85 68	5.0 5.0 5.9 6.0	****	1
30 31 32 33 34 35 36 37 38	178 189 251 144 73 148 112 4 146 160	47 63 74 45 24 45 38 1 41 49	45 61 72 45 24 45 38 •••	45 61 72 45 24 45 38		222	22 22	0 7 4 0 8 0 0 0 0 0 0 0 0 0 0 0 0 0 0 0 0			36 40 49 43 22 42 37	16500 18500 18500 16500 16500 16000 17500 15500	6.8 6.2 6.2 6.3 6.3 6.1 6.3	10 23 22 2 1 3 1	94 74 82  80 81	5.4 5.0 6.0 5.4	.1	1 1 1 1 1 1 1 1 1 1 1 1 1 1 1 1 1 1 1 1
40 41 42 43 45 46 47 48	187 139 126 47 101 148 157 176 84 95	53 40 39 16 28 45 40 528 33	53 39 39 16 28 45 40 52 28 33	53 39 39 16 28 45 40 52 28 33		1	1				42 40 36 16 27 43 38 45 27	16000 13000 18000 17000 14500 15000 15000 18500 17000	6.6 6.5 6.5 6.3 6.4 6.3 6.2 6.7 7.8	11 3 12 17 11	74  66	5.5	3	1 5 3
50 51 52 53	68 75 146 4	20 28 45 1	20 28 32	20 28 31	1	10	10	• • •	•••	3	18 24 30	14000 16500 12500	6.1	15 15	49	5.7	• • •	3
A-20 2 3 4 5 6 7	*6642 134 *207 144 179 168 88 109	2226 40 68 55 48 53 22 30	2086 40 68 49 39 51 20 27	2080 40 67 49 39 51 20 27	6	134	133	1		6	1287 21 28 27 32 27 17 15 18	12500 14000 13000 10500 13000 14000 14500 13000 23000	6.3 6.0 6.8 6.0 6.8 6.9 7.1 7.1	903 18 38 27 14 26 5 13	65 69 65 66 68 67 65 77	5.3 5.2 4.9 5.5 5.3 4.8 6.3	3	50 3 1  3

# Table 2.—CHARACTERISTICS OF HOUSING UNITS, BY BLOCKS: 1960—Con.

				All hou	ising u	nits by	condition	on and pl	umbing	······································				Occu	pied hous	sing units		<del></del>	
Blocks				Sound	l ————		т-	Deterio	rating			Ow	ner occupie	d	Ren	ter occup	ed		1.01
within census tracts	Total popu- lation	Total	Total	With all plum ing facil	b- so or - fa	cil-	Total	With all plumb- ing facil-	Lack some of facili With flush	or all	Dilap- idated	Total	Average value (dollars)	Aver- age num- ber of	Total	Average con- tract rent (dollars)	Aver- age num- ber of	Occu- pied by non- white	or more per- sons per
9 10 12 13 14 15 17 18 20 21 22	249 94 131 156 125 139 183 97 108 15 78 **64 130 187	84 32 47 52 44 48 64 32 33 4 22 42 55 57	44 45 63 31 32 24 15 35		34 32 37 32 44 48 33 33 28 36 36 52	1	1 2 6 5 2 2	ities	toilet	toilet	1 1 1 1	42 17 23 35 41 44 22 24 	20000 15500 17500 12000 12000 12000 10000 10500 11000 16000 18000	6.7 6.4 6.1 6.3 6.3 6.3 6.7 6.7 6.4 7.3	39 15 24 22 9 7 19 10 9 ••••	67 733 67 68 66 54 67 67 61  63 70 76	5.4 5.4 5.4 5.5 5.6 5.8 5.5 5.8 4.5 5.9 6.3	110000000000000000000000000000000000000	1
24 25 26 27 28	243 212 189 128 100	86 79 81 43 36	80 70 8 22 23		86 78 81 27 22	•••	1 15 14 27	1 15 14 26	1		1	45 51 31 30 21 18		6.0 6.6 6.1 6.0 5.9	33 48 50 22 17	62 61 56 61 61	5.5 4.4 4.0 5.0 4.9	1	2 1
30 31 32 33 34 35 36 36	277 134 148 124 213 265 150 44	51 20 20	3 3 3 5 6 8 8 8 9 9	3 4 5 5 4 8 0 9	38 34 35 65 84 58 20 29		8 4 1 10 10	10 10	**** **** **** **** ****			49 24 24 20 41 59 33	12000 12500 12500 12500 11500 13000 10500 11000	6.4	32 24 9	57 64 66 67 72 72 63 65 65	5.6 5.6 5.6 5.0 5.0 5.0		1 2
39 40 41 43 44 45 46 47	90 58 41 91 26 148 85	20 1 21 3 3	2 1 1 1 1 1 2 9 4	0 1 4 7 4 2 •	22 20 11 24 7 44 32	1	2	2	•••			15 20 10 22 5 25 22	12500 13500 12000 12000 12000	6.3 6.0 6.2 6.4 5.7 5.5	15	65	5.5	2	1 1
50 51 52 53	9: 9: 70	5 2 1 3 0 2 2 1	1 2	8 2 1 2 7	27 32 21 12 16	1	•••	•••	•••			20	11000 11500 12500 13000	5.7 6.0 6.0 5.6			4 4,	1	1
A-21 2 3 4 5 6 7	**31. 26 **23 **14 **39 *27 *27	2 6 17 0 12 0 12 1 15 3 16	00 3 4 17 19 19 19 19 19 19 19 19 19 19 19 19 19	59 12 13 27 75 4	161 59 90 10 96 67 136 159	99  2  3 31 8 18 3 8	169 1 3 1 18	18				2 40 20 20 20 20 20	27000 0 16500 8 10000 6 8 9000	7.4 0 6.3 0 6.4 5.6 6.4	1 3 5 5 5 1 4 9 5 5 1 2 1 2 1 2	9 8 8 8 9 9 9 9 9 9 9 9 9 9 9 9 9 9 9 9	7 4. 9 5. 2 3. 8 4. 8 3.	4 · · · · · · · · · · · · · · · · · · ·	1 5 1 5 1 6
10 11 12 14 15 20 21	**101 26 *37 27	7 17 164 175 11 172 130 153	17 6 03 35 1 27	79 17 64 02 00 26 10	73 17 6 64 102 86 20 10	14	39 33 27 6	39 30 21 5	2			3 3 2 1	2 27000 5 27000 5 14500 5 8500 8 800	7.4 0 6. 0 6. 0 5. 0 7. 0 6.	1 3 5 9 5 9 2 1	5 7 1 6 6 5 6 5 6 5 1 8	7 5. 3 5.	9	1
A-22 2 3 4 5 6 7 8	*44 3 2 1 3 2 2 2 2 2 2	00 2 71 1 59 1 85 50 1 04 04	21 2	64 07 66 97 49 74 65 63 92	1602 167 146 82 45 61 58 60 90	162 40 20 15 4 13 7 3 26	18 38 15	2 8 2 7 3 8 8 20 5 9	3 10 3 10 5 5	5		2 3 • 3 • 1 5 1 2 2 1 2 1 2	8 700 950 4 850 700 8 500 10 10 10 10 10 10 10 10 10	5. 0 5. 0 5. 5. 6. 5.	7 15 5 12 7 9 4 3 5 2 5 6 7	55 5 16 5 19 4 13 4 13 6 14 5 15 5 15 5 15 5 15 5 15 5 15 5 15 5	11 4 58 5 51 4	7 6 2 2 9 1	94 17' 11 1' 2 3 3 3 6 1
10. 11. 12. 13. 14. 15. 16.	**************************************	73  81  40  43  85  400	100 119 219 199 153 196 161 129	67 79 176 148 102 139 28 68 64	64 75 171 134 83 136 26 64	3 4 5 14 19 2	2 4 5 3 2 6 2 2	9 20 3 3 1 2 0 2 0 2 0 5	6 5 4 2 7 0 ••	3 0 7		11 27 27 27 27 27 27 27 27 27 27 27 27 27	450 22 900 36 750 27 650 23 550 37 500 35 500	0 6 0 5 0 6 0 5 0 5	6 5 1 16 4 16 0 1: 0 1: 5 1:	95 6 56 6 54 5 14 5 14 6 88	19 3 50 3 52 2 48 3 52 3 44 4	.4 .8	16 4 1 33 1'3 42 2: 17 10 22 1: 24 1: 7 1:

Table 2.—CHARACTERISTICS OF HOUSING UNITS, BY BLOCKS: 1960—Con.

				All housin	g units	by condit	on and p	lumbing					Occi	ipied hou	sing units			
D) ,				Sound			Deterio	orating			Ow	ner occupi	ed	Rer	iter occup	ied		1.01
Blocks within census tracts	Total popu- lation	Total	Total	With all plumb- ing facil- ities	Lack- ing some or all facil- ities	Total	With all plumb- ing facil- ities	Lack some facili With flush toilet	or all	Dilap- idated	Total	Average value (dollars)	Aver- age num- ber of rooms	Total	Average con- tract rent (dollars)	Average number of rooms	Occu- pied by non- white	or more per- sons per room
A-23 2 4 5 6 7 8 9	*5498 43 333 113 84 126 119 298 *342	1820 11 101 39 24 36 40 101 122 86	1341 9 75 34 18 29 32 84 116 67	1233 8 55 28 18 28 32 78 113 66	108 1 20 6  1	359 1 26 5 5 4 7	280 14 5 4 5	78	1	120 1  6 2 4 10 6	417 44 34 13 4 11 6 22 27 16	8500 4500 6000 6500 7000	5.6 6.2 6.1 6.5 5.8 5.9 6.4 5.2	1274 7 60 24 18 24 32 73 92 65	39 41 34 45 65 36 30 37 43 46	4.875.55.55.55.55.44.89	204 6 1 3 4 2 18	165 1 9 ••• 3 1 3 9 5 6
12 13 14 15 17 18 20	**240 378 110 141 201 194 35 267 385 243	88 141 38 44 55 64 9 70 128	50 55 16 38 42 52 52 101 34	44 48 15 37 39 49 6 88 98	67 11 33 34 30	34 66 12 4 12 11 3 10 21	29 63 12 3 12 11 3 4 18 25	5 3 1 6 3 1 8	***	20 10 2 1 1 1 8 6	15 29 8 14 18 13 2 24 23	5500  11500 21500	5.1 65.4 5.4 5.4 5.4 5.4 5.4 5.4 5.4	64 100 26 28 36 49 7 45 104 58	48 44 35 36 30 33 29 36 53 29	4.3 4.4 5.6 5.3 5.1 5.4 5.2 4.5 5.3	4 8 3 3 2 6 1 7 25 25	3 10 7 3 6 7 2 10 10
22 23 24 25 26 27 28 29	194 139 40 46 116 190 367 226 278	74 56 9 15 36 58 120 79 93	41 41 6 14 23 44 109 62 91	38 31 4 14 18 43 107 56 88	5 10 2  5 1 2 6	27 12 2 1 9 11 11 17 2	16 4 2 1 3 7 11 17 2	10 8	1	6 3 1  4 3	14 21 3 2 8 15 27 11	4500 4500 3500	5.6 6.1 5.4 5.7 5.2 5.3 5.6	46 23 6 13 27 37 83 60 67	27 31 34 38	4.5 4.6 6.0 4.8 4.3 5.1 4.9 4.2 5.2		12 3 2 2 5 7 11 12 5
A-24 2 3 4 5 6 9 10	*3699 *115 *295 121 144 108 42 39 45	1465 58 112 46 59 48 22 7 27 24	768 49 96 46 55 36 22 7 27	675 38 78 42 55 36 10 6 13	93 11 18 4  12 14	469 9 15 2 12	274 4 13 1 12	193 5 2 1	2	228	204 9 18 11 20 8 2	5000	5.0	33	45 48 32 37 43 36 38 32	4.0 4.9 4.4 4.9 2.6 5.3	1 14 7 6	***
12 13 14 15 16 17 18 20	10 36 93 352 276 81 248 103 139	3 19 30 117 99 30 92 35 60 55	19 27 104 62 30 82 9 17	18 27 103 57 28 75 7 12		10 26 42	2 7 33 3 9 13	1 6 4 7 17 29		1	4	•••	6.4 5.3 5.2 5.5 6.1	93 76 22 78 26 44	33 35 35 35 35 28 29	5.6 4.9 4.7 4.4 4.8 5.0 4.7	15 28 48 20	11 2 12 5 5
22 23 24 25 26 27 28 29	57 69 **62 *60 147 *121 83 *155 31 **67	24 31 29 21 62 47 32 52 11	5	19 5 4 1	2	6 36 18 21 36 6	9 5 17 14 15 19	19 4 6 17 5	• • • • • • • • • • • • • • • • • • • •		3 3 5 9 7 8 10 2	000	7 • 1 5 • 6 4 • 4 6 • 1	11 48 28 18 37	32 36 26 27 27 27 24 26	4.7 3.5 3.8 3.4 4.9 5.1 4.5	1 10 14	3 1 3 7 5 4 4 2
32 34 35 36 37 38 40 42	**16 144 70 21 48 23 3 30 16 **39	44 16 6 11 4	1	1		11 8 8 39 15	8 6 5 4 15	2 3 35		42	2		5.9	35	29 7 29 5 19 5 33 6 40 8 29	3 - 3 - 3 - 3 - 3 - 3 - 3 - 3 - 3 - 3 -	3 34 2 13 3 6 3 33 5 2 10	8 3 2 4
A-25 2 3 4 5 6 7	*4969 114 102 289 167 235 308 245 193	43 33 118 62 83 112 88 65	14 11 93 59 61 87	12 84 52 47 70 17	14	22 21 25 20 25 54	14 13 15 1 14 15	8 8 10 2 6 10 14		15	25 11 22 25 15 25 25	3500 4500	7 · 3 5 · 9 5 · 6 6 · 1 6 · 3 5 · 7 6 · 6	3 2 7: 4: 4: 7: 6	26 29 32 34 31 31 31 35 35 35 35	4.7 5.0 4.8 5.4 5.1 5.1	7 7 11 1 5 5 1 1 1 1 1 1 1 1 1 1 1 1 1 1	35 9 17 6 55 37
10 11 12 13 14	247 226 89 80 210	80 81 28 27 73	52 45 9 19	46 32 9 12 35	12 12 13 14 15 15	17 2 20 5	12	1 13		10	5 24 7 4 5 16	4500 4500	5 • 4 7 • 1 5 • 6	50 19 20 50	31 27 32 32 32	5.0 5.1 4.8 4.7	12	6 3 3 10

#### Table 2.—CHARACTERISTICS OF HOUSING UNITS, BY BLOCKS: 1960—Con.

				All housin	g units l	y condit	ion and pl	umbing					Occu	pied hou	sing units			
	ļ			Sound			Deterio	rating			Ow	ner occupio	ed	Ren	ter occupi	ed		1.01
Blocks within census tracts	Total popu- lation	Total	Total	With all plumb- ing facil-	Lack- ing some or all facil-	Total	With all plumb- ing	Lack: some o facili	rall	Dilap- idated	Total	Average value (dollars)	Aver- age num- ber of	Total	Average con- tract rent	Aver- age num- ber of	Occu- pied by non- white	or more per- sons per
	***	· · · · · · · · · · · · · · · · · · ·		ities	ities		facil- ities	flush toilet	flush toilet				rooms		(dollars)	rooms		, toom
16 · · · · 17 · · · · 18 · · · · · · · · · · · · · ·	185 130 79 102 264 16 152 95	58 47 36 40 87 54 54 24	17 216 31 57 1 26	17 19 17 23 45	2 9 8 12 1 11 2	18 19 10 9 10 4 26 18 24	13 11 4 4 4 ••• 12 11	5 8 6 5 6 4 14 7 22		23 7 20 2	6 10 5 7 18 1 8 3		5.8 6.0 5.4 6.1 5.3	44 36 25 28 64 2 41 25	27 31 34 31 29 31 29 18	4.9 4.8 4.7 5.4 5.2 4.5 4.9		12 12
26	57 122	19 44 56	5	5 1 4	1	14 42 50	15 10	14 27	•••	•••	9 7		5.8 4.7	30 33	21	4.7 4.8 5.7	30	
28 29 30 31 32 33 34 36	152 209 135 117 *91 44 44 36 33	62 45 39 27 20 21	2 7 15 22 11 9	2 7 16 1 3	5 8 6 10 6 2	50 38 24 4 9 7	9 15 3	40 41 23 24 1 9 4		10 1 5 7	10 12 7 8 6		5.6 5.6 7.7 8.0 6.8 7.6	40 26 26 16 8 5	24 26 24 29 19	4.3 5.0 5.0 4.8 4.4 6.0	34 14 18 5	1
38 42 43 48	31 19 2 17 16	1 4	7	4	1	3 7		5	•••	4	1		8.2		26	4.4	. 6	
1-26 2 3 4 5 6 7	*5297 187 561 266 149 192 122 37 **39	188 188 50 50 60 7	1 61 159 81 47 47 47 47	61 156 81 47 46	1	1 2 2 2 9	1 21 2 2 9	4		50	100 41 43 43 43 43 43 43 43	12500 9000 9500 10500 8500 10000 7 10000	6.5 5.9 6.1 6.6 6.1 6.0 7.1	2	0 64 54 1 62 5 1 5: 8 8: 5 7:	5.1 5.1 5.1 5.1 5.1 5.1 5.1	2 7 7 5 2 2 7	
10 11 12 13 14 15 16 20	7: 10: 11: 25: 11: 12: 4: 6: 33:	5 2 3 5 6 4 8 3 5 8 5 9 1 2 9 11	7 3 4 6 8 7 3 5 8 1 2	7 35 1 41 3 83 5 36 2 52 7 17 1 2	1 2 2 2 2 2 2 2 2 2 2 2 2 2 2 2 2 2 2 2	• • •	1 1 1 1 1 1 1 1 1 1 1 1 1 1 1 1 1 1 1				5	0 10000 0 11500 1 10000 7 •• 9 13500 2 9000 2 1000	6 · 2 6 · 3 6	1 2 3 3 3 3 3 3 3 4 4 4 4	6 8	1 5. 4 5. 2 5. 4 5. 5 5. 4 5. 5 5.	7 0 0 0 0 0 0 0 0 0 0 0 0 0 0 0 0 0 0 0	
22 23 24 26 27 28 29 31 32	*24 9 43 1 10 10 12 17 ***	9 3 0 13 2 8 4 6 4 24 3 9 5	8 7 4 3 7 11 3 · • • 1 1 4 17 2 1 3 2 1	7 6 3 4 2 11 4 4 9 3 3 2 1	1 6 1 0 8 2	2	3 19	7			2 8 1 1 1 3 2 1	9 1000	0 6.0 0 5.0 7.0 0 5.0 7.0	5 7 7 0 8 1 7 2	6 5	1 5. 6 5. 0 5. 1 5. 9 5.	3 1 1 7	2
33 34 36 37 38 39 40	20	59 55 52 24	8 5	60 4 3.2 13 3	7 4 1 8 6 3	3 1 0 4 7 1	4 4 4 9 1 4 3	3			4 3 1 2 4 2	9 350 500 1 650 9 650 3 650 4 650	0 6.	0 2 2 3 3 3 3 3 3 3 3 3 3 3 3 3 3 3 3 3	56 3 28 2 9 3 36 3	14 5	5 1 8 6	1

U.S. CENSUS OF HOUSING: 1960

Series HC(3)-261

CITY BLOCKS

Binghamton, N.Y.


Prepared under the supervision of WAYNE F. DAUGHERTY, Chief Housing Division



U.S. DEPARTMENT OF COMMERCE Luther H. Hodges, Secretary

BUREAU OF THE CENSUS
Richard M. Scammon, Director (From May 1, 1961)

Richard M. Scammon, Director (From May 1, 1961)
Robert W. Burgess, Director (To March 3, 1961)





# BUREAU OF THE CENSUS

RICHARD M. SCAMMON, Director (From May 1, 1961)
ROBERT W. BURGESS, Director (To March 3, 1961)

A. Ross Eckler, Deputy Director
HOWARD C. GRIEVES, Assistant Director
Conrad Taruber, Assistant Director
Morris H. Hansen, Assistant Director for Statistical Standards
Charles B. Lawrence, Jr., Assistant Director for Operations
Walter L. Kehres, Assistant Director for Administration
Calvert L. Dedrick, Chief, International Statistical Programs Office
A. W. von Struve, Acting Public Information Officer

#### Housing Division-

WAYNE F. DAUGHERTY, Chief
DANIEL B. RATHBUN, Assistant Chief
BBULAH WASHABAUGH, Special Assistant
MILTON D. LIEBERMAN, Chief, Coordination and Research

Decennial Operations Division—GLEN S. TAYLOR, Chief Electronic Systems Division—Robert F. Drury, Chief Field Division—Jefferson D. McPike, Chief Geography Division—William T. Fay, Chief Population Division—Howard G. Brunsman, Chief Statistical Methods Division—Joseph Steinberg, Chief

Library of Congress Card Number: A61-9347

#### SUGGESTED CITATION

U.S. Bureau of the Census. U.S. Consus of Housing: 1960. Vol. III, City Blocks.
Series HC(3), No. 261.
U.S. Government Printing Office, Washington, D.C., 1961.

For sale by the Superintendent of Documents, U.S. Government Printing Office, Washington 25, D.C. or any of the Field Offices of the Department of Commerce - Price 25 cents.

Binghamton, N.Y.

Table 1.—CHARACTERISTICS OF HOUSING UNITS, FOR THE CITY: 1960

Subject	Number	Percent	Subject	Number	Percent
All housing units	24,763	100.0	Occupied housing units—Con.		
CONDITION AND PLUMBING			COLOR		
Sound With all plumbing facilities Lacking some or all facilities Deteriorating With all plumbing facilities Lacking some or all facilities With flush toilet No flush toilet	507 498	95.6 81.3 4.3 12.2 10.2 2.0 2.0	White Nonwhite PERSONS PER ROOM  1.00 or less 1.01 or more AVERAGE NUMBER OF ROOMS	23,601 246 22,417 1,470	98.8 1.2 93.8 6.2
Dilapidated  Occupied housing units  TENURE	23,887	100.0	Owner occupied	6.3 4.2	:::
Owner occupied	11,548 12,339	48.3 51.7	Average valuedollarsdollarsdollars	15,700 62	

NOTE .-- On the map for Singhamton approximately 740 blocks are identified.

Table 2.—CHARACTERISTICS OF HOUSING UNITS, BY BLOCKS: 1960

************	T	T		All housi	ng units	by condit	ion and p	lumbing		Parameter 11 Pl 11 Pr	**************************************		Occi	mied hou	sing units			
	1			Sound			Deteri	orating			Ow	ner occupie	ed	Ren	ter occup	ed	-	1.01
Blocks within census tracts	Total popu- lation	Total	Total	With all plumb- ing facil- ities	Lack- ing some or all facil- ities	Total	With all plumbing facilities	Lack some facil With flush	or all ities No flush	Dilap- idated	Total	Average value (dollars)	Aver- age num- ber of rooms	Total	Average con- tract rent (dollars)	Average number of rooms	Occu- pied by non- white	or more per- sons per room
B-1 2 3 5 6 8	**96 31 101 103 **137 57 79 255	1602 38 13 40 37 47 23 23 81	1357 5 11 26 23 44 23 22 75 34	1330 5 11 26 23 42 23 22 75 33	27	181  14 13 3	158 12 13 2	23 2	toilet	64 33 2 2 1	672 4 18 23 22 10 15 43	16000 14000 15500 14000 15000 15000 13500 14000	6.7 6.9 6.6 6.3 7.3 6.6	891 32 13 20 13 23 23 12 8 36	69 49 64 66 75 58 64 70	4.50 4.59 5.9 5.19 5.44 4.9	3	444 3
10 11 12 13 14 15 16 17 18	75 109 196 175 109 **116 45	45 24 32 67 55 56 38 22 45	44 24 26 38 38 47 30 22 45	44 24 26 38 38 45 30 22 43 37	2 2 7	1 6 23 13 9 8	1 6 23 13 9 1	7		6 4	23 16 20 42 40 14 12 8 31	13500 10000 12000 15500 17500 19500 23000 28000 16500 14000	6.9 6.4 7.1 6.2 6.3 7.8	21 7 11 24 13 41 26 12 12	67 60 59 75 72 63 62 42 70 75	5.1 4.75 4.75 5.02 4.59 4.69 5.09 5.09 5.09		1 2 1 2 2 2 2 2 2 2 2 2 2 2 2 2 2 2 2 2
20 21 22 23 24 25 26 27 28	243 241 63 45 135 126 99	21 14 58 51 39	24 61 89 21 14 58 51 31	24 60 89 21 14 57 48 29 16	1 3 2	1 9 1	1 9 1  8			18	22 22 28 19 9 19 14 11 9	22000 16000 20000 14500 18500 13000 18500	8.0 6.6 6.2 7.3 7.4 7.5 6.4 7.7 6.8	3 66 61 1 5 38 35 28 6	70 80 81 69 78 77	4.7 5.6 6.0 3.8 4.6 4.5 5.3	• • • •	1 1 1 1 1 1 1 1 1 1 1 1 1 1 1 1 1 1 1 1
30 31 32 33 34 35 36 37	180 155 107 95 79 45	76 60 39 27 29 16 45	35	63 59 54 26 25 25 16 34	3 2	14 4 13 2 4	5 4 13 1 4	9	•••		2 16 19 14 12 17 4 5 24	15500 14500 15500 14000 12000 12500 13000	6.3 6.4 6.4 7.3 6.6 5.0	61 56 41 25 15 10 12 37	81 71 61 71 73 68 70 62 58	4.4 3.9 4.3 4.9 4.5 5.5 4.0 4.2	2	1 3 2 2 3 1 2 2 1
8-2 1 2 3 4 5 6 7 8	• 64 • 91 • 82 • 32 • 20 • 91 • **15 • 122	21 28 30 8 7 23 24	18 28 29 8 7 23	21 38	90	202	194		•••	96	906 10 18 12 6 5 11	12500 15000 13000 14000 14000 15000 12500 12500	6.0 7.5 6.7 6.3 6.7 5.6 4.9	856 11 9 18 2 2 12 12 24	50 53 43 54  58 	4.2 3.7 4.2 3.9 4.3 4.5 4.0	5	120 1 1 1 1 1 3
10	. 81	24	23	23		1	:::	.1	•••	:::	15 19	12000 12500	6.3	9 31	41 49	4.0 3.5	:::	1 2

# Table 2.—CHARACTERISTICS OF HOUSING UNITS, BY BLOCKS: 1960—Con.

				All housin	g units	by condit	ion and pl	umbing	<del></del>			<del></del>	Occu	ipied hou	sing units			-
Blocks			· · · · · · · · · · · · · · · · · · ·	Sound			Deterio	orating			Ow	ner occupi			iter occup	ied		
within census tracts	Total popu- lation	Total	Total	With all plumb- ing facil- ities	Lack- ing some or all facil- ities	Total	With all plumbing facilities	Some facili With flush toilet	or all	Dilap- idated	Total	Average value (dollars)	Aver- age num- ber of rooms	Total	Average con- tract rent (dollars)	Average number of rooms	Occu- pied by non- white	or more per- sons per room
12*** 13*** 14*** 15*** 17*** 18*** 20***	68 219 58 48 342 411 23 45 32	24 69 18 14 107 139 6 15 10	22 51 18 14 104 127 4 15 10	22 50 18 14 86 115 4 15 9	18 18 12	2 15 3 11 2	2 15  3 10 2	1	1 0 0 0 0 0 0 0	3	14 39 16 12 79 71 5 13 8	11000 11000 11000 11000 13500 12000 8500 10000	6.2 5.7 5.9 6.5 5.9 5.8 6.2 6.4 6.3	8 29 2 27 68 1 2 1	53 48 66 49	4.4 4.3  4.1 3.9		10 6
22 23 24 25 26 27 29 30	150 100 78 129 **113 *102 *290 347 86 95	47 33 28 39 36 28 91 117 33	46 33 28 38 34 25 77 111 32 33	46 32 25 37 32 24 68 104 32	1 3 1 2 1 9 7	2 3 13 6	2 3 12 6	1		1	23 23 13 24 20 16 53 57 19	14500 11000 10000 14000 11000 11500 12000 13000 11000	6.5 5.8 5.6 5.8 5.9 6.1 5.8 6.0 6.0	24 10 15 15 16 12 36 54 14	48 507 473 55 50 56 46 45 53	4.3 4.9 3.8 3.5 4.6 4.3 4.1 4.3 4.4 4.2	*** *** *** *** *** *** ***	3 1 3 3 3 2 5 7
32 34 35 36 37 39 40	116 *76 **259 126 95 110 70 93 86 149	4556451 35044 353334 44	40 16 57 30 28 28 17 28 28	40 15 45 28 26 16 24 27 42	1 12 2 1 4 1 2	5 1 9 7 3 11 4 6	5 1 7 7 3 11 4 4	2		8	26 6 15 13 24 23 10 22 17 20	10500 11000 13500 15000 10500 11500 12500	5.8 5.8 5.7 6.7 6.6 6.5 5.0 6.4 6.0	18 19 50 30 7 14 19 11 12 23	47 52 48 45	4.9 4.1 4.0 4.1 3.9 3.5 4.0 4.7		2 10 4  2 2 4 1
42 43 44 45 46 47 48	*70 **18 *102 61 31 *108 8 213	25 36 25 14 34 3 63	7 14 10 7 8	7 14 10 7 8	***	17 13 5 20	1 16 13 5 20	1 000 000 000 000	100	17 5 2 2 6	3 9 4 3 9	12000 13500 12000	6.4	20 25 20 9 22	55 57 44 40	4.5 4.1 3.9 3.7 4.8 4.5	1	1 3 4 1 1 1 1 1 1 1 1 1 1 1 1 1 1 1 1 1
8-3 4 5 6 7 8 9	*4471 438 13 38 37 32 93 168 108	1388 133 4 13 12 7 28 44 37	991 64 10 5 1 18 15 24	969 64 10 5 1 18 15 24	22	349 52 1 3 6 9 14 11	330 49  3 6 9 11 11 6	17 2	2 1	48 17 2 4 15 2	654 93 *** 9 10 4 17 21 26 29	11500 16500 8500 9500 11000 12500 12500	6.4 6.5 6.5 5.8 6.4 6.4	677 37 4 2 3 11 23 11 20	47 65 76	4.5 4.9  5.0 4.7 4.9 5.4	35	138
12 13 14 15 16 18 19 20		29 43 51 31 23 73 89	23 47 20 40 23 19 20 73 61	40 23 19 20 72 59	1 2 1		111 77 3 26 12 3	2	•••	2	10 33 18 27 28 22 17 47 35	11000 11500 12000 10000 12000 10000 9000 8000 11500	5.6 6.0 6.2 6.0 6.7 5.9 6.0 6.4 6.2 6.1		55 61 42 54 63 58 57	4.7 4.4 4.2 4.8 4.4	1 2 1	3 2 3 1 6 7
22 23 24 25 26 27 28 29	244 210 211 295 135 *282 38	73 61 69 95 48 99 20	73 61 69 52 31 28 19	72 61 69 51 30 26 9	1 1 1 1 2 10	43 16 70	41 16 69 1	2	1	1	27 25 38 29 11 13 11 2	9000 8500 9500 10000 17500 11000 8000	6.0 6.2 6.3 6.4 6.0 5.2 6.1	47 23 34 77 32	44 50 45 59 69 69 56 82	4.6 5.2 4.2 4.5 4.1 3.6 4.3	1002	11 3 7 13 8 24
32···		-		:::	•••	:::	:::		:::			:::	:::				:::	:::
8~4 3 4 5 10 11 12	146 55 77 81 142 20 9	37 16 37 16 38 39 47 8 11 30 8 31	26 14 19 30 46 10 30	26 14 19 30 46 10 31		10 2	2	12	1	10011	782 20 10 12 21 25 5 14 23	11000 10000 12000 13500 16000 12500	6.0 6.5 6.3 6.9 7.6 6.4 6.2 6.0	17 57 9 22 5	70 72 72 72 75 76 76 76 76	4.6 4.8 3.7 5.9 4.5 5.8 4.7	1	2 **** 2 **** 1 1 1 1 1 1 1 1 1 1 1 1 1
14 15 16 17	. 16 . 15	1 5: 4 5:	L 49	47		1		•••	•••		33 32	12000 12000	6.5	17	66	4 • 2		2 2

Table 2.—CHARACTERISTICS OF HOUSING UNITS, BY BLOCKS: 1960—Con.

		and the same of th	Profes Prostratorana and par-	ga powersy and a con-	ig units	by condit	*****************		r M. Lange, Village and St. Accounts	· Marcel - a locklateres s				pied hou	sing units			
Blocks	vent		and the second second second	Sound	pr			orating	William a state of publications		Ow	ner occupi	ed	Ren	iter occupi	ed		1.01
within census tracts	Total popu- lation	Total	Total	With all plumb- ing facil- ities	Lack- ing some or all lacil- ities	Total	With all plumb- ing facil- ities	Lack some facil With flush toilet	or all	Dilap- idated	Total	Average value (dollars)	Average number of rooms	Total	Average con- tract rent (dollars)	Aver- age num- ber of rooms	Occupied by non- white	or more per- sons per room
18 · · · 22 · · · 23 · · · · 24 · · · · 25 · · · · 26 · · · · 27 · · · · 28 · · · · 29 · · · · 30 · · · · .	332 363 103 *59 71 125 *130 *430 *257 201	104 123 31 25 25 25 51 39 159 159 76	100 109 31 25 29 49 27 132 67	100 109 31 25 28 49 27 128 73	1	13 13 10 27 12 12	4 12   8 27 12	2 2	* * * * * * * * * * * * * * * * * * *	2	65 57 17 10 18 17 20 53	12500 11000 10500 12500 14500 13500 12000 11000	6.1 5.7 6.4 5.8 6.5 7.0 6.0 6.0 6.1	33 57 13 13 11 32 19 99 44	67 63 59 63 62 60 62 64 64	4.8 4.8 5.0 4.7 4.7 4.0 4.4 4.4 4.7		11
31 32 33 34 35 36	182 204 137 164 61 108 117	57 71 52 57 26 35 35	54 63 37 45 23 29 26	53 63 37 40 23 29 26	5	3 8 19 11 3 6	9 13 6 9 9	*** 1 5	1	1	31 29 19 28 14 21	15500 16500 12500 9000 11500 12000	7.4 6.2 6.5 6.4 6.8 6.7	26 40 33 28 11 14 19	69 62 49 44 71	5.6 4.4 3.9 4.3 5.5 4.8 5.4	*** *** *** ***	::
8-5 2 3 4 5 10	*3122 27 159 57 302 126 2 28 85	1063 8 43 17 90 43 1 25 63	869 8 33 14 69 26  43	760 8 32 14 69 26 4 35	109	152 10 3 15 17	141  9 2 15 17 	11	***	42	315 4 26 7 24 12  1 17	9000	5.9 6.0 5.6 5.6 5.7  6.4 5.8	666 4 15 8 64 29 	48 56 51 54 51	4.3 4.8 4.9 4.8 5.0 4.3 4.4 3.6		11
12 13 14 15 16 23 25 26	312 287 **8 *346 *246 15 75 82 *406 **211	87 105 3 115 86 4 39 32 167 54	43 89 87 83 29 29 150 54	41 77 77 67  29 32 99	10 16 16 57	21 12 28 3	21 10 23 3	5	1 0 0 0 0 0 0 0 0 0 0 0 0 0 0 0 0 0 0 0	23 4	18 34 11 23 23 19 45 25	13000	5.8	65 68 99 57 27 12 90	68 57 44 51	4.2 4.4 3.6 4.0 5.3	2	•
28 29 30	**112 48 38	33 17 12	32 15 10	32 13 10	2	1 2 2	1	2	•••	:::	18 7 8		5.1	14	9 45	4.6	1	i i
8-6 2 5 6 7 8 11	*3802 217 24 32 25 6 9 2 35	1156 68 60 10 61 2 12 12 8	1076 58 5 10 3	1072 58 5 10 3	44 • • • • • • • • • • • • • • • •	66	66 8 1	0 0 0 0 0 0 0 0 0 0 0 0 0 0 0 0 0 0 0 0	0 T b	14 2  2	556 44 57 75	9500	5.3 6.0 6.7 5.4	::	3 60	2 3.6		
13 14 15 19 20 21 22 23	50 705 57 35 78 84 65	13 162 1 19 9 11 24 27 24 20	12 160 18 7 15 27 24 20	12 160 18 9 7 15 27 24 20	***	1 1 4 9	1 1				10	12000 12500 12500 10000 9500	5.6 5.8 5.7 6.3 6.9 5.1 6.4	14		5 4.0		2
25 26 27 28 29 30 31 32 33	26 43 109 30 52 49 54 **64	10 16 36 8 22 15 17 19 27	10 14 35 8 22 15 17 18 27	10 14 35 8 22 15 17 18 27		2	 2			• • • •	12 2 6 12 12 11 11	11500 14000 12500 12500	5.7 6.1 5.6 6.5 6.5 5.8	1	5 5 5 5 7 6 6 7 8 8 8 8 8 7 6 4 4 6 4 6 4 6 6	5 4. 5 5.6 5 5 5.6 5 5 5 5 5 5 5 5 5 5 5 5 5 5 5 5 5 5 5		
35 36 37 38 40 41 42 43	68 79 *232 53 67 71: 113 126 48 41	23 24 66 18 17 25 38 46 15	21 24 62 18 15 24 28 36	21 24 62 17 12 24 28 36	1 3	2 1 10 9 1	2 1 10 9	0 0 0 0 0 0	010	1 2		13500 12500 14000 14000 12500	6.4 6.1 6.6 6.3 6.0 6.0 7.6	1 2 1	5 50 5 50 6 50 9 50 1 60 5 50	5 5.5 4 4 6 3 5 1 4 4 6 4 4 6 4 4 6 4 5 6		
45 46 48	36 155 144	15 59 44	15 59 44 13	15 59 44	***	•••						12000	6.7	1		5 5.3	1	

# Table 2.—CHARACTERISTICS OF HOUSING UNITS, BY BLOCKS: 1960—Con.

				All housir	g units	by condit	ion and p	lumbing					Occi	ipied hou	sing units			
Blocks				Sound			Deterio	orating			Ow	ner occupi	ed	Ren	ter occup	ied		10.
within census tracts	Total popu- lation	Total	Total	With all plumbing facilities	Lack- ing some or all facil- ities	Total	With all plumb- ing facil- ities	Lack some facil With flush toilet	or all	Dilap- idated	Total	Average value (dollars)	Average number of rooms	Total	Average con- tract rent (dollars)	Average number of rooms	Occu- pied by non- white	or more per- sons per room
50 51 52 53 54 55	216 88 53 33 **43	61 31 16 8 7 4	60 30 16 8 5	60 30 16 8 5	•••	1 1 2 2	1	0 4 8 6 9 9 0 9 8 0 0 9	6 4 4 6 4 6 6 4 6 6 6 6 7 7 8	•••	34 12 10 5 2	13500	6.1 5.6 5.8 6.0	27 18 6 3 5	64 65 53 49	5.4 3.6 5.2 5.2	1	3 2 2 1 1 1 1 1 1 1 1 1 1 1 1 1 1 1 1 1
8-7 1 2 4 5 6 7 8 9	*5103 57 52 68 182 97 224 68 63	1565 1 18 15 18 57 30 66 17 21	1336 14 15 18 57 30 66 17 21	1319 14 15 18 57 28 66 17 20	17	156	144	10	1	73	1135 13 13 17 43 23 48 17	13000 12500 17000 16000 13000 13500 12500 13500 10500	6.0 5.98 5.0 5.0 6.0 5.1	409 4 2 1 13 7 18	66 63 61 57	4.6  3.9 4.1 4.9	10	81 11 13 22 11 55 32
11 12 13 14 16 17 18 19	54 25 **56 *42 80 48 29 56 58	16 10 15 23 14 8 16 18	15 10 13 17 12 7 15 16 46	15 10 13 17 12 7 15 16 45	0 m m	2 2 2 1 2 2 1	4 2	22		1	12 9 14 17 11 7 13 15	11000 15500 12500 11500 11500 12500 10500 14500	6.1 7.6 6.2 5.6 5.9 5.67 5.7	4 1 6 3 1 3 7		4.2	.1	4
21 22 23 25 26 27 28 29	169 157 222 69 63 **159 88 69	55 51 77 18 23 29 25 23 18	53 48 51 74 17 23 26 24 22	53 48 51 70 17 22 26 24 22 15	1	2 2 1	2 2 1 1 1 1 1 1 1 1 1 1 1 1 1 1 1 1 1 1	0 0 0 0 0 0 0 0 0 0 0 0 0 0 0 0 0 0 0	0 0 0 0 0 0 0 0 0 0 0 0 0 0 0 0 0 0 0	1	42 37 29 16 16 24 20 15	12500 14000 14000 12000 12000 14500 9500 12000	6.1 5.8 6.6 6.3 5.7 5.5 5.8 6.0 5.5	13 122 25 26 55 58 7	73 94 62 59 60 39	4.8 4.4 3.9 4.0 4.5 3.4 5.0 2.9	1	
31 32 33 35 36 37 38 39	97 18 38 97 67 81 79 113 201	28 6 12 26 20 30 30 34 63	28 6 12 26 20 30 29 34 55	28 6 12 26 20 20 25 34 54 22	1	1	1	0 0 0 0 0 0 0 0 0 0 0 0 0 0 0 0 0 0			17 6 12 21 19 23 23 25 40	11500 15500 16500 14000 12500 13000 14000 11500 9500	6.3 5.5 5.7 5.8 5.9 5.5 5.1 5.6 6.1	11 5 1 6 7 8 23	67 45 72 96	5.0 3.8 5.0 3.7 4.9 4.3 5.9	***	
41 42 43 44 45 47 49 51 52	105 200 190 228 103 120 115 86 119	73 30 41 36 26 32	28 32 17 24 14 10 32	27 41 28 32 17 24 14 10 32 33		3 18 15 29 7 8 16 12	3 18 15 27 7 8 14 12	2		6 5 17 12 6 9 6 4	22 50 37 37 20 20 20 18 28 32	13000 13500 13000 11000 16500 14500 12000 14500	5 4 5 8	14 13 23 33 33 9 17 16 8 4	68 65 59 76 66 68		1	
54 55 56 57 58 59	6 78 19 31 60 . 40	25 5 11 15	25 5 10 14 11	10 14 11	•••	1 1 2	1		0 0 0	***	22 5 8 11 10	16500 15500 14500 15000 15000	5.0 5.0 5.7	4		3.9	994	
B-8 1 2	27	7	'∥ 6	6		3 1 2		:::	1		6 6	9500 9500		27 1 26		•••	•••	
B-9 2 3 4 5 7 8	**616 55 26 30 42 54	167 167 167 167 167 167 167 167 167 167	153 16 7 8 13 15 15	153 16 7 8 13 15		11	***2	2	0 9 0	1	411 106 14 6 7 11 14 26	10000 13000 13000 10500 11500	5.9 6.0 5.9 6.3 5.1	1 1 3 2	70	4.3		
10 11 12 13 14 15	7° 4; 1 100	9 22 8 16 1 0 36 8 6	2 22	22 12 23 7		3 5 1	5			2	5	14500	6.3 6.0 5.2 6.2	15	77 47 56	5.9	0 0 0 0	***

#### Binghamton, N.Y.

#### Table 2.—CHARACTERISTICS OF HOUSING UNITS, BY BLOCKS: 1960—Con.

				All housi	ng units	by condit	ion and p	lumbing					Occi	upied hou	sing units		otov <del>– zamen</del> t	
<b>.</b>				Sound			Deteri	orating .			Ow	ner occupi		r	iter occup			10:
Blocks within census tracts	Total popu- lation	Total	Total	With all plumb-	Lack- ing some	Total	With all plumb-	Lac some facil	or all	Dilap- idated	Total	Average value	Aver- age num-	Total	Average con- tract	Aver- age num-	Occu- pied by non-	nore per- sons
:				ing facil- ities	or all facil- ities		facil- ities	With flush toilet	No flush toilet			(dollars)	ber of rooms		rent (dollars)	ber of rooms	white	per
17 18 20 21 23 24 25	87 91 103 104 97 46 90 88 26	25 26 29 35 31 14 28 30 13	22 24 23 24 23 24 26 29 3	22 21 24 30 27 13 26 24 9	3	355 24 26	3 5 5 2 3 6	• • • • • • • • • • • • • • • • • • •	0 0	•••	19 17 22 18 22 11 16 17	11500 11500 11000 10500 12500 13500 13500	6.6 6.1 6.6 5.4 5.9 7.0 6.1 5.3	6 8 7 15 9 3 11 11 2	51 56 48 63 62 65 56	5.0 5.4 4.5 4.6 5.2 4.5 4.4	0 0 0 0 0 0	* 55 Q * * * Q 4 * * * *
27	91	32	24	24	•••	8	. 7	i	•••	•••	6	•••	6.3	23	54	4.7	•••	4
B-10 5 6 7 8 10 11	*2502 21 634 *468 78 131 115 *198 146 *231	836 194 138 24 38 45 45 74	718 127 131 131 18 32 46 67 45 72	675 2 112 125 18 32 44 61 40 68	43 5 6  2 6 5 4	104 4 63 7 6 6 2 8 4 2	9 3 4 6 6 6 2 4 4 2	14	1 1	14	204 56 39 7 10 12 17 13	17500 20000 22000 18000 17500 18000 14500	6.4 6.4 6.1 5.6 5.6 5.5	600 6 119 99 15 28 36 57 35	61 53 49 58 54 69 81 58	4.5 5.26 4.9 5.13 4.1 4.1 4.1	15	74 12 12 3 3 3
13 14 15	120 *165 195	66 64 60	64 64 60	50 63 60	14	2	2		***	***	12 17 6	16000 15000 12000	6.0 6.1 5.5	49 46 53	64 86 50	3.5 4.4 4.4	1 1	3
8~11 2 3 4 5 6 7 8	*2605 *130 264 257 96 138 83 18	1024 60 77 100 33 109 37 12 82	728 57 51 31 27 109 12 11 82	554 51 50 30 27 60 12 6	174 6 1 1 49	266 2 23 67 6  22 1	182 2 13 55 6	84 10 12 16 1	0 0 0 0 0 0	30 1 3 2	142 9 9 16 2 5	15500	6.1 6.8 6.9 5.7 7.8  6.2	826 51 63 80 23 87 32 12 82	48 50 71 52 52 35 40 48	3.7 3.6 4.6 4.3 4.6 1.7 3.0 2.6 1.8	134 15 28 4 2	101 2 11 4 3 19 2
10 12 13 14 16 17 18 19	26 95 64 3 29 43 135 43 389 *219	20 36 35 2 16 16 63 18 109 61	20 17 13 5 10 25 11 69 61	17 7 12 ••• 3 9 12 11 65 59	3 10 1 2 1 13 4 2	15 18 11 6 26 7 40	11 7  4 5 11 7 36	11 7 1 15	0 0 0 0 0 0	12	2 2 5 5 17 16	13000	5.8	15 33 32 13 13 11 54 13 87	51 49 49 42 40 51 46 49	34.4.85 4.4.85 4.5.55 4.5.55 4.5.55	1 0,0 1 1,0 1,0 1,0 1,0 1,0 1,0 1,0 1,0	11 12 9
21 22 23	226 90 142	65 30 39	53 28 30	46 26 30	7 2	11 2 9	10	1 .2	***		14 10 15	11000	5.3 5.7 6.1	47 20 21	46 46 36	4.5 5.1 5.0	15 5 8	9
8-12 6 7 8 9 10 11 12	*2208 55 **66 24 61 **35 122 108 **228 250	1254 26 17 32 52 21 60 81 93	753 8 1 16 22 78 63	442 8 1 1 16 38 38 91	311  15  6 40 25	482 18 16 32 32 20 38 3 21 24	202 5 12 19 6 22 2 15	280 13 4 32 13 14 16 9	0 4 6 4 6 6 5 6	19 4 1	82 1  2 3 12 15	24000	6.5 	1067 24 17 20 46 15 49 67 77	53 50 60 62 56	2.4 5.4 5.5 1.9 2.5 7.5 7.8 2.8	19	71 3 1 2 1 6 6 6
14 15 16 17 18 19 23 24 25	*201 141 **73 10 38 58 39 78 114 41	122 65 54 4 33 35 21 42 81	99 19 4 *** 27 33 1 9	56 17 3 3 15 1 9	43 2 1 27 18	21 46 50 6 2 20 30 70 29	29 17 ••• 6 2 12 7 13	19 17 33  6 23 57	0 0 6 0 5 6 0 6 6 0 6 7 0 6 8 0 6 8 0 6 8 0 6 8	2	10		6.7	111 63 50 50 33 35 16 37 74 23	50 61 32 41 49 62 45 48	1.7 3.2 2.2 1.6 2.3 2.8 2.6 1.9	3 1 2 2 6 2	6 7 1 1 4 3 7
29 30 31 32 33 34	49 17 35 **141 *83 *141	46 11 32 80 39 49	46 11 32 79 39 49	20 .3 10 30 23 49	26 8 22 49 16	1	1	2 7 4 2 7 7 2 7 9 2 7 9 2 7 9 2 7 9	# 5 0 # 0 P 0 0 B 0 0 B	9 # 9 9 # 9 9 # 9 9 # 6 9 # 6	1 1 12 7 16	0 4 4 9 4 4 4 4 4 9 4 4	5.2 7.7 7.0	34 11 27 59 31 33	46 49 41 43 49 61	2.8 1.7 1.6 2.0 3.1 4.1	210	1 6
8~13 3 4 5 6 8	*4016 *119 **35 64 81 50 113	1655 49 18 19 26 16 48	1426 28 18 5 19 16 47	1350 25 18 5 19 16 47	76	151 4 1 3	138 4 1 2	13	0 0	78 17 13 4	339 4 3 3 7 7 7	13500	6.3 5.9 5.9 5.9	1216 39 13 14 19 8	65 63 72 42 48 43 62 65	3.8 3.7 3.5 5.1 4.6 4.6 4.6	13	97 7 2 2 3 2

#### Table 2.—CHARACTERISTICS OF HOUSING UNITS, BY BLOCKS: 1960—Con.

			<del></del>	All housin	g units	by condit	ion and p	lumbing					Occu	pied hou	sing units			
				Sound			Deterio				Ow	ner occupio			ter occupi	ed	1	
Blocks within census tracts	Total popu- lation	Total	Total	With all plumb- ing facil- ities	Lack- ing some or all facil- ities	Total	With all plumbing facilities	Lack some of facili With flush toilet	or all	Dilap- idated	Total	Average value (dollars)	Average number of rooms	Total	Average con- tract rent (dollars)	Average number of rooms	Occu- pied by non- white	1.01 or more per- sons per room
10 11 13 14 15 16 17 18	34 296 223 220 144 37 *137 *277 174 240	12 103 79 91 48 11 49 118 80	11 54 78 59 48 11 48 116 80	11 53 78 44 48 11 46 107 78 128	15 29 2	33	33 1 6		0 0 0 0 0 0	1 16 26	6 19 10 13 17 7 13 26 17	13000 11500 12500 20000 10500 12000	5.2 6.3 5.1 6.0 6.3 7.1 7.1 6.2 5.9	5 84 65 74 30 4 32 91 55	72 65 48 61 60 55 69 79	4.4 4.6 4.5 3.2 5.1 3.2 3.4 3.7	3	10 1 2 3 3 6
20 21 22 23 25 26 27 28	**123 218 208 105 142 231 *166 253 151 133	30 78 76 61 77 95 87 103 69	28 76 74 61 77 64 67 73 63 58	28 75 67 55 66 64 67 70 60 51	7 6 11 7 7 3 7	2 2 31 20 26 6	2 2 2 29 14 24 11	2622	0 7 0		9 13 26 11 13 21 13 20 11 12	10000	6.4 6.1 6.0 7.4 7.9 6.6 6.1 6.0 5.5	18 58 48 42 60 73 71 75 53	61 70 60 73 75 63 66 66 72 67	4.7 3.9 4.0 3.8 3.1 3.8 3.4 3.6 3.5	5	2 9 5 2 1 3 7 3 6
B-14 2 3 4 5 6 7	*6515 164 190 238 241 140 160 *305 181 340	2445 90 117 115 120 66 76 138 69	2237 68 113 115 118 66 76 136 46 90	2135 65 62 113 118 61 70 122 46	102 3 51 2 5 6	197 22 4  2	193 19 4  2	3	1	11	1002 12 18 28 15 14 23 39 22	18500 14500 13000 16500 16000 13000	7.5 6.8 7.0 6.4 6.4 6.6 6.2	1361 73 89 83 105 51 48 93 43	69 62 56 74 83 71 66 65 70	4.3 2.9 2.8 3.6 4.0 4.3 3.3 4.7	1	83 6 1 3 2 1 13 2 6
10 11 12 13 14 15 16 17.,.	184 138 155 **112 67 53 104 156	60 46 42 10 42 21 23 48 45	55 40 35 9 42 21 23 47 39	52 37 35 9 40 21 23 44 39	2	5 6 7 1	5 6 7 1	0 0			25 16 21 7 34 17 14 21 22 20	13000 13000 14000 16500 17500 18000 16500 17000 11500	6.4 7.0 6.6 7.0 7.7 7.9 7.7 7.0 8.0 6.8	34 30 19 3 8 4 8 26 23 25	80	4.4 4.9 4.8 4.1 5.9 4.2 5.0 4.8		3 3 4 1 1
20 21 23 24 25 26 27 28		41 37 63 52 75 40 56 39 81	54 39 75	41 36 69 49 58 39 54 39 75	6	33 11 2	3 3 1 1 2				21 26 19 21 15 21 13 15	10500 14000 13500 14500 20000	6.2 6.6 6.3 6.5 5.9 6.2 7.0 8.8 7.5	18 15 33 32 53 24 34 25 63	57 60 61 65 66 62 66 68 81 75		1	
30 31 32 33 34 35 36 37	146 *104 62 70 138 34 74	30 24 30 45 12 25	43 20 21 20 45 12 25	20 21 20 45 12 25		66 10 3 10 4	1		1		17 18 16 16 17 31 11 14 22 22	20000 11000 15000 17000 23000 16000	8.1 6.3 7.3 7.5 6.5 6.5 7.4 9.3 8.0 7.1	13 31 14 4 12 17 1 8 9	58 70 93 96	4.9 6.1 5.3 4.7 3.9 5.1		
40 42 43 45 45 45 47 48	99 46 65 36 111 35 107 155	25 16 16 15 15 15 15 15 15 15 15 15 15 15 15 15	23 15 19 8 33 9 38 39 38	23 15 19 8 33 9 38 39	•••	25	5			1	25 21 6 12 7 30 8 37 30 26	17500 18500 24000 37000 24000 36000 31000 30000	6.6 7.6 7.0 7.4 9.0 7.6 10.3 8.6 8.6	7 1 3 1 1 12 6	94 88 107	6.3	• • • •	1 1 1 1 1 1 1 1 1 1 1 1 1 1 1 1 1 1 1 1
50 51	• 65 • 38							:::		3	10		9.3	7				
8-15 2 3 4 5 6 7 8	• 90 • 134 • 306 • 144 • 136 • 200 • *66	7 5 8 4 6 2 6 2	27 3 40 5 95 1 51 40 4 44 21	27 40 95 50 40 44 21	1	3 3 1 8 20	3 2 1 8 20	1			1603 8 22 77 41 38 35 19	13000 15000 19000 16000 15000 14500 13500	6.2	21 19 10 9 28 2	95 67 81 68 76	4.6 5.6 5.6 4.6 4.6		
10 11											34				1	:::		• [

#### Binghamton, N.Y.

# Table 2.—CHARACTERISTICS OF HOUSING UNITS, BY BLOCKS: 1960—Con.

				All housin	ng units	by condit	ion and p	lumbing				<del></del>	Occi	pied hou	sing units			<del>2</del>
_				Sound			Deteri	orating			Ow	ner occupi			iter occup			,
Blocks within census tracts	Total popu- lation	Total	Total	With all plumb- ing facil- ities	Lack- ing some or all facil- ities	Total	With all plumb- ing (acil- ities	Lack some facil With flush toilet	or all	Dilap- idated	Total	Average value (dollars)	Average number of rooms	Total	Average con- tract rent (dollars)	Average number of rooms	Occu- pied by non- white	or more per- sons per
12 13 14 15 16 18 19 20	66 8 84 71 70 63 131 115 219 *322	19 31 21 26 18 18 41 57 91	19 21 26 18 18 35 34 67	19 21 26 18 18 35 34 67	***	5	5	0 0 0 0 0 0		1	18 21 25 16 16 35 31 46	14500 14000 21000 17000 28000 25000 23000 20000 17500	5.3 6.0 6.0 5.7 6.9 6.7 6.6 6.7	1 1 2 1 4 3 18	85 78	4.8 5.7	0 0	2
22 23 24 25 27 28 29 30	102 59 53 39 100 161 154 118 125 149	539 14 14 28 25 25 35 35 45	33 19 16 12 28 51 37 35 38 42	33 19 16 12 28 51 37 35 38 42	***	14	14	* * * * * * * * * * * * * * * * * * *			25 11 12 11 17 31 20 29 27 26	16000 12000 12000 12500 13000 14000 14000 14000	6.2 6.9 6.4 6.5 5.8 6.5 6.7 6.3	8 8 4 3 10 20 29 6 11	68 54 63 68 95 76 84 64	4.6 5.6  6.0 5.3 4.8 5.2 5.3 5.6	1	1 *** *** 3 1 1 2 1 2
32 33 34 36 37 38 40	41 195 180 96 105 104 79 45 124 22	159 600 306 307 2214 68	15 58 60 30 36 27 21 64 8	15 58 60 30 30 36 27 21 64 8		1	1				12 40 46 30 30 33 27 13 4	15500 23000 27000 28000 25000 29000 27000 25000	6.2	3 18 13  6 58	93	6.3 5.4   4.5 4.4	***	1 1 000 000 000 000 000
42 43 45 46 47 49 50	55 29 59 48 59 126 19 24 204 162	15 11 19 16 18 35 8 53 46	15 11 19 16 18 33 8 53 25	15 11 19 16 18 33 8 8 53 25		2	2		•••		13 10 18 15 16 26 8 8 28 28	27000 23000 21000 29000 27000 35000 27000 32000 14000	5.7 6.9 6.9 7.3 6.0 6.6 6.5	2 2 9 0 25	86 			. 4
52 53 55 56 57 59 60	135 159 188 187 78 130 32 150 146 74	41 44 51 53 25 46 10 54 47 25	34 39 40 47 25 45 10 53 45 23	34 39 40 47 25 45 10 53 45 23	***	7 5 11 6 6	7 5 11 6				38 38 33 35 19 23 7 38 35 22	17500 16000 19500 19000 22000 27000 19000 19500 26000	7.3 7.6 7.6 7.1 6.8 8.6 6.4 7.1 8.0	2 18 17 4 23 2 16	95 61 85 92 89 88	4.7 5.7 6.3 5.9 6.3	***	2
62	*295	95	88	88	•••	6	6	•••	•••	1	84	29000	7•7	11	78	5.6	•••	*
8-16 7 8 9 10 12 13 14	*3103 26 61 49 23 208 200 121 79	997 9 18 20 10 86 79 39 21	955 9 16 20 10 79 68 32 19	20 10 79 60	18	37 2  4 9 7 2	37 2  4 9 7 2			5   3 2		10500 16000 20000	7.0 5.9 6.2 6.5 6.5 6.5	2	85 76 50	5.0 3.7 3.9 3.9	1	2
16 17 18 20 21 22 23 24	69 29 12 12 32 48 50 54 39	20 9 4 6 8 12 15 14 12 7	20 9 6 8 12 15 14 12 7	15 14 12							19 8 5 8 11 15 14 11 7	21000 30000 42000 30000 27000 24000 23000 30000	7.1 9.0 6.9 7.5 6.6 6.1 5.6	1	***			1
26 27 28 30 31 33 34	59 74 14 13 19 57 75 10	16 25 6 4 6 2 15 20 4	16 25 6  6  15 20	25 6  6  15 20							16 21 4 6  15 20	30000 24000 35000 28000 28000 32000		1				*** *** *** ***
36 37 38 39	88 37 107 43	20 10 28 14	20 10 28 14	10				•••	•••	***	20 9 28 14	25000 22000 23000 21000		:::	***	***	•••	***

# Table 2.—CHARACTERISTICS OF HOUSING UNITS, BY BLOCKS: 1960—Con.

		***************************************		All housir	ıg units	by condit	ion and p	lumbing					Oceu	pied hou	sing units			
DI I				Sound			Deterio				Ow	ner occupi		<u> </u>	ter occup	ied		
Blocks within census tracts	Total popu- lation	Total	Total	With all plumb- ing facil- ities	Lack- ing some or all facil- ities	Total	With all plumb- ing facil- ities	Lacksome facil With flush toilet	or all	Dilap- idated	Total	Average value (dollars)	Average number of rooms	Total	Average con- tract rent (dollars)	Average number of rooms	Occu- pied by non- white	nore per- sons per room
40 41 43 45 45 46 47 48	49 49 124 119 6 *132 78 95 27	14 15 46 47 27 29 10 26	14 15 45 42 43 21 29 10 26	14 15 43 38 43 21 29 10 26	54 54	1 4 2	1 4 2		0 0 0 0 0 0 0 0 0 0 0 0 0 0 0 0 0 0 0		14 14 29 24 24 14 17 10 24	20000 20000 16000 11000 11500 14500 13500 22000 24000	6.3 6.4 5.7 5.5 6.4 6.2 6.1 6.3	1 16 20 20 9 12	66 57 60 57 59	3.4 4.4 3.8 5.3 4.2	*** *** *** *** *** ***	2 1 3
50 51 52 53 54 55	38 70 179 69 38 126 18	10 19 55 22 12 38 6	10 19 54 22 11 38 6	10 19 54 22 11 36	2	1	1	•••			10 19 41 17 6 29	21000 26000 16000 8500  12000 14000	6.0 6.7 6.0 6.1 5.3 6.3 7.0	12 5 8	58 63 58 62	4.7 5.0 4.2 4.4		2 2
B-17 5 6 7 9 10 11 12 13	*5910 7 86 **38 60 270 **161 171 121 48	1908 2 31 11 35 99 57 56 39 23	1748 27 4 33 96 50 49 27	1716 27 4 33 96 50 49 20	32   7 2	151 *** 4 7 2 3 7 7 7	143 44 23 7 7	3	0 0 0 0 0 0 0 0 0 0 0 0 0 0 0 0 0 0	9	1070 4 5 30 15 20 7	13500  12500 8500	6.2 6.0 7.8 6.8 6.3 6.0	780 26 6 27 66 40 35 28	67 76 63 76 61 78 63 56	4.5 4.6 3.7 2.8 4.5 5.5 5.1		94
15 16 18 20 21 22 23 24	**425 **34 354 119 103 179 140 170 143	120 13 114 35 39 62 47 54 40		109 13 102 27 31 42 45 49 31	5  1  1 	6 8 7 20 1 4 6	6 8 7 20 1 4 6 3	0 0	***	2	44 2 56 18 12 30 28 32 28 35	11500 12500 12500 13500 13500 14000 14500 14500	6.1 6.3 5.9 6.4 5.8 6.4 6.6 7.0	75 10 55 17 26 28 19 22 11	70 62 58 125 60 82 59 73 69	4.3 4.2 5.1 4.2 4.4 4.8 4.6 3.9 4.2 4.7	2	100 22 33 22 11
25 26 27 28 39 31 32	117 131 118 108 87 174 125 82 68	39 32 58 38 21 21	41 38 21 21	31 42 37 34 31 38 21 20 30	1	1 16	16		•••	1	30 33 32 27 23 31 28 18 18	13000 13000 12500 14500 14500 13500 15000 16000 17500	7.0 6.8 7.1 6.1 6.2 6.3 6.2 6.6	5 111 5 122 9 27 9 3 2 8	66 55 74	5.2 4.9 4.6 5.2 4.2 4.3 5.4	- 0 0 0	•••
35 36 37 38 40 41 42 43	143 84 44 29	11 31 22 27 48 34 16	11 30 22 27 48 34 16	5 11 30 22 27 47 34 16 7	1	1	1	000			5 11 27 20 14 29 12 6 2	19500 21000 18500 17000 13500 13500 	7.2 6.5 5.7 5.4 6.1 6.0 5.7	3 13 19 21 9 7 20	63 74 63 46	3.8 4.6 4.4 4.6 5.1		
45 46 47 48 50 51 52 53	17 8 5 21 22 7		7 4	42 5 7 4		3	1	2			19 4	9000	5.8	25 1	***	3.8	0 0 0	1 0 0 0 0 0 0 0 0 0 0 0 0 0 0 0 0 0 0 0
58 60 61 62 63 65 66 67 68	20 26 11 106 9:	3 3 2 3 1 1 1 5 2 6	5 8 5 5 30 30 30 30 30 30 30 30 30 30 30 30 30	8 5 30 30 26 13	***	2	3	0 0 0		2	22 4 6 4 25 28 20 11 23	13500 11000 15500 10000 9000 12000 13000	5.6 5.0 6.2 6.0 6.2 6.3 5.5	3 1 1 1 5 4 6 2	52 57	4.6 0.0 4.6 0.0 5.5	000	1 2
69 73 74 76 77	. 8 6 14	8 3: 6 2: 1 3:	2 32 2 20 5 33	32 20 33		• • •		0.0		•••	10 24 18 17	12000 14500 12000 12500 13000		177	64	5.5		2 5
B-18	*562 3		7 1458				"	8	(	15		12000				• 1		

#### Binghamton, N.Y.

Table 2.—CHARACTERISTICS OF HOUSING UNITS, BY BLOCKS: 1960—Con.

				All housin	g units	hy conditi	ion and pl	umbing	<del></del>				Occu	pied hou	sing units			
				Sound			Deterio	rating			Ow	ner occupio	ed	Ren	ter occup	ed	.	1.01
Blocks within consus tracts	Total popu- lation	Total	Total	With all plumbing facilities	Lack- ing some or all facil- ities	Total	With all plumbing facilities	Lack some of facility With flush toilet	rall	Dilap- idated	Total	Average value (dollars)	Average num- ber of rooms	Total	Average con- tract rent (dollars)	Average number of rooms	Occu- pied by non- white	or more per- sons per room
5 6 7 8 9 10 11 12 14	50 **96 68 48 53 46 57 69 65	19 21 19 18 17 12 19 24 17	15 21 19 18 15 12 18 24 17 206	15 21 19 18 15 12 18 23 17 202	1	4 2 1	1	1			12 19 16 14 13 12 17 14 11	13000 12500 13000 14000 11000 12500 12500 13000 14500	5.3 5.2 5.9 6.8 5.7 6.2 5.1 5.7 6.6	6 13 4 4 19 6 58	53   71 64 75	3.2  3.8 4.8		1 1 1 1 2 13
15 16 17 18 20 21 23 24	200 113 156 57 139 79 263 150 157 *269	58 35 52 20 37 25 85 46 45	43 27 49 17 27 22 61 38 35	43 27 49 15 27 22 61 38 35	2	15 8 3 10 3 23 8 8	12 8 3 3 9 3 23 8 8 35	1		1	24 27 21 7 17 15 37 24 15	9000 9500 9500 9500 12000 12000	6+6 6-4 6-1 5-7 6-1 6-0 5-9 6-6 5-9	31 77 29 13 20 9 45 21 29 61	58 53 56 65	4-1	***	4312625479
25 26 27 28 29 30 31 33	194 153 81 101 51 38 15 64 63	74 54 22 26 17 12 4 19	65 51 15 16 14 11 18	64 48 15 16 14 11 18	1 3	8 3 7 9 3 1	8 3 6 8 3 1	1		1	30 35 14 12 13 11 17	13500 10500 12500 11500 9000 11500	5.8 5.8 6.2 6.4 6.4	37 17 8 14 4 1	62 46 51	4.6	100	1
36 · · · 37 · · · · 38 · · · · 39 · · · · 40 · · · · 41 · · · · 42 · · · · 42 · · · · 44 · · · ·	27 53 113 17	29 166 8 11 22 4	18 63 63 26 166 8 9 12	166 8 9 12		2 1 3 2 2 4 4 4 4 4 4 4 4 4 4 4 4 4 4 4 4 4	1 3 2 	1		1 1 6	2 8 8 17	13500 12500 11500 11500 11000 5500	5.4 5.8 5.8 4.9 6.3	163	55 65 65 65 65 65 65 65 65 65 65 65 65 6	4 - 1 4 - 1 4 - 1 4 - 1 4 - 1	2	2 8
46 47 48 49 50 51 52 53	74 21 73 24 4 130	25 7 21 5 1 38 21	23 7 17 4 37 21	23 7 16 4 37 21	1	1	2 4 1		**** **** **** **** ****	000	16	11000 10000 7 9500 5 9000 15000 1 15000	5.2 5.6 5.5 5.6 5.6 5.6 5.6		5 5 1 3 7 6 8 5	5 6.	1	3 2

# U.S. CENSUS OF HOUSING: 1960

Series HC(3)-262

CITY BLOCKS

# Buffalo, N.Y.


Prepared under the supervision of WAYNE F. DAUGHERTY, Chief Housing Division



U.S. DEPARTMENT OF COMMERCE Luther H. Hodges, Secretary

BUREAU OF THE CENSUS

Richard M. Scammon, Director (From May 1, 1961) Robert W. Burgess, Director (To March 3, 1961)





# BUREAU OF THE CENSUS

RICHARD M. SCAMMON, Director (From May 1, 1961) ROBERT W. BURGESS, Director (To March 3, 1961)

A. Ross Eckler, Deputy Director
HOWARD C. GRIEVES, Assistant Director
CONRAD TABUBER, Assistant Director
MORRIS H. HANSEN, Assistant Director for Statistical Standards
CHARLES B. LAWRENCE, Jr., Assistant Director for Operations
WALTER L. KEHRES, Assistant Director for Administration
CALVERT L. DEDRICK, Chief, International Statistical Programs Office
A. W. VON STRUVE, Acting Public Information Officer

#### Housing Division-

WAYNE F. DAUGHERTY, Chief
DANIEL B. RATHBUN, Assistant Chief
BEULAH WASHABAUGH, Special Assistant
MILTON D. LIEBERMAN, Chief, Coordination and Research

Decennial Operations Division—GLEM S. TAYLOR, Chief Electronic Systems Division—Robert F. Drury, Chief Field Division—Jefferson D. McPike, Chief Geography Division—William T. Fay, Chief Population Division—Howard G. Brunsman, Chief Statistical Methods Division—Joseph Steinberg, Chief

Library of Congress Card Number: A61-9347

#### SUGGESTED CITATION

U.S. Bureau of the Census. U.S. Census of Housing: 1960. Vol. III, City Blocks.
Series HC(3), No. 262.
U.S. Government Printing Office, Washington, D.C., 1961.

Table 1.—CHARACTERISTICS OF HOUSING UNITS, FOR THE CITY: 1960

Subject	Number	Percent	Subject	Number	Percent
All housing units	177,224	100.0	Occupied housing units—Con.		
CONDITION AND PLUMBING			COLOR		
Sound	146,470 138,530	82.6 78.2	WhiteNonwhite	149,369 19,717	88.3 11.7
With all plumbing facilities Lacking some or all facilities Deteriorating With all plumbing facilities		4.5 13.7 12.1	PERSONS PER ROOM		
Lacking some or all facilities	3,005	1.7 1.6	1.00 or less 1.01 or more	159,423 9,663	94.3 5.7
No flush toilet	2,918 87 6,391	3.6	AVERAGE NUMBER OF ROOMS	9,665	
Occupied housing units	169,086	100.0	Owner occupied.	6,2 4.6	
TENURE			VALUE AND RENT		
Owner occupied	74,845 94,241	44.3 55.7	Average valuedollars_ Average contract rentdollars_	12,800 56	•••

NOTE .-- On the map for Buffalo approximately 2,890 blocks are identified.

Table 2.—CHARACTERISTICS OF HOUSING UNITS, BY BLOCKS: 1960

				All housi	ng units	by condi	tion and p	olumbing		Yang di Tanah			Оссі	upied hou	sing units		277	**************************************
	}	· · · · · · · · · · · · · · · · · · ·		Sound			Deter	orating			Ov	vner occupi	ed	Ren	ter occup	ied		1.00
Blocks within census tracts	Total popu- lation	Total	Total	With all plumb- ing facil- ities	Lack- ing some or all facil- ities	Total	With all plumb- ing fácil- ities	Lac some facil With flush toilet		Dilap- idated	Total	Average value (dollars)	Aver- age num- ber of rooms	Total	Average con- tract rent (dollars)	Average number of rooms	Occu- pied by non- white	or more per- sons per room
1 2 3 4 5 6 7 8	*3115 554 465 274 213 *510 41 111 *250 281	841 147 125 76 63 131 12 31 73	789 120 108 72 62 131 12 31 70 76	787 119 107 72 62 131 12 31 70	2	48 24 16 4 1	47 23 16 4 1	1		4 3 1	554 92 71 54 45 87 27 55 39	11000 10500 9500 11000 11000 11000 11500 9500	6.0 6.4 6.6 5.5 5.3 6.0 6.1 6.2	256 47 49 16 18 43 6 3 12	60 58 60 54 74 56 56 58	5.0 5.13 5.3 5.9 5.2 6.2 4.9		83 13 11 8 6 13
10 11 12 13 20	65 274 73 2 2	16 68 21 1	16 68 21	16 68 21	•••	• • •	•••	• • • •	1 0 0 1 0 0 0 0 0 0 0 0	•••	13 49 15	9500 12500 12500	6.0	3 18 6	56 59	4.8 4.7	•••	3 12 3
2 2 3 5 6 7 8 10	*7184 41 35 7 122 212 201 73 32 232	2014 10 11 41 64 62 18 66	1736 10 11 37 54 61 18 8	1727 10 11 36 54 61 18 8	1	244	240  3 .9 1	3	1	34	1173 10 11 13 23 28 10 5	11000 11500 11000 6500 12000 13000 11500	6.1 6.0 4.9 5.6 6.0 5.9 6.6 6.6	793  24 39 33 8 3	60 43 52 80 49	5.3 5.0 5.2 5.9 6.0	2	150 3 4 1 3
14 15 17 18 20 21 23	226 161 50 20 **325 *125 203 132 153	73 38 17 3 74 35 57 33 45 25	71 32 2 49 23 43 27 18 22	71 32 2 47 22 43 27 18 22	2	26 15 15 15 4 11 6 27	2 6 15 13 3 11 6 27	2		10 8 3	31 15 2 32 11 41 25 25	12500 10000 8500 10000 11500	5.9 6.5  6.8 6.0 6.2 5.0 6.2	40 23 12 40 23 16 7 20	68 77 46 73 57 56 53 54 54	5.3 5.9 5.2 5.3 4.9 5.4 5.4 5.4		4 2 8 4 
24 27 28 29 30 31 33	175 141 238 211 118 50 208 224 179 506	44 39 70 69 36 16 48 59 44	35 28 59 29 21 14 48 56 39	35 28 59 29 21 14 48 56 39		9 11 11 40 15 2	9 11 11 40 15 2	0 0		2	27 20 31 43 22 10 36 41 23 88	10000 10000 8500 8500 9000 11500 10000 9000	6.7 6.5 6.0 6.0 5.7 5.8 5.8 6.0 5.6	15 19 38 25 13 4 12 18 21 50	58 49 70 54 56 62 54 87 53	6.0 5.7 5.3 5.1 5.2  6.2 5.9 5.6	1	6 2 2 3 2 1 9 6 3
35 36 37 38 39 40	168 508 216 105 94 188	53 135 57 27 31 56	47 127 55 27 31 55	47 126 54 27 29 55	1 1 2	6 2	6 2 	•••		2	28 88 40 19 16 36	9500 10500 11500 12000 11500 9000	6.0 6.4 6.0 5.3 4.8 5.2	24 45 17 8 12	57 57 64 69 61 64	5.6 5.3 4.2 3.9 4.3 4.1	•••	10 6 4 4 6

# Table 2.—CHARACTERISTICS OF HOUSING UNITS, BY BLOCKS: 1960—Con.

	Marieth as ple in Albuqua			/	\11 housin	g units	by condit	ion and p	lumbing					Occu	pied hou	sing units			
Diamba		1			Sound		on the street, we can always the	Deterio	orating			Ow	ner occupi			ter occup			
Blocks within census tracts	Total popu- lation	Tota	al	Total	With all plumb- ing	Lack- ing some or all	Total	With all plumb- ing	Lack some facili	or all ities	Dilap- idated	Total	Average value	Aver- age num- ber	Total	Average con- tract	Aver- age num-	Occu- pied by	1.01 or more per-
Dr. Mercer de 1881 e 12 de 1995, como	and the design of the section of the sec				facil- ities	facil- ities		facil- ities	With flush toilet	No flush toilet			(dollars)	of rooms		rent (dollars)	of rooms	white	per - room
41*** 42*** 43*** 44***	*310 576 487 56	1	91 61 41 15	90 154 136 13	90 154 135 13	1	1 7 3 2	1732	•••	***	2	58 108 111 4	11500 13500 12000	6•1 6•1	29 49 28 9	61 59 52 60	4,4 5,4 5,1 5,9	• • • •	1
1 2 3	348	2	57 89 39	202 9 30 20	202 9 30 20	***	208 80 6	204 76 6	.4 .4	•••	47	210 46 21	7000 9000 6500	6.3 7.0 6.3	220 39 17	50 58 51	5.3 5.7	48 2	4
5	6:	2	17	3	3 7		5	5		•••	9	21 7	5000 4500	5.4 6.6 5.8	7 5	42 46 37	5.2 5.4 6.2	1 1	
12	*15	3	18 47 47	7 9 25	7 9 25	***	11 23 17	11 23 17			15 5	1 6	:::	6 • 2 5 • 8 6 • 2	12 29 21	43 55	5.8 5.3	13	
15	21	5	54 24	31	31	•••	19	19	•••	•••	4	20	•••	6.0	32	49	6,0	5	
17	1 8	5	25	3 18	12 3 18	• • • •	7	10 2 7			2	11	6000	7·1 6·8	9 2 14	29 47		1 3	
19	• ]	3	17	7   ••• 7	7		10	10				6	•••	5.5	11		1 ***	8	:
41 42	. 4	7	7	6	6	:::	5				1	7 3	6000	3.3	7	52	4.7		.]
1	•	6	1 1 1 1 1 1	140	138	2	• • •		5	***	69	1	• • •	6.4	210	• • •		.,,	
13 14 15	14	9 5	39 39	3 9 19	3 9 19		5 9	∥ 9			21 11	11	6500	5.7		40	5.4		
21 32 33	• 12	3	10 38 78	8 4 28	8 4 28		32 48				2 2 2	23	6000	6.2	13	36	4 . 5		- 1
34	*15	2	38	16	16	:::	20	20		:::		17	5000			52	6.1		
36 37 42	. 1	8	3 22	12	10	2	10				· • • • •	•••	• • •	5.7	13	3	4.6		•
43 44	1	3	16 26	6 18	18	:::	4	3 4	***		4	21	4500	7.3 6.7	10	5 34	5.7	;} ··:	:
46 47		33	42	9	9	:::				:::					31	41			
5 1 2	3/		560 104 19	1014 42 8	41		35	3	; j	• • •	24	35	6500	6.7	6.	1 4	5.4	١.	
3 · ·	::   1	19	16	9 15	15			7	7			3	5500	6.4	1	1 11:	5 5.	3 ::	:
7 • • • • • • • • • • • • • • • • • • •	••	59 53 16	54 14 72	44 11 50	1 10	) 1		5			:	2 2	2 ,	7.1	3	2 3:	5 5. 7 5.	5	•
11.	3	21	61	68 31	65	5   3	5 31	4 // 33	21 2		• ] - :	5 27	7 5500 2 6000	6.1	. 30	6 3	7 5.	7	1
13 • 14 • 15 •	·•   1	35 79 19	12 55 60	12 46 57	40	) (	5		3		•	1 2	7 5500	6.5	3	0 3	8 4. 3 5.	5	•
16. 17. 18,	1	95 70 79	58 47 55	57 52 43 47	5   4:	5 6	1	6 !	5	: ::	•   ••		8 5500	6 6	5   1	7 4	1 5.	6	-
20. 21.	::	70   65	21 19	17	1	7	2	4	4	: ::	: ::	1	1	6.9	5	9 5 7 4		2	
24.	••	79 73	23 26 40	7.0	5 <b>1</b>	6	•   1	0 1	_	•   ••	•	1		6 • 2	2 1		9 5.	2	•
26. 27. 28.	** **	36   30   49	38 11	3;	3	9	1	6	2	: ::	•	1	9 500	6.5	5 1	8 3	6 6. 0 6. 7 5.	8	
29. 30. 31.	••	62 89	33 21 25	<b>1</b>	3 ∬	7	1 1	1	9	2   ••	•	2 1	0) ••	6.6	5	7 3	1 5. 7 6.	6	
33 • 34 •		29	2 30 33	1	0 1	0	• 1	7 1	7		. (	3 1	9 550	0 6.	3 1	1 3	6 5	8	
35. 36.		95	28 23	1	2 1		1 1	5 1	5		•	1 1	5 550 2 600	0 7.	2 1	0 3	1 5	0 .	
38. 39	* * *	90	17 28	1	3 5 1	5	1	3 1	3	: ::	:	1 1	2 550 2 8 600	0 7.	2 3 1		8 6	:	3
42 43	:::	295 186 159	75 56 43	3 3	1 3 a	6		14 1	2	2	:	3 2	5 600 3 500	0 6.	7 2 8 1	7 4	8 6	4	::
44 49	:::	56 165	16 50	5   1	5 1	5	• • }		1		• • • •	• ] 1	3 550 1 600	0 6.	5   7   1	5 4	5 5	7	
	•••	50 394	20	i ∥ c	.2	11	1	7.	6	ī	•	1 1	4 400 8 550		1	3 4			

Buffalo, N.Y.

# Table 2.—CHARACTERISTICS OF HOUSING UNITS, BY BLOCKS: 1960—Con.

	Ţ			All housi	ng units	by condi	tion and	olumbine					Oce	upied hou	sing units			
<b>D</b>	ł			Sound				iorating			Ov	vner occupi		<del></del>	iter occup		I	1.0:
Blocks within census tracts	Total popu- lation	Total	Total	With all plumb- ing	Lack- ing some or all	Total	With all plumb-	some faci	king or all lities	Dilap- idated	Total	Average value	Aver- age num-	Total	Average con- tract	Aver- age num-	Occu- pied by non-	1.01 or more per- sons
				facil- ities	facil- ities		ing facil- ities	With flush toilet	No flush toilet			(dollars)	ber of rooms		rent (dollars)	of rooms	white	per room
1 2 3 4 5 7 8	*7892 163 505 784 *541 578 179 *535	2227 49 150 209 150 154 55 150 122	2182 43 141 194 150 154 55 150	2178 43 141 192 150 153 55 150 122	2	43 6 9 15	42 6 9 14	1		2	1576 35 109 120 97 115 47 95	13500 11500 12000 11000 13000 14000 18500 16000 15500	6.0 6.5 6.3 6.4 6.1 6.5 6.0 5.7	615 13 39 86 49 38 8 52	72 54 61 60 107 100 128 67 66	4.9 5.12 5.25 5.67 5.78 5.78 5.8		167 3 4 19 6 10 1 6
9 10 12 13 15 16 17 19	262 138 110 346 420 168 77 437 437 149 87	48 32 1070 120 523 121 125 49 25	48 32 101 116 52 23 119 125 49 25	68 48 32 101 115 52 23 119 125 49 25	 	555	55 37	, , , , , , , , , , , , , , , , , , ,		1 1	60 24 24 101 101 22 97 100 34	14000 18000 11500 12000 17000 17000 13500 14500 14500	5.2178854685	8 24 7 5 18 19 1 23 23 14 3	67 70 72 71 72 72 72 64 55 63	4.6 4.1 4.6 4.6 4.6 4.6 4.6 5.4 5.4	0 0	8 1 5 8 3 120 10 3
20 21 23 24 25	*148 400 27 118 100 757	39 108 8 31 29 202	39 108 8 31 29 200	39 108 8 31 29 200	***	2	2	•••			34 71 5 24 7	16000 12000 12000 23000 11500	6.1 5.9 5.2 5.9 5.4 6.1	35 3 6 22 84	59 71 80 72	4.8 4.5 4.0 4.5	1	12 12 1 5 24
1 2 3 4 5 6 7 8	*5596 171 125 144 94 139 *222 217 175 161	1686 52 34 43 25 43 66 65 54	1651 52 34 42 25 42 66 64 54	1648 52 34 42 25 42 65 63 54	1	35  1  1	35 1		0 0 0 0 0 0		1191 36 24 36 22 29 43 51 44	14500 14500 14000 16000 18500 17500 14000 14500 16000	6.0 6.3 6.5 6.6 7.1 6.5 6.7 6.7	451 16 10 6 23 13 22 14 11	76 66 70 74  63 60 66 60 70	4.5 5.0 4.8 5.8 4.4 5.8 4.4 5.8		112
11 12 13 14.,. 16 17 18 20	39 146 330 249 144 163 193 112 356 317	16 46 110 75 45 48 53 34 105 83	16 46 110 75 45 48 53 34 100	16 46 110 75 45 48 53 34 99	1	5 6	5 6				15 33 87 48 33 41 46 27 72 72	15500 11500 13000 14000 13500 14000 13500 13000 12500 14000	6.0 6.2 6.0 5.8 6.0 5.5 6.0 6.1 6.1	1 12 20 25 12 5 7 6 32	647 671 112 79 79 63 57	5.0 4.3 4.2 4.2 4.0 5.0 4.8		7 5 2 4 2 4 9
22 23 24 25 26 27 29 31	333 261 201 119 115 43 384 198 157	98 74 48 29 36 11 128 82 43	95 69 48 29 36 11 127 78 41	95 69 48 29 36 11 127 78 41		3 5  1 4 2	35				68 60 44 29 28 9 36 17 35	14000 16000 16500 15000 15000 16500 17500 16000 17000	5.8 5.6 5.5 5.9 5.4 4.6 5.2 5.7	30 12 4 1 2 87 58 8	70 46  93 94 88	4.8 5.4 4.0 4.2 4.3		6 8 3 6 5 2 5 2 5 2 5 2
33	125	34	30	30	•••	4	4	•••	•••	•••	30	16500	5•8	3	•••	•••		3
8 3 4 5 6 7 8 9	*7634 102 115 178 137 222 140 157 264 *307	2186 32 39 55 46 64 47 51 73	2108 30 39 53 45 60 45 50 73	2079 30 39 50 45 60 45 49 73 72	29	77 2 1 4 1 1	76 2 1 4 1 1			1	1443 19 22 28 15 29 31 44 49	13500 18000 13500 10000 13500 11000 11000 11000 12000	6.4 6.7 6.5 6.3 6.5 6.1 6.2 6.5 6.7	700 116 25 28 35 14 8 25 26	68 55 65 56 57 78 61 55 55	5.6 4.7 5.5 5.0 6.9 5.4 5.4 5.8	1	83 1 4 2 2 2 1 5
11 12 13 14 15 16 17 18 19	216 207 262 329 210 *306 322 310 177 153	59 65 89 97 66 76 98 103 60	58 65 89 97 65 75 98 103 52	58 65 86 97 62 75 98 103 51 28	3	1	1 1 1 1 8 7			**** *** *** *** *** *** *** *** *** *	53 58 47 57 60 44 66 23 26	12000 12500 14500 14500 12500 11000 12500 14500 14000	6.4 6.4 6.5 6.5 6.1 6.2 6.0 7.2	67 39 37 31 31 324 9	63 63 57 68 61 58 56 56 116	4.7 4.9 5.7 4.5 5.6 5.6 5.7	• • • • • • • • • • • • • • • • • • •	3363412
21 22 23 24 25 26	326 +310 189 238 198 244 260	90 88 58 65 64 72 76	83 78 58 52 64 72 76	80 72 57 52 64 69 74	3 6 1	13	7 9	1	* * * * * * * * * * * * * * * * * * *	# h # # # # # # # # # # # # # # # # # #	70 54 39 36 36 51 66	12500 12500 13000 12000 11500 14000	6.4 6.3 6.8 6.2 6.4 6.4	19 32 19 28 26 20	105 99 68 56 60 78 52	5.5 5.7 5.7 4.8 5.1 5.4 5.0	*** *** *** *** ***	5 1 2 4 4

# Table 2.—CHARACTERISTICS OF HOUSING UNITS, BY BLOCKS: 1960—Con.

2		-		All housin	g units	by condit	ion and p	lumbing					Осси	pied hou	sing units			
Blocks	,, l			Sound			Deterio	orating			Ow	ner occupi			iter occup			
within census tracts	Total popu- lation	Total	Total	With all plumb- ing facil- ities	Lack- ing some or all facil- ities	Total	With all plumb-ing facil-ities	Lack some facili With flush toilet	or all	Dilap- idated	Total	Average value (dollars)	Average number of rooms	Total	Average con- tract rent (dollars)	Average number of rooms	Occu- pied by non- white	1.01 or more per- sons per room
28 29 31 32 34 35 36 37	93 **167 110 **300 235 115 83 145 *132	28 11 38 38 35 22 46 43 37	28 9 38 38 66 33 22 41 43 36	28 938 36 632 221 413 36	2	2	2				18 38 25 37 23 14 40 42 29	17500 16500 13500 14500 14500 12500 16500 22000 14000	6.4 6.5 6.5 6.8 6.6 6.6 6.6	10 8 9 13 28 12 8 6 1 8	250 88 65 49 66 62 56 53	5.7 5.48 5.5 4.65 5.2 5.8 4.8 5.8	1000	1 1 4 1 2 2 1 2
9 2 3 4 5 7 8	*3650 126 162 193 148 116 140 171 157	1149 43 51 65 47 40 44 53 52	1119 43 51 65 47 40 44 52 53	1109 431 557 657 444 522 53	10	28	28			2	631 22 27 18 16 22 28 19 24 27	13500 14500 16000 14000 14500 15000 14500 16500 16500 13500	6.03 5.9 6.3 6.3 6.3 6.3 6.0 6.1	486 20 23 45 27 15 16 34 28 27	65 64 65 80 76 82 69 61 58	5.104445 5.4.445 5.5.6		651 44 44 77 22 33 33 22
10 12 14 15 16 17 18 19	132 30 212 158 84 172 130 181 181 127	40 66 537 527 552 415 552 552 552	40 9 66 52 27 52 39 54 50 34	409 66 527 52 38 50 48 34	1 4 2	2 1 2	2 1 2				19 59 31 11 26 29 34 34 22	13500 12500 11000 13000 13000 13500 11500 11500	5.7 4.6 6.5 6.5 6.2 6.7 6.1 6.2 6.3	21 5 5 20 14 26 10 20 18	53 55 49 61 63	6.0 5.8 4.6 4.8 6.3 5.9 4.5 4.2 5.3	**** **** **** **** **** **** ****	77 71 11 12 23 24 4
21 22 23 24 25 26	*88 136 169 222 63 188	21 44 61 60 20 63	21 41 50 56 20 61	21 41 50 56 20 59	, 2	3 11 4	3 11 4	•••	•••	•••	17 26 27 32 16 41	11000 12000 11000 16000 15000 14500	6.2 5.9 5.9 6.5 4.9 5.6	4 15 31 26 4 20	54 65 65	5.5 5.8 6.0 4.2	***	
10 2 3 5 6 7 8 9	*9164 85 14 208 540 *306 292 201	2 59 151 83 94 69	2531 25 54 133 76 91 69	2507 25 54 133 76 89 69	24	154 1 16 7 3	148 1 148 16 7 3	.5	1	27	1486 19  49 83 31 42 27	12000 12500 10000 10000 12000 12500 12500 13500	6.2 5.3 5.5 6.4 5.9 5.6 6.1	1164 7 10 63 52 47 39	66 47 56 60 58 58	5.4 4.3 5.3 5.5 5.4 5.5 5.5	3	1
11 14 15 16 17 18 20	210 198 456 221 230 *533 434 **182 405	56 137 68 73 151 127 61 124	57 56 133 59 62 136 127 56 124	57 55 129 59 62 132 127 56 123	4	1 4 9 11 10	1 7 9 10	2 1	1	5	40 34 85 33 35 75 26 83	13500 11500 10500 10000 9000 11500 12000 12000 11000	6.0 5.7 6.4 6.3 5.9 5.7 6.0 5.3	16 22 47 35 36 49 35 36	61 55 59 57 61 63 53	5.6 5.5 5.5 5.6 5.0 4.9 4.8 5.4 5.0		1
24 25 26 27 28 30 31 32		26 6 20 39 43 32 55 70	17 6 16 27 34 31 52 68	27 34 31 51 68	2	12	12	•••	•••	1 3	40		6.1 6.6 7.8 6.8 6.5 6.1 7.0 6.4 7.3	17 15 16 18 22 20 25 30	53 61 57 61 60 60 64	5.5 5.1 5.5 5.8 5.5 5.8 6.0		
34 35 36 37 38 40 41 42 43	135 17 155 335 275 *196 216	50 47 50 52 50 99 78 60 55 66	44 50 52 99 75 53 53	44 50 51 97 74 53		2 7 2	2 7 2			1	22 25 26 24 42 41 31 28	13000 10500 12000 12500 12500 19500 12500 10500	6.0 5.9 5.7 6.3 6.2 7.1 6.7 6.7 6.4	16 20 24 27 54 35 29 23	58 59 58 60 57 65 66 61	4.8 5.5 5.5 5.7 5.7 5.7 5.4 5.6	0 0 0	
44 46 47 48 49 50	9 14 11 1 13	4 31 4 43 8 32 6 6	19 31 21 21 31 31 31	19 7 37 3 23 6 6		7 4 9	7 4 9	2	***			13000	5.6	13	51 58 55 75	5.3 4.8 5.3		

Buffalo, N.Y.

#### Table 2.—CHARACTERISTICS OF HOUSING UNITS, BY BLOCKS: 1960—Con.

•		Г		All housi	ng units	by condi	tion and t	olumbing					Осе	poied hou	sing units			
				Sound			·	orating			Ov	vner occupi			ter occup		Γ	
Blocks within census tracts	Total popu- lation	Total	Total	With all plumb- ing	Lack- ing some or all	Total	With all plumb-	some faci	king or all lities	Dilap- idated	Total	Average value	Aver- age num-	Total	Average con- tract	Aver- age	Occu- pied by non-	1.01 or more per- sons
-				facil- ities	facil- ities		ing facil- ities	With flush toilet	No flush toilet			(dollars)	of rooms		rent (dollars)	ber of rooms	white	per room
52··· 53···	296 267	78 84	73 84	73 82		•••	5	:::	•••	***	46 54	11500 10500	6•1 6•1	29 31	59 59	5•6 5•4	··;	10 4
2 5 7 8 12 18 19 20	4926 1 157 218 136 110 76 106 71 275	1438 1 47 59 41 34 31 22 67	1227  36 22 18 33 31 23 67	1222 36 22 17 31 31 23 26	1 2	140 11 13 17 1	136 11 13 15 1	2	1 1 1 1 1 1 1 1 1 1 1 1 1 1 1 1 1 1 1	24 6	784 39 19 14 17 46 22 48	12000 8000 8000 6000 9000 14500	6 • • • • • • • • • • • • • • • • • • •	623 6 38 26 17 23 15	55 60 42 44 50 55 48	5.4 4.8 5.4 5.0 5.0 5.0 6.0 5.9		84 8 4 1 3 2
21 22 23 25 26 27 29	280 141 259 278 298 415 416 256 454 331	69 42 79 86 88 120 128 82 131	69 40 70 86 88 109 121 82 96	69 40 70 86 86 109 121 82 96	2	11 7	2 9  11 7  33		0 0 0 0 0 0 0 0 0 0 0 0 0 0 0 0 0 0 0	2	60 38 46 51 43 62 74 37 67	12000 14000 11500 12000 13000 10000 12500 15000	6.1 6.1 6.1 6.1 6.1 6.4 6.4 6.2	9 4 3025 45 55 55 46 45 45 45 45	57 52 62 61 53 55 60 62	5.1 5.4 5.4 5.6 5.6 5.5 5.8		7 2 3 5 3 3 3 4 4 10
32 33 34	319 163 166	92 44 47	92 16 13	92 16 13	•••	10 13	10	2	***	18 21	51 14 12	13500 8000	6.2 5.8 5.9	41 29 32	58 42 44	5.9 5.4 5.3	:::	7 6 5
12 3 4 5 6 7 8 9	*7623 103 174 79 **41 222 *106 136 145 188	2358 39 44 20 9 62 29 52 45 58	1475 22 8 3 2 11 11 32 39 49	1405 20 8 3 2 11 11 27 36 44	70 2	603 13 31 14 2 38 17 12 5	579 12 30 14 2 36 15 12 2	241122	0 0 0 0 0 0	280 4 5 3 5 13 1 8	542 16 9 4 18 18 125 22	6500 6500 4000 5000 5000	6.3 5.0 6.4 7.8 6.7 5.6 6.3	1686 20 31 14 6 41 17 31 20	4552318 552318 44316	4.7 4.4 5.6 5.2 5.3 5.4 4.9 5.4	406 2 38 17 9 48 14 8	261 35 3 1 2 3 1 3 5
11 12 13 14 15 17 18 19	89 131 **18 *321 6 5 8 5 514 *346	30 36 84 4 4 2 4 127 98	23 35 24  25	20 32 24	3	7 1 46  45 31	7 1 46  43 31	2	4 0 0 0 0 0 0 0 0 0 0 0 0 0 0 0 0 0 0 0	14 57 67	12 9 18 18 32	5500 5500 4500	5.7 6.2 5.8 6.5 6.5	14 27 64  87 78	36 39 38 40 40	5.0 5.7 5.5 5.6 5.2	40 32 46	2 4 12  20 15
22 25 26 27 28 29 31 40	121 20 16 47 173 75 27 4 187 80	33 17 7 21 59 18 7 4	4 17 4 2 55 7	4 3 4 2 44 6	11	27 2 18 4 1 6	25 18 2 1 6	2		2 1 1 10 1 1	8 12 3 15 4	5500	7.4 7.3 5.8 6.6	25 16 5 16 39 13 6	41 47 48 36 36 37 37 27	5.5 1.3 6.0 5.9 4.7 5.2 5.7	18	4 3 1
42 43 45 47 48 49 50 52	48 237 95 24 88 209 199 503 454	20 77 36 7 26 109 114 144 144	15 43 33 21 109 114 144 144	12 40 24 21 108 114 144 144	3 3 9	4 32 1 7 5	28 1 7 5	4,		1 2 2	5 34 10 1 10 1 3 1	6000 6500 	6.6 5.8 6.2 5.4	10 39 23 6 16 105 109 139 138	29248 48 35 35 46 45 8	5.0 4.9 4.0 5.2 4.6 3.1 3.9 5.9	18 19 23 38	6 1 2 4 36 29
53 54 55 56 57 58	107 515 632 129 178 159 469	32 142 172 38 62 53 143	1 135 111 5 17 3 143	135 110 5 16 3 143	1	31 2 14 33 43 50	31 2 14 33 43 50	•••		5 47 2	9 74 66 10 18 14 3	5500 6500 6500 5500 6500 9000	6.1 6.4 6.3 6.0 5.9 7.7	19 65 97 23 35 35	41 36 42 35 39 40 49	5.8 5.6 5.5 5.2 5.2 5.9 3.7	3	2 10 18 5 5 1 36
13, 1 2 3 7 8 9 10 11	*5726 69 **93 24 **20 85 53 59 29	2318 39 89 31 13 78 52 42 19	896	750	146	840 31 2 26 13 54	308 10 2 4 1 3	532 21 22 12 51	•••	582 87 5 ••• 24 52 17 19	136 1  3 1 4 1 2 2	6500	5.7	1882 38 67 19 12 65 50 40 17	40 35 31 26 21 30 27 28 27	3.2 2.2 1.4 1.1 1.0 1.2 1.0 1.2	494 35 10 1 25 19 4	322 2 3 1 ••• 2 4 3

# Table 2.—CHARACTERISTICS OF HOUSING UNITS, BY BLOCKS: 1960—Con.

				All housin	g units l	oy conditi	on and pl	umbing			·	***	Occu	pied hou	sing units	· · · · · · · · · · · · · · · · · · ·		
ru .				Sound			Deterio	rating			Ow	ner occupi	ed	Ren	ter occup	ied		1.01
Blocks within census tracts	Total popu- lation	Total	Total	With all plumb- ing facil- ities	Lack- ing some or all facil- ities	Total	With all plumb- ing facil- ities	Lacksome of facility  With flush toilet	rall	Dilap- idated	Total	Average value (dollars)	Average number of rooms	Total	Average con- tract rent (dollars)	Average number of	Occu- pied by non- white	or more per- sons per room
13 18 19 26 27 28 29 30	114 9 31 7 139 17 93 137 *320 458	122 16 30 15 115 21 47 47 244 125	13 30 1 1 8 33 67 2	30 1 6 16 11	13 2 17 56	107 16 47 21 38 14 87	14  7 1 8 13 22	93 16  40 20 30 1 65		2  5 67  1	6 4 10 21	6000 7000	5.0  6.3  5.2 6.6	87 9 23 5 102 16 41 40 166 101	36 31 97 35 25 77 35 35 37	1.4 1.0 1.1 2.4 1.8 1.0 2.7 4.8 2.3	36 1 46 2 15 25 36	4 1 6 1 3 6
32 33 34 37 39 40 43 56 62	100 7 123 6 47 *117 76 *794 5 **168	36 1 55 4 63 107 97 184 2	6 56 181	21	18	14 13 57 32 47	12 8	5 57 31 41		16 3 19 50	13	3500	5.5 4.6  4.8	28 41 45 93 61 151	36 33 38 33 55	4.7 3.6 1.0 1.2 1.4 4.9	14 15 14 14 11 58	5 3 ••• 6 2 67
64 70 76 77 78 80 81 82	**70 **59 11 65 71 673 873 180 **112		17 91 242 62 33	242 62 31	2	7 16 3  2 22	7 15 3  2 22	1			2 5 10	•••	6.2	5 11 10 89 229 62 30 43	29 37 58 46 42 32	4.5 5.9 6.1 4.7 3.5 5.7	75	58 13 2
84 90 96 99 100	**12 7 59 17	4 4 2 17 5	•••	3	•••	15	15	1	•••	3	4		•••	13	32 45	5.5		3
14 2 3 5 6 7 8	274 847 704 *196 199 75 34	93 222 253 63 64 64 65 71 86	3 183 183 10 5 21 7 7	30 18 182 10 10 18 7 6	3	20 4 34	9 4 33			255 13 1 1 1 9 17	19 2 7 11 3	7000	6.2 6.7 5.6	71 218 251 51 50 24	51 51 51 50 40 41 51 51	5.0 4.1 5.0 4.1 5.4 6.0 5.5	85 220 7 25: 1 5: 8 5: 1 2: 1 2: 1 8:	10 6' 6' 3' 3' 5 5 5 5 5 5 5 5 5 5 5 5 5 5 5 5
11 12 13 14 15 17 19 20 24	62/ *55 **31 *13' *13' **5 **5 **4	1 18: 1 18: 1 9: 7 4: 5 3: 6 1: 3 1:	1 42 8 25 5 16 3 1	5 40 5 25 5 7 6 8	3 2 6	127 137 73 35 20 9	123 130 66 33 12 8	4 7 6 2 8	1		34	10000 2 9000 7000 3 11500 11000	6.3 6.1 5.7 5.9 5.8	14 14 80 34 22 1	1 4 1 4 1 4 1 4 2 4 2 4 3 3	5 5 4 4 4 4 5 4 5 2 5 4 5 2 6 2 6	3 16 7 16 8 8 8 4 9 2 8 1	2 2 2 2 5 1 1 7 4 ••
25 26., 27 30 32 33 34 35 37	***3	6 9 9 8 0 8 4 7	4	B {	3	3	3				3			10	6 6	7 4.	4 1	
41 42 43 44 51 52 53 54 55	**14	29 3 14 28 56 11 7 7 58 46 2	58 28 38 28 3 11 1 • • 6 6 29 3	2 11	7 2	3 1	1 2 3 3 4 4	1 1 1 1 1 2 1 1 1 1 1 1 1 1 1 1 1 1 1 1			2	7	6.0	2	1 7 5 5 2 4 4 4	6 4	3 2 3	5 5 5 5 5 5 5 5 5 5 5 5 5 5 5 5 5 5 5 5
57. 58. 59. 60. 61. 62. 63. 64.	**	44 43 10 75	6 10 1 59 02 3	02 30	:		1				6	2	5.	6	5 4	6 4	2 8	76 5 6 48 93 2

Buffalo, N.Y.

#### Table 2.—CHARACTERISTICS OF HOUSING UNITS, BY BLOCKS: 1960—Con.

-	·			A11 b====		by condit	ion and n	lumbina			· · · · · · · · · · · · · · · · · · ·		Ocea	pied hou	sing units			
				Sound	ig units	by condit	Deteri				Ow	ner occupio			iter occup	ed		101
Blocks within census tracts	Total popu- lation	Total	Total	With all plumb- ing facil- ities	Lack- ing some or all facil- ities	Total	With all plumb- ing facil- ities	Lack some facil With flush toilet	or all	Dilap- idated	Total	Average value (dollars)	Average number of rooms	Total	Average con- tract rent (dollars)	Average number of rooms	Occu- pied by non- white	1.01 or more per- sons per room
66	610 588	145 140	145 140	144 140	1	:::		:::	•••	•••	1 3	•••	:::	144 137	52 53	4•3 4•3	138 130	5( 5)
15 2 3 4 5 6 7 9	*11370 172 194 193 236 210 44 *141 *228 289	3453 63 66 67 83 82 13 55 62 90	2096 46 56 46 59 62 45 45 38	1955 40 54 42 54 57 8 42 34 54	141 6 2 4 5 5 ••• 3 4 2	1068 17 10 21 24 19 5 10 16 34	989 14 10 17 18 15 5 9	77 3 4 6 4	2	289	1029 27 29 30 26 19 3 18 18 25	7000 4500 6500 6000 6000 	6.3 5.8 5.8 6.2 5.8 6.4 6.4	2217 34 31 33 49 56 10 30 43	50	5.05 4.65 4.97 5.88 4.66	2048 3 9 15 6 19 35 55	38
11 12 13 14 15 16 17 18	**260 *432 *250 364 262 *353 *441 421 *342 *392	67 125 90 126 78 105 125 112 101	19 77 664 31 92 108 34 47	18 77 65 79 30 83 102 34 33	1 5 1 9 6	39 47 240 41 12 17 68 66	37 43 24 38 41 11 15 67 66 48	1 2 1	1	9 1 2 6 1 10	13 31 20 27 28 22 33 21 25 32	7000 6500 5500 9500 7000 8500 8500 7500 8000	6.7 6.5 6.3 6.0 6.4 6.3 6.7 6.6 6.5 7.1	49 88 65 86 44 71 87 91 76	51 46 48 60 51 49	5.4 5.0 5.0 5.4 5.0 5.1 5.2 5.2	52 108 76 98 72 89 115 109 98	1
21 22 24 25 26 27 29	91 *359 *447 353 334 191 168 220 180 230	38 108 125 111 94 59 61 60	15 87 81 93 85 46 33 40 27	15 82 71 84 85 42 29 39	** 50 9 5 1 4 4 1 3	21 20 44 16 3 11 13 17 20 29	13 19 39 16 3 10 12 16 20 28	8 15 1 1		2 1 2 6 2 2 10	13 39 36 37 51 25 24 17 23	8500 7500 8000 6500 7000 8500 6500 6500	5.9 6.3 6.4 6.2 6.8 7.6 6.1	17 63 82 68 39 32 30 40 33	59 49 41 39 37 40 46 50	4.8		•
31 32 33 34 35 36 37 38	104 216 298 *281 306 *190 298 *254 185	48 51 81 82 83 48 78 65 53	1 9 10 31 22 12 14 53 49	1 9 10 29 22 12 14 46 41	2  7 8	11 18 42 33 31 18 41 12 4	9 18 39 32 29 18 36 12	2 3 1 2 5		36 24 29 18 30 18 23	2 12 17 22 21 13 22 21 18	6500 8000 7500 6000 5000	5.8 7.6 6.9 6.9 6.4 6.6 6.0	36 37 60 58 60 35 56 42	55 53 48 46 46 48 45 44 39	5.7 4.9 4.8 5.3 5.2 5.0 5.6 4.8	81 45 75 48	
45 46 47 48 50 52 54 56	138 129 28 62 **58 64 57 59 33	46 43 14 24 15 25 20 21 13	43 10 20 15 18 14 11 10	36 34 9 20 14 18 14 11 10	7 9 1 	3 4 4 6 6 9 3	2  6 6 9 3	4	***	1	23 13 11 7 4 13 5 6 2	5500	5.7 5.5 5.5 5.7 6.2 6.0	21 28 16 10 13 13	35 36 36 37 35 34 35 36 37 37 38 39	4.2 4.9 5.3 4.7 5.2 6.2 5.7	19	
57 58 59 60 61 62 63	164 103 122 47 11 91 72 108	41 34 21 5 28 24 29	24 9 2 23 24	16 23 23 9 2 20 22 18	2 1  3 2	6	6 1 4	2		11 1 6 2 1	7 6 2 6 12	6500		13	41 80 5 39 5 43 3 43	4.4 5.0 5.2 5.4	19	•
16 2 3 4 5 6 7	*10290 128 267 183 269 **31 46 **54 90 232	3545 45 87 61 86 9 20 14 29	18 67 34 38 5 20 14	52 29 32 3 18 12 22	5 6 2 2 2 7	21 14 21 32	17 12 18 23	192	2		19 36 23 27 2 3 9	4500	5.8 4.8 5.7 5.7 5.3 5.3	2: 4: 3: 5:	5 4: 8 3: 5 3: 7 3: 6 2: 8 2: 8 2:	4.5 4.5 4.5 4.4 4.7 4.7 4.7 4.7	5 · · · · · · · · · · · · · · · · · · ·	
10 11 12 13 14 15 16 18		60 22 37 7 80 74	31 45 59 3 20 4 80 70	39 50 3 20 4 71 64	5 6 9	2 1 15 16 3	14 9 2	2	***	1	30 39 10 17 4 37	7500 7000 9500	4.9 5.2 5.1 5.0 5.1 4.6	1 1 1 4	5 3: 5 3: 9 3: 1 4: 8 3: 1 3: 2 3:	5 4-1 5 4-2 5 3-6 4 4-4 5 4-4	1 5 4	
20 21 22		85 44	82 44	67 40	15	3				1	28 18	3	4 • 6 5 • 2	5.	3 3' 5 3'	7 4.2 3 4.3	2	:

# Table 2.—CHARACTERISTICS OF HOUSING UNITS, BY BLOCKS: 1960—Con.

1			- 2 - 20 - 20	All housin	g units l	y conditi	on and pl	umbing					Occu	pied hous	ing units	<del> </del>		
				Sound			Deterio	rating			Ov	vner occupie	ed	Ren	ter occup	ied		1.01
Blocks within census tracts	Total popu- lation	Total	Total	With all plumb-	Lack- ing some or all	Total	With all plumb-	Lack some o facili	or all	Dilap- idated	Total	Average value	Aver- age num-	Total	Average con- tract	Aver- age num-	Occu- pied by non-	or more per-
				ing facil- ities	facil- ities		ing facil- ities	With flush toilet	No flush toilet			(dollars)	ber of rooms		rent (dollars)	ber of rooms	white	per room
24 27 28 29 31 32 34	*319 *145 25 59 369 329 398 209 230 239	100 46 69 193 1122 132 84 80 83	96 24 4 82 63 76 50 16	89 20 1 4 70 58 70 43 16	7 4 12 5 6 7	4 19 2 9 51 40 50 23 27 37	4 17 2 8 39 31 38 20 23 37	.2 1 12 9 12 3		3 3 6 9 6 11 37	34 20 5 48 37 42 40 27 32	8000 6500 8000 7500 7000 7500	5.6.48 5.6.48 5.6.55 5.5.55 5.55 5.55	63 24 6 13 80 75 82 39 50 48	40 39 51 55 33 37 36 38 32 37	4.0 4.0 4.4 4.0 4.0 4.0 4.0 4.0 4.0 4.0		12
36 37 38 39 40 41 42 47 48	161 *93 **65 *213 253 254 251 110 109	54 27 11 78 95 87 83 39 31	17 11 8 57 72 51 50 6	56 46 41 5	10 16 5 9 1	28 14 15 14 34 31 33 24	23 11 12 28 20 19 23	53 4 2 6 11 14 1	000	9236922	21 14 29 36 29 33 12 11	7000 6500	5.6 5.9  6.0 5.1 5.0 4.6 5.8	31 15 6 45 57 56 47 24 17	36 28 94 46 32 33 34 46 32	4.5 3.8 3.8 3.9 4.0 4.1 4.4 4.0 4.6 3.6		••
49 • • • 50 • • • 51 • • • 52 • • • 53 • • • 55 • • • 56 • • • 57	136 277 *317 *217 395 447 388 327	53 104 112 70 154 149 129 116	107 67 110 98 101	42 98 62 93 78 92	6 6 9 5 17 20 9	22 55 5 44 43 23 61	19 39 5 2 27 29 20 57	3 15 15 17 17 14 3 4 2	1	2 1  8 5 39	21 37 45 16 36 48 55 47	9500 7500 7000	4.5 5.0 5.0 4.8 5.3 5.3 5.4	29 62 66 50 109 95 72 59 28	42 41 31 40 34 36	3.9 4.6 4.5 3.7 4.2 4.2	•	3
2 3 4 5 6 7 10	*134 79 192 5 22	32 62 2 14 37	1	2 2 3 13 8 7 5 1 1 1 1 1 1 1 1		698 6 6 25 18 53 ••••	6 1 25 11 50  5	102 *** 5 7 3 *** 8 7 8		249	16 16 26	7000	6.0	813 10 7 18 23 30 11 22 28	29 40 35 30 41 27 28	6.1 1.0 4.8 3.1 4.9 2.2		
12 19 21 23 24 25 26 27	226 147 169 117 95 150 5	43 5 7 40 5 5 5 7 2 2 7	3 3 1 7 1 8 3 9	0 18 0 19 2 28 5 14	2 1 4 1 2 4	52 15 12 17	47 14 11 17 7 16 1 5	1 2	1	24 16	33 14 14 15 15 16 17 18 18 18 18 18 18 18 18 18 18 18 18 18	5000 5000 5000 5000 6000 6000	5.7 5.4 5.9 6.4 6.2 5.5 5.5	25 34 17 15 19 10 20	32 41 31 31 31 31 31 31 31 31 31 31 31 31 31	5.0 4.6 4.4 4.4 4.7 5.1 5.1 5.1		1 .
28 29 30 31 33 34 35 36	*19: *19: 11: 11: 16: 12: 24: 22:	8 6 3 5 4 5 5 4 5 3 5 6 7	9 6 1 9 9 9 3 9 8 6 6 6 7 9 8 6 6 6 6 7 9 8 8 8 8 8 8 8 8 8 8 8 8 8 8 8 8 8 8	1 20 8 1 1 10 9 37 9 44 4 30 6 6 8 6	2 2 4 5 4 4 5 4	56 45	542	3		15	2 2 2 1 1 1 1 1 2 3	5 6000 8 8000 0 ••• 9 6500 9 9000 7 8500 8 7000 5 7000	5.7 5.6 6.5 6.1 6.4 5.5 6.3 6.3	26 29 17 27 20 39	4 3' 5 3' 7 9: 7 4: 0 3: 9 4: 5 3:	7 5. 4.6 5 4.1 4.1 5 4.1 5 5.5 5 5.6	5	
38 39 40 41 43 44 45	9 3 10 *46 27 8	4 2 1 3 7 7 1 8 0 2 2 2 2 2 2 2 2 2 2 2 2 2 2 2 2 2 2	9 1 1 7 7 7 7 7 7 7 7 7 7 7 7 7 7 7 7 7	0 1 1 15 4	1	2 2	7 14 1 20 5 6 2	3 3		1	5 1 1 1 2 5 4 7 4 1	9 8500 2 1 6500 9 7000	5.9 6.2 5.6 5.6 5.6 5.6	2 10 5 4 5 1	2 9 3 8 5 1 3 3 3 4	8 4.0 7 4. 6. 9 4. 8 4.	6 8 8 5 6	
18 2 3 4 6 7 8 10 11	18 18 11 19 19 19 19 19 19 19 19 19 19 19 19	35 2 37 5 17 2 93 5 16 99 14	28 51 6 6 6 6 99	79 7 52 5 78 7	4 1 3 1 6 1 7	2 1 1 3 4	6 2 2 3 1 1 1 1 1 1 1 1 1 1 1 1 1 1 1 1 1	22	1	2 2	8 1 1 2 5 2 7 4 1 3	5 700 650 7 850 8 550 1 700 15 700 19 550	0 6. 0 7. 0 6. 0 6. 0 6.	1 2 2 2 3 5 5 5 5 7 4	3 3 9 4 0 4 8 4 3 3 8 3	5 5 5 5 5 5 5 5 5 5 5 5 5 5 5 5 5 5 5	7 5 5 5 3 6 1	
12. 13. 14. 15.	:: 1	79   1 74	48 47	20 2	0	1 2	6 1 7 2	6 .,	:  ::	: 1	2 1	7 700 5 8 700 7 750	0 7	6 3	1 4	3 5. 4 6. 4 6. 4 5.	1 .	1

Buffalo, N.Y.

#### Table 2.—CHARACTERISTICS OF HOUSING UNITS, BY BLOCKS: 1960—Con.

			- I was defended	All housi	ng units	by condit	ion and p	lumbing	<del>,,                                   </del>				Осеі	pied hou	sing units			
				Sound				orating			Ow	vner occupi	ed	Rer	ter occup	ied		1.01
Blocks within census tracts	Total popu- lation	Total	Total	With all plumb- ing facil- ities	Lack- ing some or all facil- ities	Total	With all plumb- ing facil- ities	Lack some facil With flush toilet	or all	Dilap- idated	Total	Average value (dollars)	Average number of rooms	Total	Average con- tract rent (dollars)	Average number of rooms	Occupied by non-white	or more per- sons per room
19 2 3 4 5 6 9	*5248 77 153 177 209 268 251 259 311 *209	1614 23 53 59 67 81 77 83 98	1564 23 53 59 65 79 71 70 96	1466 23 53 58 60 78 71 66 84	98 1 5 1 1 1 2 3	492.2.652	45  22 6 13	1	*** *** *** *** *** *** *** *** *** **		1103 23 42 44 48 57 55 54 60 36	13000 14500 15500 15000 12500 12000 12000 10500 8500 10000	5.6 5.4 5.5 5.7 6.0 5.9 5.9 5.9 6.1	489 10 14 18 23 21 29 36 24	44 52 52 46 49 42 61 38	4.5 4.3 4.7 5.0 4.7 4.6 4.4 4.7	0 0	85 1 1 1 5 4 3 6 3
10 12 13 15 19 20 21	309 *213 285 312 147 208 144 102 90	98 64 96 49 60 40 35 31 32	93 645 95 45 57 40 35 30 32	87 58 71 82 40 56 40 35 30 32	661413551	1 4 3	3	1			54 44 50 51 29 39 37 32 26 29	8000 8500 10000 10500 8000 16500 16000 17500	5.5 5.6 5.5 5.5 5.7 5.5 5.5 5.5 5.5 5.5 5.5 5.5	43 19 33 41 19 21 3 3	38 64 39 41 40 48	4.3 4.2 4.4 4.6 5.2		6565332
23 24 30 32	95 47 7 1251	29 14 2 378	29 14 367	29 14 340	27	11	10	1			26 14 ••• 251	14500 17500 13000	5.1 5.1 5.4	3  121	40	4.3	•••	27
20 3 4 5 6 7 8 9 10	*2877 262 180 122 24 5 86 81 83 30	881 777 55 36 82 48 29	725 71 53 26 7 ••• 48 24 29	675 68 46 26 7 27 27 24 29	50 3 7	144 6 2 10 1	134 5 2 8	10		12	417 42 33 20 5 18 15 21	7500 7000 7500 6000  8000 7500 9000	6.1 5.9 6.8 5.4 6.0 6.4 6.4	424 33 20 15 3 ••• 17 10 8	41 44 37 41 53 50	5.2 4.9 4.7 4.6  3.1 6.1 4.9		51 7 3 3
12 14 15 20 22 23 24 26 27	31 89 85 155 *174 139 75 45 299	15 26 29 42 47 32 24 12 96 51	14 20 19 33 31 21 20 12 59	5 20 19 33 31 21 20 11 53 42	9	1 6 10 9 16 11 2	1 6 10 9 16 11 2  27 2	1 4	•••	2	4 10 8 15 24 14 9 4 53	6000 7500 8500 6500 7000	6.43 6.23 6.66 6.6 5.9	11 14 16 27 22 18 14 8 42	44 46 46 102 50 43 40 45 32	2.4 6.2 5.1 5.8 5.9 5.9 5.4 5.5 4.6	1	1 3 3 3 1 1 1
28 30	*717 43	202 13	171 13	171 13	***	31	31	•••	:::	:::	77	7500 9500	6.2 6.8	120		5.6	:::	15
21 4 5 6 7 9	1179 13 153 147 141 302 132 291	360 5 47 47 44 90 37	303 43 47 44 49 31 86	299 3 42 47 47 42 49 30 86	2	40 1 4 ••• 25 6 4		2 2		17	178 18 21 22 43 22 52	8000 8000	6+1 5+9 5+9 5+7 6+4 6+0 6+1	166 5 27 25 22 45 13	47 57 46 45	5.6 5.1	• • • •	11 11 11 11 11 11 11 11 11 11 11 11 11
22 3 5 6 7 12 13	*3267 54 23 11 113 180 253 216 265 264	993 12 7 3 30 53 766 87	974 8 7 30 53 71 65 83 76	945 8 3 30 53 69 64 75	29	1'9		2 2			630 7 4 27 45 46 48 53	11000 11000 10000 11500	5.6 5.9  4.6 4.9 6.0 6.2 5.9	344 5 2 3 5 24 16 31	40 32 47 52	4.0 3.4 4.9 4.9	5	5
16 17 18 20 21 22 23 26	300 *290' 218 241 204 83' 86' 50 74' 96'	95 95 65 71 72 22 25 16 23 28	95 95 65 71 71 22 22 14 23	89 91 64 71 69 22 22 13 23	2	1 3 2	3 2				444 43 37 49 46 8 12 10 17	9000 12000 10500 11500 9500 9000 10000 8000	5.5 6.1 5.9 5.4 5.2	22 22 22 14 12 13	67 44 65 64 45 51 65 75 75 85 85 85 85 85 85 85 85 85 85 85 85 85	4.9 4.9 5.1 4.5 4.5 4.8 4.3		
23 1 4 5 6	*5422 120 181 *245 222 201	72 1655 37 49 69 62 58		72 1398 36 49 68 56	1	199	1 5	9			902 18 24 38 25	9500 10500 8500 10000	5 · 8 6 · 4	712 18 21 30	45 43 44 42 45 46 47 48	5.1 4.6 4.6 4.9		80 3 7

#### Table 2.—CHARACTERISTICS OF HOUSING UNITS, BY BLOCKS: 1960—Con.

		T	.,		All housi	ng units	by condit	ion and pl	umbing				-a	Occu	pied hou	sing units			
- I					Sound			Deterio				Ov	vner occupi			ter occup	ied		1,01
Blocks within census tracts	Total popu- lation	То	tal	Total	With all plumb- ing facil- itles	Lack- ing some or all facil- ities	Total	With all' plumb- ing lacil- ities	Lack some facili With flush toilet	or all	Dilap- idated	Total	Average value (dollars)	Average number of rooms	Total	Average con- tract rent (dollars)	Aver- age num- ber of rooms	Occu- pied by non- white	or more per- sons per room
9 11 12 13 14 15 16 17	21 296 259 222 263 284 165 *178 206	5	6 88 85 71 84 86 52 58 73	6 75 81 57 78 78 36 49 67	6 75 81 55 78 78 36 49 67	2	10 4 10 4 3 14 9 4	10 39 42 13 84 7	1 1 1 1 1 1 1 1 1 1 1 1 1 1 1 1 1 1 1 1		3 4 2 5 2 2	27 39	8500 8500 10000 9000 10500 9000 9500	6.5 6.4 6.0 6.0 6.0 5.8 6.3 6.2 6.3	6 37 42 42 38 41 25 31 34 25	37 46 45 44 49 41 49 46 41	5.3 5.3 4.5 5.0 5.2 5.4 5.3 5.2 5.1		44 5 1 4 2 2 · · · 2
20 21 22 24 26 27 28 29 30	26: 23: 14: 26: 25: 29: 39: 14: 6: 7:	99835	76 68 42 87 76 89 117 48 16 25	66 50 29 68 74 54 93 40 16 47	66 50 29 67 74 53 86 40	1 7	8 17 8 14 2 34 22 8	7 17 8 14 2 34 21 6	1 2	•••	2 1 5 5 5 2 2 2 7	33 33 55 51 44 65 33 7	9500 9000 8000 11500	6.2 6.1 6.3 6.4 6.3 6.4 6.3 6.0 5.3	30 35 8 26 24 44 46 14 7	50 43 56 49 51 50 37 39 58	5.2 5.6 5.2 4.7 5.4 3.9	1	1 2
24 2 3 5 6 8	*28 17 9 21 19	0 8 8 0 7	2864 26 79 54 30 69 66 51 37	2345 17 69 47 26 42 33 26 27	3: 2: 2:		9 8 7 4 27 33 24	9 8 7 4 25 32 22	2	•••	1	15 55 37 24 38 40	9500 9500 10000 10000 10000 3 10000 7500 8500 2 10500	5.8 5.9 5.5 5.5 5.6 5.8 5.6 5.8	21 16 25 25 21	36 52 47 7 7 7	4.5 5.3 4.6 5.2 4.6 5.2 5.2 5.3		5 2 1 3 2 1
11 12 13 14 15 16 17 18	*17 18 *58 *58 **16	74 36 36 36 39	26 50 57 182 20 107 54 39 43	14 33 39 170 16 71 42 23 39	3. 3. 14 1. 5. 3. 2. 3.	3 3 5 9 1	14 9 12 12 2	14 9 5 24 5 12 4	7 1 5			7 44	9000 7 8000 5 9000 9 6000 4 6000 4 5500	5.6 5.6 5.6 5.1 5.2 5.2 5.2	2 2 2 2 2 2 2 2 2 2 2 2 2 2 2 2 2 2 2	7 44 6 45 6 45 9 36 9 36 5 36 4 36	4 4 4 4 4 4 4 4 4 4 4 4 4 4 4 4 4 4 4		2 6 12 2 5 5 2 7 · · · · 5
21 • • · · · · 22 • · · · · 24 • · · · 25 • · · · 26 • · · · 27 • · · · 28 • · · · 29 • · · · 30 • · · ·	22 2 2 2	79 40 22 33 68 22 43 31 87 21	27 79 65 76 18 77 85 8	57 1 59 8	7 5 5 1 6 5 1 7 5 1 5	9 0 3 4 0 9 2	8 1 7 2 1	2 6 5 3 5 5 5 5 5 5 5 5 5 5 5 5 5 5 5 5 5				2 2 2 3 3 3 4 3 5 1	7500 5 8000 7 8 4 900	5.4 0 5.6 0 4.6 5.6 0 4.6	4 4 2 3 1 1 5 4 5 5 4 2 2	5 4 6 4 1 3	1 4. 05 4. 9 4. 5 4. 5 5.	5	. 4 . 10 . 7 . 3 . 3 . 2 . 2
31 34 35 36 37 38 40	22 22 22 22 23 23 24 25 25 25 25 25 25 25 25 25 25 25 25 25	18 06 66 15 18 259 128 153 158	3 62 53 67 71 73 70 49	3 5 6 6 4 4	28209806	52 58 50 59 59 58 60 60 60 60 60 60 60 60 60 60 60 60 60	1 1 1 1	8 3	5	1		5 5 4 4 3	5 1050 4 1100 1 1000	5. 5. 6. 5. 6. 5. 6. 5. 6. 5. 6. 5. 6. 5. 6. 5. 6. 6. 6. 6. 6. 6. 6. 6. 6. 6. 6. 6. 6.	1 2 9 1 1 1 8 2 1 2 7 2 7 2	7 44 7 5 5 5 5 5 5 5 5 5 7 7 4	7 4.7 5.0 5.0 5.0 5.0 5.0 5.0 5.0 5.0 5.0 5.0	7 9 1 0 3 1 6 6 6	2
42 43 44 45 46 47 48 49 50 51	*	266 231 282 257 179 195 208 175 271 111	79 72 90 70 50 50 50 50 50	2 6 6 6 6 6 6 6 6 6 6 6 6 6 6 6 6 6 6 6	9 3 68 13 140	56 42 51 40 64 17	2 1	2 7 1 1	2 7 1			1 4 2 4 3 3 3 3 4 3 3 4 3	14 1000 14 1100 14 1100 1200 137 1200 157 1200 151 950 111 750	00 6. 00 6. 00 6. 00 6. 00 6. 00 5. 00 5.	0 4 1 1 1 9 9 7	29 42 55 13 19 15 15 18 18 18 18 18 18 18 18 18 18 18 18 18	33 4	5 2 7 1 9	2 2 2 2 3 3 3 3 3 3 3 3 3 3 3 3 3 3 3 3
25 2 3 4 5 6 7 8 9	*13	31 112 190 *194 *398 401 285 121 *156	491 3 6 6 12	5 28 1 4 2 7	l	92 3 6 25 40 52 • 76 87 49	76 132	21 113 2 9 21 2 15 1 40 3 39 3 8 13	3 18 2 9 9 10 14 37 56 54	1 1	1 7	26 99 3	59 700 5 751 21 700 20 800 43 700 40 700 24 650 9 • •	00 6. 7. 00 6. 00 6. 00 6. 00 6. 00 6.	0 36 6 6 3 7 1 1 1 1 1 1 9	05 6 19 38 45 71 87 67 22	47 4 59 5 64 5 50 4 52 4 53 5 47 5 46 5	4 26	56 399 6 24 28 40 72 11 72 53 13 38 45 1

Table 2.—CHARACTERISTICS OF HOUSING UNITS, BY BLOCKS: 1960—Con.

7				411 1					Moto vilvano estato	deres services de l'					-			
			Γ	All housing	ng units	by condit				anne sorte heart of ferm				·	sing units			
Blocks within census tracts	Total popu- lation	Total	Total	With all plumb- ing facil- ities	Lack- ing some or all facil- ities	Total	With all plumb-ing facil-ities	orating Lack some facil With flush toilet	or all	Dilap- idated	Ov Total	Average value (dollars)	Aver- age num- ber of rooms	Ren Total	Average con- tract rent (dollars)	Average number of rooms	Occu- pied by non- white	1.01 or more per- sons per room
12 13 14 15 16 17 18 19 20	*206 75 62 179 113 7 8 15	68 33 28 66 39 4 4 9	14 8 27 64 37	14 7 27 43 35	21 2	39 10 1 2 2	38 10 1 1 2	1	0 0 0 0 0 0	15	14 9 11 19 16	5500 6000 8000 6000 6000	5.3 6.7 5.7 5.7 6.1	46 21 14 40 22	45 48 50 47 47 47	5.2 4.6 4.7 4.0 5.2	18 15 4 22 10	7
22 23, 24 25, 26 27 28 29 30	2 65 20 29 113 *178 299 184 325 103	15 15 65 80 118 74 122 42	35 11 15 65 74 110 68 67 2	30 9 15 29 42 81 59 57 2	5 2 36 32 29 9	*** *** *** *** *** *** *** *** *** **	1 6 1 26		0 0 0 0 0 0	2 2 27 22	9 15 33 10 16	6500	65.40 65.40 65.45	29 10 14 528 775 57 5972	34 34 89 37 44 45 42 48 38	4.95 4.65 2.59 4.15 4.53 4.7	1 1 20 22 48	1 6 9 6 11 3
32 33 34 35 37 38 40	163 **80 102 152 106 116 338 **134 349 *311	63 24 36 69 48 38 150 38 128	37 8 7 32 15 22 65 19 83 98	35 8 4 22 13 21 57 68 86	2 10 2 1 8 11 15	17 2 12 30 28 11 66 19	13 22 12 26 22 11 51 41 8	4 6 15		9 14 17 7 5 5 19	16 2 1 10 5 7 24 10 31	6000 5000 7500	5.4 5.2 6.0 5.5 5.4 6.5 5.4 6.5	41 21 29 53 39 29 114 26 92	46 48 48 42 39 59 50 54 48	4.5 5.1 4.0 4.8 5.1 4.1 3.8 4.9	27 14 22 21 11 22 62 15 79	5275257479
42 43 45 46 47 48 49 50	364 281 234 *472 194 354 369 272 *298 *137	136 104 70 148 88 118 116 99 111	123 74 49 131 57 94 62 69 67	96 73 49 131 41 86 58 67 66 62	27 1 *** 16 8 4 2	13 26 21 17 31 24 32 30 22	11 24 17 16 22 24 28 30 21	22419		22	38 26 22 24 11 25 25 11 22 8	7500 7500 7500 7500 7500 3500	6.4 6.2 6.0 6.0 6.0 6.2 6.2 6.2 6.1 6.0	92 70 41 114 61 87 86 84 75	46 48 48 48 49 52 44 46	4.1 4.7 4.7 5.1 4.5 4.8 4.8 4.8	96 74 56 117 55 88 84 75 65	11 6 11 19 6 10 13 4 6 3
52 53 54 55 56 57 61 62	118 203 **254 **221 24 20 **14 46 9	92 147 99 70 16 8 6 24 9	17 24 94 66  6 24 1	15 94 65  6 24	16 9	46 31 5 10 5	27 12 5 3 4 5	19	000	29 92 1 6 3	5 2 11 11 	20000	4.8 5.8 5.4 	71 128 72 57 15 7 4 21 9	38 33 42 47 38 43 59 27	2.5 2.4 4.5 4.4 3.1 3.9  5.0	48 33 22 .6	2 7 7 4 1 1 ••••
67 68 69 71 72 73 74 75	9 2 115 140 **194 230 72 *266 323 *434	3 1 66 62 51 80 36 70 114 158	6 10 38 31 24 16 24 69	6 6 38 31 24 15 18 66	4	26 28 13 46 7 21 60	10 9 11 46 5 20 57	1692	* * * * * * * * * * * * * * * * * * *	34 24 5 5 33 30 45	7 9 6 7 6 6	7000	4.6 6.4 5.5 7.5 5.1 6.4	58 51 45 71 26 59 83	47 42 40 47 36 51 47	1.9 3.1 4.6 4.7 4.2 5.1 4.9	54 56 32 72 17 59 95	3 3 3 10 11 13 14 6
77 78 79 80 81 82	*423 *595 14 279 121 200 **37	133 170 8 91 33 67 8	34 44 5 21 20 46 7	32 43 3 19 20 43 6	2 1 2 2 3	44 55 62 7 19	44 52 61 7 17	3		55 71 3 8 6 2	29 26 1 27 15 23	5500 5000 7500	5.9 5.8  5.7 6.5 6.3	96 135 5 63 17 43	51 49 49 48 44 48	4.9 5.0 4.4 4.8 5.3 4.8	113 146 80 21 45	17 23 7 5 7
26, 1 2 3 4 5 6 7	*5135 *373 482 513 76 *328 120 276 *386 341	1686 129 164 173 27 98 49 89 99	1069 112 144 135 14 36 7 47 32	1017 102 135 127 14 36 7 45 32	52 10 9 8	314 10 3 26 3 28 7 32 38	289 10 2 21 3 25 7 31 19	23	2	303 7 17 12 10 34 35 10 46 29	559 46 60 59 9 30 9 43 24 24	6500 6500 6500 7000 7000 8500 5500 7000	6.0 5.6 6.1 5.9 5.7 6.0 6.0 5.8	1055 81 98 109 16 67 36 42 70	48 46 50 43 45 40 55 40	4.8 4.7 5.0 4.8 4.9 5.1 3.4 4.8 5.0	793 16 40 90 12 52 18 52 69	141 9 12 11 3 7 4 8 16
10 11 12 13 14 15	25 398 39' *313 487 *548	12 135 20 104 152 173 145	57 4 61 85 141 138	60 56 4 60 80 130	1 5 11 5	3 42 12 16 45 21	3 42 9 15 39 21	3 1 4	2	3 36 4 27 22 11	2 37 4 44 46 55		5.4 6.9 5.9 5.8 6.3	7 91 12 52 101 114 76	42 44 38 43 47 43 46	5.1 4.7 4.9 5.0 5.0 4.6 4.8	64	13 1 7 12 17 8

# Table 2.—CHARACTERISTICS OF HOUSING UNITS, BY BLOCKS: 1960—Con.

				A	ll housing	g units b	y conditi	on and plu	ımbing				<del> </del>	Occu	pied hou	sing units	<del></del>	<u>.</u> .	
		i			Sound			Deterio	rating			Ow	ner occupi	ed	Ren	ter occup	ied		1.01
Blocks within census tracts	Total popu- lation	Tota		'otal	With all plumbing facilities	Lack- ing some or all facil- ities	Total	With all plumbing facilities	Lacki some o facilit With flush toilet	rall	Dilap- idated	Total	Average value (dollars)	Average number of rooms	Total	Average con- tract rent (dollars)	Aver- age num- ber of rooms	Occu- pied by non- white	or more per- sons per
27 1 2 3 4 5 6 7	*16851 48 324 447 394 *513 561 515 590	11 15 14 16 20 18	.3 :3 :4	4656 10 107 134 126 153 192 183 217 23	3991 94 119 113 116 158 161 196 21	665 13 15 13 37 34 22 21	1201 1 6 19 14 11 9	970 1 18 7 8 5	230	1	207	2335 52 63 54 61 71 87 88 14	8500 9000 9000 12000 12500 8500 8000 7000	5.6 5.8 5.4 5.2 5.7 5.3 5.9 5.8 6.1	3492 8 56 86 86 99 121 87 125 22		4.4 5.3 5.0 4.7 4.4 4.3 4.5 4.3 4.9	66	263 2 1 5 9 10 9
10 12 13 14 15 16 17	135 16 202 184 212 135 *287 222 *464 *261	1	46 10 74 69 84 45 10 89 58	42 7 71 52 69 28 36 60 59	39 68 45 64 26 35 59 59	3 5 3 7 5 2 1 1 5	3 3 16 13 17 72 23 69 86	3 2 14 12 17 66 23 60	1 2 1		1 1 2 2 6 30		10000 8500 10500 8000 7000	5.8		37 47 35 44 44 57 48	5+1 4,9 4,5 4,5	***	5 1 3 1 5 7
20 · · · 21 · · · · 22 · · · · 23 · · · · 25 · · · · 26 · · · · 27 · · · · 28 · · · · 29 · · · ·	423 470 489	1 1 1 1 1 1 1 1 1	08 68 57 16 72 5 64 70 82	176 19 74 49 104 128 153 165	156 19 72 48 101 127 145 154 142	20 1 3 3 1 1 8 11 13	31 49 76 65 44 5 34 17 17	23 49 67 61 36 5 33 14 16 25	8 9 4 8 1 3		1 7 2 24	54 59 1 75 64	8500 8000 6500 8000 6500 7000	6.2 5.2 6.1 5.8 6.2 6.1 6.0	31 76 61 101 80 102	45 45 45 45 45 45 45 45 45 45 45 45 45 4	5-6 4-5 5-0 4-3 4-7 4-6 4-7	2 2 2 3 1 3 1 3 1 3 1 3 1 3 1 3 1 3 1 3	5 2 4 7 8
30 31 32 33 34 35 36 37	*537 450 550 **237 **90 **420 **420	7 1 1 1 1 1 1 1 1 1 1 1 1 1 1 1 1 1 1 1	55 90 69 64 33 151 26 45	126 177 164 133 48 31 132 16 24	120 145 138 107 46 20 103 15 22	6 32 26 26 2 11 29 1 20		26 10 2 11 4	68152	* * * * * * * * * * * * * * * * * * *	34	82 75 65 11 10 10	7500 7500 7500 7500 7500 7500 7500 7500	5.3 5.4 7.1 5.9 6.2 6.2	10: 8: 12: 4: 2: 9: 1: 13: 13: 14: 14: 15: 16: 17: 17: 17: 18: 18: 18: 18: 18: 18: 18: 18: 18: 18	3 3: 8 3: 6 3: 7 5: 2 6: 1 4: 9 3: 0 4	7 4+2 7 4+2 6 4+6 8 3+6 9 4+1		1.
40 41 42 43 45 46 47 48	21 39 41 27 20 35 34	200500009	200 72 138 150 98 73 124 119	50 72 94 90 95 73 120 119 109	40 59 71 73 58 52 102 89 85	13 23 17 37 21 18 30 24	36	18 45 1	38 18 15  1			2 5 5 3 2 2 5 4 4	8 8000 7000 5 6000 2 1 0 11000 8 700	5.0 5.0 5.0 5.0 5.0 5.0 5.0 5.0 5.0 5.0	9 4 8 9 9 6 6 9 6 6 6 6 6 6 6 6 6 6 6 6 6 6	3 3 3 3 3 3 3 3 3 3 3 3 3 3 3 3 3 3 3	9 4.0 5 4.0 5 4.0 6 4.0 6 3.0	2	
50 51 52 53	30	9	114 105 139 28	112 66 90 17	49	17	39	19	16		:  ''	. 3 1 5	6 7 700 2 0	0 5	9 6	5 3	6 4. 3 4. 5 4. 9 3.	4	:
28 3 4 5 6 7 8 9	* 18 * *22 * *12 * *2	17 19 23 26	985 55 14 18 66 46 30 63 59	2386 45 46 16 37 39 13 61 33	49 16 37 36 11 59 36	7	1 1 2 2	7 10 2 2 6 16 7 6 1 9 2 2 5 25	1 2	::		3 2 3 2 6 1 1 3	8 800 4 1200 9 750 1050 1050 1050 1050 1050 1050 1050 1	0 5. 6. 0 6. 0 6. 0 5. 0 6.	9 2 3 6 3 2 1 2 1 2	21 57 5 5 5 4 1 5 5 4 5 5 5 4 5 5 5 4 5 5 5 4 5 5 5 4 5 5 5 4 5 5 5 4 5 5 5 5 4 5 5 5 4 5	2 4. 77 5. 10 5. 10 5. 10 5. 10 4. 10 4. 10 4. 10 4.	1 0 4 2 9 1 7 8	• •
11 12 13 14 15 17 18 19	3 3 ** 1 2 2	14 45 62 01 35 33 71 36 41 61	7 15 60 99 116 7 56 74 75 48	15 55 99 116 7. 7.	5 5 5 8 8 9 9 7 4 4 6 5 5 5	5 · · · · · · · · · · · · · · · · · · ·	6	2 1 2				2	3 6 6 11 13 750 18 4 4 0 50 950 800 33 800	5. 5. 5. 5. 5. 5. 5. 5. 5. 5. 5. 5. 5. 5	0 4 1 1 1 1 1 1 1 1 1 1 1 1 1 1 1 1 1 1	54 55 55 55 55 55 55 57 57 57 57 57 57 57	16 5. 54 5. 14 4. 58 4. 5. 41 5. 50 5	4 0 6 5 0 0 0 0 8	
21. 22. 23. 24. 25. 26. 27. 28. 29. 30.	*** **** *****************************	60 48 99 39 98 51 222 210 235 200 482	356 180 62 57 66 51 75 74 78 62 170	6	9 14 7 4 5 4 3 4 3 7 5 5 6 7	1 1 1 1 1 1 1 1 1 1 1 1 1 1 1 1 1 1 1	8 1 6 9 5 1 1 1 5 2 0 1	7 1 5 2 9 4 1 21 1 17 1	3 1 9 4 5 4 1 6	2		3 3	23 600 30 700 38 700 34 700 31 65	500 500 500 500 500 500 500 500 500 500	7 1 7 2 0 8 0 6 6 6	01 26 26 41 25 44 32 41 31	36	4 3 2 2 2 2 2 2 5 5	

Buffalo, N.Y.

#### Table 2.—CHARACTERISTICS OF HOUSING UNITS, BY BLOCKS: 1960—Con.

		1 - Day		All housis	ng units	by condit	ion and p	lumbing					Ocei	pied hou	sing units			
				Sound			Deteri	orating			Ov	ner occupi	ed	Ren	ter occup	ied		1.01
Blocks within census tracts	Total popu- lation	Total	Total	With all plumb- ing facil- ities	Lack- ing some or all facil- ities	Total	With all plumb- ing facil- ities	Lacl some facil With flush toilet,	or all	Dilap- idated	Total	Average value (dollars)	Average number of rooms	Total	Average con- tract rent (dollars)	Aver- age num- ber of rooms	Occu- pied by non- white	or more per- sons per room
33 34 35 36 38 40 41	184 123 *248 217 194 179 222 *202 192 158	5442 7665 7655 555 550 90	12 62 53 354 29 36 49	10 37 48 331 51 29 30 34	2 5 5 2 3 3 6 15	24 36 5 17 25 20 19 25 17 3	19 28 5 13 17 15 16 22 14 1	58 48533332	0 0	22 55 66 53 55	24 20 39 29 30 27 35 25 28	9000 7500 9500 9000 9000 9500 8500 7000 6000	8289099647 565565555555555555555555555555555555	30 23 31 38 33 30 39 31 33 24	35 37 37 51 36 37 40 54 36 31	4.6 4.8 4.8 4.8 4.9 5.8 4.6 4.6 4.5		4142343454 8
29 2 3 4 5 6 8	*7162 272 *257 *257 *274 *211 129 *292 *292 170 394	2325 86 77 84 61 52 89 54 119	2192 86 77 83 61 52 89 54 100	2119 85 76 80 61 50 87 54 100 48	73	117	112	44	1	16	1212 45 45 39 31 26 51 37 63	10000 11000 8500 9000 11500 10000 10000 10000	6.2 6.3 6.3 6.5 7.2 6.3 6.3	1052 40 29 39 28 24 36 16 52 22	50 53 51 57 58 51 47 62 52	5.64 5.64 5.64 5.64 5.64 5.70	* * * * * * * * * * * * * * * * * * *	64 22 2 3
10 11 12 13 14 15 16 17	397 102 292 358 85 382 298 341 283 260	132 35 85 120 31 127 88 117 84	114 34 76 120 31 107 82 101 72 80	112 34 76 120 30 107 81 101 69 78	1	18 17 7  20 2 16 12 4	17 1 6  20 2 16 11	1		2	74 22 49 56 12 55 46 59 42	9500 11500 8000 9500 9500 8000 11000 10000	6.0 6.3 5.9 5.7 6.2 6.1 6.1	56 13 36 63 18 70 42 57 41 25	47 48 58 46 50 46 48 49 52	4.9 5.0 5.4 5.3 5.6 5.2 5.5 5.4 5.2	***	4 • 5 2 • 5 2 4 3 2
20 21 22 23 24 25	244 575 481 430 414 79	82 200 164 147 130 29	78 195 161 140 125 26	70 175 148 134 117 26	8 20 13 6 8	4 5 7 5 3	3 5 2 7 5 3	1	1	***	44 93 79 80 67 14	3000 10000 3000 10000 10000	6.4 5.9 6.1 6.0 6.0 5.7	35 100 75 62 58 15	47 50 54 39 44 37	5+3 4+9 5+2 5+0 4+9 4+6		25259
30, 2 3 4 5 6 7 8	*4156 *106 219 182 346 377 98 208 186 161	1318 37 68 60 117 126 27 68 63 49	1196 34 58 51 107 125 26 68 63	1184 34 57 50 107 125 26 66 63 49	12	100	98 3 10 9 1	2		1	769 23 42 22 66 78 14 40 37	11500 12500 11500 13000 10000 13000 17500 13500	6.1 6.3 5.5 6.1 6.1 6.1 6.1 6.4 6.3	508 11 24 38 48 45 13 26 25	53 56 59 51 51 52 59 60 60	5.3 5.6 5.4 5.6 5.4 5.1 5.8 5.2 5.4	0.0	39 4 1 1 1 2
10.00 11.00 12.00 13.00 14.00 15.00	*573 432 341 292 279 356	166 138 93 96 83 127	150 138 82 82 62 101	150 131 82 82 62 100	7	12 *** 9 13 16 17	12 ••• 9 12 15	1		4 2 1 5	96 83 61 66 52 60	13000 9500 12000 9000 10000 11500	6+1 6+8 6+1 5+8 6+0 5+7	67 53 30 23 29 56	53 52	4.9 5.1 5.5 4.8 5.2 5.2	•••	4 8 5 5 5
31 2 3 4 5 6 7	*12418 183 222 12 193 235 126 **227 312 *380	4475 61 83 4 63 79 43  112	3136 35 66 57 35 5 5	2994 33 63 56 35 5 5 70	142 2 3	1181 25 13 6 41 35	1128 23 13 5 40 35 49	53 2		158 1 4  3 3	1437 23 25 27 28 14 14 49	8000 7000 7000 5500 8000 	6.0 6.1 5.5	2732 36 51 36 45 29 57 63	52 47 49 47 50 44 49	4.7 4.9 4.6 5.5 5.1 5.2 4.9 5.1	39	205
10 11 12 13 14 15 16 17	397 203 213 206 122 84 220 235 58 159	143 75 82 78 50 37 80 92 21	49 16 56 51 25 33 73 80 19 56	48 16 53 51 24 33 73 77 19	1	89 52 19 22 11 4 7 12 5	88 52 19 21 9 4 7 12	1 2		55 77 15 14	51 25 28 30 8 14 29 37 6		6.2	83 48 48 43 38 21 47 48 14	49 49 49 52 46 54 48 49 44 45	5.0 5.3 5.1 4.9 4.6 4.7 4.6 5.2	30 22 5 24 16 3	2 3 1 1 6 4
20 · · · · 21 · · · · 22 · · · · 23 · · · · 24 · · · · 26 · · · · 26 · · · · 29 · · · · 30 · · · · ·	74 107 **112 *60 **271 **4 94 244 194	27 40 54 27 40 ••• 41 82 75 72	27 40 44 19 36 26 30 51	27 40 41 17 35  25 30 50	3 2 1	5 1 15 49	5 1 14 46 19	1 3	•••	10 3 3 3 5 5	9 15 13 3 10 •••• 15 27 26	10000 6000 8500	6.3 6.4 6.4 6.4 6.8	42	54 51 51 51 50 42	6.1 4.0 3.8 4.6 5.3 4.9	2 8 8 2 7 24	1 2 1 2 2 5 6

### Table 2.—CHARACTERISTICS OF HOUSING UNITS, BY BLOCKS: 1960—Con.

			<del></del>	All housin	g units	by condit	ion and pl	umbing					Occu	ipied hou	sing units	<del></del>		
Disala				Sound		· · · · · · · · · · · · · · · · · · ·	Deterio	rating			Ои	vner occupie	ed	Ren	ter occup	ied		1.01
Blocks within census tracts	Total popu- lation	Total	Total	With all plumb- ing facil- ities	Lack- ing some or all facil- ities	Total	With all plumb- ing facil- ities	Lack some of facili With flush toilet	or all	Dilap- idated	Total	Average value (dollars)	Average number of rooms	Total	Average con- tract rent (dollars)	Aver- age num- ber of rooms	Occu- pied by non- white	or more per- sons per room
31 32 33 34 35 36 37 38 40	162 157 228 186 203 77 71 132 83	82 69 73 65 66 37 27 62 28	76 69 53 52 45 33 26 61 26	76 66 53 52 43 30 24 55 25 105	23261	5 20 13 17 4 1	5 20 13 14 4 1	3	0 0 0 0 0 0	4	21 28 22 27 28 13 3 18 8	9000 8000 8000 8000 7500	6.0 6.0 6.1 6.3 5.8 6.1 6.5	48 35 49 37 36 21 24 39 17	47 49 52 48 52 49 45 44 45 44	5.1 5.0 5.2 5.1 5.3 4.1 4.7 4.5 5.5	18 10 27 15 19 19 19	2 5 1 2 7
41 42 43 45 45 46 47 48 49	249 173 144 226 177 172 210 234 281 183	80 63 85 69 74 72 69 90	75 63 59 82 65 36 30 33 63	75 63 59 82 62 32 29 33 63	33 4	5 4 3 4 33 42 35 23 29	5 4 3 3 4 30 42 34 22 29	3		5 1 4 5	24 30 25 33 32 22 24 30 24 20	5500	6.2 5.7 5.7 6.1 5.8 6.1 5.9 6.1	55 32 45 32 47 39 61	49 54 47 50 47 51 121	5.0 5.4 4.8 4.8	42 16 27 27 19 17 26 34 47	3524 1 1482
51 53 54 56 58 62 63 64	138 **14 **141 **146 279 **196 *225 266 *305 *124	39 44 49 44 197 79 86 89 52	20 49 44 193 72 84 20 46	20 42 43 193 45 74 20 46 34	7 1 27 10	13  4 7 2 65 35		6	•••	6  4 8 2	9 24 13 5 19 22 26	13000 14000 14000 6500 6000	6.7 7.6 8.3 8.0 7.05 6.5 6.5	29 22 28 179 60 58 61 57	60 54 67 50 55 52	4.1 4.5 3.2 3.4 4.5 4.4	13 7 56 39	
65 66 67 68 69 70 71 72 73	301 *169 96 174 144 *145 19 215 *122 117	86 63 31 71 53 48 7 69 45 47	45 10 13 33 48 43 3 66 34 20	42 10 13 33 44 43 57 29 18	2	41 51 18 38 5 5 4 1 7	35 4 5 4 1 6	1 2 3 1	ļ	22449	16	8000 6500 6500 5500 5500 5500	6.3 6.5 6.6 6.4 6.2 6.1 5.6 7.1	30 19 26 43 29 21	45 45 45 45 45 45 45 45 45 45 45 45 45 4	4.5 5.5 4.4 5.4 5.1 4.8 4.9	27 10 21 10 8 4 12	2 *** 3 3 1 7 4 2
76	146	59	24	20	4	28		1		7								
32 3 5 6 7 8 9 10	*18364 75 458 122 8 350 574 654 *625	3 86 157 184 172	5 8 50 148 54	50 147 54	1	2023 44 36 42 78 95 34 78	78 94 34 78 94 34	1	56	12	16 52 16 55 55	8000 8000 8000 8500 7000 8 8500	6 · 2 6 · 6 6 · 0 5 · 8 5 · 9 6 · 3	1	5 69 5 56 5 56 6 56 7	5 5 5 5 5 5 5 5 5 5 5 5 5 6 5 6 5 6 5 6	5 25 5 110 5 25 6 140 1 154	2 13 4 20 23 21 20
12 13 14 15 16 17 18 20 21	*273 260 202 156 489 90 182 *258 *214	64 48 41 138 36 50 78	17 16 15 50 22 33 53	17 16 15 43 22 33 52	7	12 17 25 34	7 43 5 25 1 14 8 80 12 7 17 24 34	3	• • • •	12	11 11 11 11 11 11 11 11 11 11 11 11 11	4 8500 5 10500 7 9500 7 9 9000 2 10500	6 · 5 6 · 6 7 · 0 6 · 2 7 · 1 6 · 5 6 · 4 5 · 9	2 3 10 2 2 4 6	5 5 5 5 5 5 5 5 5 5 5 5 5 5 5 5 5 5 5	5.0 5.0 5.0 5.0 5.0 5.0 5.0 5.0 5.0 5.0	2 6 1 3 7 12 7 2 4 4 1 7 8 5	1 14 4 6 9 5 15 2 5 7 2
22 23 25 26 27 28 29 30	230 **43 327 96 *390 *355 274 265 188 222	9 140 70 119 108 104 70	54 36 9 44 1	5 31 8 9 44 1 45	28	92 31 110 62 101	5 5 5 5 5 5 5 5 5 5 5 5 5 5 5 5 5 5 5	9	30	3	4 4 2 2 1 1	3 8000 8 6 5 10000 7 5 9500 8 8000	6.5 6.6 6.6 6.6 6.6 6.6 6.6 6.6 6.6 6.6	5 8 5 6 6 7 2 8 5 5 5 5 5 5 5 5 5 5 5 5 5 5 5 5 5 5	5 5 5 5 5 5 6 5 5 5 5 5 5 6 6 6 6 6 6 6	0 3. 4 1. 8 5. 8 4. 5 1 5.	8 3 0 10 6 8 1 7 1 6 2	7 3 6 8 3 3 4 11 6 24 3 8 3 12 7 7
32 33 35 36 37 38 40	157 *195 249 81 **81 124 259 *413 *420 **299	51 56 25 20 33 91 123 182	47 39 6 1 32 81 113	45 39 6 4 32 77 31 112	2 4 1 7	10	4 16 16 16 16 16 16 16 16 16 16 16 16 16				1 1 1 1 1 2 2	7 8500 2 7000 4 6 900 4 900	7 · · · · · · · · · · · · · · · · · · ·	2 2 5 1 7 7 8 9	3 5 5 5 6 5 7 7 8 8 8 8	6 5. 9 5. 7 6 8 5. 5 5. 6 6. 5 5. 7 6 8 7 7 8 7 8 7 8 7 8 7 8 7 8 7 8 7 8	7 4 7 4 9 1 0 2 6 8 2 6	0 4 9 12 12 12 12 12 12 12 12 12 12 12 12 12
42 43 45	351 214 *599	62	62	62	≀	.	1	1	• • • •		. 2	0 1100 2 1250 8 950	0 7 •	4 4	1 5	5 5. 8 4. 1 5.	9 4	1 11

Buffalo, N.Y.

*****			<del> </del>		All housi	ng units	by condi	ion and p	dumbing					Occi	pied hou	sing units		10014	
	<u> </u>				Sound				orating			Ow	vner occupi			iter occup			
	Blocks within census tracts	Total popu- lation	Total	Total	With all plumb- ing	Lack- ing some or all	Total	With all plumb- ing	some	king or all ities	Dilap- idated	Total	Average value (dollars)	Aver- age num- ber	Total	Average con- tract rent	Aver- age num- ber	Occu- pied by non- white	1.01 or more per- sons per
					facil- ities	facil- ities		facil- ities	flush toilet	flush toilet			(donara)	rooms		(clollars)	of rooms	William	room
	46 47 49 50 51 52 53 54	274 263 **60 **239 *271 303 270 523 *489 575	85 78 6 78 88 93 93 192 155 168	67 77 69 64 56 84 163 128 139	64 77 67 64 56 83 156 123	3 2 1 7 5	17 24 37 9 28 27 26	16 24 37 7 28 24 26	1		1	26 30 43 46 35 29 56 49	6500 11000 9500 10000 8000 7500 9500 8000 9500	6.8 6.3 6.2 6.3 7.1 6.5 6.5 6.5	55 47 2 45 34 49 57 113 102	58 68 68 114 59 56 58 59	4.3 5.4 3.8 4.7 4.7 4.6 4.8 4.9 5.3	61 61 32 51 68 62 108 94 120	11 7 5 8 8 5 11 9
	56 57 58 59 60 61 62 64 65	313 210 *92 116 345 *356 *539 *278 339 *343	106 84 33 38 121 105 182 86 98	104 84 26 19 114 56 156 63 68	99 82 26 16 114 56 152 63 68 104	5 2 3 4 4 2 2	2 19 5 35 19 25 30 3	2 6 17 5 35 19 23 26	1 2 2 4		2 14 7	39 27 22 14 27 26 70 22 39	8500 13000 8000 7500 10500 8000 8000 10000	6.6 7.1 7.0 6.4 7.0 6.6 6.4 6.5 6.6	65 50 10 20 82 78 98 57 56 72	61 62 65 57 57 59 60 62 52	4.5 4.5 4.6 5.0 5.1 5.0 5.2 5.0	71 40 2 6 74 59 96 58 77 55	9 1 1 4 6 9 7 7 9 4
	67 68 69 70	296 260 139 160	96 123 54 51	90 92 9 2	90 88 9 2	4	6 22 45 49	6 22 45 48	•••	***	9	38 14 13 20	9000 10500 8500	6.3 7.0 5.8 6.8	53 105 38 31	56 56 59 61	5.4 3.3 4.5 4.9	54 26 40 43	6 7 3 2
33	1 2 3 4 5 6 7 8	*16238 451 61 97 83 191 **206 369 316 496	5031 150 29 28 28 63 16 108 103 151	4282 99 21 27 24 52 13 92 118	4185 99 21 27 24 52 13 92 92	97	713 39 8 1 2 11 3 14 7	697 39 8 1 2 11 3 14 7 28	16	**************************************	36 12  2	2313 81 7 16 21 40 63 68 73	11000 10000 12000 9500 10000 12500 11000 11500	6.4 6.0 6.3 6.6 6.4 6.1 6.3 6.1 6.2	2535 61 18 12 6 23 8 41 33 72	67 60 95 113 63 59 68 88 63	55.93236962	3211 74 7 21 17 28 11 67 71	306 12 1 1 3 1 6 5
	10 11 13 14 15 16 17 18 19	21 *253 221 211 *355 336 *325 383 *426 443	9 71 67 68 119 88 82 115 120	7 67 58 63 109 88 81 105 120	7 67 58 61 97 88 77 104 110	2 12 4 1 10 2	N4950 10	24 9 5 8	2			44562 554 655 540	16000 12000 13000 13000 13500 15500 15500	7.2 6.9 6.4 6.3 7.0 7.0 6.6 6.5	5 25 11 72 26 25 57 64	74 73 72 77 68 69 105 98 70 68	5.0 6.2 5.5 3.5 4.5 6.0 5.7 6.1 5.6	1 62 59 58 96 83 77 97 112	1 2 8 1 2 3 12 8
	21 22 23 24 25 26 27 28 29	403 401 *377 229 86 *401 91 359 *432 434	124 112 119 78 32 112 27 113 121	94 84 115 76 28 95 27 76 69	89 82 115 74 24 94 27 76 69	5 2 4 1	30 28 3 2 3 17 37 52	30 28 3 2 3 17  37 51		0 0 0 0 0 0 0 0 0 0 0 0 0 0 0 0 0 0	1	54 49 54 32 17 8 48 62 60	11000 9500 9500 8000	6.2 6.3 6.3 6.2 6.8 6.1 6.5	66 62 64 31 79 60 64	70 71 68 69 93 57 65 71 59	6.0 5.8 5.7 4.9 4.5 4.8 5.0 5.3 5.3	102 95 101 68 27 101 22 77 84	5 7 5 5 4 13 3 9 10
	32 33 34 35 37 38 39 40 41	170 221 61 128 449 128 187 189 *113	60 56 18 31 135 46 51 54 29	60 53 18 31 48 32 27 16 24 43	51 51 16 31 48 32 27 16 24	9 2 2	3 87 14 24 38 2 6	84 11 22 36 2		0 0 0 0 0 0 0 0 0 0 0 0 0 0 0 0 0 0 0	3	14 24 12 66 16 24 23 13	9000 9000 10500 9000 8500 9000 11000	6.0 6.7 7.4 6.0 6.3 6.5 6.9 7.2 7.4	44 32 68 28 24 31 27	76 63 58 76 57 59 58 64 60 62	3.6 5.1 5.7 5.0 5.2 5.1 5.4 5.4 5.4	52 47 12 30 107 16 36 41 20	87 55 13 26 54 1
	43 45 46 47 48 50 51	113 164 122 93 *363 73. 439 347 90 *416	42 51 38 39 131 32 141 119 35	39 50 37 21 123 31 130 118 29 125	37 50 37 19 120 31 127 116 27	2 3 3 2 2 3	2 1 18 8 1 11 1 6 7	2 1 17 7 11 11 6	1	• •		15 21 15 8 50 9 55 57 7 58	10000 8500 8000 7500 11000 11000	6.8 6.5 6.8 6.6 5.8 6.4 6.7 6.7	22 27 20 29 73 19 81 50 25	54 65 101 80 58 61 75 63 53	5.1 4.8 5.0 4.8 5.0 5.1 5.4 4.8 5.0	21 41 30 20 70 21 84 51 22 73	4 4 5 1 10 6 4 11
	54 55 57 58 59 60 62 63	129 **358 299 84 369 126 228 196 211 173 **179	46 79 107 22 122 44 75 65 70 66 52	44 75 98 22 84 22 65 62 67 64 51	44 75 98 22 82 22 63 62 66 63	2	2 4 9 38 21 10 3 2	2 4 9 38 21 10 3 3		# # #	1	18 33 53 154 18 40 31 34 34	8000 10500 10500 10000 7500 7500 7500 750	6.1 6.4 6.1 6.2 6.4 6.5 6.4 6.5	26 44 48 10 65 21 30 32 34 30	51 57 52 72 63 63 54 68 67 49	4.9 5.6 5.5 4.7 5.6 5.5 5.5 5.5	24 35 27 15 62 21 29 27 30 7	***********

## Table 2.—CHARACTERISTICS OF HOUSING UNITS, BY BLOCKS: 1960—Con.

F44-33/4		-		All housin	g units l	oy conditi	on and plu	ımbing	terretter Carrier				Occu	pied hou	sing units			
Blocks	m . 1			Sound		1	Deterio	rating			Ov	vner occupie	ed	Ren	ter occup	ied		1.01
within census tracts	Total popu- lation	Total	Total	With all plumb- ing facil- ities	Lack- ing some or all facil- ities	Total	With all plumb- ing facil- ities	Lack some of facility With flush toilet	rall	Dilap- idated	Total	Average value (dollars)	Average number of rooms	Total	Average con- tract rent (dollars)	Average number of rooms	Occu- pied by non- white	or more per- sons per room
66 67 68 69 70 71 72	16 136 182 209 216 152 108 394	7 50 68 75 68 58 46	7 49 68 70 68 58 27 81	7 49 62 69 68 56 27 81	6 1	19 29	1 5 18 29	1		4	2 25 29 31 34 26 9	14500 11500 8500 8500 7000	6.6 6.3 6.4 5.8 6.2	35 25 34 37 33 31 37 55	62 56 47 60 60 49 56	5.8 5.4 5.0 5.7 5.9 4.4 5.2	14 12 15 14 24 70	3333
34 2 3 4 5 6 8	*7460 249 351 330 253 5 113 111 196 199	2413 73 114 116 98 2 40 41 63	2093 72 111 110 94  38 39 62 65	2079 72 107 109 94  37 37 62 65	14	271	270 2 6 4  2 2 1	1		49 1 1	1227 52 73 62 49 18 26 30	9000 8000 9000 13500	6.0 5.8 6.1 5.9 5.8 5.8 5.7 5.7	1115 20 39 51 43  20 13 31	58 59	5.2 5.5 5.0 5.3	129	79 4 5 3
10 11 12 13 14 15 16 17	127 46 239 160 323 358 313 342 401 253	38 19 90 55 100 111 92 118 114 76	33 7 59 36 58 98 80 103 101 63	33 6 59 36 58 98 80 103 101 61	1	5 10 29 17 39 8 7 15 13	5 9 29 17 39 8 7 15 13	1	•••	2 2 2 3 5 5	24 11 32 24 43 47 41 50 61	5500 9500 11000 9000 9500 10500 11000	6.1 5.3 5.8 5.9 6.4 5.9 5.8 5.8 5.8	14 8 54 30 54 60 47 63 53	55 57 61 51 69	5.0 5.2 5.5 5.3 5.4 5.6 5.4	18 11 36 15 7	3 6 2 5
20 · · · 21 · · · · 22 · · · · 23 · · · · 24 · · · · 26 · · · · 26 · · · · 27 · · · · 28 · · · · 29 · · · ·	13 88 377 551 116 111 **21 183 263 244	4 36 121 176 36 30 57 83		45 63	1	10 11 4 12 9	12	0 0 0 0 0 0 0 0 0 0 0 0 0 0 0 0 0		2	72 91 22 10	8500 9000 9500 8000 9000 10500	6.4 6.3 6.3 6.0 5.6	25	60 50 65 55 55 55 55	5.1 5.5 5.6 5.6 5.6 5.6 5.6 7 4.8		5 1 3
30 31 32 33 34	197 203 273 265 186	91	53 80 82	52 80 82	1	17 11 ••• 9	11	***	• • •	•••	38 42 42	10500 11000 11000	6.0	3,	5 5 6 6 6 6 6 6 6 6 6 6 6 6 6 6 6 6 6 6	7 5.2 9 5.2 5 5.2	2	2 2
35 2 3 4 5 6 7	*10514 179 143 160 1195 277 565 390 *275 384	56 47 48 326 91 182 127	56 47 48 317 85 176 127	56 46 48 314 83 174 127	1 3 2 2	5	7 4 5	2			20 30 21 70 21 40 83	5 10000 8 10000 9 9000 0 8500 3 8500 9 7000	6.0 5.9 6.1 5.7 6.0 6.0 6.0 6.0 6.0	2 1 1 1 25 4 4 9 6	9 5 6 5 8 5 7 5 9 5 5 5 5	6 5.6 8 5.6 9 5.6 5 5.5 1 5.5	5	2 34 34 2 7 1 11
10 · · · · 11 · · · · 12 · · · · 12 · · · ·	301 389 101 117 388 161 134 *914 *332	145 33 37 134 52 45 301	108 30 37 130 130 52 45 292	105 26 37 130 52 45 2 291	1 2	37	37 2 4 4 7 7 13	2			1 1 1 5 5 3 2 14 5	8 10000 9 10000 6 8500 1 10500 7 6000 3 9500	5 6 6 6 6 6 6 6 6 6 6 6 6 6 6 6 6 6 6 6	9 1 1 7 4 2 1 1 1 1 2 1 1 1 1 4 1 1 1 1 1 1 1 1	2 5 8 4 6 5 8 5 8 6 9 5	4 5. 7 5. 2 4. 5 4. 5 5. 1 8 2 5. 5 5.	7 2 2 8 9	5 5 1 1 1 1 3 7 7
20 · · · 21 · · · · 22 · · · · 24 · · · · 25 · · · · 27 · · · · 28 · · · · 29 · · · · 30 · · · · 31 · · · ·	100 56 102 157 171	39 37 37 37 37 37 37 37 37 37 37 37 37 37	39 37 37 20 21 21 41 51 64	35 37 37 30 20 33 28 41 49		24	4 24	000			1 1 1 1 2 2 2 2	1 11000 9 850 4 5 2 550 1 950 2 800 750 1150	5 · · · · · · · · · · · · · · · · · · ·	3 2 3 1 9 1 5 2	7 4 2 2 4 4 7 7 4 4 5 5 7	5 5 5 5 5 5 5 5 5 5 5 5 5 5 5 5 5 5 5	5	1 1 4 2 4 4 2 4 4 4 4 4 4 4 4 4 4 4 4 4
32 34 35 40 41 43 45 46	195 197 147 325 164 248 158	5 116 7 7 7 49 5 116 4 6: 8 59 8 59	5 6: 70 9 4: 5 5 10: 5 7 7: 9 4: 10: 5	5 6 76 9 49 100 11 50 11 50 11 11 11 11 11 11 11 11 11 11 11 11 11	3	2 1	4 13 2 7 0 10 2 12 7 7				. 4 . 3 . 5 . 4	88 1350 1700 1250 750 66 750 11 750 12 800 11 50 66 1000 64 150	7 · 6 · 6 · 6 · 6 · 6 · 6 · 6 · 6 · 6 ·	8 1 3 1 1 1 1 1 1 1 1 1 1 1 1 1 1 1 1 1	10 36 36 36 36 39 41 41	11 5	8 9 7 8 7 3 • 3	4 5 1 3 1 2 4 2 2 2 2 1 1 1 1 1 1 1 1 1 1 1 1 1 1 1 1

Buffalo, N.Y.

	4			All housir	ng units	by condit	ion and n	lumbing	<del></del>		ercu fotomake f		Occu	pied hou	sing units	<del>24, 1, 1, 1, 1, 1, 1, 1, 1, 1, 1, 1, 1, 1,</del>		
				Sound			Deteri	orating			Ow	ner occupio	ed	Ren	ter occup	ied		
Blocks within census tracts	Total popu- lation	Total	Total	With all plumb- ing facil-	Lack- ing some or all facil-	Total	With all plumb- ing facil-	Lack some facil	or all ities No	Dilap- idated	Total	Average value (dollars)	Aver- age num- ber of	Total	Average con- tract rent	Aver- age num- ber	Occupied by non- white	1.01 or more per- sons per
				ities	ities		ities	flush toilet	flush toilet				rooms		(dollars)	rooms	ļ	room
50••• 51•••	176 103	63 42	63 37	63 37	• • • •	••• 5	••• 5	•••	:::	•••	27 14	11500 13000	5•7 5•3	36 25	51 41	5•2 4•8		
36, 1 2 3 4 5 6 11 12	*7339 181 85 26 16 70 282 231 62 145	2536 67 37 9 5 23 95 72 23	2408 67 37 9 5 23 87 72 23	2381 67 36 9 5 23 86 72 23	27	122	115	7	1 0		1331 28 22 5 2 16 47 41 18	10000 13000 11000 7500 10500 13000 12000	5.8 6.05 5.5 5.6 5.6 5.7 5.1 4.7	1125 34 12 3 3 7 44 30 5	55 54 64 61 58 63 55	5.106 4.6 4.9 5.2 5.2	.1	79
14 15 16 17 18 19 20 21 22	*346 108 71 **13 209 212 245 179 153 220	123 41 32 1 77 67 67 64 56 75	123 41 32 77 50 77 64 49	120 41 32 77 49 77 64 49 73	1	17 2	16 2		4 0		73 28 21 40 43 36 26 37	12000 12000 13500 10000 10000 10000 10000 9500	5.9 6.1 4.9 5.9 5.9 5.9 5.9 6.0	49 11 8 36 23 41 36 17	59 56 63 55 52 95 60 47 72	5.4 4.9 3.4 5.0 5.1 5.5 5.8 4.6		22 2232
24 25 26 27 28 29 30 31 32	270 162 238 176 199 281 282 117 34	86 51 82 63 69 99 93 46 8	79 50 82 63 68 98 90 46 8	78 50 82 61 67 97 90 44 8	1 2 1 1	7 1 1 1 1 1 3 3	7 1 1 1 3	0 1 0 0 0 0 0 0 0 0 0 0 0 0 0 0 0 0 0 0 0			47 23 38 37 34 53 48 18	9000 9000 9500 9500 9500 9500	6.1 6.4 6.0 6.1 5.9 5.9	35684424444444444444444444444444444444444	48 53 51 52 45 52 55 46	5.05 5.05 4.9 5.03 4.4 5.03	1	3 2 2 1 3 1 1
34 35 36 37 38	412 481 570 584 676	150 177 187 199 224	145 177 154 168 214	142 174 153 168 207	3 1 •••	5 32 26 10	3 31 26 9	1	•••	1 5	80 91 86 98 106	10000 9000 10000 9500 9500	5.8 5.5 6.2 5.9 5.8	66 80 95 96 112	54 48 50 54 49	4.9 5.1 5.2 5.1 5.2	•••	3 5 10 4 8
37	*7199 286 *294 297 244 275 119 158 156	2411 101 96 101 84 93 36 53 53	2374 100 96 100 84 93 36 52 51	2350 98 96 98 84 93 35 51 50	24 2 2 1 1 1 1	35	34	.1		1	1533 66 64 75 58 70 24 35 27	11000 12000 11000 11500 12000 11000 11500 11000 9000 11000	9598806508 555565565	827 34 28 24 22 21 12 16 25	54 58 63 53 59 56 59 51 51	4.8 4.9 4.9 4.6 4.6 5.1 5.9	1 1	69 32 1 22 8 1 2
10 11 12 13 14 15 16 17	221 153 792 133 177 168 78 *156 220 224	67 54 256 50 57 56 27 58 74 79	59 54 255 50 54 56 26 58 70 78	59 54 255 50 54 52 26 54 69	4	3	7  3  1	1		1	48 424 255 38 35 14 37 48 47	10000 10000 11500 12500 12500 10500 10500 10500	6.3 6.0 5.8 5.7 5.3 6.1 6.0 5.7	19 12 97 14 18 21 13 20 24 31	46 53 59 65 66 60 58 46 65	4.6 4.0 4.8 5.0 4.5		2 2 2 1 3 1
20 21 22 23 24 25 27 28	34 127 183 **119 45 113 223 167 156	12 47 61 38 13 40 76 68 52 55	11 47 61 38 13 38 75 65 52 55	11 44 61 38 13 75 65 52	1	1 2 1 3	1  2 1 3				7 30 42 24 9 17 30 35 29 28	10500 11000 12500 14000 10500 8500 9500	5.6 5.9 6.12 6.05 5.9 5.9 5.9 5.9 5.9	5 16 17 13 4 20 44 32 23 27	51 55 53	5.2 5.6 5.0 5.2 4.8 5.3	1 :::	2 1 2 1 1
30 31 32 33 35 36 37 38	261 50 61 8 187 265 293 265 123 57	88 13 21 58 83 85 86 43	88 13 21 58 83 85 85 42	88 13 21 57 83 85 83 41	1	3					50 11 13 36 57 61 61 23	9000 8000 14500 13000 12500 11000 10500 11000		37 2 8 ••• 21 23 24 23 16	49 58 51 52 52	5.8 5.3 5.3 5.2 4.7 4.9		2 1 4 2 1 4
38 1 2 3 4 5	#4178 #272 307 327 302 274	1377 96 103 103 106 87	1352 96 103 103 92 85	1339 95 102 103 91 83	13 1 1 1 2	25 ••• 14 2	25  14 2	•••	•••		917 74 75 68 63	11500 10500 10500 12500 11500 13000	5.9 5.9 6.1 6.0	440 22 28 35 40 27	52 54 55 53	4.5 4.9 4.9 5.2		27 2 1 1 1 2

### Table 2.—CHARACTERISTICS OF HOUSING UNITS, BY BLOCKS: 1960—Con.

		<del></del>		All housin	g units l	oy condit	ion and pl	umbing					Occu	pied hou	sing units			
Blocks			···	Sound			Deterio	rating			Ow	ner occupie	ed .	Ren	ter occup	ied		1.01
within census tracts	Total popu- lation	Total	Total	With all plumb- ing facil- ities	Lack- ing some or all facil- ities	Total	With all plumb- ing facil- ities	Lack some of facili With flush toilet	or all	Dilap- idated	Total	Average value (dollars)	Average number of rooms	Total	Average con- tract rent (dollars)	Average number of rooms	Occu- pied by non- white	or more per- sons per room
6 7 8 10 11 12 14	331 146 111 89 24 192 343 168 159 277	103 54 39 25 8 69 119 50 49	99 53 39 25 8 69 117 48 49	98 51 39 25 8 69 117 47 49	1 2	4122	22				74 25 23 15 45 87 29 34 63	11000 10000 12000 13500 10500 10000 12500 12000 11500	5.5 6.6 5.8 6.6 6.0 6.0 6.2	26 28 15 9 4 21 29 20 15 28	60 57 52 55 48 54 56 62 60	5.1 4.9 4.7 4.4 ••• 4.5 4.9 5.1 4.8		1 ••• 1 4 2 2
16 17 18 19 21 22 23	249 65 78 34 *25 144 119	81 20 22 11 9 47 37	81 20 22 11 9 47 37 47	80 20 21 11 9 45 37	1	***			***		56 17 15 9 6 24 24 28	12000 11500 12500 15000 15000 17500 11000	6.1 6.2 6.1 5.3 5.5 5.7 5.4 5.9	25 3 6 2 3 23 12	49 72	5.1 5.3 5.0 5.0 4.5		1 1
39 2 3 4 6 7 8 9	*7215 320 178 135 24 144 123 84 18	2219 95 62 43 7 43 47 31 7	2179 91 62 43 7 42 45 31 7	2155 88 62 43 7 42 42 31 7	24 3	37 2	:::	1		3 2	1391 58 31 26 37 27 27 19		5.9 5.9 6.3 5.9 6.1 6.4	774 35 28 16 4 16 16	55 63 58 58 64 66	4.8 5.4 5.4 4.8 4.7		56 6 2 1
12 14 15 17 18 19 20	110 77 155 113 123 **639 *115 105 239	37 21 50 37 41 ••• 42 38 90 63	37 21 50 37 40 ••• 42 34 90	37 21 50 37 40 42 34 89	1	1	1		000	:::	49	11000 12000 12000 13500 15000 14000 12500	6.1 6.4 6.4 6.4 5.8	13 14 16 16	55 56 57 65 65 65 65 65 65 65 65 65 65 65 65 65	5.0 4.9 4.7 4.6 4.8 4.8		1 2 1 1 2
24 25 26 27 28 29 30 31	111 97 118 119 142 116 *194 147 166	40 67 49 59	44 48 40 67 49 58	67 49 58	• • • •	1	1	000	0.0		30 32 31 32 35 35	13000 13000 11000 12000 12000 12500 12000 12500	6.3 6.2 6.1 6.2 6.4 6.0 6.2	10 20	7 54 3 7: 4 10° 2 65 6 76 6 5° 5 50	4.6 7 4.6 5 4.6 5 5.4 9 5.4 7 4.5 5 5.4		1 1 3
34 35 36 37 38 40 41 42	222	169 120 8 64 75 72 75	167 118 8 58 75 72 74	167 118 7 58 75 72 72	1	2	2 2 2	1			8: 7: 4: 4: 4: 3: 2:	7 12000 7 8500 5 12500 1 12500 4 13000 7 12000 2 10500	6.1	7 7 3 3 3 3 3 3 3 3 3 3 3 3 3 3 3 3 3 3	8 8 5 1 4 6 1 5 7 6 0 6	7 5.0 5.5 5.5 9 4.0 8 5.0 5.5	5 · · · 2 · · · · · · · · · · · · · · ·	2 1 3 1 1 1 3
44 46							2			1					4 6 0 13			1 2
40 4 5 6 7 8 9	14 339 193 187 99 243	37 114 65 75 45 83	114 65 75 45 66	112 65 75 41	2 2		3	5			6 2 3 2 4 2	12000 9 10500 5 12000 3 13000 8 15500	7.0 0 6.0 0 6.0 0 6.0 0 5.0	4 3 4 3 1 1 2 5	6 8 6 6 6 6 5 5 6 7 5 6 5 6 5 6 6 6 6 6 6 6		8 0 5 9 8	1 1 3 1 3
13 14 15 16 17 18 20 21	273 294 287 155 199 167 250 262	8 91 8 8 8 8 8 8 8 8 8 8 8 8 8 8 8 8 8 8 8	88 86 9 50 6 61 58 6 83	86 86 56 57 88	9	2	5	5			• 54 • 23 • 33 • 44	0 1050	0 6. 0 6. 0 5. 0 5. 0 6.	2 2 3 3 5 7 2 2 9 3 7 2 2 3 2 3 3 2 3 3 3 3 3 3 3 3 3 3 3	18 6 17 6 12 6 14 5 15 7 15 7	5 5 5 5 5 5 5 5 5 5 5 5 5 5 5 5 5 5 5	5 2 9	5
23 24 25 27	170	66	5 55	6	5 .	1	2 4	1 2 4 8	: ::		. 2	1150 17 1000 14 900 9 1100	0 5.	7 3	57	54 4. 52 4. 57 4. 54 4.	8	1 2

Buffalo, N.Y.

	· 1			All housing	v unite l	v condit	ion and pl	umbing					Осси	pied hou	sing units			
1				Sound	,	-,	Deterio				O <sub>**</sub>	ner occupie	ed	Ren	ter occup	ied		1,01
Blocks within census tracts	Total popu- lation	Total	Total	With all plumb-	Lack- ing some	Total	With all plumb-	Lack some t facili	orall j	Dilap- idated	Total	Average value	Aver- age num- ber	Total	Average con- tract	Aver- age num- ber	Occu- pied by non-	or more per- sons
			Total	ing facil- ities	or all facil- ities		facil- ities	With flush toilet	No flush toilet			(dollara)	of rooms		(dollars)	rooms	white	per room
28 29 30 31 33 34 35 36	143 166 *594 243 102 135 239 473 57	57 192 86 36 47 71 154 21	48 46 174 80 34 33 12 130 15	46 46 174 80 33 31 12 130 15 396	2	5 18 4 12 57 23	7 4 17 4  11 57 23 5	2 1 1 1	0 0 0 0 0 0	3.2222112	26 18 87 55 20 19 34 97 12	6500 10000 12500 11000 7000 9000 9500 14000 8500	6.7 6.10 6.4 6.10 6.5 5.9	30 35 96 30 14 24 37 55 7	58 55	5.23 5.03 5.04 5.4 5.4 3.4	10	13641165.9
38 40 41 45 46 47 48 49 50	204 132 189 108 268 167 89 175 183	72 71 100 33 87 54 46 57 71	29 71 100 22 77 54 46 56 49	29 71 100 22 77 52 46 56 49 66	2	42 11 7	37	2		3	24 6 28 59 27 16 34 35 43	11000		37 63 89 4 26 27 28 22 21 27	92 103 59 82 127 63	5.3 5.7 5.5 6.0 5.2		1 4
41 2 3 4 5 6 7	*8703 *865 1397 122 253 346 12 294 144 94	2816 283 409 44 85 110 50 100	76 53	¶ 53	13	92 6	10	2	0 0 0 0 0 0	# # # # # # # # # # # # # # # # # # #	1538 147 43 31 57 78 43 63 25	12500 14500 17500 12500 10000 11500	5.5 5.4 5.6 6.1 5.9	363 12 27 27	65 65 65 65 65 65 65 65 65 65 65 65 65 6	5.0 4.1 5.1 5.3 4.4 4.1	22	134 13 74
10 11 12 13 14 15 16 18	106 81 445 378 450 380 410 84 147	40 17 132 125 140 122 130 24	40 17 130 125 140 117 130 24	40 17 130 125 138 117 127 24 55	2	5	5				5 7 9 8 8 2	5 16000 14000 5 11500 4 12000 5 12500 2 15500 1 14500	5 · 6 · 6 · 6 · 6 · 6 · 6 · 6 · 6 · 6 ·	5 5 4	50 50 50	5 5 5 4 4 4 4 4 4 4 4 4 4 4 4 4 4 4 4 4	7 1	3 3 6 1
20 21 22 23 24 25 26 28 29	264 155 102 122 133 290 241	96 65 36 43 52 112 91	93 65 38 43 52 1111 88	93 65 38 43 52 111 86 79	2		1	4 4 4	4.1		3 2 2 3 5 5 3	16500 1600 2 1700 6 1500 7 1000 1 1050 7 1200 0 1400	5.5.5.5.5.5.6.6.6.6.6.	7 2 1 1 1 1 2 1 5 3 3 3 4 4 1	5 5 5 6 6 6 6 8 7	7 4. 8 5. 5 4.	7 3 8 4 1 2	1 2 1
30 31 32	138	50	5	56 ≬	1	•••	.	• • • •	1		. 3	5 1400 9 1650 8 1550	0 5.	8 1	.7∫ 6	3 4. 8 5. 5 4.	1	. 1
42 2 3 4 5 5 10	172 144 178 179 156 180	5 5 5 5 5 6 6 6 4	50 50 50 50 50 50 50 50 50 50 50 50 50 5	50 50 51 51 51 51 51 51 59 56 66 42			3 6				4 4 4 4 4 4 4 4 4 4 4 4 4 4 4 4 4 4 4	1200 1200 1200 1200 1200 1200 1200 1200	0 6 6 6 6 6 6 6 6 6	132113201	7 7 7 7 7 7 7 7 7 7 7 7 7 7 7 7 7 7 7	4 4 4 4 4 4 4 4 4 4 4 4 4 4 4 4 4 4 4	7 9 8 6 4 6 6 6 6 6 6 6 6 6 6 6 6 6 6 6 6 6	4
12 13 14 15 16 17 18 19 20	13 18 23 19 5 8	6 4 6 7 6 8 2 2 5 13	6 4 9 7 6 6 4 2 5 2	6 46 9 79 5 65 0 20 4 24 3 132 3 143			14 15	1				26 1200 155 1250 149 1150 153 1100 159 1050 121 1000 111 1200 111 1200 1450	00 6. 00 5. 00 6. 00 6. 00 6. 00 6.	2 0 9 7 3 2 2 2 4	10 10 25 26 8 4 42 32 9	53 5 61 5 62 4 63 5 65 4 4	7 4 0 0 8 8	
22 23 24 25 26 28 29 30	15 13 27 29 24 22 24	7 6 9 5 0 9 1 9 6 2 8 17 8	8 59 6 9 8 9 0 8	3 6: 8 5: 1 9: 4 9: 7 9: 10 7: 12 8:	5 3 1 7	2	2 1	2				29 1356 41 1306 34 1406 68 1256 76 1200 48 140 61 140 65 125 58 115	50 6 50 6 50 6 50 5 50 5 50 5 60 6	0	21 23 23 18 25	68 4 66 3 61 4 56 4 68 4 57 4 58 4	.7 .8 .6 .6 .4 .8	

#### Table 2.—CHARACTERISTICS OF HOUSING UNITS, BY BLOCKS: 1960—Con.

ì	1		· · · · · · · · · · · · · · · · · · ·	All h	nousing	units b	y conditi	on and pl	umbing	.,				Occı	apied hou	sing units			
Dil				Sou	ınd			Deterio	rating			Ov	ner occup	ed	Ren	ter occup	ied		1.01
Blocks within census tracts	Total popu- lation	Total	Total	plu	all imb- ng	ack- ing some or all	Total	With all plumb- ing	Lacki some o facilit	rall	Dilap- idated	Total	Average value (dollars)	Aver- age num- ber	Total	Average con- tract rent	Aver- age num- ber	Occu- pied by non- white	more per- sons per
						facil- ities		facil- ities	flush toilet	flush toilet			(donara)	of rooms		(dollars)	of rooms	willte	roor
3	7736 84	2746 31	2664 31	1	655 31	9	76	76	:::	• • •		1902 29	15000 21000	6.0	792	65	4.7		
3	303 141	113 52	113 52	.	52	:::	:::	:::	:::	• • • •	***	63 36	15500	5.9	50 16 14	76 67 73	4.6 4.8 5.0		•
5	209 109	75 39	75	1	75 39	:::			• • •	• • • •		60 23 43	17500	5.7	16	61	5.1		
7	147 148	45 50	50	1	45 50	:::	•••		:::	•••	:::	50	26000	6.4	•••				
9	129 16	39 5			39 5	***	• • • •		***	•••	•••	38 5	27000 29000		:::				
10	238 219	81 87	8.	7	80 87		* * *		•••	•••	:::	51 54	14000	6.1	29 33	63	5.0 4.7	• • • • • • • • • • • • • • • • • • • •	
12	133 147	43 54	5	4	43 52	2	• • • •	• • • •		•••	:::	35 36		6.0	17	63		;;;	ŀ
14 15	515 568	78	7:	3 ∥	89 78		2		•••	•••		56 41	15500	5.6	33	64	5.0		
17	211	79 86	8	3	76 83	1	2 3	3		•••	***	57	13000	6.0	27	67	4.9	1	-
19	194 149	72		9	71 59	:::	1		• • • • • • • • • • • • • • • • • • • •	•••	:::	37							
20	255 227	87 80	8	2	82 80	• • •	5	5	:::	•••	:::	57 47	13500	6.0	) 31	65	5.2	:  . • • •	
23	117 51	3;	7 1		32 17	• • • •	:::	:::	• • • • • • • • • • • • • • • • • • • •		1::	17	26000	7.4				. •••	•
24	216 282	95	5 9	5	86 95	• • •	:::			•••		52 77 32	12000	5.9	17	7 60	) 4 • C	.:	ı I
27	131	5	2   5	2	50 51 54	i	3	3		• • •		40	1150	0 6.1	10	5	3.8	3) .:	ı İ
28 29	172 207	6	3 6	3	63	•••			:::	•••	•••	5	1250	5.9	? ·	9 6	4.6	• •	
30	128	3	9∥ 3	9	39	• • • •							2500	0 6.9	) 10	6	5 • 2	2	•
32 33 34	165 214 165	8	4   8	13	57 83 57	***	1 2	i				6	1200	5 - 8	3   i	9 6	7 3.9	9	•
35	164	6	4   9	9	46 79	4	8	8			(	5 4	1100	5 .0	5 2	0 6	4 4.	3	•
37	68	2 6	7	23 54	23 54	•••	13	13			• •	1 4	3 1400 8 1150	0 5	7 1	5 6	в 5•	1	•
39 40	14:	1	- 1	11	54 41	• • •	2				1	_	1	l l		1 '	1 1		
41	. 8		ō∥ :	27	27	•••	2	:						• •	•   ••	8 5	• •		•
43 46	15	: . I _		46 77	48 77	:::		4		::		• 5	8 1200	0 6.	0 2	1 7	2 4.	6	•
47••• 48•••	, 12	B 4	3	51 40	51 40	:::		5∥ 3	• • •	::	•   ••	• 3	4 1150	0 6.	0   '	7   6	2 3. 2 4. 8 5.	9 .,	•
49.,, 50	111	8 3	7   .:	33 37 22	33 37 22	•••			•••		• •	• 2		0 6.	0	7 6	2 4.	7	•
44	*1016	0 320	3 31	70	3168	2	3.	ı 3:		1		2 134	9 1350				2 4.		6
2	. 12	9 4	18	02 48 30	102 48 130			•   • •			• •	•			•   .4	ι <u>5</u>   ε	3 4,	7	• •
3 4 5	. 12	ō   4	17	47 02	47 102				•   •••		• •	• 1		. 4.	8 3	17 7	0 4	9 :41	::
6	. 38	1 1:	32 1	31	131 128		•	1	1   •••	• • • •	• •	•   7	1 1900	00 5	8 5	12 (	72 50 8 50	2 .	::
8	. 19	9 '	74 24	70 23	70 23		1		1				18 1750 22 1150				57 5		
11			61 68	58 68	58 68			ll l	2		•   •	:	7 115 2 110	00 6	.2	16	1	.6	::
14 15	•   9	25	26 29	25 29	25 29	••	• • • •	•   • •	• ••	•   • •	•	••   :	21 120 25 125	00 6	.1	4) •	••	• •	
16	. 32	26 1		14	63 114	•••		• •		•   • •		••  :	55 115 59 130 51 130	00 5	7	53	73 5	•1 •	• •
18	• 1	.3	55 32	55 32	55 32		•   ••	• •	• • • •	•   • •	• 6	•• } :	8 160	00   5	- 1	1 .	• •	•• •	••
20	*30	23	28 96	28 94	28 93		i		2 ::	•   •	•	••	53   150	00 6	•1	43	69 5	•3	••
22	. 2	05	70 62	70 57	70 57	• • •	•	5	5	•   •	••   •	••	51 135 59 115 55 120	00 5	. 9	3 .	•• •	•• •	• •
24 25	. 1	77	71 56	65 56	65 55	;	1			• •	• •	••	55   120 38   115 41   115	00 6	• 1	18	65 4	•8	•
26 · • 27 · •	1	87 45 14	51 41	65 51 39	65 51 39	.   ••	• •	2		• •	••   •	•• ]	33 120 27 140	00 6	•0	17	73 4	•3   •	• • •
28 • • 29 • • 31 • •	. 1	53	60	60 241	60 241	) ••			••   ••	.   .	•• •		31 115	00 5	.6	29 37	75 4 49 3	.6	.4
33.	1	42	62	62	62	2	•	••   ••	• •	•   •	1	ì	31 185 35 165	00 5	•5	l l	77.		•
34. 35. 36.	1	73 02 01	55 35	60 35 35	3:	5	.				•••		28 165 26 180	00 5	. 6		73 5 78 4		• • • •
		43	95	95	9.					•	••   •	••  •			::	95 67		•5	

Buffalo, N.Y.

		<u> </u>		All housi	ng units	by condi	tion and	plumbing					Осс	upied hou	ising units	<del></del>		
D: .	1			Sound			Deter	iorating			Ov	vner occupi	ed	Rer	iter occup	ied		
Blocks within census tracts	Total popu- lation	Total	Total	With all plumb- ing facil- ities	Lack- ing some or all facil- ities	Total	With all plumb- ing facil- itics	some	king or all lities No flush toilet	Dilap- idated	Total	Average value (dollars)	Average number of rooms	Total	Average con- tract rent (dollars)	Aver- age num- ber of rooms	Occu- pied by non- white	l,01 or more per- sons per room
40 41 42 43	1210 206 107 855	340 60 25 245	337 60 25 245	337 60 25 245		3	3	***		•••	147 23 24 16	13500 16500 16500 15500	5.9 4.9 5.0 5.0	188 37 1 228	55 91 ••• 47	4.4 5.6 4.2	.3	53 4 7 37
45 2 6 7 8 10 11	*7634 113 147 149 76 135 126 **66 143 135	2474 37 39 45 24 32 34 12 38	2457 37 39 45 24 32 34 12 35 38	2456 37 39 45 24 32 34 12 35 38	1	16	14	2		1	1532 29 36 35 24 32 32 10 31 23	21000 18000 20000 16000 23000 18500 18500 16500 16500 14500	7.2 5.9 6.4 5.7 6.9 6.8 6.9 6.3	884 1 3 8  2 2 4	85	4.7		43 1 2 2 1 2
13 14 15 16 17 19 20 21	110 191 167 225 221 116 140 146 112 81	900000011154 5666554450	39 60 60 58 32 41 33	39 60 60 58 32 41 41 33		•••		0 0		***	19 30 40 41 41 40 40 33	15500 16000 17000 17500 21000 21000 21000 22000 23000 21000	5.9 5.7 6.0 6.8 7.3 7.5 7.5 7.7 7.7	18 29 18 19 17	76 83 89 81 77	5.7 4.9 5.7 6.5 7.2	* * * * * * * * * * * * * * * * * * *	3
23 24 25 26 27 29 30 31	92 91 148 167 198 **114 215 388 84 222	29 37 43 66 21 80 120 94	29 30 37 43 66 21 76 122 30 93	29 30 37 43 66 21 76 122 30 93		3	3			1	28 21 35 40 41 11 22 49 19	19000 17500 17500 18000 17500 14000 17000 16000	7.6 7.2 7.8 7.4 6.9 6.9 6.1 5.4 7.2 6.8	1 9 1 24 10 45 66 10	74 ••• 662 77 85 633	3.8 4.8 6.7 4.7 4.9 4.9		3
33 34 35 36 37 38 40 41	106 119 105 137 107 117 77 100 117	35 41 26 41 35 44 19 27 26 36	33 41 26 41 35 44 19 27 26 34	33 41 26 41 35 44 19 27 26	***	2	2				25 22 17 30 21 25 16 21 25 28	17500 18000 14500 13500 14000 24000 21000 22000 21000 21000	7.2 7.5 7.5 6.8 6.8 8.2 7.8 8.3 8.6 7.9	10 14 9 8 12 18 3 6 1	76 68 98 76 74 73 85	4.9 3.9 6.0 4.6 4.4 3.9 7.2	* * * * * * * * * * * * * * * * * * *	1
43 47 48 50 51 52 53 54	60 16 52 225 34 20 38 77 67 50	19 5 19 91 13 7 11 19 16	19 5 19 91 13 7 11 18 16	19 5 19 91 13 7 11 17 16 16	1	1	1				12 4 12 38 10 6 10 18 15	23000 19500 21000 26000 32000 31000 37000 37000 37000	8.1 5.5 6.0 9.8 8.2 9.0 10.2 9.2 9.7	7 1 7 53 2 1	91 76 86	4.4 5.3 5.3		2
56 57 59 60 61 63 64 65	64 48 71 182 *173 134 201 76 12 96	17 12 15 101 69 57 88 54 6	17 12 15 101 69 57 88 54 2	17 12 15 101 69 57 88 54 2		4	2	2			17 11 14 11 32 14 26	34000 37000 40000 23000 21000 19500	9.5 9.6 8.8 7.0 6.1 5.8 5.8	1 89 37 42 62 54 4	89 103 92 90 67	3.6 5.2 4.9 5.1 3.3		1
67 68 69 70 71 72 73	21 79 #86 46 87 26 66 118	5 21 22 11 20 6 32 47	5 21 21 11 20 6 32 47	5 21 21 11 20 6 32 47	***	1	1				5 17 20 11 19 6 12 22	33000 31000 25000 25000 33000 25000 23000 20000	9.8 9.4 9.3 9.5 9.6 9.2 5.2	2 2 1 1 19 23	124 92	4-1 4-0	•••	1
46 2 3 4 5 6 7	**6286 **14 13 156 126 47 76 113 88 18	1392 *** 2 71 38 16 24 33 28 6	1261  70 38 16 24 33 26	1257  70 38 16 24 32 26 6	4	121	121	000		10	981 24 34 16 21 30 24 5	21000 20000 18000 20000 18000 14000 13500	6.4 7.7 7.1 6.9 6.8 7.1 6.2 6.8	390  46, 3	80	5.0  3,2 	2	41
11	18 46	7	7 16	7 16	:::				• • • •		6	17500 18000	5.0	1 2			. :::	***

## Table 2.—CHARACTERISTICS OF HOUSING UNITS, BY BLOCKS: 1960—Con.

	***************************************			All housir	ng units	by condi	ion and p	lumbing					Оссі	ipied hou	sing units			
Planta				Sound			Deteri	orating			Ov	ner occupi	ed	Rer	ter occup	ied		
Blocks within census tracts	Total popu- lation	Total	Total	With all plumb- ing	Lack- ing some or all	Total	With all plumb- ing	some facil	ities	Dilap- idated	Total	Average value	Aver- age num- ber	Total	Average con- tract	Aver- age num- ber	Occu- pied by non-	1.01 or more per- sons
				facil- ities	facil- ities		facil- ities	With flush toilet	No flush toilet			(dollars)	of rooms	-	(dollars)	of rooms	white	per room
13 14 15 16 17 18 19 21 24	78 239 122 51 111 379 89 134 70	22 72 37 17 34 120 27 44 23	22 71 34 102 102 43 30	22 71 33 14 31 102 27 43 23	1	1 1 3 3 18	1 1 3 3 18	* * * * * * * * * * * * * * * * * * *	•••	2	22 57 31 16 25 82 27 39	19500 15000 13000 13000 15000 16000 19000 20000 21000	5.8 6.1 5.7 6.8 7.0 7.6 7.5 7.5	14 6 1 9 36	85 69 76 73	4.7 4.5 6.0 5.3	*** *** *** *** 1	1 2 1 2 1 1 1 1 1 1 1 1 1 1 1 1 1 1 1 1
25 26 27 30 31 32 34 35	63 72 302 198 104 133 111 163 153	22 25 92 57 34 38 38 40 47 46	22 24 80 52 20 33 37 40 45	22 24 80 52 20 33 37 45 46		12 57 5 1	12 12 5 7 5 1			7	15 18 19 74 46 25 27 26 25 27	12500 13500 13500 13500 13500 12500 10500 10000 11000 12000	6.5 6.6 6.9 5.8 5.3 5.5 6.1 6.7 6.5 6.0	14 6 18 9 13 10 13 20 21	71 81 74 66 64 60 58 63 67	5,1 4,3 4,8 5,1 5,1 5,5 5,9 5,6 5,6		5 1 3 1 5 2
37 39 41 42 43 44 48	129 106 177 106 151 *125 **915 **1035	46 37 63 38 50 41 5	24 50 21 46 41 56	24 34 50 21 44 41 5	2	22 3 12 17 4	22 3 12 17 4	* * * * * * * * * * * * * * * * * * *	**************************************	1	21 28 39 23 28 26	12000 11500 13500 14000 12000 11000	5.8 5.0 6.2 6.3 6.2 6.6	24 9 22 15 22 13 5	60 89 67 64 68 63 83	5.1 4.8 4.8 4.5 5.3 5.9 6.4 3.2	***	3 2 2
47 2 3 4 5 7 8	*7493 12 199 128 252 368 160 248 *162	2616 59 51 93 130 64 85 54	2600 57 51 90 129 63 84 54 55	2576 5 63 49 90 122 63 84 54	24	15 2 3 1 1	15 2 3 1	* * * * * * * * * * * * * * * * * * *	000	1	1680 2 29 35 69 60 26 67 46 39	14500 14500 14500 14000 11500 16500 17000 18500	6.4 6.8 6.7 6.3 6.2 5.8 7.3 7.1	870 39 16 20 67 36 15 6	74 88 71 66 56 62 79 68	5.0 5.1 4.4 4.5 4.7 4.2 5.3 4.5	1	55
10 11 12 13 14 15 16 17 18	184 264 232 153 219 196 261 189 197 270	72 874 47 75 53 59 64 90	72 83 73 47 75 51 91 58 64	72 83 73 46 73 51 91 58 64	1 2	1	1 2	  			48 49 42 30 43 29 55 43 44	16000 18000 17000 17500 17500 14500 17000 16000 14500	6.4 7.0 6.7 7.4 6.7 6.4 6.5 6.4 6.5	23 31 32 15 29 21 35 14 20 43	73 74 73 75 166 112 69 81 68 75	3.3 6.6 5.7 6.1 5.4 6.2 5.9 5.9 5.8 4.9	1 0 0 0 0 0 0 0 0 0 0 0 0 0 0 0 0 0 0	- 11
20 · · · 21 · · · · 22 · · · · 23 · · · · 25 · · · · 26 · · · · 27 · · · · 28 · · · · 29 · · · ·	263 191 502 109 207 188 201 220 203 231	87 72 187 39 80 69 71 80 70	87 72 186 39 78 68 71 80 70	85 72 186 39 75 66 70 80 70	3 2 1	2	2	0 0 0 0 0 0 0 0 0 0 0 0 0 0 0 0 0 0	* * * * * * * * * * * * * * * * * * *	1	48 33 104 27 48 43 51 53 57	16500 15000 14000 16000 14500 12500 13000 12500 12500	6.7 6.2 5.8 6.3 5.9 6.2 6.1 6.1	37 33 77 12 32 22 20 27 12	71 84 72 59 64 66 67 60 92	5.3 4.6 5.8 4.9 4.6 4.9 4.8	000	••
30 31 32 33 34 35	189 164 205 233 *192 140 213	78 60 72 74 62 57 70	78 60 72 74 62 57 70	78 60 72 74 62 57 70	•••	***	***		***	• • • •	51 47 53 57 47 43 60	12500 14000 13000 12500 12500 13000 13500	6.3 6.1 6.3 6.4 6.0 6.4	23 11 18 16 13 12 9	62 62 71 67 60 60 63	4.7 4.6 4.4 4.4 4.5 4.5	***	
48	5416 79 64 153 137 105 246 271 189 172	1780 23 19 47 44 32 75 85 66	1621 23 19 47 44 32 74 85 66	1620 23 19 47 44 32 74 85 66	1	152	152		* * * * * * * * * * * * * * * * * * *	7	1188 23 19 36 29 21 47 44 39	19500 20000 19500 16000 19000 14500 15000 17500	6.9 6.7 5.7 6.6 5.7 6.3 6.3	549 ••• 11 14 11 27 39 26	76  81 79 71 112 79 78 74	5.5 5.5 5.9 5.6 5.8 6.2 5.9	1	1 0 1 0 1 0 1 0 1 0 1 0 1 0 1 0 1 0 1 0
11 12 13 14 15 17 18 19	125 111 182 93 146 162 237 65 168	36 32 65 28 43 51 75 20 58	36 32 65 28 43 51 74 20 56 38	36 32 65 28 43 51 74 20 56	•••	1	1		0 0 0 0 0 0 0 0 0 0 0 0 0 0 0 0 0 0 0 0	0 0	35 31 44 23 42 66 17 47 35	21000 24000 25000 22000 15500 15000 15000 18500 18000	7.1 7.8 7.2 7.2 7.0 7.0 6.8 7.2 7.5	1 19 5 1 7 9 3	46	6.1 6.4 4.3 4.9	000	••

Buffalo, N.Y.

				All housit	ng units	by condi	ion and p	lumbing					Осеі	ipied hou	sing units		COSIN'-OF	
D				Sound			Deteri	orating			O.	vner occupi	ed	Rer	iter occup	ied		1.01
Blocks within census tracts	Total popu- lation	Total	Total	With all plumbing facilities	Lack- ing some or all facil- ities	Total	With all plumbing facilities	Lac some facil With flush toilet	or all	Dilap- idated	Total	Average value (dollars)	Average number of rooms	Total	Average con- tract rent (dollars)	Average number of rooms	Occu- pied by non- white	or more per- sons per room
21 23 24 25 26 27 28 29	134 76 126 124 176 324 307 338 346	43 28 52 36 72 130 111 121 105 47	43 28 9 46 87 110 121 105 38	43 28 9 46 87 110 121 105 38		43 21 26 43 1	43 21 26 43 1	0 0	*** *** *** *** *** ***	6	31 24 24 27 57 56 53 55	21000 19000 12500 11000 19500 15500 15500 15500 21000	7.8 7.5 6.4 6.9 6.3 6.3 6.3 6.4 7.6	10 4 25 11 40 65 49 61 50	78 90 76 77 65 67 64 70	6.5.25.19.25.25.56.5	1	1 1 3
31 32 33 35	187 90 63 87 31	60 23 24 25 8	55 21 23 25 8	55 21 23 25 8	:::	5	5	•••	***	1	39 21 24 24 7	26000 30000 29000 31000 29000	7.5 9.3 8.4 9.1 7.9	21  1 1	79	5.5	***	1
49 2 3 4 5 6 9	*9549 260 314 356 359 351 407 446 408	3121 81 100 102 115 139 130 123 121 143	3028 80 100 102 115 137 126 123 118 108	3015 80 100 102 115 135 126 123 118 108	2	91 1 2 4 3 35	91 1 2 4 4 3 35			2	1507 574 641 652 650 683	14500 15500 13500 14500 14500 15500 18500 15000 13500	6.3 6.3 6.3 6.3 6.3 6.3 6.3 6.3 6.3	1549 24 30 41 47 84 64 61 52 78	73 84 73 69 67 71 76 84	5.3 6.0 5.8 5.5 4.8 6.0 6.0 5.5	7	58 4 5 5 2
10 11 12 14 15 16 17	455 769 335 361 342 421 353 **93 86 363	145 140 119 130 112 125 126 22 36 120	140 140 115 129 110 124 125 22 30	139 140 115 129 110 124 125 22 28	1	5 4 1	5 4 1 1	*** *** *** *** *** *** *** *** ***	* * * * * * * * * * * * * * * * * * *	2	76 54 62 56 62 67 15 62	15000 14000 13500 14000 15000 15000 16500 16500	6.1 6.7 6.4 6.5 6.3 6.6 7.1 6.3	65 83 54 69 53 61 51 79 52	68 74 69 78 70 74 63 75 60	5.5 4.4 4.7 4.9 5.4 5.8 4.4 5.9 5.8	***	2 1 3 1 2 1
20 21 22 23 24 25 26 27	391 436 374 244 317 325 355 335	125 134 124 71 99 119 112 131 77	122 132 120 63 99 119 101 131 77	122 132 120 62 99 118 101 125 77	1	3 2 4 8	3 2 4 8 	*** *** *** *** ***		***	544 542 549 549 545 545 545	12500 12500 12500 12500 12500 13000	6.5 6.2 6.2 6.4 6.7 6.6	70 86 67 37 49 69 59 83	86 91 66 69 74 73 65	5.4 5.5 5.7 5.3 4.3 5.2 5.0	1	24 3 2 2 4 4 1
50 2 3 4 6 7 8	*3706 262 135 207 213 55 210 245 275 *280	1259 96 52 66 71 20 67 89 86 84	1224 91 50 65 61 20 66 89 86	1212 89 50 65 59 20 62 86 86 84	12 2  2  4 3	34 5 1 10 1	33 5 1 10 10	1		1	670 51 24 46 38 19 36 39 46	13000 13000 12500 12000 12000 13500 13000 14000 16000	5.129 5.84 5.84 5.55 5.64	558 42 26 20 30 1 30 46 38 30	70 60 61 58 68 71 68 74	4.8 5.0 4.7 4.8 4.9 5.1 5.3 5.2	2	36 3 2 7 4 1
11 12 13 14 15 16 17	243 347 290 169 236 *465 39	78 154 95 53 66 158 16	78 154 95 51 65 145 16	78 154 95 51 64 145	1	2 1 13	1 13	1		***	50 45 51 28 42 85 11 8	12500 14500 14000 15500 8500 12000 11000	6.3 6.1 5.8 6.3 5.4 6.1 5.1	25 108 43 25 24 67 3	71 84 65 63 60 68	5.8 3.3 6.0 5.2 5.4 4.7	***	2 1 2 5 2
51 2 3 4 5 7 8	*6452 124 89 116 129 97 **116 98	2309 45 31 32 46 31 32 37 57	2235 45 31 32 44 45 31 32 37	2227 45 31 32 44 31 32 37 57	1	71	71	***		3	1186 30 21 31 30 35 31 29 27	14000 16500 16500 15500 15000 14500 15000 15500	5.7 5.4 6.1 5.4 4.9 5.0 4.6 5.1 5.1	1071 14 10 1 16 9	71 170	4.8 4.4 4.2 4.3 4.1  4.1 5.0	2	51
10 11 12 13 14 15 16 17 18	*276 #42 36 **76 79 73 370 263 307 822 349	123 182 16 22 24 25 155 96 170 149	123 175 11 21 24 16 153 95 118 270	122 174 9 18 24 16 153 95 118 270	11 22 35	75 1  9 2 1 1	77 55 11 ••••				30 72 8 10 15 20 57 57 60 194	13000 12000 14500 14500 13500 13500 13500 13500 14500	5.9 6.18 5.7 5.8 5.9 6.6 5.5	93 103 8 12 9 4 97 38 59 73	64 84 76 73 71	4.0 4.9 4.1 4.7 4.8 4.3 4.5 5.3		1 1 2 2 2 2 2 2 2 2 2 2 2

## Table 2.—CHARACTERISTICS OF HOUSING UNITS, BY BLOCKS: 1960—Con.

					ng units	by conditi	on and pl	umbing					Occu	pied hou	sing units			
Blocks	,			Sound		<del>'</del> ''	Deterio				Ow	ner occupie	ed	Ren	ter occup	ed		1.01
within census tracts	Total popu- lation	Total	Total	With all plumb- ing	Lack- ing some or all	Total	With all plumb- ing	Lack some of facili	or all ties	Dilap- idated	Total	Average value	Aver- age num- ber	Total	Average con- tract	Aver- age num- ber	Occu- pied by non-	mo per sor
				facil- ities	facil- ities		facil- ities	With flush toilet	No flush toilet			(dollars)	of rooms		rent (dollars)	of rooms	white	roc
21 22 23 24 25	875 319 419 319 377	311 111 136 93 120	271 111 131 93 120	271 111 131 93 120	•••	38	38 4	•••	•••	2 1	125 53 48 65 67	13500 13500 14000 13500	5.4 5.8 6.2 6.6 6.2	170 54 85 25 49	92 66 71 76 68	4+7 5•5 5•2 5•0 5•5	1	
1 · · · · · · 2 · · · · · · · · · · · ·	*9039 331 84 131 215 219 *150 *217 241 221	2778 108 31 37 69 73 41 61 75	2742 104 31 37 65 71 39 61 75	2722 104 31 37 65 71 39 61 75	20	33 4 4 2 2 2	33 4  4 2 2	0 0	000	3	1453 69 17 26 36 39 25 36 36 36	15000 19000 15500 19000 19500 16500 18500 12500 13000	7.0 7.2 7.2 8.0 7.2 6.7 7.3 6.7	1231 37 14 10 32 29 14 23 37	71 69 74 91 69 77 79 73 72 63	5.5 5.5 5.4 5.9 6.6 5.9 5.9	498 1	
11 12 13 14 15 16 17 18 19 20	119 203 231 194 *277 144 161 180 147 **227	35 73 84 64 120 42 53 61 47	42 53 61 47		1 1	1		0 0	* * * * * * * * * * * * * * * * * * *		22 39 43 39 32 27 30 42 26	18000	7.5 6.4 7.9 7.6 7.2 8.6 7.9 7.9 8.0 7.9	13 32 41 22 80 14 19 15 21	75 84 79 88 84 78	4.8 4.7 4.1 4.4 4.3 6.6 4.4 4.9 5.5		
21 22 23 24 25 26 27 28 29	178 43 152 186 254 163 **556 108 218	88 133 69 89 53 2 50 70	13 39 69 88 53 50 70	67	3		1	•••			19 30 32 38 31 ••• 15 42	17500 11500 9500 14500 16500 13500	7.7 8.1 6.2 5.7 7.6 6.5 6.9 5.6	67 10 7 35 46 22  32 26	62 66 71 65 68 65 74	5.2 5.2 4.8 4.5		
31 32 33 35 37 38 40 42	288 86 229 **271 218 213 297 269 *282	25 73 65 60 87 91 83	25 71 64 60 87 90 79	25 71 64 58 81 90 79	2 6	1 4	1  1  1 4 1	•••		1 1 1	34 15 44 37 33 40 49 37 65	19500 13000 13000 16000 14500 14500 13000	6.7	41 92 26 27 42 41 40 21	67 69 67 68 57 68 57 68 57 68 67 68 67 68	5.4 5.4 5.6 5.6 5.6	16 19 21 25 26 16 41	
43 44 45 46 47	204 151 131	55	67 5 54 9 38	67 54 38		1 1	1	:::	•••	•••	54 35 39 19	14000 12500 13500	6.1		5 66 5 72 9 65	5. 5.	7 2	9
2 3 4 5 7 8	*160 *155 134 135 123 **236	56 6: 57 7: 5 4: 5 4:	56 56 7 57 2 72 6 46 5 45	56 2 56 2 72 46 45	2						25 28 28 17	18500 15500 16000 17000 14500 20000 29000	7.9 7.4 7.8 7.3 7.5 7.3 8.5	20 3: 3: 4: 1: 2:	6 69 5 76 1 89 2 7:	4. 5. 4. 5. 3. 3. 4. 5.	5	1
1 2 4 5 7 8	375 255 *300 **365 287 13 *236	12 8 2 11 5 7 9 7 9 8 8 8 8	7 127 1 8 3 112 4 92 4 93 8 8	7 12 1 8 2 11 4 9 2 9 8 8 8 14	7						8. 55 64 4	1 15500 9 19500 5 22000 7 23000 7 23000	6.5 7.5 7.8 7.0 6.1	4, 2, 5, 4, 5, 14,	3 7 6 7 5 12 4 9 2 •• 7	7 5. 6. 7 4. 4. 5. 9 4. 8	3 3 4 8 8	
11 12 14 15 16 17 18 19 20	9 77 8 29 21 *41 42 *23	9 2 5 2 7 2 8 17 4 6 4 13 7 12 4 7	7 2 2 2 7 2 5 17 8 6 2 13	7 2 2 2 7 2 5 17 8 6 0 13 6 12 5 7	7 7 5 8 6 5						2 2 6 7 6	7 4000 0 4100 5 4200 1 3700 5 2900 5 1700 6 2000 7 2100	10.1 10.1 10.1 10.1 10.1 10.1 10.1 10.1	15 2 6 4	1 10 2 10 3 8	2 4. 2 5. 6. 1	0 7 2 3	
22 23 24 25	26	6 3 5 12	8 12	0 3 7 12	0	:	i  ∵	i ::	:  ::	: ::	2 2	6 3900 7 4100 4 4000	8 .5	10	0 11	8 3	5	• •

## Buffalo, N.Y.

## Table 2.—CHARACTERISTICS OF HOUSING UNITS, BY BLOCKS: 1960—Con.

				All housin	ng units	by condit	ion and p	lumbing					Occi	upied hou	sing units	<b>C</b> ipthe Tore th		
				Sound	J			orating			Ow	mer occupi		r	ler occup			1.01
Blocks within census tracts	Total popu- lation	Total	Total	With all plumb- ing	Lack- ing some or all	Total	With all plumb- ing	some facil	ities	Dilap- idated	Total	Average value	Aver- age num- ber	Total	Average con- tract	Aver- age num- ber	Occu- pied by non-	0r more per- sons
		***************************************		facil- ities	facil- ities		facil- ities	With flush toilet	No flush toilet			(dollars)	of rooms		rent (dollars)	of rooms	white	room
26***	119	36	36	36	•••	•••	•••	•••	,	• •••	35	37000	9.4	•••	•••	•••	•••	•••
55	*6868 **103	2264 29	1931 20	1793 20	138	272 7	244 7	27	1	61 2 3	891 13	7500	5.8 5.9	1292 16	45 47 48	4.9 5.1	3	110
4 5 6	212 141 84	64 49 25	47 38 24	42 35 22	5 3 2	14 10 1	13	1 2 1	• • • • • • • • • • • • • • • • • • • •	1	19 19	• • • •	5+6 5+0	43 28 16	41 42	5.0 4.6 5.1	1	
7••• 9•••	308 215	109 77	109 68	100 54	9 14	9	***	5	• • •	:::	40 24	7500	5+4 5+5	68 52	40	4.5	***	
11	418 412 517	136 136 163	123 117 129	98 108 123	25 9 6	13 9 27	7 8 126	6 1 1	***	10 7	44 55 61	6000 7500 8000	5.5 5.6 5.8	81 78 97	39 41 41	4.7 5.1 5.1	• • • •	1
13 14	511 454	164 145	164 129	160 126	4 3	10	10	•••	***		69 61	9500 7500	5.7 6.0	93 82	43 43	4.8 5.5	•••	
15 16 17	*413 168 *298	139 57 95	134 57 93	127 54 87	7 3 6		4	***	•••	1	51 27 45	7500 7000	6.3 6.2 6.0	76 26 47	48 45 40	5.1 4.9 4.8	• • • •	
18	318 *354	116 104	72 49	69 49	3	31 46	28 43	3	· i	13 9	57 42	5500 6500	5 • 6 5 • 8	52 57	44	4.5 4.6	1	1
20 22 23	148 226 1	50 76 1	15 52	15 47	5	29 24	29 23	1	***		27 18	7500	5.2	23 56	54 51	4.7 4.5	***	
29 31	156 *747	63 248	63 243	63 218	25	•••	•••	• • •	•••		25 88	7500	5.9 5.6	34 153	77 44	5•1 4•8	•••	ı.
32··· 33···	39 80 *545	16 32 170	7 14 163	7 13 155	1 8	16 7	7 15 7	1	•••	1 2	7 15 75	7000 11500	6.9 6.5 6.0	7 14 92	39 40 61	4.4 4.5 5.4	i	ļ
56	¥6512	1891	1765	1752	13	99	99	•••		27	725	10500	5.7	1086	56	5.0	33	17
2	12 658	185	185	185	:::	***	:::	•••	***	:::	18 16	10500 10500	4.6 5.8	161 10	51 53	4 • 1 5 • 1	6	3
3 4 5	85 16 101	28 3 34	26 10	26	***	21	21	• • •	•••		15	10500	5.5	18	63	4.8	:::	::
8 9	17 194	4 55	43	43	•••	11	·::	• • •	***	1	37	11000	5.8 6.3	17	61	5.0	• • • • • • • • • • • • • • • • • • • •	
12	89 141	26 46	24 37	24 37	***	7	7	•••	•••	2	26 31 43	9500 11000 11000	5.3	11 21	63 48	5.7 5.2	2	
14 15 16	210 45 91	64 17 27	51 17 27	49 17 27	2	13	13	•••	• • • •	***	11 20	10500 14500	4.6 5.2	6 7	58 61	4.3 5.1		٠٠.
17	142 158	46 49	40 47	40 47	•••	6 2	6 2	***	• • •	• • •	24 26 23	12500 12500 10500	5.5 5.4 5.2	21 23 17	55 45 45	5.6 4.9 4.7		
19 20 21	117 138 189	40 43 68	40 36 68	40 34 67	2	4	4	• • •	• • •	3	22 32	***	5.9 5.0	21 32	45 46	4.5		
22	*321 229	101 74	100 74	99 74				•••	•••	***	42 38	:::	5.6 5.6	57 34	50 48	4.9 5.5	:::	
24 25	136 179	39 51 67	39 50 46	39 48 44	2	1 10	1 10	• • • •	***	11	24 34 37	10500 10000 7500	6.1 6.0 6.2	14 16 29	43 47 44	4.8 5.0 4.7		
27 28 29	213 93 97	32 30	32 30	32 30	2	***					15 15	8000 11000	5.7 6.3	15 14	41 39	4.9	•••	
30···	**46 *844	14 284	14 284	14 284	•••			:::	:::		6 65	11000	5.6 5.7	176 59	55 83 48	5.3 5.1 4.4	2	ï
33 34 35	262 1464 *225	77 318 66	55 317 66	55 316 64	1 2	16.	16	:::	:::	:::	16 50 33	8000 9500	6.1	265 30	55 46	5.7	23	6
57	4473 94	1399 33	1146	1142 33	4	191	188	3		62	663 20	10000	6.1 5.9	696 12	56 58	4.9 4.2	12	9
3	92 103	33	25 34	25 33	:::	8	8			• • • •	19 24	9500 10500	6.0	13	48 53	4.4	:::	
5	231 139	89 46	72 36	70 36		15 10	15 10	• • • •		2	54 32 35	9500 11500 10000	5.5 6.2	35 14 24	58 59 52	4.1 5.1 5.1		
7••• 8••• 9•••	191 191 175	60 56 58	42 51 51	42 51 51	•••	18 5 7	18 5 7		• • • •	• • • •	37 46	10500	6.4	19	57 58	5.5	***	
10	406 123	140 37		106 28	•••	20	20 7	•••	•••	14	65 29	9000	6.2	8	147	5•2 4•8	.,.	
12	171 149	51 49	47 34	47 33	''i	15 15	4 15	• • •			39 31	10500 9500 10500	6.4 6.3 6.2	18 26	55 58 61	5.3 4.5 5.2		
14 15 16	276' 166 148	87 55 51	73 31 41	73 31 41	• • • • • • • • • • • • • • • • • • • •	18 5	18 5			6 6 5	56 26 19	10500	6.3	28 32	56 63	5.0 5.7		
17 18	244 112	82 49	79 13	79 13	***	3 11	10	···i	:::	25	40 13		5•7 5•2	42 33	60	5.8 4.6 4.7	***	
20 21	341	272 114	269 81	269 81	•••	33	31	2	:::	• • • •	18 60	11500 8500	6+2	246 47	60	4.7	11	
22	2	2		•••••	•••		•••		•••				•••	1/14.7	E0	B. 1	7	
58 1 2	*11127 8 12	3615 3 5	3067 5	3057 5	10	502	495	7		46	2085	12000	6.1	1463		5+1	7	
3	27	9	9	9	•••	•••	•••	• • •			7	12000	6-1	2		b ***		

## Table 2.—CHARACTERISTICS OF HOUSING UNITS, BY BLOCKS: 1960—Con.

					g units l	oy condit	ion and pl	umbing					Occi	ipied hou	sing units			
Blocks	Total			Sound		т	Deterio				Ow	ner accupi	ed	Ren	ter occup	ied		1.01
within census tracts	popu- lation	Total	Total	With all plumb-ing facil-ities	Lack- ing some or all facil- ities	Total	With all plumb- ing facil- ities	Lack some facili With flush toilet	or all	Dilap- idated	Total	Average value (dollars)	Average number of rooms	Total	Average con- tract rent (dollars)	Aver- age num- ber of rooms	Occu- pied by non- white	or more per- sons per -room
4 5 7 8 9 10 11 12	94 185 207 159 171 171 220 136 206 168	368 67 5150 685 568 454 56	33 654 51 550 62 756	33 65 64 51 55 57 42 74 56	1	3	3 3 3				18 182 33 32 33 35 30 34 26	11500 12000 10500 10500 10500 11500 11500	5.2 5.6 6.0 5.9 5.9 6.0 5.7 6.1 5.7	17 50 33 18 23 17 32 15 38 29	68 67 59 59 58 62 65 57 62	4.7 5.5 5.4 5.5 5.4 5.2 5.4 5.0	****	2
15 16 17 18 20 21 23 24	131 150 221 51 212 198 119 187 154	47 50 71 17 69 61 35 49 52	46 48 69 16 68 61 35 49 46 39	46 48 69 16 61 35 49 46 39	***	2211	22 1 1 6 5			1	17 25 43 11 38 37 27 28 23 26	14500 11500 10500 10000 10000 11500 11000 11500 12000	6.3 6.0 5.7 5.4 5.8 5.9 6.2 6.2 6.0	29 25 28 5 31 24 8 21 29	55 55 62 73 60 59 135 64 56	4.9 5.2 5.3 5.4 5.6 5.1 6.8 4.6 5.5	111	2 1 2 1 2 2
25 26 27 28 29 30 31 35	188 177 114 138 163 108 6 65 12	60 56 34 40 53 30 4 16 3	1	52 46 31 39 49 30 16		8 10 2 1 3	8 10 2 1 3 3	1 1 0 0 0 0 0 1 0 0 0 0 0 0 0 0 0 0 0		1	43 44 33 37 39 22 8	12500 12000 11500 11500 12000 11000	5.6 5.8 5.5 4.9 5.9 5.5 6.1	15 11 13 14 8	61	4.1 4.7 5.3 4.3 5.8	***	2 3 3 1 4 
37 38 39 40 41 42 43 44 45	317 345 *359 103		77 59 84 55 76 64 42	64	3	7 3 1 46 38 47	7 3 1 46 37 47	1		21 55	21 48 45 53 67 81 68 18 20 23	11500 10500 10000 10000 11500 11500 11500 9500 9	6.1 6.1 6.0 6.0 6.1 6.0 5.6 6.0	8 28 16 30 34 33 46 23 27 26	61 59 59 61 65 57 58	5.0		2 2 1 1 1 1 1 1 1 1 1 1 1 1 1 1 1 1 1 1
47 48 49 50 52 53 54 55	404 186 259 176 402 249 268 328	55 85 68 116 92 98	121 50 80 61 94 73 73	119 50 80 60 94 72 73 55	1	55 55 7 17 17 25 35 28	5 7 17 17 25	2		5 2	91 74 30 47 39 75 45 51 62	12000 11500 9500 10500 11000 13000 11000 9000 8500	6.2 6.1 6.2 6.8 6.5 6.0 7.0	52 50 24 34 25 45 45 27	63 58 60 63 60 61 57	5.6 5.4 5.1 5.0 5.3 4.6 5.3	1	
57 58 59 60 61 62 64	146 480 302 251 203	46 147 92 84	22 90 56 67 57	22 90 56 67 57		25 24 49 36 17 6	23 47 36 17 5	1 2		8	14 25 92 51 42 28	10000 10000 9500 10500	6.9 6.5 5.8 5.9	54 38 39	59 62 56 53 47	5.1 5.2 5.4 5.2 5.2		
59 2 3 4 7 8 9	120 82 113 143 *165 79	32 33 35 35 35 36 36 37 37 37 37 37 37 37 37 37 37 37 37 37	37 32 33 43 55 7 16 16 16 16 16 16 16 16 16 16 16 16 16	36 29 33 43 55 55 16 16 23	1	452 6 4 4 8 1 10 15 6	6 4 7 1 10 13	23		1	28 15 16 20	9500 9000 9500 9000 9000 9000	6.0 5.8 5.7 5.8 6.4 6.3 6.7 6.0	16 17 21 26 10	57 56 55 53 46 65 65	4.7 5.2 5.2 5.3 4.1 4.1		
11 12 13 14 16 17 18 19 20	97 133 14 133 233 16 83	7 36 5 4: 1 36 5 7: 1 5: 3 2: 0 7:	5 26 3 36 7 24 5 56 3 42 8 26	26 3 38 3 30 4 24 5 54 2 42 7 25	2	11 14 10	8 5 8 11 13 10 10	1		2 3 1	18 15 19 19 32 30	7000 9500 8000 8000 7000 7000 6000	6.2 5.4 6.9 6.7 6.2 6.4 6.1 6.2	14 26 18 17 36 21	55 57 58 59 59 59 59 59 59 59 59 59 59 59 59 59	5 5 5 5 5 5 5 5 5 5 5 5 5 5 5 5 5 5 5	5 5 1 5	
21 22 23 24 27 28 29 30	22 17 15 *23 18 22	5 7 8 5 9 6 0 7 3 6 5 7 6 5	1 7 2 2 3 3 3 1 2 4 8 5	1 68 7 26 0 46 5 36 7 17 2 41	3 3	20	24 20 20 34 5 40 23	3			35 32 23 30 26 26	7000 8000 8000 7000 7000 7500 8000	6.3 7.0 5.9 6.4 6.5 6.6 6.6	20 31 41 31 32	5 5 5 5 5 5 5 5 5 5 5 5 5 5 5 5 5 5 5	4 4 4 4 4 4 4 4 4 4 4 4 4 4 4 4 4 4 4	2	

Buffalo, N.Y.

		<u> </u>		All housi	ng units	by condi	tion and p	lumbing					Occi	upied hou	sing units			
<b>.</b>		)		Sound				orating			Ov	mer occupí	ed	Ren	ter occup	ied		1.01
Blocks within census tracts	Total popu- lation	Total	Total	With all plumb- ing	Lack- ing some or all	Total	With all plumb- ing	some faci	ities	Dilap- idated	Total	Average value	Aver- age num- ber	Total	Average con- tract	Aver- age num- ber	Occu- pied by non-	or more per- sons
				facil- ities	facil- ities		facil- ities	With flush toilet	No flush toilet		****	(dollars)	rooms lo		rent (dollars)	of rooms	white	per room
32 334 35 40 43 47 49	49 187 149 136 140 *182 13 122 94	16 65 55 42 53 43 43 55 43 55 43 55 55 43 55 55 55 55 55 55 55 55 55 55 55 55 55	16 56 50 31 39 53  20 23	16 55 47 31 38 45 20 22	1 8	85 15 3 23 9	75 15 3 3 23 7	1		3	14 36 20 19 19 28	7000 6000 10000 9000 8000 7500	6.4 6.2 5.9 6.5 7.0 6.4 5.5 6.2	2 25 32 25 23 23 27 18 5	45 52 46 47 52 48 32	5.4 4.8 4.8 5.1 4.5 5.1 5.0 5.0	1	2
52 53 55 57 58	81 71 23 167 5	32 16 7 64 1	13 4 4 47	12 4 4 47	1	17 12 3 12	17 12 3 12		4 4 4 4 4 4 4 4 4 4 4 4 4 4 4	5	4 2 1 18	6500	5.8	27 14 6 39	44 34 53 45	4.6 5.7 7.3 4.8	***	i 
60 2 3 4 5 6 7 8 9	*9015 26 103 112 34 189 335 310 245 292	2876 94 44 12 65 90 102 85 86	2202 7 29 39 12 42 61 96 55 78	2180 7 28 39 12 42 61 96 52 76	22	569 25 55 21 29 6 30 8	554 25 55 21 28 6 30 8	1	7	2	1149 7 18 21 8 29 33 39 29 34	8000 7500 11000 9000 11500 9500 7000 7500 8500 7500	6.3 5.9 6.1 5.4 6.0 5.8 6.2 5.8 6.5	1578 2 16 22 4 31 54 62 52	51 53 47 47 49 49 47 56	5.2 4.9 5.0 5.5 5.3 4.4	19	113 2 4 5 2 2 5
11 12 13 16 20 21 24 24	326 247 221 15 33 127 **214 417 82 276	99 84 67 5 79 43 50 135 24 91	79 79 60 3 30 39 122 7 35	79 76 59 3 28 39 122 7	2	20 5 7 2 13 12 10 13 17 54	20 57 26 12 10 11 17 54		7	63	39 41 29 2 12 10 27 68 10 28	8000 6500 6500 4500 8500 8000 9500 9500	6.1 6.2 5.9 4.2 6.6 6.4 6.8 6.6	58 39 35 3 31 22 63 12 61	52 40 40 48 44 52 53	5.2 4.69 5.45 5.45 5.45 5.49	1	7 5 3 ••• 1 1 4 4 1 2
26 27 28 29 30 31 32 33	295 284 *311 238 226 257 281 168 142 341	90 89 90 80 64 84 56 44 115	46 72 70 56 44 70 72 45 38 104	46 70 70 56 44 70 72 43 38	2	44 16 19 20 18 9 11 6	44 16 19 20 18 9 11 6 8	0 0	0 0	1 4 2 5 5 5	37 35 25 37 32 34 23	9500 7500 8500 8000 9500 7500 6500 8000 7000	6.6 6.0 6.5 6.2 7.1 5.9 6.3 6.4 6.6	519450 5450 545120 545120	47 53 58 52 49 51 45 50 43	5.63156078 5.55.55.78 5.4.9	1 1 2 2 2	4324142234
40 41 42 43 45 46 47 51	330 332 264 273 265 328 271 293 178 334	89 98 79 89 83 105 78 92 52	80 81 66 56 48 91 72 81 49 85	80 80 66 56 48 90 72 81 47 85	1	9 16 13 30 25 14 6 10 3	9 16 12 29 23 14 6 10 3	1 1 2	0 0 0 0 0 0 0 0 0 0 0 0 0 0 0 0 0 0 0	1 3 10	32 42 339 35 36 36 36 34	8000 7000 8500 10000 8500 7000 8500 8500 11000	6.5 6.0 6.2 6.7 6.3 6.5 6.8	57 53 445 43 59 40 54 75	57 68 45 60 58 56 52 48	5.4 5.4 5.4 5.4 5.4 5.8 5.8 5.8 5.8	.1	8 46 2 3 5 3 3 3
61 2 3 4 5 6 7	*8770 177 *183 261 198 206 169 145 20	2927 47 77 98 67 77 60 43 4	2408 47 77 98 60 72 56 40	2335 47 72 95 60 72 54 40	73.55.3	448  7 5 4 3	442  7 5 4 3	6	0 0 0 0 0 0 0 0 0 0 0 0 0 0 0 0 0 0 0	71	1132 32 27 32 36 35 20 20	9000 10000 9000 10500 10000 8000	6.4 7.3 6.1 6.3 6.8 6.0 5.9 6.3	1668 14 40 60 27 37 39 22	55 65 55 56 57 62 51 42	5.0 5.7 4.4 4.7 5.5 4.7 5.0 5.2	14	117 24 24 2 3
13 14 15 17 18 20 21	103 172 181 210 274 246 182 244 240 198	37 48 50 68 84 69 56 81 94	20 38 27 51 67 55 36 58 44	20 38 27 50 51 34 55 84 44	1 2 3	17 9 21 17 16 14 16 13	17 9 21 17 16 10 16 13 10 22	.4		1 2 10	7 20 16 40 27 26 23 28 29	7000 6500 9500 7000 9000 10500	6.2 6.1 6.3 6.3 6.3 6.7 6.6 7	29 27 31 28 55 43 50 49 30	44 55 50 53 54 57 56 72 74	5.7 5.60 5.5 5.4.9 4.9 4.8 4.8 5.1	1 1 1	334225 4611
23 24 25 26 27 28 29 30 31	58 228 87 193 *230 247 168 170 183	25 74 26 81 71 80 59 65 62	17 56 17 54 70 71 59 63 59	17 56 17 53 70 71 55 57 50 45	1	8 18 5 22  7	8 18 5 21 7	1	0 0	4512	18 23 12 21 25 29 27 25 15	9000 10500 9000 6500 12500 8500 11500 8500	6.3 6.8 7.1 6.1 6.2 6.3 6.6 6.7 6.5	60 4 5 5 4 4 9 8 6 4 4 9 4 9	67 63 61 52 59 53 50 44 53	5.7 5.9 5.1 4.9 4.9 5.2 4.6 5.2	1	1 2 6 3 2

## Table 2.—CHARACTERISTICS OF HOUSING UNITS, BY BLOCKS: 1960—Con.

Blocks within census tracts	Total		1		, nousing	umis b	y conditi	on and plu	moine.		. 1				pied hou				
within census				S	ound			Deterior					ner occupie			ter occup			
	lation	Total	То	tal F	With all olumb-	Lack- ing some or all facil- ities	Total	With all plumb- ing facil- ities	Lacki some o facilit With flush toilet	r all	Dilap- idated	Total	Average value (dollars)	Average number of rooms	Total	Average contract rent (dollars)	Average number of rooms	Occu- pied by non- white	I.01 or more per- sons per room
33 34 35 36 37 38 41 43	*254 *216 206 258 143 186 16 12 *241	103 68 70 81 50 56 40	3 1 1 5 5 1 7 7	97 56 60 65 44 23	95 51 55 65 43 23	258	6 12 7 10 6 26	6 11 7 10 6 26	1		7	31 35 31 34 31 15  25	9000 8500 9000 8000 8000 8000	6.3 6.7 6.4 6.1 6.7 5.9	68 32 38 45 17 38 6 41	56 65 49 50 50 42 ••• 22 53	5.4 4.6 4.9 5.2 4.7 5.2 4.3 4.7 5.2	2	•••
46 47 48 49 50 52 53 54	102 136 108 125 144 309 158 218 213 **53	36 45 35 47 11 5 7:	5 4 2 9 1 3	29 33 20 44 24 103 51 73 57	27 33 20 44 24 96 49 70 56	7 2 3 1	6 12 15 14 16	6 12 15 14 16			4	17 16 14 20 17 31 22 26 28	9500 9000 9000 7000 8000 9500	5.9 6.3 6.9 5.4 6.6 5.9 6.4 6.3 7.3	17 27 19 24 25 79 29 44 34	47	5.1 5.4 4.4 5.0 5.0		
56 57 60	97 170 11			26 31 6	26 31 6	•••	19 •••	8 19	•••	•••	:::	18 24 4	8000 11500	6.6	16 25 1	41	4.6	•••	
2 4 5 6 7 8	**5190 251 263 199 *307 **729 **3441	9	3 11 5	314 81 75 50 73	308 80 74 49 70	6 1 1 1 3	43 2 6 11 20	43 2 6 11 20	•••	0 0 0 0 0 0 0 0 0 0 0 0 0 0 0	4	140 33 41 22 37	9000 9000 9000	6.2 6.4 6.3 6.2	38 39 55	56	5.4 7 5.9 5.2 1 5.0		
53-A	*6034 *250 *227 250 129 217 243 350 398 *193	9 7 9 9 9 9 9 9 10 10 10 10	58 1 71 92 51 79 74 06	1886 79 67 82 50 79 74 103 121 60	1861 79 63 82 50 79 74 103 121	25	160 8 4 10 1	1	7	0 0 0	12	26 39 39 14 35 38 51	11500 13500 12500 10000 15500	6.2 6.8 6.4 6.6 6.1 6.5 6.6	50 36 4 3 51	2 70 7 7 5 8: 5 1 5 1 6 4 7	5 4 4 4 5 5 5 6 5 6 5 6 6 5 6 6 6 6 6 6	2	2
10 11 12 13 14 15 16 17	*30: 32! *25: 8: 29' *29 26: 34: 9:	1 1 1 1 1 1 1 1 1 1 1 1 1 1 1 1 1 1 1	91 27 09 25 08 91 88 97 29	85 115 108 25 81 79 49 95 29	85 115 103 25 81 72 49 95 29	7	3 12 1 1 22 11 39	12 1  22 9 39 2	2			2 3 16 4 38 35 5	1 19500 1 18000 5 18000 7 17000 8 12000 7 17000 1 15000	7 · 4 7 · 4 7 · 7 0 · 6 0 · 6 0 · 6 1 · 7 0 · 7	10: 7: 5: 4: 5: 5: 3:	2 5 2 8 9 7 5 5 6 5 1	9 4.0 8 4.0 3 4.0 8 5.0 1 4.0 7 5.0	7 8 0 5 • • • •	1 2
20 · · · · 21 · · · · · 22 · · · · · 23 · · · · · 24 · · · · 25 · · · · 26 · · · · 27 · · · ·		0 2 5 2 1 7	30 70 45 49 16 48 85	30 70 45 49 110 46 73 61	30 68 45 49 110 46 70	2	12	6 2 2	4			3 2 5 1	0 23000 3 1900 6 1550 7 1350 8 1300	9 9 8 6 7 6 5 6 6 5 6 6 5 6 5 6 5 6 5 6 5 6 5	2 3 5 2 5 5 8 3 5 4	8 7 4 7 5 8 0 7 3 5	5 4. 3. 4. 8 4. 2 5. 0 4. 6 4.	8 5 6 8	
63=B 2 3 4 5 6 7 8 9	23 25 11 6	14 16 19 19 19 19 19 19 19 19 19 19 19 19 19	28 10 71 99 44 28 32 40 84	1358 28 10 71 99 44 28 32 40 84		5			2	•		. 2 . 5 . 3 . 2 . 1	4 3700 6 3300 6 1400 8 2500 4 3500 0 2600	0 8. 0 9. 0 5. 0 7. 0 9. 0 9.	9 7 2 8 9 1 5	4 0 0 0 0 0 0 0 0 0 0 0 0 0 0 0 0 0 0 0	05 4 05 5 74 6 69 2	9	
11 12 13 14 15 17 18 19	*1: *2: 1: 1: 2:	50 1 32 14 12 71 55 44	87 124 10 44 91 69 71 55 76 207	83 122 10 39 74 49 71 55 76 186	122 10 35 64 46 71 55		1	5 7 15 7	2			. 4 . 1 . 2 . 2 . 2	5 2100 66 2000 8 3600 3 1900 2900 2700 2200 2700 3000 1550	0 6. 0 10. 8. 0 7. 0 8. 0 8. 0 8.	8 4 0 8 5 2 6	75 1 31 160 43 44 22	73 4 60 3 72 4 76 5 77 5	240	1
21			418	157 405				5 5 .3 1:					38 2300 56 1850		1 2		64 4	.3	4

Buffalo, N.Y.

2			<del> </del>	All housi	ng units	by condi	tion and p	olumbing	en en en en en en en en en en en en en e			r ————————————————————————————————————	Occi	upied hou	sing units	<del>(164) - 1644 (</del>		on the second
				Sound			Deteri	orating			Ow	ner occupi	ed	Ren	ter occup	ied	-	1.01
Blocks within census tracts	Total popu- lation	Total	Total	With all plumb- ing	Lack- ing some or all	Total	With all plumb- ing	some faci	king or all lities	Dilap- idated	Total	Average value	Aver- age num- ber	Total	Average con- tract	Aver- age num- ber	Occu- pied by non-	or more per- sons
-				facil- ities	facil- ities		facil- ities	With flush toilet	No flush toilet			(dollars)	rooms		rent (dollars)	of rooms	white	per room
2 3 4 5 6 7 8	213 156 *127 **200 270 34 84	73 59 51 64 134 13 23	63 56 51 64 134 13 23	63 56 51 63 131 13 23	1 3	10 3	10 3			•••	25 27 26 24 25 9 20	9000 10500 11500 11500 19500 32000 28000	7.1 6.4 6.7 6.4 6.4 9.7 9.1	43 28 23 35 106 2	56 67 62 64 67	4.4 5.4 5.1 5.4	1	3
65-A 2 3 4 5 6 7	*4736 *233 *228 154 180 198 212 107 183 249	1753 117 90 55 76 59 61 41 70	1654 117 90 55 76 59 61 41 59	1563 76 78 55 76 59 60 40 59	91 41 12	98	85	13		1	674 26 29 27 28 30 32 20 22	13500 20000 19000 17000 15500 13000 11500 12500 14000	6.8 7.8 7.2 7.3 6.3 6.7 6.5 7.2 6.2 6.2	991 83 56 28 45 28 26 17 44	67 64 79 87 79 63 62 61 60 58	4.4.1.5.2.2.2.2.5.5.4.5.5.4.5.8	7	47 1 3 2 7 7
10 12 13 14 15 16 17 18	200 207 236 206 180 247 215 162 151 176	67 80 71 59 71 98 91 64 75	59 74 68 59 70 97 90 49 71	57 71 68 59 63 96 84 49 62 68	716	8 6 3 1 1 15 3	8 5 3  1 1 7 3 2	1	9 8 9 9 8 9 9 8 9 9 9 9 9 9 9 9 9 9	1	30 33 40 35 30 36 19 20 30 22	8000 11500 11500 14500 15500 14000 12500 12000 18500	6.2 5.9 6.9 7.0 7.6 8.0 7.5 8.0 6.5	35 41 31 24 38 53 66 40 37 46	64 55 78 75 69 76 64 74 71 94	4.8 4.9 5.3 5.0 3.7 4.4 4.4 4.1	1	5 3 4 2
20 21 22 23 24 25	139 196 193 *217 142 125	53 68 72 69 49 45	45 50 63 64 49	45 63 63 49 41	2  1	8 18 9 5	8 17 9 5	1	•••		20 30 24 23 16 20	16000 9500 10500 10000	7.2 6.2 6.9 5.8 5.5	32 38 42 43 32 24	70 51 53 62 50 57	4.8 4.8 5.1 5.1 4.8 4.4	1	1 1 3
65-B 2 3 4 6 7	*4293 294 *304 302 **518 *703 213 *459 *166 211	1758 106 104 146 165 311 118 164 67 83	1747 106 104 146 161 311 118 162 67 83	1611 91 99 125 161 303 118 153 64 83	136 15 5 21  8	11	4				514 31 40 48 35 80 20 77 21	20000 10500 12500 12000 20000 20000 22000 16500 15000 34000	7.6 6.2 7.1 6.3 7.9 8.2 8.1 7.8 6.5 8.6	1172 72 63 89 120 221 94 82 43	97 68 93 74 91 141 95 68 73 69	4.1 4.5 4.3 4.1 4.7 3.7 4.0 3.7	1	35 7 6 1 1 4 1 4
10 11 12 13	**243 *374 *278 228	97 153 127 117	97 153 125 114	97 153 85 79	40 35	2 3	· · · · · · · · · · · · · · · · · · ·	***			20 49 38 23	40000 23000 9500 13500	10.0 8.4 6.5 6.5	76 97 80 86	186 39 71 52	4.1 3.8 3.1 3.1	1	1 3 3 3
56-A 2 3 4 5 6 7 8	*4390 156 163 128 262 167 262 *326 331 308	1760 79 60 67 92 60 84 80 96	1652 79 60 67 90 59 71 73 85	1379 42 60 53 87 59 71 73 84 75	273 37 14 3	99 1 2 1 11 4 11 13	77  2 1 5 4 11	21	1	9	505 20 26 17 33 20 28 35 28	13000 16000 19000 16000 10000 8500 10000 8000 7500	6.6 7.6 7.6 6.6 9.0 6.1 6.1	1154 59 31 39 54 55 44 59	59 56 89 73 58 52 51 55 54 55	3.9 2.2 4.7 3.4 5.0 4.9 4.4 5.6 4.9 5.7	22 1  5 1 1 1 5	68 1 2 2 2 3 8 11
10 12 13 14 15 16 17 18	274 131 237 115 138 152 176 83 141 172	85 51 110 50 57 87 101 58 91	79 50 91 50 56 87 101 58 91 63	79 50 84 48 50 62 75 30 39	7 2 6 25 26 28 52 3	6 1 19	6 1 7 7	12		0 0 0 0 0 0 0 0 0 0 0 0 0 0 0 0 0 0 0	23 13 19 23 24 11 13 11 20 24	7500 8500 10500 16500 12500 14500 13500	6.4 6.7 7.7 6.8 5.8 5.4 6.3 6.3	55 35 84 26 31 76 88 39 59	57 54 67 70 58 72 55 50 51	5.4 5.0 3.8 3.5 3.6 2.8 3.4 2.1 2.3 4.2	# 2 *** *** *** ***	425221
20 21 22 23	132 127 200 209	67 71 101 62	67 71 85 44	56 44 54 44	11 27 31	12 18	12 14	3		000 14 000	18 15 27 24	16500 14000 9000 6500	7.3 7.7 6.3 6.4	48 50 59 34	61 57 52 46	3.0 2.9 3.3 5.5	2	1 4 5
66-B 2 3 4 5 6	**2587 **283 **339 *674 *411 **238 *269 373	1095 102 135 313 173 115 104 153	1078 95 135 312 173 115 104 144	973 93 87 296 158 115 99	105 2 48 16 15	16 6	16 6			1	341 25 30 121 71 11 45 38	24000 34000 30000 23000 22000 32000 22000 14000	7.4 8.2 8.7 6.2 9.0 6.6 7.7	712 68 101 185 97 100 53	91 63 84 113 82 120 84 62	3.9 4.4 2.7 4.3 3.6 3.8 4.6 3.8	1	17 .4  3 .3

## Table 2.—CHARACTERISTICS OF HOUSING UNITS, BY BLOCKS: 1960—Con.

		<u></u>		All housin	g units l	oy condit	ion and pl	umbing	T				Occu	pied hou	sing units			-
DI.				Sound			Deterio	rating			Ow	ner occupi		·	ter occup	ied		1.01
Blocks within census tracts	Total popu- lation	Total	Total	With all plumbing facilities	Lack- ing some or all facil- ities	Total	With all plumb- ing facil- itics	Lack some facili With flush toilet	or all	Dilap- idated	Total	Average value (dollars)	Aver- age num- ber of rooms	Total	Average con- tract rent (dollars)	Average number of rooms	Occu- pied by non- white	1.01 or more per- sons per room
67 2 3 5 6 8	*8831 147 197 444 **266 160 133 318 371 240	4638 87 111 256 127 113 71 161 196 80	4148 76 109 209 121 93 71 161 196 80	3460 75 109 162 116 63 47 123 156 80	688 1 47 5 30 24 38 40	394 11 1 41 6 20	293 8 1 27 6 15	100 2	1	96	786 66 46 27 16 11 39 43	21000 22000 24000 20000 14000 12500 12000	6.8 9.7 5.8 6.6 9.2 5.9 5.6 6.2 6.7	3488 79 36 180 92 87 57 110	78 97 116 70 91 64 63 61	3.3 3.7 4.0 3.6 3.7 2.6 2.9 3.5 3.3 5.5	34 1 1 2  1 1	94 10 2 1 7
10 12 13 14 15 16 17 18	268 275 266 362 288 142 76 *452 *534 *606	128 91 87 126 114 65 30 198 274	128 44 49 46 84 45 16 132 264 364	117 42 49 46 84 43 16 123 236 283	11 2  2  2  9 28 81	31 21 56 28 19 7 45	31 20 56 19 10 7 33	1 9 9		16 17 24 2 1 7 21	24 39 22 34 30 18 58 53	11000 9500 9000 9000 9500 10000 20000 18000 20000	6.6 6.2 6.0 6.1 5.7 5.8 7.9 6.6 7.4	100 47 59 80 79 43 21 126 194 304	51 54 47 46 58 59 64 67 75	3.3 4.7 5.0 4.8 3.9 3.7 3.8 3.5 4.0 2.9	2 1 4 2 1	3 6 3 B 2 1 1 1 5 6
20 21 22 23 25 26 27 28 29	*473 **319 **234 **179 86 139 263 425 578 **590	276 84 90 92 54 80 163 298 428 393	276 84 85 91 53 80 90 282 428 391	243 78 83 91 49 76 73 276 392	33 6 2 4 4 17 6 36 262	73 16	51 40 41 2	33		1	44 39 21 4 5 4 5 11 32	29000 33000 26000	7.8 8.8 8.5 5.6  9.0 6.1 7.2 6.7	208 38 60 82 43 73 142 278 374 319	82 230 109 92 84 108 67 143 80	3.4 4.9 3.6 3.5 3.9 3.3 3.1 2.7 1.8	1  1  1 1 8	5 1 1 1 1 7 3 3
68 2 3 4 5 6 7	*7899 171 293 **112 192 **261 **377 215 398	4561 164 259 73 151 117 210 118 231 84	3733 158 254 71 130 114 208 115 215	2292 60 70 40 56 105 169 92 155	1441 98 184 31 74 9 39 23 60 26	722 6 5 2 20 3 2 3	371 3 4 1 7 3 1 3	350 3 1 1 13	1	106	605 5 15 2 17 22 15 23 40 6	12000  16000 16000 10500	6.1 3.4 4.1 7.5 6.6 5.9 6.3 5.8 8.5	3430 127 192 60 118 85 165 169 77	53 43 43 61 52 72 64 64 62	2.7 1.7 1.8 2.4 2.2 3.6 3.0 3.9 3.1	3 2 3	8 7 3 3 8 2
13 14 15 16 17 18 20 21	**126 205 312 237 285 339 **143 456 353 251	13 127 131 155 106 137 89 163 244	78 26 71 234	8 38 56 54 66 21 65 139	5 75 48 95 12 5 6 95	11 27 6 12 47 63 71 10 57	8 21 7 26 17 39 4 23	3 6 5 21 46 32 6 34	•••	3 12 21	5 20 35 28 21 33 11 32 32	11000 7500 6000 6500 6000 8000 14000	8.4 5.3 6.1 4.7 6.0 6.0 6.8 5.6 7.0	7 91 78 100 71 100 60 119 168 109	59 51 50 45 55 50 51 55 55	3.4 2.4 3.1 2.5 4.5 3.7 2.7 3.9 2.3	4 6 2 5 12 7	10
23 24 25 26 27 28 30 34	267 226 61 79 265	124 278 200 153 51 44 128	107 238 132 152 13 10 128	52 46 24 128 60 103 4 10 93	23 18 83 110 72 49 9	54 14 17 40 68 1 16 34	3 6 28 16 1 1 34	34 11 11 12 52 15	•••	22	18 8 23 15 7 5	15000 13500 24000 12000 8500	8.8 5.0 5.3 7.1 6.2 4.4 11.0 5.7 5.1	109 59 84 219 173 136 46 40 73	104 41 50 41 40 45 78	2.0 2.9 1.7 3.1 3.5	4	
36 37 38 39 40 41	30 223 69 233 258	24 163 57 126 92	11 61 57 108 88	17 32 15 75 85 35	11 29 42 33 3	3 96 14 4	62 9 4	34	1	10 6	1 8 1 19 24 7	14500 10000 11500 9500	5.9	15 22 152 50 84 61 29	41 57 39 55	1.9 2.4 2.0 3.7		
69 2 3 4 5 8 9 10	195 145 186 275 367 315 315	57 38 57 86 115 88 3101	5 2 4 96 72 40 74	2 4 94 72 39 74	98	1223 47 35 36 49 18 16 50 16	47 35 36 49 16 16 50	65		290 5 1 17 37 1 11 22 15	21 30 26 38 36	10500 9000 6000 7000 10500 9500 6000	5.9 6.4 6.3 5.8 6.6 6.7 6.2		49 47 49 53 50 52 59	5.4 5.3 5.3 5.4 4.7 5.6	5	2
12 13 14 15 16 17 18	334 272 175 306 337	108 2 92 5 51 6 94 7 94	86 2 42 1 26 1 60 1 61 2 78	81 42 26 60 59 78		27 28 17	17 35 23 27 27	3	•••	7 10 5 12 2 7 5 7	44 34 20 41 33	8000 6500 7500 9000 10500	6.6 6.1 6.4 6.3 6.4 6.0	61 50 29 50 60	50 48 52 69 59	4 • 6 4 • 9 5 • 5 5 • 5 6 4 • 8	3	

31

## Buffalo, N.Y. Table 2.—CHARACTERISTICS OF HOUSING UNITS, BY BLOCKS: 1960—Con.

P	<del></del>																	
			I	All housi Sound	ng units	by condi	Lion and p	olumbing iorating			()-	vner occupi		ri	sing units		· · · ·	Γ
Blocks within census tracts	Total popu- lation	Total	Total	With all plumb- ing facil- ities	Lack- ing some or all facil- ities	Total	With all plumb- ing facil- ities	Lac	king or all lities No flush toilet	Dilap- idated	Total	Average value (dollars)	Average number of rooms	Total	Average con- tract rent (dollars)	Average number of rooms	Occupied by non-white	1.01 or more per- sons per room
20 21 22 23 25 26 27 29	347 348 357 363 343 330 253 221 94 *362	123 99 114 117 107 76 79 23	112 66 74 83 51 63 73 72 7	112 66 73 79 51 63 73 70 7	1 4	11 33 34 26 36 43 2 7 11	11 33 32 26 36 43 2 7 11 50			6 5 20 1 1	42 34 33 42 35 30 23 29 11 38	8500 7000 8000 7500 9500 8000 8000 7500	6.9 5.8 6.0 6.5 6.5 6.7 5.4 5.9	80 62 74 71 68 73 48 48 12 82	44 46 50 52 57 48 57 50	4.3.1 5.1.1 4.8.2 4.8.5 4.5.5 4.9	1 2	
30 31 32 33 34 35 36 37 38	396 250 *390 216 242 **72 374 378 353 314	133 86 109 76 76 10 115 115 108 105	131 76 81 30 75 8 95 97 54	125 73 81 28 75 8 45 45 54 103	2	20 28 46 1 20 18 50	2 10 27 39 1 2 18 18 48	1 7		44	34 22 35 20 27 3 31 32 22 36	7000 8000 8500 6500 7000 7000 9000 9500	5.7 6.4 6.1 6.2 6.5 6.0 5.9 5.8	90 58 72 56 47 7 81 83 81 65	53 54 58 47 53 46 48 53 50 71	4.7 4.4 5.3 4.8 4.9 5.0 5.0 5.3 4.2	2 1 3 3 2 2 2 1	••
40 42 43 45 46 48 50	330 *135 *226 222 217 5 201 *280 *391 **151	107 46 92 71 83 1 78 96 113 39	56 26 72 47 70 ••• 54 51 58 39	56 24 70 47 67 • 40 51 58	2 2 3	46 18 20 14 13 24 42 49	46 16 19 14 13 24 38	21		10	41 25 35 29 21 23 40 9	9500 9000 10500 11500 10500 19000 12500 13000	6.4255 6.55 6.55 6.56 6.56 5.89	63 21 53 37 55 52 58 70 29	52 101 64 58 55 48 47 54 62	4.8 4.9 4.8 3.9 4.5 4.5 4.6	1 4	1
52 53 54 55 56 57 58	302 314 284 *305 197 32 17	104 103 92 111 91 13 6	45 101 91 88 58 10 6 52	45 101 91 71 43 10 6 42	17 15	35 2 1 23 33 3	28 2 1 9 24 3	7		24	16 28 37 28 25 5 3	10000 10500 11000	6.4 5.9 6.5 6.3 5.9 7.2	81 73 52 81 63 8 3	53 55 60 57 57 77	4.8 4.7 5.6 3.9 3.2 3.9	5 3 1	••
70 1 2 3 4 5 8 13 14	*7520 262 329 383 300 126 218 **223 265 220	2229 77 84 112 93 42 75 70 87	1934 43 78 112 68 21 47 65 73	1918 43 78 112 66 21 46 60 73	16  2	273 24 4 25 21 28 5 14	263 24 4  25 21 25 21 25 14	9		22	631 27 25 37 25 11 27 6 36 24	13500 10000  10000 8500 9000 12000  11000 7000	6.33 6.33 6.33 5.85 5.22 6.33 6.33	1525 47 55 74 64 27 46 61 49	50 50 45 48 49 47 66 51	4.9 5.4 5.4 4.7 4.6 4.9 5.5	66 3 1 1 1	16
16 17 18 19 20 21 23 25	316 *351 261 197 **252 2 160 185 365 **229	97 101 75 55 70 1 46 56 120	94 101 52 50 65 ••• 46 52 116	93 101 52 50 60 ••• 46 52 116	5	20 5 4	20 5 4	1		3	36 37 28 26 13 20 28 39	8000 11000 13000 14500 13500 29000 19500	6.5 6.2 6.8 7.8  6.4 6.1 6.2	56 64 47 29 57 26 28 78	51 51 56 58 61  70 66 67 54	5.1 4.8 5.6 5.6 5.2 5.4 4.8 4.7	1	••
29 30 31 32 38 39 40	96 193 340 258 40 1029 299 311 310	29 57 112 82 10 298 100 96	29 57 112 80 6 298 32 89 82	29 57 111 80 6 298 32 88 82	1	2 3 67 6 18	2 3 3 64 5 16	3		1	15 20 30 30 5  31 27 23	9000	6.3 5.7 6.0 6.1 6.0 6.9 6.4 6.2	14 36 79 49 5 287 57 66 72	73 52 44 43 45 38 39	5.3 4.9 4.9 6.2 5.1 5.1	1  1 44 1 1	7
71 • • • • • • • • • • • • • • • • • • •	*16716 388 347 348 262 298 351 351 351 1265 266	6374 165 129 113 98 102 120 103 368 85	3967 159 129 68 48 84 79 64 368	3230 142 100 68 48 84 79 64 368	737	1404 6 22 36 4 3 29	1161 6 ••• 22 36 4 2 29	243		1003 23 14 14 38 10	1135 26 31 34 19 25 32 30 1	8500  10500 6500 6000 	5.7 5.7 5.9 6.0 5.7 5.6 5.9 5.9	4698 128 92 76 74 67 80 68 360 48	46 55 50 64 45 45 45 45 45	3.9 3.6 4.1 4.6 4.2 5.1 4.6 5.2 4.0	397 13 1 17 1 2 52	54 1
13 14 15 16 17 18 19	310 262 **67 225 317 224 268 366	94 100 15 63 106 89 85	55 45 14 39 19 5 15	53 45 14 39 19 15 15	2	17 13 52 33 32	17 13 52 33 32		•••	22 55 1 11 35 51 38	23 18 6 20 28 16 31 36	5000 8000 5000 6000	5.9 5.3 6.1 6.0 5.9 6.0	65 53 9 42 72 67 52 93	46 49 48 51 49 48 46 51	5.0 4.8 5.0 5.1 4.7 3.8 4.8 4.3	8	1

## Table 2.—CHARACTERISTICS OF HOUSING UNITS, BY BLOCKS: 1960—Con.

		·		All housin	g units l	oy condit	ion and p	lumbing		T			Occu	pied hou	sing units	<del></del>		
				Sound			Deterio				Ow	ner occupie	ed	Ren	ter occupi	ed		
Blocks within census tracts	Total popu- lation	Total	Total	With all plumb-	Lack- ing some or all	Total	With all plumb-	Lack some facili	or all ities	Dilap- idated	Total	Average value	Aver- age num-	Total	Average con- tract	Aver- age num- ber	Occu- pied by non-	I.01 or more per- sons
-				ing facil- itles	facil- ities		ing facil- ities	With flush toilet	No flush toilet			(dollars)	of rooms		rent (dollars)	of rooms	white	per room
22 23 24 25 26 27 28 29 30	244 335 335 309 113 448 335 272 259 324	74 114 102 121 34 135 120 98 79 116	72 114 75 59 8 73 98 56 3	72 103 68 59 8 68 96 47 3	11 7  5 2	2 23 53 19 47 15 10 15 69	2 22 34 19 45 12 9 15	19 2 3 1	0 0 0 0 0 0 0 0 0 0 0 0 0 0 0 0 0 0 0	4 9 7 15 7 32 61 44	30 34 38 20 6 32 28 26 19	7000 12000 8500 6500 6500 5500 5000 3500	6.1 5.9 5.9 5.9 5.7 6.3 5.7 6.2 5.1 5.5	44 73 61 101 27 100 81 58 51 72	48 51 49 47 46 50 40 40 35	5.0 4.9 4.8 3.7 5.0 4.9 4.9 4.9 4.2	1 5 3 2 18 8	1 6 11 8 15 7 10 10
35 36 37 38 39 40 41 42 43	402 459 256 328 *361 299 262 226 *224 366	127 154 87 136 127 120 105 65 78 223	84 121 82 111 4 10 6 4 15	82 119 74 83 4 10 6 4 13	28 28 28 215	43 33 25 108 86 49 51 50	35 31 3 25 82 70 49 49	26 16 21 34	•••	15 24 50 10 13 84	24 36 15 15 29 20 16 15	7500	5.7 5.8 6.1 5.2 5.6 5.6 6.1 6.0 5.1	96 106 72 111 89 88 76 46 60	46 52 48	4.5 5.1 4.6 3.7 4.1 4.1 3.4 5.2 4.4 2.7	12 4 7	18 13 4 14 15 7 14 7 6
47 48 50 51 52 53 54 60	*318 305 279 275 489 394 426 139 38 50		67 153 124 1 6	47 60 65 62 153 124 1 4	62 147 65 5	63 48 5 28 2 9 16 36 8	13 2 8 16 34 8	1 2	•••	97 2 7 119. 10 5	18 17 17 20 30 28 13 18 4		4.5 4.1 5.7 6.2 6.4 5.3 5.2 5.6	201 203 110 75 119 93 108 29	49 50 51 37 39 36	4.8 4.5 4.5 4.8	15 8 4 3 39	8 8 14 14 26 3
61 63 64 65 66 68 70	297 124 475 **104 231 127	130 56 380 34 104	53 380 5 104 45	5 67 44	26 31 215 37 1	46 42 2 21 36	32	12	• • • •	8	19 17 4 16 5 19 13	6500 7500	4.6 6.6 5.6 5.5	•••	51 55 47 38 56 48	3.5 2.2 2.1 4.0 3.2	17 15 15 15 15 15 15 15 15 15 15 15 15 15	10 21 2 6
72 3 5 7 8 9 10	*175 116 68 77 166 60 76	139 100 3 58 7 69 157 0 66 114	99 61 52 68 7 157 28 114	41 38 21 31 55 4	31 37 102 24 84	39	5 4 1	35 35 5			2	3	3.0	128 86 56 69	5 44 5 5 5 5 6 6 5 6 6 6	1 1 0 1 0 1 0 1 0 1 0 1 0 1 0 1 0 1 0 1	5 7 7 3 1 1 2 2 4	3 2 1 2 10 4 2 1 1 1 2 1 1 1 1 1 1 1 1 1 1 1 1 1 1
16 · · · · 18 · · · · 21 · · · · 22 · · · · 30 · · · 32 · · · 33 · · · 34 · · · 35 · · · 37 · · ·	**2! **5: **5: **5:	1 1 1 1 1 1 1 1 1 1 1 1 1 1 1 1 1 1 1	1	12 12 5 4 4 1 23 5 10	98		7			4		3	4.6	1 4 4 3	9 4 2 19 5 5 0 10 8 3 2 3 5 5	1 1 0 1 1 1 1 1 1 1 1 1 1 1 1 1 1 1 1 1	9 6 6 0 0 5 5 7 9	2 1 2
47 48 49 51 57 60 62 96	**21 . 3 . 2 . **4 . 2	7 2 8 3 3 8 7 1		2 2 3 0 2 3	5 5 17	7	4	4				•		3 2	2 6 5 5 6 3	9 1.9	0	1 1
105.	242	2 61	5 61	5 61	5	• ••		• ••	• •	• ••		5 1100	0 4.0	52	9 5	4 4.	3 50	1 225