U.S. CENSUS OF HOUSING: 1960

Series HC(3)-275

CITY BLOCKS


Manhattan Borough New York City

Prepared under the supervision of WAYNE F. DAUGHERTY, Chief Housing Division



U.S. DEPARTMENT OF COMMERCE Luther H. Hodges, Secretary

BUREAU OF THE CENSUS
Richard M. Scammon, Director (From May 1, 1961)
Robert W. Burgess, Director (To March 3, 1961)





## BUREAU OF THE CENSUS

RICHARD M. SCAMMON, Director (From May 1, 1961) ROBERT W. BURGESS, Director (To March 3, 1961)

A. Ross Eckler, Deputy Director
Howard C. Grieves, Assistant Director
Conrad Taeuber, Assistant Director
Morris H. Hansen, Assistant Director for Statistical Standards
Charles B. Lawrence, Jr., Assistant Director for Operations
Walter L. Kehres, Assistant Director for Administration
Calvert L. Dedrick, Chief, International Statistical Programs Office
A. W. von Struve, Acting Public Information Officer

#### Housing Division-

WAYNE F. DAUGHERTY, Chief
DANIEL B. RATHBUN, Assistant Chief
BEULAH WASHABAUGH, Special Assistant
MILTON D. LIEBERMAN, Chief, Coordination and Research

Decennial Operations Division—Glen S. Taylor, Chief Electronic Systems Division—Robert F. Drury, Chief Field Division—Jefferson D. McPike, Chief Geography Division—William T. Fay, Chief Population Division—Howard G. Brunsman, Chief Statistical Methods Division—Joseph Steinberg, Chief

Library of Congress Card Number: A61-9347

#### SUGGESTED CITATION

U.S. Bureau of the Census. U.S. Census of Housing: 1960. Vol. III, City Blocks.
Series HC(3), No. 275.
U.S. Government Printing Office, Washington, D.C., 1961.

For sale by the Superintendent of Documents, U.S. Government Printing Office, Washington 25, D.C. or any of the Field Offices of the Department of Commerce - Price 40 cents.

Table 1.—CHARACTERISTICS OF HOUSING UNITS, FOR NEW YORK CITY, BY BOROUGHS: 1960

Subject	New Yo	rk City	Bronx B	orough	Broo Baro			attan ough	Queens	Borough	Richn Boro	
Subject	Total	Percent	Total	Percent	Total	Percent	Total	Percent	Total	Percent	Total	Percent
All housing units	2,758,419	100.0	473,003	1.00.0	875,619	100.0	727,401	100.0	617,240	100.0	65,156	100.0
CONDITION AND PLUMBING			l									
Sound	2,330,847	84.5	413,170	87.4	737,553	84.2	536,162	73.7	587,516	95,2	56,446	86,6
With all plumbing facilities	2,204,892	79.9	406,213	85.9	702,000	80.2	468,323	64.4	573,327	92.9	55,029	84,5
Lacking some or all facilities	125,955	4.6	6,957	1,5	35,553	4.1	67,839	9,3	14,189	2.3	1,417	2.2
Deteriorating	343,324	12.4	49,415	10.4	111,056	12.7	150,436	20.7	25,515	4.1	6,902	10,6
With all plumbing facilities	277,498	10.1	46,039	9.7	92,389	10.6	110,881	15.2	22,294	3,6	5,895	9.0
Lacking some or all facilities	65,826	2.4	3,376	0.7	18,667	2.1	39,555	5.4	3,221	0.5	1,007	1.5
With flush toilet	64,902	2.4	3,299	0.7	18,512	2.1	39,043	5.4	3,177	0.5	871	1.3
No flush toilet	924	l	77		1.55		51.2	0.1	44		1.36	0.2
Dilapidated	84,248	3.1	10,418	2.2	27,010	3,1	40,803	5.6	4,209	0.7	1,808	2.8
Occupied housing units	2.654.817	100.0	463,247	100.0	850,739	100.0	695,772	100.0	583,328	100.0	61,731	100,0
occupied notating units	2,001,000											
TENURE												
					1 204 140	23.3	26,405	3,8	256,388	44.0	37,276	60.4
Owner occupied	578,085	21.8	59,534	12.9 87.1	198,482	76.7	669,367	96.2	326,940	56.0	24,455	39.6
Renter occupied	2,076,732	78.2	403,713	87.1	652,257	76.7	005,567	90.2	320,940	30.0	54,455	
COLOR	ļ		-				ļ					
White	2,302,356	86.7	415,673	89.7	741,029	87.1	542,461	78.0	543,608	93.2	59,585	96.5
Nonwhite	352,461	13,3	47,574	10,3	1.09,710	12.9	153,311	22.0	39,720	6.8	2,146	3.5
PERSONS PER ROOM											ļ	
	ł	1		ł	1		1	1		1		
1,00 or less	2,329,757	87.8	392,321	84.7	740,686	1	603,386	86.7	537,160		56,204	91.0
1, 01 or more	325,060	12,2	70,926	15,3	110,053	12.9	92,386	13.3	46,168	7.9	5,527	9,0
AVERAGE NUMBER OF ROOMS												
Owner occupied	5.7		5.5		5,7		5.2		5,8		5,8	
Renter occupied	3.5		3.7		3.8		3,2		3.7	•••	4.2	•••
VALUE AND RENT								,				
Average valuedollars.	. 18,000		17,600		17,700		(1)	ı	18,400	ı	15,700	i .
Average contract rentdollars.	76		68		67		85		87	' ····	74	<u> </u>

NOTE.—On the map for Manhattan Borough approximately 3,010 blocks are identified.

Pridence indicates that owner-occupied units in Manhattan are predominantly in "cooperative" apartments. Since it was not feasible to process the data to exclude these units, value data are not shown for Manhattan. In the New York City total, data includes values for cooperatively-owned units.

## Table 2.—CHARACTERISTICS OF HOUSING UNITS, BY BLOCKS: 1960

			11	All housi	ng units	by condi	tion and p	olumbing					Occ	upied hou	ising units			
Blocks	_			Sound			Deter	iorating			Ov	vner occup			nter occup		T	
within census tracts	Total popu- lation	Total	Total	With all plumb- ing facil- ities	Lack- ing some or all facil- ities	Total	With all plumbing facilities	Lac some facil With flush toilet		Dilap- idated	Total	Average value (dollars)	Average number of rooms	Total	Average con- tract rent (dollars)	Average number of rooms	Occupied by non- white	I.01 or more per- sons per room
2 1 2 4 5 8 9 10	*13529 **128 578 *912 1640 439 3265 4140 182 2093	4146 27 181 295 460 121 1077 1413 69	3156 18 120 133 121 833 1412 20 492	3141 13 120 133 121 833 1403 20 491	15	928 24 151 137 327 244 1	867 24 124 133 315  244 1 21	61 27 4 12	•••	62 12 38	939 2 1 4 5 3 835 78		3.7 4.4 3.6 3.6	3180 25 177 287 446 118 242 1331 67	52 43 50 49 46 61 57 53 33	3.92 4.80 4.80 4.62 4.83 4.2	478 6 18 12 79 27 54 180 7	861 2 64 51 139 30 144 237 17
12 15 16	26 **22 **104	11			•••	5	5	•••	•••	•••	1		•••	10	44	3.7	•••	2
3,	13 13	5 5	5 5	5 5	•••	•••	•••	:::	•••	•••	•		•••	5 5	66 66	5•6 5•6	:::	:::
5	1207 1207	305 305	293 293	293 293	• • • •	11 11	11 11	:::	:::	1	8 8	<del>.</del>	5•5 5•5	297 297	85 85	4•7 4•7	16 16	28 28
5 7 8 9	*8430 532 266 430 *884 206 *1004 *668 2617 878	2461 179 117 157 343 87 350 246 603 217	1482 76 99 68 315 67 194 47 603	1371 74 99 68 245 66 158 47 603	70 1 36	498 46 18 75 28 20 125 54	470 46 18 67 23 20 113 51	28		481 57 14 31 145	27 3 3 2 1 3 5 2 6	See footnote 1 of Table	4.1 3.4 4.3	2374 173 114 155 328 81 334 216 216	48 45 48 40 52 40 43 45 59 52	3.7 3.9 3.5 3.5 3.5 3.7 3.7 4.2 3.6	443 28 13 48 65 9 87 15 130 20	707 37 10 25 59 11 93 52 225
10 11 14 17 18 19	248 *505 9 **20 **152	55 97 7 	2	2	2	26	26	•••	•••	29 85 5	2		• • • •	55 95 7	28 66 60	3.6 3.1 1.7	2 24 1	28 75
7****** 22*** 25*** 31***	*54. **1 47 6	21 18 3	19	19	•••	2	2	•••	• • •	•••				21	58 62	4.0		2
1 3 4 6 7 8	*9085 69 266 769 388 35 250 *1384	3407 28 102 304 149 14 70	2349 19 1 153 2 3 64 244	2316 19 148 2 3 55 232	33  5  9	517 145 11 6 4 244	469 103 11 6 3	41	1	541 9 101 6 136 5 2	86 2 1 2 		3.9  4.5 3.7	3267 24 89 277 146 14 59	56 41 40 41 32 32 36 42	3.4 3.8 4.1 3.4 3.0 2.7 3.6 3.7	488 1 63 140 49 1 4 121	587 4 11 63 41 3 22 67

## Table 2.—CHARACTERISTICS OF HOUSING UNITS, BY BLOCKS: 1960—Con.

=		<u> </u>		All hous	ing units	by condi	tion and	plumbing		-	1		O <sub>c</sub> .	upied hou	uein			
			1	Sound				iorating		1	O	vner occur			nter occu		T	Τ.
Block with censu tract	in popu-	-	Total	With all plumb- ing	Lack- ing some or all	Total	With all plumb- ing	Lac some faci	king or all lities	Dilap- idated	Total	Average value	Aver- age num- ber		Average con- tract	Ausi	Occupied by	1.01 or more per- sons
		_		facil- ities	facil- ities		facil- ities	With flush toilet	No flush toilet			(dollars)	of rooms		rent (dollars)	of rooms	white	per room
10. 11. 13. 15. 16.	*413 ***3	6 11 2 1589	114 1587 8	113 1584	3	104	103		•••	277	16 12 26 2		3.8 4.3 3.4	515 103 1554 6	37 40 73	3.2	64 2 41	99 19 257
9 18. 28. 29. 30.	**6 **67	4		•••	•••	• • •	***	•••	•••	• • • •	•••		•••	***		•••	• • • •	•••
10				844 844	•••		:::		ζ::	•••	843 843		3.6 3.6	•••	•••	•••	20 20	98 98
10-1 1 2	8134	2188		2290 2177 113	5	6	6	•••	•••		25 23 2		4.2 4.2	2263 2153 110	54 55 42	4•1 4•2 3•7	353 324 29	527 497 . 30
12 2 3 4 5 6., 7	**501 **501 856 537 238	249 4 110 297 197 68 480		1072 16 4 30 480 542	1	487 160 83 242	394 143 60 189	93 17 23 53	0 0 0 0 4 4 0 4 0 0 6 0	386 72 23 24 197 68	795 4  1 1 256 533		3.6 3.6 3.6	1108 241  106 285 191 67 206	45 34 32 40 43 42 72 67	3.5 3.3 3.1 3.8 3.7 3.1 3.6 3.6	85 39 12 13 16	349 61 44 60 31 26 57
13 7 12 14 19 21 22 24	**15 6 **18 48 10 **17 14 150	20 5 4 99 10	57 12 5	56	1	8 6 10	14	25	•••	79		of Table 1.		151 19 5 79	61 83 45 48 26	3.2 4.8 3.8 3.1 2.7	1	12
34 40	8 23 17	11 16	3 16	2 16	1	8	3	5				footnote 1 a		11 16	68 132	2.7 1.0		2 1
14 2 3 4 5 7 9 10 11 12 13 14	*6905 616 420 914 565 224 494 *291 104 *693 597 502 339 *676 **4470	3640 242 185 443 213 84 187 92 27 237 211 167 128 885 539	2306 2 4 439 47  39  2 172 195 1 104 867	2151 2 4 338 47  33  2 136 183 1 104 867	155	995 538 4 166 848 192 65 16 166 248	933 55 38 4 143 84 133 89 7 65 16 164 23	62 23 15 3 18		339 185 143	65 34 8	See foot	3.5  3.5  3.2 3.4 	2447 231 173 416 209 83 172 85 27 230 208 136 126	45 30 37 35 34 45 38 45 38 45 51	3.4 2.9 2.9 3.4 3.5 3.6 3.6 3.6 3.7	340 33 33 81 45 18 33 20 1 8	471 61 30 62 45 22 37 23 153 41 35
15 2 4 6 12	**678 **83 143 **44 7. 22 **20	159 27 75 18 4	1	1	***	94 157 26 75 18	94 110 22 42 14	47 4 33 4	***	11	7		4.7	245 106 152 27 72 17	30 33 28 58	3.3 3.6 3.4 1.8	4	12 2 5
20 21 22 23 34 36	**19 31 15 **32 **85 **176	1			•••	12	10	2	•••				•••	12	22	3.8		1
16 2 3 5 6 7 8	**5524 571 165 117 280 *795 **23 **770 **352	2091 234 72 41 126 288 1 163 46	279 13 2 3 1	1 1	6	437 16 3 1 5 1 5 1	366 9 3  5 1	71		375 205 67 37 120 287	13 2 1 1 1 1			1963 229 72 40 123 284	37	3.3 3.3 3.2 4.2 2.8 3.3 3.7 3.7	87 40 6 31 113	338 43 8 4 23 67

#### Table 2.—CHARACTERISTICS OF HOUSING UNITS, BY BLOCKS: 1960—Con.

		·	· · · · · ·	All housin	g units b	y conditi	on and pl	umbing					Оссі	píed hou	sing units	<del> </del>		
,				Sound			Deterio	rating			Ow	ner occupi	ed	Ren	ter occup	ied		1.01
Blocks within census tracts	Total popu- lation	Total	Total	With all plumb- ing facil- ities	Lack- ing some or all facil- ities	Total	With all plumb- ing facil- ities	Lack some of facili With flush toilet	or all	Dilap- idated	Total	Average value (dollars)	Aver- age num- ber of rooms	Total	Average con- tract rent (dollars)	Average number of rooms	Occu- pied by non- white	or more per- sons per room
10 11 12 13 14 15 17 18 20	363 495 *115 *283 295 107 187 427 5	143 238 76 147 161 49 73 164 3	46; 62; 55; 41; 28; 25;	46 61 53 41 26 25	1 2	13 69 19 8 44 137	12 30 11 8 37 130	1 39 8 7 7		130 238 26 16 87	3			127 213 61 118 142 48 72 161	46 52	2.8 3.1 3.1 3.0 3.3 3.5 3.5	51 109 26 36 61 6 23 72	42 34 4 13 12 4 11 33
18 2 3 4 5 8 9	*9359 480 407 619 378 *417 676 **672 **370	3351 164 157 207 129 176 224 177 126 259	1773 148 47 174 92 119 220 1	1668 148 471 174 90 78 204 1	105  2 41 16	1329 16 110 33 30 56 3 117 126	1126 16 110 33 17 31 2 117 67	203 13 25 1	•••	249  7 1 159	.20    2		3.2	3252 160 154 203 117 173 217 169 114 251	41 40 38 28 33 36 32	3.6 3.2 3.2 3.1 2.9	896 6 35 69 10 79 12 26 39	60 37 19 73
12 13 14 15 16 17 20 21 22	640 128 *353 329 391 569 492 238 512 637 **256	181 216	138 69 22 12 177 125 14	12 154 125 12	2 1 17 23 2	177 7 4 70 121 79 22 2 141 215	3 48 71 75 5 2 140 213	1 22 50 4 17	0 0 0 0 0 0 0 0 0 0 0 0 0 0 0 0 0 0 0 0	14 2 1 2 136	2			233 53 142 138 141 224 195 120 181 215	30 39 38 33 34 33 41 40 37	3.0 3.3 3.1 3.0 3.9 3.7	43 27 84 102 2 45 105	41 31 22 41
		l			•••		_			ŀ	Ì							
20	7734 7734				4	3	3	***	• • • • • • • • • • • • • • • • • • • •	•••	35 35		4.0	1816				
21 2 3 4 14 19 27	147 7 2 11 4 8	171	2		2	172	17	155			1	footnote 1 of Table 1		147	52	1.0	22	10
22 1 2 3 7 8 10 11	*1550 1483 630 *800 600 570 630	50 50 62 62 63 62 64 7 27 27 27 27 27 27 27 27 21 21 21 21 21	217 3 504 8 143 3 8 266 6 198 6 22' 8 11	7 216 4 480 3 137 9 187 171 7 204	1 24 6 82 27 23	46 9 34 19	138 101 24 9 18	11 9 22 ••• 16 19 35		137	17 10 2		3.8	270 251 270 216 229	9 47 9 37 3 36 9 34 44 9 51	3.5 3.0 3.0 3.0 3.0 3.0 3.0 3.0 3.0 3.0	8 82 70 11 1 1 1 1 1 1 1 1 1 1 1 1 1 1 1 1 1	115 133 1 53 1 53 1 53 1 53 1 53 1 54 1 39
13 14 15 16 17 18	13 40 56 58	9 3 9 12 7 16 0 14 3 12	8 9 9 2 3	6 5	1		3			129 169 136				128 168 142 123	3 29 8 36 2 37 3 36	3.4 2.9 3.3 7 3.6	1 1 4 2 2 2 2 2	1 13 1 38 4 54 3 56 7 37
24 2 3	. 332	0 75	9 75	9 755	5 4			•••		•	۰ ۱	<b>&gt;</b>	4.0	. 750	5 59	4.5	16:	2 270
25							2 2				56		3.9					
26 2 3 4 5 6 8 9	*156 *156 *131 *184 *136 *136 *136	11 46 50 58 15 47 16 61 58 53 56 69 57 43	56 34 58 58 79 47 18 10 53 24 55 16 97 20	6 33 2 46 9 45 9 10	5 10 8 11 1 28 9 ••• 3 8 9 8	120 300 300 300 300 300 300 300 300 300 3	112 5 255 1 200 8 31 0 437 7 305	2 48 5 48 7 9 1 8 1 29		1 20	24 5 1 5 8 1		4.0 4.0 3.8 4.5 4.5 4.5	576 576 600 516 556 656 656 656 656 656 656 656 656	4 4 4 4 4 4 4 4 4 4 4 4 4 4 4 4 4 4 4	3.0 3.6 3.3 3.1 3.1 3.1 3.1 3.1 3.1 3.1 3.1 3.1	7 1: 8 1: 8 3: 6 3: 9 1: 5 5:	5 98 108 2 76 4 116 4 82 7 4 160 2 9
12. 13.				92 9 1 63		30 2 14	2 29	5	7	. 12	1	5	5.:	3 48	4 4	9 3.	9 4	0 11

## Table 2.—CHARACTERISTICS OF HOUSING UNITS, BY BLOCKS: 1960—Con.

					All hou	ing units	by condi	tion and	plumbing				<del></del>	Occ	cupied hou	using unit	s		<del></del>
Block	5 -		-		Sound	7		Deter	iorating			Ov	vner occup	ied .	Re	nter occuj	pied		10.1
withir census tracts	popu	- ]	tal	Total	With all plumb- ing facil- ities	Lack- ing some or all facil- ities	Total	With all plumb- ing facil- ities	some	king or all lities No flush toilet	Dilap- idated	Total	Average value (dollars)	Average number of rooms	Total	Average con- tract rent (dollars)	Average number of rooms	Occupied by non- white	or more per- sons per room
27 3 5 8	*10 *4)	26 17 1	256 36 89 31	116 7 100 9	15	82 82	140 29 89 22	56 12 36 8	83 17 52 14	1	•••	2		:::	246 36 180 30	33 34 32 38	3.1 3.6 3.0 3.1	43 8 32 3	31 6 20 5
28 2 5 6 7 8 9 11	77 119 16 119 209 30	74 3 99 4 166 1 12 4 66 8 7 1 8 4	28 54 78 61 4 31 52 05 25	915 121 19 ••• 94 193 42 424 22	817 115 10 ••• 94 171 30 375 22	69	1425 233 459 23 114 400 62 1	1273 223 421 23 *** 98 350 33 1	150 10 37 16 50 28	1	888  38  223 259 1	40 22 22 3 12 5 11		4.0 3.2 4.0 3.8	3119 343 457 58 420 820 102 416 500	42 43 44 37 47 40 35 41 38	3.3 3.4 3.8 3.2 3.0 3.7 3.7 3.3	204 15 22 1 24 68 20 32	632 46 100 13 *** 97 182 20 87 86
29 1 2 3 4 7 9 10 11	8 58 *455 108 144 **103 **88 **110 **44 **150 **44 **150 **45 **168 **16	9 2 2 9 2 2 9 3 3 3 3 3 3 3 3 3 3 3 3 3	33 13 38 18 48 8 8 95 14	1313 16 185 242 48 6 258 328 •••	973 16 157 238 46 6 214 209	28 4 2 44 119	342 33 135 52 27 2 2	186 33 82 33 12  2	150 53 19 15 	6	365 62 1 49  37 1 13	58 1 1 27 5 2  7 10	·	3.5 3.4 3.4 3.4	1920 32 206 209 311 45 8 282 320 13	42 44 38 38 37 47 43 65 44 37	3.2 4.0 3.3 3.4 3.5 4.0 3.4 2.9 3.1	1345 22 179 177 150 15 3 175 290 13	479 2 41 53 118 9 2 79 77 4
30 2 3 4 7 8 9	*10467 1208 265 *1121 959 *266 *630 *406	448 65 12 47 37 12 23 15	55 66 22 32 70	2565 312 126 385 308 38 13 73	2454 312 126 357 279 29 10 73 160	109 111 28 29 9	1522 343 84 64 13 47	1255 306 42 11 7 2 46	267 37 42 53 6 2	6	395 3 72 215 37	37 37 34 6 4		4.0	4117 580 122 433 363 122 227	30 29 43 54 43 40 44 37 41 46	3.6 2.7 3.0 3.0 3.5 3.5 3.0 2.9 3.1	459 30 10 38 22 5 19	789 62 8 58 72 19 69
12 13 14 15 16 17	695 1124 *848 520 600 *546 398		8 3 6 8 2 2	250 328 168 143 81 30 2 148	250 327 152 121 81 30 1	16 22	10 219 163 117 182 238 28	8 183 117 90 182 223 28	2 36 46 27		66	2 1 1 1 5 2 6	See footnote 1 of Table	4.4	47 251 310 444 295 186 201 228 154	37 42 45 35 44 58 47 28 35	3.4 3.3 2.7 3.0 3.3 3.1 3.7 3.2 3.3	4 37 39 78 63 18 13 62 2	22 53 66 103 69 43 39 33
14 16	**11 3 **8	•••	i				• • •	•••	•••	•••	***		ry.						•••
2 3 4 5 6 7 8 9 10	*10051 1434 *1263 1061 1026 1425 675 654 1264 *744	4641 720 528 448 463 661 400 344 569 305		853 3 12 19 238 536 74 1 468 299	1765 3 11 19 229 475 74 1 452 298	88	2666 717 516 429 224 115 312 343 6	2080 498 428 400 175 103 202 266 2	585 218 88 29 49 12 110 77 2	1	122	61 14 5 6 8 7 1		3.7 3.4 4.6 3.7 4.0 4.7  3.3 3.3	4374 690 513 436 428 638 320 297 557 295	45 42 39 49 52 36 32 46 51	3.29 3.6 3.6 3.0 3.0 3.1 3.5 3.5 3.5	104 8 24 9 19 5 5 15 7	524 79 44 44 69 32 37 56
1 20 21 22	*55, 2 18 **5	28 1 9		23 4 18	22	1	5	5		•••		•••			28 ••• 9	62	3.8 4.1 3.8		2  1 
1	*10359 *1392 429 *1472 1678 1633 *404 895 1317 1139	4353 552 208 630 657 681 160 440 506	1	215 552 21 66 76 65 13 26 15	1163 529 21 64 172 64 13 25 15 260	52 23 4 1	161 557 407 527 147 414 383 210	2306 149 449 290 476 118 337 339 148	500 12 108 117 51 29 77 44 62		332 26 7 74 89  108 28	65 7 11 10 3 2 8 13		4.0 4.4 3.6 3.8  2.6 4.9	4106 525 203 590 619 631 156 416 488 478	40 36 37 38 37 41 43 52	3.3 3.4 2.8 3.4 3.3 3.3 3.6 3.6 3.6	168 16 7 35 13 38 3 22 21	664 94 27 86 119 118 21 53
1	**9502 *1193 **1069	2736 463 134		06 2 7	739 1 3	67 1 4	1567 180 116	1186 159 30	381 21 86		363 281	43 1 2		3.5	2599 458 121	42 39 41 47	3.2 3.2 3.2	218 23 8	57 624 88 27

## Table 2.—CHARACTERISTICS OF HOUSING UNITS, BY BLOCKS: 1960—Con.

				All housir	ng units	by condi	tion and p	lumbing			Ī —		Occi	pied hou	sing units			
				Sound			Deteri	orating			Ov	vner occupi			ter occup			Γ
Blocks within census tracts	Total popu- lation	Total	Total	With all plumbing facilities	Lack- ing some or all facil- ities	Total	With all plumb- ing facil- ities	Lacl some facil With flush toilet	or all	Dilap- idated	Total	Average value (dollars)	Average number of rooms	Total	Average con- tract rent (dollars)	Average number of rooms	Occu- pied by non- white	1.01 or more per- sons per room
3 4 5 6 7 8 10 11 12	**602 1115 387 **306 **176 **1106 1665 696 331 856	81 472 127 70 65 133 503 222 113 353	79 349 2 34 6 122 53 113	42 330 2 31 3 122 53 113	37 19 3	2 123 124 34 65 118 381 165	2 123 124 12 49 113 300 143	22 16 5 81 22	•••	1 2 9 4 55	1 19 3 3  7 1 1 1		3.6	72 429 124 68 49 133 489 221 112 323	48 46 49 30 22 28 36 34 39	2.0 3.4 3.8 3.1 2.3 3.2 3.2 3.9 3.7 2.9	10 22 5 8 13 64 14 5	11 64 31 11 12 33 176 56 26
1	*12062 **1256 535 *1190 1196 1110 244 1211 *1440 820 799 902 1359	5332 456 266 544 523 493 113 497 679 361 388 396	1600 166 3 48 455 37 2 573 315 19 100 80	1656 165 3 2 44 453 33 2 473 314 18 69 80	144 1  4 2 4 100 1	3027 189 241 542 434 38 76 456 105 41 331 75 499	2451 127 197 338 398 50 402 90 33 310 75 431	571 61 44 203 36 38 26 51 15 8	5 1 3	505 101 22 41  39 1 5 38 221	98 9 4 45 7 15 8 16 26		3.7 4.9 4.0 3.9 4.0 2.1 3.6	5123 439 250 535 502 472 112 489 659 345	47 47 47 38 59 54 43 45 45 45	3-3 3-5 3-4 3-4 3-6 3-6 3-6 3-6 3-6 3-6 3-6 3-6 3-6 3-6	366 17 22 .8 11 26 6 77 68 8 8	58 44 2. 5. 66 6. 5. 7. 3. 5. 8.
100. 8 19 20 26 32	141 6 25 19 16 17 28 30	55 2 13 8 8 10 6 8	55 13 8 10 6 8	44 10 8 . B 10 6	3	4 0 0 0 0 0 0 0 0 0 0 0 0 0 0 0 0 0	•••		*** *** *** *** ***		2			51 13 8 8 10 4	41 37 33 76 38	4-1 4-6 4-0 5-0 4-0	.2	*** *** ***
40 2 3 4 5 6 7 8	*10878 **934 1037 *1470 **1677 381 **1015 674 1775	4846 299 417 745 579 160 481 345 804 516	1657 174 72 99 11 158 273 103 309 42	1335 172 72 90 10 154 247 100 309	322 2 9 1 4 26	2443 115 250 482 471 2 142 199 351 347	1693 115 201 187 430 2 19 112 298 263	743 47 295 41 123 83 52	7 2  4 1	746 10 95 164 97 66 43 144 127	59 5 5 7 2 1 3 4 5 12	te. 1 of Table 1.	4.4 3.8 3.2 4.7  3.8 3.9	4588 292 370 723 562 155 461 325 793 470	52 46 56 52 42 59 54 57 40	99542428 2552542 2552542 2552 2552 2552 25	303 10 66 97 6 4 14 20 35 20	67/ 3/ 9/ 12/ 12/ 13/ 4/ 10/ 5/
10	389. *464	131 369	71 345	70 69	1 276	60 24	60 6	18	•••		6 9	footnote 1	6•8 4•3	125 312	61 52	4.7 1.6	6 25	10
41 2 3 4 5 6 7	*8993 **389 #67 159 *321 318 395 #56 **308	3033 126 172 47 132 114 129 163 64	784 1 3 3 10 1 1	10	6	855 2 2 43 81 91 3 162	751 .2 .33 72 69 162	104 2 10 9 22 3		1394 123 167 1 41 22 126	43 2 2 2 · · · · · · · · · · · · · · · ·	Ω Eees	4.2  3.0	2878 124 166 45 131 110 128 156 60 279	35 36 35 43 39 29 38 30	5.59.266.4 5.59.266.4 5.59.25 5.59.25 5.69.25	651 15 15 2 4 3 1 44 15 52	663 29 36 11 21 22 30 22 15
11 12 14 15 16 17 18 20	734 347 47 343 792 712 **4693 **473 59	287 279 125 110 23 219	235 19	234 19	1	2 54 52 97 58 59	2 51 38 68 53 52	14 29 5 7	*** *** *** *** ***	45 48 26 113 163 67 51 23	31 22 2 2 2 2		***	241 107 26 108 273 263 121 107 22 205	33 45 26 43 35 32 28 30 25 38	3.4 4.0 3.4 3.5 3.4 3.0 3.1 3.2	14 .2 15 66 109 47 89 17	75 21 34 63 50 28 33 10
23	470 99				•••		•••	***	•••	180 39	3			168 38	34 36	3.4	39 5	35 9
42 1 2 3 4 5	4+242 189 421	41 95 91 252	8 7 183	4 7 183	•••	147 6 23 33 67 18	111 3 10 20 67 11	35 3 12 13	1	215 35 64 51 2 63	6 3 3		3.8	551 40 89 87 243 92	76 43 41 41 112 54	2.5 2.0 1.8 2.4 2.8 2.7	31 2 24 2 3	58 2 21 16 8 11
43 2 3 5 10 11	**1220 *1041 575 *93 45 *726	214 331 208 30 18 284	16 61 66 2	11 61 66 2			3 17	86 83 2 1	444 444 444 444 444 444 444	553 25 18 179 40	28 1 13 4 2		4-1 3-8	1647 211 312 195 28 17 266 285	39 37 44 41 32 45 39 37	3.5 3.8 3.5 3.2 3.7 4.8 3.3 3.5	57 2 19 2 1 4	388 43 74 49 6 2 58

#### Table 2.—CHARACTERISTICS OF HOUSING UNITS, BY BLOCKS: 1960—Con.

				All housi	ng units	by condit	ion and p	lumbing					Occi	ipied hou	sing units			
				Sound			Deteri	orating			Ow	mer occupi	ed	Ren	ter occup	ied		
Blocks within census tracts	Total popu- lation	Total	Total	With all plumb- ing	Lack- ing some or all	Total	With all plumb- ing	Laci some facil	or all ities	Dilap- idated	Total	Average value	Average	Total	Average con- tract	Aver- age num- ber	Occu- picd by non-	1.01 or more per- sons
				facil- ities	facil- ities		facil- ities	With flush toilet	No flush toilet			(dollars)	of rooms		rent (dollars)	of rooms	white	per
13 14	*995 **258	348	•••	•••	•••	57 • • •	57	•••	•••	291	1		•••	333	35 •••	3.4	14	92
44 3	*22405 *22405	8734 8734	8730 8730	8724 8724	6 6	4 4	4	***	***	•••	94 94		3.6 3.6	8608 8608	101 101	3.5 3.5	29 29	616 616
45 3 6	224 104 120	83 32 51	82 32 50	78 32 46	4 4	1	1 ••• 1	•••	•••	:::	5 1 4		3.0	77 31 46	30 42 21	3+1 3+2 3+1	***	19 10 9
47 2 3 5 6 7	*1959 7 364 898 68 161 166 181 55	853 6 157 329 27 67 64 63 48 8	756 6 153 290 26 63 63 58 28	564 6 111 238 22 45 59 42 16	192 42 52 4 18 4 16	18 7 13 5	11 2  1 3	.7	000 000 000 000 000	79 4 32 1 4 ••• 2 15	18 1 1 8 		5.1	696 3 141 313 26 64 62 58 22	38 40 34 31 44 37 37	3.4 3.3 3.4 3.2 3.9 3.8 3.0	2 .2 1	134 29 63 4 12 6
10 12 13 14 15 16 17	7 2 2 1 **43	12 16 5 1 9 16 13 7	12 16 2  12 9 6	2 12 9	12 16	1	1		*** *** *** *** ***	3 9 3 4 1	2			4	•••	100	4 4 4 4 4 4 4 4 4 4 4 4 4 4 4 4 4 4 4 4	1
48 2 3 4 5 8 9	*6862 *954 948 **830 **964 201 **135 **152 *339 *637	3574 482 527 628 366 87 42 168 348	1794 418 403 295 102 15 2 168 298	1468 391 335 70 102 15 2	326 27 68 225	1652 37 124 292 204 72 40	788 8 57 43 147 72 40	857 29 66 249 57	1	128 27 41 60	82 31 7 10 16 3 1	1 of Table 1.	6.1 5.5 4.9 6.5 7.5	3373 440 511 596 338 80 41 	72 66 107 54 74 42 42 42 99	2.6 2.9 2.8 1.3 3.5 4.1 5.0	155 7 15 40 5	282 38 35 50 19 6 2
11 12	*833 869	432 494	40 53	38 49	2 4	392 441	192 220	194 221	6	•••	1 5	footnote	6.0	414 456	54 52	2.6 2.5	50 18	64 48
49 5 6 7 8 9 10	*3787 30 429 *661 745 *496 924 430 72	1617 9 186 288 326 194 392 194 28	906 9 136 288 270 46 117 13 27	693 9 116 177 196 46 113 9	213 20 111 74 4	438 50 40 107 68 172	283 30 27 61 59 105	154 20 13 46 9	1	273 16 41 207 9	30  4 8 7 4 7	See fo	3.9 2.9 4.0	1539 9 178 271 318 188 370 177 28	41 52 38 39 42 51 41 36	3.3 3.6 3.3 3.2 3.4 3.7 3.1 3.3	3 1 6	218 22 23 46 31 18 67 26
50	*3658 368 **119 660 756 *541 68 73 187 245	2807 196 44 557 455 367 47 95 117	2233 180 44 557 455 228 21 45 43	1933 179 44 440 454 224 20 45 43	300 1 117 1 4 1	547 16  139 26 49 48 116	232 1  36 24 16 7	315 15 103 2 33 41 46	*** *** *** *** ***	27	135 37 1 12 26 27 1		4.5 4.6 2.9 6.7 5.0	2257 146 43 542 408 335 45 55 111		3.3 1.7 2.7 2.3 2.9 1.7	3 2 5	15 4 20
11 12 13 15	226 113 242 60	155 93 465 49	12 88 462 47	11 59 333 30	1 29 129 17	143 5 3 2	70 5 1 2	73 .2	•••	•••	1 26		3.0	133 81 171 43	69 68	1.6	3	9
51 2 3 5 6 7 10 11 12	*1787 126 234 11 630 107 277 40 **107	806 48 119 4 280 59 160 19	662 10 73 280 59 144 8 3	633 10 73 280 59 123 2	29	129 38 46  16 11 7	14	39 12 6  1 11 7	1	15	49 3 8 16		5.6 5.4 5.7 6.0	727 44 104 264 58 135 18	58 73 87 117 71 43	3.4 3.1 3.3 2.5 2.7 3.4 2.8	5	7 13 29 5 10
13 14 15	65 127 43	29 51 18	11 51 18	11 51 18	•••	7	6	1		11	4 5		4.6	21 51 12	48	3.3	•••	6

#### Table 2.—CHARACTERISTICS OF HOUSING UNITS, BY BLOCKS: 1960—Con.

vittin   census   tracts   la	*203 **17 10 8 11 27 96 337 1722 26 337 1722 26 337 1723 21 349 57	Total  121 20 1 1 8 6 6 8 16 61 149 74 12 12 12 17 34	Total  121 20 8 6 8 16 61	Sound  With all plumbing facilities  113 17	Lacking some or all facilities	Total	Deterion With all plumbing facilities	Lack some of facili  With flush toilet	or all	Dilap- idated	Ow Total	Average value (dollars)	Average number of rooms	Total 115 17	Average contract rent (dollars)	Average number of rooms	Occu- pied by non- white	
within census tracts  12 1 5 7 8 10 11 12 53 10 11 12 54 11 12	*203 **17 10 0 8 11 27 96 337 172 26 337 49 57	121 20 1 1 8 6 6 8 16 61 149 74 12 17 34	121 20  8 6 16 61 19 8 1	all plumbing facilities  1.13 1.7 4 8 16 61 16 7	ing some or all facilities	• ù • • • • • • • • • • • • • • • • • •	all plumb- ing facil- ities	with flush toilet	or all ties No flush toilet	idated	6	value	age num- ber of rooms	115 17	con- tract rent (dollars)	age num- ber of rooms	pied by non- white	pe soi px roc
1 5 7 8 10 11 12 53 6 10 11 12	33 **17 10 8 11 27 96 337 172 26 33 49 57 **773 21 34 1	20 1 8 6 6 16 149 742 12 17 34 422	20 8 6 8 16 61	113 17 7 4 8 16 61	8 3 1 2 3		ities	flush toilet	flush toilet	• • •	3	(30,141.0)	3.7	17	(dollars) 92 95	2 · 6	3 .2	TOC
1 5 7 8 10 11 12 53 6 10 11 12	33 **17 10 8 11 27 96 337 172 26 33 49 57 **773 21 34 1	20 1 8 6 6 16 149 742 12 17 34 422	20 8 6 8 16 61	17  7 4 8 16 61	1 2		•••	***	•••	• • •	3			17	95	2.9	. 2	
53 53 10 11 12 5 6 10 11 12	10 8 11 27 96 337 172 26 33 49 57 *773 21 34	149 74 12 12 17 34	8 6 8 16 61 19 8 1	7 4 8 16 61	1 2	•••	:::				1		• • • •	• • •	***			
10 11 12 3 5 6 10 11 12	337 172 26 337 172 26 33 49 57 *773 21 34	149 74 12 12 17 34	8 16 61 19 8 1	16 61 16 7	3	• • •			• • •	***	• • • •			8	69	2.0		
12 5 6 10 11 12	96 337 172 26 33 49 57 *773 21 34	149 74 12 12 17 34	61 19 8, 1 3	16 7	3			* * *	• • • •		1			. 7	84 73	2.6	,,	
5 6 10 11 12	172 26 33 49 57 *773 21 34	74 12 12 17 34 422	8 1 3	7 ••• 3			:;:	•••	•••	:::	2		:::	16 59	98 98	2.5		
10 11 12 4 2 3	*773 21 34	12 17 34 422	1			111 62	80 55	31 7	•••	19 4	5		4.4	132 70	33 32	3•1 3•0	1	
12	*773 21 34	34 422			•••	7 9 16	3 8	. 7 6	• • •		2			9 10 15	19 35 35	3.7 2.9 2.5		
2	21 34 1			6		17	14	3	•••	ii	1			28		3.6		
3		15	408 13 14	337 13 10	71	14	1	13		•••	10		7.1	407 13 15				·Ì
4		3	:::		•••				***				:::					:
5 6 7	248 **380 83	174 163 53	163	97 160 53	64 3	13		12	• • • •	:::	6 2 2		8.7	163 161 51	67 133 91	1.8 3.1 2.9	. 4	H
	**3605 **147	1815 46		1382 16	136	102 30	100 30	2	•••	195	13		2.5	1550 44				
5	1866	1290 207	1289 200	1289	127	7	1 6	i	***		12		2.5	1035 207	215	2.7	12	2
7	2 2	2				:::	:::	•			:::			•••	***			•[
12	**258 84 **397	36 32			4	11	11	1		21 16				33 30			2	2
15	*469 **158	160	2	2	•••	34	34	•••	•••	154	•••			158 39	44	3,1	11	١
56	1169	1049	999	791	208	50	5	45			14	Table 1.	1.4	1005	89	1.3	13	
2	54 543 303	513	513	444			•••			:::	9	ą.	1.0	504 504	94	1.0	) 4	4
10	108 153	76	76	76	•••			45		• • • • • • • • • • • • • • • • • • • •	2		•••	253 72 121	96	2.9		• [
12	8		7	7	•••	•••	•••	•••			•••	footr	•••	7				
1	162 6	. 1	•••		•••	54	• • • •		• • • • • • • • • • • • • • • • • • • •	9	1	8	***	98	97	•••	• • • •	•
8	122 33	82	41	41		41				9				76 17	105	2.4	5. (۱	3
58	521 102	2   80	ວ∥ 37				:∬ 9	1) 3					1.9	390 78				
3 6 7	42 65 183	5 44	↓ 37	37	• • •	6	1	. 5		1	"i	i	:::	20 42	. 85	2.5	5	6
9	67 45	7 74	1 73	14	59	) 1		1	•••			Į.		149 59 34	62	1.2	2 9	9
11	17	7 12	•	6										8				i
1	*5030 *1096 701	62:	3 584 9 419	562 415	2 22	2 34	34	:::		.  :	46	,	4.2 4.2 5.1	554 388	170	3.1		4
3 4 5	609 948 410	8 50	8 508	507	7] :	1	• • • • •		•••		E	-	4.0		200	3.0	) :	1
6	412	2 26	9 26	269	•••	• • • •		•••	•••		1	. [			138	2.7	7	•1
8 12	177 116	7 10	8 10	102	≥  a	2 4	<b>∔</b>	4	• • •		•••	4		104	182	3.4	4   •••	•
13	232	2 15	6 15	6 156	5	• • • • • • • • • • • • • • • • • • • •	•	1		1	ì	1			1	1	1	1
1	5784 5784						L I						3.6 3.6					5
2.,.		1	1	•				•	• ) • • •		1		3.6					
3 4 5	12: 7: 26:	4 4	2 9 8 4 7 12	6 4	6	• ) :		2			:\ '':	3		85 42	143	3 2.2	2	i
7 8 9	44	10 2	1	5	5	• 1		1 2		•  :	• • •	•1	2.9	20	7(	D  3∙6	6 1	6 2 7

#### Table 2.—CHARACTERISTICS OF HOUSING UNITS, BY BLOCKS: 1960—Con.

<del>5=</del>	<del></del> 1			All housir	or units	by condi-	ion and -	lumbin-			·		Occ	unied have	sing units	-		
			1	Sound	ig units	by condit		orating		·	Ov	ner occupi			ter occup			
Blocks within census tracts	Total popu- lation	Total	Total	With all plumb- ing	Lack- ing some or all	Total	With all plumb- ing	Lacl some facil	or all ities	Dilap- idated	Total	Average value	Aver- age num- ber	Total	Average con- tract	Aver- age num- ber	Occu- pied by non-	1.01 or more per- sons
				facil- ities	facil- ities		facil- ities	With flush toilet	No flush toilet			(dollars)	of rooms		rent (dollars)	of rooms	white	per room
10	*626 753	353 452	343 451	327 447	16 4	10 1	.7 1	.3	•••	•••	2 5		4.2	340 442	141 166	2.9 2.9	3	13 15
1	**1953 **1348 **605	13 9 4	13 9	13 9	•••	• • •	•••	•••	•••	•••	1	·	•••	12	111	3.7	•••	•••
63 2 4 5 6 7	*6762 *6762 **1014 *944 *1606 *1262 *850 414	4112 451 604 505 1037 756 477 282	3900 445 550 505 1009 637 477 277	3699 442 407 504 988 634 474 250	201 3, 143 1 21 3, 3, 27	210 4 54  28 119	164 .2 54  17 86	46 2  11 33		2 2	174 8 15 97 34 11 3		5.2 5.5 5.8 5.7 4.4 4.6	3744 385 565 390 961 726 448 269	153 163 112 142 168 117 260 101	80536931 232300030	39 6 8 2 4 9 1 9	129 5 14 10 31 33 9 27
64 2 3 4 5 6 7 8	*5687 *758 273 *874 179 *843 *658 622 **227	2723 352 154 478 89 411 310 296 67	1816 302 149 381 68 352 134 100 13	1784 288 147 379 68 340 133 100 13	32 14 2 2 12	638 50 50 14 59 135 62 54 39	582 39 4 60 14 52 133 61 54	52 10  7 2	1	269 37 7 41 134	33 5 1 8 1 4 1 3		4.7 4.8 3.8	2579 327 146 464 78 397 290 285 67	79 44 53 10a 51 76 65 61 39 87	3.4 2.9 3.0 2.9 3.2 3.3 3.8 2.9	30 3 4 1 2 5 5	205 45 10 14 12 28 18 28 14 11
10	**854 <sup>1</sup>	420	216	215	1	160	126	32	2	44	9		4.9	386	120	2.8	4	25
65 2 3 4 5 7 8 10 11	**8367 7 489 *815 350. **271 779. 541 1139	3570 4 253 453 175 23 1 348 264 601	2032 128 453 151 23 128 263 509	1788 127 385 146 23 • 66 223 468	244 68 5 62 40	1252 91 23 23 213	891 59 6 123	361 32 17  90 1	•••	286	95 40 2 1	Table 1.	5.2 6.2 4.0 3.0	207 441 166 23  332 259	73 169 127 85 49 ••• 43 52 66	3.0 3.3 2.6 3.4 3.3  3.4 2.9 2.7		364 5 68 7 7 36 25 65
12 13 14 15 16 17	137 207 641 591 **342 **1606 **449	79 134 335 268 128 316 188	32 133 97 21 27 11 55	32 133 84 21 27 2 50	13	32 1 227 244 101 90 133	32 201 113 96 72 114	26 131 5 18	•••	15 11 3 215	2 1 5 1 19 1 2	footnote 1 of	3.0	263	92 52 49 99	2.9 3.1 3.9 2.9	10 1 2 2	27 32 11
66 2 3 4 5 7 8 9	*10658 *1383 1302 711 **700 866 1244 1266 649 1256	4778 559 555 372 274 376 591 674 332 551	5 57 365 238	1803 377 90 169 50 57 364 214 455	106 12 18  1 24 45	2228 160 446 104 217 371 75 258 83 49	1784 152 358 100 182 315 74 149 38 19	444 88 88 4 35 56 1 1095 45 30		641 10 1599 7 459 51 11 2	51 4 4 1 3 1 7 8 13 11 2		3.7  4.6 3.1 2.8 3.6	631 273 523	35 49 51 40 50 51 67	3,3 3,3 3,1 3,3 3,1 3,1 2,6 2,8 3,0	28 40 42 8 14 23 23 10	85 42 35 65 98 98 59
67 1 2 4 5 6 7 8 9	*7041 919 237 9 3 122 836 672 316 686	3647 473 121 4 75 45 758 389 170 367 244	75 448 348 169 367	2960 443 121  75 448 323 121 361	214 30  25 48 6	470 10, 41 15	307  10 35 1	163	• • •		147 32 1  2 4 19 9 18		4.3 5.4  5.3 4.3 3.6 3.9	432 119  71 450 357 158 340	55 62 95 82 68 47 67	3.0 2.6 2.4 2.7 3.0 3.2 2.7	9 3 1 10 11 7 9	35 17  6 35 18 10 33
11 12 13 16 17 20 21	*570 172 59 *509 590 392 **62 393	243 252 252 238 218	90 36 101 199 155 24	122 75 36 97 198 104 24 193	15 4 1 51	142 50 83	111 21 11	31 29 72		3	16		4.0	212 236 180 21	59 79 51 75 75 47 114	2.8 2.6 3.3 3.1 3.2 3.3	1 1 2	7 2 16 38 18 1
1 2 3 4	*4690 485 116 168 523 203	3200 357 78 133 294 143	132 288	2058 187 37 70 277 79	749 82 62 11 63	331 88 41 1 6			•••		80 11 2 12 4		5.0 4.5 6.8	334 70 116 278	76 46 80 80	2.0 1.9 1.7	12	19 1 5

#### Table 2.—CHARACTERISTICS OF HOUSING UNITS, BY BLOCKS: 1960—Con.

T	i		<del></del>	All housin	g units l	y condit	ion and pl	umbing		<del></del>			Осси	pied hou	sing units			
D)				Sound			Deterio	orating			Ow	ner occupi	ed	Ren	ter occup	ied		1.01
Blocks within census tracts	Total popu- lation	Total	Total	With all plumbing facilities	Lack- ing some or all facil- ities	Total	With all plumbing facilities	Jack some of facili With flush toilet	or all	Dilap- idated	Total	Average value (dollars)	Average number of rooms	Total	Average con- tract rent (dollars)	Average number of rooms	Occu-, pied by non- white	of more per- sons per room
7 · · · · · · · · · · · · · · · · · · ·	180 424 741 161 16 132 892 *649	163 294 698 104 11 87 491 347	155 236 624 62 62 67 446 347	44 116 325 62 67 445 347	111 120 299	2 58 38 42 9 1 44	42 8 10	2 1 38 1 1 1 34	52	36 19	2 8 3 29 8		6.6	153 278 675 104 11 79 439 338	65 59 81 85 71 76 166	1.4 1.7 1.2 2.7 2.7 2.3 2.9	2 15 24 1  1 2	10 31 13 1 1 6 18 25
1 3 6	**329 36 **144 149	83 14 6 63	33 14 •••	35 14 ••• 19	•••	37 ••• 37	37  37	•••	•••	13 6 7	5		6.0	72 13 6 53	68 24 73	3.8 5.4 5.0 3.3	•••	.7   7
70	*5417 *720 *936 790 745 456 602 *1168	2889 374 518 423 477 257 307 533	460 218 356 206 242	1683 338 356 157 168 153 239 272	461 104 61 188 53 3 52	529 30 29 108 118 50 43	35 26	146 12 27 12 33 15 17 30	0 0	216 6 29 97 3 1 22 58			4.2 2.9 3.4 4.5 6.8 3.7	2746 347 505 410 441 250 288 505	55 62 54 56 64 127	2.5 2.2 2.6 3.0 2.8	5	27 24
71 2 3 4 6 7 8	**6310 **665 **839 **1101 24 252 *465 **465	17 44 152 231 293	247 304 242 8 44 73 103 282	44 70 103	209	399 6 125 36 9 79 128 11	98 36 1 70 122	6		59	105 5 27 11 1 7 9		5.0 5.4 4.3 5.3 5.3 5.3 4.9	16 43 136 207	71 95 134 79 85 84 68	1.7 2.8 2.8 1.7 3.3 2.7 3.8	5 3 1 2	30 12 9 2 2 4 7
10 12 13 14	567 117 103 *899 327	70	76 71 470	76 48 450	23			4	•••	1	2 2 1 14 13	<u> </u>	4.6		96	2.3 2.3 3.2	10	5 6 18
72	729 440 251 351 290 504	356 546 3 17: 3 20: 20: 4 23: 7 50:	348 520 5364 5 175 6 208 8 207 2 135 8 504	235 497 202 172 157 180 134	113 23 162 51 27	2 20 1 67	47	12		33	2	footnote 1 of	4 · 8 4 · 3 8 · 4 · · · · · · · · · · · · · · · · · ·	317 500 343 164 206 193 217 493	7 103 124 5 108 6 60 1 93 7 54	1.9 2.4 1.7 2.7 2.2 2.5 3.2 2.5	25	51 13 16 5 22 10 29
11 12 13 14	36 *28	4 27 9 16	2 270 2 11	163 8	107	9 42	3	16	• • •	1	i	.1	5.4	24	7 69	2.0	5 1	12
73 2 3 4 5 6 7 8	32 67 29 34 46 51 21	4 19 8 31 3 18 5 16 6 24 0 26 4 11	2 17 9 27 6 16 8 9 3 24 8 26	7 17: 3 27: 4 16: 9 9: 3 24: 6 26: 9	3	15 24 20 45	5 9 107 6 76	6 10 23 24 25 25 25 25 25 25 25 25 25 25 25 25 25		22	16 31		4.8 5.1 5.3 4.9 6.3 7.1	17. 27. 17. 16. 22. 25. 11.	7 83 7 71 5 67 2 96 5 73 4 64	3 3 3 5 5 5 5 5 5 5 5 5 5 5 5 5 5 5 5 5	5 16 5 16 5 1	10 16 11 15 14 2 6 18 7
10., 11., 12., 13., 14., 16., 17., 18., 19.,	95 56 23 76 43	57 57 66 29 10 1 18 18 14 12 17 42 18 23 19 33	34 34 3 14 3 14 5 14 5 11 28 32 39 23 36 8	1 34 6 13 1 7 14 6 11 2 30 9 23 6 8 3 26	1	196 3 13 4 0 10	0 15 8 6 2 1 8 3 9 6	7 33 1 17 2 4 6 6 3 0 36		61	4	2 3 3 2 2	3.9 3.9 3.9 4.5 4.5 5.0	53° 27° 18° 12° 5 41° 18° 5 41° 18° 5 7° 7° 7° 7° 7° 7° 7° 7° 7° 7° 7° 7° 7°	9 86 7 5 1 5 0 12 0 7 2 6 5 8	6 2.1 7 3.2 4 2.3 3 3.1 2 2.6 6 3.2 7 2.6	7	1 6 2 8 37 1 6
21 22				2 6 2	2			i  :::				•		_				i '';
74 1 4 5 6 8 9	2 1 4	19 5: 97 10 1 74 1 55 3	56 55 78 6 87 16 50 15 43 33	60 54 50 5 50 10 57 6 50 10 57 32	6 1 6 7 12 8 4 2 1	0	B 1	6	6			2 2 6 6	2.6	53 7 16 14 0 33	9 19: 7 13 0 8 6 8	5 2.5 9 1.6 9 1.6 0 1.3 1.6 3 1.6	5 9 1 1 1 9	29 3 4 30 1 17 5 28

Table 2.—CHARACTERISTICS OF HOUSING UNITS, BY BLOCKS: 1960—Con.

· ·				All housir	ng units	by condit	ion and p	lumbing					Occi	rpied hou	sing units			
	}			Sound			Deterio				0	ner occupi	ed	Ren	ter occup	ied .		1,01
Blocks within census tracts	Total popu- lation	Total	Total	With all plumb- ing facil- ities	Lack- ing some or all facil- ities	Total	With all plumb- ing facil- ities	Lack some facil With flush toilet	or all	Dilap- idated	Total	Average value (dollars)	Average number of rooms	Total	Average con- tract rent (dollars)	Average number of rooms	Occu- pied by non- white	or more per- sons per room
11 12 13	70 518 49 *491	50 504 32 427	35 469 18 426	35 164 18 331	305 95	15 35 14 1	15 18 14 1	17		***	1 2 1 7		1.6	49 457 31 367	80 93 100 104	2.2 1.1 2.6 1.2	2 20 7	33 1 42
1 2 3 4 5 6 8	**2488 **131 489 **271 53 364 276 222 8,	1079 71 264 4 20 155 115 137	773 71 262 155 115 84	764 . 71 . 262 	1	275 2 20 43	234	2	•••	10	43 6 13 1 5 9		4.2 5.2 4.0 4.2 3.8	976 65 238 17 143 105 128	74 80 114 50 43 61 80	3.0 2.7 2.9 4.1 3.4 3.5 2.4	33 5 2 	111 2 9 12 19
10 11 12 13 14 15 16	4 32 93 *329 20 *120 *51 21	3 23 57 101 13 60 38 12	28 9 7 13 12 4	21 9 6 13 12	7	22 29 88 6 34 26	29 76 3 34 26	22 12 .3		13	2 1 1 2 1			21 54 97 7 55 29	59 54 53 112 57 69 46	1.0 2.1 3.3 3.1 3.2 3.1 4.0	15	7 5 28 1 4 2
10 2 3 6 7 10	1553 142 5 527 69 466 31 313	1391 135 4 506 60 383 22 281	1302 135 506 60 374 223	891 125 382 36 237	411 10 124 24 137	89 9 22 58	.22	23	0 0 0 0 0 0 0 0 0 0 0 0 0 0 0 0 0 0		18 1 11 1 5		1.1	1293 127 429 59 378 17 279	90 100 99 75 81 90 87	1.1 1.0  1.1 1.1 2.5	38 .6 17 1 6 1	157 13 52 7 57 4 23
10-a 20-0 49-0 50-0 50-0 80-0 10-a 11-0	*6738 823 *587 19 533 63 431 343 442 95	3964 535 319 19 276 54 285 223 313 55	3101 241 217 7 142 28 276 223 170 55	2950 240 154 7 137 28 272 208 168 55	151 63 5 4 15	860 294 102 12 134 26 9	672 208 63 12 118 15 2	188 86 39 16 11 7		3	124 15 3	1 of Table 1.	4.5 2.7   3.3 3.6 3.8	3703 498 312 15 263 52 280 211 278 50	59 83 63 50 112 76 74	2.5 2.4 2.5	.1 .6	222 18 38 1 30 2 .7 11
12 14 15 17 18 19	430 894 612 250 514 #577 125	264 485 365 155 286 269 61	260 434 303 144 279 261 61	258 433 278 144 262 245 61	2 1 25 17 16	51 62 11 7 5	*** 41 53 7 7 4	4 10 9 4	•••	3	19 5 21 6 14 14	See foot	4.3 6.0 6.0 6.7 5.1 5.1 2.1	240 469 336 135 265 249	100 82 71 78 87	2.6 3.0 3.5 3.3	2 2 1	7 21 25 6 10 13
78, 1, 2, 3, 4, 5, 6, 7, 8, 10	*3293 24 312 336 **116 96 144 228 55	2101 191 228 60 68 92 155 37	1930 11 190 227 59 61 92 154 37	1802 9 168 227 59 60 91 154 37	128 2 22  1	122 1 1 1 7 7	1 3	10	1	***			2.1	1987 10 188 215 56 65 90 149 36	38 78 134 89 72 127 102	2.9 2.4 3.1 2.6 2.8 2.7 2.6	31	2
11 12 15 16 17 18	570 418 *253 2 410 191	352 249 152 2 269 140	309 240 112 ••• 260 131	260	40 62	43 3 4  3	;	1	•••	6 36	3		2.3	336 234 137  252 127	55 73	2.8 3.1 2.8	1	
12 13 14 15 16 18 20 21	**2385, *141, 151, 131, 384, **209, 142, 145, **454, 271,	. 1131 84 93 76 196 205 205	889 83 18 27 130 6 73 47 85 204	72 37 85 192	10	178 1 75 49 2 1 15 34	1 75 49 2 1 15 34			****	1 2		4-1 3-6 3-8 4-6 3-3 2-6 4-8	85 72 173 75 69 77	0 108 0 61 2 81 5 53 7 45 6 66 7 69 6 62	2.6 2.6 2.6 1.6 2.5 2.5 1.6	8 2 4 13 1 5 1 10 5 1 10 10 10 10 10 10 10 10 10 10 10 10 1	2 11 7 31 2 2 5
24 3 3 5	302 #5473 9 348 579	3866 9 282	3789 9 282	3230 7 220	559 2 62	45	18	27	***	.52	87		5.7 2.6	3436	1 111 5 159 70 2 149	3.0 3.1 3.1 2.0	1 23	134

# Table 2.—CHARACTERISTICS OF HOUSING UNITS, BY BLOCKS: 1960—Con.

			I.	All housi	ng units	by condi							Осс	upied hou	sing unit	<del></del>		
Blocks	Total		·	Sound			Deter	iorating			O	vner occup	ied	Rer	nter occup	oied	Γ	Ι-
within census tracts	popu- lation	Total	Total	With all plumb- ing facil- ities	Lack- ing some or all facil- ities	Total	With all plumb- ing facil- ities	some	king or all lities No flush toilet	Dilap- idated	Total	Average value (dollars)	Average number of rooms	Total	Average con- tract rent (dollars)	Average number of rooms	Occu- pied by non- white	f.01 or more per- sons per room
6 7 8 9 10 11 12 13	*135 *707 342 **411 *608 512 **385 804 635	104 477 235 243 479 342 213 520 426	70 477 211 242 479 340 213 514 426	70 452 209 186 478 340 174 486 425	25 2 56 1 39 28	34	3 1 2	27	0 1 0 0 0 0 0 0 0 0 0 0 0 0 0 0 0 0 0 0	21	1 11 5 16 7 10 7 15		6.0 3.2 6.1 3.3 8.7 5.6 5.3	95 441 224 215 403 309 167 483 361	103 202 131 136 186 196 124 150 215	2.2 2.4 2.5 2.4 2.2 2.6 2.7 3.0	1 1 1 2 1 3	2 1
5 5 5 5 6 7	*7634 144 435 1157 1211 *543 2208 **1171 *765	4201 93 224 714 637 311 1137 659 426	2585 93 118 515 464 239 431 622 103	2119 61 66 478 462 191 430 345 86	466 32 52 37 2 48 1 277	1492 95 160 173 72 656 13 323	966 25 75 173 28 579 5	526 70 85 44 77 8 242		124 11 39 50 24	27 10 6 4 3		4.4	3998 89 214 673 629 300 1087 590 416	69 95 73 69 80 76 65 61	2.5 2.0 2.4 2.5 3.0 2.8 2.9 2.1	92 7 16 21 16 1 20 7 4	41 1' 2: 5: 3: 12: 6:
82 4 5 8 9 10 11 12 13	2919 7 2 109 393 689 9 365 348 978	2287 2 38 100 331 618 10 287 254 634	2285 38 99 331 618 10 287 253 634	1989 23 36 304 428 10 287 253 633	296 15 63 27 190		2				18		2.9	1976 2 83 250 542 8 254 229 593	197 104 243 148 93 165 237 235	2.5  1.7 2.8 1.8 1.3 2.8 2.8 2.9	.5	10
1 · · · · · · · · · · · · · · · · · · ·	*4602 1521 *653 31 1115 3 1279	2028 662 206 16 402 1 741	1705 662 38 264 740	1342 563 38 254 486	363 99 10	272 168 16 87	257 168 16 73	15		51 51	25 5 6	Table 1.	4.3 6.0 5.0	1914 632 195 16 376	58 59 50 39 46	2.9 5.1 3.4 3.5 3.7	81 18 41 1	388 121 52 1 85
2 3 5 6	*273 28 22 28 *195	224 81 20 25 98	179 62 20 25 72	163 62 4 25 72	16	45 19 ••• 26	41 15 26	4 4 •••	•••	100	1	footnote 1 of Ta	•••	159 21 18 22 98	92 88 50 67 105	1.7 1.9 1.1 2.4	11	48 1 .3
4 7 8 10	*213 62 68 *63 20	153 88 24 21 20	149 88 24 17 20	41 24 17	108	4 • • • • • • • • • • • • • • • • • • •	4	0 0 0 0 0 0 0 0 0		•••	•••	See Ic		126 62 23 21 20	57 50 56 81 58	2.2 1.0 4.3 4.8 1.0	4	5 3 2
1 2 3 4 5 6 7	*4881 1089 *936 *1260 **196 659 614 120	2685 617 440 765 60 345 388 68	2432 556 404 754 59 201 388 68	2378 545 402 751 50 186 374 68	54 11 2 3 9 15 14	243 61 32 5 1	243 61 32 5 1 144			10	481 193 81 77 37 10 81		5.4 4.3 9.0 5.4 9.0 5.8 2.9	2064 377 354 634 19 312 300 68	198 229 254 165 245 155 226 119	3.3 3.2 3.3 3.3 3.1 3.8 3.0	10 5 1 2	48 11 11 8 4 9
2 3 4 6 7 8	*5955 303 1738 1657 299 103 *1103 636 116	3125 152 871 921 188 51 619 274 49	1875 86 489 597 182 27 263 200 31	1513 81 436 339 174 27 225 200 31	362 5 53 258 8	702 66 220 183 4 24 117 70 18	380 8 118 75 4 21 97 52 5	321 58 101 108  3 20 18	1	548 162 141 2 239 4	26 1 9 4		3.8	2996 148 838 886 176 48 587 266 47	64 65 60 63 90 60 65 64 57	2.6 2.1 2.9 2.2 2.7 3.2 2.5 3.4 2.9	72 1 9 29 1 16 15	400 43 93 154 5 60 28
1 2 3 4 5 6 7	*6228 1037 185 37 **191 *480 517 834 462 1064	4470 787 109 29 80 403 442 692 198 616	4129 725 91 29 80 403 442 692 162 531	4091 725 64 29 80 397 442 692 159	38 27 6	311 62 18 	233 62 7	78		30	65		2.7	4168 680 101 23 78 397 434 634 197	113 142 39 36 136 104 101	2.0 2.3 3.0 2.4 2.8 1.3 1.3	27 8 2	301 75 7 1 2 27 22 32
12 14 15	925 41 435	813 14 279	813 159	813	2	14	14 67	33	• • •	20	2		2.6	586 770 14 247	35 170 107 47	3.1 2.9 1.3 4.7 2.6	3	30 19 67

#### Table 2.—CHARACTERISTICS OF HOUSING UNITS, BY BLOCKS: 1960—Con.

				All housir	ng units	by condit	ion and p	lumbing					Оссі	pied hou	sing units			
				Sound			Deteri	orating			Ow	mer occupi		<u> </u>	iter occup	ied		1.01
Blocks within census tracts	Total popu- lation	Total	Total	With all plumb- ing facil- ities	Lack- ing some or all facil- ities	Total	With all plumb- ing facil- ities	Laci some facil With flush toilet	or all	Dilap- idated	Total	Average value (dollars)	Average number of rooms	Total	Average con- tract rent (dollars)	Average number of rooms	Occupied by non-white	or more per- sons per room
16	20	8	2	2	•••	6	. 6		•••	•••			•••	. 7	52	3.3		. 2
89 2 3 4 5 6 7	*8790 1653 1139 **216 1456 1353 *1036 *958 979	4687 970 722 34 748 768 545 353 547	3011 604 316 34 567 725 544 41 180	1588 304 266 27 322 272 189 41 167	1423 300 50 7 245 453 355	1543 271 396 170 32 1 312 361	601 128 87 54 4 231 97	942 143 309 116 28 1 81 264		133 95 10 11 11	87 12 22 13 16 16 2		4.8 5.3 5.3 4.0 4.0 7.0	4366 877 656 34 717 715 488 343 536	58 57 73 36 58 55 51 45 64	2.3 2.2 2.0 5.3 2.4 2.1 2.1	151 21 24 1 14 18 26 23 24	777 128 126 1 128 126 102 67
90 2 3 4 5 6 7 8 9	*4206 *635 573 174, 361 798 **256 28 355	2771 623 339 367 118 258 647 119 17 256	2318 312 269 366 118 258 600 105 16 255	2236 311 251 332 116 258 576 105 16 255	82 18 34 24	145 13 70 1  38 14	138 13 66 1  35 14	3		308	50 1 24 15 1 1 8 1		8.7 3.9	2501 597 277 324 104 196 597 114 254	123 52 131 90 83 45 155	2.5 2.7 3.5 3.0 2.6 1.9 2.7 2.9 1.7	26 8 1 7 3	154 28 11 17 13 15 17 2 2 48
91 2 3 4 5 6 7 8	*3965 33 42 **1194 86 *222 1135 1066 187	2504 33 17 507 47 145 723 877 155	1956 31 147 15 86 723 841 113	1314 2 138 11 85 534 473 71	642 29 4 1 189 368 42	520 2 17 348 32 44 36 41	189 1 4 125 22 12 13	328 1 13 222 9 32 22 22 29	3  1 1	28 12  15	20 4 2 2 2 11		2.7	2276 28 15 471 46 130 719 725	50 50 62 56 123 84	2.1 1.3 2.4 2.7 3.4 2.7 1.5		42
92 1 2 3 4 7 8 9 10	*2810 607. 31, 687 719 12 563. 17. *171 **3	2071 475 21 426 482 11 506 31 119	1901 441 21 426 453 11 494	1429 271 20 404 439 11 229	472 170 1 22 14 265	170 34 29 12 31 64	70 16 27 4 7	100 18  2  8 24 48			10 3 3 3	footnote 1 of Table 1.	3.2	1908 471 20 345 477 11 482 12 90	96 172 331 153 117 82 55	2.3 1.7 2.1 4.4 2.5 1.3 1.4 2.8 2.4	27	21
93	*9765 *268 1539 1257 345 295 *2803 *1660 1598	6291 287 450 628 655 393 1686 1099	4539 268 398 344 80 393 1685 342 1029	3777 258 358 249 53 389 1683 137 650	762 10 40 95 27 4 2 205 379	1423 19 52 280 570 1 438 63		603 2 51 66 99	•••	329  4 5  319	49 1 4 8 ••• 23 5	Ω	3.5 5.3 2.3 5.0 3.8	5042 81 441 606 154 180 1621 934	40 48 54 52 102 137 54	2.3 3.9 3.7 2.7 3.1 1.9 2.5 1.3	80 21 2 5	19 123 83 12 15 95 298
94 2 3 4 11 13 14	446 56 135 33 148 42 4 26 2	434 42 91 25 88 160 3 23		392 29 64 25 86 160	2	40 13 27	40 13 27	•••			1 2			296 41 89 24 72 42	335 160 143 455 155	2.5 2.8 2.7 5.8 1.1		1
95 2 3 4 5 6 7	*1372 5 45 **306 78 225 218 464 31	565 4 31 93 45 75 92 214	1 24 16 1 73	101	13	278 29 69 49 19	189 5 41 48 95	24 28 1 19	•••	70 1 29 25	1 2		4.2	495 31 89 41 75 89 156	32 42 31 30 38 46	1.7 3.0 3.0 3.6 3.2 2.7	1 2 6 16	2
96 3 4 5 6 7	967 138 161 315 207 137	830 104 128 241 173 109	829 104 128 240 173 109 75	658 85 120 200 165 67 21	171 19 8 40 8 42 54		1			•••	1		0.00	149	64 99 115 135 137	2.4 2.3 1.6 1.4	16	3:
97	*4169 *1697	1826 1096		652 210	582 579			281	2	137 42			5 · 1 3 · 2					

## Table 2.—CHARACTERISTICS OF HOUSING UNITS, BY BLOCKS: 1960—Con.

T		·		All h	ousing	units b	y conditi	on and p	lumbing			T			Occu	pied hou	sing units				
				Sou					orating				Ow	ner occupi	ed	Ren	ter occup	ied		1.0	
Blocks within census tracts	Total popu- lation	Total	Total	plu in fa	all imb- s ng o icil- f	ack- ing ome or all acil- ities	Total	With all plumbing facilities	some	or all lities No flus toile	id h	ilap- ated	Total	Average value (dollars)	Average number of rooms	Total	Average con- tract rent (dollars)	Average num- ber of rooms	Occupied by non whit	pe sor	re r- ns
3 4 5 6	675 44 107 1344 302	215 43 37 324 111	3 1 32	0 9 4	46 30 16 324 26	3	169 13 8	137 11 7	30		2	10	7 2 2		6.7	206 16 35 322 111	53 50 56	4.	5 1 1 15		46 7 96 20
8 2 3 4 6 7 8	*7335 873 *704 *644 879 607 439 753 1014 *851	390 300 560 600 54	50 56 50 56 50 50 56 50 50 50 50 50 50 50 50 50 50 50 50 50	0 1 6 70 6 9	3575 497 229 120 569 341 208 379 498 479	334 3 132 36 1 25 1 110 19 4	599 101 149 102 19 11 28 56 78 26	498 92 128 93 9 28 56 10	2	1	1	262 15 8 94 13 72 19 7 34	207 38 19 16 11 13 4 8 47 10		4.3 3.1 2.8 5.8 5.6 2.1 4.1 6.2	363 279 548 53: 499	99 5 109 6 66 4 129 5 98 116 8 99 1 164 5 86	2. 2. 2. 2. 2. 2. 2. 2. 2. 2. 2. 2. 2. 2	7 5 2 7 1 6 3 0 9	5 3 6 5 4 4 3 4 5 7 4	155 11 19 13 31 4 11 18 18
1 6 7 12 15	10	2 5 7 3 4 4 1 4	2 9 6	34	29	5	267 51 39 46 28 52	10 10 40 20	2	5 1 4 3		14	1 ••• ••• 1		000	26 4 3 4 3 5	8 2 5 3 6 3 2 4 9 3	4 4 4 4 6 4 6 4 6 3 6 4 6 3 6 4 6 3 6 4 6 3 6 4 6 9 3 6 8 6 8 6 8 6 8 6 8 6 8 6 8 6 8 6 8 6	7 5 3	18.	7: 10 10 10 11 11
100 2 3 4 5 8 9 10 12	63 12 28 *58 **20 *36 17 **18	1 39 5 7 8 2: 0 36 7 10 3 2: 4 10 63 1	78 10 26 26 26 26 26 26 26 26 26 26 26 26 26	70 88 78 210 65 27 65 213 06 81 119	1963 388 78 210 327 65 212 104 81 118	7	::	5 3 5 2	2 2 2 5	3		37 3	104	7	4.5 8.6 7.4 3.6	37 7 7 14 14 5 32 8 26 9 7	21 21 9 23 19 23 19 17 10 65 8 9 11 17 12 17 12	0 3 9 3 9 3 5 3 8 7 7 2 2 2	1 6 2 2 2 3	20 .12 .5 .5 .2 .1	1
101 2 3 5 6 7	**	28 2 45 27 77	27	116 24 7 60 23	89  24  59	27	4	3	3	52 11 41	1	14	::	e footnote 1 of	•••		25 44 22 7 60 1	9 1 85 1 86 1	•0	6 2	
102 2 3 5 6 7 8 9	1		93 25 34 39 59 8 27 27 21 22 2 3	455 125 34 39 48 8 27 39 21 22	378 55 34 39 47 8 27 38			27	27					1	4.	1	23 1 30 38 3. 38 3. 55 1 8 5 24 1 39 4 23 19 1	14 04 552 14 11 12 45 99 29	2.2 1.7 1.6 1.4 1.6 1.6 1.6 1.6 1.6 1.6 1.6 1.6 1.6 1.6	.2	•
2 · 5 · 7 ·			327 441 237 624 7	911 362 224 313 7 5	274 67 18	7 29 1 4 5 29	5 3 8 3 1 •	57 26 7 11	7 7 12	518 19 299	•••	::	6	10 1 5 3	3	:0 4	148 116 228 183 5	71 90 54 34	1.5 1.1 2.6 1.2 4.0 3.3	138 87 2 48	1
2 3	* * *	733 520 677 394 142	238 370 515 239 114	1189 364 474 237 114	46	9 6 7	8 30	44 6 36 2	43 5 36 2	1	• • •		5 1	25 33 80 7 5	3 3	.6 .3	321 1 264 2	49 22	2.6 2.7 2.6 2.5 2.2	19 4 .4	
2 3 4 3	**************************************	7395 64 *902 1223 **50 *123 1431 741	4025 23 362 670 16 47 845 448	3885 21 362 666 16 47 750 416	2 36 66 1	16 .	2	2	140 2 4 95 32	•••			1	22 6 56 29 14 41 68 75	9 6 5 10	.5 .0 .8 .1	14 293 516  573	201 334 125 173	3.3 9.3 2.9 3.3  3.5	.4	

## Table 2.—CHARACTERISTICS OF HOUSING UNITS, BY BLOCKS: 1960—Con.

				All hous	ing units	by condi	tion and p	plumbing					Осс	upied hou	sing units			
nı ı				Sound			Deter	iorating	. —	T	Ov	vner occup		<del></del>	iter occup		Γ	<u> </u>
Blocks within census tracts	Total popu- lation	Total	Total	With all plumbing facilities	Lack- ing some or all facil- ities	Total	With all plumbing facilities	some	king or all lities No flush toilet	Dilap- idated	Total	Average value (dollars)	Average number of rooms	·Total	Average con- tract rent (dollars)	Average number of rooms	Occu- pied by non- white	l.01 or more per- sons per room
8 9 10	568 538 1755	307 270 1037	307 270 1030		1	7	***		•••	• • • • • • • • • • • • • • • • • • • •	259 241 33		4.0 4.5 3.1	7 16 938	356 233	3.7 3.9 3.2	•••	16
106-1 1 2 5 6	2970 1697 1129 101 43	1689 1034 582 44 29	1507 924 546 37	1490 922 531 37	17 2 15	43 25 12 6	42 25 11 6	1	•••	139 85 24 1 29	34 11 22 1	·.	3.6 3.3 3.7	1525 916 537 43 29	205 210 216 64 41	3.2 3.1 3.3 3.5 2.9	13 6 6 .1	51 23 23 4 1
108 2 3 4 5 7 8 9	*6923 612 103 465 641 294 656 *1280 225 200 *1031	4424 399 57 279 526 158 392 725 150 141 600 750	3399 226 15 275 433 140 392 564 150 93	3222 226 10 258 431 140 387 528 150 92 84 735	177 5 17 2  5 36  1	755 173 42 4 93 18 160	690 155 42 72 18 151 8	65 18 2 21	•••	270	124 5 1 3 9 1 36 48 4 2		5.6 3.0 3.3 7.4 6.1	3979 380 53 270 393 145 323 657 144 123	109 77 63 66 129 182 141 170 72	2.57 2.85 3.85 3.55 2.55 2.55 2.65 2.65 2.65 2.65 2.65 2	65 21 12 2 3	199 29 2 7 14 9 5 18 3
12	382 *308 38 *235	247 299 35 220	181 299 35	35 16 19	264 19 201	15 47	15 45	2	•••	19	6		1.7	715 232 281 35	113 81 54 96	2.8 1.7 1.0	5 2 48	11 47 8 3
110	35 +4543 **245	2600 168	1948 168	1736	212	572	507	65	•••	80	112		6.1	214 32 2317	47 57	1.0	48	155
2 3 4 5 6 7 8	**129 614 *598 *727 465 566 *751	354 330 347 267 330 404 333	102 330 345 218 308 144 332	167 1 102 330 333 218 289 144 152	12	239 1 49 22 260	228 1 36 16 225	11 13 6 35		66 13	14 6 29 33 20 3	Table 1.	7.3 5.7 3.1 8.8 7.0	112 53 309 317 315 213 308 367 323	189 38 70 155 53 111 124 47	2.7 3.1 3.4 2.9 3.0 3.2 2.7 3.0	4 4 5 1 11 4 15 4	5 4 14 6 43 9 13 41 20
111 2 3 4 5 6 7 8 9	*3975 323 133 **317 398 93 199 577 408 283 742	2132 140 59 128 146 36 90 268 204 110 468 437	1417 80 13 28 28 40 228 59 77 383	908 80 10 22 28 40 165 59 75	509	446 36 21 46 8 50 40 125 33	334 13 10 21 8 50 40 124 23	110 23 11 25 	2	269 24 25 54 146	1	See footnote 1 of		2047 132 57 122 141 34 83 263 187 97	45 39 33 35 36 40 49 35 38 71	2.6 3.5 3.5 3.5 3.8 4.1 3.8 3.2 4.2 2.2	89 8 1 1 7 19 18 2	180 23 5 12 23 2 9 40 19 13
12	*3997 42 **92 **946 536 45 240 757 55	3107 32 37 330 655 430 39 155 785 28	3065 27 37 329 652 416 39 155 785 28	2523 27 36 270 641 400 39 155 331 28	542 542 1 59 11 16 454	2 38 5 1 2 14	29 55 2 6	9		1	475 3 21 132 45 6 55 123		4.3 8.1 5.5 2.7 4.2 4.2 3.8	2226 27 14 155 559 357 37 97 500	198 60 72 229 292 153 91 208 121 73	1.4 2.245927539 2.539	21	100 1 17 17 22 2 4
11 12 13 15	314 326 16 141	240 254 8 114	240 254 8 95	240 253 8 95	1	16	16		•••	3	85 2		3.2	226 128 8 92	144 426 146 115	2.1 2.8 3.0 3.0	.2	10 6
13 1 3 4 8 9	450 26 112 100 30 93 89	401 15 73 97 24 101	390 15 62 97 24 101 91	117 15 30 7 9	273 32 90 15 101 35	11	11	•••	•••	***	•••	•	•••	347 15 73 78 24 78 79	73 103 93 46 89 58	1.3 2.5 1.6 1.3 1.7 1.0	64 3 .8 .52	42 2 6 6 3 15
1 2 3 4 5	*4762 924 381 *404 *242 162 464	3324 736 243 267 139 207 289	3163 730 240 267 139 206 234	2876 486 220 257 139 204 234	287 244 20 10	161 6 3	152 6 3	9		•••	426 22 49 63 19 4		6.6 4.8 6.9 7.2 8.6	2497 700 161 161 99 102 125	266 173 396 237 340 498 185	2.7 1.6 3.3 3.2 3.9 3.3 4.0	11 2 · · · · · · · · · · · · · · · · · ·	67 19 3 4 2 3

#### Table 2.—CHARACTERISTICS OF HOUSING UNITS, BY BLOCKS: 1960—Con.

				All housin	g units l	by condit	ion and pl	umbing					Occu	pied hou	sing units			
B) 1				Sound			Deterio	rating			Ow	ner occupi	ed	Rer	ter occup	ied		1.01
Blocks within census tracts	Total popu- lation	Total	Total	With all plumbing facilities	Lack- ing some or all facil- ities	Total	With all plumbing facilities	Lack some of facili With flush toilet	or all	Dilap- idated	Total	Average value (dollars)	Average number of rooms	Total	Average con- tract rent (dollars)	Average number of rooms	Occu- pied by non- white	or more per- sons per room
7 8 9 10 11 12 13 14	*438 **114 203 232 *374 133 287 334 70	264 50 147 144 242 84 251 209 52	261 50 126 140 201 84 250 200 35	255 50 126 140 201 81 250 200 33	3	3 21 4 41 19	3 21 4 33 1 1 9	8			58 24 26 .4 .4 60 30		7.9 6.7 4.2  2.7 9.6	180 26 114 126 224 79 182 174	151 346 84 359 193 395 411 348 71	2.6 3.8 2.3 4.2 3.4 3.6 2.6 2.6	1 2 2 1 3	8 1 4 2 7 3 5 5 5 5 5 5 5 5 5 6 6 6 6 6 6 6 6 6 6
115 2 3 5 6 10	*1849 126, 251 **129 *130 29 227 220 171 566	896 125 150 19 44 16 124 92 67 259	95 23 18 18 1  10 9	90 23 17 18  8 8	1 2	420 102 131 43  82 58	66 49	177 65 73 14		381 1 16 124	20 2 2 2 2 1 7		4.2   5.1 4.0	751 58 125 16 41 12 113 84 60 242	34 53 28 40 37 32 45	3.8	10	87 8 6 3 7 2 10 14 5
116 3 4 5 6	**5452 **976 *1049 **125 560 1022 1720		198 88 626		20	217 28 28 164 25	28 164	• • • •	•••	209	27 3 3 4 17		3.0	2146 12 429 206 471 1026	82 39 66	5,4 3,3 3,9 3,4	19	
117 1 4 5	*635 568 **63	362	362 62	362	• • • •	***	•••	•••	* * *	•••	***		***	377 348 27	28	2.5	.1	25
118 2 3 5 7 8 9	1511 1030 *950	672 386 562 726 576 9 499	539 366 333 445 576 149	511 354 333 445 576 149	12	979 133 20 228  332 249	57 17 228 332 244	81 76	3	451  1 281  14 99 56	114 66 15 7 16	1 of Table 1.	5.6 5.7 8.6 3.4 3.9 5.3		124 113 128 79 329 67	2.8 3.5 3.6 3.4 4.1 3.2	5 1 5 9 1 4 2	20 23 30 51 3 35 26
119 2 3 4 5 6	241 164 11 85 564 156	7 20° 1 12. 7 656 3 500 9 12° 8 140	7 177 1 81 3 13 6 545 3 456 9 109 8 144	135 49 13 334 317 59 102	42 32 211 139 50 42	111 47 20	16 4 45 5 18				2 2 2 2 2 2 2 2 2 2 2 2 2 2 2 2 2 2 2 2	See 1	2.4	188 113 13 60 478	8 83 8 109 8 169 1 87 8 96 8 80	1.3 1.3 1.3 1.3 1.3 1.4 1.8	3 20 3 6 3 116 46 1 16	109 109 51
120 2 3 5 8 9 10	*17 *17 **34 **34 65 **15 *37	6 11 7 17 5 4 8 2 11 7 30 6 6 5 15	9 115 4 17. 4 6 2: 1 110 3 30 2 6: 7 14	115 173 22 22 110 11 301 22 35 6 146	27	64	4 63 1 1 2 2 2	1			47 45 97 82 1.	7 5 3 7 2 1	7 · 2 7 · 3 7 · 7 7 · 1 7 · 8 6 · 9 5 · 7 9 · 5	20: 44: 8:	2 191 5 316 7 237 2 316 4 7:	3.5 3.5 7 4.5 6 2.6 1 2.6		2
12 13 14	. 25	7 16	1 16	1 148	3 13	•	•   • • • •				10	5 [	9•1 8•9 5•0	120	5 126	5 2.9		
121 2 3 4 5 6	. 167 . 117 . *112 . 42 . 54	0 107 7 56 2 46 9 27 7 32 13 63	7 28 3 42 7 29 7 26 2 20 34 51	8 27 3 37 7 29 9 15 8 20 7 36 2 16	1 17 6 47 6 1 5 114 8 4 151 4 168	7 700 7 120 1 170 1 110 5 111 3 11	392 4 66 92 8 4 30 7 59	308 58 78 4 84 58		89	2:	2 9 7 4	3.5 3.5 2.9 4.4	103 53 45 25 27 59	5 74 2 48 1 5 2 5 7 46 3 5 2 5	2 2 2 2 2 2 2 2 2 2 2 2 2 2 2 2 2 2 2	1 10	7 73 7 66 1 52 5 23 6 15 2 72
122 1 2 3 4 5	*39 5! *5 *1: *3	94 26 58 36 78 3 39 63 2	59 26 50 30 18 31	9 26 0 30 8 29 79 7 23 21	9 0 7 2 9	1					17, 20	9 5 4 8	6.0 8.5 5.1 8.1	21 5 11 8 8 1 6	9 32: 0 37: 1 25: 5 18: 9 17:	2 3.1 5 3.1 4 3.1 5 3.1 6 2.1	3	;

#### Table 2.—CHARACTERISTICS OF HOUSING UNITS, BY BLOCKS: 1960—Con.

<del></del>	Ī			All housin	ng units	by condit	ion and p	lumbing					Occi	noied hou	sing units			
				Sound		<u> </u>		orating			Ov	ner occupi			ter occup	ied .		
Blocks within census tracts	Total popu- lation	Total	Total	With all plumb- ing facil- ities	Lack- ing some or all facil- ities	Total	With all plumb- ing facil- ities	Lac some facil With flush toilet	or all	Dilap- idated	Total	Average value (dollars)	Average number of rooms	Total	Average con- tract rent (dollars)	Average number of rooms	Occu- pied by non- white	1.01 or more per- sons per
7 9 10 11 12.,. 13	*335 **562 458 193 **183 510 372 *321	245 221 255 98 102 374 236 249	245 213 244 98 102 374 236 249	243 213 238 98 102 364 229 237	2 6 10 7	8 11 	8 11		•••		62 37 52 13 21 45 77		5.7 6.8 9.2 8.9 6.2 8.1	120 172 170 79 67 266 138 134	189 309 183 148 173 401 140 151	3.5 3.6 3.4 2.8 2.9 2.8 2.1	1 2 3 1	6 7 9 8 • • • 7 4 6
123 1 2 3 4 5 8	**759 287 5 9 32 212 49 **165	292 129 6 3 20 84 38 12	125  82 38 5	.83  77 1	42 5 37	167 129 6 20 2	79 49 20	88 80 6	***	•••	1 		•••	280 124 3 ••• 18 83 38	43 35 73 50 42 33	3.46 3.60 2.00 4.2 4.5	44 9  1	33 13 ••• 3 9 5
124 2 3 4 6 7	7292 491 1496 1285 492 937 1138 1453	3899 247 798 698 272 544 560 780	3558 23 796 698 201 544 516 780	3297 23 762 698 201 522 512 579	261 34  22 4 201	341 224 .2  71 	312 208 2 71 31	29			59 27 10 4 3		3.3 3.3 2.9 3.7	3707 232 763 677 266 480 536 753	54 47 47 52 124 44 55 48	3.2 3.0 3.1 3.3 3.2 6	48 18 3 5 9	301 27 73 45 11 35 44 66
125 2 3 4 6 7 9	*3302 268 52 214 350 *639 770 *186 142 *681	2896 184 50 188 332 459 733 98 107 745	2321 104 269 363 685 83 107 706	1570 88  4 201 284 501 64 90 338	751 16  68 79 184 19 17 368	558 80 50 184 63 79 48 15	191 41 29 13 20 46 15	355 37 12 170 43 33 35	12 29 1	17	17 3  6 1 2 2 1		2.1	2466 177 43 166 294 448 636 85 105	87 82 82 60 97 99 89 65 73	1.4 1.5 1.2 1.5 1.5 1.2 1.2 1.2	330 26 26 24 27 33 68 25 19	301 26 5 27 31 64 74 9 7 58
126, 2 3 4 5 6 7 8 9	*8890. 794 1073 **1059 1578 678 **613 **603 517 964	4868 486 653 610 841 323 261 215 272 553	4392 399 647 560 716 306 215 207 272 462 608	4253 398 578 558 712 296 203 207 271 461 569	139 1 69 2 4 10 12 ••• 1 1	367 87 .6. 98 17 14 .8	325 86 6 .98 17 8 8			109 50 27	249 5 5 37 74 29 15 1	See footnote 1 of Table 1	5.9 4.6 4.0 7.7 4.4 7.4 4.8 2.4 4.1	4325 448 618 517 234 215 181 265 502	133 98 98 131 167 106 129 155 105	5.1.0 5.1.0	34 2 3 2 5 4 1 3 1 9	149 11 26 4 27 9 11 2 16 31
127 2 3 4 5 6 7	*10640 .276 .708 *1790 *1983 *1327 *1480 *1737	4507 110 282 690 966 463 647 619 730	2202 34 88 93 661 463 395 78 390	1907 34 87 85 649 399 340 76 237	295 1 8 12 64 55 2	2041 76 193 556 259 ••• 252 540 165	1646 66 167 438 243 123 533 76	386 10 26 112 16 128 7 87	6	264 1 41 46  1 175	82 5 14 5 9 4		4.0 4.0 3.6 4.0 2.2	4286 101 259 667 935 452 616 582 674	55 49 48 73 48 44 52 57	299964285 55525525	104 24 31 9	631 13 34 78 167 80 94 88 77
128 · · · · · · · · · · · · · · · · · · ·	*6505 995 **202 471. **361 406 432 424 442 667	3195 504 24 216 130 213 200 209 354 360	3163 496 24 216 130 212 200 209 353 360	3113 496 5 193 128 211 200 209 350 358	50 19 23 2 1	28	27 8	11		24	691 42 67 13 10 51 60 57 85		6.9 4.5 6.6 9.1 6.8	2088 419 24 135 115 203 125 125 155 244	222 274 44 174 111 133 307 203 247 226	3.4.4 1.8 4.4 3.5 7.4.1 3.8	12 .3	60 55 66 7 9 1 1
10 11 12 13 14	*486 *621 *330 406 **262	211 332 145 192 105	197 332 145 192 97	197 332 145 192 97	•••	14	14	•••		• • • • • • • • • • • • • • • • • • •	60 102 73 55 16		9.5 6.2 6.9 6.5 7.4	132 157 58 109 87	235 256 176 198 217	4.4 3.9 4.4 4.4 3.5	1	4 5 5 3 3
129 1 3 4 5	*3062 1094 **161 630 666 511	1138 432 20 253 241 192	319 149 20 79 60 11	269 131 2 67 58 11	50 18 18 12 2	763 283  118 181 181	694 282 116 138 158	68 1 2 43 22	1	56 56	1		•••	1111 424 19 245 236 187	43 42 40 47 40	3,4 3,3 1,3 3,4 3,5 3,8	9	176 68 4 38 41 25
130	*6923 655	3240 303	3215 303	3171 287	44 16	18	15	3	•••	7	1231 103		7•3 7•6	1753 176	303 560	. 3.4 4.1	9	36 1

## Table 2.—CHARACTERISTICS OF HOUSING UNITS, BY BLOCKS: 1960—Con.

				All housi	ng units	by condi	tion and p	lumbing	=				Оссі	ipied hou	sing units	·		
Blocks			ļ	Sound			Deteri	orating			Ov	vner occupi	ed	Ren	ter occup	ied	Γ	Ι
within census tracts	Total popu- lation	Total	Total	With all plumb- ing facil- ities	Lack- ing some or all facil- ities	Total	With all plumb- ing facil- ities	Lac some facil With flush toilet		Dilap- idated	Total	Average value (dollars)	Average number of rooms	Total	Average con- tract rent (dollars)	Average number of rooms	Occu- pied by non- white	1.01 or more per- sons per room
2 3 4 5 6 7 8 9 10	*376 *619 *452 401 *652 582 **430 545 *528 *548	188 358 209 189 359 299 170 247 266 257	188 358 204 170 358 299 170 247 266 257	187 354 197 161 358 299 167 247 266 253	7 9 3	5 12	3 11 1	 2 .1		7	63 34 80 62 181 123 77 95 91		7.2 7.1 7.2 7.3 5.1 9.4 8.1 9.3	99 305 114 124 147 165 77 124 133	225 346 147 143 300 348 149 347 349	3.1 3.6 2.7 2.2 3.0 4.0 4.1 3.8 3.0	.1	3 3 8 3 1 2 4 1
12 13 14	*482 *547 **106	224 133 38	224 133 38	224 133 38	:::	•••	•••	491	***	•••	48 130 5	:	10.0 9.8 2.8	163 1 32	270 159	3,9 2,6	.1	1. 1
131 2 3 5 6 7	*1573 290 *300 137 107 3 121 122 291 202	1081 136 148 114 75 1 75 127 224 181	972 81 139 114 75 42 127 212 181	628 76 135 114 46 42 56 58 100	344 5 4 29 71 154 81	107 53 9  33	78 41 3	29	•••	22	5 3 2		7.6	974 123 146 114 69 70 68 207 176	98 94 129 125 107 76 113 60	2.0 4.1 3.3 1.2 1.1  2.8 1.7 1.4	111 4 2 6 45 ••• 2 43	116 8 3 15 21 1 13 32 23
132 2 3 4 5 6 7 8	8590 2201 1172 841 682 774 769 784 405 144	5118 1561 787 435 387 458 359 380 251 72	178 69	3850 1259 547 414 385 452 82 378 178 69	331 302 18 9 2	762 185 1 6 154 2 72 3	704 185 1 6 154 2 72 3	58		175 37 11 123 123	39 3 1 5 6 2	1.	3.3 2.4 4.0	4676 1484 586 413 374 404 340 369 236 69	76 71 135 90 75 39 62 60 80 86	2.8 2.2 3.0 3.4 2.8 3.1 3.0 2.1 3.4 3.4	33 7 3 6 1 2 2 	362 86 46 20 18 29 51 37 31 5
133 2 3 4 5 6 7	**7221 *511 *359 *930 *808 **939 **1043 *1012 **1619	3062 228 163 338 325 383 310 444 871	2333 125 91 304 321 236 310 112 834	1677 123 89 267 308 168 309 110 303	656 2 2 37 13 68 1 2 531	657 65 44 32 4 144 331 37	512 65 44 9 4 86 303	144 23 58 27 36	1	72 38 28 2	71 13 10 11 8 5 4	, See footnote 1 of Table	3.7 2.8 2.6 4.6 3.5 7.0	2898 207 147 329 314 372 302 432 795	56 55 55 42 76 60 53 49	3.0 3.5 3.5 3.6 3.8 2.7 3.5 3.3	290 14 8 99 99 30 9 7 24	382 25 16 58 33 79 34 48
134 2 3 4 5 6 7 8	10028 1204 1029 941 1330 1048 1167 727 954 735	5630 631 579 567 691 512 777 399 504 395	517 297 19 79	2903 395 538 222 529 158 385 295 19 69	264 10 21 73 132 2	2128 236 31 266 52 342 256 102 26: 316	209 11 158 49 304 237 56 258 221	491 27 20 108 3 38 19 45 95	1	335 58 37 12 4	116 5 11 15 11 8 5 26 15	8	4.2 3.8 5.6 5.5 3.6 4.5 3.1 4.8 4.8	5257 618 556 525 659 487 699 350 481 375	80 98 112 58 59 64 81 162 45 61	2.9 3.1 3.0 2.8 3.1 3.2 2.6 2.9 3.1 3.2	43 5 4 4 4 2 8 1 10 2	308 40 23 30 39 38 37 17 31 19
135 1 2 4 5 6	114 396 14	506 41 142 8 213 94	14 67 104 2	123 13 44 64 2	40	302 27 75 8 109 75	22 55 8 77 74	52 5 18 28 1	6 2 4	17	6		3.5	486 40 138 7 203 90 8	38 37 37 45 37 41 36	3.9 3.7 3.8 4.0 3.9 4.3 5.0	.7	85 8 22 **1 32, 20 3
136 2 3 4 5 7 8	*761 1587 *1046 1198 1176 327 661 1048 *1058	6320 291 798 469 596 562 165 337 592 533	290 787 348 329 323 165 334 528	527	· ':	1039 1 11 121 239 104  3 64 274	11 97 239 104	72	1	330 28 135	226 80 9 22 14 10 •••		6.6 8.1 4.4 5.5 4.6 4.2	5729 207 741 427 541 515 149 326 556	120 241 123 61 86 78 293 280 72	5.55.64.5.8.6.4.6 5.4.5.8.6.4.6 5.4.6.4.6	39 3 6 7 1 1 1 2 1	332 1 37 32 37 44 3 5 24
10 11 12 13 14	779 229 79 863	323 115 32 440	305 115 32 386	. 303 115 32 386	2	105 18 ••• 54 45	18 54	8	***	13	4 1 31 24 10		5.8 10.1 4.5 4.2	519 311 68 408 408	67 91 178 143 203	3.5 3.6 3.9 3.7 3.5	.6	54 30 1

#### Table 2.—CHARACTERISTICS OF HOUSING UNITS, BY BLOCKS: 1960—Con.

<del></del>				All housin	ng units	by condit	ion and p	lumbing				<del></del>	Оссі	pied hou	sing units	-		-
				Sound			Deteri	orating			Ow	ner occupi	ed	Ren	iter occup	ied		1.01
Blocks within census tracts	Total popu- lation	Total	Total	With all plumb- ing facil- ities	Lack- ing some or all facil- ities	Total	With all plumb- ing facil- ities	Lac some facil With flush toilet		Dilap- idated	Total	Average value (dollars)	Average number of rooms	Total	Average con- tract rent (dollars)	Average number of rooms	Occu- pied by non- white	nore more per- sons per room
137 2 5 7 8 9 10.,.	*7382 1213 1015 *325 1166 587 20 40 248 **80	4867 781 655 181 811 427 13 24 165	4557 781 655 181 799 406 13 24 54	4203 757 652 180 687 360 13 3 49	354 24 3 1 112 46 21 5	248 12 19 61	9 4	204 3 15	•••	62	89 16 41 10 7 		3.1. 2.6 3.6 3.0 3.0	4517 763 576 176 778 394 13 24 151 45	178 287 226 148 177 136 155 81 76 266	2.7 2.6 3.1 3.8 2.4 2.6 2.9 1.3 1.6 2.1	84 5 1 6 7	210 23 7 1 30 21
12 13 14 15	*1074 *872 483 259	764 495 324 182	763 493 324 19	630 491 318 18	133 2 6 1	1 2 153	1 2 15	138	•••	10	10 1 2		1.6	671 433 315 178	138 156 121 66	2.4 3.6 2.5 1.4	.6 6 39	23 14 15 41
138 2 3 4 5 6 7 8	*10177 *1279 *838 927 *1050 1031 *1054 848 1112 666	5462 605 429 474 591 548 588 505 637 324	3958 589 404 459 393 105 586 279 367 311	3673 585 391 388 384 105 459 264 321 311	285 4 13 71 9 127 15 46	1303 16 25 198 421 2 188 270 13	1097 15 25 150 392 2 142 188 13	206 1  48 29  46 82	•••	201 15 22 38	89 10 5 15 6 13 6 19 8 4		4.4 4.2 4.0 5.1 4.0 5.0 5.0 3.8	5147 578 413 449 571 504 560 473 516	81 62 65 60 71 51 52 99 63 130	3.1 3.6 2.9 3.4 2.2 3.1 2.8 2.8 3.7	43 55 11 42 5 12 •••	297 41 37 24 72 34 17 11 31 6
139 2 3 4 5 6 7	*9412 1072 *1361 *1772 1083 1481 655 768 **1220	5335 877 901 691 697 937 331 288 613	4238 828 703 353 618 842 320 88 486	3682 695 615 351 617 572 262 86 484	556 133 88 2 1 270 58 2	946 49 194 249 79 95 11 147 122	606 26 95 239 21 24 11 143 47	288 23 99 10 6 71 	52 52	151 4 89  53	74 10 22 8 18 2 3 2	] .	2.7 2.4 2.2 3.6 2.7	4993 820 781 659 676 883 323 271 580	83 94 69 75 61 80 42 44 82	2.5 1.8 2.2 3.3 2.7 2.2 2.9 3.3 2.6	137 14 20 32 1 20 9 25	428 38 71 98 11 75 35 65 35
140, 2 3 4 5 6 7	*8214 561 *715 700 373 *627 673 725 *573	3573 288 250 319 148 293 253 324 252	3335 250 211 316 146 291 195 324 194 270	3258 246 200 315 145 291 194 324 190 235	77 4 11 1 1 1  1 35	210 30 39 3 2 1 58 •••	159 39 3 2 1 48 58	51 30		28 8	771 40 40 17 46 88 131 20	footn	7.2 7.8 4.7 6.6 4.7 7.8 6.0 9.9	2681 276 200 268 123 246 155 167 231 261	93 169 228	4.2 3.7 5.9 4.3 5.0 4.4 4.8 3.9	11 .1 .1 .1 .1 .3 .1	79 15 4 6 3 9 6 1 8 4
10 11 12 13 14	*498 634, 721 393 400	196 240 309 222 185	196 239 308 210 185	195 238 304 206 175	1 1 4 4 10	1 1 12	1	11			70 177 42 13 60	Φ - 22	10.2 7.9 4.1 5.0 7.3	123 52 261 200 118	253 135	3.5 3.2 4.8 3.1 3.5	1	5 1 4 9 4
141 1 4 6	**594 202 **106 **286	171 97 6 68	100 84 3 13	100 84 3 13	•••	71 13 3 55	71 13 3 55	***	•••	•••	1	ŧ		169 96 6 67	88	3.3 3.0 3.3 3.7	.3	
142 2 3 4 5 6 7 8	*6370 **132 *637 *646 606 262 *259 *517 489 453	2979 299 306 260 99 107 242 249	2915 29 295 306 260 99 107 242 249	2868 16 293 306 255 99 101 242 246	47 13 2 5	4	53	11	•••		787 173 60 89 52 27 29 35	ĺ	7.2 4.9 7.2 6.8 8.1 10.3 9.8 9.1 7.2		99 224 284 234 332 183 261 178		1 2	10 8 11 10 9
10 11 12 13 14	#425 ##103 #711 ##578 #552	204 56 322 249 323	191 56 312 249 323	180 56 312 242 323	11 ••• 7	13	10	10	•••	•••	38 4 75 72 61		9.2 8.7 6.7 7.3	47 241 157	206 316 380	3.6	•••	6
143	**2 **2	:::	•••	•••	•••	• • •	•••	•••	:::		:::		:::		•••			:::
144 2 3 4 5	*9418 *1027 726 1232 *925 *1079	4303 484 389 482 375 501 156	4006 473 387 482 286 500 128	3938 470 387 482 286 500 125	68	264 6 2 89 1 28	262 6 2 89 1 28	2	***	33	266 14 17 3 15 5		7.4 7.4 6.2 4.9 4.0	444 356 457 346	159 121 64 65 78	3.6 3.4 4.1 3.6	6 3	14 7 55 31 27

### Table 2.—CHARACTERISTICS OF HOUSING UNITS, BY BLOCKS: 1960—Con.

								· · · · · · · · · · · · · · · · · · ·										
				All housi	ng units	by condit	ion and pl	umbing					Оссі	pied hou	sing units			
	İ			Sound			Deterio	rating.			Ow	ner occupi	ed	Rer	ter occup	ied		1.0
Blocks within census tracts	Total popu- lation	Total	Total	With all plumb- ing	Lack- ing some or all	Total	With all plumb- ing	Lack some o facili	or all ties	Dilap- idated	Total	Average value	Aver- age num- ber	Total	Average con- tract	Aver- age num- ber	Occu- pied by non-	mo pe soi
				facil- ities	facil- ities		facil- ities	With flush toilet	No flush toilet			(dollars)	of rooms		rent (dollars)	of rooms	white	roo
7••• 8••• 9•••	*751 *1135 *1274 905	361 658 489 408	234 658 483 375	633 483	25 25 12	125 5 8	123 ••• 5 8	2	***	2 1 25	8 11 131 30		4.1 4.8 8.7 5.7	350 548 327 363	85 118 207 63	3.5 3.1 4.5 3.6	1 .7 1 3	
45	<b>*2171</b>	1347	1245		154	101	96	5	•••	,1	33		2.1	1142		2.6	30	
2	398 129	378 64	377 20		. 2	44	44		•••	•••	32 1	ł	2.2	252 61	52		1	1
5 8	392 **70	310	253	102	151	56	51	5	•••	1	• • •		***	240	83	1.9	10	1
9	**129												•••	•••	•••	* . * * *	•••	
12	**13 1040	595	595	594	1	• • • •			•••	•••	•••		:::	589	194	3.0	19	1
46	<b>*9349</b>	4796	3861			786		150		149	75		4.4	4579				
2	1268 1300	667 590	659 526			8				39	12		3.8	569	1 47	3.5	23	1
3	991 737	423 353		216	9	198 97	194	4 24	•••	***	8 4		3.4	411 345				
4	*978	645	626					13	•••	1	ì		***	616	56	2.3	2	
6	593 642	305 327			15	147			•••	•••	19		3.6	300				
7 8	892	482	396					15 15	•••	14			5.4		55	3-1	. 3	
9	*1067	536	303	24	62	138	118	20	•••	95	11	1	5.7	515	5 59	3.2	5	1
10	881	468	40:	31	84	65	6	59	•••	••••	2		•••	456	46	3,0	4	1
47	657			7		36	36		•••	239				264				
2	87 569	242			2	36	36		:::	201				230				
4	1	. 1		11		,,,	II .	•••	•••	• • •	•••	1	•••	•••				
148	*8263 808						315	39	   :::	65	510		6.9	306; 389				;
2	30r	37:	2 37	1 37	1	. 1	ւ 1	•••	:::	:::	97		7 • 5	265	5 131	t  3.6	i 1	Ц
3 4	809 *809								•••		131	: :	6.8	= :::				
5.,,	**778	3 30:	5∥ 30	5 29	7   ∙ 8						4			293	126	5 4 1	ւ  2	2
6 7	*78; 36:					2 11			•••		65		7 • 1				[ ] 5 ]	
8	476	5 31	5 21	1 12	5 86	10!	5 104	.1		• • • •	1 7	of		278	3 48	3 2.7	/ 4	ij
9	8	1	1	2 4	2	'  ''	•  •••			•	'\ '	l å	•••	1	1 .		Į.	1
10							III .	1		• • •	6	footnote	7.7	30				
12	33:	3. 18	0 6	8 6	8	. 4	8 48			64	il 3			170	6 5	4 3.0	) 4	¥.
14									k .		'I	+ g	6.0					3
149										- 1			4.9					
3 5				13 3	3	. 2		. 4	1	1	•   • •	• [		. 3	2 6	6 4.	2 2	2 ∤
6	. 78	0 78	2 77	16 16	7 60	9	4 4					1		53	6 6	B .1 e	B. 34	4
11				18 4			5 4	1				•						
150							1 7	.,,			2 110		6.					2
2.,	• 21				10 2				1			4   5	7.					
3., 4.,	• 32	17 11		14 1	.4		•		• ••	• • • •	. 4	5	7.	7 6	3 31	4 6.	6	•
5.,	•] 9:	16 38	36 3	86 3	31]	5	1	1					7.					4
6 7.,					70		1				1		7.					
8.,	• 7	37 30	38∐ 8C	08 3	08	• • •	•••	•] •••		• •	- 20	6	5.	4 9	7 25	1 4.	4	٠.
10	1	1	1	. 1	i	6			1	ì	1	3		1		1	1	
11.,	• 7:	53 5	14 5	44 5	40	4			1				5.					1
12 13					63		59 61	9] •••	• • •	•	1 4	6	6.	4 32	2 27	6 3.	7] .	8
14					25							5	7.					
151				98 13	94	4	3	3 .,		. 7	3 1	4	3.	1 145	5 5	4 3.	9 76	5
3					94		••  ••		• • • •	• 7	3		3.	• 7	1 5	5 3.	5 2	3
152	26				31	2 34	86 38	6 .,		. ,	7 1	2	3.	4 119	9 12	8 3.	6 1	ا.
7. 10.	. 2	29	65 85	2 6	2 •	2 1	45 14 79 7	5	•   • •	• 1	8	2		• 15	6 3	6 4	8 .	4
11.			24	85 524			62 16	2	• •	••	•	5	3.	8 23	17 6	7 3.	8	6
14.							::  ::				9	3				8 3.		3

#### Table 2.—CHARACTERISTICS OF HOUSING UNITS, BY BLOCKS: 1960—Con.

-	7			All housi	ng units	by condit	ion and m	lumbina					Occi	mied how	sing units		-	<del></del>
		-		Sound	,,n-3	,		orating		[	Ov	vner occupi			ter occup	ied		
Blocks within census tracts	Total popu- lation	Total	Total	With all plumb- ing	Lack- ing some or all	Total	With all plumb- ing	Laci some facil	or all	Dilap- idated	Total	Average value (dollars)	Aver- age num- ber	Total	Average con- tract rent	Aver- age num- ber	Occu- pied by non- white	or more per- sons per
153	*8706	5147	4339	facil- ities 3591	facil- ities	796	facil- ities	flush toilet 457	flush toilet	12	198	,	of rooms	4635	(dollars)	of rooms	169	room 540
2 5 6 7 8	*1453 *1871 683 1383 *1196 24 565	854 1390 440 743 740 8 233	853 1059 409 681 655	632 736 404 565 648	221 323 5 116 7	331 23 62 81 8 133	16 14 30 28 8 129	315 9 32 53		8	24 10 61 61		5.4 2.2 5.8 5.7	825 1262 422 658 634 8	112 85 104 99 114 50	2.66 0.80 2.05 4.05 4.0	16 61 20 12 3	53 51 27 25
12	916 100 515	454 33 252	342 ••• 240	285	57 •••	112 33 12	68 33	44	•••	***	41		4.6	357 32 211	82 50 128	3.3 4.7 4.0	14 2 39	62 4 6
154 2 3 4 5 8	*7843 *952 630 147 1416 964 1467 1116 *1151	3297 396 363 74 538 413 557 433 523	2653 376 356 27 280 412 433 331 438	2619 368 355 27 279 412 412 331 435	34 8 1 21	606 20 1 36 237 1 124 102 85	547 20 1 236 1 122 102 65	59 36 1	• • • • • • • • • • • • • • • • • • • •	38 6 11 21	74 5 27 8 3 6 13		4.1 4.0 3.4 4.1 4.3 4.9	3112 377 327 72 514 403 540 388 491	501 513 513 55 512 52 51	4.55 4.80 4.80 4.80 4.80 4.80	31 16  6 2 3	273 36 18 2 68 22 56 31
155	596 596	408 408	406 406	.405 405	1 1	•••	:::		•••	2 2	8 8		2•8 2•8	361 361	.145 145	2.3 2.3	3 3	22 22
156 7 8 9 10	*7305 1287 1404 *957 865 916 **227	2727 540 594 427 372 383	1806 298 475 362 260 411	1767 297 440 362 257	39 1 35	695 24 119 427 10 115	677 24 118 410 10 115	17	1	226 218	26 8 9 2 4	;	4.0	2661 530 578 411 368 366 •••	45 41 43 40 40 45	3.5 3.5 3.5 3.6 3.6 3.6	243 24 8 7 2 12	413 78 68 49 35 53
157 2 3 4 5 7 8	*13298 **1783 *1617 *1619 1373 2472 *1696 309 *1007 *1422	7745 772 1050 880 857 1474 890 215 779 828	7200 772 1029 880 856 1377 890 215 353 828	6043 686 782 686 770 1300 890 210 106 613	1157 86 247 194 86 77 ••• 5 247 215	522 20 1 97	347 12 1 74  260	175		23	411 3 14 9 239 15 4	footnote 1 of Table 1.	6.4 5.4 5.6 5.8	6822 680 976 818 813 1105 846 215 701 668	115 150 97 98 153 141 108 130 70	2605618450	323 14 34 65 22 93 51 4 26	782 63 137 111 61 112 121 30 81 66
158 2 3 4 5 6 7	*10377 946 1216 *911 1032 116 747 286 *488 987	4071 298 369 301 480 62 271 119 267 466	3256 141 205 185 285 62 206 116 267 398	2989 141 204 185 228 62 193 115 132 396	267 1 57 13 1 135 2	687 58 136 116 195  64	653 58 131 116 172 64 3	34		128 99 28	315 5 4 3 ••• 16 23 24	See foo	7.3 4.6 4.6 7.8 8.7 9.2 2.7	3659 287 358 292 467 62 250 232 451	98 56 49 48 52 121 149 132 67	5.61 5.61 5.82 5.82 5.82 5.82 5.82	135 16 44 49 .8 .3	398 82 83 43 52 1 7 1 42 33
10 11 12 13	890 705 820 **805 428	325 263 365 292 193	325 260 348 265 193	325 260 327 256 165	21 9 28	3 17 27	3 17 27		•••		165 10 31 2 22		7.5 5.9 5.6	153 247 331 274 162	117 241 86 81 209	3.9 5.8 3.6 3.3 4.7	1	8 2 22 12 10
159 2 5 6 8 9 10	*10625 1509 1215 887 1219 1229 *1890 *1167 *1497	6500 1070 650 455 829 694 1179 762 849	6142 1065 649 455 828 669 968 762 734	5327 1002 647 433 791 583 833 328 710	815 63 2 22 37 86 135 434 24	356 3 1 25 211	243 2 1 1 21 145 73	108	5	2 2	191 6 4 103 11 21 16 27 3		3.4 1.7 3.5 2.7 3.9 3.9	5996 989 642 344 756 658 1094 709 792	120 113 214 151 125 100 101 75 117	525 525 500 500 500 500 500 500 500 500	119 14 8 .6 11 125 55 8 4	490 71 6 12 82 29 188 55 47
160 2 3 4 5 6 7 8	*9346 *1230 693 1074 *1218 1091 *689 *577 4 *517	3681 395 278 428 486 399 240 274 198	3578 370 248 426 486 486 399 240 260	3551 370 248 423 482 399 240 257	27	93 25 21 2 2 14	95 21 2		**************************************	10	580 53 53 53 59 17 53 •••		7.7 4.6 8.4 8.0 4.4 8.7 6.2 7.5 7.3	3016 386 221 370 471 339 216 203	142 52 122 165 103 161 250 149 	4.53 4.53 4.53 4.53 4.53 4.53 4.53 5.53	2 2	136 46 8 4 26 3 5 9
11.++	379 598	175 277	175 276	159 275	16	16	16	• • •	• • •	1	48 58		9.4 5.9	145 122 216	162	3.1		8 10

#### Table 2.—CHARACTERISTICS OF HOUSING UNITS, BY BLOCKS: 1960—Con.

				All housin	g units l	oy condit	ion and pl	umbing					Occı	ipied hou	sing units			<del></del>
				Sound			Deterio	rating.			Ow	ner occupi	ed	Ren	ter occup	ied	,	1.01
Blocks within census tracts	Total popu- lation	Total	Total	With all plumb- ing facil- ities	Lack- ing some or all facil- ities	Total	With all plumb- ing facil- ities	Lack some of facili With flush	or all ties No flush	Dilap- idated	Total	Average value (dollars)	Average number of	Total	Average con- tract rent (dollars)	Average num- ber of rooms	Occu- pied by non- white	or more per- sons per
13	**364	151	151	151				toilet	toilet	•••	31		6•1 7•5	115 92	226	3.9	•••	4
161	**405 *9251 *892	158 5542 549	158 4849 20	158 3598 20	1251	.455 300	240 179	211	4 1	238 229	61 224 4		4.5	4821 388	101 81	2.4	216 59	611
2 3 4 5 6 7	991 1460 *1147 1445 1652 1664	478 887 725 876 1124 903	424 886 693 852 1079 895	312 759 576 530 740 661	112 127 117 322 339 234	45 32 24 45 8	19 1 13 20 6 2	26 18 4 39	1	•••	6 87 69 26 13 19		4.3 5.2 5.0 2.6 2.7 2.7	443 720 615 753 1061 841	95 86 87	2.7 2.6 2.4 2.4 2.0 2.8	36 23 11 30 26 31	89 55 92 96 126
162 2 3 5 7	5850 209 131 4123 1387	1712 80 39 1168 425	1590 ••• 1165 425	1582 ••• 1162 420	8	122 80 39 3	120 78 39 3	2	***	•••	15 1 2 10 2		4.0 3.6	1680 71 36 1154 419	27 39 51	3.7 3.6 4.5 3.7 3.5	594 4 576 14	489 18 7 330 134
163 2 3 4 5	*10281 559 499 817 819 835 881	567 543 819 117	184 323 380 567 543 819	111	1119 25 21 187 194 423	631	187 27 1	444 115 .3	* * * * * * * * * * * * * * * * * * *	60	92 6 4 22 6 11		3.6 4.0 3.8 3.5 1.0	5987 302 299 370 531 498 809	84 101 148 83 103 6 83	2.7 2.1 3.7 1.9 2.2 1.0 2.8	20 2	624 19 40 19 47 67 48 2
8 9 10 11 12 13	*881 *881 *1599 1170 910 473	948 603 608	499 406 603 605	389 352 532 603	15 110 54 71 2 11	482	156	326	•••	60	9 5 10		3.6 6.8 3.1		102 102 146 134	1.7 3.6 2.3	12	57 40 212 26 37 10
164 4 5 8 9	2632 *241 1595	161 5 433 4 529 2 721 7 719 5 379	160 5 31 5 20 1 396 9 20	148 31 5 391 20 376	12	157 32 542	1 157 33 530	11		1218 245 524 292 157	12	Table 1.	3.9 3.6  3.8 3.8	151 406 517 700 700 373	1 50 5 39 7 35 0 35 1 37 5 56	3.2 3.6 3.5 3.5 4.2	135 207 229 311 132	221 134
165 1 2 3 4 5	1869 1889 *256	1098 1129 0 1026 5 130	103° 5 42° 6 67° 2 108°	900 9 312 6 358 7 821	137 117 318 266	69 694 344	27 314 139 92	34 379 203 78		2 4	12	See footnote	4.0 5.0 3.9 2.9 2.1 4.0	990 101 920 120	88 7 76 6 76 5 10	2.0 2.0 2.2 3	203 2 80 1 147	72 223 185 259
166 1 2 3 4 5 6 7 8 9	*55 54 76 71 112 152 *98 *91	4 23 0 13 3 19 1 21 4 30 9 45 2 27 8 29	2 14 7 3 6 9 4 2 6 6 8 1 15	2 84 2 32 8 9 92 6 20 6 60 4 70 8 15	5 5 6 8 8 8 8 8 8 8 8 8 8 8 8 8 8 8 8 8	20 111 27 3 39 3 14 13	55 0 20 1 17 117 8 276 5 396 4 122 5 109	2 22		85	1	5 7 1 2 1	4 · 8 · 4 · 4 · 4 · 5 · 1 · 4 · 2	21 13 19 21 29 45 26 1 27	7 4: 0 4: 3 4: 3 4: 3 5: 3 5: 3 5:	2 2.9 3.3 3.9 5 3.9 4.9 7 4.0 1 3.0	2 11 2 24 2 15 3 45 7 77 7 42	44 61 65 55 69 96 102
10., 12., 14.,	. 72	1 22	9 22	9 22	8 :	٠. ا	•  •••		•  ••	•   • • •	•  .	9	5.3	22	7 8.	3 3.1	7 138	3 33
167, 1 2 3 4 5 6 7 8 9	90 55 24 90 65	32 36 41 37 39 43 55 46 44 12 55 45 19 36 77 35	27 24 37 30 43 46 25 12 33 30 36 36 37 38 38 38	27 24 0 41 15 8 9 19 18 36	5 12: 6 1: 5 31: 3 4: 2 11: 8 2: 5 2	8 5 4 8 8 2 7 14	9 89 1 6 3 1 5	5 138		2	1	6 1 4 8 •	5.0	2 33 36 41 4 41 10 2 42 7 32	2 8 2 13 5 18 6 6 8 13 2 7 6 9	9 4. 0 3. 5 4. 8 1. 3 3. 2. 4 4.	20 44 10 10 11 10 11	12 12 14 14 14 15 19 19 19 15
10., 11., 12., 13.,	10: +9	35 69 10 4	95 69 19 44	28 12 95 42 19 41 36 1	1 27	4	: ::		: ::	: ::	:	4 6 5 1	2.	7 67 6 43	0 10	9 2. 7 3.	0 L	5 20 5 82 5 19
168 1 2 3 5	** 13 ** **4 ** **11	38 3 57 1 79 2 07 3	33 3 08 1 01 1 47 3	33 33 05 5 64 16 47 34	13 17 17	8	3 3	7	3		: :	4	6.	1 32 • 10 • 19 • 34	4 5 8 4 7 6	9 4. 1 2. 6 4. 0 4.	0 11 7 19 4 4 2 9	7 94 0 26 9 45

#### Table 2.—CHARACTERISTICS OF HOUSING UNITS, BY BLOCKS: 1960—Con.

<del></del>				All housin	ng units	by condit	ion and p	lumbing			-		Оссі	ipied hou	sing units	<del></del>	<del></del>	
n				Sound			Deteri	orating			Ow	ner occupi	ed	Ren	ter occup	ied		1.01
Blocks within census tracts	Total popu- lation	Total	Total	With all plumb- ing facil- ities	Lack- ing some or all facil- ities	Total	With all plumb- ing facil- ities	Lack some facil With flush toilet	or all ,	Dilap- idated	Total	Average value (dollars)	Average number of rooms	Total	Average con- tract rent (dollars)	Aver- age num- ber of rooms	Occu- pied by non- white	or more per- sons per room
7, 8, 9.,,	327 2319 **806 1475	129 556 147 421	129 556 147 362	129 555 147 362	1	59	59	•	•••	• • • •	3 57 9		4.0 7.2 4.6	125 547 88 407	188 60 96 64	5.0 4.1 3.3 4.6	10 245 1 174	2 190 3 92
169 2 3 5 6 7	*14920 1524 *1985 *2591 *1937 1597 *1987 *1427 *1872	7483 889 972 1189 995 906 687 690 1155	6627 704 939 1123 992 767 686 492 924	4829 701 747 568 703 647 303 406 754	1798 192 555 289 120 383 86 170	698 163 33 65 33 138 141 155	262 50 12 5. 52 107 36	427 113 12 60 3 86 	9	158 22 ••• 1 ••• 1 57 76	137 17 48 6 21 11 3 7		3.4.6 3.6 2.8 4.6 3.1	6939 807 897 1106 932 838 669 660 1030	102 123 99 78 115 115 77 74 71	2.00 1.88 6.85	1265 18 132 468 127 88 270 126 36	1336 53 105 415 135 87 310 102 129
170 1 7 8 9	*6302 1516 1122 1483 1017 *1164	2185 478 393 543 349 422	1249 117 284 326 349 173	1209 117 284 291 344 173	40 35 5	866 361 51 217 237	836 360 51 216	30 .1 .1 .28		70 58 ••• 12	28 1 4 7 7 9		4.8  4.0 4.1 6.0	2122 472 386 523 339 402	40 42 38 39 39 41	3.5 3.6 3.7 3.3 3.9 3.0	213 88 22 56 6 41	490 128 78 119 55 110
171 2 3 4 5 6 7 8	*12922 1505 746 1887 34 *1952 *978 740 *883 *816	6322 802 534 1082 18 876 438 207 386 290	4797 306 127 762 18 733 399 175 299	3791 305 110 637 13 445 380 174 230 266	1006 17 125 5 288 19 1 69	1307 293 407 320 140 39 32 75	559 272 80 50 82 812 54	727 21 327 269 58 31	21	218 203	122 10 4 22 ••• 25 6 10 5		4.9 2.8 3.5 5.3 4.0 7.0	5898 710 502 981 17 808 427 194 349 285	109 118 90 110 122 102 108 74 76	3.0 2.5 1.9 2.9 2.9 2.4 3.7 4.6 3.0	544 79 12 72 139 3 64 40	798 132 67 78 2 215 14 34 78
10 11 13	*1551 *1104 *726	814 580 295	814 579 295	520 424 287	294 155 8	1	1	•••	•••	•••	19 9	2	6.3 7.1 3.9	782 557 286	112 121 116	2.5 2.9 4.6	103 14 2	111 55 7
172 2 3 4 5 6 7 8	*10129 1008 **352 1587 727 *835 556 616 909 828	3055 241 728 433 227 234 210 293 267	1282 85 6 188 212 ••• 135 91	1139 85 6 6 116 212  126 88 159	143 72 9	1164 131 66 45 45 15 202 70 199 102	1027 126 64 42 44 13 202 57 196	137 5 2 3 1 2 13 3 42		609 25 387 32 5	73 1 3 8 8 1 1 16	footnote 1 of Table 1.	4.5 4.5 4.0 4.6 4.8	2760 237 70 426 218 215 151 157 254 237	48 57 39 43 46 43 42 48 50	3.7 3.8 4.0 3.8 3.4 4.0 4.1 3.5 3.8	9 68 18 11 19 26 39	899 104 28 136 64 58 35 66 84 68
10 · · · 11 · · · 12 · · · .13 · · · 14 · · ·	*570 400 890 *648 **203	159 152 285 188 56	42 61 241 50	33 38 220 50	23 21	117 91 44 37	116 45 25 37	1 46 19	9 1 2 9 1 2 9 1 2 9 4 2 9 1 2	101	3 5 14	الا 9	3.8 4.5	155 144 264 184 48	41 55 55 47 43	3.0 2.3 3.9 4.1 2.3	36 38 38 6 14	64 58 57 51 26
173 2 3 4 6 7 8	*12702 1594 *1680 *1389 1505 *1364 *1196 1981	6415 929 585 532 837 719 646 1059 1108	5739 734 437 420 702 719 577 1044 1106	4332 560 408 341 492 570 383 688 890	1407 174 29 79 210 149 194 356 216	675 195 148 112 135  69 14	307 82 148 38 18 18	368 113 74 117 63		1	163 29 25 18 12 10 30 20		4.0 2.7 4.0 3.2 3.2 3.0 6.3 3.9 4.4	5952 867 555 498 780 670 551 998 1033	61 86 110 69	2.8 2.4 3.9 3.3 2.1 3.0 2.4 3.0	72 46 22 57 19 63 60	845 96 90 105 171 55 128 98 102
174 2 3 4 6 7 10	*9031 *1631 *919 *1024 1093 *1231 1207 **1662	2302 448 225 244 258 333 444 287 63	1152 7 210 12 62 333 202 263 63	1119 7 210 12 61 303 202 262 62	33 1 30 1 1	1000 410 15 143 170 242 20	957 409 15 141 137  235 20	41 1 2 33	2	150 31 89 26	193 3 4 8 5 6 166		3.8 4.3 3.8 3.5 3.8	249 320 244	54 57 51	3.9 4.1 4.2 5.7	94 131 92 35 103 166 45	65
175 2 3 5 6 9 11	*12175 675 664 **1426 1535 567 822 713 712 1578 **2557 11 *715	5782 365 2522 793 260 348 377 1143 1175 255	5220 365 225 471 793 250 342 88 144 1132	4522 365 209 374 677 242 339 73 142 880 964	698  16 97 116 8 3 15 2 252 187	270 24  6 170 36 11	140 13 66 62 36 6	130		292 27 10 57 197	75 1 2 1 16 7 8 3 2 16 15		3.9  3.6 4.6 2.1  4.0	243 339 297 356 982 1107	168 148 109 133 99 63 106 111	4.3 5.6 3.8 3.1 4.0 3.9 2.6 2.8 2.9	64 24 16 4 14 80 12 48	11 6 30 62 6 32 91 53 67 64

Table 2.—CHARACTERISTICS OF HOUSING UNITS, BY BLOCKS: 1960—Con.

<u> </u>				All housin	g units l	y conditi	ion and pl	umbing					Occu	pied hou	sing units	<del></del>		
				Sound			Deterio				Ow	ner accupi	ed	Ren	ter occup	ied		1.01
Blocks within census tracts	Total popu- lation	Total	Total	With all plumb- ing facil- ities	Lack- ing some or all facil- ities	Total	With all plumb- ing facil- ities	Lack some of facili With flush toilet	or all	Dilap- idated	Total	Average value (dollars)	Average number of rooms	Total	Average con- tract rent (dollars)	Average number of rooms	Occu-, pied by non- white	or more per- sons per room
177 2 3 4 5 6	*15073 *1997 *2048 644 *2521 2196 *837 *2785 2045	6392 777 810 317 1105 1086 354 994 949	4627 688 483 317 1083 593 267 441 755	3484 411 444 246 675 481 197 396 634	1143 277 39 71 408 112 70 45 121	1325 86 160 ••• 22 442 28 395 192	332 27 59 3 63 24 66 90	992 59 101  19 379 4 329	1	440 3 167 51 59 158 2	88 16 10 5 9 15 8 25		4.5 4.5 4.5 4.6 3.4 4.4 4.4	6021 727 787 308 1056 975 333 947 888	95 100 89 91 92 100 86 67 130	3.0	979 135 52 7 148 202 20 278 137	1515 253, 211 25 264 253, 37 309 163
178 2 3 4 5 6 7 9	*8370 *675 *898 1285 *908 271 1611 *1235 1343	2671 202 287 351 325 105 526 369 434 72	1039 193 287 117 166 47 62 112 11	1037 193 287 117 166 47 62 112 9	2	1555 9 213 130 58 437 257 423 28	1465 9 212 130 58 428 229 371 28	89	1	77 21 29 27	149 16 29 43 4 3 11 27 14 2		4.6 4.5 4.9 4.9 4.8 4.1 5.2	2444 180 253 302 320 83 500 338 404 64	46 43 34 43 45 39	4.1 3.6 4.0 4.0 3.9 3.7	113 3 18 7 46 5 12 7	536 35 51 88 68 13 83 83 112
179 1 2 3 6 7 8 9	*11387 347 878 *1772 *1392 *1084 824 *971 648 *1052	220 388 907 691 654 347 364 288 2 535	220 343 633 207 602 347 363 206 492	189 339 391 190 573 341 233 206 310	727 31 4 242 17 29 6 130	780 25 274 277 52 1 82 43	15 33 264 3 12 17	424 10 241 13 49 70 26		229	27		3.8 2.8 4.1 2.7  4.9 4.7	5324 196 339 862 670 575 337 354 280 515	90 131 99 87 137 122 76 106	2.2 4.0 2.6 2.5 2.8 4.1 3.7 3.1 2.9	60 116 15 6 7	1
12*** 13*** 14***	**703	335	5 <b>0</b> 30€	243	65 •••	25	10	15	***	2		5	4.2 4.6 3.8	306 543	90	2.4	32	50
180 2 3 4 5 6 7	*2076 *3906 218 1076 26 1286	5 49° 8 98° 7 61° 8 34° 9 9 6 43° 7 23	7 496 8 98 6 196 0 33 4 9: 5 14:	7 987 7 987 0 189 5 319 2 56 3 148	•	426 426 287	1 423 423 3 1 7 287		•••	96		note 1 of Table	3.8 4.4 3.6 3.1 4.0 3.8	980 593 316 82 413 212	5 56 5 39 5 48 2 39 5 39	4.2 4.2 3.7 3.5 3.5 3.6 3.4	169 325 106 19 4 20	151 252 207 99 24 102 42
181 2 3 4., 5.,	*201 162 *183 *184 *176	4 100 5 70 7 69 6 91 2 77	9 59 0 38 9 48 1 75 0 62	0 455 8 369 1 356 5 636 3 465	139 19 131 119 16 16	149 312 1 116 1 156 1 14	5 31 2 228 8 17 4 42 7 15	113 84 1 112 132		200	10 10	2 8 7 5 9	4.5 2.0 4.5 4.4 5.2 4.9	98. 672 665 873	1 80 2 81 5 70 5 90 11	3 2 5 5 3 4 6 3 2 9 7 2 9	5 65 32 3 106 46 9 100	218 76 161 121 151
182 2 2 3 4 5 6 7 8 9	*101 *97 *84 *54 *125 *125 *125	77 20 9 25 2 31 77 34 10 17 15 34 28 16 32 58	22 20 4 7 19 1 17 11 14 14 16 22 57 10	4 20 20 5 5 8 1: 3 8 1:4: 0 21: 5 6 8 58	1 13 17 2e 2 2 2 2 2 2 2 2 2 2 2 2 2 2 2 2 2 2	206 1 4 7 14 3 3 6 2 1 3 1 1 1 1 1 4	0 198 8 48 5 109 1 206 0 53 9 133 1 110 1 31	36 125		9 6 1 1 2	1 1 1 3 5	1 3 3 4	5.3 4.9 6.6 7.5 4.1	191 241 304 311 5 161 304 333 331 151 158	3 4 4 4 5 5 5 4 5 5 5 5 5 5	9 4.1 5 4.1 8 3.1 2.6 0 3.7 7 3.1 4 4.1 9 3.1	3 45 1 102 1 102 5 44 7 14 7 70 3 129 0 28	58 68 87 99 35 86 91 30
183 1 2 3 4 5 6 7 8 9 12 13	*8***12.99 8***3**5 **6 9 11.00	56 2 11 5 41 3 52 4 92 6 50 1 38 2 75 5 57 5 70 13 47 2	71 25 50 5: 96 39 57 15 50 6: 55 1: 18 2: 18 2: 39 5: 42 3: 65 11: 37 2	24 17 33 26 36 8 50 57 55 6 18 20 39 39	3 18 7 7 9 7 3 9 6 1 5 14 2 2	2 2 3 9 1 2 3 1 1 2 2 2 2 2 4 4 4 4 1 1 5 1 9 1 9 1 9 1	21 21 21 21 21 21 21 21 21 21 21 21 21 2	7 1' 1' 19	7	13	2 1 5	14311266.332	3.5	26 44 47 37 45 64 14 21 48 53 8 132 23	3 10 6 10 0 11 2 9 5 9 3 7 8 8 8 8 11 3 8	3 4.1 3.2 3.3 3.3 3.3 3.3 3.3 3.3 3.3 3.3 3.3	4 71 9 11 9 66 6 21 0 66 1 26 1 26 1 36 1 36	25 64 19 72 61 55 55 55 55 55 55 55 55 55 55 55 55 55
184 1. 2.	** *9# ** *15	195 26 154 3	55 10 87	40 98 55 !	5 1	51 137 5. 32 17 2!		7 9 7 3	4	24	14 6	54 11 13 7	4. 4. 4. 5.	6 252 4 37 2 38	8 5 4 5	1 3. 0 4. 9 3. 8 4.	9 222 2 33 1 38	6 777 9 125 1 104

#### Table 2.—CHARACTERISTICS OF HOUSING UNITS, BY BLOCKS: 1960—Con.

		<del></del>		All housin	ng units	by condit	ion and p	lumbing					Occi	pied hou	sing units			
				Sound	•			orating			Ow	ner occupi			ter occup			
Blocks within census tracts	Total popu- lation	Total	Total	With all plumb- ing facil- ities	Lack- ing some or all facil- ities	Total	With all plumb- ing facil- ities	Lack some facil With flush toilet	or all	Dilap- idated	Total	Average value (dollars)	Average number of rooms	Total	Average con- tract rent (dollars)	Average number of rooms	Occu- pied by non- white	t.01 cr more per- sons per room
5 6 7 8 15	1274 #952 *1151 *1128 *541 2	343 280 331 316 155	280 228 282 153	279 226 251 153	1 2 31	337 103 34 2	310 101 7 2	27 2 27		6	8 7 9		4 • 4 4 • 4 4 • 8 5 • 6	322 260 314 296 154	60 54 44 53 45	3.5 4.0 4.6 3.8 4.3	261 184 297 255 117	136 63 63 94 29
185 2	1561 1561	853 853	853 853	850 850	3 3	•••	•••	• • •	***	• • • •	15 15		2•8 2•8	824 824	149 149	2.9 2.9	140 140	22 22
186 1 2 3	*9780 5868 **2535 1377	2511 1378 540 593	1585 1375 83 127	1579 1374 79 126	6, 1 4, 1,	750 2 283 465	545 2 272 271	12 9 3	193 ••• 2 191	176 1 174 1	25 16 2 7		4.3 4.1 4.4	2436 1361 533 542	57 57 54 60	4.1 4.1 4.8 3.4	1891 1034 385 472	734 495 141 98
187 2 3 4 5 6 7 8	*12810 977 *960 *988 *1355 **716 *892 624 *1052 *1577	6027 631 440 398 585 316 311 442 514	5758 576 439 398 584 303 285 441 513 659	3576 219 187 318 538 157 120 120 311 490	2182 357 252 80 46 146 3 321 202 169	208 19 1 13 6 1	72 19  1 4 5	128   8 1 1	1	61 36 20	101 6 8 2 17 6 3		3.7 2.3 3.1 2.9 4.8	5703 580 417 388 552 301 306 402 447 648	125 90 110 83 94	2.9 1.9 2.1 3.8 3.9 2.4 4.2 1.7 1.9 3.8	1431 227 86 66 26 142 11 256 210 84	956 116 129 45 33 76 30 90 165 66
10 11 12 13	88 1536 *1073 *972	39 790 519 383	39 684 504 333	31 429 281 213	8 255 223 120	106 11 49	14	92 11 13	7	 4 1	11 14 1		3.5 5.0	38 761 484 379	96 95	3.8 2.5 3.1 3.5	7 231 41 44	4 125 29 48
188 2 3 4 5 6 7	8794 2065 1663 993 594 778 903 954 844	2797 583 513 318 174 265 286 354 304	833 200 227 316 30 37 23	825 194 227 316 30 35 23	8 6	1768 224 286 1 140 228 231 354 304	1676 213 273 1 139 207 228 351 264	89 11 13 1 21 21 3		196 159 1 4 32	19 9 6		5.2 4.1 4.1 4.2 5.05 4.9 4.6 7.0	2602 554 498 305 156 237 265 305 282	44 39 41 46 43 43	3.9 3.8 3.8 4.0 3.8 3.7 3.9 4.1	159 50 42 21 11 19 10 6	607 177 125 56 52 49 59 53 36
189 2 3 4 5 6 7	*19613 **543 *1130 **1295 893 1234 *872 1630 3370 *4764	5997 93 419 297 324 431 430 532 889 1163	3865 86 340 187 113 2 270 91 887 1162	3711 36 324 187 113 265 89 885 1162	154 50 16 1 1 5 2	1364 7 53 110 167 301 160 158 1	924 5 35 102 84 199 2 110	440 2 18 8 83 102 158 48		768 26 44 128 283	167 11 11 6 6 17 3 8 62 7	See footnote 1	4.3 5.3 4.5 6.3 4.2 4.6  3.8 4.0	5701 75 396 285 317 396 420 500 827 1152	74 62 67 98 83	3.5 1.7 3.2 4.3 3.4 2.7 2.7 2.9 4.0	1873 71 149 57 23 126 182 188 300 409	1608 23 98 61 64 173 107 215 207 302
10 11 12	1235 1421 1226	506 508 405	193 389 145	193 313 143	76 2	127 116 163	106	10 9		186 3 97	7		4.6 4.0 4.1	483 475 375	86	2.9 3.6 3.7	173 108 87	122 133 103
190 · · · · · 2 · · · · 3 · · · · 4 · · · ·	*7922 *2153 *1761 *1920 *2088	2448 815 535 548 550	1423 584 149 457 233	1106 325 125 423 233	317 259 24 34	897 230 305 45 317	305 45	6	***	128 1 81 46	13	l	4.4	2377 772 520 540 545	49 48 51	4.7	767 514 508	496 178 113 103 102
191 2 3 4 5 6 7 8	*12313 1268 *758 *929 *1080 958 1020 *596 918 *1240	5839 453 318 487 470 398 553 233 423 669	4995 453 68 410 470 365 433 210 308 668	4479 320 63 397 468 365 376 198 294 633	516 133 5 13 2 57 12 14 35	519  8 77  32 90 23 95 1	32 29 11 3	359 8 76 ••• 61 12 92	2	325 242 1 30 20	6 7 2 3 4		4.3 5.8 5.3 5.7	474 449 395 527 223 406	76 88 93 126 127 83 77	2.1 2.1 4.2 3.8 2.6 3.4 3.2	98 60 12 40 52 34 55	966 101 149 88 7 20 74 39 56 52
11 12 13	1080 1378 *1088	462 943 430	415 914 281	415 781 169	133 112	26 29 138	1.3	4 14 92	2	21 ••• 11	3 6 1	l	2.7	450 816 413	95	1.6	189	11 210 159
192 10 11 12	#6374 #1039 662 4673	1729 322 216 1191	1717 311 215 1191	1711 305 215 1191	6	10	10	•••	•••	2 1 1	21 7	}	4.7 4.8 5.7 4.2	293 205	39 45	3.9	10	68 52
193 2 3	*12126 712 *627	4114 249 300	1981 157 246	1920 .157 246	61	1296 54		•••		837 92		1	4.4	244	56	4.0	58	35

## Table 2.—CHARACTERISTICS OF HOUSING UNITS, BY BLOCKS: 1960—Con.

<del></del>				All housi	ng units	by condit	tion and p	olumbing					Öcc	upied hou	sing units			
Blocks				Sound			Deteri	iorating		Γ	Ov	vner occupi		T	iter occup		Τ	Ι
within census tracts	Total popu- lation	Total	Total	With all plumb- ing facil- ities	Lack- ing some or all facil- ities	Total	With all plumb- ing facil- ities	some	king or all lities No flush toilet	Dilap- idated	Total	Average value (dollars)	Average number of rooms	Total	Average con- tract rent (dollars)	Average number of rooms	Occu- pied by non- white	1.01 or more per- sons per room
4 5 7 8 9 10 12	1996 1072 *1248 1138 1363 291 **1285 1227 *1167	603 327 413 407 394 95 429 417 480	202 356 319 378 1 29 52 241	202 356 260 378 1 29 52 239	59	398 56 25 88 16 94 310 119	395 56 25 8 16 94 307 118 98	80 31 38	•••	271 32  90 246 103	34 3 3 3 5 5 2 3		4.5  3.8	565 326 408 382 389 92 417 409 457	52 42 65 65 52 47 49 57	4.3 3.9 4.2 3.7 4.5 4.0 3.6 3.5	22 78 113 245 71  26 111 278	113 84 44 100 79 10 44 91
2 3 6 7 10	10263 1181 1352 1196 998 1087 394 4055	3193 429 521 402 314 396 147 984	2169 10 348 53 294 367 113 984	2107 10 320 53 277 352 112 983	62 28 17 15 1	847 384 98 298 18 29 20	811 371 85 297 10 29 19	34 13 13 8	1	177 35 75 51 2	72 8 9 2 4 38 1		4.6 4.9 3.7 4.9	3016 401 457 393 304 348 140 973	50 47 43 48 52 47 46 57	3.9 3.6 3.6 3.6 3.9 3.5 4.2	616 35 23 44 58 13 28 415	707 80 102 99 78 59 27 262
1000 2000 3000 4000 5000 6000 8000	*10529 1757 *738 *1149 1440 *1915 *846 *1105 1579	4590 731 321 733 491 837 346 445 686	4057 698 321 729 483 528 198 417 683	3454 639 321 275 480 467 191 404 677	603 .59  454 .3 61 .7 13 6	442 33  8 291 77 27 27	134 33  8 37 38 16 2	300 .4 254 31	8	91  18 71 1	45 .6 .2 20 2 10 5		4.1 2.8 4.6 4.1 3.8	4445 705 318 709 470 822 325 429 667	92 77 121 74 84 78 98 132 105	3.4 3.7 4.0 1.9 4.6 3.2 2.8 3.9 4.0	437 29 10 130 65 49 102 46 6	400 43 12 71 49 76 80 38 31
196 2 3 4 5 6 7 8	*7851 *153 313 *111 149 *541 *1012 *1228 572 545	2869 54 92 36 63 240 358 389 202 178	952 54 86 4 55 142 328 24 110	655 54 86 ••• 24 62 180 24 .77	297 4 31 80 148	1079 6 32 8 98 26 305 92 31	714  6 32 8 86 1 175 70 31	365  12 25 130 22	0 0 0 0 0 0	838 4 60	55 2 ••• 1 4 2 7 5		4.7  4.7 6.0 5.8	2644 49 89 36 58 228 339 359 188 161	54 72 103 34 44 45 62 51 49	2.9 4.8 2.7 3.1 3.3 3.0 2.7 3.1	972 13 78 8 1 65 242 123 42	863 4 50 10 9 30 134 151 48
10 11 12 13 14 15	1058 863 274 **146 43 843	529 332 91 2 17 286	130 1 1 15 15	2 129 1 15 15	1	119 73 68 2 219	7 15 67 2 214	112 58 .1	•••	408 129 22	8 7 1	footnote 1 of Table	4.1 3.3	487 284 89 ••• 17 258	51 53 43 50 52	3.8 1.6 3.0 3.7  2.8 3.6	23 118 79 34  5	40 189 88 22 ••• 4 84
7 8	**118 **75 43	113 89 24	113 89 24	29 12 17	84 77 7	•••	•••	•••	• • •		•••	See for	:::	60 38 22	•••	2.1 1.1 3.8	2	2 2
197-1 1 3 4 5	*3915 1115 743 *1260 *797	1433 400 363 368 302	850 247 89 275 239	762 246 45 270 201	88 1 44 5 38	583 153 274 93 63	419 153 114 90 62	164 160 3	•••		22 5 14 3	·	6.6 3.2 8.2	1387 391 332 365 299	55 58 53 60 49	3.8 3.9 2.6 4.8 4.0	1381 388 345 363 285	207 65 76 37 29
198 2 3 4 5 6 7 8	*5289 340 327 *558 425 *4356 *685 *771 *913 *914	2209 192 198 257 229 101 274 277 416 265	590 33 11 18 25 17 39 259 85 103	440 33 2 18 25 17 23 148 71	150 9 16 111 14	1537 143 187 204 191 84 235 14 331	670 50 33 140 34 26 149 9 85	864 91 154 64 157 58 86 5 245	3 2	82 16 35 13 4	59 10 10 1 1 15 16		4.2 4.1 5.7 3.8 3.6	1991 158 162 216 207 89 266 252 384 257	61 68 58 72 58 61 57 69 61 50	2.6 2.4 1.5 2.9 2.1 3.1 2.6 3.1 2.0	1718 135 161 171 101 62 221 254 379 234	606 36 52 54 52 32 77 96 140
199 2 3 4 5 6 8	*12627 **1792 *1498 1507 *1802 *2377 *881 943 *1827	6720 882 870 1049 1036 1115 339 649 780	6371 882 740 1049 1036 900 339 645 780	3759 583 453 254 435 627 327 395 685	2612 299 287 795 601 273 12 250 95	349 130 215	42  5  36	307 125 179	•••	•••	92 8 51 12 13 3		3.0 4.5 2.3 3.6 4.2	6316 851 799 1001 1001 1070 336 486 772	85 78 88 80 76 79 124 105 89	2.7 2.7 2.3 1.7 2.4 3.0 4.5 2.2 3.8	885 79 144 201 247 118 9 74	782 37 123 166 138 147 10 136 25
200 2 4 5 6 7	*6101 652 *932 *651 *727 526 *770 1843	3322 393 418 326 355 310 472 1048	1998 114 340 274 45 236 27 962	653 76 127 115 9 35 7 284	1345 38 213 159 36 201 20 678	1265 279 69 52 288 65 427 85	226 43 22 3 97 3 51	1037 236 47 49 190 62 375 78	1	59 9 22 9 18	100 10 7 8 9 13 19 34		3.9 4.0 3.4 3.6 3.8 4.5 3.8	3116 381 404 306 334 297 437 957	56 59 57 66 56 50 52 55	1.9 1.5 2.4 2.5 2.4 1.2 1.4	3166 384 386 313 342 308 456 977	780 110 92 48 62 104 108 256

## Table 2.—CHARACTERISTICS OF HOUSING UNITS, BY BLOCKS: 1960—Con.

<del></del>	T			All housi	ng units	by condi	tion and p	lumbing			<del></del>		Occ	upied hou	sing units		<del></del>	
***	1			Sound			Deter	orating		Γ	Ov	vner occupi		Ţ <sup>-</sup>	iter occup			<u> </u>
Blocks within census tracts	Total popu- lation	Total	Total	With all plumb- ing facil- ities	Lack- ing some or all facil- ities	Total	With all plumb- ing facil- ities	some	king or all ities No flush toilet	Dilap- idated	Total	Average value (dollars)	Average number of rooms	Total	Average con- tract rent (dollars)	Average number of rooms	Occu- pied by non- white	1.01 or more per- sons per room
201 .12 13 14	*768 **979	1016 404 355 257	1016 404 355 257	671 260 192 219	345 144 163 38	 	•••	***	•••	•••	2	-	***	943 354 336 253	80 87 68 85	4.0 4.0 3.5 4.5	121 14 99 8	50 12 30 8
201-1 1 2 3 4 5 6 7	*964. *951 *1073 *696 715 1109 330	2300 316 344 366 241 249 425 97 262	1005 215 39 43 174 188 97 249	839 215 39 ••• 43 147 110 96 189	166  27 78 1 60	895 99 303 200 11 75 194	815 99 297 159 11 62 174	80 6 41 13 20		400 2 2 166 187 43	41 22 4 21 1 7 2		5.8	2221 312 328 343 239 236 415 97 251	60 57 63 65 58 61 52 73 66	3.4.8 3.60 4.00 4.00 5.15	2219 304 329 361 237 237 404 95 252	380 51 52 63 40 39 90 11
202 3 4 6 7 8	536 *857. 431	1109 169 317 136 164 323	294 30 96 10 42 116	288 30 90 10 42 116	6	601 110 118 119 122 132	497 110 91 91 104 101	103 27 28 18 30	1	214 29 103 7	31 10 11 3 1 6		4•1 3•8 4•6 ••• 3•7	1027 157 294 123 158 295	44 46 50 36 34 48	3.2 3.5 2.8 4.2 3.4 2.9	430 155 188 4 32 51	288 51 94 31 39 73
203 1 2 4	*1742	847 815 32	846 814 32	502 470 32	344 344	1	.1	• • •	• • •	•••	25 25	į	5.4 5.4	812 781 31	70 68 128	2.9 2.8 4.5	89 87 2	107 104 3
204 5 8 9 10 11	*3301 *974 *115 *180 626 406 266 *734	1195 300 55 50 197 214 92 287	129 7 12 34 ••• 42 33	96 7 12 33 	33 1 31	443 2 21 16 3 126	344 2 5 16 3 44 274	99 16 82		623 291 22 194 46 59	19 3 2 2 3 1 8		4.5  4.5	1122 294 45 48 189 185 88 273	44 32 39 54 55 46 45	3.1 3.3 3.0 4.3 3.6 1.8 3.5 3.1	763 263 44 43 133 67 32 181	333 91 5 14 64 58 29
205 1 2 6 7 8	**6019 **268 **215 *1801 *1580 *1786 **369	2472 56 60 747 805 796 8	2288 56 60 565 803 796	1599 10 47 565 486 485	689 46 13 ••• 317 311 2	184 182 2	93 91 .2	91	•••		8 2 4 2	ote 1 of Table 1.	4.3	2430 55 60 740 790 777 8	103 50 62 123 93 99	3.5 3.3 3.1 4.7 2.7 3.2 1.4	454 .2 28 216 208	259 33 13 46 167
206 1 2 4 5 6 7 8 9 10	*7890 *1074 1298 519 370 329 *742 *876 *653 *555	3193 323 402 211 155 202 388 257 301 237	1650 152 1 141 125 191 319  289 110	715 152 1 68 59 26 107 134 47	935  73 66 165 212  155 63	1219 157 401 26 27 10 69 33 11 90	878 157 395 26  40 33 7 52	341 .6 .6 .27 10 29  4 38		324 14  44 3 1  224 1 37	94 5 12 8 5 7 9 3 11 11	See footnote	4.3 3.8 3.7 4.6 8.8 3.9 5.1  3.4 5.8	2970 315 380 197 144 186 359 242 279 203	54 39 49 51 56 57 54 55 52	2.7 4.0 3.6 2.9 2.7 1.5 2.0 4.3 2.2 2.8	2999 317 386 203 147 190 365 238 285 195	811 75 125 59 46 42 98 55 80 53
207 10 11 12	*3900 749 *1188 915 1048	276 2050 312 592 493 653	1695 191 592 259 653	1 1226 156 261 239 570	469 35 331 20 83	275 355 121 234	320 91 229	35 30 	•••	•••	12 2 1 1		3.3	255 1970 306 554 487 623	57 89 71 86 97 94	3.2 4.4 2.6 3.2 3.3	392 53 292 22 25	170 28 117 12
207-1 2 3 4 5 7	*6443 *468 484 *683 *1142 1135 *1235 *1236	2245 124 285 347 400 354 359 376	1255 124 285 346 99 311 5	789 124 59 108 99 311 5	466 226 238	604 1 262 43 57 241	507 206 43 56 202	97 1 56	•••	386 39 297 50	31 3 9 13 1 3		5.0 3.8 5.5	2192 120 268 328 395 351 359 371	54 62 48 58 55 47 47 63	3.6 5.6 1.7 2.4 3.3 4.2 4.6	2214 123 277 341 395 352 356 370	424 11 69 61 99 64 59
208	*10368 *1788 *1674 **1589 *1897 *2068 *1352	4180 741 614 651 647 860 667	1908 150 320 609 404 27 398	1091 130 187 319 289 18	817 20 133 290 115 9 250	2133 550 293 12 186 833 259	869 265 82 4 107 334 77	1253 285 211 8 79 499 171	11	139 41 1 30 57	136 16 18 34 26 23		4.7 8.1 5.1 4.0 3.7 4.3 4.5	3810 683 570 558 608 785 606	57 57 55 62 57 56 54	2.8 2.9 2.9 2.9 3.7 2.6 2.1	3926 698 586 581 634 805 622	965 165 163 122 126 243 146
209 2 3 8	*5698 417 1094 *285	1759 141 425 79	1669 106 425 37	1506 106 420 37	163	10	2 2	8	•••	80 33 42	35 1 15		3.5 2.7	1702 138 406 79	59 63 59 69	3.9 4.9 3.6 5.9	1388 121 377 62	385 12 68 9

#### Table 2.—CHARACTERISTICS OF HOUSING UNITS, BY BLOCKS: 1960—Con.

				All bousin	ıg units b	y conditi	on and pl	umbing	======	——— <u> </u>			Осси	pied hous	sing units			
Í				Sound			Deterio				Ow	ner occupi			ter occup	ied		1.01
Blocks within census tracts	Total popu- lation	Total	Total	With all plumb- ing facil- ities	Lack- ing some or all facil- ities	Total	With all plumb-ing facil-ities	Some facil With flush toilet	or all	Dilap- idated	Total	Average value (dollars)	Average number of rooms	Total	Average con- tract rent (dollars)	Average number of rooms	Occu- pied by non- white	or more per- sons per room
12	*639 3263	302 812	289 812	137 806	152 6	.8	• • •	8	•••	5	1 18		4.2	287 792	54 58	2.5 4.2	285 543	65 231
209-1 9 10 15	*2224 **246 *286 412 *864 416	955 83 115 195 379 183	411 19 79 130 182	357 19 79 78 181	54 1 ••• 52	387 9 45 116 216	98 5 8 26 58	288 3 37 90 158	1	157 73 51 33	10 1 1 6 2		4.3 4.5	926 81 112 187 365 181	60 55 51 51 66 67	2.8 3.8 2.8 2.6 2.4 3.3	926 82 103 187 371 183	216 18 33 55 101
210 5 6 7	*8824 2097 699 *3312 2716	2501 909 309 725 558	2501 909 309 725 558	2498 907 309 724 558	3 2 1		•••	• • • •	•••	•••	28 6 2 6 14		4.2 3.5 4.0 4.8	2469 900 307 719 543	74 86 88 60 65	3.5 4.2	2396 902 305 672 517	578 20 6 297 255
211 5 7 8 9 10	*13001 897 **1598 1325 4569 2125 1039 *1448	4393 383 460 424 1130 979 409 608	979 405	979 .405	1 1 *** *** ***	787 219 415  4	787 219 415 ••• 4 149		•••	247	13 1 1 3 8		4.1	4332 380 446 420 1118 974 409 585	83 57 59 101 70	4.1 5.0 4.2 3.7 3.7	1078 69 20 33 573 237 60 86	537 34 16 37 302 15 40 93
212 1 2 3 4 5	*6721 *1352 *2635 **218 1262 *1254	396	463 145 25	462 145 25	***	905 1 602 302	894 1 594 299	11 8	•••	271 202 69	33 8 16 5 4		4.2 5.0 4.1 4.8	2423 453 924 387 659	48 47 49	4.6 3.9 4.6	939 391	135 65
213 4 5 6 7 8 9 10 13	*1344 347 274 395 587 450	425 437 126 113 120 227 147 3 356	227	2 2 1 1 2 2 2 6 7 1 4 6 1 6 4	1 1 22	1303 423 426 115 83 91	90	25 .3 .3 .6 .3	•••	146 9 11 29 27	11	1 of Table 1.	3.9  4.3	1984 421 436 118 109 109 226 146 352	58 73 53 50 56 59 64	3.7 4.4 4.0 3.1 3.8 3.7 4.5	423 435 113 112 89 226 146 353	16 25 26 21 15 75
213-1 1*** 2*** 11*** 12***	369 415 887	201 130 7 245	190 130 5 82	90 6 76 2 82	100	365 13 133 219	12 132	82 1 1 80		50 30 20	1	98 £00	5.2	782 188 126 241 227	49 52 46	2.0 4.6 4.2	189 126 241	52 22 56
214						1	1	•••		•••	]			1288 1288				
216 1 2 3 4 5 6 8 9 10	*109 *74 *204 *163 *108 *58 *148 *245 *167	2 31 1 27 1 67 2 57 5 31 6 17 7 55 3 70 8 61	3 25 4 8 14 8 25 3 9 4 2 7 5	2 25 2 12 4 12 6 19 6 9 4 2 5 5 5	1 1 2 ••• 2 21 6 64 5 ••• 4 ••• 6 22	58 272 95 237 177 170 480 643 552	58 186 95 114 177 170 335 487 460	145 154 92		439 85 40	33		4.5 4.2 5.2 4.7 3.6	307 270 655 540 305 171 526 685 609	7 62 6 60 6 60 6 60 6 60 6 60 6 60 6 60 6	5-0 7 3-9 9 4-2 3-2 4-8 1 5-1 3-8 4-2 3-8	312 269 659 566 309 169 499 679 602	33 33 99 156 45 45 17 101 150 66
217 5 6 7	* 38 *108	B 18	7 1	0 6 9 5 1 6 3	5	331	11 326	•	:	161		5	3.4 3.6 3.6 3.4	126	8 8:	3 4.1	100	67
217-1	- 75	0 23	18 33 35 33 33			12	5 125		• • •	110	) <u> </u>		2.7	23	4) 5:	5 3.8	3 234	į) 56
218	*172 104 124 *21 *144 *114 *15	21 76 39 36 40 46 10 5 42 43 06 36 62 4	21 20 12 20 21 20	15 3 21 •• 29 12 59 45 36 20 30 13 18 9	0 2 8 7 2 3 9 6	5 57/ 1 35' 2 33: 1 22 1 19:	195 7 132 7 324 1 21: 2 19:	2 22	9	99 14 2 74 22	1 1 1 1 1 1 1 1 1 1 1 1 1 1 1 1 1 1 1	2	5-5 7-0 4-2 5-9	620 490 450 550 410 580 400	6 6 6 6 6 6 6 6 6 6 6 6 6 6 6 6 6 6 6	5 3 1 6 5 5 5 5 5 5 5 5 5 5 5 5 5 5 5 5 5 5	65: 3 49: 3 46: 9 56: 40: 3 37: 41:	5 119 7 63 5 67 5 119 2 77 6 35 2 92

## Table 2.—CHARACTERISTICS OF HOUSING UNITS, BY BLOCKS: 1960—Con.

**********		T		All hous	ing units	by condi	tion and	plumbing			<u> </u>							
Dr. I				Sound				iorating		1	Ov	vner occup			using unit			Т
Blocks within census tracts	nonu-	Total	Total	With all plumbing facilities	Lack- ing some or all facil- ities	Total	With all plumbing facilities	some	king or all lities No flush toilet	Dilap- idated	Total	Average value (dollars)	Average number of rooms	·Total	Average con- tract rent (dollars)	A	pied by non- white	1.01 or more per- sons per room
11	*1841	602	133	133		469	464	5	•••	•••	3		•••	559	58	3.7	560	143
219, 1 2 3 5 9 11 12	2131 *427 349 113 16 602 5	613 126 103 31 3	12	305 12  162 129		867 501 126 103 31 7	795 492 89 103 31  4	72 9 37  3		100	11 3 4 3	<u> </u>	4.7	1290 609 121 100 31 191	47 51	4,1 4,4 3,9 4,5 4,3 4,7	193 11 .5	272 130 20 17 4 21
220	*485 *2077 *1337 *1135 *1311 *967 519 *1069	4686 258 795 594 704 708 268 158 367 263	2074 208 211 170 568 350 151 7 59 263	843 117 100 87 107 71 142 7 47 128	1231 91 111 83 461 279 9 ••• 12 135	2064 50 448 281 136 357 50 43 234	1131 39 360 139 23 134 50 43 156	932 11 87 142 113 223  78	1	548 136 143 1 67 108 74	147 8 12 16 23 24 3 1 8 6		4.3 3.8 6.5 4.1 4.0 4.9 5.5 3.7	4335 238 742 514 625 674 265 152 350 255	58 59 54 60 54 59 77 51 60	3.0 2.3 3.5 3.5 1.6 2.1 5.4 4.6 3.6 4.4	240 744 528 638 .694 265	818 50 145 79 151 114 23 27 96 61
221 14 19	1388 747 641	569 377 192	290 288 2	201 199 2	89 89	278 89 189	233 47 186	. 44 41 3	1	1	9		5.9 5.9	553 363 190	67 75 52	3.3 2.8 4.3	376 367 9	75 39 36
221-1 2 3 4 5 6 8 12	*4541 *507 *395 640 *577 250 *759 572 *841	2124 189 193 312 295 126 362 330 317	1461 7 192 311 160 126 359 290	819 5 190 112 111 122 147 116	642 2 2 199 49 4 212 174	657 181 1 135  35 35	513 172 58	143 8 1 1 77 ••• 3 34	111	6	62 1  9 5 1 22 15		4.4 4.4 6.0 4.6 5.9	1952 176 193 294 282 124 324 292 267	57 55 57 51 75 66 58 50 51	2.7 3.8 2.7 2.6 2.8 2.8 1.9	2008 177 192 302 285 125 346 307 274	368 26 25 80 43 13 71 64
222 1 2 4 5 6 8	*6629 745 103 **209 *1284 *991 *1686 *1611	3349 459 118 66 498 410 816 982	1105 130 14 ••• 29 55 59 818	308 97 13 ••• 13 47 34 104	797 33 1 ••• 16 8 25 714	1620 315 104 20 469 199 353 160	540 52 16 18 186 95 156	1077 263 88 2 283 104 194 143	3	624 14 46 156 404 4	69 4 1 8 8 23 25	See footnote 1 of Table	3.9 4.3 3.1 3.6 4.3	3084 443 70 52 459 391 764 905	55 62 68 66 57 50 51 53	2.1 1.6 1.3 4.3 2.7 2.7 2.3 1.6	3134 438 69 49 467 399 784 928	799 82 15 11 166 104 197 224
223, 3, 4, 7, 8, 9, 10,	*10305 *1110 *1560 *1653 *2824 *1995 *1163	3208 434 511 545 813 565 340	1039 71 310 506 14 131 7	848 64 192 443 13 131	191 7 118 63 1	2114 312 201 39 797 432 333	1825 205 140 25 698 428 329	289 107 61 14 99 4	0 0 0 0 0 0 0 0 0 0 0 0 0 0 0	55 51 2 2	33 3 4 10 13 3	8	4.7 4.4 4.7	3126 422 483 527 797 557 340	63 82 70 66 55 50 66	4.3 3.9 4.3 4.4 4.5 4.6	307 89 58 43 72 15 30	533 50 86 64 166 95 72
224 2 3 4 5	*12904 *1761 6428 1341 *938 *1274 *1162	4338 788 1526 500 398 577 549	2605 156 1526 190 17 432 284	2027 75 1522 181 9 127 113	578 81 4 9 8 305 171	1075 499 60 166 118 232	416 167  41 106 15 87	657 332 19 59 102 145	2	658 133 250 215 27 33	110 20 46 3 5 12 24		4.0 3.9 4.2 2.0 4.1 4.0	4089 750 1477 468 370 539 485	58 56 60 55 56 56 60	3.1 2.2 4.2 3.5 2.7 2.4 2.1	4062 765 1399 469 374 549 506	1183 215 503 107 109 112 137
225,. 1 2 3 4 6 7 8 9 12 13 14	*10692 595 913 *1551 *1119 *635 *782 *822 *556 *1439 462 *1276	3827 212 440 494 392 227 277 281 210 166 517 172 439	3087 103 172 493 391 138 170 167 209 165 506 154 419	2674 87 108 471 391 135 166 150 130 149 359 133 395	413 16 64 22 3 4 17 79 16	678 51 265 1 1 89 107 114 1 1 10 18 20	457 51 103  1 63 78 113 1 1 8 18 20	221		62 58 3	72 5 16 3 1 3 5 6 7 8		5.9 9.8 5.2 6.2 9.5 6.3	3693 201 410 480 388 221 270 270 193 157 502 169 432	72 55 76 91 81 60 66 72 67 65 80 68	4.0 3.2 4.4 4.2 4.5 7 1 4.2 4.2 4.3 5 5 4.2 4.2 4.2 4.2 4.2 4.3 4.4 4.5 7 1 4.4 4.5 4.5 4.5 4.5 4.5 4.5 4.5 4.5 4.5	1191 138 306 135 45 64 78 111 86 5	555 39 131 49 33 30 35 28 24 14 52 50
226 2 2 4.,. 5 6	*9442 *1835 *1498 *1512 *1544 891 1274	4221 624 517 671 645 584 685	2131 439 242 190 423 605	1101 338 206 171 119 174	1030 101 36 19 304 431	1483 133 75 348 436 148 80	587 131 30 152 183 29 12	896 2 45 196 253 119 68	• • • • • • • • • • • • • • • • • • • •	607 491 3 81 19 13	114 3 9 17 26 18		5.1 4.4 4.5 4.5 4.5 4.5	3915 607 503 633 587 510 632	55 48 62 56 59 54	2.6 3.7 3.3 2.8 2.3 1.8 2.0	4019 610 512 649 611 525 645	943 129 147 131 150 113

#### Table 2.—CHARACTERISTICS OF HOUSING UNITS, BY BLOCKS: 1960—Con.

<del></del> 1				All housin	g units l	y condit	ion and pl	umbing	<del></del>				Оссі	ipied hou	sing units			
	ŀ			Sound			Deterio	orating			Ow	mer occupi	ed	Ren	ter occup	ied		<del></del>
Blocks within census tracts	Total popu- lation	Total	Total	With all plumb- ing facil- ities	Lack- ing some or all facil- ities	Total	With all plumbing facilities	Lack some facil With flush	or all	Dilap- idated	Total	Average value (dollars)	Average number of rooms	Total	Average con- tract rent (dollars)	Average number of rooms	Occu- pied by non- white	f.01 or more per- sons per room
7•••	**1088	495	232	93	139	263	50	toilet 213	toilet		25		5.8	443	51	2.2	467	101
227	*6661	2902	2629	1766	863	261	64	197	•••		120		6.3	2716	66	2.8	2783	
5 6 7 8 9 10 11	*738 **2247 **1113 806 *207 *445 *479 *626	382 741 473 436 137 239 162 332	330 741 467 347 137 238 162 207	108 733 405 187 32 76 130 95	222 8 62 160 105 162 32 112	40 89 1	54	36 35 1		12 12	24 29 12 14 5		6.2 6.3 6.2 3.2 8.1 6.4 7.1	365 723 435 388 125 223 157 300	61 62 74 65 55 62 78	2.0 4.1 2.9 2.4 1.4 1.8 4.3	375 728 457 414 116 227 159 307	382 76 63 22 33 15 42 11
227-1 1 2 3 4	2630 635 681 353 961	957 209 278 143 327	211 10 51 128 22	143 9 51 62 21	68 1 ••• 66	180 5 8 15 152	180 5 8 15 152		•••	566 194 219 153	6 2 		4.7	932 203 269 140 320	49 51 48	3.1	936 203 271 139 323	178 34 49 32 63
228 1 2 3 4 5 6	*9375 *1406 **1203 *1213 *1569 *1463 *1290 *1012 219	4342 631 421 689 670 776 611 443	601 338	1648 482 345 92 196 256 210 57	924 135 61 103 151 345 128	1210 13 15 127 196 144 262 362 91	607 11 7 54 112 91 99 165 68	601 2 8 72 84 53 163 196 23	1	560 1 367 127 31 11 23	141 17 20 45 16 13 24 6		5.5 4.1 7.8 5.2 4.8 6.9 4.3 7.0	611 390 582 650 707 538	50 64 60 61 53 66 57	3.1 2.5 2.4 3.4 2.8 2.7 2.5	624 665 706 562	127
229 2 3 4 5 8 9	733 *1887 *1887 *521 *1023 *926	481 182 316 608 532 217 419	481 181 314 523 532 216 227 385	130 213	93 97 172	295 1 2 85 1 1 192 4	1 145 3	50 1			61 1 8 11 2 3 10 6 20		5.4 5.0 5.3 3.5 3.9	437 166 314 585 526 206 373 365	60 83 77 55 77 73 62 62	4.0 3.5 4.1 4.3 5.0 3.5 3.3	66 127 413 432 202 299 109	57 15 12 92 57 41 81 86
230 2 3 4 5 6	*1958 *835 *2343 *2519 *441 *1669	682 263 908 717 266 603	407 1 736 585 3 542 551	394 1449 583 390	287 2 2 152 444	1677 275 181 147 131 263 61 23	254 181 115 130 263 28	33 21		122 81 25 1	14 14 9 2 18	Footnote 1 of	7.6 4.4 2.7 4.8 7.8	673 260 884 708 264 552 484	5 61 52 53 79 6 53 6 58	4.3 4.5 3.4 4.8 2.7 4.0	682 258 897 716 266 569 531	59 43 156 116 14 56 66
231	*2350 644 325 *654 49 534 *511 *60	0 1074 22 291 5 131 4 252 1 307 7 319 4 277 2 179 8 369	1 1009 1 238 1 124 2 252 7 307 5 207 7 102	903 3 236 4 121 2 251 7 111 7 200 2 95 12 12	106 2 3 1 196 7 7	104 175 167 190	32 53 6 6 6 6 6 6 7 163 31	333 111 111 159		2	18 18 13 13 13 14 15 15 15 15 15 15 15 15 15 15 15 15 15	3 3 3 3 2 3	5.62 5.55 5.75 5.75 4.53 4.53	1 102 2 26 124 2 25 25 25 26 16 16 3	82 7 93 4 52 5 62 7 58 8 83 63 5 63	3.4 3.1 3.6 4.0 1.9 2.6 2.6 4.3 2.6	283 126 235 290 309 266 176 332	92 29 11 26 21 38 53 16 50
17+•	**79 50					1						5	4.6					
231-1., 1., 2., 3., 4.,	*80 *71 *66	5 35 9 27 9 21 0 26	2 349 5 5 4 6	30! 1 5. 5 10	5 44 1 ••• 6 •••	10 19 22	3 2 102 1 191 4 221	2		12:		1	3.6	27 21 26	6 6. 1 6. 3 5.	2.9 3.9 5 4.1	340 274 1 214 5 26	103 58 50 39
232 2 3 4 5 6 7	88 260 159 63 *233 *90 *116	5 35 3 102 2 58 8 30 1 73 6 27 64 35	1 23 3 36 5 47 3 58 0 2	4 23 0 35 4 46 2 55 7 2	1 3 9 1 5 9 2 ••• 9 29 7 •••	111 28 110 30 14 21	6 116 8 286 0 116 1 30 2 136 4 21 6 10		2	37: 4- 22:	1   5   1   1   1   1   1   1   1   1	5	4.6 4.6 4.6 4.6 4.6 4.6	34 100 57 30 71 3 26 32	6 50 8 44 5 5 7 5 3 4	7 3 3 3 4 6 1 3 4 6 8 4 6 6 4 6 6 6 4 6 6 6 6 6 6 6 6 6	1 349 7 1016 5 58: 1 30: 3 736 5 26:	31 151 78 34 72 38 38 80
233 2 3 4 5	*183 79 65 *151	32 81 99 30 50 31	3 38 2 30 6 31 6 40	3 33 2 30 6 31 3 37	0 5: 2 ··· 4 : 2 3:	3 31	9 18	9 13	5	11	1 2	2 4 7 9	4.1	6 77 4 28 4 28 9 61	8 6 8 8 4 8 6 6	3 3.2 5 4.2 8 3.	2 78 2 14 1 15 1 61	8 87 5 20 6 43 5 131

# Table 2.—CHARACTERISTICS OF HOUSING UNITS, BY BLOCKS: 1960—Con.

<del></del>				All hous	ing units	by condi	tion and	plumbing					Occ	upied ho	using unit	9	<del> </del>	
Block	s		ļ	Sound	·		Dete	riorating			Ov	vner occup		т	nter occup		Т	T
withir census tracts	popu-	Tota	Total	With all plumb- ing facil- ities	Lack- ing some or all facil- ities	Total	With all plumb- ing facil- ities	some	or all lities No flush toilet	Dilap- idated	Total	Average value (dollars)	Average number of rooms	Total	Average con- tract rent (dollars)	T	pied by non- white	I.01 or more per- sons per room
6. 8. 9.	*44	5 18	6 181		35	15 5 19	15 5 11	8		•••	27 18 4		6.4	114 167 492	87 80 53	3.5 3.3 3.9	96	21 17 70
234 2., 3., 4., 6., 7.,	128: *253: *170: *43:	2 53 2 86 6 59 8 11	6 536 5 292 4 419 3 22	533 292 416 22	3	852 354 168 82 248	850 354 167 82 247	1	1	260 219 7 9 25	22 3 1 13 3		4.4	2821 528 863 573 110 747	61 73 48 87 55 49	4•1 4•3 4•2 4•6 4•5 3•3	528 864 584 113	326 18 111 69 24 104
235, 7, 8., 9, 10, 11, 12, 15, 17,	2419 556 **319 604 *586 *144 *277 *265	9 103 5 21 9 11 13 13 13 14 30 15 15 15 16 16 17 18 18 18 18 18 18 18 18 18 18 18 18 18	2 1030 216 4 114 284 7 105 2 44 8 81 9 79 5 28	1741 934 208 67 173 87 13 72 67 27	338 96 8 47 111 18 31 9 12 1	439 21 111 8 17 10 162	363 2 21 84 11 7 145	76  27 8 6 3 17		28 1 15 12	115 51 8 18 17 1 6 3		4.7 3.9 4.0 5.9 7.1 5.3	2390 953 207 106 281 196 51 91 86 204 215	70 74 75 63 63 91 66 70 71 61	3.9 4.5 2.6 3.9 2.6 3.9 4.5 4.5 4.6	2484 998 215 113 298 206 51 97 88 203	245 75 13 18 34 19 15 9 6 18
235-1 2 3 4	*421 *926 *559 .757	207 318 218 245	77 63 145 122	690 77 63 145 121 284	26  1 25	385 130 255	384 130 254	1	•••	196 73 123	19 3 8 6 2		3.9 3.6 4.3	1242 183 315 209 231 304	52 48 56 46 53 55	3.8 3.4 3.8 3.9 4.1 3.7	1254 186 312 217 235 304	173 16 57 25 41 34
236 4 5 6 7 8 9	237 *1083 901 1 1121 565 *1039	1830 88 343 333 3 379 197 427 62	33 38 379 197	764 3 38 379 197 147	***	1066 88 340 295	1064 87 340 295  279 62	1	1 1		16 2 8 5	of Table 1.	4.4.55.0	1811 85 335 328 379 196 425 62	50 46 48 43 53 53 53 54 43	3.9 3.9 4.7 4.0 3.4 3.8 4.1	1809 86 342 331 372 190 425 62	243 13 34 42 ••• 72 32 44 6
237	*8162 14 *1142 *929 *1901 1482 *1093 *1601	3056 4 425 420 638 515 392 662	2486 420 405 617 296 388 356	2402 419 345 604 293 385 352	84 1 60 13 3	562 11 21 21 21 219 4 305	412 2 9 21 74 3 303	148	2	8	80 12 15 5	See footnote 1 o	4.3 4.8 6.1 6.2	2901 400 358 630 509 389 611	67 79 58 60 74 85 55	3.9 4.1 3.6 4.3 3.3 4.4 3.6	1889  86 219 623 216 114 631	432 32 54 76 148 31 91
238	**3626 **3626	13 13	11	5 5	6		•••	:::	:::	2	:::		:::	13 13	43 43	3.2	2 2	:::
239 2 3 4 5 6 7 9	*2929 *547 475 529 429 *181 539 229	1183 242 171 209 186 49 227	896 199 137 133 186 49 95	775 146 136 117 158 49 91 78	121 53 1 16 28 ••• 4	287 43 34 76  132 2	232 42 34 52  103	55 1 24  29	***	•••	17 1 5 2 5 2 2 2		5.2 4.2 5.8	1142 225 166 204 176 49 225 97	63 58 64 57 64 95 63 63	3.8 3.4 4.5 3.9 3.6 5.7 3.7 3.1	1150 224 170 204 180 47 226 99	99 16 11 26 14 3 14
240	**3545 **3545	13 13	13 13	13	:::	:::	:::	•••		:::	:::			12	69 69	7•2 7•2		***
241 3 4 5 6 7 8	*7618 *1394 273 1156 *1450 1877 *1052 416	2871 474 82 553 507 681 412 162	2749 470 82 533 478 674 350	2547 448 82 442 478 658 290 149	202 22 91 16 60 13	55 2 20 29 .4	34 1  29 4	21		67 2 3 62	55 14 2 8 4 22 4		4.5 4.9  4.0 	2782 458 80 529 499 652 403 161	77 62 117 85 91 64 70	4.1 4.2 6.3 3.2 4.5 4.1 4.0 4.3	1271 399 4 99 46 446 271 6	265 59 1 53 36 66 43
243 2 3 4 5 6 10	*4943 809 *390 *308 *1075 *1224 *199 *101 *837	1730 273 128 97 316 473 97 377 309	1457 90 77 72 308 471 93 37 309	1328 90 77 71 303 376 73 36 302	129 ••• 1 5 95 20 1 7	249 183 27 25 8 2 4	244 182 27 25 8 2	5	* 0 * 0 * 0 * 0 * 0 * 0 * 0 * 0 * 0 * 0	24	55 4 6 4 3 7 15 24		6.5 4.7 7.6 7.5	1654 269 116 93 312 456 79 35	61 56 48 95 57 67 74	4.1 4.3 4.6 4.1 4.6 3.7 2.7 4.3	1610 270 114 63 302 455 68 36 302	175 29 15 11 46 51 7 2

## Table 2.—CHARACTERISTICS OF HOUSING UNITS, BY BLOCKS: 1960—Con.

				All housin	g units b	y conditi	on and pl	umbing		<del> </del>			Occu	pied hou	sing units			
	Ì			Sound		· ·	Deterio	rating			Ow	ner occupi	ed .	Ren	ter occup	ied		1.01
Blocks within census tracts	Total popu- lation	Total	Total	With all plumb- ing facil- ities	Lack- ing some or all facil- ities	Total	With all plumb- ing facil- itics	Lack some facili With flush toilet	or all	Dilap- idated	Total	Average value (dollars)	Average number of rooms	Total	Average con- tract rent (dollars)	Average number of rooms	Occu- pied by non- white	or more per- sons per room
243-1	3652 3652	985 985	985 985	985 985	***	•••	***	• • •	***	• • • • • • • • • • • • • • • • • • • •	12 12		4.0 4.0	967 967	82 82	4•1 4•1	948 948	200 200
245 2 3 4 5 7 8	*14457 846 1255 939 *1165 *1404 *775 461 *1290	5448 453 584 350 348 520 295 167 583	4038 421 447 349 345 348 295 166 339	166 283	403 193 16  2 36	1394 18 137 1 3 172 1 244	1117 3 137 13 150  1 73	274 15 22	3	16	92 9 9 2 9 7		4.5 3.9 3.0 5.1 4.6	5261 443 570 344 337 513 294 164 554	78 79 71 63 75 76	4.1 4.8 4.0 4.1 4.6 2.9	1695 14 9 11 19 70 4 3 345	486 28 20 31 36 31 16 8
10 11 12 13 14 15	*1715 *246 434 1790 237 *1737	551 85 158 608 90 594	145	63 118 122 90	6 22 40 23	264 • • • • 462 • • • •	260 398 91	4 64	•••	1		1	4.3	539 69 128 584 89 57	98 98 96 60 63	5.2 5.2 3.9 4.8	352 88	1
247 1.,. 2 3 4 5 6.,.	*6661 **196 18 886 *1236 1374 1564	348 42: 468	344 42 46 57	8 347 420 465 575	1 1	68  2 35 31	2 35	13	• • •	2	4 · · · · · · · · · · · · · · · · · · ·		4.3 4.2 4.6 4.2	341 410 450 59	8 8 8 8 8 8 8 8 8 8 8 8 8 8 8 8 8 8 8	4.1 4.1 4.6 4.6 4.6 4.6	52	12 19 16 32
249 2 5	1682 346 758 578	13:	8- 15-	4 84 5 156		292 49 77 166	48 77			• •			9.6	13 23	0 6°	7 3.9 1 4.3	111	12
251 3 4 7 8 9 10	70 43 **4 *14 58 *42	7 28 4 20 6 6 6 5 25 9 15 9 26	7 14 5 13 • • • • • • • • • • • • • • • • • • •	1 14: 5 13: 4 13: 6 26:	5 9	103 70 40 104	102 70 40 67 1 126	37	7	1	7 12	1 of Table 1.	4 - 4 - 5 - 4 - 6	27 19 6 23 11 12 26	6 5 7 8 0 6 0 5 1 5	7 3.1 6 3.1 1 3.1 7 3.1 6 3.1	2 3 3 5 5 5	29 1 4 7 1 33 1 22 1 39
253 2 3 4 5 6 7, 9	108 *72 41 93 108 10 *79	3 33 9 21 2 17 5 35 3 36 3 32 6 32	7 32 2 10 5 17 2 28 8 34 8 32	6 32 1 10 2 17 1 28 7 34 8 3 7 32 52 5	5 1 1 · · · · · · · · · · · · · · · · · ·	1 11 7 2 • • • • • • • • • • • • • • • • • • •	1 109 3 7 1 7 1 2	3	2		1	8 4 9 8 9 8 9 9 9 9 9 9 9 9 9 9 9 9 9 9	4 • • • • • • • • • • • • • • • • • • •	1 32 20 5 16 2 34 36 30 31 7 29	9 5 8 6 7 4 8 4 7 8 8 7 6	6 4.1 4 4.6 6 3.1	7 1 1 1 1 1 1 1 1 1 1 1 1 1 1 1 1 1 1 1	3 33 5 26 2 9 2 20 3 28
10 12 13 14 15	57 118 103	16 47 51 42 52 1	4 46 19 4: 52 1:	20 46 19 46 16 41 20 12 28 29	6 •••	1 3	4 1 3 1 2 3		1	: ::	1	3 6 8 1 6	5.	0 46	3 6 9 6	8 4. 9 3. 9 3. 1 3.	8 7 7	3 15 5 36 4 24 1 6 5 33
255 2 3 4 5 8 9 10 11	30 7: 21 11: 44 **17 *7	04 1 36 2 34 1. 29 4 09 1 97 2 31 3 08 2 12 1	10 1 68 2 23 1 19 4 86 1 81 0 58 2 81 1	10 10 58 26 23 12 17 41 86 18 96 96 01 29 58 24	99 88 ••• 17 ••• 86 ••• 96 ••• 95 46 1	1862	2 18 18 1	2				11138882113	3.	10 20 12 12 13 14 19 17 8 20 17	99 9 57 8 20 9 16 7 76 5 773 8 777 7	12 3. 14. 15 4. 17 3. 17 3. 18 3. 18 3. 18 3. 18 4. 18	8 1 4 8 7 8 4 1 1 3	26 121 1 5 21 1 5 21 2 38 2 18 4 21 3 19 1 6
257													1					
7• 8• 9• 10•	** *** *** ** *** *** ** *** 12	124 32 111 2 102 2 102 2 103 2 104 2 105 2 106 2 107 2	76 20 46 43 91 91 191 186 346	7 221 2 74 291 2 186 1 15 335 3 261 2	22 4	3 99 2 22 8 2	96 93 24 22 22 2 17 25 57 5	57 5 17	59	3	15 1:	11 3 4 24 35 8 1	4. 4. 4.	3 32 2 2 0 2 2 2 1 8 3	48 43 39 55 86 55 42 23	50 4. 59 4. 57 4. 65 4. 65 4. 56 4. 56 4.	1 1' 5 1 5 2	79 444 9 36 4 24 6 46 3 26 3 11 16 61 9 41

#### Table 2.—CHARACTERISTICS OF HOUSING UNITS, BY BLOCKS: 1960—Con.

		!		All housi	ng units	by condit	ion and p	lumbing					Occı	pied hou	sing units			
61.1				Sound			Deteri	orating			Ow	mer occupi	ed	Ren	ter occup	ied		1.01
Blocks within census tracts	Total popu- lation	Total	Total	With all plumb- ing facil- ities	Lack- ing some or all facil- ities	Total	With all plumb- ing facil- ities	Laci some facil With flush toilet	or all	Dilap- idated	Total	Average value (dollars)	Aver- age num- ber of rooms	Total	Average con- tract rent (dollars)	Average number of rooms	Occu- pied by non- white	or more per- sons per room
12 13 14	989 811 720	307 297 253	303 3 143	271 3 143	32	4 294 110	4 238 110	56	•••	•••	18 11 3		4.3 5.3	287 284 249	63 61 61	4•1 3•6 4•1	40 68 3	46 40 34
263 1 2 6 7 8 9 10	*6563 487 *346 697 572 578 114 619 480 733	2482 164 100 247 189 222 39 236 174 304	2194 164 99 237 176 167 37 151 112 304	2163 139 99 237 176 164 37 151 112 304	31 25 3	283 10 12 54 2 85 62	283 10 12 54 2 85 62		•••	1	34 4 2 2 2 2 11		4.0	2437 157 95 246 187 219 39 223 174 298	72 67 79 66 64 79 57 67 68 72	4.0 4.3 5.1 4.6 3.9 4.6 3.7 3.7	40 8 1 4 1 4 1 4 3	182 20 11 20 16. 13 2 27 20 15
13 15 16 18	671 409 609 248	279 157 253 118	278 98 253 118	277 98 251 118	2	1 57	1 57	•••	•••	2	5 1 1		4.4	274 156 252 117	78 81 71 91	3,7 4.0 3.8 3.7	2 2 9	14 9 14 1
265 2 3 4 5 7 8 9 11	*7990 *1429 640 856 373; 912 498 486 846 *827 539	2915 515 217 317 145 384 177 187 270 255	2363 515 215 60 126 384 177 187 215 255	2329 492 215 600 126 384 176 187 215 255	34 23 1	552 2 257 19  55	530 2 257 19  55	22 ••• ••• ••• 14 8			22 1 1 1 1 2 4 12		5.3	2877 514 214 315 381 173 185 265 243 218 224	76 72 86 62 76 95 67 77 72 84 70	4.2 4.4 4.9 3.7 3.4 4.4 4.9 4.8 3.8 3.7	33 6 23 .3 1 5 1 4 4 2 5	173 23 6 22 5 36 13 7 16 13
267 2 3 6 8	**2495 267 596 584 218 **830	885 102 250 261 84 188	712 7 250 235 76 144	710 6 250 234 76 144	1	173 95 26 8 44	169 93 24 .8 44	.2	•••		12 8 3	Table 1.	2-8	869 101 242 257 83 186	86 83 99 71 78 95	3.4 3.2 3.1 3.4 3.6 3.9	.8 1 2 2 3	104 21 28 19 11 25
269	*9036 *871 802 701 **532 428 669 513 514 710	3348 316 316 252 163 174 247 185 214 255	2866 315 316 252 163 167 213 158 214 255	2552 288 290 245 147 138 213 213 164 255	314 27 26 7 16 29	437 .1 .6 34 27	233 1  3 3 27	201    	3	45	103 15 4 4 3 19 8 8 2	See footnote 1 of T	5.0 4.7 4.8 4.3 6.5	3178 297 304 244 156 147 237 177 205 252	63 63 62 62 62 64 60 53 60 64	3.6 3.6 3.9 3.9 3.5 3.9 4.0 3.5	.5	468 50 40 29 23 18 24 14 23 24
10 · · · · 11 · · · · · 12 · · · · · 13 · · · · · 14 · · · · 15 · · · · · 16 · · · · · · · · · · · · ·	*722 *380 648 342 503 455 246	258 158 210 133 188 182 97	200 80 75 69 110 182 97	67	69 18 1 2 17 51	58 75 135 64 37	53	43 58 25 11 30	1 2	3 ••• 41	1 13 6 11 5		5.5 6.3 5.3 3.6	254 153 193 125 162 176 96	73 60 60	3.5 3.0 3.8	.3	55 32 47 18 56 11
271 2 3 4 5 6 7 8	*8168 *532 651 *424 342 936 786 434 *345 *483	3004 177 239 161 145 382 333 178 127 174	2972 177 238 161 145 382 333 178 126 173	2957 176 238 161 145 382 332 178 126 173	15	31 1 ••• ••• 1		1		1	36 1 3 2 2 2 8 2 5		5.5  3.5 	2951 176 236 158 142 380 324 176 120	69 64 62 73 95 99 77	4-0 3-9 3-7 3-4 3-3 3-2 4-1	2	26 20 7 17 17 19 8
10 11 12 13 14 15 16 17 18	556 *340 622 152 *311 215 350 251 438	192 132 237 44 88 72 119 76 128	191 131 236 44 88 72 119 76		7  3 1 2	1 1	1		•••	1	7 1 		8.4	184 130 235 44 88 72 114 75	67 72 62 63 59 66	3.7 4.1 5.0 4.9 5.2 4.5	1 2 1 1 2 1	15 20 6 4 2 6
273 2 3 5 6 7 8	*7247 **50 1007 1033 2126 553 803 1675	3082 398 437 904 232 334 777	328	3073 397 437 904 232 328 775	2	1	6	1	•••	•••	14 ••• 1 3 4 2		3.8	3046 397 434 896 226 329 764	135 81 78 72 79	3.5 3.3 3.6 3.7 3.7	3 1 .6	29 26 43 20 19

## Table 2.—CHARACTERISTICS OF HOUSING UNITS, BY BLOCKS: 1960—Con.

				All housi	ng units	by condi	tion and p	olumbing			T		Осс	upied hou	sing units		· · · · · ·	
				Sound			Deteri	iorating			0,	vner occupi					T	r
Blocks within census tracts	Total popu- lation	Total	Total	With all plumb- ing	Lack- ing some or all	Total	With all plumb-	Lac	king or all lities	Dilap- idated	Total	Average value	Aver- age		Average	Aver- age num-	Occu- pied by	1.01 or more per-
				facil- ities	facil- ities		facil- ities	With flush toilet	No flush toilet		Total	(dollars)	ber of rooms	Total	tract rent (dollars)	ber of rooms	non- white	son per roor
75 1 2 3	3382 595 774 2013	1454 258 333 863	1454 258 333 863	1450 257 333 860	4 1 •••	* * * *	•••	•••	•••	•••	9 4 3 2		5-2	1435 252 327 856	119 98 95 135	3.7 3.4 3.5 3.9	.2	
77 1 2 3 4 5 6 8	*5547 **122 442 832 870 782 674 806 259 760	2026 3 172 312 329 279 259 299 292 281	2020 171 310 329 277 259 299 299 280	2017 170 310 329 277 259 298 92 280	1	5 2	5 12 2			1	28 2 2 1 21		4.3	1993 170 310 328 258 257 295 92	63 64 62 59 70 62 67 63 60	3.7 3.2 3.6 3.7 4.3 3.7 3.4 3.7 3.6	15 25 25 2 5 2 5	2
1 2 3 4 5 6 7 8	*9962 *2075 113 701 613 649 369 449 649 *564	3954 745 42 254 203 239 157 184 257 206	3931 739 42 254 203 239 157 184 256 206	3899 738 42 254 203 239 157 184 256 181	32	22 5	22 5			1	72 6 2 10 14 7		4.0 4.0 3.9 3.7	3768 735 42 251 192 224 150 183 254	76 69 70 66 65 66 75 85 65	3.9 3.9 4.9 5.9 4.5 5.7 5.5 5.5 5.5 5.5 5.5	58 11 2 17 25	
10	1386 793 694 513 394	533 345 311 311 167	532 345 296 311 167	526 345 296 311 167	6	1 15	1 15		•••	•••	15 3 5 1		5.8 2.6	516 338 300 218 164	76 116 67 70 110	3.4 3.0 3.0 3.2 3.4	16 13	
2	2988 12 1985 991	1228 5 790 433	1227 5 790 432	1227 5 790 432	•••	1	1 ••• 1		***	***	20 19 1		4 • 1 4 • 1	1205 5 768 432	106 114 94	3.5 4.6 3.6 3.2	9 ••• 6 3	
1 3 4 5	6121 761 1484 826 2229 821	2463 279 612 336 876 360	2454 279 610 333 872 360	2454 279 610 333 872 360	•••	. 8 2 2 4	8 2 2 4	•••	•••	1	7 1 1 ••• 3 2		3.1	2430 276 604 331 863 356	73 70 86 63 75 60	3.2 3.5 3.2 2.9 3.3 3.1	28 8 .5 13 2	ž
1 2 3 4 5	*6524 677 1384 1604 1713 *753 393	2603 265 581 602 692 279 184	2347 265 580 576 471 271 184	2343 264 580 576 470 271 182	1	256 1 26 221 8	254 1 26 219 8	2	•••	***	32 6 4 5 9 4		3.1 3.5 3.6 3.0	2558 256 574 597 678 274 179	63 63 61 62 62 63 76	3.3 3.4 3.2 3.4 3.2 3.5 3.0	20 4 6 3 2 2	3
1 2 3 4 6 7 8	*4383 728 *1126 665 841 338 177 186 322	1805 304 479 277 345 130 71 75	1804 304 478 277 345 130 71 75 124	1803 304 477 277 345 130 71 75 124	1	1	1				22 4 12 3		3.6	1774 300 472 263 342 130 68 75	75 70 69 68 88 82 79 76 86	3.4 3.4 3.2 3.3 3.2 3.6 3.8 3.7 3.9	7 1 1 2 3	
39 3 6 9 16	*5346 **99 576 **140 257 15 4259	1536 31 201 42 83 11 1168	1452 31 201 42 1 9 1168	1446 31 201 42 1 3	6	84 82 2	83 82 1	1	•••	•••	52 7 45		3.6  3.8	1474 31 194 41 81 7 1120	89 72 94 114 58 37	3.8 3.6 3.5 3.5 3.5 3.1 3.8	425 1 13 2 *** 1 408	3: ; ;
1 2 3 4 5 6 7	10188 1157 1294 1722 929 257 1309 1722 1798	3695 430 492 673 333 72 450 605 640	3686 430 492 670 332 70 449 603 640	3681 430 490 670 332 70 449 601 639	2	8 3 1 1 1 2	8  3 1 1 1 2		•••	1	75 2 43 6 1 1 8 2		3.4 3.3 3.3 3.3	3606 423 446 666 332 71 441 599	60 53 62 55 59 62 58 63	3.6 3.3 3.3 3.2 3.9 5.5 3.9	58 9 2 3 4 1 33	5 14 14
2 3	*7800 1090 213	2947 415 73	2281 415 73	2281 415 73	•••	666	662	4	•••	:::	29		3.7	628 2904 411	65 62 58	3.4 3.1	22	4

				All hous	ing units	by condi	tion and	plumbing		~ ~			Occ	rupied ho	using unit			
		1		Sound			Deter	iorating			0	wner occu						
Blocks within census tracts	popu-	Total	Total	With all plumb- ing facil- ities	Lack- ing some or all facil- ities	Total	With all plumb- ing facil- ities	some	king or all lities No flush toilet	Dilap- idated	Total	Average value (dollars)	Average	Total	Average contract rent (dollars)	Ι.	Occu- pied by non- white	1.01 or more per- sons per
4 5 6 7 8 9 10	1021 414 14 1298 1426 935 559	354 180 6 456 566 348	6 399	353 180 6 399 386 112	•••	57 180 236 192	57 176 236 192	4		•••	13 1 1 1 5		4.5	321 341 179 5 451 556 345 222	61 58 69 41 63 64 61	3.4 3.7 3.1 2.0 3.4 3.3 3.4	3 2 ••• 3 1 7	46 58 21 2 87 79 59
295, 1 2 3 4 5 6 7	672 898 *1317 *1259 968		3124 290 356 534 490 378 382 431 263	3103 289 355 534 490 378 382 412 263	21	1	1			0 0	42 4 13 7 3 2 1		4.5 4.3 4.1	3070 286 343 522 487 373 380 419 260	74 72 81 84 64 .89 61 67	3.4 3.5 3.7 3.5 3.5 3.5 3.4	8 .1 2 1 2 2	324 27 27 31 83 29 53 46 28
297	453 453	141 141	141 141	140 140	1	:::	•	***	•••	:::	2			139 139	59 59	4•1 4•1	•••	25 25
301	3	1	•••	:::		•••			• • •	:::	:::	Table 1.	•••	• • •		•		•••
303 3 4 5 6 7 8 10	*4686 198 932 368 1042 *341 436 471 *549 *349	1809 73 341 149 392 127 178 188 226 135	1807 73 341 149 392 127 177 188 225 135	1806 73 341 149 392 127 176 188 225 135	1	1	1		•••		31 1 1 4 5 7 9	See footnote 1 of Ta	3.3  3.2 3.1 3.6	1768 72 338 148 387 121 166 178 223 135	73 70 63 60 70 75 75 75 94 80 76	3-6545224415 3-53-53-53-53-53-53-53-53-53-53-53-53-53	13	234 8 52 19 43 19 26 23 28 16
307 1 2 3 4 5	*4696 3 1178 *1028 494 1061 932	1788 1 424 371 186 400 406	1727 424 369 186 400 347	1726 424 368 186 400 347	1	59	61	•••			53 20 11 10 12		4.7 3.4 5.6 7.8 3.4	1726 403 356 174 387 405	97 89 91 112 110 92	3.5 3.6 3.4 3.3 3.6 3.3	.3	189 68 49 20 26 26
2., 3 4 5 6 7 8 9 10	*8128 562 *198 672 171 867 243 377 40 1049	2662 153 68 244 54 319 88 129 12 430	2427 153 68 88 54 317 15 128 12 430	2423 153 68 86 54 317 15 128 12 430	2	173 107 2 60 1	171 105 2 60 1	2		49	163 2 5 33 7 29 16 3 7		6.2 5.8 6.3 4.7 7.2 7.0	2488 151 63 209 47 286 72 126 5	75 83 50 63 64 54 74 68	3.5 3.7 3.6 3.3 3.6 3.2 3.8 4.8 3.1	352 49 1	486 41 9 40 13 56 11 23
15	3212	907	907	905 905	2		3	***	:::	:::	6		5.7 3.6	252 898	67 88	3.7 3.7	293	47 193

U.S. CENSUS OF HOUSING: 1960

Series HC(3)-276

CITY BLOCKS

# Queens Borough New York City


Prepared under the supervision of WAYNE F. DAUGHERTY, Chief Housing Division




U.S. DEPARTMENT OF COMMERCE Luther H. Hodges, Secretary

BUREAU OF THE CENSUS

Richard M. Scammon, Director (From May 1, 1961) Robert W. Burgess, Director (To March 3, 1961)







## BUREAU OF THE CENSUS

RICHARD M. SCAMMON, Director (From May 1, 1961)
ROBERT W. BURGESS, Director (To March 3, 1961)

A. Ross Eckler, Deputy Director
HOWARD C. GRIEVES, Assistant Director
Conrad Taeuber, Assistant Director
Morris H. Hansen, Assistant Director for Statistical Standards
Charles B. Lawrence, Jr., Assistant Director for Operations
Walter L. Kehres, Assistant Director for Administration
Calvert L. Dedrick, Chief, International Statistical Programs Office
A. W. von Struve, Acting Public Information Officer

#### Housing Division-

WAYNE F. DAUGHERTY, Chief
DANIEL B. RATHBUN, Assistant Chief
BEULAR WASHABAUGH, Special Assistant
MILTON D. LIBBERMAN, Chief, Coordination and Research

Decennial Operations Division—GLBN S. TAYLOR, Chief Electronic Systems Division—Robert F. Drury, Chief Field Division—Jefferson D. McPike, Chief Geography Division—William T. Fay, Chief Population Division—Howard G. Brunsman, Chief Statistical Methods Division—Joseph Steinberg, Chief

Library of Congress Card Number: A61-9347

#### SUGGESTED CITATION

U.S. Bureau of the Census. U.S. Census of Housing: 1960. Vol. III, City Blocks.
 Series HC(3), No. 276.
 U.S. Government Printing Office, Washington, D.C., 1961.

For sale by the Superintendent of Documents, U.S. Government Printing Office, Washington 25, D.C. or any of the Field Offices of the Department of Commerce - Price 1.00.

Table 1.—CHARACTERISTICS OF HOUSING UNITS, FOR NEW YORK CITY, BY BOROUGHS: 1960

CONDITION AND PLUMBING  Sound		Richm Borou	Borough	Qucens I	nattan ough	Manh Boro		Broo Boro	orough	Bronx B	k City	New Yor	
CONDITION AND PLUMBING  Sound	Percent	Total	Percent	Total	Percent	Total	Percent	Total	Percent	Total	Percent	Total	Subject
Sound	100,0	65,156	100.0	617,240	100.0	727,401	100.0	875,619	100.0	473,003	100.0	2,758,419	All housing units
Sound												,	CONDITION AND PLUMBING
With all plumbing facilities	86.6	56,446		- 1				737,553	87.4	413,170	84.5	2,330,847	Sound
Lacking some or all facilities   125,955   4,6   6,957   1,5   35,553   4,1   67,839   9,3   14,189   2,3   1,4,189   2,5   1,5	84.5		l [		64.4	468,323	80.2	702,000	85,9	406,213	79.9	2,204,892	
Deteriorating	2.2			14,189	9.3	67,839	4.1	35,553	1.5	6,957	4,6		-
With all plumbing facilities 277,498 10.1	10.6			1 1	20.7	150,436	12.7	111,056	10.4	49,415	12.4	343,324	7
Lacking some or all facilities   65,826   2.4   3,376   0.7   18,667   2.1   39,555   5.4   3,221   0.5   1,000	9,0	5,895	1	i '	15,2	110,881	10.6	92,389	9.7	46,039	1 1		
With flush toilet	1.5	1,007	1 1		5.4	39,555	2,1	18,667	0.7	3,376	2,4	1	
No flush toilet	1.3	871	0.5	3,177	5.4	39,043	2.1	18,512	0.7	3,299	2.4	, ,	_
Dilapidated		136		44	0.1	512		155		77	ll		
Occupied housing units 2,654,817 100.0 463,247 100.0 850,739 100.0 695,772 100.0 583,328 100.0 61,73  TENURE  Owner occupied 578,085 21.8 59,534 12.9 198,482 23.3 26,405 3.8 256,388 44.0 37,27  Renter occupied 2,076,732 78.2 403,713 87.1 652,257 76.7 669,367 96.2 326,940 56.0 24,45  COLOR  White 2,302,356 86.7 415,673 89.7 741,029 87.1 542,461 78.0 543,608 93.2 59,58  Nonwhite 352,461 13.3 47,574 10.3 109,710 12.9 153,311 22.0 39,720 6.8 2,14  PERSONS PER ROOM  1.00 or less 2,329,757 87.8 392,321 84.7 740,686 87.1 603,386 86.7 537,160 92.1 56,20  1.01 or more 325,060 12.2 70,926 15.3 110,053 12.9 92,386 13.3 46,168 7.9 5,55	2.8	1,808	0.7	4,209	5.6	40,803	3.1	27,010	2.2	10,418	1 1	1	
Occupied housing units         2,654,817         100.0         463,247         100.0         263,247         100.0         263,247         100.0         263,247         100.0         263,247         100.0         263,247         100.0         2578,085         21.8         59,534         12.9         198,482         23.3         26,405         3.8         256,388         44.0         37,27           Renter occupied         2,076,732         78.2         403,713         87.1         652,257         76.7         669,367         96.2         326,940         56.0         24,45           COLOR           White         2,302,356         86.7         415,673         89.7         7/41,029         87.1         542,461         78.0         543,608         93.2         59,58           Nonwhite         352,461         13.3         47,574         10.3         109,710         12.9         153,311         22.0         39,720         6.8         2,14           PERSONS PER ROOM           1.01 or more         2,329,757         87.8         392,321         84.7         740,686         87.1         603,386         86.7         537,160         92,1         56,20           1.01 or more <t< td=""><td></td><td></td><td></td><td></td><td></td><td></td><td></td><td></td><td></td><td></td><td></td><td></td><td>Diapidated</td></t<>													Diapidated
Owner occupied	1,00,0	61,731	100.0	583,328	100.0	695,772	100,0	850,739	1.00,0	463,247	100.0	2,654,817	Occupied housing units
Color  White													TENURE
Color  White	60.4	37,276	44.0	256 388	3 8	26 406		300 100				] .	
COLOR  White	l .	24,455	1 1	1		,	l i			, ,	1		
White				220,11	, ,,,,	00,,50,	10.1	0,2,2,7	67.1	403,713	78.2	2,076,732	Renter occupied
White													COLOR
White	96.5	59,585	93.2	543,608	78.0	542,461	87.1	7/1 029	sto 17	/1E 600	0.0		
PERSONS PER ROOM  1.00 or less 2,329,757 87.8 392,321 84.7 740,686 87.1 603,386 86.7 537,160 92.1 56,20 12.2 70,926 15.3 110,053 12.9 92,386 13.3 46,168 7.9 5,50 5,50 5,50 5,50 5,50 5,50 5,50 5,5	3.5	2,146		1 -			i					1 ' '	
1.00 or less				,		155,522	1	109,710	10.5	47,276	13,3	352,461	Nonwhite
1.00 or less 2,329,757 87.8 392,321 34.7 140,660 07.1 005,360 12.9 92,386 13.3 46,168 7.9 5,52													PERSONS PER ROOM
1.00 or less 2,325,757 67.6 352,752 57.7 1.01 or more. 325,060 12.2 70,926 15.3 110,053 12.9 92,386 13.3 46,168 7.9 5,55	91.0	56,204	92,1	537,160	86.7	603.386	87.1	740.686	84. 77	302 321	gn n	9 300 000	1.00 1
1. bl of more	9.0	5,527	7.9	46,168		1 '	1				1	1 -	
AVERAGE NUMBER OF ROOMS	1					1.0,200		110,05	`\	70,920	12.2	325,060	1.01 or more
													AVERAGE NUMBER OF ROOMS
Owner occupied	в	5.8	3	5,8	2	5.2	,	5.	5	5.		5.7	Owner counied
Owner occupied.	2	4,2	7	3.7	e	3,2	.		1	II	1	i	<del>-</del>
Renter occupied	1	1		1		1	1	"	1	"	1	.  3.3	Renter occupied
VALUE AND RENT													VALUE AND RENT
Average value		15,700		1 ′	)	(1)	lo	17,70		17,60	,	18,000	Average valuedollars.
Average contract rentdollars 76 68 67 85 87	<u> </u>	74	7	87	5	8:	7	6	. 1	11 -	1	1 '	-

NOTE.—On the map for Queens Borough approximately 13,220 blocks are identified.

Evidence indicates that owner-occupied units in Manhattan are predominantly in "cooperative" apartments. Since it was not feasible to process the data to exclude "less units, value data are not shown for Manhattan. In the New York City total, data includes values for cooperatively-owned units.

#### Table 2.—CHARACTERISTICS OF HOUSING UNITS, BY BLOCKS: 1960

				All housir	g units	by condit	ion and p	lumbing	- <del> </del>				Осел	pied hou	sing units		·····	
				Sound			Deteri	orating			Ov	ner occupi	ed	Ren	ter occup	ied		
Blocks within census tracts	Total popu- lation	Total	Total	With all plumb- ing facil- ities	Lack- ing some or all facil- ities	Total	With all plumb- ing facil- ities	Lack some facil With flush toilet	or all	Dilap- idated	Total	Average value (dollars)	Average number of rooms	Total	Average con- tract rent (dollars)	Average num- ber of rooms	Occu- pied by non- white	or more per- sons per room
1	•••	•••	•••	•••		• • •	•••			•••		• • • •	•••		•••	•••		
2	1984 253 212 188 144 157 300 176 319	743 87 88 72 49 55 116 60 106 26	731 86 87 69 48 51 115 59 106 26	724 85 86 68 46 51 115 59 104 26	7 1 1 1 2 2	12 1 3 1 4 1 1 1	12 1 3 1 4 1 1			***	366 38 49 38 27 35 35 35 59	15000 15000 16500 14000 15000 15000 15500 11000 16000	5.7 5.3 6.0 6.1 5.0 6.1 6.1 5.7	337 48 36 32 21 17 81 24 47	75 68 66 66 88 102 60 69 79	4.5 5.2 4.8 5.1 4.8 5.4 4.1 3.9	1	26 1 3 1 1 2 6 4 3
4 2 3 4 5 6 7	*3325 191 151 171 214 319 179 *150 249	1131 61 55 63 70 103 67 61 80 48	1101 61 54 51 70 100 66 55 80 48	1076 60 51 47 70 100 64 54 80	25 1 3 4	22 1 5 3 1 6	21 4 4 3 1 6	1	•••	7	586 23 31 24 31 54 32 20 40 27	13500 14000 15000 13500 10500 12000 13000	5.7 5.6 5.6 5.3 6.0 5.3 5.4 5.7	521 36 22 35 38 46 33 37 40 21	69 60 69 66 78 62 72 69 72	4.7 5.8 4.9 4.7 4.7 4.5 5.5		56 55 17 43 25 34
10 14 15 19 20 21 22	193 152 83 217 213 217 241 232	69 58 28 70 66 71 79 82	70 66 69 77	69 52 27 69 65 63 75 82	3 1 1 1 6 2	2	2	•••		1	35 34 16 37 41 42 45	15000 13000 12500 16000 14500 13500 15500	5.5 5.4 6.1 5.7 5.5 6.0 5.7 5.8	33 23 12 33 25 28 34 25	69 83 49 63 70 67 72 71	4.0 4.5 5.4 4.5 5.4 4.6 4.9	***	1 1 7 2 2 4
1 · · · · 2 · · · · 3 · · · · 4 · · · · 5 · · · · 6 · · · · 7 · · · · · 9 · · · · 10 · · · · · · · · · · · · · ·	224 214 196 149	66 75 75 56 35	39 52 51 64 75 75 55	51 63 75 75 55	1	20 8 6	2	2		8	568 33 33 30 40 48 45 27 16	14500 14000 14000 12500	5.8 5.9 5.8 5.4 5.9 5.8 5.5 5.9	345 17 23 21 23 25 28 28 18	70 66 69 70 70 71 75 68 67	4.9 5.2 4.9 4.6 5.4 5.4 5.2 5.1 3.8	2	40 2 5 2 1 3
11 13 14 15 16 17 18	52 156 161 189	21 48 46 57 57	21 47 46 57 28	21 47 46 57	• • • •	1	II.				31 10 23 35 36	14000	6.0 5.3 5.6 6.1 5.9  5.5	10	82 62 76 88 67 74 54	4.6 4.5 4.9 4.5	•••	3 2 4 6 3 2

#### Table 2.—CHARACTERISTICS OF HOUSING UNITS, BY BLOCKS: 1960—Con.

			<del></del>	All housin	ng units	by condit	ion and p	lumbing					Осси	pied hou	sing units		- marchine -	
p2-1-				Sound		-	Deteri	orating			Ow	ner occupie	d	Ren	ter occup	ed .		1.01
Blocks within census tracts	Total popu- lation	Total	Total	With all plumb- ing facil- ities	Lack- ing some or all facil- ities	Total	With all plumb- ing facil- ities	Lack some facil With flush toilet	or all	Dilap- idated	Total	Average value (dollars)	Average number of rooms	Total	Average con- tract rent (dollars)	Average number of rooms	Occu- pied by non- white	or more per- sons per room
20··· 21··· 22···	61 135 185	19 44 60	19 42 60	19 42 60	•••	2	2	•••	***	•••	14 22 30	12500 14500	5•6 5•4 5•3	5 21 30	81 71 71	4.2 5.0 5.0	***	••• 2 #
7 2 3 5 6 8 9 10	*5441 **317 640 46 31 55 477 270 3 48	1819 210 15 13 16 179 112	1278 88 109 11 9 16 151 102	1081 77 109 11 8 16 115 68	197 11 1 36 34	489 1 101 4 4 27 4	369 1 101 4  16 4	120	0 0	52  1 6	247 18 3 5 3 7 27 17	12000	5.4 6.8 5.0 5.0 5.0 5.9	1520 70 205 10 10 9 137 91	48 64 55 39 61 63 50	4.0 3.6 4.1 4.6 2.9 5.1 3.5 3.4	7 2	227 11 23 1 1 23 8
12 13 14 15 16 17 20 21	66 13 388 17 52 187 126 281 335 302	23 3 156 6 18 65 43 92 109 92	23 154 6 18 54 43 90 55 67	18 154 6 18 49 26 62 43	5  5 17 28 12 22	2 9 2 44 25	5 2 41 15	4	0 0	2	4 5 2 2 5 14 22 7	11000	3.6 5.3 3.6 4.9 5.7	14 151 6 16 39 38 75 83	35 47 33 44 36 37 42 33	3.4 3.5 4.3 3.9 4.5 3.8 4.1 4.2		7 16 4 8 4 13 14
23 24 25 26 27 28 29 33 35	34 5 37 268 **114 82 243 231 243 *106	9 12 84 36 24 75 68 81	5 17 36 7 5 25 26	13 28 7 5 17 24	1 4 8 8 2	9 7 64 17 65 40 33	5 30 14 44 32 22	3 34 3 21 8	0 0 0 0 0 0	5 3 22	13 3 9 5 17 12 4	9500	4.4065555	8 12 71 29 13 70 50 66 26	35 40 39 50 42 38 43 63	4.9 4.9 4.9 4.3 4.3 4.0	1	1 2 14 1 2 13 11 11
36 37 38 39 40 43	*108 11 8 135 *148 13	1 35 3 4 56 38 4	29 56 22	26 56 22	3	16	12	1	4 * * * * * * * * * * * * * * * * * * *	•••	5  8	12500	5.0	30 56 30	58 53 42	3.9	***	4 4 4 8
8 2 3 4 5 6 7 8 9	2749 267 234 200 278 261 217 182 189 209	906 86 73 69 91 88 75 57 61 69	895 86 70 69 91 86 73 57 59 69	892 86 70 69 91 86 73 57 59 69	3	11 3 2 2 2	11 3		0 0		582 44 49 47 46 56 49 38 41 49	13500 13500 13500 12500 14000 13000 13500 13000 14000	5.8 5.8 5.8 5.9 5.7 5.8 5.6	310 42 23 21 44 32 24 19 19 18	69 64 69 69 74 69 71 74 68	4.1 4.5 4.9 4.7 5.15 4.5 4.7 5.15 7.5 7.5 7.5 7.5 7.5 7.5 7.5 7.5 7.5 7.		32 1 1 2 4 3 4 3 3
11	269 231	90 72	88 72	85 72	3	2	2		:::	:::	61 45	12500 14000	5•7 5•9	27 24	68 73	4.4		3
10 2 3 5 6 7 8	*2747 336 337 298 299 307 327 381 282 *180	928 121 113 106 100 98 110 134 93	923 120 112 105 100 97 110 134 92 53	886 118 109 104 97 94 102 125 84 53	37 2 3 1 3 3 8 9 8	5 1 1 1 1	1				488 53 52 44 57 65 73 71 32 41	13500 13500 14000 13500 12500 13500 13500	5.8 5.5 5.7 5.4 5.7 6.2 5.4 5.8 6.8	420 67 58 59 40 30 34 60 60	66 67 67 64 71 67 72 58 63	4.7 4.8 5.0 4.7 4.6 4.1 4.4 4.4 5.0 4.8	3	42366383733
12 2 3 4 5 6 7 8	*3306 285 142 78 267 284 367 212 641	1189 120 60 26 101 97 111 67 245	1168 120 60 25 100 94 99 63 245	1148 120 60 25 100 90 99 63 239	20	21 1 1 3 12 4	20 1 1 3 11 4	1			496 16 20 19 31 66 69 39 60 18	16000 17000 17500 14000 16500 15500 13500 14000	6.3 5.7 6.6 6.2 6.3 6.3 6.4 6.1 5.7	681 103 39 7 68 30 41 28 182 33	72 68 64 78	4.0 3.2 3.5 4.3 3.8 4.1 5.1 4.8 3.8 4.4	1	52 9 1  3 7 2 3 15
10 11 12 13 14	153 **72 148 103 165 256	67 22 48 34 60 80	67 22 48 34 60 80	63 21 45 34 60 80	1 3	•••	4 4 4	•••	•••	•••	10 19 31 24 30 44	18000 15500 17500 17500	6.3 7.5 6.4 7.6 5.5 6.7	57 2 17 10 29 35	69 92 67	3.2 3.6 6.2 5.3 4.7		6

#### Table 2.—CHARACTERISTICS OF HOUSING UNITS, BY BLOCKS: 1960—Con.

T	T			All housin	g units l	by condit	ion and pl	umbing					Occu	pied hou	sing units			
				Sound			Deterio	rating			Ow	ner occupi	ed	Ren	ter occup	ied		1.01
Blocks within census tracts	Total popu- lation	Total	Total	With all plumb- ing facil- ities	Lack- ing some or all facil- ities	Total	With all plumb- ing facil- ities	Lack some of facili With flush toilet	or all	Dilap- idated	Total	Average value (dollars)	Aver- age num- ber of rooms	Total	Average con- tract rent (dollars)	Average number of rooms	Occu- pied by non- white	or more per- sons per room
14 2 3 4 5 7 8	*3105 178 100 163 229 163 133 328 429 207	1175 77 40 66 94 65 49 118 148	1140 75 36 62 94 65 49 117 147	1073 73 31 62 83 61 47 109 134 68	67 2 5 *** 11 4 2 8 13 2	32 1 2 4	28 1 2 4	4		3 1 2	508 29 20 28 36 24 21 48 71	15500 15000 14500 14500 14000 14500 21000 20000 14500 17000	6.1 6.0 6.4 5.9 6.1 5.7 6.6 6.9 6.1	646 45 20 37 57 39 28 68 76 32	67 72 72 102 61 76 72 68 61	4.2 3.8 3.8 4.0 3.6 4.1 4.1 4.9 4.9		26  2 1 1 2 3 5
10 11 12 13 14 15	*261 255 166 79 116 151 147	98 100 66 28 41 57 58	98 100 66 19 37 57 48	88 100 63 19 36 57 42	10	9 4	6 4	3	***	***	38 37 40 16 22 27 14	15000 14000 14000 16000 14500	5.9 5.8 7.4 5.8 5.6 5.1	56 62 26 11 17 30 42	55 56 67 70 77 67 59	3.9 3.8 4.2 3.4 4.9 4.9	***	1
16 2 3 4 5 6 8	*2387 148 144 *252 *237 159 107 185 191 231	758 53 44 85 73 45 36 52 56	735 42 43 83 73 45 33 47 56	719 40 39 82 72 41 33 47 56	16 2 4 1 1 4	22 10 1 2		1		1 1	475 24 31 22 30 36 27 46 49	13000 14500 12000 11500 12500 15000 14000 12500 13500	6.0 6.3 6.4 5.5 6.0 6.4 6.1 6.2 5.9	274 28 11 63 41 9 9 5 7	93 71	4.2 3.9 4.9 4.0 4.2 3.4 4.8 5.0 4.0	2 2	36 2 2 6 6 4  2 3
10 11 12	266 260 207		78	92 75 64	3	1	1	***	•••	***	51 60 52	13000 13500 13000	5.5 6.1 5.8	41 18 12	74	4.6 3.8 3.7	***	3 5 2
17 1 2 3 6	**541 32 16 3 **490	4 2	12	59 12  46	9	19		2	•••	3	7	•••	3.9	79 12 ••• 61	45		2	16 1  15
18 2 3 4 5 6 7	270 129 187 189	65 182 91 114 48 64 72	65 181 54 114 47 64 72	65 181 54 114 45 62 72 43	2 2	1 37	37	**************************************		•••	451 26 29 28 36 36 52 46 27	13000 12000 15500 17500 13500 13500 17500	6.1 5.6 6.2 6.1 7.9 5.6 5.9 6.0 5.7	430 38 151 61 76 12 11 24	64 66 68 74 85 71 82	4.4 3.5 3.5 3.3 4.4 3.7 4.3	1	55 4 20 10 4 2 3 1
10 11 12		5 81	79	] 79		2	2				13 61 60	12500	6.2 5.7 5.9	19	80	4.4		5 3
19 2 3 4 5 6 8	**180 **48 7	0 17 9 17 1 2: 2 7 0 1:	7 15 7 16 5 14	111	5 3		1 5 5 2	13  4 			48		4.8	111 17	44	5.4 4.5 5.4 4.8	1 8	2 2
15 18 19 21 25 28 29 34	1 2	5 4 2 8 2 7	i]	2			4 4	2							26	5.3		2
36 37 38 39 40 41 43 44 45	5 ***6 ***1 ***1 ***1 ***1 ***1 ***1 ***	10 1 164 1 162 2 167 1 162 1 162 1 162 2	2 ··· 4 ·· 1 ·· 1 ·· 1 ·· 2 ·· 1 ·· 2 ·· 1 ·· 2 ·· 1 ·· 2 ·· 1 ·· 2 ·· 1 ·· 2 ·· 4 ·· 2 ·· 4 ·· 2 ·· 4 ·· 2 ·· 4 ·· 2 ·· 4 ·· 2 ·· 4 ·· 2 ·· 4 ·· 2 ·· 4 ·· 2 ·· 4 ·· 2 ·· 4 ·· 2 ·· 4 ·· 2 ·· 4 ·· 2 ·· 4 ·· 2 ·· 4 ·· 2 ·· 4 ··	2 1 1 1 1 1 1 1 1 1 1 1 1 1 1 1 1 1 1 1	5	2	1					7500	7.4	10	1 56 50 69 3 69 3 89 50 59	5.0 5.0 5.0 5.0 5.0 5.0 5.0 5.0 5.0 5.0		1 1 1 5
20				6 32		7 1				1								

				All housir	ng units	by condit	ion and p	lumbing					Occu	pied hou	sing units	···		
D1 1				Sound			Deteri	orating			Ow	ner occupie	d	Ren	ter occup	ied		1.01
Blocks within census tracts	Total popu- lation	Total	Total	With all plumb- ing facil-	Lack- ing some or all facil-	Total	With all plumb- ing facil-	Lack some facil With flush	or all	Dilap- idated	Total	Average value (dollars)	Aver- age num- ber of	Total	Average con- tract rent (dollars)	Aver- age num- ber of	Occu- pied by non- white	or more per- sons per room
<u> </u>				ities	ities		ities	toilet	toilet				rooms		(donars)	rooms		
2 4 5 6 7	258 135 **428 206 34 94 55	97 45 2 73 14 24	90 44 72 14 24	88 44 68 14 24	4	7 1 	7 1 1		•••		47 32 62 13 20	19500 15500 12500 17000 13000 14500	6.2 6.3 6.4 6.1 6.3 6.2	46 13 10 1 4 3	65 80 74	4.3		1 1 ••• ••• 3 3
22 3 4 5 8 9 11	1700 164 46 35 119 65 44 272 195	697 52 18 13 44 28 18 14 79 25	690 52 16 13 44 28 18 114 77 25	690 52 16 13 44 28 18 114 77 25	•••	7	7	0 0 0 0 0 0			258 38 9 10 22 11 12 27 27	17500 16000 16000 17500 18000 18000 18500 14500 21000	6.4 6.2 5.8 6.5 7.9 7.9 6.4 5.7	437 14 9 3 22 17 6 87 50	66 85 76 87 67 88 65 67	3.5 3.8 4.8 3.6 5.3 4.2 4.5	1	15
13 14	211 479	93 213	93 210	93 210	:::	3	3	:::	100	***	27 61	17000 17000	6.3	66 152	67 58	3.5 3.1	1	4 2
24 2 3 5 6 7 8	1550 152 155 159 227 247 173 203 234	563 53 47 48 84 96 53 86	562 52 47 48 84 96 53 86	552 47 48 48 84 96 53 88	8	1 1	1 1		000		288 42 34 30 51 41 43 38 9	15000 14000 14000 15000 13000 17000 15000 15000	6.0 6.7 6.1 6.0 5.7 5.6 6.7 5.8 4.2	266 11 13 16 33 53 8 47 85	66 76 92 70 64 67 70 71 58	4.2 4.9 4.8 4.6 4.4 4.6 3.4		17 1 1 2 1 2 3 7
25	*10289 1658 1736 1644 1951 *1640	3125 538 464 540 609 455 519	3123 537 464 540 609 455 518	3122 537 464 539 609 455 518	1	2 1	2	•••	•••	•••	34 6 5 14 7	3500 3500 3500 3500 3500	3.6 4.0 3.8 3.6 3.1	3075 528 458 522 602 449 516	52 52 52 53 53 51 53	3.7 3.6 3.8 3.6 3.6 3.8 3.8	1354 219 229 228 275 197 206	769 119 148 105 156 134 107
26 2 3 4 5 6 7	1755 129 68 49 106 115 162 162 202 175	570 42 21 17 31 33 48 63 59	570 42 21 17 31 33 48 63 59	565 42 21 17 31 33 48 63 58	5	•••		•••	•••		304 27 20 16 26 25 32 40 41 26	18500 20000 17000 17000 23000 20000 17000 17000 17500 20000	6.9 6.3 6.8 7.6 8.3 8.1 6.6 6.8 7.1	257 15 1 •••• 4 8 14 21 16 26	74	4.2 4.7  5.1 4.6 4.8 4.7 5.7	.2	31 1 1 1 1 2 4 6
10	352 203	138 65	138 65	138 61		:::		•••		:::	24 27	18500 15500	6.3 5.8	114 38	66 55	3.3	1	12
27 1 44 5 6 7 8	443 41 29 191 23 44 31 84	166 12 12 69 14 21 16 22	131 2 5 68 10 19 11	112 2 3 67 4 10 10	19 2 1 6 9	28 10 7	18 4 7 	10 6	•••	7	16 13 3 5 2 5		5.8  5.0	146 12 10 64 14 16 13	53 62 50 47 41	4.0 5.0 2.8 2.3 4.0	1	16 2 1 5 1 3
28 3 4 5 6 9 10	2568 103 173 249 282 144 119 204 213	853 36 57 71 103 42 42 81 80 27	828 35 56 71 103 41 41 81 72 24	816 35 56 71 103 40 40 81 70 24	12  1 1 2	20		1 1			397 17 39 41 32 25 25 18 27	14000 19000 15500 12000 14000 14500	5.3 6.8 5.9 5.5 5.8 5.8 5.1	443 18 18 30 70 16 17 61	63 71 69 59 70 59 62 62	4.3 5.3 4.9 3.8 4.8 4.1 3.4	1	4 1 9 8 1 3
13 14 15 18 19	151 150 133 106 83 373	53 45 40 32 24 120	53 42 40 32 23 114	53 42 40 31 23 107	1 7	1 4	1 4		•••	3	28 24 21 18 17 51	14000 13000 12000 14500	6.2 5.3 5.6 7.2	19 19 13	81 82 144 69	5.2 4.6 4.6 5.0	1	4
29	1368 196 15 5 4 10	472 67 4 2 2 2 43	462 65  40	450 65 40	12	8 2	2		***	2	73			64	62	3.2		19

# Table 2.—CHARACTERISTICS OF HOUSING UNITS, BY BLOCKS: 1960—Con.

				All housi	ng units	by condi	tion and 1	olumbing					Осс	upied hou	sing unit	s		
Blocks	m . 1			Sound			Deter	iorating			0,	wner occup	ied	Rei	nter occuj	oied		1.01
within census tracts	Total popu- lation	Total	Total	With all plumb- ing	Lack- ing some or all	Total	With all plumb- ing	some faci	king or all lities	Dilap- idated	Total	Average value	Aver- age num- ber	Total	Average con- tract	num-	Occu- pied by non-	nore per- sons
				facil- ities	facil- ities		facil- ities	With flush toilet	No flush toilet			(dollars)	of rooms		rent (dollars)	of rooms	white	
8 9 11 12 13 14	264 145 106 68 266 142	97 46 35 24 97 51 2	97 46 35 24 97 47	97 46 35 24 96 36	1 11	2	1	1	•••	2	14 5 12 6 13 12	10000	5.2 4.6 5.4 4.7 4.8 4.8	82 41 23 18 82 36	47 50 57 51 50 46	4.0 3.9 4.1 4.1 4.0 3.2	1	6 5 3 6 6
30 2 3 4 5 6 7 8	1216 215 311 171 92 183 66 92 86	420 66 111 73 35 60 25 26 24	417 66 109 72 35 60 25 26 24	417 66 109 72 35 60 25 26 24		2 1	3				230 36 42 36 23 33 19 22	16000 19000 16500 18500 18500 17000 13500 14000	6.7 7.4 6.3 6.7 6.8 6.7 6.2 6.9 6.2	182 30 67 35 10 27 5 4	69 64 66 71 80 78 76	4.2 4.5 4.5 3.1 4.1 4.2 2.8		16 3 5 2 2 2 2
31 3 4 5 6 7 8 9	*1625 58 19 78 *134 184 *265 131 212 272	544 23 7 24 42 69 82 48 79	268 2  1  34 3 48 77 81	259 2 1 34 3 42 74 81	9  6 3	251 17 4 23 42 34 78	238 17 4 23 42 33 78	13		25 4 3	116 4 1 5 14 10 13 16 14 21	12500	5.4 5.4 5.4 5.5 5.4 5.5 4.8 5.1	418 17 6 18 26 58 69 30 65 69	55 49 60 52 59 58 54	4.8 4.5 4.6 4.3 3.8 4.4 4.3 3.6	2	63 1 5 2 6 8 4 14 15
11 12 13 15	**132 76 20 44	33 26 7 13	18 1 2 1	18 1 2 1	***	15 23 11	3 23 11	12	•••	2 5 1	10 2 2 4	•••	5.5	23 23 5 9	43 63 45 47	4.2 4.5 3.6 4.1	1 1	5 1 1 2
32 4 5 10 11 12 13 14 15	1303 116 41 133 153 166 75 49 302 139	401 33 14 43 52 51 22 15 92 38	379 33 14 39 45 51 22 4 92 38	373 32 14 39 42 49 22 4 92 38	6 1 3 2	15 3 7	10	5		7	229 30 13 16 20 29 12 1 56 21	14000 15000 15000 15000 13500 12000 14500	5.8 6.8 6.8 5.6 5.7 5.7 5.7	154 1 1 26 28 20 8 13 32 16	68 65 60 75 72 37 75 86	4.2 3.7 4.5 4.4 3.8 4.2 4.3		38 8 2 3 4 3 10
34	*1721	533	11 507	11 493	14	***	•••	•••	•••	***	8	15000	6.1	7 2	62	4.1	:::	1 1
3 4 5 7 8 10 11	130 167 104 **76 62 53 35 61	39 57 36 14 18 20 9 17 39	39 43 36 14 17 20 9 17 38	39 31 36 14 17 20 9 17 36	12	14	12	14			334 17 15 18 7 8 18 4 13 28	12500 17000 12500 13500 13500 12500	5.9 5.6 5.9 6.4 6.1 6.4  6.8 5.7	190 19 40 17 7 10 2 5 4	64 74 41 60 76 71 	4.5 4.2 4.8 5.0 4.8		29 3 5 1 2 3
13 14 15 16	164 165 233 186 174	54 50 66 59 55	52 44 65 59 54	52 44 65 59 54		2 6 1	6 1	2	• • •	•••	40 38 43 43 42	13000 12500 13000 12000 13000	5.9 5.9 5.8 6.0 5.7	13 12 22 16 12	66 80 67 70 66	4.4 4.0 5.0 4.6 4.0	* * * *	2 3 5 3
35 2 3 4 5 6	491 71 150 5 136 126 3	156 22 44 1 45 43	148 17 44 ••• 45 40	136 16 43 40 35	12 1 1 5 5 5	3	1	2	• • • •	5 5	37 5 9 12 10	12500 10500 17000 7500	4.5 3.6 4.1 5.1 4.5	116 17 35 32 31	47 45 53 49 38	4.2 4.1 4.5 4.1 4.2	1	19 5 7
36 2 3 4 5 6 7 8	*2646 214 158 175 156 164 94 154 106 37	844 67 50 58 54 60 33 48 32	719 53 35 30 41 26 31 40 29	714 53 35 30 41 26 30 40 25	1	81 10 10 8 8 24 2 8 3	75 10 10 7 8 24	5	1	44 4 5 20 5 10	417 25 21 18 23 25 11 25 16	12500 9500 12500 12500	5.5 4.9 6.0 5.1 4.9 5.1 5.1	407 39 27 40 31 34 21 21	69 59 71 47 66 55 67 64 61	4.5 4.0 4.0 4.3 4.1 4.1 4.1		54 6 5 7 2 4 1
11 12 13 14 15	44 52 *145 220 223	13 12 52 76 66	10 12 52 74 66	10 12 52 74 66	•••	2	2	•••	***		5 6 4 33 29 38	13500 14000 13500	5.4 4.3 5.6 5.2 5.7	5 6 7 14 46 26	74 79 84 76 67	5.0 4.7 4.7 3.2 4.6 5.2		1 2 2 3 7 3

	T	Ī	······································	All housi	ng units	by condi	tion and	lumbing			<del></del>							
	İ			Sound		- J - G - G - G - G - G - G - G - G - G		iorating		T	0	ner occupi			sing units		· · · · ·	
Blocks within census tracts	Total popu- lation	Total	Total	With all plumb-	Lack- ing some	Total	With all plumb-	Lac	king or all lities	Dilap-		Average	Average		Average	Aver- age num-	Occu- pied by	1.01 or more per-
				facil- ities	facil- ities	Total	ing facil- ities	With flush toilet	No flush toilet		Total	value (dollars)	ber of rooms	Total	tract rent (dollars)	ber of rooms	non- white	sons per room
16 17 18 19	215 190 188 111	68 57 56 32	68 56 55 31	68 56 55 31	•••	1 1	1 1 1	***	***	•••	39 38 37 24	13500 12500 12000 13000	5.5 6.2 6.0 5.8	29 19 19 8	78 75 83 81	5.1 5.2 5.4 5.5	•••	1 1 2
38 4 5 6 7 8 9 10	*2043 95 89 53 164 180 91 110 266 208	648 28 29 19 56 58 29 41 68	607 28 20 18 50 58 28 37 84 64	597 28 20 18 50 58 26 37 83 64	10	3	3	2	000	31 2 1 3 ••• 1 4	256 10 12 12 5 32 12 11 34 32	13000 13000 15500 13500 15000 17500	548640604 555565555555	376 16 8 5 51 26 16 27 48 34	64 72 56 72 64 75 126 58 62	4.3 3.9 3.4 3.9 3.4 4.6 4.6 4.6 4.6	1	65 45 55 55 34 77
12 13 14 16	169 *260 197 161	54 77 67 45	50 76 67 27	46 73 67 27	3	4 1	i	4	•••	18	23 36 27 10	•••	5.5 4.9 5.1 4.8	30 40 40 35	51 64 62 57	4.7 4.8 4.6 4.2	***	8 8 3 6
39 2 3 4 5 7 8	1444 202 58 127 362 101 243 128 170 53	448 58 19 44 114 75 35 18	411 52 18 43 108 30 74 35 37 14	370 50 18 43 108 29 46 28 34	41 2 1 28 7 3	18 4 4 4	18 4		0 0 0 0 0 0 0 0 0 0 0 0 0 0 0 0 0	19 2 1 1 1 1 13	110 21 6 14 17 9 12 6 19	14500 15000 17000 15500 21000 14500 16500 10500 11500	5.2 5.7 6.5 4.9 5.0 5.8 4.8 5.3 4.6 5.0	330 37 13 29 96 21 60 27 35	51655555555555447	4.3 4.8 4.5 4.0 4.1 4.1 4.2 5.4 3.7	1	63 62 55 15 14 59 4
40 2 3 5 6 7 8 9	*1840 257 237 234 160 120 285 269 **86	581 68 84 83 49 34 91 87 22	517 41 74 72 44 34 89 84 20 43	505 38 74 69 43 34 88 83 18 42	12 3  3 1  1 2	49 24 7 6 5	41 22 5 3 5	8 2 2 3		15 3 3 5	220 26 26 23 23 17 46 36 7	14500 15000 15500 12000 13000	5.5 5.1 6.1 5.6 5.3 5.9 5.9 5.2 4.6	351 38 57 60 25 17 44 50 15	64 62 56 60 70 64 71 71 53	4.4 4.4 3.7 3.7 4.5 4.9 4.9 4.5	2	45 14 45 33 36 34
12	47	19 1	15	15	:::			•••	• • • • •		::-	•••	•••	18	59	3.8	• • •	2
40-1 5 6 7 8 10 11	937 45 391 40 192 127 51 86 5	307 9 140 15 60 37 15 29 2	276 9 134 13 48 27 14 29	276 9 134 13 48 27 14 29	•••	17 6 7 3 1	17 6  7 3		•••	14 2 5 7	113 5 25 2 32 17 14 17	14500 13500 14000 17500 13000	5.9 7.6 6.3 5.4 6.0 6.6 5.5	184 4 113 10 25 18 1	65 54 148 77 74	3.7 3.2 4.1 4.6 4.2	1	36 25 1 6 3
41 2 3 4 5 6 7 8 9	*1023 25 209 57 102 56 240 130 **16 103	325 10 73 15 33 16 75 42 1 34	316 10 72 15 30 14 75 42 31	307 10 72 15 28 12 75 40 28	2 2 2 3	5	5			3	81 2 15 5 12 4 16 13	12000 10500 12000 12000 12000	4.8 5.3 4.4 4.6 4.8 4.7	240 8 57 10 20 12 59 28	50 56 46 53 49 46 51 51 51	4.0 3.4 3.9 4.4 4.1 4.3 3.9 4.1		39 5 4 7 2 10
42 3 4 5 6 7 8 9	3221 145 18 45 11 122 238 350 35 300	1034 49 7 14 3 37 74 111 9	954 33 3 6 24 57 108 4 97	947 33 6 6 24 57 108 4 97	7	79 15 4 8 13 17 3 5	72 13 4 8  13 17 3 5	7 2		1	501 29 2 6 13 31 51 7	13000 12500  13500 16500 11500 13500	5.4 5.2 5.2 5.2 5.2 5.2 5.2 5.2 6.2	521 18 5 8 ••• 24 41 60 2	69 62 66 63 58 60 71	4.3 4.9 4.2 4.3 4.0 3.7 4.2	3	77 2 1 4 9 9 1 4
11 12 13 14 15	268 262 312 367 430 318	89 89 94 114 134 110	89 93 105 133 110	89 89 93 105 126 110	7	1 9	1 5	4	•••	•••	52 56 48 55 57 38	12500 13500 12000 13000 14000	5.4 5.6 5.9 5.8 5.1	37 32 45 56 75 71	83 72 71 70 70 65	4.3 4.0 5.1 4.6 4.2 4.1	2	6 6 6 7 12

#### Table 2.—CHARACTERISTICS OF HOUSING UNITS, BY BLOCKS: 1960—Con.

				All housir	ng units l	by condit	ion and pl	lumbing					Оссі	ipied hou	sing units			
	ĺ			Sound			Deterio	orating			Ov	vner occupi	ed	Ren	ter occup	ied		1.01
Blocks within census tracts	Total popu- lation	Total	Total	With all plumb- ing facil- ities	Lack- ing some or all facil- ities	Total	With all plumb- ing facil- ities	Lack some facil With flush toilet	or all	Dilap- idated	Total	Average value (dollars)	Average number of rooms	Total	Average con- tract rent (dollars)	Aver- age num- ber of rooms	Occu- pied by non- white	or more per- sons per room
43 9 10 12 13	3921 82 77 86 1575 2101	1088 22 26 29 431 580	1046 10 20 6 430 580	1045 10 20 5 430 580	1	19 5 13	19 5 13 1		***	23 12 1 10	28 4 8 10 6	14500 10500 18500	4.6 5.1 4.7 3.8	1050 16 16 16 422 580	80 46 46 49 82 81	3.8 4.6 4.5 3.8 3.7 3.7	260 8 1 94 157	254 5 2 7 104 136
1 2 3 4 5 6 7 9	2517 207 13 25 18 121 75 98 49	765 64 8 13 6 31 26 27 15 64	754 64 8 12 4 31 25 27 15 62	752 64 8 12 4 31 23 27 15 62	2	1	1			2	402 32 2 2 15 13 11 10 31	17000 10500 9500 15000	5.5 6.7  5.9 4.8 5.3 7.0 5.0	344 32 4 10 3 16 13 15 4	94 72 54 68 59 69	4.5 6.1 2.7 4.5 4.3 4.0	1	46 1 2 3 3 3 3
11 12 13 14 15 16 17 18 19	149 141 118 163 152 270 132 31 203 165	43 40 29 56 46 79 37 64 53	41 40 29 56 46 79 36 9 62 53	41 40 29 56 46 79 36 9 62		1 2	1 2				24 21 17 23 24 48 20 6 37 33	19000 22000 13500 14000 21000	5.5 5.7 5.6 5.5 5.4 5.5 5.2 5.2	18 18 12 33 21 30 16 3 24	92 108 95 82 126 143 68  102	4.8 5.2 4.5 3.7 4.7 4.3 3.9 4.5 4.4		22561455.12
22	123 74	32 23	32 23	32 23	•••	•••	***	:::	***		16 15		5.6 5.1	16 8	125 116	5.3	:::	***
44-1 3 4 5 6 7	313 6 60 54 91 81 12	94 1 21 17 28 19 4	26 3 8 11 2	26 3 8 11 2	***	56 15 9 13	13	1	***	12 3 4 4	44 7 10 9 14	6500 6000 5500	4.8 4.1 4.8 4.9 5.0	12 7 14 4	55 46 61 59	4.4 4.2 4.3 4.7	3  1 1 1	15 3 3 2 5
45 2 3 4 10 11 12	3773 74 85 82 74 33 1341 46 2038	25 10 375 34	6 1 1 1 8 375 30	375	4	84 18 23 22 17	18 23 22 17	4	•••	11 1 1 7 2	1110 7 6 7 2 370 5 713	11500	4.1 4.4 5.3 5.6  4.4 3.8 3.9	106 16 17 17 20 9 4 11	42 61 53 43 33	4.2 3.7 4.2 4.2 4.5 4.4 4.4 4.4	35 1 2 16	59 4 2 4 2 16
47 2 9 10 11	130 523 2035	203 94 41 179 576	203 94 41 179 571	40 177 571	1 2	5	5	•••	•••	•••	141 28 40 18 50 4	20000	4.6 4.4 4.4 4.7 4.9	1520 173 53 22 125 570 577	64 89 81 64	3.6 2.8 3.5 4.1 3.7 3.7 3.7	207 1 2 ••• 1 112 91	263 13 12 1 21 21 117 99
49 1 2 3 5	44 293 71	17 103 20	17 103 19	17 103 19	•••	1	:::	•••	•••	2	57 9 37 10	• • • •	5.4 5.8 5.0 6.8	86 7 64 10	98 75 71	3.5 3.4 3.4 3.7	3 1 1 1	10
50					1	•••		•••	:::	:::	:::	:::	:::	:::	:::	***		:::
51 2 3 4 5 6 7 8 9	248 196 503 223 344 176 178	3 82 5 96 3 195 5 102 122 75 8 71 2 12	74 6 83 189 102 119 76	6 60 82 183 91 116 72 65 65 13	14 3 4	13	1 1 2	1	000	2	29 10 21 11 12	13500	5.2 4.9 4.7 5.4 4.7 5.5 5.5 4.0	51 76 174 90 106 53	57 54 64 70 47 54	3.2 3.0 3.4 3.2 3.3	3	7
52 1 2 3 4	. 29· 8: 23	9 102 8 21 1 70	2 73	7 73 5 2	4 1 4 2	28	27	1		1	18 13 29	•••	4.9 4.6 4.8	40	52 50 67	3.8 3.9 4.3	1 :::	58 15 3 7 4

#### Table 2.—CHARACTERISTICS OF HOUSING UNITS, BY BLOCKS: 1960—Con.

				All housin	g units	by condit	ion and p	lumbing	<del></del>				Осси	pied hou	sing units			
		T		Sound			Deteri				Ow	ner occupie			ter occup	ied		1.01
Blocks within census tracts	Total popu- lation	Total	Total	With ali plumb- ing	Lack- ing some or all	Total	With all plumb- ing	Lack some facili	or all ties	Dilap- idated	Total	Average value	Aver- age num- ber	Total	Average con- tract	Avèr- age num- ber	Occu- pied by non-	1.01 or more per- sons
				facil- ities	facil- ities		facil- ities	With flush toilet	No flush toilet			(dollars)	of rooms		rent (dollars)	of rooms	white	per room
5 6 7 8 9	234 155 176 182 105 80	63 48 50 50 26 28	58 47 44 47 26 26	58 47 44 47 26 26	•••	5 1 2 3	5 2 2	•••	•••	4	34 20 27 29 14	11500 11500 11000 14000 20000 11000	5.6 4.7 5.5 5.8 5.4 5.1	28 28 23 20 12 15	66 54 54 62 60 72	4.3 4.2 4.1 4.7 4.6 4.2	•••	10 2 7 4 5
53 2 3 4 5 6 7	*5496 *658 228 428 357 630 340 719 236	2269 243 109 175 139 212 249 158 318 101	2242 239 109 174 138 212 249 155 314	2200 218 109 173 137 212 249 154 306	42 21 1 1 1 8	16 3 1	15 3	1		11 1 1 1 1 1 1 1 1 1 1 1 1 1 1 1 1 1 1 1	378 51 22 23 49 21 47 41 31	16000 14500 16500 17000 18500 18000 17500 13000 12000	4.9 5.1 4.1 4.5 5.2 4.6 5.5 4.0 5.2	1856 190 87 150 89 187 199 112 283	67 63 65 62 66 96 68 69 63	3.2 3.6 3.1 3.1 3.4 3.3 3.0 2.9 3.1	10 1  3	201 23 5 16 9 21 22 7 37
10 11 12	327 549 491	129 248 188	116 248 188	111 244 188	5 4	4	3	1	***	9	19 11 44	***	5•1 4•6 4•6	106 228 144	61 59 64	3.2 3.3 3.5	2	15 20 17
54 2 4 5 7 8 9	*4757 *87 12 66 60 65 26 73 107 127	1462 24 7 19 21 20 7 19 26	1391 24 7 19 20 17 7 15 26 28	1379 24 7 19 17 16 7 15 26 28	12  3 1	1 3	60 11 3	4		7	901 11 4 5 10 8 3 10 12 13	13500	5.8 6.3 4.6 4.9 5.6 6.3 6.9 5.5	536 13 1 14 10 12 4 9 14 24	97	4.1 5.2 4.7 3.8 4.5 5.3 4.5	2	89 3 2 4 2 1
11 12 14 15 17 18 20	85 8 193 186 172 243 275 304 232 213	29 3 60 67 58 70 77 103 76 63	29 58 64 58 54 77 98 76	29 58 64 58 52 77 96 76	2	16	15	1		1 3	7 22 33 35 37 43 39 50 48	12000 13500 14000 14000 14000 15000 14000 13500	5.7 5.5 5.7 6.0 5.9 5.5 5.7 5.5	20 35 31 20 32 33 62 25	89 68 71 102 99 61 85	4.2 4.9 3.9 3.4 3.8 4.8 3.6 3.8		55 4 11 7 5
22 23 24, 25 26 27 28 30	172 79 109 135 138 220 234 233 253 107	45 29 32 40 43 69 71 73 71	45 29 32 40 43 67 62 68 61 38	45 29 32 40 42 66 60 68 61 38	1 1 2	2 7 5 10 2	2 7 5 10 2		•••	2	34 19 27 36 34 50 52 58 55	14500 13500 14000 12500 13500 13000 13500 13500 14000	6.1 5.8 6.2 5.4 5.9 5.9 5.8 5.7 6.1 5.8	11 10 5 4 9 19 19 15 15	96 66 96 67 69 76	3.9 3.4 3.9 3.9 3.9		5 1 1 2 2 2 4 2 4 1
32··· 33··· 34···	237 *231 75	75 64 24	75 64 24	75 64 24			:::		:::	:::	54 49 17		6.0 6.1 5.6	21 14 5	79	4.3		3
55 2 3 4 5 6 7	*1109 205 88 53 *510 25 156 **58	389 68 31 20 184 8 53 18	382 68 31 20 183 8 52 14 6	375 66 30 20 181 8 50 14	7 2 1 2 2 2					***	83 14 13 3 20 2 20 6	10000	4.9 5.7	15 161 6 32 10	55 66 56 54 54 54 61 61 60	4 • 1 4 • 3 4 • 6 3 • 7 3 • 6 4 • 4	6	5 1 2 25 1 7
57 4 5 6 7 8 9 10	*4367 206 217 419 470 472 318 434 685 970	1696 72 116 177 189 181 137 166 269 383	68 115 174 164 175 126 165 232	1555 68 78 172 164 175 126 162 227 381	52 37 2  3 5	4 1 3 24 6 9 1 37	3 18 6 9	6		1	19 14 17 16	15500 16500 10000 13000 18000	4.7 5.1 4.8 5.3 4.4 5.2 5.3 4.0	156 17: 16: 11: 14:	56 54 56 52 56 62 56 63 57 57 57 57	3.2 3.2 3.2 3.2 3.2 3.2 3.2 3.2 3.2 3.2		2 7 18 13 24 15 14 37
12 13 14	**171 1 4	2 1 3	]		:::			***	•••	•••	:::	• • •	•••		•   •••	• • •	• • • •	***
58 1 2 3 4 5	*3944 186 197 66 164 138	1250 60 61 21 53 43	46 56 13 38	1118 45 56 13 32 37	6	14 5 8 15	14 5 6 15	2	• • • •		37 45 15 37	13500 13500 12500 11500	5.3 6.0 5.8 5.4	1	2 101 5 76 6 64 2 65	3 4.6 5 3.1 5 3.1	7	5 1 5

## Table 2.—CHARACTERISTICS OF HOUSING UNITS, BY BLOCKS: 1960—Con.

				All housin	g units	by condit	ion and p	lumbing					Осси	ipied hou	sing units			
Blocks				Sound			Deterio	orating			Ow	ner occupi	ed	Ren	ter occup	ied		1.01
within census tracts	Total popu- lation	Total	Total	With all plumb-	Lack- ing some or all	Total	With all plumb-	Lack some facili	or all	Dilap- idated	Total	Average value	Aver- age num-	Total	Average con- tract	Aver- age num-	Occu- pied by non-	or more per- sons
				facil- ities	facil- ities		ing facil- ities	With flush toilet	No flush toilet			(dollars)	ber of rooms	l	rent (dollars)	ber of rooms	white	per roon
6 7 9 10 12 13 14 15	155 153 51 53 18 138 145 164 177 8	47 40 16 20 8 43 43 51 62 2	41 36 14 12 8 43 43 51 62	41 36 14 12 8 43 43 51 62	• • • • • • • • • • • • • • • • • • • •	6 4 2 7	6 4 2 6	1		1	35 29 8 16 6 32 39 41 48	14500 13500 14000 13000 15000 15000 15000 15500	5.7 5.6 5.2 5.2 6.0 5.9 6.0 5.8	11 11 8 3 2 11 4 10 12	69 80 95 69 78	3.6 3.7 3.9  3.6  4.5 3.2		•
17 18 20 21 23 24 25 28	105 41 150 35 160 159 85 **17 99	43 11 45 12 51 57 29 3 36 30	39 11 45 12 49 55 29 ••• 34	39 11 45 12 48 55 29 34 29	1	2 2	22		0 0 0 0 0 0 0 0 0 0 0 0 0 0 0 0 0 0 0	***	22 10 40 7 43 44 25 •••	13000 15500 18000 15000 16500 16000 17000 10000	5.5 6.3 6.7 4.9 5.5 5.6  5.1	10 1 4 5 8 12 3	113 ••• 75 83 ••• 73 73	4.4 3.2 3.3 4.1 4.2 4.8		
29 30 31 32 35 35 36 37 38	7 230 13 167 89 90 44 9 17	3 64 6 57 34 24 11 4 6	45 6 53 26 23 11 5 24	45 6 53 26 23 9	2	19 4 8 1	17 4 8 1	2		***	27 2 34 3 14 7	9500 12500 11000 17500 15000 14000	5.0 5.5 5.7 7.1 6.0 6.0	35 2 22 30 10 4	54 72 60 75	5.1 4.1 3.5 4.8		
40 · · · · 41 · · · · · 42 · · · · · 43 · · · · · 45 · · · · 46 · · · · 47 · · · · 48 · · · · · 48 · · · ·	46 155 41 6 52 53 **28 39 26	12 45 11 16 17 7 15 6	12 43 10 15 17 7 15 6	12 43 10 15 17 7 15 6	***	1	1	0 0	000	1	9 26 8 13 11 4 7	15000 16000 12000 14500	6.1 5.7 6.1  5.3 5.3  4.1 6.0	3 13 3 5 5 6	86	3.2 3.2		
1 2 3 4 5 6	*4673 541 *199 *448 *739 *697 325 *827	1745 169 70 168 264 267 363 122 322	1668 133 55 143 264 267 363 122	1639 133 44 128 264 266 362 121 321	11 15 1 1 1	74 36 15 23	73 36 14 23	1		2	311 46 26 33 49 39 56 45	17000 15500 11500 17000 15000 18000 22000	5.3 5.5 4.8 5.4 5.4 5.5 4.7 5.2 6.5	1419 121 43 131 214 226 305 77 302	63 65 69 63 63 61 65 68 59	3.5 4.6 3.8 3.4 3.7 3.4 3.3	1 1 3	
1 2 3 4 6 7	938 482	482 603 410 201	2620 175 184 409 482 603 410 201 156	2578 175 184 402 481 599 406 201 130	42 7 1 4 4	25 25 •••	21	4 4 ••• •••			279 40 32 52 35 15 40 20 45	21000 13000 15500 25000 24000 26000	4.9 4.9 6.1 4.3 5.1 3.4 4.5 4.6 5.6	2339 158 152 354 434 582 367 180 112	57 57 55 57	3.5 3.2 3.3 3.2	2	
10 19 20 21 22 23 34 38	16 14 *493 743 610 189	6 126 196 160 84 8	126 196 160 84 8	126 196 160 84 8		2	2	•••	•••	3	583 4 122 195 159 57 •••	10000	4.7 4.5 4.8 4.8 4.1	11 2 1 2 1		5.0	1	
40 41 42 49	16	4			•••	3			•••	3	9	7000	5.1	3	:::	:::		
63 2 3 5 6 7 8	*403 704 *591 1481 *1624 *866 669	126 252 195 598 656 333 290	250 187 598 655 332 270	249 181 586 649 323 268		32	2	37 8  12 17		5	345 61 65 63 33 31 47 27 15	16500 15000 19000 22000 13500 16000 16500	5.6 5.8 6.0 6.1 4.5 4.4 5.9 6.3	2210 65 187 130 561 616 284 256 54		4.4 3.2 3.4 3.7 3.3 3.7	1 1 2 2 2 2	

				All hous	ing units	by condi	tion and p	plumbing			l		Осс	upied hou	using units		<del></del>	
D1 ·				Sound			Deter	iorating		1	Ov	wner occupi		<del>,                                     </del>	nter occup		1	
Blocks within census tracts	Total popu- lation	Total	Total	With all plumb- ing	Lack- ing some or all	Total	With all plumb- ing	some faci	king or all lities	Dilap- idated	Total	Average value	Aver- age num- ber	Total	Average con- tract	Aver- age num- ber	Occu- pied by non-	1.01 or more per- sons
****				facil- ities	facil- ities		facil- ities	With flush toilet	No flush toilet			(dollars)	of rooms		rent (dollars)	of rooms	white	per room
65 3 5 6 8 9	*8152 763 866 736 972 497 *576 253 798 1081	3181 271 305 288 394 186 239 86 370 447	271 295 288 374 186 235 82 366	3056 269 288 284 370 186 231 81 366 436	69 2 7 4 4 1	56 10 20 4 4	10 17 17 1 1 4	3 3		***	483 90 60 70 52 31 32 22 15	14500 13500 16000 10500 13500 17500 16500 13000 22000 19000	5.1 5.5 5.3 4.8 4.9 4.9 4.9 5.3 4.7 5.6	2655 174 243 212 334 155 207 64 351 430	60 60 58 60 65 58 51 64 62	3.5 3.8 3.7 3.6 3.3 3.4 3.3 4.1 3.0 3.4	1 1 2	308 27 40 22 41 21 13 10 36
11 12 13 14	429 423 517 241	142 174 195 84	164 193	133 141 187 84	7 23 6	2 10 2	2 8 2	2	•••	•••	28 30 26 14	12500	5.3 5.0 5.1 5.2	111 142 163 69	60 62 55 52	3.9 3.9 3.7 4.9	2	19 6 22 3
67 1 2 3 4 5	*884 149 132 210 *258 135	313 56 45 64 98 50	56 45 64 96	310 56 45 64 96 49	•••	3  2 1	3  2 1		•••	•••	120 7 25 36 39 13	18000 19500 17500 18000 16500	5.3 4.1 5.3 5.6 5.3 5.8	191 49 18 28 59 37	78 63 83 124 73 69	3.6 3.2 3.9 4.2 5.5 5.8	•••	27 10 2 4 6 5
1 2 3 4 5 6 7 9	*3206 223 238 472 464 115 235 353 **36	1072 83 86 153 153 41 71 108 1	934 82 71 153 81 35 58 90	917 80 70 140 81 34 58 90	17 2 1 13	135 1 12 72 6 13 18	117 1 3 68 6 11 16	18		3	263 11 13 47 38 16 25 20	13000 11000 10000 14000	4.9 4.9 4.2 4.8 5.3 5.5 5.0 4.5	783 72 68 101 112 22 42 87	61 67 50 61 60 58 62 57	3.8 3.8 4.1 4.2 3.5 4.4 3.9	1	130 13 14 20 19 2 7 16
11	283 463	90 174	86 168	86 168	•••	4 6	3 6		:::	:::	32 27	11500	4.9 4.9	56 146	72 66	4.0 3.3	2	5 20
71	4386 158 342 106 109 129 284 382 366 634	1611 66 116 40 37 56 103 157 135 242	1311 66 115 35 37 56 47 97 47 242	1276 66 115 35 37 31 40 97 46 241	35  25 7  1	271 2 2 41 58 80	247 2 2 23 58 75	18	•••	29  1 3  15 2 8	265 17 39 16 ••• 4 22 18 33	13500 10500 19000 9500 13500 16000	5.0 5.4 4.8 5.8 5.7 5.2 5.8 4.2	1321 48 76 23 35 51 78 135 100 219	59 62 62 55 60 55 66 64 58 58	3.4 3.3 4.1 3.9 3.8 3.2 3.5 3.5 3.1	2	227 7 3 6 6 15 14 15 50
11 12 13 14 15	100 225 155 559 671 166	28 71 54 207 238 61	25 71 54 206 152 61	24 71 54 206 152 61	1	3 1 86	1 86	1	•••	•••	2 16 27 12 9 31	14000	4+3 4+4 5=2 3=6 4+4	25 55 27 192 227 30	60 56 74 55 55 67	4.8 3.4 4.8 3.5 3.2 4.6	1	2 15 2 28 57 3
73 2 3 4 5 6 7	3817 563 1238 503 95 210 360 563 285	1637 230 537 220 32 68 129 279 142	1604 230 533 220 27 56 117 279 142	1591 224 533 220 24 55 115 279 141	13 6 3 1 2	24	8 4 2 1	16  3 5 8		6 3	133 2 12 4 15 29 43 16	23000  21000 15000 34000	5.9 5.4 5.1 6.2 5.7 5.9 6.4	1492 227 521 213 17 38 85 261	67 57 69 69 78 57 69 75	3.2 3.6 2.9 3.1 3.6 4.3 3.9 2.9 3.0	4 3 1	132 17 65 21 4 3 8 12
75 2 3 4 5	*3703 1124 1267 *674 372 266	1647 459 691 265 149 83	1596 459 689 262 147 39	1576 442 688 260 147 39	20 17 1 2	48 3 2 43	48 3 2 43	•••	•••	3	105 25 18 17 16 29	17500 22000 17500 11000	5.4 6.0 6.0 4.3 4.9 5.3	1420 432 557 246 131 54	71 67 75 72 69 63	3.2 3.4 3.0 3.2 3.3 4.3	6	145 38 45 37 17
77	1344 177 262 347 202 105 251	411 62 75 107 59 31 77	195 17 63 62 38 1	195 17 63 62 38 1	•••	209 45 12 45 16 30 61	199 40 12 44 16 26 61	10 5	•••	7	132 18 32 24 20 12 26	12000 15000  13000 13500	5.1 5.8 4.8 4.6 4.8 5.5	275 41 43 83 39 19 50	60 82 65 56 53 39 55	4.1 3.8 4.4 4.2 4.2 3.9 4.0	3	54 3 11 18 7 3
79 2 3 4 5 6	2830 187 434 178 366 389 211 162	927 62 131 55 128 139 70	893 58 131 55 128 128 68 50	874 58 131 55 119 125 68 48	19	34 4  11 2 5	32 4  10 2 5	1	1	•••	247 21 48 18 33 41 8	14500	5.0 5.0 4.7 5.3 5.4 4.5 4.6 5.1	658 38 79 36 91 96 62 36	58 82 66 83 54 52 63 58	4.0 4.3 4.7 3.8 3.9 3.7 3.7	2	117 5 12 6 18 14 7

Table 2.—CHARACTERISTICS OF HOUSING UNITS, BY BLOCKS: 1960—Con.

				All housin	g units	by condit	ion and pl	umbing					Occu	pied hou	sing units		-24-010-111	
				Sound			Deterio	rating			Ow	ner occupi	ed	Ren	ter occup	ied		1.01
Blocks within census tracts	Total popu- lation	Total	Total	With all plumb- ing facil- ities	Lack- ing some or all facil- ities	Total	With all plumb- ing facil- ities	Lack some facili With flush toilet	or all	Dilap- idated	Total	Average value (dollars)	Average number of rooms	Total	Average con- tract rent (dollars)	Average number of rooms	Occu- pied by non- white	or more per- sons per room
8	429 474	141 146	129 146	128 142	1 4	12	11	1	•••	•••	36 23	12500 11000	5.0 5.1	99 121	51 49	3.9 4.2	:::	2:
2 4 5 6 9 10	*797 43 5 *87 158 228 68 130 78	233 14 3 24 44 74 19 34 21	182 6 20 32 74 19 14	180 6 20 32 73 19 14 16	1	37 3 2 10	33 1 2 10	2		14 5 2 2	75 1 13 23 23 23 10 5	16000 12000 15000 20000 15500 11500	5.29	157 12 11 21 51 19 24 16	50 49 62 65 55 32 43	3.9 4.3 4.5 4.6 3.1 4.4 4.3 4.2		1
1 2 3 4 5 6 7 8	2168 177 165 441 188 71 147 237 119	715 62 53 142 51 22 43 81 41 7	623 59 52 105 35 17 38 75 40	590 49 46 105 33 15 37 74 39	33 10 6 2 2 1 1	83 1 33 16 5 5	76 33 15 5	7		9 2 1 4	175 20 12 34 21 8 7 31 7	18500 18500 19000	5.2 4.4 4.3 4.9 5.7 6.1 4.7 6.0 5.6	513 37 37 108 30 13 35 45 33	57 49 49 59 70 67 53 64 57	4.0 4.0 3.9 4.2 3.8 4.2 4.4 4.3 3.9	1	
10 11 12 13	164 236 29 126 29	77 71 12 45 8	66 67 12 42 8	63 62 10 42 8	3 5 2	10 4 	10 4 ••• 3	•••	***	1	8 20 3 2	•••	5.1 5.2	64 48 9 41 8	50 56 48 57 53	3.8 4.1 4.0 3.3 3.9	•••	
2 3 4 5 6 9	2765 195 196 212 108 127 144 142 171	886 61 66 66 34 45 49 47 55	708 50 48 25 14 35 43 45 40	45 25 14 35 43	7 2 3	173 11 18 41 19 10 6 2 15	169 10 18 40 17 10 6 2 15	1 2		1	571 31 40 37 26 18 36 31 32	15000 16000 14000 15000 13500 15000 15500 12500	5.8 5.7 5.4 5.5 5.3 5.7 6.1 5.8 5.4	296 30 23 26 8 25 12 15 23	84 104 77 98 81 79 70 74 74	4.8 4.1 3.3 4.1 4.6		
13 14 15 16 19 20 21	81 78 165 248 42 77 139 89 79	22 24 53 72 16 30 34 29 28 55	47 60 15 29 20 27 28	47 60 15 29 20 27 28		3 6 11 1 14 2	3 6 11 1 14 2		•••	1	15 15 37 48 14 21 10 22 22 42	16000 16500 14500 13500 15000 15000 16500 16500 14500	6.2 6.7 6.4 5.6 6.1 5.6 5.5 5.9 6.1	6 8 16 23 1 9 24 6 5	65 84 80 70 79 69	5.0 4.1 3.9  3.1 5.1 3.8 3.4		
23 24 25 26	48 60 46 87	17	17	17 15			:::		:::		10 12 13 22	13000 15500 12500 13500	5.5 5.5 5.5	5 5 2 3		3.4	***	
87 1 2 3 4 5	*6232 63 124 85 95 23 *5842	27 43 29 26	12 36 29 13	12 36 29 13		36 15 7  13	29 8 7  13	7 7 7		4	39 6 2 7 11	13000 11000 8500	5.4 4.8 6.7 5.5	1188 20 40 21 14 1091	55 55 48 62	2.7 3.4 4.1 5.3	1	
88	38 41 59 129 183 200	16 16 14 12 22 37 36 36 56 36 36 36	16 14 22 7 34 5 36 5 36	16 14 22 34 35 52 54 36	1	3	3	2		1	438 7 10 15 25 25 38 43 20	14500 18500 16000 15500 15000 14500 13500 13500	3.4 5.3 5.9 6.0 5.9 5.9	9 4 7 10 11 16 13	238 372 166 69 73 60	3.1 3.4 3.5 3.9 3.4 3.5 3.6	1	
10 11 12 13 14 15 16 17	202 171 219 60 70 41	2 67 3 57 6 70 6 20 5 11	7 61 7 55 7 70 5 10 6 10 4 20	7 67 5 55 70 16 14 24 13		9	7	2			40 36 40 51 15 18 4		5.7 5.4 5.3 6.3 5.3	30 15 19	98 109 98 82	4-1 3-5 3-1 4-8 4-4 5 5-2	2	
21		2 1			s 2	:	<b></b>				9		5.3	9	77	4.6	2	

			<u></u>	All housi	ng units	by condi	tion and p	lumbing			<del></del>		Öcei	upied hou	sing units		( <del>4.5</del>	
Po 1 -				Sound			Deteri	orating			Ow	ner occupi		г	ter occup			
Blocks within census tracts	Total popu- lation	Total	Total	With all plumb- ing facil- ities	Lack- ing some or all facil- ities	Total	With all plumb- ing facil- ities	some	king or all ities No flush toilet	Dilap- idated	Total	Average value (dollars)	Average number of rooms	Total	Average contract rent (dollars)	Average number of rooms	Occu-, pied by non- white	1.01 or more per- sons per room
91 2 3 4 5 8	1645 323 322 352 309 137 35 167	522 112 96 118 92 40 955	506 111 93 108 92 40 7 55	495 111 90 107 91 37 7 52	11 *** 3 1 1 3 ***	16 1 3 10	16 1 3 10	000 010 402 400 000	000		185 47 32 35 34 16 3	16000 11500 14500 19500	5.3 4.5 5.7 5.0 5.5 6.3	323 63 62 82 55 22 5	63 70 61 59 66 71 55 55	4.1 4.0 4.0 4.1 4.4 4.5 5.4 3.2	1	51 7 16 9 6 5 2 6
94 2 3 4 5 6 7 8	2468 338 62 288 184 220 299 204 77	796 106 19 101 68 67 99 66 31	792 102 19 101 68 67 99 66 31	786 98 19 101 66 67 99 66 31	2	4 4 * • • • • • • • • •	 	0 0 0 0 0 0 0 0 0 0 0 0 0 0 0 0 0 0 0 0	0 0		399 60 13 68 30 34 29 19	14000 13500 14000 13000 14000 15000 23000	5.8 5.8 5.7 6.0 5.7 5.2 5.9 4.7	385 45 6 26 37 33 70 47 20	67 64 74 61 68 80 58 62 54	4.2.2.4.5.5 4.6.5.6.5 4.6.5.7 4.6.5.7 4.6.5	* * * * * * * * * * * * * * * * * * *	54 4 1 6 3 2 13 10 1
11 12 13 14	43 220 238 246	14 67 70 69	14 67 70 69	14 67 70 69	•••	•••	•••	•••	* * * * * * * * * * * * * * * * * * *	•••	6 31 41 58	14500 14000 13500	6.8 5.1 6.0 6.4	8 34 29 11	62 80 80 80	3.4 4.4 5.3 4.5	•••	1 4 4 3
95 2 3 4 5 6 8	2999 775 523 427 351 357 194 155 89 128	941 236 177 121 111 115 55 52 32 42	704 20 177 121 111 115 34 52 32 42	696 20 177 121 109 114 29 52 32 42	2 1 5	237 216	222 215	15	0 0 0 0 0 0 0 0 0 0 0 0 0 0 0 0 0 0 0	•••	262 6 39 67 50 48 3 21 6	20000 18500 19000 20000 25000	5.3 5.5 4.7 5.5 5.5 5.5 6.5 5.5	673 230 137 54 61 67 52 26 26	74 68 64 94 1270 58 65 60 89	4.5 3.8 4.7 4.7 4.7 4.1 3.6 4.5	1	94 26 19 11 7 4 13 7 5
96 2 3 5 6 7 8	2597 241 305 230 288 271 229 280 262 193	816 82 94 78 88 86 78 88 76	814 82 94 78 86 86 78 88 76	812 82 94 78 84 86 78 88 76	2	2	2				568 62 59 37 51 60 62 68 70 46	13500 14000 13500 15000 14500 13500 13500 13500 14500	5.9 6.1 5.7 6.1 5.5 6.2 5.7 6.1 6.0	234 16 34 39 33 26 15 19 6 8	81 59 116 89 71 63 74 77 67	4.3 3.4 5.1 4.4 4.4 3.7 3.6 4.2 3.3		44 45 4 0 2 1 5 5 2
10 11 12 13	26 48 172 52	9 13 56 14	9 13 56 14	9 13 56 14	•••	•••	•••	•••	• • • .	•••	6 9 26 12	13000	4.3 6.1 5.4 5.4	3 4 29 2	78	5.3	•••	1 3 . 1
97 2 3 4 5 6 7 8	4146 622 581 582 540 549 142 163 296	1343 210 192 200 160 170 46 59 106 56	1312 207 192 200 158 168 44 57 102	1303 207 187 200 156 166 44 57 102 54	9 5 2 2	30 3 1 2 2 4	30 3 1 2 2 2 4	•••		1	564 67 69 76 84 77 24 29 27	18000 21000 15500 16000 19000 15000 17000 17500 17000	5.5 5.1 5.0 5.3 5.7 5.5 5.7 6.1 5.8	762 143 123 123 74 90 19 29 76	85 68 85 74 93 115 868 74	4-1 4-0 4-2 4-2 4-4 4-3 4-2 3-1 3-2	1	111 17 20 8 11 11 2 9
10	183 145 176	47 43 54	44 42 44	44 42 44	• • • •	3 1 10	3 1 10	•••	•••	:::	34 26 19	19500 19000 20000	6.0 6.0 4.7	13 15 33	76 179 97	5.0 5.3 4.4	•••	3 2 4
98 2 3 4 5 6 7 8	2140 273 205 164 170 101 160 189 139 232	733 96 67 64 61 31 62 57 43	692 75 61 64 61 31 62 50 43 78	683 75 61 64 58 31 61 50 43	3	40 21 5	40 21 5	•••	•••	1	331 25 22 26 25 26 26 27 36 34	14500 15500 14000 13000 15000 15000 14000 15000 15500	5.6 5.9 5.3 5.4 6.1 5.6 6.8 5.9	392 69 45 36 36 5 35 28 7 48	70 67 80 72 83 85 67 76 71 62	4.0 3.5 4.3 3.7 4.1 4.4 4.0 5.1 3.7 3.8	3	42 86 1 1 2 2 3 1 3
11	221 286	68 101	68 99	68 97	2	•••	2	:::	• • •		32 52	13000 12000	6.2 5.3	35 48	61 65	4.2 4.0		6
100 2 3 4 5 6	2674 256 205 232 287 329 212 286	839 79 71 76 82 104 69 79	833 79 71 76 82 99 69 79	826 76 69 76 82 97 69 79	7 3 2	5	5		•••	•••	569 63 53 52 73 68 44	15500 14000 16500 15500 13500 14000	6.1 5.8 6.5 6.7 6.1 5.8 5.8	258 16 15 24 8 32 24 32	79 71 58 71 149 83 83 75	4.7 3.2 3.6 3.9 4.3 4.8 4.1 5.5	***	35 72 25 5 3 2

#### Table 2.—CHARACTERISTICS OF HOUSING UNITS, BY BLOCKS: 1960—Con.

	-			All housir	ng units	by condit	ion and p	lumbing		<del></del> 1			Осст	upied hou	sing units		******	
DI I				Sound			Deteri	orating			Ои	ner occupi	ed	Ren	ter occup	ied		1.01
Blocks within census tracts	Total popu- lation	Total	Total	With all plumb- ing facil- ities	Lack- ing some or all facil- ities	Total	With all plumb- ing facil- ities	Lack some facili With flush toilet	or all	Dilap- idated	Total	Average value (dollars)	Average number of rooms	Total	Average con- tract rent (dollars)	Average number of rooms	Occu- pied by non- white	or more per- sons per room
8 9 10 11 12	190 170 45 168 294	62 52 16 54 95	61 52 16 54 95	61 52 16 54 95	•••		1	•••	***	•••	42 41 11 26 49	17500 15500 15000 18500	6.2 6.4 6.6 6.1 6.1	20 11 5 27 44	80 78 69 86 73	5.8 3.9 4.6 4.8 5.4	•••	1 1 ••• 4 3
101 2 3 4 5 6 7 8	3227 385 428 316 351 420 171 377 156 195	1055 132 168 99 110 124 50 129 48 60	1048 130 168 99 108 124 49 129 48 59	1041 127 167 99 108 122 49 129 48 58	7 3 1 2 2	6 2	1	1 1	4 · · · · · · · · · · · · · · · · · · ·	1	445 53 49 66 54 62 23 30 24	17500 18500 17000 19000 14000 17500	5.1 5.2 4.6 5.4 5.0 4.8 4.4	599 79 118 30 55 61 27 105 16	66 64 59 83 80 77 79 53 70 68	3.8 3.3 3.1 4.4 4.6 4.4 5.1 5.9 4.6 3.9	1	109 20 19 7 8 15 3 11 3
10	160 268	48 87	47 87	47 87	•••	.1		•••	:::	•••	31 31	16000 17500	5•8 5•2	17 55	58 62	3.6 3.5	•••	4 12
102 1 2 3 4 5 6 7 8	*1897 197 171 160 201 **51 173 154 175	570 60 51 54 66 53 44 50 35	542 60 51 54 64 6 50 44 50 24	540 60 51 52 64 6 50 44 50 24	2	28	28	0 0		•••	427 39 40 44 58 6 43 35 40	15000 13500 15500 14000 13500 17000 15000 16000 15000	6.2 6.3 6.5 6.3 5.7 7.7 6.4 6.7 6.2 6.0	136 19 11 9 8 *** 10 9	79 73 83 82 86 ••• 81 86 89	3.7 3.6 4.2 3.1 3.4  3.1 3.3 4.1 3.5	1	28 2 2 1 3 *** 2 3 5 4
10 11 13 14 15	159 12 129 122 61 26	46 4 44 32 18 7	46 41 31 15 6	46 41 31 15 6	•••	3 1 3	3 1 3	•••		•••	35 33 25 14 4	16000 15000 17500 17000	5.7 6.2 6.6 6.3	9 10 7 4 3	106 77 78	4.4 3.5 4.7	•••	1 3 1 1
103 3 4 5 6 7 8 10	5078 940 562 1013 515 250 258 604 255 215	1780 356 204 359 187 85 88 189 92 58	1742 354 198 335 187 85 88 189 86 58	1719 354 198 335 168 83 88 189 86 58	23  19 2	38 2 6 24	38 2 6 24				404 47 41 42 75 35 19 30 43	21000 21000 33000 23000 19000 16000	5.4 6.6 4.7 6.1 5.6 4.6 5.4 4.9 5.0	1353 307 162 312 107 50 68 157 47 36	70 58 62 60 67 65 86 114 83	3.4 3.2 3.6 3.2 3.4 3.9 3.7 3.5 3.4	1	231 51 15 70 15 5 10 38 7
12 13 14 15	126 267 32 41	43 93 11 15	11	43 93 11 13	2					• • • •	10 25 9 8	17500 17000	4.4 4.4 6.1 6.5	32 66 2 7	60 64 58	3.6 3.8  2.4	1	7 4
104 2 3 4 5 6 7 8	*2592 345 *388 322 229 238 190 176 212 240	113 75 70 51 57 65 72	112 74 68 51 57 64 70	117 111 74 68 51 57 64 70	2 1	18 7 4 1 1 2	1 2			30 28	501 46 42 54 51 53 42 47 56 54	14500 15000 14500 14500 14500 14500 14500 14500 15500	6.1 5.4 6.4 6.0 6.1 6.5 6.7 5.8 6.1 6.0	315 78 80 54 17 9 10 9	75 64 91 65 76 71 75 74 74 78	3.8 3.8 4.0 3.8 4.0 4.5 3.8 3.0 3.4 3.6	1	36 7 9 7 2 1 1 3
105 2 3 4 5 6 9	513 557 683 501 478 700 797	168 171 207 158 143 198 209	168 171 207 158 143 198 209 249	166 171 205 158 143 198 208 249	2						211 666 36 5 32 61 4 3	18500 15500 15500 22000 25000 25000	5.0 5.3 5.5 4.7 5.0	1416 i01 134 199 123 82 188 204 245	117 96 111 107 105	4.0 4.0 4.0 4.3 3.9 4.0 4.0 3.9	8 16 7 7 7 8 15	277 10 17 33 16 18 38 61 54
106 2 3 4 5 6 7	*282 177 237 166 183 299 27	2 80 7 67 6 7 9 92 7 7	56 45 56 42 56 64 64 65 76 85 76	56 56 56 56 56 56 56 56 56 42 56 42 56 42 56 42 56 56 45 56 56 56 56 56 56 56 56 56 56 56 56 56		24 9 9 2 1	24 9 9 2 1			2	416 39 39 45 33 27 42 46 58	16000 18500 16500 14500 17500 17000 17000 15000 15500	6.6	356 41 15 22 11 37 52 45 16	73 82 71 83 74 72 76 74	4.2 4.1 5.2 4.9 4.8 4.4 3.5	1	48 9 5 3 2 2 5 4 2 1

#### Table 2.—CHARACTERISTICS OF HOUSING UNITS, BY BLOCKS: 1960—Con.

				All housir	ng units	by condit	ion and p	lumbing			<del> </del>		Occu	pied hou	sing units			
1				Sound			Deteri	orating			Ow	ner occupi	ed	Ren	iter occup	ied		1.01
Blocks within census tracts	Total popu- lation	Total	Total	With all plumbing facilities	Lack- ing some or all facil- ities	Total .	With all plumb- ing facil- ities	Lack some facili With flush toilet	or all	Dilap- idated	Total	Average value (dollars)	Average number of rooms	Total	Average con- tract rent (dollars)	Average number of rooms	Occu- pied by non- white	or more per- sons per room
10	331	115	114	114	•••	1	1	•••		•••	30	15500	5.8	83	68	3.5	•••	15
107 5 6 7 8 9 10 13	165 14 26 16 41 15 7 15 7	45 27 4 1 15 2 10	43 7 15	43 7 15	•••	2	2			•••	26	13000	5.0	19	59	4.0		2
108 2 3 4 5 6 7	2157 287 365 307 231 237 257 252 221	691 91 112 99 72 78 80 83 76	686 91 108 99 71 78 80 83	681 89 108 99 70 78 80 83 74	1	1	1			***	366 53 45 51 44 44 47 41	15500 15500 16500 15000 15000 15000 15500 17000 15500	5.7 5.7 5.7 5.9 5.5 5.3 6.0	322 37 67 47 27 34 33 42 35		4.3 4.4 4.4 4.1 5.1 4.1 4.5 3.9 4.2		41 38 7 466 25
110 2 3 4 5 6 7 8	2217 363 68 212 196 269 262 261 366 220	698 103 31 64 76 89 90 114	672 91 31 62 64 75 89 88 107	672 91 31 62 64 75 89 88 107 65	•••	21 10 2 1 2 4 2	21 10 2	0 0 0 0 0 0 0 0 0 0 0 0 0 0 0 0 0 0 0 0	•••	5 2	382 63 7 40 29 40 44 42 66 51	14000 15000 15000 15000 13000 14500 14000 12000 13500	5.8 5.7 5.0 6.1 5.8 6.0 5.9 5.2 6.1	310 39 24 23 34 36 44 48 46	93 83 69 64 78 65 67 76	4.3 4.6 3.5 4.6 4.8 4.2 3.5 4.8 3.9		39 10 13 65 75 2
111 2 3 4 5 6 7 8	3208 126 145 258 130 56 782 896 352 463	1133 47 56 84 42 18 290 328 123 145	1128 47 56 84 42 18 290 327 119 145	1105 47 56 84 42 18 290 327 117	23	1 4	1	4			399 31 18 40 27 8 105 36 69 65	17500 16000 28000 17500 16500 16500 16500 16000	5.429 5.33 5.55 5.54 5.3	720 14 38 44 14 182 288 53	83 66 74 78 111 67 64 82	3.5	1	78 1 5 1 4 12 41 6 8
112 2 3 4 5 7 8 9	*1954 275 **209 **132 319 197 57 132 137 242	537 83 41 33 89 53 12 41 40 70	517 83 40 31 89 47 12 39 68 72	507 83 40 31 89 47 12 29 36 68	10	17 1 2 2 4 4 2 3 2 2	17			2	252 54 18 21 38 20 2 12 16 34		6.2 5.3 5.6 5.5 5.5 6.1 5.5 5.7	277 29 22 11 51 32 10 28 23 36	75 72 82 73 65 58 44 66 75	4.4 4.5 5.2 4.4 4.9 5.9 4.2 4.4	1	10 8
113 2 3 4 5 7	*5190 367 377 454 1794 385 *1270 *543	1794 126 126 142 618 150 461	1488 126 126 142 314 150 461 169	1475 126 125 140 310 150 461 163	13 2 4	304	305	1		***	344 65 68 64 10 44 22 71	16000 18500 20000	5.8 5.5 5.4 3.6 5.0 5.4	60 57 604 103 437	7 75 7 75 4 56 3 63 7 62	3.7 4.6 5.2 3.9 3.6 3.2		15 5 6 70 10 98
2 4 5 6 7 8 9	*1272 75 48 *239 163 164 51 111 210 211	366 21 14 59 44 48 18 33 66	31 63	356 21 14 59 42 46 17 31 63	•••	2 2 1 1 3	2 2 1 1 2			1	133 12 20 19 12 12 22 25	12000	5.4 6.3 5.6 5.5 6.2 5.0	34 2! 34	8 53 2 • 6 5 82 5 82 5 82 5 5 55 5 55	5 4 1 5 2 4 9 4 9 4 9 4 9 4 9 4 9 7 9 7 9		3 1 7 8 8
115 2 3 4 5 7	3640 103 281 365 945 222 90 178 291	1322 40 95 120 371 95 27 66	40 95 120 156 2 5	5 22	2	215 78 18	205 76 17	100 2		15 4	10 27 53 57 16 12	18000 13500 14500	4.6 4.8 5.3 4.7 5.3 4.4 4.7	20 6 30 7	9 86 7 65 2 75 8 5 9 5	4 .5 2 3 .5 3 .5 3 .5 4 .5 9 3 .5	5 7 7 5 1	3 14 8 1 26 9 2

	1	·	<del></del>	All housin	ng units	by condit	ion and p	lumbing					Оссі	pied hou	sing units			
Ì	1			Sound			Deteri	orating			Ow	ner occupi			ter occupi	ied	Γ	
Blocks within census tracts	Total popu- lation	Total	Total	With all plumbing facilities	Lack- ing some or all facil- ities	Total	With all plumb- ing facil- ities	Lack some facil With flush toilet	or all	Dilap- idated	Total	Average value (dollars)	Average number of rooms	Total	Average con- tract rent (dollars)	Average number of rooms	Occupied by non- white	or more per- sons per room
9 11 12	243 218 704	85 92 219	23 91 209	23 91 205	4	53 1 6	53 1 4	2	•••	9	28 10 8	13500 13500	5•3 3•7 4•3	54 81 211	63 56 66	3.7 3.6 4.4	• • • •	9 5 25
116 1 2 3 4 5 6 7 8 9	*1646 74 122 46 149 182 134 135 **87 177	504 248 13 144 58 407 51 89	487 20 37 13 41 56 41 37 26 51	469 18 37 10 41 56 41 37 25	18 2 3	13 3 1 2 1	13 3 1		0 1 0 0 1 0 0 1 0 0 0 0 0 0 0 0 0 0 0 0 0 0 0 0	4	278 13 25 8 33 28 30 22 21 28	14500 12500 14500 12500 12500 13500 15500 14000 15500	6.0 5.8 5.8 5.4 6.3 6.0 6.5 6.4 5.6	221 11 12 5 11 30 11 18 6 22	70 62 73 52 74 75 81 71 78 76	4.8 4.6 5.2 4.8 5.7 5.5 3.8 4.8	2	28 1 1 3 2 2 1 3 1 4
11	274	78	76	69	7	2	2	•••	•••	•••	35	13500	5.8	41	71	5•0	1	5
117 2 3 4 5 6 7 8	*4396 *632 *444 516 497 620 479 391 *462 355	1531 199 133 200 171 216 179 123 169 141	1496 199 133 199 168 214 179 112 151	1461 199 132 174 168 214 179 112 146 137	35 1 25  5 4	34 3 2	30 3 2 10	1 3	   	1	488 59 59 61 37 78 71 61 42 20	17000 13500 21000 14500 14000 17000 14000 28000	5.2 5.4 5.8 5.7 5.3 4.6 5.1 5.0 4.2	1017 140 73 138 131 138 108 61 111	65 66 75 62 66 75 66 70 56	3.8 3.8 5.1 3.4 5.9 3.9 3.9 3.7	2	157 35 14 9 20 21 21 11 19
118 2 3 4 5 6 9	1775 209 108 151 185 341 340 110 102 97	550 62 34 48 61 99 111 34 33 31	28 32 29	493 50 28 46 61 97 90 28 32 25	16 2 3 3 1 6 6 1 1 6 1 1 1 1 1 1 1 1 1 1 1 1	40 10 3 2 15 6 12	39 93 22 ••• 15 6	•••	1	1	320 35 20 27 25 64 62 19 23 17	14500 15000 14500 13000 15000 14500 20000 14000 12000	5.8 5.9 5.5 6.0 5.6 6.1 5.0 5.6 5.6	219 26 12 21 34 32 47 15 10	72 73 68 69 73 75 71 74 68 64	4.6 4.7 4.3 4.6 4.0 4.9 4.6 4.1 4.7	1	41 5 4 3 5 7 7 1 1 2 3
119 2 3 4 5	1734 95 502 566 464 107	636 37 184 201 180 34	37 136 201 171	564 37 136 198 163 30	11  3 8	61 48 *** 9	56 48 44 4	5		•••	148 2 65 35 34 12	15500 15500 17000	4.9 5.1 4.5 5.0 5.0	485 35 116 166 146 22	58 55 64 58 53 66	3.7 3.9 3.5 3.7 3.9 4.1		65 3 21 24 14 3
120 2 3 4 5 6 7	*1651 **177 *135 220 166 *290 300 104 98	39 29 25	77 75 24 26 17	21 24 17	9 3  1  3 2		13 10 2	3	•••	10	15	15000 20000 18000 14500 13500 13000 13000 18500	6.2 6.6 7.2 6.5 6.2 5.6 5.9 6.2 5.9	226 28 23 24 17 40 33 21 14	75 69 66 66 109 79 74 73 81 84	4.9 4.9 4.8 4.8 4.6 4.6 4.6 4.6 4.6 5.6 9	23	32 1 3 5 2 12 8
10	89	32	27	27	•••	5	5	•••	•••	•••	17	14500	6.6	15	63	3.3	•••	•••
121 2 3 4 5	*304 303 *351 397 459	96 110 117 132 157	96 110 116 96	96 110 116 96 147	6	1 36 4	1 12 4	24	***	•••	300 36 62 43 41 52 66	18500 20000 16000 25000 20000	5.1 5.6 4.8 5.4 5.1 4.5	511 59 46 72 87 104 143	71 73 70 87 59 72 70	4.0 4.5 3.5 4.3 4.2 4.1 3.5	• • • •	70 5 8 10 14 13 20
122 2 3 4 5 6 8	*184 229 *251 237 147 123 **145	58 74 88 99 47 36 38 36	51 49 68 99 47 36 37 30	51 48 66 99 47 36 37	1 2	7 23 20	7 14 20	9		2	26 35	17500 19500 16500 17500 18500 18000 17500 21000	6.4 7.2 6.4 6.7 5.7 6.1 6.6 6.5 7.0	380 32 39 46 67 20 13 11 10	73 79 62 65 64 74 83 85 88	4.1 4.9 4.9 3.8 3.5 3.5 4.5 4.4 4.6 3.8	***	37 2 4 2 3 5 5
10 11 12	20	5 69	69	69	• • •	• • • •	•••	:::	:::	:::	24	16000 14500	6.3 5.8	17 32	77 72	4.4		3 4 4
123	. +297	6 94;		751	. a	163			· ·	26		15500 17000	5.4 5.8	34 487 8	74	4•7 4•1 3•4	3	81

			11		ng units	by condi	tion and p	olumbing					Осе	upied hou	sing units			4
Blocks	Takal			Sound			Deter	orating			Ov	vner occupi	ed	Rer	ter occup	ied		1.01
within census tracts	Total popu- lation	Total	Total	With all plumb- ing facil- ities	Lack- ing some or all facil- ities	Total	With all plumb- ing facil- ities	some	king or all ities No flush toilet	Dilap- idated	Total	Average value (dollars)	Average number of rooms	Total	Average con- tract rent (dollars)	Average number of rooms	Occu- pied by non- white	1.01 or more per- sons per room
2 3 4 5 6 7 8 9	*372 206 163 149 113 82 161 299 88 159	104 66 47 48 35 29 55 96 27	104 66 47 48 30 27 53 49 27 38	104 65 47 48 29 27 53 49 27	1	55 2 2 32	5 2 2 32	0 0 0 0 0 0 1 0 0 0 0 0 0 0 0		15	69 27 31 40 14 13 40 33 14	17000 16000 15500 14000 14500 10500 11000	5.5 4.7 5.6 5.8 5.1 5.5 5.4 5.3 5.8 5.2	34 39 16 8 21 14 15 58 13	103 93 64 69 89 90 74 61 98 53	3.8 4.7 4.3 3.1 3.8 5.1 4.0 5.2 4.7		7 3 4 3 8 2 2 11
12 13 14 16 17	262 92 191 117 222 150	90 30 74 39 69 43	26 2 67 20 68 43	26 2 67 20 68 43	***	55 26 7 19	54 26 6 19 1	1		9 2	26 5 5 20 39 19	18000	5.0 4.2 5.6 5.2 5.4 4.9	64 24 66 18 30 24	77 57 54 78 96 83	4.0 4.1 3.3 4.2 4.1 5.1	1	9 6 8 ••• 5
124 2 3 5 6 9	2115 447 225 326 217 274 130 179 71 117	704 155 83 124 69 80 37 56 27 32	700 155 82 124 69 78 37 56 26 32	688 149 79 122 69 78 37 55 26 32	12 6 3 2	2	4 1 2				321 522 338 42 47 21 25 120 29	16000 16000 17500 16000 16000 16500 14500 17500 16000	6.3 6.1 6.4 6.4 6.6 6.1 7.1 6.0 6.0 6.0	376 102 49 85 27 33 15 30 11 12	79 93 72 74 74 76 79 59 71	4.0 4.0 3.8 3.4 3.6 4.8 4.6 4.7 5.3		43 12 4 9 3 5 4 3 1 1
126 2 3 4 5 6	1922 288 338 340 232 203 209 312	652 107 107 121 80 65 60	643 107 99 121 80 65 60	632 105 97 115 79 65 60	11 2 2 6 1	8	8				342 48 69 48 46 35 43	14000 16000 12500 15000 14500 13500 12500 14500	5.8 5.8 5.9 6.0 5.7 6.0 5.6	306 58 37 73 33 30 17 58	81 105 73 84 74 79 75 67	4.4 4.2 4.5 4.2 4.9 4.9	1 1	27 4 5 3 2 4 4 5
126-1 2 3 4 5 6 7 8	2091 332 302 285 261 260 237 184 64 166	707 114 93 112 93 89 76 56 20	697 112 92 112 93 89 71 55 19	678 112 89 107 89 87 67 55 19	19  3 5 4 2 4	10 2 1	9 2  5 1	1	•••		381 66 46 52 45 36 48 41 14	15000 15500 14500 17500 15500 13500 13000 13000 12500	5.8 6.4 5.6 5.6 5.9 5.5 5.5	321 47 47 60 48 528 15 21	69 62 67 64 76 74 77 77	4.3 4.3 4.7 3.6 4.0 4.4 4.6 4.8 5.9	2	36 75 28 6 32
128 1 2 3 4 5 6 7 8 9	1918 74 359 133 152 171 161 178 190 283	688 20 143 48 51 50 57 60 71 112	583 20 143 48 50 48 57 50 65 39	579 20 143 47 49 48 57 50 63 39	1 1 2	105 1 2 10 6 73	105 1 2 10 6 73		•••		272 12 23 29 28 29 22 28 34 26	18500 28000 16500 17000 18500 21000 18500 20000 17500	6.5 7.2 5.7 6.3 6.2 7.0 7.6 6.8 6.3 6.9	407 8 120 16 220 355 31 36 85	76 101 70 76 80 69 94 61 71 68	3.4 4.2 4.2 4.4 3.6 4.1 3.5 4.4	1	35 12 2 3 4 2 1 2 7
130 2 3 4 6 7 8	*1484 72 270 98 68 56 30 17 159 *109	510 21 110 26 23 22 11 5 54 39	508 21 110 26 23 22 11 5 54 39	504 21 110 26 23 22 11 5 54 39	4	2		2			251 20 29 15 13 15 7 5 39	20000 24000 24000 25000 21000 18000 21000 19500 21000	6.8 7.7 6.4 7.1 6.5 7.0 5.6 8.4 6.9 7.6	250 1 81 10 10 7 4	76 73 102 74 80 ••• 83 82	3.9 3.3 4.7 3.6 3.3  3.9		21
10 11 12 13	134 103 *238 *130	43 31 77 48	43 31 75 48	43 31 74 45	1 3	2	•••	2	:::		30 24 10 15	17000 16500 21000 21000	6.8 6.2 7.0 5.9	12 6 66 30	76 89 80 58	3.9 4.5 4.2 4.7	•••	1 2 4 1
132 1 2 3 5 6 7 8	*1404 83 **94 51 83 27 104 168	532 29 25 15 27 8 41 68 8	527 29 25 15 27 8 41 68 8	522 29 25 15 26 8 41 68 8	1	5	2	3		•••	177 24 22 15 14 8 19 15	20000 21000 22000 20000 15500 18000 20000	6.7 7.7 7.1 7.1 6.1 6.4 7.3 6.4 6.8	338 4 3 13 13 22 53 3	77  93 69 67	3.7  3.5  3.9 3.3	2	29

#### Table 2.—CHARACTERISTICS OF HOUSING UNITS, BY BLOCKS: 1960—Con.

				All h	housing	units b	y conditi	on and pl	umbing					Осси	pied hous	sing units			
Blocks				Sou	ınd			Deterio				Ow	ner occupie	ed .	Ren	ter occup	ied		1.01
Blocks within census tracts	Total popu- lation	Total	Tota	plu ii fa	all umb- ing icil-	Lack- ing some or all facil- ities	Total	With all plumb- ing facil- ities	Lack some of facili With flush toilet	or all	Dilap- idated	Total	Average value (dollars)	Average number of rooms	Total	Average con- tract rent (dollars)	Aver- age num- ber of rooms	Occu- pied by non- white	or more per- sons per room
12 13 14 18 19 20 21	59 228 93 13 **120 *152 **52	16 121 45 6 35 50 14	12 4 3 4	1 5 5 4 9	16 121 42 5 33 48 14 23	3	1 1 2	1	1 2		•••	9 8 1 3 12 9	17500 21000 28000 17500 17500	5.8 4.9 7.0 6.3 6.1	6 111 37 4 29 36 4 13	56 92 84 50 60	3.7 3.1 3.2  5.4 4.1	1 1	4 3 1 2 7 1
134 2 3 4 5 6 7 8	*5358 *2433 1418 219 32 37 361 217 276 **88	2161 960 592 87 145 83 116 24	95 58 66 67 68 68 68 68 68 68 68 68 68 68 68 68 68	387995224	2137 950 586 87 9 145 81 112 24	8 3 2	16 7 4	16 74				128 13 19 13 9 9 15 9 11 17	28000 33000 24000 25000 38000 37000 32000 26000 24000 23000	7.2 5.2 5.5 7.9 9.2 8.9 6.8 5.7 7.8	2005 942 559 73 129 72 105 7	101 99 112 65  82 130 86 108	3.4 3.4 3.6 2.9  3.1 3.3 3.2 3.6	32 3 18 3 3 6 2	168 78 32 12  21 10 8
135 1 2 3 4 5	*1249 80 75 364 298 245 *187	8	5 2 5 2 1 13 7 9	3	408 20 23 131 97 81 56	•••	8 5	8 5	•••	•••	31 2	20	13000	5.2 5.0 5.9 5.5 5.0 5.0	176 6 10 58 35 38 29	106 96 97 88 83	4.0 3.7 4.3	•••	20
136 2 3 4 5	2060 958 363 111 47 93 488	36 16 4 1 3	8 36 1 1: 5 3 5 3	4	809 364 151 35 15 29 215	10 2 1 7	20 3 10 7	12 3 6 3	4	***	1	45	29000 25000 20000	7.4 6.0 7.3 9.6 8.5 8.2 7.5		123 103 67	3.4 3.5 3.1	7	
137 2 3 4 5 8 9 10	1444 111 224 323 229 54 19 40 130	3 6 7 8 10 8 11 2 2 4 2 4 2 4 4 2 4 4 4 4 4 4 4 4 4	3 4 6 0 1 1 5 6 6	71 33 62 05 80 11 20 5 16 41	467 33 62 105 80 11 20 5 16 39	2 2	1	1				15 35 50 35 10 10 11 11	26000 22000 19000 14500 13500	5 · 2 4 · 9 5 · 0 4 · 4 4 · 5 4 · 2 5 · 1 4 · 1	18 29 56 43 1 15 4 29	1 143 9 98 9 91 5 105 5 57 4 48	4-1 3-4-0 3-8 3-2 4-0 4-0 4-0		
138 2 3 4 5 7 8 10	19: 21: 22: 94: 15: 25: 18: 21: 28:	2 8 7 10 5 10 0 36 8 2 10 8 0 8 0 8 0 8 0	34 03 105 168 374	20 84 03 05 66 74 01 55 51 50 29	1011 82 102 105 363 72 101 55 51 49	3 2	10	2 2 2 2 5 5 5 10 2 29				1 3 2 2 5 5	22000 1 15000 1 13000	5.6 5.5 5.5 5.5 5.6 5.6	84 97 100 346 77 98 20 37 31	120 7 120 8 8 8 114 3 9 8 8 9 9 9 7 7 6	3 4.8 9 2.7 3.5 3.5 4 3.6 1 3.6 7 4.6 4.6 4.6 4.6 5.6	22	5
140 2 3 4 5 6 7 8 9	*264 8 16 13 48 12 ***13 ***13	8 10 8 9 4 13 1 4 13 1	13 10 31 56 47 95 43 38 81	31 56 47 195 43 38 81 99	1012 31 56 47 195 43 38 81 99			1				33 1 3 3 2 1 1	8 17000 3 17500 0 17000 0 19000 2 20000 7 18000 6 22000	0 6.0 0 6.0 0 6.0 0 6.0 0 6.0 0 6.0 0 6.0 0 6.0	5 65 1: 2: 2: 17: 2: 2: 2: 2: 2: 2: 2: 3: 2: 2: 3: 4: 6: 5: 9	8 9 8 6 6 8 6 8 7 6 6 8 8 8 7 7	0 3. 4 4. 5 4. 7 4. 8 3. 7 3. 7 3. 7 3. 7 3.	5 7 8 1 1 9 8 3	1
11 12 13 14 15	1: 1: *2:	76 37 38 32	27 44 47 73 46	27 44 47 72 46	27 44 47 72 46		: ::	i				3		0 6.	1 4 2 2	2 6 8 6 7 8 3 7	6 4. 5 4.	5 9	
141 2 3 5	1	31 6 45 02 12 56 93	77 18 32 4 20 24	570 11 13 ••• 7 24	569 11 13 7 24	3		9	3			6 1	8 1200 3 1200	0 4.	5 1 7 1 • • • • 9 1	0 5 9 6 • • • • • • • • • • • • • • • • • • •	9 4. 2 3.	9	

# Table 2.—CHARACTERISTICS OF HOUSING UNITS, BY BLOCKS: 1960—Con.

77.5				All housi	ng units	by condi	tion and p	olumbing					Occ	upied hou	sing units	<del></del>		
Blocks				Sound			Deter	iorating			Ov	vner occupi	ed	Rer	iter occup	ied		
within census tracts	Total popu- lation	Total	Total	With all plumb- ing facil- ities	Lack- ing some or all facil- ities	Total	With all plumb- ing facil- ities	some	king or all ities No flush toilet	Dilap- idated	Total	Average value (dollars)	Aver- age num- ber of rooms	Total	Average con- tract rent (dollars)	Average number of rooms	Occu- pied by non- white	1.01 or more per- sons per
7 8 9 10	278 477 282 586	107 159 108 205	107 93 108 205	107 92 108 205	1	64	64	***	***	2	19 37 26 4	16000 15500	4•7 4•8 5•0	85 121 81 200	53 57 61 55	2.9 3.6 3.4 3.9	•••	22 25 12 29
142 2 3 4 5 6 7 8	*3059 137 224 278 *281 269 333 291 509 342	1039 43 80 87 92 89 122 101 167 129	963 43 68 73 65 66 122 101 167	949 42 68 71 65 65 121 93 167	14 1 2 1 1 8	60 9 14 14 23	51 77 14 11 19	9 2 3 4	049	16	403 327 42 227 42 237 48 54 54 39	12500 12500 12500 13500 12000 11000 11500	5.65 5.85 5.55 5.4 5.55 5.55 5.6	627 11 51 44 69 51 74 112	65 52 67 76 69 75 55 62	4.3 3.7 4.1 5.0 4.0 4.7 4.0 4.4 4.3	2	55 22 3 8 3 8 4 13 8
10 11 12	112 212 71	33 74 22	33 74 22	33 73 22	1	•••	•••	•••	•••	•••	16 38 13	10500	5•4 5•3 6•0	17 36 8	76 67 75	5.0 4.2 5.6	•••	3
142-1 2 3 4 5 7 9	*2140 45 145 62 69 274 116 *164 **66 208	707 13 45 19 20 95 52 56 12 71	594 13 38 15 20 95 33 22 12 59	576 13 38 15 20 89 31 22 10 59	18	112 7 4  19 34	97 7 4  18 33	15		1	336 7 25 15 11 46 21 16 7 34	12500 14000 12500 14000 14000	5.8 6.6 5.8 5.6 6.1 6.0 5.5 5.8 6.0 6.3	350 6 18 4 47 26 39 5	79 85 231  85 78 72 63	4.3 5.7 3.9 5.4 4.9 4.1 4.6 3.8 4.5	2	42 5 1 2 3
11 12 13 14 15 16 17	176 210 34 107 173 95 40 156	55 79 10 40 59 28 13 40	35 79 10 35 56 24 11 37	35 71 10 35 56 24 11 37	8	20 5 3 4 2 2	18  3 4 2 2	5	•••	1	26 50 5 24 23 18 2 6	13500 13000 10500 11500	6.1 5.7 5.4 5.6 5.1 5.5	29 26 4 15 33 9 11 33	102 67 68 69 81 56	4.9 3.6 3.1 3.7 5.2 4.5 4.3	1	1 2 4 3 2 1
143 1 2 3 4	4419 752 795 823 737 1312	1591 268 274 312 273 464	1559 266 271 312 250 460	1538 266 270 312 231 459	21 1 19 1	31 2 2 2 ••• 23 4	20 2 2 2 15	11 ••• ••• 8 3	•••	1	210 49 60 43 36 22	19000 17000 21000  14500	5.0 5.0 4.9 5.1 4.9 5.4	1363 215 212 266 231 439	59 58 62 56 59 60	3.5 3.7 3.7 3.5 3.5	3	234 26 38 43 37 90
144 2 3 5 6 7 8 9	1388 189 91 71 24 147 109 89 106 163	528 80 37 27 7 65 54 34 51	504 79 34 27 7 56 53 24 31 51	490 79 31 26 7 52 49 24 34 51	14	21 1 3	15 1 3  3 1 7	6		3	211 33 19 7 3 21 9 15 22 30	15500 12500 18000  18000 12500 16000 15000	5.9 5.1 5.7 5.3 6.5 6.3 6.1 6.5 5.8	306 47 16 20 4 44 40 19 12 19	80 71 84 59 -•• 71 84 57 82 138	3.8 4.5 4.2 3.9 2.9 3.3 4.3 3.8 4.6		26 1 1 2 2 1 2 4
145 2 3 4 5	*2310 230 375 *361 578 766	822 84 140 133 193 272	817 84 140 133 190 270	814 84 140 133 189 268	3	5	3	2	• • •	•••	28 298 47 58 74 62 57	18500 16500 23000 17500 19500 17500	5.7 4.9 4.6 4.6 5.4 4.6 5.0	518 35 82 58 131 212	66 77 78 67 72 54	3.4 3.7 3.5 3.6 4.0 3.8 3.6	3	9 65 4 8 4 17 32
147 2 3 4 6 7 8	*3292 328 271 501 367 347 *405 362 450 261	1193 131 92 174 119 125 150 130 172 100	1169 131 88 172 111 125 146 129 170 97	1158 123 88 172 111 123 146 129 169 97	11 8	20 8	14	6		2 2	276 57 36 45 37 44 7 26 15	16500 13500 13500 21000 20000 16500 17500 10500	4.9 4.5 5.0 5.0 4.9 5.0 5.1 4.6 5.2	900 66 53 129 82 79 143 104 156 88	66 74 84 62 67 62 51 58 66	3.7 3.8 4.1 4.5 3.7 3.8 3.3 3.4 3.3	3	127 6 8 8 16 13 24 18 27
148 2 3 4 5 8 9	1407 90 71 67 114 97 121 214 310	421 30 24 22 32 28 34 69 85	418 29 24 21 32 28 34 68 85	414 27 24 21 32 26 34 68 85	2	3 1	3 1  1				271 19 18 18 18 23 20 53 48	12500 12500 11000 11500 12000 13000 11500 12000	6.0 6.3 5.6 5.9 5.9 5.9 5.9 5.5 6.2	146 10 6 3 14 5 14 15 37	75 74 76 82 63 65 76 90	4.9 4.2 4.7 4.7 4.7 4.0 4.3 5.4		20 1 3 1 5

## Table 2.—CHARACTERISTICS OF HOUSING UNITS, BY BLOCKS: 1960—Con.

				All housin	ng units	by condit	ion and p	lumbing					Оссі	upied hou	sing units			
51.1				Sound			Deteri	orating			Ov	vner occupi	ed	Ren	ter occup	ied		1.01
Blocks within census tracts	Total popu- lation	Total	Total	With all plumb- ing facil- ities	Lack- ing some or all facil- ities	Total	With all plumb- ing facil- ities	Lack some facil With flush toilet	or all	Dilap- idated	Total	Average value (dollars)	Average number of rooms	Total	Average con- tract rent (dollars)	Average number of rooms	Occu- pied by non- white	or more per- sons per room
11 12 13	115 54 154	35 15 47	35 15 47	35 15 47	•••	•••		•••	•••	•••	24 11 19	16000 14000 18500	5.4 6.6 6.4	11 3 28	74 ••• 63	4•0 4•7	:::	2
149 2 3 4 5 6	3006 1132 608 52 170 680 151 213	1026 382 213 17 56 215 48 95	776 382 78 17 50 138 48 63	765 377 77 17 50 137 48 59	11 5 1  1	234 135 2 77	229 134 2 77	5	1 * * * * * * * * * * * * * * * * * * *	16	176 61 29 2 25 32 9	19500 16500 18500 22000 20000 19500	5.0 4.9 4.8 5.6 5.1 5.2 5.1	812 309 180 15 30 181 39 58	58 60 54 62 68 59 59 48	4.4 4.3 4.0 4.3 4.6 4.8 5.0	3 1 1  1	109 45 27 2 2 19 5
150 2 3 4 5 7 8	*1739 140 140 141 138 144 170 122 *164 182	493 42 36 43 37 43 48 41 40 43	481 42 32 43 37 40 46 39 40 43	478 42 32 43 36 38 46 39 40 43	1 2	11  4  3 2 2	10	1   I			339 26 30 35 28 32 27 29 28 36	13500 13000 13000 13500 13500 13500 13500 13500 13500	6.2 6.0 6.5 6.3 6.4 6.3 6.1 5.6 6.1	147 15 6 8 9 11 21 10 12 6	84 72 88 68 82 74 113 73 86	4.5 4.4 5.8 4.4 5.2 5.2 4.4 4.3	, 2	39 3 3 1 3 3 2 5 2 8
10 11 12	162 116 120	49 37 34	49 37 33	49 37 33		***	•••	:::	•••	  1	33 17 18	13500 16500 18500	5.8 6.2 6.7	15 18 16	75 77 82	4.2 4.2 4.0	:::	4 2 3
151 2 3 4 6 7 8	*2980 694 718 *223 205 212 148 780	1096 232 274 82 71 82 48 307	1092 229 274 81 71 82 48 307	1084 229 274 79 69 82 48 303	2 2	1	1				242 60 61 30 32 9 3 47	18500 24000 17000 14500 15000 13500 22000	4.9 5.1 4.6 5.6 4.8 5.0 4.7	844 171 210 51 39 73 44 256	64 75 64 53 78 66 64 56	3.6 3.8 3.3 3.6 4.3 3.8 4.5 3.4	6	112 23 37 4 5 5 4 34
152 2 3 4 5 6 7	*1821 128 61 108 *170 290 132 34 145	587 42 20 38 56 94 39 12 46	45	535 40 18 35 50 87 39 11 44	10 2	42 2 3 2 5 1 1 9	40 2 2 2 5	1			354 18 16 29 26 40 25 8 31	13500 12500 13000 13000 12000 12000 12000 14000 13000	5.9 5.4 6.3 5.6 6.2 6.4 5.7	223 24 4 9 28 54 13 3 15	85 66 77 102 71 76  65	3.9 4.3 5.4 3.5 3.5 4.5 4.2	14  7 1 1 1	39 2 6 12 1
11 12 13	172 214 219	52 71 71	64	44 63 67	1	8 7 4	8 7 4	:::	:::		36 46 50	15000 14000 13500	6•1 5•8 5•8	15 22 20	71 104 67	3.4 3.4 4.2		3 6 3
153 2 3 4 6 7 8	*1972 441 135 131 42 6 *404 561 46 **206	15 1 147 241 20	177 42 39 14 129 207		4	52 3 5 1 17 19 5 2		2	•••	16	208 48 22 20 5 44 28 8 33	14000 16500 10000 12500 12500 12000	5.0 4.8 5.8 5.0 5.0 5.2 4.3 4.6 5.1	527 123 22 22 8 100 211 11	72 77 93 78 69 65 69 81 73	3.4 3.4 4.5 4.2 3.3 3.8 3.1 3.5	6	66 11 5 5 4  5 32 2
154 2 3 4 5 6 9	21 96 102 112 123 160 125	39 7 30 35 35 36 51 44 37	39 7 27 28 34 27 44 44 36	39 7 27 26 34 27 42 44 36	2	30 77 1 8 5	1	•••	•••	6 3 1 2	238 27 1 20 23 22 22 25 22 23	13500 14000  12500 13500 13500 13500 13500	5.9 6.0 6.0 6.0 5.7 5.8 5.6 6.2	253 12 6 10 10 13 14 25 20 14	79 136 61 74 68 68 77 76 73	3.9 3.9 4.5 3.5 4.1 4.8 4.3 7.4	1	411 33 33 33 44 32
11	228	79	79	79	•••	4		***	:::	***	21 14 18	14000 14000 13000	6.2 6.9 5.5	13 64 52	72 73 90	3.6 3.4 3.8		9
155 2 3 4 5	439 675 338 *239 253	153 267 129 76	150 260 42 38 15	150 254 42 37	6	280 1 7 83 35 69 85		10	•••	21 2  4 3	178 47 40 31 26 15	13500 8000 12500 15500 16000 10500 14000	5.4 5.0 5.3 5.3 6.3 4.9 5.6	619 102 225 95 48 67 82	62 72 56 61 68 57 68	3.9 4.3 3.6 3.9 4.9 4.3 3.5		85 9 30 10 7 7 22

# Table 2.—CHARACTERISTICS OF HOUSING UNITS, BY BLOCKS: 1960—Con.

			**************************************	All housi	ng units	by condit	ion and p	lumbing					Оссі	ipied hou	sing units			
D) 1	•			Sound			Deteri	orating			Ow	ner occupi	ed	Ren	ter occup	ied		1.01
Blocks within census tracts	Total popu- lation	Total	Total	With all plumb- ing facil- ities	Lack- ing some or all facil- ities	Total	With all plumb- ing facil- ities	Lack some facil With flush toilet	or all	Dilap- idated	Total	Average value (dollars)	Average number of rooms	Total	Average con- tract rent (dollars)	Average num- ber of rooms	Occu- pied by non- white	or more per- sons per room
156 2 3 4 5 6 7 8	2311 203 240 139 62 78 293 208 189 189	740 66 71 43 22 30 88 67 63	681 63 64 35 22 30 75 53 63	679 63 64 35 22 30 75 51 63	2	59 3 7 8  13 14	59 3 7 8  13 14			•••	443 54 24 16 23 56 43 28	14000 15500 12500 13500 12000 14000 13500 13500 13500	5.7 6.1 5.9 6.0 5.9 6.0 5.9 6.2	282 22 15 17 5 7 32 24 34	75 76 74 69 67 63 90 69 70	4.0 3.6 4.2 4.2 3.8 4.1 3.4 4.0 3.9	2	41 3 2 2 1 8 6
10 11 12	195 237 278	64 73 92	68 83	64 68 83	***	••• 5 9	5 9	•••	•••	***	40 33 42	16500 21000 14500	5.6 5.7	24 38 45	82 79 76	4.6 4.3 4.2		2 6 7
157 1 2 3 4 8	1559 771 350 74 180 168	642 330 144 28 69 67	640 330 144 28 69 67	638 330 144 27 68 67	1 1	•••		***	•••	2	12 4 5 2 1	8500 8500	3.8	626 326 137 25 68 66	52 51 57 60 48 50	3.3 3.0 3.2 3.6 3.9 3.8	1	80 50 12 8 6 4
158 2 3 4 5 6 7	*6143 35 101 29 95 59 82 145 140	2008 13 38 10 31 25 27 50 47 51	1971 13 38 10 31 25 27 50 47	1958 13 38 10 30 25 27 50 47	13	35	35		1 · · · · · · · · · · · · · · · · · · ·	2	1159 5 14 5 11 17 15 27 27 28	14000 14000 16500 15500 13000 14000 14500	5.8 6.0 6.0 5.7 5.8 5.1 5.8 5.4	809 7 21 5 19 7 11 23 19 21	79 53 64 84 112 66 130 112 57	4.0 3.3 3.9 4.6 3.5 3.8 3.2 4.3	62	139 2 3 1 3 1 2 8 2 3
10 11 12 13 14 15 16 17	182 219 *279 136 213 294 209 219 274	64 86 108 52 72 92 65 81 94 63	64 86 107 52 69 92 61 79 94 63	63 86 104 52 69 90 61 79 93 63	2	2	2 4 2			1	36 32 26 21 45 58 47 56 59	12000 13500 18500 14000 14500 13000 13000 13000	6.0 5.4 5.8 5.0 6.1 6.0 5.5 5.8	27 52 81 30 27 33 18 22 32	65 62 88 84 72 78 85 74 66	4.1 3.6 3.5 4.9 5.5 3.9 3.5 3.8		536.113263
20 21 22 30 31 32 33 34	247 309 301 108 204 207 70 141 210	83 99 103 31 60 61 23 40 62 39	82 99 101 28 60 60 23 38 60 39	82 99 101 28 60 60 23 38 60 39		1 2 3 1  2 2	23		**** *** *** *** *** *** *** *** *** *	•••	52 63 58 23 43 39 15 16 36	13500 13000 13500 15500 13000 16500 16500 15000 16000	5.6 5.9 5.7 5.1 5.9 5.8 6.1 6.6 5.8 5.4	30 36 44 8 13 21 8 23 25	105 71 72 83 77 78 61 77 72	3.8 3.9 3.8 3.5 4.1 4.4 4.0 4.0	1 1 2 3 6 1	3 4 6 6 6 8 4 8 5
36 37 38 39 40	168 119 73 331 *212 271	44 37 21 95 63 78	41 37 21 95 55 74	41 37 21 95 54 70	1 4	3  8 4	3 8 4		***	•••	26 20 14 63 33 56	14500 18000 15000 13000 14500 13500	5.7 6.6 6.1 6.2 5.9 6.3	16 17 7 32 26 21	77 83 87 72 114 71	3.6	10 4 2 7 5	6 2 4 5 11 6
159 2 3 4 5 6 7	*5018 742 986 616 *494 738 817 399 226	1873 302 336 252 199 262 279 147 96	1856 292 335 251 198 261 279 144 96	1850 290 334 250 196 261 279 144 96	6 2 1 1 2 2	12 5 1 1 1 1 	7 2 1 1 1 1 2	3	1	5 5	252 44 49 53 36 27 25 17	15000 11500 18500 14500	4.7 4.5 4.9 4.8 4.9 5.0 4.7	1585 253 282 194 159 232 249 121 95	53 57	3.9 3.3 3.2 4.9 4.4 3.9	1 1 2	181 32 41 17 23 11 27 18
161 2 3 4 5	2143 507 618 540 458 20	747 166 201 209 164 7	741 166 196 208 164 7	729 166 195 198 164 6	12	1		1	•••	5	162 15 34 54 57 2	19500 18500 19500	5.3 5.1 4.9 5.6 5.3	576 148 165 152 106	63 63 70 71	4.9 4.9 3.2 3.7	• • •	55 16 13 15 11
163 1 2 3 4	6721 198 707 4362 1454	1638 65 215 977 381	1637 65 215 977 380	1635 65 213 977 380	2	1	1		•••		137 49 78 9	22000	5.3 5.6 5.3 4.2	136	94 86 87	3.3 4.6 4.3	208	331
164 1 2	2438 139 181	770 42 61		758 42 60	:::	12	12	:::			552 26 39	14500			89	4.3	2	2

Table 2.—CHARACTERISTICS OF HOUSING UNITS, BY BLOCKS: 1960—Con.

				All housir	ng units	by condit	ion and p	lumbing				·	Occi	ipied hou	sing units			<del>Mariella</del> .
DI I	[			Sound			Deterio	orating			Ov	ner occupi	ed	Ren	ter occup	ied		1.01
Blocks within census tracts	Total popu- lation	Total	Total	With all plumb- ing facil- ities	Lack- ing some or all facil- ities	Total	With all plumb- ing facil- ities	Lack some facil With flush toilet	or all	Dilap- idated	Total	Average value (dollars)	Average number of rooms	Total	Average con- tract rent (dollars)	Average number of rooms	Occu- pied by non- white	or more per- sons per
3 4 5 6 7 8 9 10	182 236 256 184 254 234 208 293 271	53 71 75 62 81 70 66 97 92	51 71 72 58 81 69 66 97	51 71 72 58 81 69 66 91	•••	2 3 4 1	2 3 4				55 55 56 56 56 56 56 64	14000 14000 13500 13500 13500 13000 14500 13000	6.0 5.8 5.7 6.2 5.8 6.2 6.1 5.9	18 15 16 12 23 12 10 39 23	88 73 73 75 74 79 71 73	3.8 3.3 3.8 3.5 3.8 3.9 4.6 5.9	2	4 6 7 4 5 3 2 2
165	**30 **30	:::	•••	•••	:::	•••		•••		:::	:::	•••	:::	•••	:::	•••	:::	:::
166 2 3 4 5 7 8	2579 229 198 275 384 221 340 195 144	858 72 66 82 123 79 119 69 51	843 71 66 81 119 79 118 69 51	837 71 66 81 118 79 118 69 51	1	13	11 1 3 3	2		1	483 52 38 58 62 37 40 37 41 47	14000 14000 14000 14500 14500 14000 15000 13000 14500 14000	5.9 5.8 5.8 5.6 5.6 6.0 6.2 9	360 19 28 22 61 41 78 30 8	72 74 71 83 67 66 78 64 62	3.9 4.5 4.5 5.1 4.2 3.3 3.6 3.7 3.4	2	48 7 2 5 7 2 5 5 5 3
11	155 101 154	55 31 49	50 30 48	50 26 48	4	4 1 1	 1	1	•••	1	29 13 29	12500 14500 13500	5.8 5.8 5.9	24 17 17	61 96 73	3.4 3.9 3.9	.1	4 3 5
168 2 3 4 5 6 8 10	2123 163 186 229 141 158 139 162 96 53	668 48 56 90 40 51 43 48 35	662 47 56 90 40 50 43 47 33	658 45 56 90 40 50 43 47 33	2	1 2	5 1			1	473 43 38 34 32 41 35 35 24	14000 14000 15500 15000 15000 14000 13500 12500 13500	6.5 6.3 6.6 6.3 6.9 5.2 5.5	173 5 17 54 8 9 6 13	70 71 60 90 75 71 79 68	3.7 3.2 3.6 3.3 5.9 4.0 3.8 3.6 2.9	2	38 3 5 4 ••• 2 1 3
12 13 14 17 18	175 69 59 230 208 55	54 18 22 78 55 15	53 18 22 78 55 15	53 18 22 76 55 15	2	1	1	•••	***		45 13 13 52 44 11	14000 15500 15000 13500 14500 14000	6.1 6.7 5.8 5.4 5.5 5.7	9 4 7 15 11 4	62 89 77 73	3.4 3.9 3.3 4.5		2 1 6 6 3
169 2 3 5 6 7 8 9	*5576 *242 1086 61 34 *475 500 545 652 556			2211 88 470 19 10 184 181 220 208 585	5	7	7 1 4 1 1		•••	3 1 1	454 35 15 17 10 65 73 64 76 66	16500 25000 30000 15000 16500 15000 14500 17500 18500	5.4 4.4 3.5 5.8 7.0 5.8 7.5 5.7 5.8 5.9 5.9 5.9 5.9 5.9 5.9 5.9 5.9 5.9 5.9	1756 54 455 2 124 107 158 171 141	87 93 78 ••• 68 75 75 81 101	3.6 3.5 3.4  3.6 3.7 2 3.5 3.8		127 10 31 1 6 7 9 19 17
170 2 3 4 5 6 9	94	67 66 74 84 67 1 33	66 65 72 84 67 •••	63 71 84 66 ••• 24	1	37 1 2 9 5	9		•••	1	425 47 46 46 56 54 ••• 20 20	14000 15500 14500 14000 14000 14000 15000	5.8 5.8 5.6 5.4 6.0 5.3 5.6	173 18 19 18 25 13 •••	92 101 133 77 98 65 	3.6 4.4 3.6 3.3 3.3 3.4 4.6 3.5	87 20 17 12 11 	42 3 5 7 6
13 14 15	168	59	54	54	2	15		1	:::	1	46 43 41	13000 12000 16500	6.2 5.7 6.0	16 14 20	59 168 77	3.4 3.8 3.6	25	8 2 6
171					:::	:::	:::			:::		:::	:::	:::	:::	:::	:::	:::
172 2 3 5 6 7 8 9	68 172 167 *201 251 235	52 52 53 54 55 56 56 56	25 50 51 51 53 53 53 54 55 55 56 56	25 50 51 52 69 66 59	1	13 1 2 2 5 2	2252	•••		1	397 10 ••• 41 27 42 49 45		6.1 4.3 6.6 6.2 6.4 6.1 6.6 5.7	141 11 *** 8 21 12 19 19 14	76 80 81 80 86 81 75 69	3.5 3.5 3.4 3.8 3.6 3.6 3.5 3.2	31 8	36 4 2 4 5 6 4 2

# Table 2.—CHARACTERISTICS OF HOUSING UNITS, BY BLOCKS: 1960—Con.

<del>1-1-1-1-1-1-1-1-1-1-1-1-1-1-1-1-1-1-1-</del>		T		All hous	ing units	by condi	tion and 1	olumbing					Occ	unied hou	sing units			
			1	Sound			Deter	iorating		T	0,	vner occupi		<del>,</del>	nter occup		T	T
Blocks within census tracts	Total popu- lation	Total	Total	With all plumb- ing	Lack- ing some or all	Total	With all plumb-	some	king or all ities	Dilap- idated	Total	Average value	Aver- age num-	Total	Average con- tract	Aver- age num-	Occu- pied by	1.01 or more per-
				facil- ities	facil- ities		ing facil- ities	With flush toilet	No flush toilet		1000	(dollars)	ber of rooms	Total	rent (dollars)	ber of rooms	non- white	sons per room
12 13 14 15	204 20 65 88	59 8 22 27	58 8 22 27	58 8 22 27		1	1	•••	***	•••	46 2 21 22	13000 12000 14000	6.0 5.8 6.3	13 6 1 5	66 79 72	3.1 3.8 3.0	•••	6
174 2 3 4 6 7 8	*2160 141 *197 9 139 226 250 247 210 229	635 42 46 44 45 65 68 69 72	525 21 36 40 23 50 55 69 72	508 16 34  40 19 50 51 69	17 5 2	96 18 10 2 38 15	85 11 10 2 34 15 13	11 .7		14 3 3 4 3 1	464 25 39 27 49 46 48 45	14000 11500 13000 13500 14500 14500 14000 15000 14000	5.9 6.1 5.4 5.9 5.9 6.0 5.9	159 15 6 17 16 21 20 23 21	76 66 63 105 73 82 72 72 73	3.3 2.1 3.2 4.5 2.8 3.4 3.2 3.1	222 23 21 34 38 41 43 16	62 6 5 2 10 11 12 5
11	164 175 173	52 51 52	52 51 52	52 51 52	•••	:::	•••	•••	•••	•••	44 42 47	14000 13500 13000	5.9 5.8 5.7	6 8 4	66 83	3.7 4.1	1 •••	2 2 2
176, 2 3 4 5 6 7 8	*1766 165 *174 187 11 129 284 108 153	492 51 46 46 35 64 28 40 3	483 51 45 45 35 60 28 40 33	480 50 45 45 34 60 28 40 33	1	3	3			1	369 31 36 35 ••• 22 48 15 35 27	13500 15000 13000 13000 15000 15000 14000 14000 12500	5.8 6.0 6.1 6.2 6.3 6.1 5.9 5.9	108 11 8 11 13 15 13 5 6	92 78 89 88 ••• 120 79 94 85 73	3.8 3.4 4.1 3.8 3.7 3.8 3.8 3.5	184 31 23 29 19 45 22 13	57 7 4 8 ••• 5 15 2 5
10 11 12	152 146 139	50 48 49	50 47 46	50 47 45	:::	1 3	1 3		•••	•••	43 38 37	13000 14000 13000	5.4 5.4	6 8 11	63 78 128	3.5 3.3 3.6	:::	4 1 2
178 2 2 4 5 6 7 8	*1670 83 167 79 117 34 *226 220 195 137	469 243 243 35 12 58 59 48 39	439 17 36 24 30 10 48 59 48 37	434 17 36 24 30 10 47 58 45	1 1 3	24 2 6  9	22 2 6 3 9 2	2	•••	6 2 1 2 1	327 18 35 19 24 3 37 37 36 34	13000 12000 11500 13000 13000 13500 13500 14500 11500	5.8 5.7 5.7 5.6 5.6 6.1 6.2 6.1	126 2 8 5 10 8 20 19 12	86 87 111 85 73 118 71 71	3.9 4.2 3.8 4.6 4.4 3.5 3.1	146 3 16 13 9 2 44 30 23	60 3 6 2 3 1 9 8 10 3
10 11 12 13	26 158 141 87	8 50 48 24	8 50 48 24	8 50 48 24				:::	•••	•••	2 44 24 14	11000 16000 15500	5.5 5.4 6.0	6 5 17 10	105 74 84	3.8 3.6 3.9 4.1	2 2	4 6 5
179 2 3 9 18 19 21 22	1034 134 18 9 12 314 538 2	454 54 4 3 13 131 246 1	438 51  2 131 246	436 51  131 246	2	16	5 3	11	000		34 15  6 9	19000	5.4 5.7  5.0 4.6	414 38  11 124 235	63 64 78 61 63	3.0 3.6  1.0 3.0 2.9	1	56 4 1 18 30
180 2 3 4 5 7 9 10	879 116 165 153 106 101 83 5 86 64	258 34 48 43 29 33 27 25 17	254 34 45 43 29 32 27 27 25	251 34 45 43 28 32 25 ••• 25	1 2	3	3		0 0 0 0 0 0 0 0 0 0 0 0 0 0 0 0 0 0 0	•••	155 27 31 29 20 11 16	13000 12000 14500 13500 12500 12500 14500	5.7 6.1 5.8 5.8 5.8 5.3 4.9 5.3	99 6 16 14 9 21 11	72 64 91 77 82 57 83	3.9 3.7 4.6 3.6 3.5 3.5 4.4	94 7 27 14 13 6 16	29 43 44 35 •••33
181 2 3 4 5 6 7 8	8659 947 1060 418 596 735 639 656 650 589	3703 381 480 167 239 359 291 265 259 269	3673 379 480 167 239 359 291 264 259 269	3667 377 480 167 239 357 291 263 259 269	6 2	28 2	27 2	1		2	118 6 5 29 10 8 20	26000 18500 22000 30000 30000	4.0 5.7 4.4 4.3 3.8 3.6 3.4 3.8	3559 374 467 163 208 357 280 254 251 248	73 77 80 83 66 80 66 69 70 69	3.1 3.1 2.8 3.2 2.8 3.1 3.4 5.2	23 2 1 1 5 2 1 4	395 51 50 24 32 29 27 23 34 30
10 11 12	737 677 955	330 284 379	330 281 355	330 281 354	:::	3 22	3 21	:::	:::	2	12 13 6	:::	3.8 4.1 4.0	318 269 370	63 83 71	3.2 3.2 3.4	2 2	18 32 45

#### Table 2.—CHARACTERISTICS OF HOUSING UNITS, BY BLOCKS: 1960—Con.

				All housir	ng units	by condit	ion and p	lumbing	·	Ţ			Оссі	pied hou	sing units			
	l		I	Sound			Deteri	orating			Ow	ner occupi	ed	Ren	ter occup	ied		
Blocks within census tracts	Total popu- lation	Total	Total	With all plumb-	Lack- ing some or all	Total	With all plumb-	Lack some facil	or all	Dilap- idated	Total	Average value	Aver- age num-	Total	Average con- tract	Aver- age num-	Occu- pied by non-	or more per- sons
				ing facil- ities	facil- ities		ing facil- ities	With flush toilet	No flush toilet			(dollars)	ber of rooms		rent (dollars)	ber of rooms	white	per room
182 2 3 4 5 6 8	*2157 219 99 222 209 **209 *184 90	529 58 28 61 55 53 49 1 28 16	463 56 28 60 49 46 41	460 56 28 60 49 46 41	3	59 2 1 4 7 7	59 2 · 1 4 7 7 7 · 9 6		4 4 4 4 4 4 4 4 4 4 4 4 4 4 4 4 4 4 4 4	7	409 48 26 58 40 44 39	12500 12000 13000 11500 12000 13000 12500 11500	5.9 5.6 5.7 5.7 6.0 5.3 5.4 5.1	114 9 2 3 13 9 •••6 4	106 104 205 78 78 81	4.3 4.6 4.3 4.0 4.2 4.7	350 50 24 45 37 31 26	7
11 12 13 14 15 16 17	57 **75 159 57 75 136 153 *125	11 9 40 13 13 32 29 27 6	8 8 31 3 13 31 28 26 6	10 8 8 31 33 13 28 28 26 6	3	99	1 9 9 1 1 1 1 1 1			1	12 25 27 55 24 24 25 4	10000 11500 10500 12500 14500 16000	6.2 6.8 5.6 6.5 6.7	9 4 12 8 8 8 5 2 2	220 70 66 95 69 91	5.6 3.4 3.8 5.3 3.5 3.5	31 11 6 19 24 21	
183 2 3 4 5 6 7	*6364 385 349 337 *505 *587 941 686 864 608	2729 135 132 117 235 265 422 300 402 269	2709 135 132 117 216 264 422 300 402 269	2700 134 130 111 216 264 422 300 402 269	9 1 2 6	19	10	9	1	***	308 82 74 77 8 2 6 3 12	16000 15000 15500 14500	5.2 5.5 5.6 5.4 4.5 4.2 4.7 4.2	2378 52 57 37 222 259 414 297 386 236	72 79 77 84 67 71 66 79 67	3.0 4.0 3.7 3.9 2.7 2.8 2.9 3.2 2.8 3.3	15 2 1 1 2 4	27
10 11 12 13 14	686 17 205 86 108	262 6 97 36 51	262 6 97 36 51	262 6 97 36 51	•••	•••	•••	***	* * * * · · · · · · · · · · · · · · · ·	•••	25 2 4	•••	5.0	236 6 94 31 51	75 58 75 105 69	3.4 3.2 3.0 3.9 2.8	1	
184 2 3 4 5 6 7 8	*1389 *117 *130 107 164 172 93 *156 169 241	353 32 32 23 40 40 26 41 49 58	337 32 30 22 40 39 25 38 46 53	334 32 28 22 40 39 25 38 45 53	2	15 2 1  1  3	13	2		1	261 17 18 21 35 30 20 33 33 48	13000 14000 14000 15500 15500 11500 11000 12000 12500	5.6 5.9 5.9 6.2 5.8 5.5 5.4 5.5 5.9	84 14 12 2 5 9 5 7 15	115 73 79 ••• 104 80 77 71 85 74	4.0 3.7 4.0 4.2 4.1 3.8 4.9 3.7 3.9	256 23 21 22 33 28 15 22 41	
10	40	12	12	12	•••	•••	•••	•••	•••	•••	6	•••	5•2	5	89	4.4	10	١.
184-1 2 3 4 5 6 7	*2144 133 262 *168 128 151 37 95 144	547 30 67 47 34 32 8 27 33	8 27 31	541 28 67 47 34 31 8 27 31	2 2	1	1		100 100 100 100 100 100 100 100 100		414 19 48 26 24 25 8 21 30 26	14000 13000 13500 13500 14000 13500 12000 17000 14500 15500	5.7 5.3 5.6 5.6 6.0 6.3 6.5 5.6 6.1 6.5	121 10 19 21 10 3	98 101 107 107 112  73	3.9 4.1 3.8 3.3 3.8  3.8	449 26 58 27 28 23 4 24 26 25	1 1
10 11 12 13 14	129 234 209 190 140	61 50 55	61 50 55	32 61 50 55 39	•••	1		•••	•••	•••	27 49 45 41 25	13500 14000 13500 13500 15000	5.8 5.6 5.5 5.6 5.4	5 10 4 14 13	82 100 102 78	3.6 4.6 3.6 4.5	29 50 46 51 32	
185 2 3 6 9 11 12	*7599 571 926 530 191 542 840 567 483	242 358 196 84 230 347 217	235 351 196 84 230 347 217		5	18 7 7	7 7				225 25 26 16 9 7 20 32 38	21000 23000 18500  22000 36000	4.5 4.6 3.8 3.6 5.0 3.0 4.7 4.3 5.6	2768 214 328 179 75 220 327 182 142 257	81 63 65 63 78 91 78 80 80	3.3 3.4 3.5 3.6 3.1 5.2 3.3 3.3 3.3	11 5 ••• ••• 3 .1	36
14 15 16	412	144	144	140	4	•••			:::	:::	1 34 17	17000	4.8 4.3	481 110 253	100 104 58	3.4 3.5 3.0	i	
186 1 2 3 4 5	*296 108 59 15	64 3 27 9 19 5 4	64 27 17	64 27 17	1		2	•••			272 49 22 13 ••• 22 21	13500 13500 13500 12500 15500 16000	5.8 6.3 6.0 5.3  5.2 5.8	65 15 4 6		4.0 3.4  3.8	272 49 26 15  22 23	

<del></del>				All housi	ng units	by condi	tion and p	olumbing			l		Occ	upied hou	sing units	;		
Blocks			ļ	Sound			Deter	iorating			Ov	vner occupi		r	nter occup		Ι	Γ
within census tracts	Total popu- lation	Total	Total	With all plumb- ing facil- ities	Lack- ing some or all facil- ities	Total	With all plumb- ing facil- ities	some	or all lities No flush toilet	Dilap- idated	Total	Average value (dollars)	Average number of rooms	Total	Average con- tract rent (dollars)	Aver	Occu- pied by non- white	1.01 or more per- sons per room
7 8 9 10	114 169 146 185 99	29 38 38 47 20	27 33 34 44 19	27 31 34 44 19	2	2 5 4 3 1	2 5 4 3	•••	***	•••	23 29 31 40 18	13000 13000 13000 12500 12500	5.6 5.9 5.4 5.4 6.3	6 9 7 7 2	75 62 75 86	4.8 4.0 4.3 4.1	26 34 24 37 13	3 8 3 6 4
187 2 3 4 5 6 7	*3261 701 **213 58 20 231 14 443 508 366	1027 239 59 17 8 80 5 135 153	959 228 56 17 8 77 5 135 153 104	956 225 56 17 8 77 5 135 153	3	38 8 2	38 8 2  3	0 0 0 0 0 0 0 0 0 0 0 0 0 0 0 0 0 0	000	30 3 1	488 67 33 9 4 39 5 84 68 64	16500 14000 14000 18500 17000 19000	5.5 5.8 5.0 5.3 4.9 6.6 5.8 5.6	526 171 25 7 3 35 50 85 51	75 63 72 90 93 81 81 91	4-1 3-4 4-2 4-4 4-3 4-3 4-7 4-6		93 34 3 1  4
10 11 13 14 15	238 260 145 60 4	70 83 44 18	66 76 28 5	66 76 28 5	•••	4 5 4 1	4 5 4 1	***	***	2 12 12	50 42 18 4	17500 18000 16500	6•2 4•8 5•7	20 40 25 14	112 77 50 36	4.7 3.9 4.4 4.4	•••	3 10 5 6
1000 1000 1000 1000 1000 1000 1000 100	*914 278 *211 83 12 116 46 **83	221 66 42 16 3 34 13 22 25	217 63 41 16  34 13 22 25	217 63 41 16  34 13 22 25		4 3 1	1				189 54 40 15 29 10 19	13500 12500 13500 15000 15000 14500 14000 16000	6.0 5.9 6.2 6.4 5.8 6.8 5.6	27 10 2 1 4 3	86 87	4.3 4.3	178 55 34 15 28 9 17	27 8 8 4 ••• 1 2 2
189, 2, 3, 4, 9, 10, 13, 14	3027 660 642 379 83 143 158 172 385 307	1128 271 231 126 32 33 53 53 159 134	1098 271 231 125 18 23 51 50 159	1098 271 231 125 18 23 51 50 159		27 1 14 7 2 3	25 1 14 6 1 3	1	1	3	248 39 43 60 1 15 26 34 21	16000 16500 18500 10000 16500	5.2 4.3 5.3 4.9 5.6 5.4 6.4	872 230 187 65 31 18 25 18 137 132	88 96 59 79 63 59 56 80 104 123	3.5 3.3 3.6 4.0 3.0 5.1 3.9 3.6 3.7	12 2 7	89 17 25 7 4 8 4 9 7
15	98	36	36	36	•••	•••	•••	•••	***	***	7	•••	5.9	29	79	3-4	•••	4
190 2 3 4 5 6 7 8 9	*1999 76 151 277 264 205 *215 211 146 59	571 221 74 73 63 61 58 41 21	552 21 50 72 73 62 59 58 37 18	550 21 49 72 73 62 59 58 37 18	1	17 1 1 2  1 2	17 1 2 2 2 4 2			2	421 11 23 56 63 50 50 49 21 15	12500 14000 13000 11500 11500 12000 14000 11500	5.66 5.9 5.65 5.55 5.65 5.68 5.95 5.68 5.95 5.95 5.95 5.95 5.95 5.95 5.95 5.9	139 10 28 17 10 12 8 8 19 5	83 87 65 83 83 100 87 79 70 75	3.7 3.6 3.8 3.4 3.0 4.0 4.1 4.5 3.7 3.8	428 19 26 52 63 53 48 42 33 11	65 7 2 10 5 10 5 7 2
	207	55	50	50	•••	4	4	•••	•••	1	44	13000	6.2	îî	81	3.2	44	6
3 18 25	24 22 2	9 1 7 1	:::		:::	6	5	1	•••	1	2	•••	•••	6 5	50 56	4.0	1	 i
192 2 3 4 5 6 9	*1906 *327 *287 *235 289 140 37 23 120 147	527 71 74 62 78 43 11 9 38 46	517 68 73 62 78 43 9 7 38 46	502 66 66 60 78 41 8 7 38 46	15 2 7 2	8 3 1	8 3 1			2	408 51 56 49 62 34 8 6 30	12500 12500 12500 12000 11500 11500 13500 *** 14500 13000	5.7 6.4 5.5 5.5 5.7 5.6 6.0 5.5	108 19 18 13 15 6 3 2 7	86 87 83 94 90 82 •••	3.7 3.7 3.4 4.4 3.6 3.0  2.9	464 69 53 66 36 7 7 35 40	63 14 12 8 13 4 3 1
11	145	49	49	44	"i			:::	:::	***	32 41	13000 11500	6•2 5•5	12 7	95 73	4•5 3•6	44 43	3 3
1000 2000 3000 4000 5000 6000 7000	*781 62 46 74 **32 99 80 116 132	236 17 10 22 9 29 26 38 41	219 14 5 19 9 25 24 38 41	219 14 5 19 9 25 24 38		16 3 5 3	14 3 3 3 3	2		1	187 13 6 22 5 23 21 27	13500 13000 12500 14000  11000 12000 16000 14000	5.9 6.0 5.5 6.3 6.2 5.5 6.2 5.6	44 2 4 3 6 3 11	79  70  77 98	3.6  4.3  2.8 3.6	184 13 7 16 6 20 18 35 41	19 3 2  1 3 4 3

Table 2.—CHARACTERISTICS OF HOUSING UNITS, BY BLOCKS: 1960—Con.

				All housin	ıg unils İ	by condit	ion and pl	umbing					Осси	pied hou	sing units			
<u> </u>	ĺ			Sound			Deterio	orating			Ow	ner occupi	ed	Ren	ter occup	ied		1.01
Blocks within census tracts	Total popu- lation	Total	Total	With all plumb- ing facil-	Lack- ing some or all facil-	Total	With all plumb- ing facil-	Lack some facili	or all ities No	Dilap- idated	Total	Average value (dollars)	Aver- age num- ber of	Total	Average con- tract rent	'Aver- age num- ber of	Occu- pied by non- white	or more per- sons per
				ities	ities		ities	flush toilet	flush toilet				rooms		(dollars)	rooms		room
9	140	44	44	44	•••	• • •	•••	•••		•••	39	13500	5•7	5	80	3.6	28	1
194-1 1 4 5	*1409 205 116 55 140	372 49 32 16 33	371 49 32 16 33	371 49 32 16 33	•••	1 ••• •••		•••	•••	•••	299 45 20 9	13500 13000 12500 12500 12000	6.0 6.6 6.8 5.8	70 4 11 8	80 85 89	3.9 4.0 4.0	309 45 27 13	42 6 2 1 6
8 9 10	64 238 187 77 **114	15 66 49 23 31	15 65 49 23	15 65 49 23	• • • •	1 	1	•••	***	•••	27 13 57 43 20	12000 13000 15500 18500	6.2 6.1 5.3 5.8 5.5	626639	83 100	3.2 4.5 2.8	18 12 56 46 18	10 10 10 1
13	213	58	58	31 58	•••	• • • •	•••	•••	•••	•••	22 43	16500	6.3	15	64 80	4.0 3.8	26 48	3
196	*2252	624	620	599	21	4	4				298	14500	6.0	314	77	4.3	339	84
1 2 3 4 5 7 8	*195 143 *123 79 56 60 131 66 192	61 47 39 17 17 19 35	59 47 39 17 17 19 35	59 47 34 17 14 17 29 19	5 3 2 6	2	2				26 18 17 10 7 5 17 14 22	17000 17000 15500 9500 13500 14500 14000	5.5 6.1 5.3 6.4 5.7 4.4 5.8 6.1	31 29 22 6 10 14 16 4 27	58 87 58 76 117 74 87	4.4 3.8 5.2 5.8 5.3 5.5 4.3	16 21 11 14 17 14 31 15	5 4 4 4 3 5 8 2 9
10 11 12 13	234 144 154 59	67 43 43 15	67 43 42 15	67 43 42 15	•••	1	1	***	•••		27 19 22 7	16500 18500 16000	6.0 5.9 6.1 6.6	38 24 21 8	59 72 111 65	4.3 4.7 4.4 4.4	21 18 25 5	8 5 4 2
14 15 16 17	99 *171 *181 165	28 42 45 38	28 42 44	27	1	1	1	•••			11 16 30 30	17000 11500 11000 13000	6.5 6.1 5.9 6.6	16 26 14 8	79 76 62 84	4.4 4.4 3.4 4.0	19 21 30 28	2 4 8 7
197 7 8 10 11 12 13 15	832 52 51 149 40 200 73 24 187 56	13 48 16 77 22 9	12 2 3  2 3	32 7 4 11 2 3	1	247 12 8 36 14 70 22 7 61	6 35 14 70 21 7 58	8  2 1  1		7	64 4 6 21 5 10 2 2 2 12 2	11000 12000 8000 15000	5.4 7.0 5.7 4.4 4.9	216 15 7 27 11 66 19 7 50	41 41 39 39 42 55 35 28 30	4.0 3.6 3.9 4.4 4.0 4.0 4.4 4.0 3.8		31 32 5 6 4
198 2 3 4 5 6 7	*2611 *97 **128 85 94 121 99 48 37 **116	28 26 32 26	24 37 28 5 7 12 8	7 12 6	14 6	115 18 25 12 2	16 22 6	18  2 3 6 1		3	331 4 10 14 12 10 11 7 11 14	13500 12500 11500 11500 11000 10500 12000	5.9 5.7 5.7 5.9 6.1 5.8 7.0 6.8 6.4	398 20 26 12 14 22 15 3	82	4.2 3.5 3.6 3.9 5.0 4.0 3.3	338 13 15 10 20 19 24 9	89 9 4 2 6 8 1
10 11 12 13 14 15 16 17	126 120 134 114 38 69 89 107 **128 **69	377 38 14 19 28 31	34 37 38 14 19 27 30	34 37 38 14 19 27 29	1	16 3	1	3		1 	13 19 20 19 1 1 9 18 21 12	13000 13000 13000 12000 12000	6.6 6.4 5.6 5.1  5.6 5.3 6.0 6.3 6.7	13 17 17 19 13 10 10 9	63 68 55 60 76 61 62	4.9 4.4 3.8 4.5 4.4 4.3 5.1	23 19 9 5 7 8 10 11 17	3 3 3 2 3 4 4 4
20 21 22 23 24	275 165 *139	5 82 5 51 42	82 51 51	81 51 41	1			•••	•••	1	3 32 21 11 27	16000 17000	5.9 5.0 5.4 5.4	3 48 30 31 38	67 63 66	4 - 1		1 9 9 4 5
202 2 4 5 6 8 9	110 62 *121 *299 147 *291 183 *245	50 2 18 2 25 7 50 1 7 50 1 7 50 5 51	33 33 34 34 34 34 34 34 35 34 35 35 35 36 36 37 37 38 38 38 38 38 38 38 38 38 38 38 38 38	33 11 21 41 34 59	5	57 11 10 16 4	3 5 1 10 10 16 2 6	2	•••	7 · · · · · · · · · · · · · · · · · · ·	24 3 17 41 24 45	12000 12500 14000 13000 14000 12000	6.0 7.3 6.5 5.6 6.5 6.7 6.0	26 5 18	52 66 94 105 56 78 87 84	3.5 3.7 4.2 4.5 3.8 4.0 4.0	7 16 38 42 62 31 45	14 4 12 5
204 1 2 3	14	5 4		15	1	14	∔ ∦ B	15		56 9	220	12500	6.1	335	71 46	4.2	252 15	98 10

#### Table 2.—CHARACTERISTICS OF HOUSING UNITS, BY BLOCKS: 1960—Con.

<del></del>				All housi	ng units	by condit	ion and p	olumbing					Осс	upied hou	sing units		<del></del>	<del>-iii</del>
Blocks				Sound			Deteri	orating			0,	vner occupi	ed	Rei	iter occup	ied		1.01
within census tracts	Total popu- lation	Total	Total	With all plumb- ing facil-	Lack- ing some or all facil-	Total	With all plumb- ing facil-	some faci With	king or all lities No flush	Dilap- idated	Total	Average value (dollars)	Average num- ber of	Total	Average con- tract rent	Average num- ber of	Occu- pied by non- white	or more per- sons per
				ities	ities		ities	flush toilet	toilet				rooms		(dollars)	rooms		room
4 6 7 8 9 10 11 12	*135 62 13 146 114 153 53 *146 131	35 19 38 25 46 20 37 30 48	30 16  32 14 39 20 34 29 23	30 16 32 14 39 20 32 26 23	22	4 3 6 7 5 1	4 3 67 5 1			1  4 2  2 1 3	13 6 18 15 26 8 15 16	13000 12500 11500 11000 12000 15500 12500	5.7 5.8 6.2 6.7 6.2 4.6 5.0 6.1 6.0	21 13 19 100 12 22 14 35	57 55 137 143 58 70 112 70 65	4.3 5.1 4.4 4.3 4.0 4.3 4.7 4.7	2 5 12 21 33 5 22 10	10 2 3
14 16 17 18 19 20	168 116 *97 90 **75 97 **111	40 31 27 31 18 27 22	16 17 17 17 18 23 12	15 17 17 17 18 22 11	1	11 6 7  3	9 6 7 •••3 6	2	•••	13 8 4 7	10 4 9 10 19 16	9000 13000 12500 15000 10500	6.1 5.1 5.6 5.8 6.5 7.7	30 27 17 21 7 8 5	47 65 50 65 79 84	3.6 4.1 4.6 3.7 3.1 3.9 5.0	17 21 9 19 8 16 15	14 6 3 5 1 4 2
205 3 4 5 6 7 8 10	833 16 82 68 34 76 156 31 77 6	227 4 30 19 10 23 33 9 21	77 12 13 10 4 2 5	77 12 13 10 4 2 5 4		143 18 6 17 31 4 15	121 16 6  15 31 4 13	22		2	95 15 10 4 11 8 4 6	9500 7500 10500 9500	6.0 6.3 5.2 5.5 6.4 5.7	125 14 8 6 11 24 5	53 57 53 51 65 61 65 48	4.4 4.1 4.5 4.7 4.5 4.1 4.0 4.7		51 3 5 1 4 14 1
12 13 14 15 17 22 24	33 13 64 71 22 27 9 48	9 4 18 18 4 8 2 13	9 7	9 7	•••	9 11 8	5 8	4 3	•••	3	7 10 7	9000	7.3 5.8 6.1	2 8 10 7	54 43 23	4.6 4.1 4.3		2 6
205-1 2 3 4 5	911 196 500 47 98 70	304 63 178 14 29 20	304 63 178 14 29 20	302 62 177 14 29 20	2 1 1		•••	•••	•••	•••	142 31 62 14 20 15	15500 16500 13500 15500 15000 15500	5 • 2 4 • 7 4 • 7 6 • 7 6 • 0 5 • 8	159 31 114 9 5	74 67 77 ••• 68 57	3.8 4.2 3.7 3.2 3.4	1	31 11 15 ••• 2 3
206 2 3 44 5 6 7 8	*1389 201 158 108 144 71 54 *177 90 29	419 59 42 36 43 27 14 56 28	393 57 41 36 42 27 10 51 14	388 57 41 36 42 25 10 49 14	2	25 21 4 5 8 4	24 2 1 3 5 8 4	1		1	196 17 19 22 25 7 6 28 9	13500 12000 16000 12500 12500 15500 13000 13000	5.9 6.2 6.6 6.0 6.2 5.4 6.3 5.7	213 42 23 12 16 20 8 24 13	76 68 67 66 79 71 67 56 188	4.0 3.7 3.9 4.0 4.8 3.9 5.0 3.5	26 6 5	47 10 6 2 4 2 3 6
11 12 13 14	258 44 19 36	86 12 5 9	86 12 4 9	85 12 4 9	1	1	1		•••	•••	44 6 3 6	13500 14000 15000	5.6 6.3 5.0	41 6 2 3	72 76	3.8 3.8	7	7 1 2 2
208 2 4 5 7 9 10	*2524 12 28 50 12 141 30 76 202 36	698 4 12 21 41 8 17 51	608 10 12 21 .6 17 44 8	607 10 12 21 6 17 44 8	1	88 2 9 20 2 2	74	14		2	312  5 6  10 3 13 27 5	12000    15500 11500	6.1 6.2 5.0  5.6  6.8 6.2 5.8	365 5 12 29 5 4 23	68 55 61 58 60	4.6 4.4 4.6	80	86 1 1 1  6
12 13 14 15 16 17 18 19 20	147 154 166 142 61 138 *153 101 41 121	40 50 62 39 19 44 39 19	32 49 62 36 19 41 38 19 13 25	32 49 62 36 19 41 38 19 13 25	• • • • • • • • • • • • • • • • • • • •	3 1	8 1 3 10	•••			17 20 23 10 18 19 15 2	12000 11500 10000 11000 13500 12000 11000 10500	7.0 5.5 5.0 6.8 6.0 5.7 6.7 6.4	19 28 38 16 9 26 17 4 10 26	77 62 66 81 51 59 78  56 62	3.7 4.9 3.6 5.7 3.7 4.1 5.6  5.3	6 2 1 10 4 15 1	73622655
22 23 25 26 27 28 29	199 2 91 155 *179 37 50	45 19 40 45 9	40 19 37 44 6	39 19 37 44 6	1	5  3 1 3 3	3 1 3 3	3	•••	•••	19 10 23 21 4	16000 10500 14000	6.3 6.6 5.7 6.2	26 9 16 24 5	71 94 80 76 73 74	4.8 6.0 4.5 4.3 4.8 5.2	22	7 2 6 6

#### Table 2.—CHARACTERISTICS OF HOUSING UNITS, BY BLOCKS: 1960—Con.

T		· · · · · · · · · · · · · · · · · · ·		All housin	g units l	y condit	ion and pl	umbing				<del></del> _	Осси	pied hou	sing units			
				Sound			Deterio	rating			Ow	ner occupie	ed	Ren	ter occup	ied	-	1.01
Blocks within census tracts	Total popu- lation	Total	Total	With all plumb- ing facil- ities	Lack- ing some or all facil- ities	Total	With all plumb- ing facil- ities	Lack some of facili With flush	or all	Dilap- idated	Total	Average value (dollars)	Average number of rooms	Total	A verage con- tract rent (dollars)	Average number of rooms	Occu- pied by non- white	or more per- sons per
212 4 5 6 7 8 10 11 12	*1830 4 25 21 14 95 15 23 65 88	675 1 7 12 7 31 4 15 79 22 41	655 7 12 7 31 15 15 79 22	613  7 3 7 28  11 75 19	42	16		toilet 4	toilet	4	197 1 11 6 29 6 14	12000	5.6 5.3 5.6 6.3	464 7 100 6 19 46 16	66 59 48 54 67 67 72 63	3.5 5.0 2.5 4.5 4.5 4.5 3.9 4.2 3.7 3.9	6	54 *** 1 *** 1 2 2
14 15 16 17 18 19 20	153 45 157 455 180 **38 70	63 13 52 197 59 10 22	63 12 52 186 53 10 20	63 12 46 186 53 10 20	6	11 2	7 2	4	•••	4	8 7 26 13 33 7 18	13000 16000 11500 9000 10500	5.4 5.5 4.6 6.0 6.1 5.7	55 26 182 24 3 4	66 72 62 68	3.3 4.4 3.6 3.0 5.2	1	3 6 24 1
213, 4 5 12 20 24	104 16 45 21 8 14	31 6 15 5 2 3	•••	27 6 15 1	•••	4	4				27 6 13 4	14500 15000 14500	4.5	2	***	•••		1 2
214 2 3 4 5 6 7	5087 1272 913 219 192 25 56 23 282 258	95	92 94	1938 494 369 83 73 204 19 82	31	92	85	7		1	519 16 52 5 5 1 8 3 57 47	15000 18500 	5.9 5.6 5.7 3.2  6.4  6.2 6.5	1300 471 302 76 73 10 11 5 31 47	112 116 147 152 140 82 76	3.3 3.2 3.6 3.8 4.0 5.0 3.6 4.9	21 8 4 1 1	106 38 22 3 1
10 11 12 13 14 15 16 18 20	255 296 241 96 59 24 116 29 80	88 74 29 25 10 35	88 74 23 24 9 35 9	23 21 8 35 9	7 3 1	34 6 1 1 1 11 8	6 1 1 1 1 1 1 1 1 1 1 1 1 1 1 1 1 1 1 1				40 53 51 22 9 4 19 7 15	14500 13000 14500  16000 14500	5.6 6.1 6.2 5.9 4.8 5.6 5.9	51 31 22 6 15 6 15 6	75 70 67 74 74 88 71	4.6 4.7 4.5 4.3 4.3 4.3		1
21 22 23 24	143 86 175 82	27 64	27 60	27 60	1	4	2	2 2			25 21 34 11	14500 13500		28	58 59	4.7		1 ***
10 10 10 13 14 15	23 604 342 208 91 72 79	284 22 137 21 137 21 24 22 24 24 25 27 72	8 8 283 7 137 5 216 1 31 4 24 4 24	8 283 137 216 31 24 24 73 83	•••	61	1		0 0 0		19 22 18	25000 29000 15000 14000 17500	6.1 6.6 5.6 6.5	279 127 99	999 7 156 160 2 75 2 79	3.4 4.2 3.2 4.8 5.4 5.4 5.4		14 1 1 1 1 1 1 10
18 19 20 21 22	*55 263	5 20 2 79 9 30	20 9 41 6 16	20 41		3:	35			3	49	13000 15000	5 • 7 5 • 8	15 29 20	71	4 · 4 · 2 · 5 · .	3	6
220	4: 4: 54: 60: 35: 24: 63:	2 11 4 14 3 14 9 27 11 14 9 8 2 0 1	114 188 88 8 22 14 55 274 144 144 88 8	12 14 14 14 14 14 14 14 14 14 14 14 14 14	7		9 9	•••			114	27000 32000 31000 7 22000	6.2	12 26 14 8	1 146 7 11 2 115 5 10	3. 1 2. 9 3. 7 3.		10 5 21 1 13
12 13 14 15 16	6 12 22 58	9 2 5 3 0 5		9 19 5 3: 2 4: 2 25:	5	i	1 11				20 20 20 30 30 30 30 30 30 30 30 30 30 30 30 30	27000 2 22000 3 15500	6.4	10 24 24	12 4 9	1 5. 7 5. 3 2.	1	١ ٨

#### Table 2.—CHARACTERISTICS OF HOUSING UNITS, BY BLOCKS: 1960—Con.

	T	T		Ali housi	ng units	by condi	tion and p	olumbing					Осс	upied hou	sing units			***************************************
				Sound			Deteri	orating			Ov	vner occupi			ter occup		]	1.01
Blocks within census tracts	Total popu- lation	Total	Total	With all plumb- ing facil- ities	Lack- ing some or all facil- ities	Total	With all plumbing facilities	some	king or all lities No flush toilet	Dilap- idated	Total	Average value (dollars)	Average number of rooms	Total	Average con- tract rent (dollars)	Average number of rooms	Occu- pied by non- white	1.01 or more per- sons per room
18 19 20 21	780 859 731 **50	324 296 249	324 296 249	324 296 249	•••	• • •		•••	* * * * * * * * * * * * * * * * * * *	•••	2 1 1	***	•••	316 278 241	118 169 153	3.1 3.8 3.7	1 8 4	26 18 22
220-1 2 3 5 6 8	5014 209 102 31 24 87 235 179 135	1931 63 31 9 7 23 77 55 41	1929 63 31 9 7 23 77 55 41	1926 63 31 9 7 23 77 55 39	2	2	2	0 0 0 0 0 0 0 0 0 0 0 0 0 0 0 0 0 0	* * * * * * * * * * * * * * * * * * *		428 51 29 9 61 44 35 22	21000 16000 27000 29000 32000 27000 14000 18000 19500 28000	6.0 5.7 6.4 6.7 7.3 6.1 5.5 6.2 6.5 7.1	1437 10 2 2 12 10 6 8	129 98   82 93 87 109	3.3 3.8  3.3 4.1 2.8 4.5	25 1 1 1 	85 1 ••• ••• 7 1
10 11 12 13 14 15	349 644 432 848 1168 402 63	125 284 201 361 437 162 25	125 284 201 361 436 161 25	125 284 201 361 436 161 24	1	1	1	•••	•••		8 31 38 52 21	32000 24000 20000 21000 16000	6.5 4.8 6.6 6.1 5.3	116 246 182 302 380 137 24	140 126 146 132 124 129	3.8 3.0 3.3 3.1 3.5 3.3	10	3 16 5 21 21 5 3
230 2 3 4 5 6 9	*1427 215 232 99 10 16 38 30 50	449 58 77 30 32 4 7 14 11	440 58 77 30 32  7 14 11	440 58 77 30 32 14 11 13		9	9				299 47 48 23 25 ••• 5 9	18000 14500 14500 18000 17500  18500	6.4 6.4 5.6 6.0 6.4  6.6 7.3 7.4	142 97 76 •••2 5 4	91 94 78 71 106	4.2 4.3 3.6 3.6 4.7 4.2	1	13 3 3
10 11 12 13 14	72 31 *173 152 215	28 12 51 45 67	28 12 49 42 63	28 12 49 42 63	•••	2 3 4	2 3 4	•••	•••	•••	7 6 34 37 38	23000 18000 21000 20000	6.9 5.5 6.5 6.8 6.6	21 6 17 8 26	84 111 102 85 94	3.5 4.2 5.1 3.8 4.9	1	2 2 2
232 2 3 5 6 7 8	*3508 306 652 933 215 *209 **323 40 81 34	1187 116 235 353 66 65 91 14 25	1177 116 235 353 66 65 85 14 25	1162 116 235 353 66 63 79 14 25	15	10	10		•••		400 31 17 19 45 53 58 10 17	20000 25000 24000 29000 21000 16000 17500 20000 17500	6.6 6.3 6.8 5.7 6.7 6.2 6.6 6.1 6.2	773 85 217 328 21 10 30 4	113 114 121 113 88 73 80	3.4 3.2 3.4 3.2 4.4 2.8 3.7	7 11	62 35 30 32
10 11 12 13	90 145 159 *114 *207	22 45 55 32 57	21 44 55 31 57	21 44 48 31 57	7	1	1	•••	• • •	•••	16 30 29 24 40	20000 25000 19500 18500 17500	8.1 6.6 6.6 7.1 7.2	6 15 26 7 17	129 117 91 117 100	6.0 5.1 3.2 4.6 4.9	•••	2 1 2 3
235 2 3, 4 7 8 9 10 12	6183 247 954 374 6 326 229 496 671 66	2365 90 387 177 4 150 79 210 260 24	2342 90 387 171  149 76 210 260 24	2321 90 387 171  149 76 193 260 23	21	23	6	2			308 39 1 18 ••• 9 8 34 7	17000 18500 24000	5.1 4.6 4.7 6.6 4.0 4.1 4.6 4.7	2034 50 384 155 139 71 171 253	61 92 53 65 69 59 66 55 83	3.8 4.2 3.3 5.3 5.3 3.7 4.3	7	195 6 19 8  5 13 20 27
13 14 15 16 17	725 1310 342 425 12	272 468 107 133 4	272 466 104 127	272 465 104 127	1	2 3 6	3 6	•••	1 0 0 . 0 0 0 0 0 0	•••	24 68 87	14500 14000	4.3 6.0 5.4	245 466 38 43	64 59 78 78	3.7 3.7 4.8 4.4	1	26 57 2 10
236 2 3 5 6 7 8 9	*1952 205 311 133 96 **125 *294 123 **91 **574	651 66 92 41 33 36 121 62 4	639 66 92 41 33 36 119 62	613 56 92 38 33 34 114 60	26 10 3 2 5 2		•••		0 0 0 0	12	164 31 41 27 19 8 9	20000 20000 21000 22000 20000 19500 20000	7.4 7.6 7.7 7.3 7.8 8.3 7.3	471 31 51 13 12 27 107 58	81 88 74 93 82 54 104 75	3.4 3.7 3.6 3.5 4.8 4.0 3.1 3.0	1	48 4 7 1 3 17 2
238	*2847 145 460	1231 52 198	1159 31 186	1088 31 180	71	72 21 12	56 21 3	16	• • • •	:::	149 19 20	18000 21000 17000	6.0 6.1 7.3	1007 31 177	89 77 63	3.2 4.1 3.3	5 1	96 2 15

## Table 2.—CHARACTERISTICS OF HOUSING UNITS, BY BLOCKS: 1960—Con.

				All housin	ng units	by condit	ion and p	lumbing					Осс	ipied hou	sing units			
Dis-l				Sound			Deteri	orating			Ov	ner occupi	ed	Ren	ter occup	ied		1,01
Blocks within census tracts	Total popu- lation	Total	Total	With all plumb- ing facil- ities	Lack- ing some or all facil- ities	Total	With all plumb- ing facil- ities	Lacl some facil With flush toilet	or all	Dilap- idated	Total	Average value (dollars)	Average number of rooms	Total	Average con- tract rent (dollars)	Average number of rooms	Occu- pied by non- white	or more per- sons per room
3 4 5 6 7 8 9 10	117 77 182 404 1070 5 *97 92 198	50 22 91 175 457 1 31 30 124	47 19 84 152 454 31 30 124	40 19 58 141 454 ••• 27 30 107	7 26 11  4	3 7 23 3	3 7 16 3	7	0 0 0 0 0 0 0 0 0 0 0 0 0 0 0 0 0	***	19 7 5 18 11 15 20	13500 13500 16000 23000 18500	5.9 5.9 4.6 5.2 3.3 7.3 6.3 5.9	29 14 83 154 433 15 10 60	67 79 67 69 115 77 115	3.2 4.6 3.2 2.9 3.2 3.5 4.0 3.5	1 2	3 4 21 42 42 1 8
240	*3733 *488 12 **208 9 *355 **756 325 *513 229	1524 254 55 8 52 1254 143 224 243 244 244	1470 250 5 76 5 89 248 143 226 94	1455 250 69 69 88 248 141 224	15 7 1	54 4 5 33 6	54 4 5 33 6			•••	128 3 1 8 25 8 1 3 6	19500 13000 22000 20000	6.4	1361 235 3 70 5 95 243 140 223	78 80 107 71 80 73 78 75	3.3 3.1 2.9 3.6 3.5 3.4 3.0 3.1	7	107 5 4 11 23 19
12	255 140 243 200	115 51 95 79	115 50 91 78	115 48 90 78	2 1	1 4 1	1 4	***	***	***	2 22 30 19	20000 24000 14500	6.2 5.3 6.4	113 27 62 59	71 94 67 74	3.5 4.1 3.7 3.5	•••	5 5 5
243 2 5 6 7 8 9 10	3509 64 55 36 47 149 141 163 123	1129 26 15 13 16 42 45 52 41	1103 25 13 12 16 39 44 52 36	1100 25 13 12 16 39 44 51 36	3	26 1 2 1	24 2 1 3 1	2	*** *** *** *** *** *** ***		745 14 8 7 11 21 32 37 24 26	17500 17500 14500 15000 16500	5.5 4.8 5.0 4.9 5.1 5.2 5.0 5.5 5.2	348 10 7 6 5 19 12 15 16 20	80 72 74 63 75 89 81 82 58	3.6 3.6 4.0 3.8 4.2 4.8 4.7 3.8 4.2	11	65 1 3 *** 8 1 3 4
12 13 14 15 17 18 19 23	40 69 142 97 163 121 114 59 41	13 31 47 40 51 38 34 17 13	12 31 47 40 51 37 34 17 13	12 31 47 40 51 37 33 17 13	1	1	1	0 0	0 0 0 . 0 0 0 0 0 0 0 0 0 0 0 0 0 0 0	• • • • • • • • • • • • • • • • • • • •	8 16 30 23 39 33 24 14 7	19500 20000 12500 17500 17000 16500	5.1 5.6 5.5 5.5 5.3 6.3 5.9 6.6 5.9	5 8 13 11 12 4 10 2 5 6	74 70 60 71 84 80 245 88	3.6 3.9 3.7 3.5 3.3 3.1 4.8 3.7	1	1 2 3 2 3 4 2
24 25 26 27 28 30 31 32	178 159 79 161 127 145 110 19 24 92	52 50 29 44 42 53 36 7 8 28	52 50 29 44 40 52 36 7 28	52 50 29 44 40 52 36 7 28		2 1	2 1	1 0	0 0 0 0 0 0 0 0 0 0 0 0 0 0 0 0 0 0 0		41 40 23 38 20 29 14 5 4	16500 17000 17500 19000 19000 21000	6.3 5.9 5.6 6.0 5.1 4.8 4.6 5.6	11 9 6 19 24 21 2 4	84 74 67 89 83 90	3.5 3.0 3.3 4.4 3.6 3.5	#	223
34 35 36 37 38 44	78 43 81 135 124 55 15	26 14 28 38 33 18 5	26 14 28 38 33 18 5	26 14 27 38 33 18 5	1	* * * * * * * * * * * * * * * * * * *	•••		100		11 7 13 30 31 17 3	20000 21000 19000 17500	4.6 5.0 5.8 5.8 6.2 6.2	12 7 15 7 2 1 2 2	102 70 66 61	4.5 4.3 4.1 3.4	3	1 1 2
244 1 5 7 9	**35 **8 7 19	21 3 5 10 3	2 6	10 2 5	1	7	1	4		2	•••	***	***	14 3 10	44 ••• 39	3.2 2.8		1
245 2 3 6 7 8 9 10	1135 55 89 50 9 11 24 10 65	357 24 31 18 5 5 8 2 18	28 12 2 1 8	327 17 28 12 2 1 7	2	19 6 1 6 1	19 6 1 6 1			2 4	213 11 12 7 2 4	17500 14000	5.3 4.7 5.5 4.6	138 11 17 11 3 3 4	83 74 130 53 	4.4 4.4 4.0 4.3	1 1	25
12 13 17 18 19	133	41 38 36 40	40 38 36 39 16	40 37 36 39	1	1 2	1 2	• • •		***	10 27 28 20 22 12 31	20000 19000 18500 15500 17000	5.3 5.5 5.5 5.0 5.3 6.3	14 10 16 18 6	104 88 89 76 78 76	4.1 4.9 3.7 4.6 4.3 5.3 4.4	***	1 1 1 4 3 4

# Table 2.—CHARACTERISTICS OF HOUSING UNITS, BY BLOCKS: 1960—Con.

	[			All housi	ng units	by condit	tion and p	olumbing					Occi	upied hou	sing units		×	
Di '				Sound			Deteri	orating			Ov	vner occupi		·	iter occup			
Blocks within census tracts	Total popu- lation	Total	Total	With all plumb- ing facil- ities	Lack- ing some or all facil- ities	Total	With all plumb- ing facil- ities	some	king or all ities No flush toilet	Dilap- idated	Total	Average value (dollars)	Average number of rooms	Total	Average con- tract rent (dollars)	Average number of rooms	Occu- pied by non- white	1.01 or more per- sons per room
21	51	. 16	15	15	•••	1	1			•••	14	14500	5.5	2	•••	•••	•••	•••
246 2 3 5 6 7	**428 55 31 48 60 **97 112 **25	99 16 12 14 15 ••• 37	65 7 8 14 8 ••• 23 5	65 7 8 14 8  25	***	32 9 4 ••• 7	28 9 4  7	4	0 0 0 0 0 0 0 0 0 0 0 0 0 0 0 0 0	2	40 6 4 7 8	11500 10000 10000 11000	6.1 5.8 5.7 5.9 7.0	49 9 7 7 7 7 16 3	77 55 86 77 81	4.7 3.9 4.1 4.7 5.0	29 3 4 8	11 3 1 4
247 2 3 4 5 6	914 42 198 138 236 194 106	344 12 80 48 102 67 35	337 12 79 42 102 67 35	337 12 79 42 102 67 35	***	3 1 2	3 1 2	•••	• • •	4	104 3 17 25 17 29	20000 15000 19500	5.1 5.4 5.1 5.2 4.8	233 9 62 22 82 37 21	70 65 68 74 63 81 80	3.6 3.9 3.1 3.9 3.3 4.6 4.4		2
248 3 4 6 7 10 11	*1770 2 106 189 *532 *190 132 **192 **192 **100 **106	461 30 39 180 56 44 32 17 14	299 12 23 99 44 35 24 10 12	259 11 23 78 32 29 24 10 12	40 1 21 12 6	136 14 10 70 11 9 8 7 2	90 111 5 44 5 6 7 7 2	45 5 25 6 31	1	26 4 6 11 1	149 • 6 126 21 24 22 8 7	11500 10500 11000 10500 10500 10500 13500 13000	6.3 6.8 6.15 5.5 6.5 7.5 7.5 7.1 6.3	292 227 247 322 188 99 7	68 585 65 682 726 82 79	3.9 4.2 4.3 4.5 5.4 9.5 5.6 6.5 5.0	394 22 30 159 50 38 31 16 12	96 ••• 13 41 11 7 5
249 2 3 5 6 7 8 11	*3282 321 57 213 185 *141 351 *343 39 550 664 391	1232 107 22 75 78 51 136 132 14 211	1221 107 22 75 78 51 135 132 14 204	1218 107 22 75 78 51 134 130 14 204	1 2	10  7	5 3	2		1	288 49 11 12 9 6 33 21 5 97	15000 15000 19000 14000 13500 24000	5.4 4.9 6.1 7.0 6.5 6.5 6.5 6.5 9 4.6 9	930 56 10 63 69 45 101 110 9 109	78 106 86 60 67 64 63 79 61	1404064005 4-	1	12:
250 7 8 9 10 11 12 14 18	*818 30 186 62 113 77 **128 **63 *71 35	218 12 56 15 25 17 29 14 23 11	66 8 20 10 6 5 12 3	55 8 16 10 6 2 11	11 4	119 1 26 7 15 15 17 8 10 8	82 1 21 7 8 8 14 3 6 4	35  7 7 3 4 3	1	33 3 10 8  2 6 1	41 23 29 59 28	10500 10000 9500 12500	5.4 4.7 5.8 6.2	10 165 10 49 12 16 12 19 12 14 9	75 55 45 52 45 51 66 76 39	3.4.06277354859 9 45444555555 5	126 29 7 13 14 22 13 18	64
251 2 4 8 11 15 16	*3443 6 138 308 428 166 336 256 256 232	1259 3 49 116 175 69 121 76 110 89	1214  45 116 175 65 121 73 110 89	1196 44 114 174 62 121 73 110 89	18 1 2 1 3	42	37	5	•••	3	242 11 6 7 5 38 24 10	15500   16500 12500	5.6 4.6 3.0 4.0 4.0 6.3 4.6	997 37 107 166 64 81 49 72	71 60 106 53 54 69 103	3.8 3.7 3.4 3.8 3.8 4.4 3.6	1 1	110 • • • • • • • • • • • • • • • • • • •
21 22 23 24 25	20 403 196 *321 377	6 139 73 118 115	6 139 73 95 104	6 139 64 93 104	9 2	22	21	1	***	1 2	1 12 30 39 42	17000 13500 17500	5.0 5.0 5.2 6.2	5 125 43 74 72	64 68 62 68 77	5.0 4.8 3.3 3.5 4.2	2 1 1	11 5 13
252 2 3 4 6 7 8	*6772 **275 149 748 186 148 92 178 108 *224	1763 83 38 154 44 39 25 50 24 53	1452 14 14 154 157 37 39 25 42 15	1408 12 14 154 33 19 36 13	44 2	129 10 5  7  8 9	96 8 5  1	33 2 6		182 59 19	329 13 13 14 10 4 12 4 15	10500 9500 11500  9500 11500  9500	5.6 5.6 4.4 5.0 4.4 5.8	1405 68 22 154 29 29 20 36 20	61 70 55 57 92 63 55	4.99 4.109 4	1319 78 28 139 15 16 6 12 18	456 12 11 83 17 8 8 6 6

## Table 2.—CHARACTERISTICS OF HOUSING UNITS, BY BLOCKS: 1960—Con.

				All housin	ng units	by condit	ion and p	lumbing					Оссі	ipied hou	sing units			t. Managed
				Sound			Deteri	orating			Ow	vner occupi	ed	Ren	ter occup	ied		1.01
Blocks within census tracts	Total popu- lation	Total	Total	With all plumb- ing facil- ities	Lack- ing some or all facil- ities	Total	With all plumb- ing facil- ities	Lack some facil With flush toilet		Dilap- idated	Total	Average value (dollars)	Average number of rooms	Total	Average con- tract rent (dollars)	Average number of rooms	Occu- pied by non- white	or more per- sons per room
10 11 12 13 14 15 16 17 18	187 103 57 *171 190 1900 257 *243	46 32 14 45 45 521 79 57	46 32 14 41 41 19 521 10 12 33	46 32 14 41 44 19 521 10 8	4	1 14 26 18	12 20 16	2 6 2		2 43 41 6	20 9 7 23 17 13 5 22 10 22	9500 9500 9000 9500 16000 10500 10500	6.0 4.9 6.0 5.5 5.9 3.8 5.7 6.4	26 23 7 19 28 6 515 39 65 33	76 50 73 65 82 54 73 74	4.3 4.5 5.1 5.1 4.6 5.0 3.7 4.4 3.9 4.5	22 2 6 20 12 10 487 59 73	10 5 1 6 7 3 146 20 14
20 21 22 24 26 27 28	*156 *226 565 111 51 94 *88	50 52 127 24 14 36 27	36 28 127 24 14 34 26	28 28 127 24 14 34 26	8	14 12 ••• 2	9 10	5 2		12	29 28 2 14 8 10 5	10000 11500 9500 10000	5.8 6.6 5.8 6.1 4.7 3.8	19 23 125 10 6 24 21	82 75 54 89 74 42 50	3.1 4.4 4.2 4.9 3.2 4.0 4.6	44 49 121 22 8 4	6 11 50 5 2 1
253 2 4 5 6 7 8 9	*6545 735 783 474 *678 573 *259 720 690 464	2851 274 327 208 208 239 83 345 333 205	2847 274 327 206 289 239 83 345 333 205	2841 273 327 206 285 239 83 345 332 205	4	2	2				170 11 12 6 10 13 24 41	13500  17000 6500	4.8 4.8 4.8 4.1 4.5 5.2 4.4 4.9	2644 256 308 201 276 224 58 304 328 172	68 61 79 70 74 59 87 65 67	3.3 4.0 3.6 3.4 3.3 4.4 2.9 3.2	14 2 1 2 1 2 1 2 2	253 23 27 10 26 10 9 40 32
11 12 13 14 16	663 33 249 2 27 195	321 16 116 1 10 84	321 16 116 116 10 82	321 16 116 10 82	***	2	2	***			3 2 3 2 11		6.1	313 14 110 7 72	62 54 81 77 58	3.0 3.1 2.9 3.7 2.7	2	29 2 14 1 1 8
255 5 6 7 8 10 11 12	1357 8 45 60 28 47 62 88 101 574	451 2 11 17 8 14 16 32 36 217		366 10 17 4 14 16 26 22	6	75° 1 2 6 14 21	72 1 2  6 14 18	3	•••	2	179 6 10 3 13 15 14 21 47	14500 11500 11500 15500 15500 11000 17000	5.3 6.0 5.0 5.2 5.1 4.9 5.4	269  4 7 5 1 17 14 170	95 61 78  70 71	4.0 3.6 5.2 4.5 4.5 3.6	8	41 2 3 2 1 2 3 2 18
14 15	203 141	56 42	26 39	26 39	•••	28 3	28 3	:::	100	2	29 21	12500 18000	5•9 5•7	27 21	68 74	4.6 4.9	:::	6 2
257 2 3 5 6 7 8 9 11	*1252 165 89 85 111 100 6 97 **308	456 53 35 26 39 32 2 36 113	23 39 29  36 37	334 53 32 23 39 28 36 37 84	1	96 1 3 3  71 18	71	2		23	161 33 16 17 30 13  5 20 26	15000 18500 16500 14000 14000 14000 11000	5.6 5.7 5.8 5.6 5.0 6.0 5.3	284 18 16 9 9 18 31 92 90	65 93 77 70 68 71 ••• 54 55	3.5 3.6 4.3 3.9 3.8 4.7 3.2 3.5		30 3 1 3 3 3 3 6 6 5
258 3 5 6 7 8 9	*1849 33 30 27 116 132 44 79 **184 *246	39 45 13 16 49	7 12 5 25 32 13 6 27	22 11 6 18	10	92 4 14 8 9 15	126	37 4 3 12 2		26  5  1 7	283 4 5 3 22 19 8 12 27	10000 14500 11000 11000	5.0 5.6 6.1 5.3 6.1 6.6 6.7	206 5 7 5 17 26 5 4 21	97	3.4 2.6 1.6 1.0 2.4 2.5 3.0	472 9 12 5 39 45 13 16 48 55	87 4 2 3 10 5 2 5 7
12 13 14 15 16 17 18	*140 *97 *89 58 *139 *120 *72	29 20 19 15 39 31	27 16 19 14 39 31	24 16 19 14 37 31 28	2	1	1		•••		22 18 16 18 7 36 28 9	10500 13500 13500 15000	7.3 7.2 6.0 6.6 5.0 5.7 6.4 5.4	26 11 4 1 8 3 3 18	113 88 94 75	3.8 3.3 5.0	45 29 19 19 15 37 30 26 10	13 7 4 2 4 1 3
259 3 4 5 6	56 98 74 61	19 29 35 21	19 23 35 21 71	19 23 35 21 71	•••	18	5		•••	7	163 9 14 11 7 17 26	20000	5.3 4.8 5.6 5.0 5.0 5.1 5.3	552 10 14 11 14 51 37	61	3.5 4.6 4.6 4.5 4.2 3.3	1	74 1 3 2

# Table 2.—CHARACTERISTICS OF HOUSING UNITS, BY BLOCKS: 1960—Con.

	Ī			All housin	g units	by conditi	ion and p	lumbing					Осси	pied hou	sing units			
				Sound			Deteri				Ow	ner occupi	ed	Ren	ter occup	ed		1,01
Blocks within census tracts	Total popu- lation	Total	Total	With all plumb- ing facil- ities	Lack- ing some or all facil- ities	Total	With all plumb- ing facil- ities	Lack some of facili With flush toilet	or all	Dilap- idated	Total	Average value (dollars)	Average number of rooms	Total	Average con- tract rent (dollars)	Average number of rooms	Occu- pied ' by non- white	or more per- sons per room
8 9 10 11 12 13	181 35 19 23 *572 382 114	57 12 8 9 227 139 49	57 12 8 8 216 139 49	55 12 8 8 216 139 49	2	11	11			1	19 6 1 4 34 15	15000	5.2 5.2 5.3 5.9	36 5 7 5 189 124 49	63 50 31 64 61 75 63	4.4 3.4 3.3 3.4 3.1 3.7 3.0	1	7 1 1 25 14 5
260 2 7 8 9 10 12	*2166 199 189 230 49 101 93 66 **31	533 60 47 62 15 20 27 22 8	445 54 38 40 10 6 22 20 8	433 53 36 36 10 6 22 18 7	12 1 4	62 6 9 15 3 5 3 2 6	41 68 83 23 2	21	   	26 7 2 9 2	113 13 16 25 7 5 10 8 27	13000 16500 11500 13000 9500	5.8 5.3 6.4 5.3 5.0 4.5 5.3	416 45 31 37 8 15 17 13 62		4.1 3.9 4.7 4.1 4.9 4.1 4.3 4.0 3.8	452 58 46 59 10 19 7 6	163 15 11 15 1 10 5 2
14 15	50 1089	11 242	6 228	6 228	•••	2 11	5	2 6		3	16	13500	6.6	225	71 61	4.6	229	100
261 2 3 4 5 6 7 8	*5716 534 125 210 255 *942 533 631 1074 22	2142 182 39 63 87 382 191 230 403	2091 181 37 61 87 381 191 205 403	2075 181 37 61 76 381 188 205 403	111	51 1 2 2 2  1  25	50 1 2 2 1  24	1			410 1 22 27 30 38 69 54 75	17500 13500 16500 17000 14000	5.7	1716 181 17 36 57 339 120 173 326	58 82 89 74 65 68 67 59	3.7 4.6 3.8 5.4 3.6 3.7 3.8 3.9 3.6		181 13 5 1 8 50 11 23 28
10 11 12 13 14 15	71 196 109 352 202 460	24 85 56 160 64 169	11 84 56 160 64 169	10 84 55 160 64 169	1	13	13				44 7 5 8 26 44	18500 21000	3.1	151	64 65 74 75	3.2 3.0 3.1 4.4	1 3	3 9 2 15 7 5
262 2 3 4 5 7 8	*1059 *38 *211 *175 28 *127 **193 57 32 43	254 14 57 44 8 21 39 11 10	37 43 8 21 39 11 10	215 9 30 43 8 21 38 11 10	7	15 2 9	9			15	38 29 7 12 22 7	11000 11500 9000 10000 11000 11000 11000 11000	5.7 6.0 6.6 7.1 6.5 7.1 5.1 5.1	10 15 15 15 15 15 15 15 15 15 15 15 15 15	77 81 75 10 10 10 10 10 10 10 10 10 10 10 10 10	3.3 2.8 4.1 5.9 5.9	12 55 44 8 17 36 10	11 8 1 8 7 4
10	**110 45	13		18	•••	3		1	:::				8		2 64			
263 4 5 6 7 8 10	*4007 116 *205 70 58 407 277 37 117 231	22 15 161 98 11	44 82 22 6 161 98 10 43	18 6 161 92 10 43	6	9	9				114	11000 11500 12500 13500 15000	5.5 5.5 7.6 9.5 4.6 5.4	5 6: 6: 7 16: 10 14: 6: 4 6:	4 87 3 68 6 67 7 13 9 66 6 40	2.9 3.0 5.2 5.3 5.3 5.4 3.6 3.6	2	3 9 2 1 10 9
12 13 14 15 16 17	94 177 161 500 239 184 657 477	75 69 208 90 75 242	75 52 195 90 75 242	71 50 178 88 75 242	2 17 2	17	5	15 8			2: 2: 2: 7	2 2200 4 2200 1 1950	5.0	8 4: 9 3: 6 18: 6 6: 7 9 16	8 6 8 6 6 5 8 5 7 6	3 3. 5 2. 6 3. 9 3. 7 3.	77	5 1 3 1 28 7 1 13 1 23
264 2 3 6 7 8 9	90 61 88 *95 128 **60	25 24 26 23 38 15	9 7 7 3 3 6 8 18 14 2 4 5 4 4	9 6 3 18 14 2		14 15 23 17 15 16	11 12 12 12 12 12 12 12 12 12 12 12 12 1	7		1	2 1 2 2 • 2 • 1 1 3 • 1 1 1	1 1150 3 1250 3 1250 8 1200 2 1150 0 1350 0 1100 5 1050	5. 0 5. 0 5. 0 5. 0 5. 0 5. 0 5.	6 1 9 6 8 8 3 9 1		9 5. 2 4. 3 4. 9 5. 7 4. 5 3.	0 2 2 2 0 2 8 3 4 1 5 2	5 4 1 2 6 2 3 8 1 3 1 3 2 8
13 14 15 16	53 92 100	29	3 9 22 5 17	18	3 4	1 1	1 7 3	1 4 5			1 1	1	0 5. 0 6. 0 6.	8 4 1		6. 0 3. 9 3.	4 1 6 2 9 2	

### Table 2.—CHARACTERISTICS OF HOUSING UNITS, BY BLOCKS: 1960—Con.

				All housin	ıg units l	oy condit	ion and pl	umbing					Оссі	ipied hou	sing units			
]				Sound			Deterio	orating			Ow	ner occupi	ed	Ren	ter occup	ied		1.01
Blocks within census tracts	Total popu- lation	Total	Total	With all plumb- ing facil- ities	Lack- ing some or all facil- ities	Total	With all plumbing facilities	Lack some facili With flush toilet	or all	Dilap- idated	Total	Average value (dollars)	Average number of rooms	Total	Average con- tract rent (dollars)	Average number of rooms	Occu- pied by non- white	1.01 or more per- sons per room
18 19 20 21 22	74 218 155 5 108	19 58 38 1 29	11 43 31	8 39 28	3 4 3	8 5 6	8 3 6	2	•••	10	5 19 17 27	11500 12000 12000	5.8 6.2 6.5 5.7	12 38 20	80 89 93	3.8 4.1 4.0	14 56 33 •••	1
265 2 3 4 5 6 7 8 9	*2362 27 159 51 461 *206 336 549 221 233	1022 9 54 21 225 121 146 240 80 84	921 9 54 21 149 106 138 240 78 84	843 9 54 20 146 73 111 230 78 80	78 1 3 33 27 10	97  73 15 8	73 59 5 8	14		3	231 4 33 9 22 17 45 21 30 37	15500 15000 15500 18500 17000 16000 12000 14500	5.1 4.9 4.8 5.4 4.9 6.2 4.7 4.9 5.5	779 5 21 12 200 102 100 218 48 44	80 89 92 64 59 76 79 109 62 81	3.1 4.2 4.7 4.4 2.8 1.9 3.2 3.7 3.8	2 2 1	1
266 1 2 4 5 6 7 8 10	*1121 19 127 *196 *187 109 131 105 17 94	298 10 34 50 26 29 24 28 32	255 9 29 40 37 23 26 22 27 23 13	250 6 29 40 37 23 25 22 26 26 23	5 3	39 15 105 33 22 11 8	39 15 10 53 33 21 11			3	221 3 27 43 33 21 22 20 5 20	13500 12000 11500 14500 14500 14500 14500 14500 14500	6.1 6.4 6.6 6.1 6.5 5.5 5.4 5.9	71 66 77 66 12 5 7 2 1 8	124 74 106 146 207 88 65 ••• 95	4.0 3.7 5.9 5.0 4.2 2.8 3.1	271 7 31 47 42 25 29 22 6 27 25	•
267	*3999 876 *774 171 139 117 106 379 *391 *292	1809 429 345 75 71 51 37 146 155	1739 365 345 75 71 51 37 146 155	1490 365 343 64 55 51 36 118 147	249 2 11 16  1 28 8	70 64	70 64				196 11 44 14 2 5 11 34 25 31	21000 16000 20000	5.6 3.7 6.2 6.8 5.8 5.4 5.6 5.8	1579 398 295 60 69 45 26 112 128	107 123 121 86 94 70 115 82 85	2.9 3.0 3.1 3.3 2.8 3.5 3.6 3.2 3.3	56 9 5 1 1 2 2	1
13 14 15	28 461 **265	15 202 184	12 202 184	12 202 2	182	3	3	•••	***	:::	17	20000	5.4	13 184 184	74 104	3.8 3.1 1.1	1 35	
269 2 3 6 7 8 9	*5288 120 193 777 64 *555 244 203 303 685	151	59 344 23 204 107 78 140	2243 35 54 343 23 204 105 78 138 294	29	34  10	60 3  30 	4		1	227 11 39 19 1 17 17 17 19 5	17000 18500 17500 16500 21000 18500 19000	5.8 5.6 6.7 5.7 6.6 5.4 6.4 5.6 4.8	2079 27 19 317 20 218 90 57 143 289	88 74		3	1
13 14 15 16 17	117 236 *209 648 463 471	100 69 357 200	100 69 356 200	200		1	1	•••	•••		21 23 24 5	15000 15500 17000 18500	6.7 5.1 6.0 2.6 4.0	28 77 45 351 196 202	105 80 77 105	3.4 3.9 2.9 3.2	3 4	
270 5 6 7 8 9 10 11	137 48 33 16 19 6 53	39 14 10 4 2 2 35	37 5 9 3 3 2 2 29	37 4 7 2 1 28	1 2 1 1	9	2 6	15 2 2 1		17 · · · · · · · · · · · · · · · · · · ·	160 31 8 5  2	12500	6.5 6.5 5.4 6.2  6.3 5.6	6 4  4  13	108 80 ••• 64	4.7 3.5  3.6	36 10 9 ••• 4 ••• 12	
17 18 19 20	191	5 6 17 58	9 3 44	4 8 42	1 2	5 14	5 10	1 2 	•••	3  3	41	11500	5.6	11 16	88	4.8	14 55	
271 4 5 6 7	589 490 269	240 4 21 9 11 9 12	240 1 209 3 113 8 112	236 205 113 1 105	4 4	16	2		•••		165 15 23 16 33 34	19500 17500 21000	5.3 6.9 5.6 6.1	221 185 95	84 74 67 93	3.4 3.1 3.4 3.8	1	

# Table 2.—CHARACTERISTICS OF HOUSING UNITS, BY BLOCKS: 1960—Con.

				All housi	ng units	by condit	ion and p	dumbing			_ <del></del>		Occi	unied hou	sing units			
<b>.</b>	!			Sound			Deter	orating			Ow	ner occupi			ter occup	ied		
Blocks within census tracts	Total popu- lation	Total	Total	With all plumb- ing	Lack- ing some or all	Total	With all plumb- ing	faci	or all	Dilap- idated	Total	Average value	Aver- age num-	Total	Average con- tract	Aver- age num-	Occu- pied by non-	1.01 or more per- sons
<del></del>				facil- ities	facil- ities		facil- ities	With flush toilet	No flush toilet			(dollars)	ber of rooms		rent (dollars)	ber of rooms	white	per room
9 10 11	112 1303 1044	43 609 431	36 605 429	36 603 428	2	7 4 2	7 4 2	•••	•••	:::	25 11 8	19000 25000 18500	7•0 5•6 3•1	17 577 417	90 100 102	3.9 3.0 3.0	1 1 5	1 39 43
272 2 3 4 5 6 7	*1641 142 *90 *188 187 214 *326 275 *219	454 422 48 62 56 81 84 61	423 34 22 48 60 50 78 79 52	416 34 22 48 59 50 75 77 51	7	29 6  2 6 3	21 1 2 6 2 3	1	0 0	2	301 18 22 34 43 58 61 34	12500 14000 12500 13000 14000 13000 12000 10500	860658165 5665555655	139 8 3 25 26 10 22 19 26	89 40 102 103 103 80 83	3.7 2.4 3.8 4.0 4.8 3.8 3.8 3.4	354 34 20 35 51 42 67 61	49 5 20 27 77 8
273 1 3 4 5 6 7 8 10	*6648 762 *391 688 681 492 1394 795 348 449	2245 245 97 239 243 188 480 278 106	2139 241 97 139 243 188 480 277 105 143	2138 241 97 139 243 188 479 277 105 143	1	105	104 4 99	1		1	223 11 5 1 29 50 46	20000	5.5 4.0 3.2 5.5 5.5 5.6	2000 232 95 232 240 186 473 244 555	86 128 125 141 71 66 67 77 75	3.7 4.8 3.3 3.4 3.3 3.6 5.0 4.5	40 10 2 6 2 2 14 1	316 31 7 43 47 34 88 36 7
13	184	60	60	60	•••	•••	•••	•••	•••		31	22000	5.9	117 29	70 78	3.9 5.0	***	17
274 2 4 5 6 7	*773 49 120 165 165 99 *119 **56	205 12 39 44 44 24 30 12	171 10 32 41 36 21 24 7	166 10 28 40 36 21 24 7	4	32 2 7 2 8 3 5 5	30 27 26 35 5	2		1	160 7 28 32 35 22 26 10	12500 16000 12000 11500 13500 12500 12000 11500	5.6 6.4 5.6 5.8 5.7 5.7	43 5 11 12 8 2 3 2	74 86 67 86 49	4.2 3.6 4.3 4.7 3.6	161 10 25 35 35 22 24 10	25 3 1 6 8 3 1
275, 1 2 3 4 5 6 7 8	5491 1153 1077 564 572 413 309 406 432 76	1850 373 346 182 211 150 97 140 164 28	1741 366 343 84 211 150 97 139 164 28	1736 365 343 84 209 149 96 139 164 28	5 1 2 1 1 1	109 7 3 98	109 7 3 98 	•••			347 6 9 45 34 49 48 39 26 15	17500 13500 13500 18000 22000 17000 16000	6.2 3.3 3.6 6.8 5.7 6.4 6.7 5.4	1485 365 337 132 176 97 47 100 137	100 125 126 68 83 73 99 79 72	3.8 3.7 3.7 3.6 3.4 4.9 4.4 3.7 5.1	17 10 3	159 26 26 35 26 4 5 10 16 2
10 11 12 13	90 246 132 21	29 76 46 8	29 76 46 8	29 76 46 8	•••	•••	•••	•••	* * * · * * * * * * ·	•••	9 41 23 3	16000 23000	6.7 6.4 6.3	20 35 21 5	72 79 83 58	4.0 4.8 6.0 3.6	1	3 5 •••
276 2 3 4 5 6 7 10	*718 **34 10 7 70 **60 89 *113 102 *160	195 8 3 2 22 16 30 28 27 42	163 7  18 14 25 25 22 36	151 7  17 12 25 24 20 30	12	30 1 4 2 5 5 6 3	26 1	2		2	102 7  6 11 19 17 18 17	13000 13000  13000 12000 12500 12500	6.4 6.6  6.7 6.5 6.0 6.7 6.8	89 1 16 5 10 11 9 22	81  84 80 83 94 62 73	4.2  4.3 3.4 4.0 4.5 4.0 3.8	179 7  22 14 29 23 26 37	35 1 2 2 4 5 12
277 2 3 4 5 6 7 9	6891 1182 518 397 580 725 1114 676 639 752 308	2684 371 198 143 234 279 530 234 257 313	2660 370 185 143 234 279 521 233 257 313	2655 367 184 143 234 279 521 233 257 312	5 3 1	21 13 13 6 11	21 13 6 1			3	262 12 33 36 30 23 19 41 25 23	22000 22000 23000 20000 20000 25000 25000 26000 30000 18000	5.9 3.7 6.2 5.9 7.4 5.7 6.3 6.7 6.1	2405 355 163 107 203 252 508 193 231 288	95 122 72 105 109 83 92 90 112 74	3.4 3.7 3.5 5.5 5.6 23.7 3.7	22712113511	247 47 25 13 10 28 47 23 14 33
278 2 3 4 5	*328 47 *99 51 110 9	82 13 23 14 26 2	77 13 21 13 26	76 13 21 13 25	1	2 1	2 1	•••		•••	71 12 21 10 23	15000 13000 15000 15500 15500	6.7 5.7 7.0 6.7 7.0	9 1 2 3 2	85	4.6	71 9 21 12 23	7 2 1 1 3

### Table 2.—CHARACTERISTICS OF HOUSING UNITS, BY BLOCKS: 1960—Con.

T			<del></del>	All housin	g units l	by condit	ion and pl	umbing					Осеч	pied hou	sing units			
}				Sound			Deterio				Ow	vner occupi			ter occup			1.01
Blocks within census tracts	Total popu- lation	Total	Total	With all plumb- ing facil-	Lack- ing some or all facil-	Total	With all plumb- ing facil-	Lack some facil With flush	or all	Dilap- idated	Total	Average value (dollars)	Aver- age num- ber of	Total	Average con- tract rent (dollars)	Aver- age num- ber of	Occu- pied by non- white	or more per- sons per room
279	5461 289 364 218 507	2234 105 131 77 211	2233 105 131 77 211	2223 105 131 77 206	10	1	ities	toilet	toilet	•••	547 21 30 28 30	24000 35000 21000 20000 21000	4.9 8.7 7.2 6.9 7.0	1669 83 100 48 181	110 95 106 107	3.3 4.0 3.7 3.8 3.1	18 2 1 2 1	124
5 6 7 8 9	599 423 957 437 866	258 177 408 207 372	258 177 408 207 372 287	253 177 408 207 372 287	5	1		1	***	•••	39 25 341 2 4	21000 29000	6.1 8.7 3.5	219 150 67 198 364 259	106 118 149 84 117	3.2 3.1 3.1 3.2 3.1	1 5 3	1 2 3
280 2 3 4 5 6 7 8	*1565 167 127 *155 180 143 113 88 198 *187	468 47 35 35 35 39 38 29 69	462 47 35 31 53 39 38 29 69	458 47 35 29 53 39 37 28 69	2	4 2	1	1			316 40 28 26 32 34 32 23 28 26	14000 13000 12500 14500 12500 12500 14500 14500 14000	6.9 6.9 6.5 5.4 6.2 6.8 6.1 6.7	149 77 79 22 56 41 34	93 145 102 83 81 107 90 95 86	3.6 4.1 4.1 4.9 3.7 5.0 3.0 3.4 3.1	417 41 27 30 47 36 29 26 65 57	
281	*5550 336	2343 141	2340 141	2331 135	9 6	3	.3				47 432 21	21000 30000	5•7 5•1 6•3	12 1868 117	97 99 112	3.5 3.2	11 2	13
2 3 4 5 6 7 8	344 564 *455 453 763 918 884 510	146 200 173 185 326 390 415 209	146 200 172 185 326 390 413 209	146 200 171 185 326 390 411 209	1 2	1	1		34 4 4 4 4 4 4 4 4 4 4 4 4 4 4 4 4 4 4		13 34 34 33 12 96 57	22000 23000 26000 25000 34000	7.1 6.3 6.8 7.2 7.4 4.4 3.2	131 158 134 149 303 294 348 206	96 73 101 132 122 91 90 79	3.2 3.8 3.3 3.4 3.3 3.6 3.2 4.0	1 3 2	1 1 1
10	323	158	158	158	•••	•••	•••	•••	•••	•••	129	7500	4.6	28	68	4.0	•••	•
282 1 2 3 4 5 7 9	*1494 136 233 186 205 128 121 12 *78 **97	403 36 56 49 48 38 35 23	392 36 56 49 45 36 35 21	392 36 56 49 45 36 35 21		11 3 2 2	11  3 2		•••		323 29 35 39 39 35 35 32 21	15500 15500 14500 13000 13500	6.2 6.4 7.0 6.3 6.7 5.9 5.7	76 7 21 10 9 2 3	91 70 108 108 65	4.2 4.0 4.0 4.5 3.7	330 32 53 48 39 32 29	
13 15 16	109 110 79	30 33 24	27 33 24	27 33 24	:::	3	3	:::	:::	:::	15 24 23	13500	6.3 5.8 5.7	15	86 75	4.7 3.6	14 20 17	
283 2 3 4 5 6 7 8	*6860 552 553 999 770 *440 650 884 1188 426	3136 225 267 459 330 189 303 451 523 202	3123 222 267 459 330 189 302 451 514 202	222 267 459 330 189 302 399 514	52	12 2 1	1	1		1	348 30 4 77 36 69 106 10 8	8500 8500 6500 7500 10500 6000	4.4 5.3  5.0 4.2 4.2 3.5 3.6 5.9	2752 194 261 457 244 146 232 345 509 189	87 87 109 71 80	3.3 3.8 3.1 3.4 3.2 3.3 3.4 3.0 3.1 3.4	1 2 2 2 2 2	
284 2 3 5 6 7 8 9	*2113 119 126 *166 56 109 92 91 103 70	595 37 34 41 14 32 30 24	559 37 33 40 13 31 24 24 30	555 37 33 40 13 31 24 24 30	4	35 1 1 1 1 6	31 1 1 1 1 6	4		1	459 34 32 35	14000 14000 14000 15000 15500 12500 13500 14500	5.9 5.6 6.5 6.1 6.2 5.9 5.9 6.3	124 3 2 5 3 10 11 5	85 83 76 92 81	3.8	463 37 30 37 6 26 22 21	
11 12 13 14 15 16 17 19 20	169 63 85 46 37	44 49 43 44 22 22 11	41 49 43 42 20	22 41 45 43 42 20 21	4	2 2 1	2 2				3 16 29 42 42 38 20 20	15500 15000 13500 13500 13500 15000 15000 16000 18500	5.4 5.3 6.0 5.5 6.0 6.4 6.2 5.9	2 6 15 6 1 6 2 2	71 90 87 100	4.0	41 43 34 32 20 16	

# Table 2.—CHARACTERISTICS OF HOUSING UNITS, BY BLOCKS: 1960—Con.

				All housir	ng units	by condit	ion and p	lumbing	<del>-</del>		~====		Ουςι	pied hou	sing units			
Disals				Sound			Deteri	orating			Ow	ner occupi	ed	Ren	ter occup	ied		1.01
Blocks within census tracts	Total popu- lation	Total	Total	With all plumb- ing facil- ities	Lack- ing some or all facil- ities	Total	With all plumb- ing facil- ities	Lack some facil With flush toilet	or all	Dilap- idated	Total	Average value (dollars)	Average number of rooms	Total	Average con- tract rent (dollars)	Average number of rooms	Occu- pied by non- white	or more per- sons per room
22 23 25 26	41 **48 62 74	16 14 16 18	4 13 16 17	4 13 16 17	•••	12	10	2	•••	1	5 8 7 9	14500 13000 11500	6.4 6.0 6.0 5.7	11 6 8 8	76 108 98 62	3.6 3.8 4.5 4.3	7 5 12 7	2 2 2 4
255 1 3 4 5 7 8	*5026 390 863 689 516 917 575 *254	2201 121 358 306 233 426 259 432	2196 120 358 306 233 426 258 430	2193 120 357 306 232 426 258 64 430	3 1 1  1	5 1 1 12	5			•••	485 59 119 89 160 42	13500 8500 13500 11000 18500 29000	5.3 5.3 6.1 4.3 4.9 7.3 3.6	1688 119 354 238 105 335 97 23 417	109 145 105 138 96 100 92 103 99	3.5 5.8 3.6 3.5 3.5 3.5 3.7 3.7 3.0	2	102 6 22 9 2 30 10 5
287 2 3 5 6 7 8	*6429 222 12 713 1001 1153 926 540 993 *387	2790 97 598 448 497 396 244 445	2780 97 598 447 496 393 244 445 177	2768 97 5 298 443 494 393 2445 175	12	10	7	1	0 0	•••	203 1 3 1 5 140 140	13500	5.5  3.6  5.3	2543 96 44 289 440 490 390 99 440 158	104 105 107 119 108 93 86 96	3.3 3.0 3.3 3.3 3.2 3.3 3.1 3.3 3.3	16	161 6 21 24 37 32 10 10 8
11	*175 276 31	71 100 11	67 100 11	63 100 11		4	2	2	•••		20 17	14500 24000	6.6	44 82 11	115 91 49	2.9 4.0 3.6	1	9
200. 200. 200. 200. 200. 200. 200. 200.	*2317 62 30 12 38 59 51 72 61 73	608 16 8 3 10 12 12 14 20 18 20	570 15 8 9 10 12 17 18	564 13 8  8 9 12 17 18	1 1	38 1 1 2 2 3	38 1  1 2 2 3				454 11 8  7 10 12 17 14 17	11500 13000 14500 15500 13000 14000 14000 14000	5.6 5.7 6.6 5.6 6.3 6.3 6.1	144 3  2 2 2 3 4 3	106	4.2	417 12 7  6 11 11 17 17	94
10 11 14 15 16 18 20 21	*100 52 216 196 161 *171 *135 169 83	25 14 56 43 44 37 42 29	23 13 42 55 42 44 37 39 22 29	23 13 42 55 42 44 37 39 22 29		2 1 14 1 1 1	2 1 14 1 1				17 9 43 42 39 27 20 32 19	16000 15500 8000 8500 15500 13000 14500 15500	6.6 5.6 5.8 4.8 6.2 6.3 6.5 6.5	7 5 13 13 13 17 17 10 2	95 80 101 84 122 64 90	4.7 3.8 5.1 5.0 3.6 3.5 3.8	14 13 32 33 26 36 19 33 15	2 3 11 10 12 6 3 6 2 3
23.4.	468	119	115	113	2	4	4	•••	•••	***	87	9000	4.8	28	106	4.3	75	26
289 2 3 4 5 6 8	*4481 167 150 244 566 800 362 863 1033 **166	1889 53 48 93 234 331 136 427 452 67	1874 53 48 93 234 331 136 427 452 67	1868 53 48 92 234 331 136 423 451 67	1	15	15		•••		248 45 44 32 26 23 40 10 6	21000 20000 18500 21000 20000 22000 16000 37000	5.8 6.1 5.8 5.5 5.3 6.2 3.3 6.2	1623 8 4 61 208 307 95 414 435	82 79 96 96 121	4.9 3.4 3.2 3.1 3.3 3.1	1 1 6 4	27 8 12 32
10	127 3	46 2	32	32	:::	14	14	:::	•••	•••	11	:::	6.2	34			:::	***
290 2 3 4 5 6 7	*1310 64 79 98 69 69 *53 *86	334 19 25 26 18 2 13 14 23	309 19 24 25 15 12 13 21	308 19 24 25 14  12 13 21	1	19	19	•••	•••	6	262 18 23 24 14  11 11 16 16	14500 14500 16500 13500 10000 16500 16500 16500	6.1 5.7 5.7 5.5 5.4 5.5 5.7 6.3 6.8	1 2 2 4  2 3	***	3.3	12 20 18 12 11 11 20	3 3 3 1 1 1 2
11 12 13 14 15 17 18	*196 61 86 *132 42 82 41 82	37 19 21 24 15 25 13	26 19 21 21 15 25 13	26 19 21 21 15 25	•••	1	1	•••		2	24 16 16 18 10 18 10	13000 13500 15000 13500 15500 15500 13000	6.5 5.7 5.9 6.6 6.7 6.7	13 3 5 6 4 7	108 117 84	4.0	27 15 16 14 7 20	10

## Table 2.—CHARACTERISTICS OF HOUSING UNITS, BY BLOCKS: 1960—Con.

				All housin	g units	by condit	ion and p	lumbing					Ocei	ipied hou	sing units		_	
, j	Ì			Sound			Deteri	orating			O٧	ner occupi	ed	Ren	ter occup	ied		LOI
Blocks within census tracts	Total popu- lation	Total	Total	With all plumb- ing facil-	Lack- ing some or all facil-	Total	With all plumb- ing facil-	Lack some facil With flush	or all	Dilap- idated	Total	Average value (dollars)	Aver- age num- ber of	Total	Average con- tract rent (dollars)	Aver- age num- ber of	Occupied by non- white	or more per- sons per
291 2 3 4 5 8	*4645 398 248 287 140 460 1505 3408	1911 143 88 95 56 16 13 56	1896 143 88 95 56 16 13 56	1883 142 88 95 56 16 13 56	13 1	15	ities 4	11	toilet		384 30 42 41 37 11 10 24	19000 22000 21000 17500 17000 16000	5.6 5.8 5.8 5.8 5.5 4.5 5.2 5.7	1501 112 42 53 18 3 3 30 61	87 108 86 96 129  97 75	3.2 3.3 4.3 3.7 4.2  3.6 3.2	18	120
11 12 13 14 16	*763 826 105 **80 437 367	164 347 348 36 22 212 195	347 345 36 22 212 183	347 345 36 22 211 177	1 6	12	3	11		•••	45 17 34 17 10	1e000 51000	4.65 5.50 5.3	326 309 18 11 210 187	75 86 91 93 62 70 94	3.3 3.2 4.4 4.0 2.8 2.8	2 4 5 1 1 2	1 2
292 2 3 4 5 6 7 9	*3187 49 43 39 39 50 107 103 47 23	885 16 12 14 10 12 36 25 14	773 12 3 12 8 8 29 19	758 11 3 11 8 26 19 12 7	15	101 4 9 2 1 4 7 5 2	98 3 9 2 1 4 7 5 2 1	3		11	699 8 9 9 10 32 19 12 7	15500 17500 15500 18000 18500 18500 14500 15000 16500 17500	5.7 5.9 5.4 6.0 5.6 6.3 6.1 6.1 6.0 4.7	171 5 2 5 1 2 4 6 2	91 76  99 	3.7	643 7 3 11 5 11 24 20 10	8
10 11 12 13 15 16 17 18 19	49 36 41 121 4 109 91 18 69	10 10 13 29 1 30 20 7 20 31	8 10 13 29 27 17 7 20 28	8 10 13 29 27 17 7 20 27	•••	3 3	3 3	0 0			10 7 13 28 28 14 4 17 25	15500 16000 16000 16500 14500 15500 16000 14500	6.9 5.7 5.5 5.9  5.8 6.1	25 2 3 5	102	3.6	9 8 11 27 28 13 2 17 27	
21 23 24 25 26 30 34	147 116 103 78 14 26 84 43 16	32 35 27 22 4 6 24 12 6 39	28 32 24 22 3 21 10 6 36	27 32 24 22  3 21 10 6 33	1	4 3 3  2 2	333222			1	29 25 25 19 ••• 4 19 7 5	16000 15000 15000 16000 14500	6.4 5.8 5.8 4.8 5.2 6.7 5.2	3 9 2 3  2 5 3 1	90  90 90	3.8	31 26 23 17 2 18 6 5	
36 37 38 39 40 41 45 46	94 119 115 115 *69 35 33 12 25	26 29 34 31 24 10 9 4 8	24 28 28 29 18 10 8	24 28 28 29 18 10 8		2 1 6 2 6	2 1 6 2 6			1	20 23 29 26 13 6 7	15000 16000 14500 17000 16000	6.8 5.2 5.3 5.4 5.4 5.8	6 5 4 5 10 4 2 3	93 81 97 76	4.5 3.6 3.6 3.7	20 20 22 24 15 5 8	
48 49 50 51 52 53 54 56 57	19 13 2 67 38 108 124 83 45	3 4 1 17 13 32 31 27 14	12 8 29 25 25 14	10 8 28 23 25 14	1 2	5 5 3 2	4 4 3 2 1	1 1		4	10 7 21 23 24 12	15000 18000 14000 14500 15500 14500	6.1 5.0 6.0 5.3 5.7 5.3	7 5 11 8 2	91 103 91 79	3.4 4.6 3.7 3.5	8 4 24 18 17 6	
59 61	98	3 27	26	26	:::	1	•••		:::	:::	24	17500	5.5		:::	:::	21	
293 2 3 4 5 8 11	*172	49 43	59 49 43	14 78 59 49	•••	2 2		•••	•••		161  8 50 32 25 31 15	16500 19500 15500 13500 15000	5.5 4.9 5.5 4.9 5.9 5.9	117 6 29 27 24 11	82 109 78 93 78 69	5.7 4.5 3.7 4.8		•
295 1 4 5 6 7	2727 293 360 167	967 122 146 48 24	967 121 146 48 24	967 121 145 48 24		3				* * * * * * * * * * * * * * * * * * *	230 6 4 26 40 18 53	15500 8500 17000 16000 16500 15500	5.8 3.8 6.4 6.4 6.0 5.7	1277 956 116 118 8 6	73 72 83 75 72	3.5 3.3 2.9 3.8 3.8	13 10 1 1 1 1 1 1 1 1 1 1 1 1 1 1 1 1 1	1

# Table 2.—CHARACTERISTICS OF HOUSING UNITS, BY BLOCKS: 1960—Con.

-				All housi	ng units	by condi	tion and p	plumbing		<del></del>	<u> </u>	<del></del>	Oca	unied hav	sing units			***************************************
ו בום				Sound				iorating		Γ	Ov	vner occupi		<del></del>	iter occup			Τ
Blocks within census tracts	Total popu- lation	Total	Total	With all plumb-	Lack- ing some	Total	With all plumb-	some	king or all lities	Dilap- idated	<b>T.</b> 1	Average	Aver- age num-		Average	Aver- age num-	Occu- pied - by	1.01 or more per-
				ing facil- ities	or all facil- ities		ing facil- ities	With flush toilet	No flush toilet		Total	value (dollars)	ber of rooms	Total	tract rent (dollars)	ber of rooms	non- white	sons per room
9 11	263 156	89 54	88 54	88 54	•••	1		•••	•••	:::	55 28	15000 16500	5•1 6•0	34 26	87 71	4•0 3•5	***	8
297 2 3 4 7 8 9 10	*1443 5 76 40 62 103 193 63 130 2	441 25 13 19 30 58 19 48	437 25 13 19 30 58 19 48	437 25 13 19 30 58 19 48	***	4	4			•••	304 15 11 15 28 55 15 34	16000 17000 18500 19000 16000 17000 16000	5.4 4.9 4.6 6.0 6.1 5.8 5.5 4.9	132 9 2 4 2 3 4 14	78 72  79	4.2 3.8  4.4	2	47 4 2 2 3 1
15 16 17 18 20 21 22 23	**23 97 78 35 54 178 201 *78 25	56 26 12 13 51 57 22 6	36 26 12 13 51 53 22 6	36 26 12 13 51 53 22 6	•••	4	4			•••	20 21 6 7 27 29 14 3	16500 16000  13000 15000 11000	5.2 5.7 4.8 6.1 5.3 4.8 5.9	125 66 24 28 8	57 91 69 101 72 85 68	3-8 3-0 4-2 4-8 4-3 4-4	1	10 12 10 12 1
3	15 15	4	:::	:::	:::	:::	:::	***	***	•••	•••	:::	•••	•••	•••	•••	•••	•••
304 2 3 6 7 8 10 11 12	*2059 58 44 15 50 134 51 **90 53 123	582 15 13 3 18 41 16 28 17 37	569 15 13 18 41 16 27 17 37	569 15 13 18 41 16 27 17 37		13	13				456 11 10 11 26 15 20 16 31	14000 17500 12500 12500 10500 10500 10500 10500	5.4 5.5 6.5 4.1 4.7 4.9 5.1	111 4 3  6 13 1 6 1	85 109 107 85	3.8 3.8 4.0 4.2	2 2 2 3 3 1	42 1 1 2 1 2 1
14 15 16 17 19 20 21 22 23	76 78 70 35 22 58 71 92 79 61	19 25 20 10 5 16 23 22 20	16 24 18 10 5 16 23 22 20	16 24 18 10 5 16 23 22 20		3 1 2	3 1 2	•••			17 19 18 8 5 13 17 16 18 15	10000 16500 14500 17500 18500 17000 15500 17000 19500	5.1 5.6 5.6 5.3 6.0 5.4 6.2 5.6 5.2	2 2 2 1 3 6 6 2 4	71 77	3.0	1	5
26 27 28 30 31 32 34	38 4 50 71 71 78 89 54 33	10 13 22 17 19 27 14 9	8 13 22 17 19 27 12 9	8 13 22 17 19 27 12 9	***	2	2		•••		4 9 17 14 16 21 12 8 12	14500 16500 15500 14500 11500 18500	5.9 5.5 5.6 6.5 5.7 5.3 5.0	6 -•• 4 4 3 3 6 1 1	82  91	3.7	6 3 1 2 2	2
36 37 39 40 43 47	77 6 40 70 13 **46	21 10 18 4 13	10 18	10 18	***	2	2			•••	19 7 16	14000 10000 10000	5.4 5.7 5.1 5.5	2 3 2  7	76	3.6	2	2
309 2 3 4 5 15 16 17	*8343 92 16 27 5 230 280 29 60	2949 2 27 6 8 1 73 111 10	2927 27 4 8  72 111 10	2921 26 4 8  72 110 10	1	22	22				1602 18 4 6 38 46 8	19500 19500 12500 21000	5.3 5.6 5.8 4.8 5.3 4.4 4.8	1016 9 2 2 2 34 32 2	109 87  106 142	3.8 3.2  3.4 4.0	13	149 2 1 1 7
20 21 22 45 46 48 49 50	107 *201 234 **18 296 232 305 292 211 175 215	35 59 82 88 72 88 103 72 53	34 59 82 86 68 86 103 72 53 67	33 59 82 86 68 86 103 72 52 67		1 2 4 2	2 4 2				21 45 38 48 30 43 41 43 41	16500 18500 17500 20000 21000 21000 16500 19000 18500	5.2 5.7 4.3 5.1 5.3 5.5 5.5 5.5 5.2 6.1	13 13 38 40 41 45 59 29 11	117 123 133 133 115 132 124 133 84 92	4.0 4.2 3.5 4.3 4.1 5.1 4.0 3.7	2	3 13 13 2 6 5 5 2 1

## Table 2.—CHARACTERISTICS OF HOUSING UNITS, BY BLOCKS: 1960—Con.

		<del></del>		All housin	g units l	by condit				-					sing units			<del>_</del> -
ъ			ļ	Sound			Deterio	orating			Ow	ner occupi	ed	Ren	ter occupi	ied		١.
Blocks within census tracts	Total popu- lation	Total	Total	With all plumb-	Lack- ing some or all	Total	With all plumb-	Lack some facili	or all	Dilap- idated	Total	Average value	Aver- age num-	Tota <b>l</b>	Average con- tract	Aver- age num-	Occu- pied by non-	mi
				facil- ities	facil- ities		ing facil- ities	With flush toilet	No flush toilet			(dollars)	ber of rooms		rent (dollars)	ber of rooms	white	to
52 55 57	178 **26 269	52 80	52 ••• 80	52 ••• 80	•••	•••	:::	:::	•••	•••	44	20000	6.0	8	140 152	4.1	1	
58	211	70	67	67	:::	3	**3	:::	•••	• • •	49	16500	5.2	20	117	3.4	4	
60	76 2	26 1	26	26		* * * *			• • • •	• • •	19	16000	5+2		94	4.2	111	
62	12 65	21	21	21	•••	•••	•••	)	•••	• • •	• • •	17000	5.5	4	•••	• • •		1
63	75	26	26	26	• • • •		:::		• • •	• • •	17 17	20000	5.9	7	110	4.0	***	
64	95	35	35	35	•••	***		•••	•••	•••	24	23000	5.3	.5	100	3.4	•••	
70	147 239	58 79	58 79	58 79	• • •	:::	:::	•••		• • •	24 59	17500 17500	5.0	28 19	111	3.6	***	
71	255	76	76	76	•••	•••	•••	•••	• • •	• • •	63	18000	6.6	13	88	3.1	•••	1
72.*. 73	261 478	88 160	88 159	88 159		1	''i	• • • •	•••	•••	55 68	14000 21000	5.6 5.9	32 91	76 79	3.6	• • • •	
74	282 91	104 36	100 36	100		[ 4]	4	• • •	• • •		38	22000	5.9	63 18	77 98	4.3		1
77	•••	24	24	36 24		• • •		• • •	• • • •	• • • •	17		4.1	•••	•••	3.1	• • • •	١
78 79	239 123	77 36	77 36	77 36	• • • •	• • • •	:::			•••	53 27	22000 22000	5.3 5.4	12 6	103 86	3.6 3.0	1	
81	24 288	102	8 102	8 102	:::	• • •	:::			:::	4 56		3.9	4 46	103	3.1	:::	
83 86	176°	63	76 63	76 63	• • • •	• • • •				• • • •	32 39	23000 24000	4.7	22 24	114	3.3	***	
88	26 18	26 10	26 10	26 10		* * * *	•••	***		• • •	6 4	25000	5.8	2	•••	• • •		
90	27	6	6	6	• • •	• • • •	•••	***	• • • •	• • •	6	30000	7.0	•••	•••			ı
91	314	113 54		113 54					• • • •	• • • • • • • • • • • • • • • • • • • •	61 43	22000 22000	3.9 6.1	46 7	109	3.1	1	-
94	243 92	64	63 24	63 24	···	1	1	•••	•••	•••	47 24	21000	5.7 6.0	17	109	5.0	1	
97	188	66	66	66	• • • •	:::	***	:::	:::	•••	38	22000	4.4	27	104	3.1	1	
98••• 99•••	266 41	98 88	88		:::			:::	:::	***	58 11	22000 24000	4.2 5.8	40	111	3.2		
100	110	124	124	124	***	•••	•••	•••	•••	•••	15	•••	4.6	. 22	145	4.2	•••	
7	6085 359	1989 103		1968 103	3	17	17	:::	:::	1	590 48	18000 16500	5.4 5.7	1344 55	100	3.6 3.7	2	
2	239 257	83 83	83	83	•••	•••	•••			•••	9	19000	5.6	73	107	3.6	•••	1
3 4	290	86								• • • • • • • • • • • • • • • • • • • •	16	21000	5.4	66 82	98 98	3.6		
5	157	48		48				•••		•••	14	•••	5.1	32	81	4.2		
7•••	92	44	44	44		:::	:::	•••			10	12500	5.3	14	92	4.6	•••	1
10	17 61	15			:::			***		:::	9	20000	5.1	6	73	4.7	•••	-
11	120 58	36 16				3	3	:::		1	14	22000 26000	5.0 4.5	22 5	209 120	4.0		١
13	13	24					•••			•••			• • •		65	3.6		
15	172	60	60	60		:::	:::			•••	33	22000 19000	4.6	16 27	71	3.5		
17	159	56			:::	1	1		• • • •		38 41	15000 18500	5.3	18	65 83	3.1		1
18	192		57	57		8	8	•••	***	•••	31	13500	4.9	31	80	3.8		
20	302				:::	1		:::		:::	14 21	17000	5.3 4.9	10 78	86 102	3.8	i	
21	275 279								•••	:::	•••	22000	6.3	87 68	98 100	3.7	***	
23	281 268	86	86	86		•••	•••	:::			16 50	16500	5.2	34	132	3.7	i	
25	160	44	44	44	3	:::				***	64 44	17500 19500	6.1	9	96	2.9		ł
26	408 372				1 :::	] :::			<b>)</b>	) ···		• • • •		121	128	3.6	***	- 1
28	242	101	101	101			•••		:::	:::	:::			121	110	3.2	***	- 1
29 30	295 237					• • • •		:::	:::	:::	10	21000	6.3	106 75	88 87	3.2	:::	
31	104					1				<b></b>	19	15500	5.1	17	81	4.2	<b></b>	
32 33	154 101						II.	:::	:::	:::	27 18	16000	5.7	18	126	3.7	111	4
34	23				• • • •	•••	1	•••	•••	•••	4	•••	• • • •	5	61	4.2		1
36	57					•••		:::	:::	:::	6	***	4.7	3 9	106	4.0	:::	
.0								1		8		14500	5.6	205	74		34	- 1
2 4			2			5	-	:::		1	2	•••	•••	6	82		:::	
5	31	1 7	7   7	7	•••	•••		•••	•••	:::	7	20000	6.3		1	:::	•••	1
7	29	) 7	7    7	5 5		***	:::		:::	:::	4 7	20000	5.9	:::		:::		
9	48				•••	I .	1	)	<b>)</b> ••••	<b></b>	11	18000	5 • 1	4	•••	•••		-
10	2.	5   1	B   8	B 8	•••	:::	••••		:::		5 7	14500	5.4	1	1 :::		:::	1
12				9 9	ı	•••	•	•••	•••	•••		•••		•••	•••	***	•••	
13				5 15		1		:::		• • • •	8	17500	5.6	5		4.8		ı

## Table 2.—CHARACTERISTICS OF HOUSING UNITS, BY BLOCKS: 1960—Con.

				All housi	ng units	by condit	ion and p	lumbing					Оссі	pied hou	sing units		******	
Blocks	T.			Sound			<u> </u>	orating			Ow	ner occupi	ed	Ren	ter occup	ied		1.01
within census tracts	Total popu- lation	Total	Total	With all plumb- ing facil- ities	Lack- ing some or all facil- ities	Total	With all plumb- ing facil- ities	Lac some facil With flush toilet	or all	Dilap- idated	Total	Average value (dollars)	Average number of rooms	Total	Average con- tract rent (dollars)	Aver- age num- ber of rooms	Occu- pied by non- white	or more per- sons per room
15 16 17 18 19 20 21 22 23	24 44 45 35 6 14 61 71 75 70	7 10 10 2 4 14 16 22 23	7 10 10 9 ••• 14 16 22 22	7 10 10 9  14 16 22 22	•••		•••	0 0 0 0 0 0 0 0 0 0 0 0 0 0 0 0 0 0	     	•••	7 10 9 7 13 16 14	16500 18500 18000 18000 18000 16500 14000 15500	6.0 6.3 6.3 5.7 5.5 6.3 5.8	1 2	72	3.6		3 1 3
25 26 27 28 29 30 31 32 33	77 43 82 100 58 29 38 85 89 95	24 12 24 31 20 11 12 22 23	23 12 19 26 18 11 12 21 23 23	23 12 19 25 18 11 12 21 23	1	1 5 5 2	1 4 4 2	1	0 0		19 9 11 24 14 10 8 18 23	14500 13500 15000 11000 12500 13000 11500 13000 16500 14500	5.4 5.7 5.7 5.8 5.6 4.8 5.6 5.5	5 12 6 6 1 3 4	60	3.8 4.0 3.7 4.2	1 2	1 3 2 1 3 2 2
35 36 37 38 39 40 41 42 43	87 54 72 65 66 46 118 15 144	22 15 21 20 21 13 30 40 22	21 15 21 20 21 12 28  39 13	21 15 21 20 21 12 28 39	2	1 2	1 2				20 11 13 19 7 19	14000 13000 13000 17000 14000 13000 11000 14000	5.4 4.8 6.9 5.4 6.2 5.4 6.3 6.3	2 4 9 4 1 6 11	72 83 69 57	3-2 4-8 4-6 5-6	2	622 122 2 71
45 46 47 48 50 51 52 53	26 90 2 80 24 34 30 17 58 63	6 25 2 19 7 9 8 5 17 20	6 24 ••• 14 6 9 8 4 11	6 24 14 6 9 8 4 11 16	•••	5 1	1 5 1			· · · · · · · · · · · · · · · · · · ·	15 15 4 6 6 12 12	9500 12500 14000 13000 13000 12500	5.4 5.7 5.1 5.7 5.0 5.5 4.3	16.4332548	76	3.7 4.0 4.3	8 1	1 5
57 58 59 63 64 65 68 69	77 60 63 84 43 36 16 14 19 20	20 18 16 23 11 8 4 3 6	18 17 13 20 11 8	18 17 13 20 11 8		2 1 3 3 5	2 1 3 3				15 13 15 19 8 6	14500 16000 17000 11000 17500 16000	5.7 5.8 5.5 4.7 5.6 6.2	5 4 1 4 3 2 	69	4.4	1	1 1 4 1
70 73 74 75 76 77	14 7 48 4 10 14 19	4 10 2 3 4 5	10	10	•••	•••				•••	7	19000	6.0	3	•••	***	1	2
327 2 3 4 5 6 7 8	*2556 *207 297 142 222 226 247 300 *424 491	838 69 97 53 73 78 70 100 121 177	816 69 96 51 73 69 64 98 121	816 69 96 51 73 69 64 98 121 175	•••	22 1 2 9 6 2	21 2 8 6 2 2	1			409 52 49 37 41 38 44 54 50	25000 17000 16500 17500 20000 18000 15000 42000 42000	5.8 6.3 6.1 4.9 6.2 5.7 5.4 6.0 5.8 5.7	416 17 43 14 32 40 25 44 70	86 90 104 91 90 87 89 90	4.2 3.5 3.5 3.1 4.7 4.1 4.2 5.4 3.7	3	51 1 5 2 3 10 5 9
328 2 3 5 6 7 9	1221 27 32 110 80 85 54 48 113 56	347 9 7 32 18 24 15 15 32	345 8 7 32 18 24 15 15 32	340 8 7 32 18 24 15 15 32 18	5	•••	•••			2	251 28 17 20 10 10 22 17	15500  17500 19500 17500 21000 14000 14000	6.2  6.5 7.1 6.9 5.7 6.0 6.4	89 7 7 4 1 4 5 10	87 70 60  124  85	4.3 4.7 5.7  4.4 4.6 3.8	39  4 8 10 12 2	29 1 1 1 2 1 
10 11 12 13 14 15 16	49 22 57 94 114 29 67 37	16 11 17 23 26 9 15	16 11 16 23 26 9 15	16 8 16 23 24 9 15	2					1	14 1 7 15 23 7 14 7	15500 16500 15000 13500	5.7 5.2 6.3 6.6 5.6	2 9 6 3 2 1 4	30 69 83	3.8 3.7 4.2	3	4 4 3 3

# Table 2.—CHARACTERISTICS OF HOUSING UNITS, BY BLOCKS: 1960—Con.

				All housi	ng units	by condi	tion and p	olumbing	<u></u>			· musical · · · · · · · · · · · · · · · · · · ·	Осс	upied hou	sing unit	3	<del></del>	
Blocks				Sound			Deter	orating			0	wner occup		T	nter occup		Ι	Т
within census tracts	Total popu- lation	Total	Total	With all plumb- ing facil- ities	Lack- ing some or all facil- ities	Total	With all plumb- ing facil- ities	some	king or all lities No flush toilet	Dilap- idated	Total	Average value (dollars)	Average number of rooms	Total	Average con- tract rent (dollars)	Average number of rooms	Occu- pied by non- white	1.01 or more per- sons per room
18	66 81	24 25	24 25	24 25	•••	•••	•••	•••		:::	19 18	13000 14500	6.1	3 6	85	4.3	•••	";
329 2 6 7 8 9 10 12	2798 111 33 33 16 158 115 62 59 105	852 34 11 9 4 52 38 23 19	838 29 9 52 38 23 19	837 29 9 9 52 38 23 19	1	14 5 2	11 2 2	3			601 21 5 7 40 33 19	18500 14500  16500 17500 19000	9769 5544 5544 55645	239 13 5 2 12 5 3 8 36	96 100 73  105 76  109	3.4 3.5 4.2  3.5 2.2 4.0 3.6	1	59 4 1 1  6
14 15 19 20 23 24 25	98 130 163 61 138 116 88 174 225 245	30 36 53 17 39 34 30 48 63 69	30 36 53 17 36 34 28 48 63 69	30 36 53 17 36 34 28 48 63 69		3	3			•••	2 31 38 16 24 28 23 44 43 50	18000 18500 19000 18500 17000 16500 21000 22000 19500	6.3 5.8 5.9 5.8 6.7 5.8 5.8 6.1 6.0	28 5 15 15 5 4 20	110 68 82 58 80 109	3.4 2.2 2.7 4.3 4.4 4.2 3.3	1	9 5 1 3 1 3 4
27··· 29··· 30···	228 195 245	67 60 77	67 60 76	67 60 75	1	1	1	•••	•••	•••	59 46 56	17500 19500 16000	6•0 6•2 5•8	7 12 19	78 79 86	2.6 2.9 3.4	:::	3 2 3
330 1 2 3 5 6 7 8 9 10	*4595 179 *121 245 52 258 112 136 76	1318 50 34 74 19 54 31 40 18	1298 50 34 74 19 54 31 40 16	1291 50 34 74 19 54 31 40 16	7	17	13	3	1	3	969 37 30 53 13 25 25 24 16	15500 16000 15500 15000 15000 15000 17500 17000 16000	5.9 6.5 5.8 5.8 5.8 5.8 6.4 6.4 5.5 5.8	281 10 4 20 2 49 5	92 65 86 120 99 80	4-1 3-5 3-8 5-0 3-8 3-7	500 16 10 23 4  2 12 7	125 6 , 7 1 16 4 6 4
11 12 13 14 15 16 17 18 19	63 23 51 73 13 62 167 *142 84 130	17 4 13 27 6 20 41 42 26 41	17 13 27 6 20 41 40 26 41	17 13 27 6 20 41 40 26	2	2	2	•••			12 10 14 1 15 28 34 21	17500 14500 17000 14500 14500 13000 14500 15500	6.1 6.1 6.1 5.9 5.1 5.7 6.0	5 3 4 5 5 12 6 3	78 92 106	3.4 3.4 3.8 4.4 3.5	9 10 7 21 23 16 23	2 2 2 1 8 6 2
21 22 23 24 26 27 28 29 30	60 75 59 34 106 60 66 136 230 79	19 19 15 12 30 15 18 32 66	19 19 13 6 29 15 18 32 66	19 19 13 6 29 15 17 32 66 18	1	2 4 1	2 4 1			2	17 16 15 7 27 15 13 24 57	15500 14500 16500 17000 16000 17500 15000 17500 15000	5.6 6.1 5.9 5.9 6.1 5.8 5.5 6.2 5.9	2 3 4 7 5	93	4.4	13 12 5 2 8 7 12 23 35	2 1 2 1 2 3 5 4 2
32 33 34 35 37 38 39 40	81 47 78 92 107 99 181 111 143 26	20 19 26 27 29 36 55 30 45	20 19 26 27 29 36 55 30 45	20 19 25 26 29 36 55 30 44 9	1 1						17 11 20 21 21 23 40 26 38 6	18000 10500 15000 17500 15500 15000 13500 14500 16000 11500	6.8 5.2 5.7 6.2 5.8 5.3 6.3 6.3 6.2	3 8 5 6 8 12 12 12 3	85 69 74 89 88	3.1 3.6 4.5 3.6 4.2 3.9	12 5 16 16 15 6 17 3	1 1 4 2 5 1 1
44 45 46 47 48 49 50 51 52	3 41 79 76 88 56 37 73 46 46	2 9 25 22 29 20 9 24 12	9 25 22 29 20 9 22 12	25 22 29 20 9 22 12	•••	2		1	1		7 18 18 20 15 7 16 10	18500 17500 16500 15500 20000 15000 14000 13500	6.7 5.8 6.3 6.2 6.1 5.6 5.5 6.1	27 4 9 3 2 6 2 2	93 94 80	3.6	13 15 15 4 4 1 8	3 2
54 55 56	70 30 36	15 8 14	15 8 10	15 8 10	:::		2	2	:::		13 6 8	12000 15500 15000	5.9 5.7 5.4	2 1 4			6 5	4 2 1
334 1 3 4	*2761 29 47 11	760 10 12 3	674 10 5	673 10 5	1	67	63	3	•••	19	619 7 10	15500	6.0 3.7 6.0	111 3 2	93	4.3	479 4 8	65 1 3

# Table 2.—CHARACTERISTICS OF HOUSING UNITS, BY BLOCKS: 1960—Con.

******************************				All housi	ng units	by condit	ion and p	lumbing					Occi	upied hou	sing units	<del>*************************************</del>		
Blocks				Sound			Deteri	orating			Ov	ner occupi	ed	Rer	ter occup	ied		1.01
within census tracts	Total popu- lation	Total	Total	With all plumb- ing facil- ities	Lack- ing some or all facil- ities	Total	With all plumb- ing facil- ities	some	king or all lities No flush toilet	Dilap- idated	Total	Average value (dollars)	Aver- age num- ber of rooms	Total	Average con- tract rent (dollars)	Average number of rooms	Occu- pied by non- white	or more per- sons per room
5 10 11 12 14 15 16	44 86 61 57 46 **126 28 43 60 37	20 24 15 16 14 24 6 14 13	19 21 15 10 5 23 6 14 8	19 21 15 10 5 23 6 14 8	•••	2 2 9 1 5 1	2 9 1			1 1 4	14 20 14 11 4 19 5 9 11	14500 11500 11500 11000 11000 15000 12500 12500 11500	5.3 5.4 5.6 5.6 7.0 6.4 5.6 6.3 5.2	1 4 1 3 1 3 1 4 2 2	133	4.4	10 16 8 11 4 22 3	2 4 4 2 1 3
35 36 37 38 39 40 41 42 43	87 143 50 21 35 62 66 **39 58 64	17 34 16 6 11 12 21 13 16 17	9 14 11 5 11 10 21 12 16	9 14 11 5 11 10 21 12 16		3 19 3 1 2	39 22 1  2	1		5 1 2	16 28 7 4 9 12 14 11 12 16	14000 13500 13500 19500 17500 15000 9000 12500 17000	7.1 5.9 5.6 7.0 5.6 4.8 5.4	1 6 8 1  3 1 4	91 69	5.0	10 28 11 4 8 12 14 8	2444122112
45 46 47 49 50 51 69 70	29 10 56 54 **86 46 30 24 86 116	8 7 15 15 21 13 7 10 24 25	8 7 11 15 21 11 7 9 22 25	8 7 11 15 21 11 7 9 22 25	•••	2	2		0 0 0 0 0 0 0 0 0 0 0 0 0 0 0 0 0 0 0	1	8 12 14 20 12 7 9 23	18000 18500 14500 15000 15000 15000 10500 12000 13500	5.9 6.0 6.2 6.0 6.8 7.9 5.7 6.5	2			6 4 11 14 10 4 1 9	1 1 1 ••• 1 ••• 3
72 73 74 75 76 77 78 80 81	110 88 47 35 17 127 109 105 85 99	29 29 17 12 5 34 30 27 25 31	29 27 17 12 5 34 30 27 25 30	29 27 17 12 5 34 30 27 24 30	1	2	2	•••		1	25 20 13 8 4 30 29 23 22 24	13500 14500 21000 22000 19000 17500 17500 17500 18000	6.4 6.1 6.2 5.9 6.2 6.2 6.2 6.4 5.7	4944141237	80	3.4	18 11 8 1 22 17 17 18 22	2 3 1
02111	102	30	30	30	•••	•••	•••	•••	•••	•••	24	17000	5.9	4	•••	•••	22	4
337 1 2 3 4 5 6 7 8 9	*2422 *273 267 263 214 227 154 356 *364 304	782 75 85 87 77 74 50 117 126 91	770 73 85 86 77 74 50 117 126 82	768 73 85 86 76 74 50 116 126 82	1	12 2	12 2	•••	•••		464 67 57 56 39 36 34 61 55	17000 15500 17000 16500 18000 21000 16500 16500	5.008578254 6.055554	303 8 26 31 38 35 15 54 65	87 77 87 87 94 104 84 80 86	4.3 4.5 3.8 3.3 4.1 4.7 4.4 4.8 4.1	2	42 3 2 10 4 7 2 4 6 4
339 2 3 5 6 7 9	*3130 209 *218 256 254 *273 376 8 1216 320	1010 66 66 77 78 83 128 3 393	849 66 66 77 78 47 14  393	832 61 64 75 73 47 14  393 102	17 5 2 2 5	161  36 114	156  36 114	1	4	•••	714 61 56 46 30 38 30 	19000 18000 17500 18000 23000 20000	5.1 6.4 5.6 5.6 4.9 6.5 4.9 5.4	283 5 10 29 48 43 96	82 104 92 104 89 63	3.8 2.8 4.0 3.9 4.5 4.6 3.4	2	61 4 9 10 4 18 12 3
347 2 3 6 7 8 9 10	2326 287 227 62 104 185 140 137 211 251	775 97 85 22 33 66 53 50 64 78	763 96 85 22 31 66 51 50 60 77	756 96 85 22 31 63 51 47 60 77	3	12 1 2 2 4 1	12 1 2 2 4 1			•••	412 44 39 13 20 29 24 30 42	15500 17500 18500 ••• 12500 14500 15500 16500 14500	5.43.29 5.55.59 4.844 5.40 5.40 5.40 5.40 5.40 5.40 5.40 5.	345 50 41 7 13 36 29 19 22	90 117 113 95 67 90 92 73 85 92	3.32.9 3.52.9 4.0 5.34.5 5.34.5 5.5	58 8 24 9	59 75 13 5 23 8 6
13 14 15 16 17	30 41 171 284 196	7 12 50 94 64	7 11 50 94 63	7 11 49 94 63	1	1	1	•••	•••	•••	6 8 34 36 37	16000 12500 17000	6.8 5.8 5.5 4.9 5.6	1 4 14 57 26	80 72 73	4.4 3.7 4.2	1	5 11 3
351 2 3 4 5	4307 195 216 208 435 204	1416 63 69 63 148 69	1377 63 69 63 148 68	1375 63 69 63 148 68	2	39	39	•••	•••	•••	1024 46 35 50 32 39	6500 12000 13000 15500	4.1 5.9 5.5 5.9 4.7 5.5	383 15 33 13 113 29	84 79 79 92 85	3.4 3.4 4.1 3.8 3.4 4.4	1	176 4 5 4 23 6

### Table 2.—CHARACTERISTICS OF HOUSING UNITS, BY BLOCKS: 1960—Con.

				All housin	g units	by condit	ion and p	lumbing					Осси	pied hou	sing units			
l	į			Sound			Deterio	rating			Ow	ner occupi	ed	Ren	ter occup	ied		
Blocks within census tracts	Total popu- lation	Total	Total	With all plumb- ing facil- ities	Lack- ing some or all facil- ities	Total	With all plumb- ing facil- ities	Lack some facili With flush toilet	or all	Dilap- idated	Total	Average value (dollars)	Average number of rooms	Total	Average con- tract rent (dollars)	Average number of rooms	Occupied by non- white	1.01 oz more per- sons per room
6 7 8 9	192 610 1018 1229	61 214 332 397	56 181 332 397	56 179 332 397	2	5 33	5 33	•••		•••	52 44 330 396	11500 17500	5.7 4.5 3.5 3.5	8 169 2 1	68 80	3.6 3.0	5	1 46 37 50
352 cr 2 3 4 5 6 7	*2141 10 52 131 44 65 *103 36	609 1 4 19 35 12 19 29 11	589 19 34 12 19 27 11 8	540 19 28 12 19 20 8 7	49  6  7 3	17	17	,		3	437 16 25 11 14 15 6	15000 16000 15000 14000 15500 14500	6.1 6.8 5.9 6.5 5.9 6.3 6.7	153 3 8 1 4 13 4	83 85 69	3.7	400 10 28 9 12 26 10	3
13 14 15 17 18 20 25	54 20 111 80 88 64 23 **82 50 73	13 31 26 32 22 8 20 16 22	13 31 25 32 21 8 8 15	28 18 28 19 8 15 21	4  7 4 2	1 12	1 12				7 20 15 21 15 5 5 10	14500 15000 16000 15500 11500 11500 14000	6.7 5.75 5.28 5.4 6.0	4 11 11 10 5 3 13 5 2	70 74	3.7 2.9 3.2 3.8 4.5 3.0	24 22 22 22 12 2 8 1	2
37 38 39 40 41 47 48 49	109 54 104 47 47 117 3	27 1 13 28 2 13 30 32 1	27 13 28 13 30 32	28 13 30							10 23 12 23 24	13000 14500 15500 17000 15500 17500	6.1 6.3 6.3 7.1 6.1	3 5 1 7 8	87	5.0 4.6 3.8	15 6 21 9 14 25	3
52 53 54 55	216 **29 16 134 77	66 7 5 33 18	66 6 5 33 18	6 5 32	10		***	•••		1	45 4 3 29 16	15000 16500 16500	5.9  6.7 6.2	15 3 2 4		3.9	1	7 1 1 2 2
353 2 3 4 6 7 8	*1829 213 *259 131 46 141 150 180 60		37 45 51	68 47 14 37 45 51	2	20	20			1	295 37 37 27 8 29 39 41 8	11500 12000 12500 11000	5.9 5.7 6.1 5.5 5.8 6.1 5.9 6.0 5.5	291 31 31 19 6 10 5 14 8	82 89 90 86 85 65 65	4.5 4.4 3.8 5.2 4.3 4.4 4.4	25 2 14 11 3	3 6 2 1 5 4
12 13 14	224 114 263	40	35	i∥ 35	2	4	4		:::	1	29 17 12	12000		52 22 86	71	4 · C	16	
355 2 3 4 5 6 7 10	2156 66 118 102 67 26 3 152 226	20 33 29 19 6 2 47 69	19 32 27 16 67	19 32 27 16 6 6 7 7 7 6	1	1 1 3	1 1 3 3		0.00	1	15 17 12 11 4 43 47	14000 17500 21000 15000 19000 18000	5.8 5.9 5.4 5.3  6.1 5.7	2	106 99 83 88 88 88	3.6 4.5 3.9 3.9	12 16 13 6 13 6 42 54	2 2 2
12 13 14 17 18 20 21	156 167 214 231 146	52 7 47 68 66 66 7 46 7 34	52 44 66 66 41	52 4 44 5 66 5 66 1 41 4 34		3	3 2			2	21 35 44 48 27 23	15500 17000 16000 16000 14000	5.4 5.5 5.8 5.9 5.3	28 11 22 18 16	3 79 86 2 74 3 95 6 83	4 . 1 4 . 2 5 4 . 5 5 4 . 6 6 4 . 6	23 35 35 28	5 5 5 5 5 5 5 5 5 5 5 5 5 5 5 5 5 5 5 5
358 3 4 5 7 10 11	19 45 69 51 51 10 13	9 6 15 9 20 5 24 26 5 6 1 25 3 3 5 5 5 2 5	5 11 5 20 4 21 5 21 5 21 5 21	6   6   6   6   6   6   6   6   6   6	5		1				12 17 14 6 4 23	13000 13000 12500 12500 12500 13500	5.9 6.5 5.6 4.8 6.2 5.8 6.1	22	2 44 2 62	1 1 1 2 1 5 4 5 5 6 4 5 6 6 6 6 6 6 6 6 6 6 6 6 6	3	7

# Table 2.—CHARACTERISTICS OF HOUSING UNITS, BY BLOCKS: 1960—Con.

<del>                                      </del>				All housin	ng units	by condit	ion and p	lumbing					Осси	pied hou	sing units			
ru i				Sound			Deteri	orating			Ow	ner occupi	ed e	Ren	ter occupi	ied		1.01
Blocks within census tracts	Total popu- lation	Total	Total	With all plumb- ing facil- ities	Lack- ing some or all facil- ities	Total	With all plumb- ing facil- ities	Lac some facil With flush	or all	Dilap- idated	Total	Average value (dollars)	Aver- age num- ber of	Total	Average con- tract rent (dollars)	Average number of	Occu- pied by non- white	or more per- sons per
13 14 15 16 17 18 20	198 296 67 130 74 55 46	49 107 20 49 21 15 17 22	49 107 20 49 21 13 17 22	49 107 20 49 21 13 17 22	***	2	2	toilet	toilet	***	47 15 26 19 15 12	21000 14000 14500 13500 14500 15000	6.7 5.7 5.7 5.7 5.7 5.7 5.7	2 96 5 23 2	111 129 113	3.5 4.4 1.5		17
21 22 24 25 26 27 28 29	**75 36 45 55 85 102 **14 109 46 57	15 13 11 17 25 32 32 14 14	15 13 11 17 25 32 ••• 32 14	15 13 11 17 25 30  32 14	2						12 10 9 13 10 15 •••• 21 6	14500 16000 24000 12500 15500 13000 11000	6.5 6.6 6.8 6.2 6.0 5.9 6.0 6.2	2 4 13 17 •••	86 58 73 98	3.9 3.6 3.8 5.1	0 0	3 2
31 32 33 35 36 37 38 39 40 41	45 57 63 48 27 40 67 67 162 70 47	12 16 15 14 11 10 20 17 47 16 13	12 16 15 13 11 10 ••• 20 17 47 16 13	12 16 15 13 11 10 ••• 20 17 47 16 13		1	1				9 5 7 11 10 10 20 15 46 15	16500 15000 15500 16000 18000 21000 19000	6.1 6.6 6.1 6.1 6.1 5.7 7.4 6.2 6.8	3 11 8 3 1  2 1 1	66	5.6		1 1
43 44 45 46 47	31 85 20 63 66	8 25 13 18 17	8 22 13 16 17	8 22 13 16 17	***	3	3  2	•••	•••	***	7 21 6 14 16	11000 19500 15500 17500 21000	5.7 6.0 5.5 6.5 7.6	1  4 1	***	•••	•••	1  1
361 2 3 4 5 7 9 10	*1847 226 156 59 159 **62 83 62 253	616 72 48 20 62 132 13 26 25 92	381 49 38 51 12 26 90	374 49 38 6 49 12 9 26 23 90	7	224 23 10 14 11 119 4	215 23 10 14 11 119 4	9		11	259 54 28 7 19 14 11 9	14000 15500 15000 17000 18500	5.88 5.65 5.7 6.5 4.7 5.9	339 16 19 11 40 117 2 17 12 42	69 78 106 85 65 61  74 66 72	3.7 3.4 5.3 4.1 3.7 3.3 4.0 4.2	360 42 39 14 17 34 12 8 17 64	77 4 2 1 4 27 6 6
13	*198	61	43	41	2	25 15	17 15	8	•••	7 3	27 33	10500 9000	6•1 5•4	36 27	70 68	3.4 4.0	58 55	16
363 3 4 5 6 7 8	*1698 83 136 213 222 258 232 230 *324	528 27 47 74 70 69 77 71 93	479 27 25 74 66 64 70 69 84	457 27 24 74 66 64 70 65	22	46 20 • • • 4 7 29	44 19 4 4 7 2 8	1		1	202 16 23 34 34 31 23 18 23	14500 16000 14000 14000 13000 14500 19000	5.4 6.3 5.9 5.5 5.5 5.5 6	321 11 23 40 36 38 53 50 70	77 91 74 76 87 85 73 70 74	4.1 3.6 3.4 4.2 4.5 4.3 4.4 4.0 3.7	415 21 19 60 53 55 69 52 86	67 1 6 5 6 13 6 10 20
365 2 3 4 6 7 8 9	*2375 122 *155 *211 227 213 291 *218 *254	728 35 43 72 78 6 75 85 70 61	524 225 39 60 ••• 66 61 52 32	493 22 24 39 56 61 59 50 26	31 1 4 5 2 2 6	198 135 135 18 6 8 24 18 28 29	155 11 129 12 3 6 21 18 25	43 24 46 32 3 3		1	254 15 20 27 31 28 22 22	15000 16000 14000 14500 16000 16500 17500 11500	5.6 5.9 5.6 5.3 5.1 5.3 6.8	459 202 23 47 6 43 52 47 38	76 89 69 72 64 74 85 90 79 81	4.2 4.4 4.6 4.2 3.8 4.2 4.1 4.1 4.7	636 29 40 54 55 4 65 73 62 59	100 4 3 6 4 1 16. 9 12
12.,,	*284	85	78	73	5	6	2	4	***	1	27	13000	5.3	57	70	. 4.4	82	17
366 2 4 5 6 7 8 10	*2769 54 **61 77 105 88 88 **30 105 65	825 26 13 18 28 36 20 2 33 22	797 17 4 18 28 36 20 ••• 33 22	784 17 4 18 28 36 20 	13	28 9 9	28 9 9	0 0 0		•••	549 2  15 27 13 13 30 14	15500 14500 13500 16000 17500	6.1 5.8 6.0 6.0 6.1 5.7 5.9	265 22 13 3 3 23 7	95 74 73 102 88	3.6 3.5 3.6  3.0 4.1	678 13 4 18 24 31 10  26 20	57 1 2 1 4 6
11 12 13	83 92 122	25 31 36	24 31 36	24 30 36	1	1	1	•••		:::	16 19 30	20000 19500 16000	6.4 5.5 6.2	9 9 6	79 102 68	3.2 3.3 2.3	22 26 32	3 3

### Table 2.—CHARACTERISTICS OF HOUSING UNITS, BY BLOCKS: 1960—Con.

				All housin	g units	by condit	ion and pl	umbing					Occu	ipied hou	sing units			
Blocks	i			Sound			Deterio				Ow	ner occupio	ed	Ren	ter occup	ied		1.01
within census tracts	Total popu- lation	Total	Total	With all plumb- ing facil- ities	Lack- ing some or all facil- ities	Total	With all plumb- ing facil- ities	Lack some facili With flush toilet	or all	Dilap- idated	Total	Average value (dollars)	Average number of rooms	Total	Average con- tract rent (dollars)	Average number of rooms	Occu- pied by non- white	or more per- sons per room
14 15 16 17 18 19 20 21 23	360 135 224 *229 53 *326 218 66 53 72	117 51 61 58 19 89 62 19 15 22	117 50 61 58 16 88 62 19 15 22	111 48 61 56 16 88 60 19 15 22	62	3	3				40 16 52 47 10 78 52 18 15 22	15500 16500 16000 16000 17000 16000 15000	6.4.5 6.5.7 6.5.5 6.5.5 6.5.5 6.5.5 6.5.8	76 35 9 9 11 9	109 119 91 86 54 79 83	3.9 3.8 3.3 4.6 2.6 3.1	107 49 52 48 4 78 57 16 11	1
24 25 26	39 14 10	12 4 6	10	10	•••	2	1	***	***	•••	12	14000	5.6	2		***	2	::
367 2 3 4 6 7 9	*2190 66 202 176 122 389 388 9 8	689 19 67 52 44 109 109 4 48		664 19 58 52 44 106 106	8	16	15	1			383 12 45 40 20 71 62	17000 17000 12500 14500 18500 14500 15500	6.0 6.5 6.0 6.6 5.3 6.1 5.7	287 7 20 10 22 36 46	89 91	4.0 4.9 3.3 4.0 4.7 3.8 4.3	518 15. 47 44 40 84 68	1 1
11 12 13 14 15	142 *186 151 133 62 **27	51 60 52 39 24 7	52 35 23	47 60 52 35 23 6	1	4	4	***	•••		21 27 27 20 13 2	20000 22000 21000 20000 18500	6.1 6.5 6.2 6.5 5.8	28 31 23 18 9	87 89 93 92	3.5 4.5 3.8 4.0 4.2 3.4	38 47 41 36 15	
368 2 3 4 5 6 7	*2182 103 60 53 54 78 **150 122 106	585 26 17 16 13 21 32 36 32	26 17 16 13 21 31 36	568 24 12 16 13 21 31 36 36 32	9 2 5	8	8				490 21 10 12 7 18 28 33 29	17000 16500 14500 13500 15000 16500 16500	6.2 6.2 6.1 6.2 6.9 6.4 6.3 6.1 6.3	91 57 4 6 3 4 3	87 87 88	3.0	468 19 13 10 9 14 24 32 27	
10 11 12 13 14 15 17 18	143 54 148 214 251 56 41 38 191	34 59 70 16 12 14	12 32 59 70 15 12 14	31 12 32 58 69 15 12 14	1 1	1	2	•••			32 11 27 50 50 11 9 13 51	16000 16500 17000 16000 16500 13500 15000	6.3 6.5 6.0 5.8 5.8 6.0 6.2 6.4 6.4	3	82 84 96 85	3.4 3.7 3.4	29 11 28 50 59 14 12 63 32	
21	34	10	10	10		• • •	•••	•••		•••	9	15500	6.2	1	•••	•••	7	
369 7 8 9 11 13 14 15 17	53 99 112	52 15 15 2 2 3 30	47 52 52 1 54 1 21 21 29	47 52 15 21 29 41		1	2				153 41 35 5	17500 15000 21000 13500 14500	5.7 5.9 6.9 5.3 5.8	16 3 4 13	110 75 75 87	3.7	447 47 49 49 49 49 49 49 49 49 49 49 49 49 49	
371 2 3 4 5 6 7	52 87 100 119 120 133 204 67	2 1: 7 2 2: 3 4: 9 3: 3 3: 5 4: 4 4: 7 2: 2 2:	3 12 9 29 2 42 3 33 3 38 8 38 2 42 9 45 5 25 0 20	13 29 42 42 33 33 38 38 42 49 49 20 20				000	• • •		22 22 28 30	34000 21000 216500 216500 216500 218000 317500 22000 25000	9.2 6.0 6.1 7.0 7.7 6.4 7.1 6.8	10 10 10 10 10 10 10 10 10 10 10 10 10 1	100 100 100 100 100 100 100 100 100 100	3.7 3.6 4.4 7 4.9 3 3.8 7 5.7 1 3.2	11 28 36 36 28 29 31 46	•
10	12: *14						W				1							
373 1 3 4 5 6 7 8.,	2 5 7 7 4 6	4 1 8 2 6 3 6 1 5 2	4 1 9 1 5 2 0 3 3 1 7 2	1 1 1 1 1 1 1 1 1 1 1 1 1 1 1 1 1 1 1	3	7	4	2			1	3 21000 3 18500 7 12500	5.0 7.5 6.8	1 1 1 1 1 1 1 1 1 1 1 1 1 1 1 1 1 1 1 1	5 8: 2 6: 2 7: 6 8: 6 9: 8 6:	3 4.8 3 3.4 1 3.2 5 3.3 4 3.6	5 21 5 20 7 10 5 22	

# Table 2.—CHARACTERISTICS OF HOUSING UNITS, BY BLOCKS: 1960—Con.

***************************************				All housi	ng units	by condi	tion and p	olumbing					Occ	upied hou	ising units		<i>,</i> ,,,,,,,,,,,,,,,,,,,,,,,,,,,,,,,,,,,	
Di I				Sound			Deter	iorating			Ov	vner occupi	ed	Rei	iter occup	ied		T
Blocks within census tracts	Total popu- lation	Total	Total	With all plumb- ing facil- ities	Lack- ing some or all facil- ities	Total	With all plumb- ing facil- ities	some	king or all lities No flush toilet	Dilap- idated	Total	Average value (dollars)	Average number of rooms	Total	Average con- tract rent (dollars)	Average number of rooms	Occu- pied by non- white	l.01 or more per- sons per room
9 10 11 12 13 14	155 58 181 *180 165 44 18	57 18 67 59 68 13	54 18 57 57 61 13	52 18 57 57 61 13	2	2 7 2 7	2 7 2 7			3	21 7 21 20 13 5	14500	6.9 4.6 5.0 5.2 5.9 6.4	33 10 42 39 55 8 4	71 85 67 66 67 54	4.0 4.0 4.0 3.5 3.8 4.1	51 17 59 51 58 10 2	4 4 6 9 7 2
375 2 4 5 6 7 8 9	*2192 229 *267 241 243 549 33 40 287	761 67 72 66 82 231 16 14 112 35	738 58 67 65 82 229 15 10 112 35	727 56 67 65 82 229 14 7 109 33	11 2	23 9 5 1 2 1 4	17 7 2 1	1			187 29 23 33 19 7 5 3 22	17000 17000 27000 17000	5.5 6.3 6.2 5.6 4.8 4.6 4.7	569 38 49 33 63 222 11 11 89	74 137 69 89 66 70 56 70	3.8 4.5 4.6 4.7 4.0 3.2 4.3 4.3 3.8 3.9	123 49 28 29 12 3	79 10 9 8 10 24
12	137 64	47 19	46 19	46 19	***	•••		• • •	•••	• • • •	22 5	13000	5•2 5•2	24 14	74 68	3.6 4.6	•••	5 3
376 1 2 3 4 5 6 8	*5609 71 65 **92 68 *153 154 178 *201 88	1657 30 26 24 19 44 47 46 52	1459 30 26 21 19 44 47 44 52 30	1450 30 26 21 18 44 47 47 44 52	1	163	162	1	0 0	35	1223 14 16 10 13 32 35 34 36 21	15500 16000 16000 17000 19000 16500 16000 16000 16500	6.24 5.49 5.55 6.4 6.4 6.6	407 12 10 14 6 10 11 11 15 8	88 72 138 83 84 96 102 82 91	3.5 3.3 3.4 3.4 2.7 3.6 3.5 3.5	1172 8 10 14 13 30 35 28 31 18	123 1 3 1 1 1 6 8
10 11 12 14 15 16 18	95 106 95 79 117 140 143 47 244 62	26 33 31 27 36 46 45 11 73	26 33 25 26 30 39 43 11 73	26 33 25 26 30 37 43 11 70	2	6 1 6 7 2	6 1 6 7 2				17 22 19 18 25 27 32 11 59	18500 15500 19500 20000 16000 16500 16500 15000 15000	6.2 6.2 5.7 5.8 6.0 5.7 6.2 6.7 6.4 7.3	8 11 10 7 11 17 12 •••	107 74 89 80 91 88 88	4.9 3.5 3.8 4.0 3.9 3.5 3.5 3.5	17 20 20 17 19 35 31 10 49	2 . 5 2 2 4 3 1 3 2
38 39 40 41 42 43 45 46	60 93 102 96 134 60 214 *151 106	19 28 27 31 39 20 51 40 27	5 24 19 27 23 8 44 37 27	5 24 19 25 23 8 44 37 27 29	2	11 35 4 15 6 3	11 3 5 4 15 6 3	•••		3 1 3  1 6 1	14 22 25 27 27 10 45 37 24 29	14000 15500 16500 17000 13000 13500 13000 13000 13500	6.3 6.3 6.1 6.0 5.4 6.5 6.3 6.1	3 6 2 3 11 10 5 3	85 77 70 92	5.2  3.4 4.1 4.2	10 19 20 23 26 10 39 23 18 21	2 2 3 1 5 2 6 1 4 2
48 49 50 51 52 55 56 57	144 112 121 41 97 46 41 123 36	33 33 27 11 30 14 12 35 12	31 31 27 11 20 7 12 31 8	31 31 27 11 19 7 12 31 8	1	2 2 8 7	2 2 8 7 3 3 3		•••	2	28 27 24 9 25 12 11 31 11 43	14000 13500 14000 13000 14000 13000 17000 17000 12000 14500	6.3 6.4 6.1 9.4 7.9 5.7 5.5 5.5	56 52 42 14 17	71 108	3.6	27 29 20 11 17 10 8 29	6 1 4 2 1 2
59 60 61 62 63 64 65	*191 195 206 147 188 202 111	47 60 68 52 66 41 38	39 46 58 39 46 54 33	39 46 58 39 46 54 33		6 13 8 5 10 7	6 12  8 5 10 7	1	•••	2 1 2 1 1 2 1 1	39 46 45 32 41 41 22 23	15000 15500 16000 15000 17000 13500 14000	5.7 5.8 5.6 5.9 6.0 4.9 4.9	8 13 14 16 11 25 19 14	74 90 86 97 103 86 84 87	3.5 3.1 3.4 3.6 3.6 3.3 3.2 3.4	34 43 49 40 51 53 37 30	8 2 5 4 4 9
377 1 2 3 4 5 6 7 8 9	*2366 259 211 206 *378 244 213 *249 194 266	701 90 75 65 99 66 65 68 48 88	675 89 71 64 97 65 64 62 45 83	655 88 71 57 97 56 64 60 44 83	20 1 7 9 2 1	25 1 4 ••• 2 1 1 6 3 5	20 1 3 1 1 4 3 5	5		1	216 21 28 18 21 21 30 24 17 23	16000 13000 15500 17500 18500 13500 17000 15500 20000 14000	6.0 5.7 6.3 5.5 6.0 5.5 6.0 5.9 5.3	477 68 44 46 78 45 35 44 31 63	79 69 79 92 78 69 83 95 91 72	4.1 4.0 4.0 4.4 4.3 4.5 4.5 4.5 4.5	584 869 564 561 584 61 32	97 11 7 10 15 5 9 8 10
379 1 2	*3226 253 **278	958 74 68	733 72 65	663 58 51	70 14 14	122 2 3	104 2 1	17	1	103	285 23 21	14000 14000 15000	5.8 6.0 5.7	654 49 46	77 74 86	4.0 4.4 4.5	758 63 59	140 11 13

## Table 2.—CHARACTERISTICS OF HOUSING UNITS, BY BLOCKS: 1960—Con.

				All housin	g units	by condit	ion and p	lumbing	**		<del></del>		Осец	pied hou	sing units			
ĺ				Sound			Deterio	orating			. Ow	ner occupi	ed	Ren	ter occup	ied		1.01
Blocks within census tracts	Total popu- lation	Total	Total	With all plumbing facilities	Lack- ing some or all facil- ities	Total	With all plumbing facilities	Lack some facili With flush toilet	or all	Dilap- idated	Total	Average value (dollars)	Average number of rooms	Total	Average con- tract rent (dollars)	Average number of rooms	Occu- pied by non- white	I.0  or more per- sons per room
3 4 6 7 8 10 11	*337 279 259 182 230 232 254 **70 243 *331	74 81 87 57 75 80 77 16 86 94	14 20 26 51 69 70 71 16 82 91	14 20 26 48 68 67 67 14 73 80	3 13 42 9 11	21 15 50 4 65 6 43	21 15 37 45 55 6 • 42 2	12		39 46 11 2	19 22 12 12 22 17 28 9 28 35	13000 11000 14000 11000 11500 16500	8852686099 6555555655 5	54 58 70 462 50 49 7 556 49	88 75 76 77 71 74 78 66 68 76	4.7 4.1 3.9 3.6 4.1 3.6 4.0 4.3 3.5 4.3	72 75 76 30 69 50 44 5 70 71	17 13 11 11 6 12 9
381 3 4 5 6 7 8 9 10	*3173 *112 *116 154 *167 **148 *283 122 177	982 31 29 45 55 45 45 40 40 51	833 27 29 33 46 5 10 25 40	817 27 26 32 45 5 10 25 40 44	16 3 1 1	112 4  6 16 64 7	105 2  9 6 13 64 7	7 2		37 2 3 24 6	282 11 17 15 15 13 26 15 20	13500 15000 16000 17000 13000 12500 12000 12500	6.0 7.2 6.8 7.1 5.7 6.0 5.9 5.8	685 18 12 29 37 31 52 15 19	87 89 94 72 81 79 70 73 85	4.4 4.3 4.4 3.8 3.8 3.6 3.8	803 28 20 41 44 40 64 25 31	91 3 3 6 9 17
12 13 14 15	322 *320 267 29 862	94 89 78 10 304	94 88 78 10 304	90 84 77 10 302	4 4 1	1	1		•••	***	46 40 32 5	14000 12500 13000 14000	6.0 5.8 6.1 5.6 5.5	48 48 45 5 294	78 72 84 62 99	4.3 4.0 4.5 5.0 4.7	65 54 58 5 296	9 12 5 •••
383 4 7 12	10 4 4 2	5 1 3	5	2	3	•••		• • • •	•••	•••	2			3	***	***	***	:::
384 2 3 4 5 6 7	*1953 54 48 55 94 82 124 104 **60	573 19 18 16 29 28 28 28 17	558 19 18 16 29 28 25 26 16 39	558 19 18 16 29 28 25 26 16	***	14  3 2 1	2				458 17 15 15 26 21 26 25 16	16000 15500 16500 15000 13500 11500 14000 14500 14500	5.9 5.9 6.5 6.0 6.4 5.9	99	98 104 78	3.8  3.8  3.3	323 5 4 5 6 17 27 10	33
10 12 13 14 16 17 20 21	161 175 139 151 101 56 11 61 73	44 48 46 42 29 16 3 17 21	43 46 45 42 29 16 17 21	43 46 45 42 29 16  17 21		1 2 1			•••		37 38 34 32 27 16 ••• 12 14	15000 14500 14000 15500 16000 16500 25000 22000 21000	6.4 5.9 6.0 5.7 5.8  5.6 6.1 6.3	5 10 12 10 2  5 7	115 91  116	4.6 3.8 4.3 3.5  4.0 3.9 3.6	21 30 28 28 11  17 20 21	
23 24 25 26 28	61 96 **10 8 14	20 36  1 4	19 35 	19 35	•••	1	1	•••	•••	1	15	18500 20000	5.7	5 15		3.8	16 30	***
1, 2, 3, 5, 6, 7, 8,	*2729 41 164 94 88 31 41 100 47	50 30 24 10 11 34	11 33 13	33 13	2	36 1 1 1 1	1			5	579 8 37 26 21 8 9 26 12	15000	5.6 6.6 5.4 6.7	2	99 80	3.8 3.8  3.7  3.7	576 6 39 21 14 4 5 23 10 21	77
10 11 12 13 14 16 17 18	99 31 93 118 143 58 82 142 163	9 27 42 35 18 21 37 44	8 27 28 35 16 21 36 44	8 27 28 35 16 21 36 43	1	12	12		•••	1	12 7 17 23 31	12500 13500 18000 14500 15000 17000 19000 16500 20000	5.5 6.7 5.9 5.4 6.2	10 10 18 4 6 6 7	58 81 89 93 104	4.3 3.6 3.2 4.7 3.5 3.9 4.0 3.2		
20 21 22 23 24 25	167 54 121 *156 61 74	16 34 43 16	16 34 43	16 34 43 13		2	2		•••	1	32 11 26 30	16500 18500 16500 15500 17000	5.9 6.5 5.9 6.3 5.8	10 4 7 13 3	82 93 85	3.3 4.3 3.7	37 13 27 34 11 24	

## Table 2.—CHARACTERISTICS OF HOUSING UNITS, BY BLOCKS: 1960—Con.

				All housir	ng units	by condit	ion and p	lumbing					Осси	pied hou	sing units			
				Sound			Deterio	orating			Ow	ner occupi	ed	Ren	ter occup	ied		1.01
Blocks within census tracts	Total popu- lation	Total	Total	With all plumb- ing facil- ities	Lack- ing some or all facil- ities	Total	With all plumb- ing facil- ities	Lack some facil With flush toilet	or all	Dilap- idated	Total	Average value (dollars)	Average number of rooms	Total	Average con- tract rent (dollars)	Average number of rooms	Occu- pied by non- white	or more per- sons per room
26 27	130 258	39 74	37 72	37 72	•••	1 2	1 2	•••	•••	1	32 54	16500 16500	6•4 5•8	7 20	89 80	4•0 3•5	26 67	1 10
398 2 3 4 5 6 7	*1501 59 77 127 145 *97 80 150 73	418 15 17 30 33 26 21 42 20	360 15 16 29 28 23 20 38 17	355 15 16 28 28 22 20 38 17	1	57 1 1 5 3 1 4 3	56 1 1 5 3 1 4 3	1			294 11 15 26 30 19 20 34 15	18000 19000 18000 19000 18500 20000 18500 17500 19500	6.7 7.9 7.1 7.2 7.5 7.5 6.7 6.2 6.4	114 4 2 3 3 6 1 7 5	123 96 85	3.9 5.5 4.7 3.0	313 11 15 25 28 21 20 34 15	28 1 2 3 2 2 1
10 11 12 13 14 15 16 17	**57 54 136 56 73 63 68 82 55	11 14 34 20 25 21 21 30	10 8 33 15 20 20 19 18 12	10 8 33 15 20 18 19 18	2	161 451 227	16145 14512 117			1	9 10 23 8 14 12 14 11 9	16000 19000 18000 18000 16000 17000 16500	7.3 6.9 7.3 6.1 5.6 5.6 4.7	1 4 11 10 8 9 7 19	95 110 85 106 95 71	3.8 3.4 4.1 3.1 4.3 3.9	8 12 29, 13 12 18 15 13	2 2 2 4
399 2 3 4 5 6	1302 87 110 125 252 293 299 136	412 23 38 48 70 95 96 42	405 22 34 48 69 94 96 42	397 22 34 47 67 94 91	2	1 3	1 3		•••	3  1 	227 18 27 12 39 50 56 25	13000 11000 11500 14500 15000 14000 12000	5.8 6.0 6.0 5.3 5.4 5.2	177 5 9 35 31 43 38 16	105 77 58 74 66	4.1 5.4 4.1 3.3 4.2 4.3 4.3 4.1		40 3 2 6 11 7 10
400 2 3 5 6 7	*1289 77 162 148 36 37 108 *88 55	366 20 41 39 11 12 26 26 20 4	20 41 36 11 12 26 26 16	337 19 41 35 11 12 26 26 16	1	3	3	•••		1	262 15 34 30 9 7 21 21	17500 17000 14500 14500 14000 17000 18000 16000	6.5 6.4 6.4 7.4 5.9 7.6	98 37 72 55 54 11	94 97 116 84	3.8 4.0 3.7 5.6 3.4	14 32 30 8 9 20	2 1
10 13 14 15 16 17 18 19 22	60 35 123 48 54 23 62 39 62 55	15 8 33 21 20 5 14 18 19	33 21 20 5 14 3	15 8 33 21 20 5 14 3 16	2	15	15				10 8 31 14 15 5 12	21000	7.6 7.1 6.3 5.3 5.2 8.3	18	88 87 88 87 87 88 87 87 88	3.5	28 13 12 1 12	1 2
401 2 3 4 5 6 7 8	3370 107 100 353 655 177 124 566 271 382	1069 30 34 106 224 63 44 167 87 123	34 101 222 58 43 162 87	43 162 87	2	19 6 5 2 5 1			0 0 0	6	19 16 53 55 30 14	14500 14500 14500	5.6 5.6 5.6 4.6 5.2 5.2 5.4 5.5	169 169 26 120	83 64 65 68 68 70 68 70 68 70 87 88 70 88	4 + 4 + 4 + 6 + 4 + 2 4 + 2 3 + 7 + 1 3 + 8 3 + 9 4 + 4	20 25 25	3 13 26 1 6 25
10	384 251	103 88			1 2			:::	:::		42 44							
402 2 3 5 6 7 8 9	*1435 94 25 91 13 89 96 **101 77	416 24 10 25 6 23 25 23 22 20	24 10 25 6 23 25 23 25	24 10 25 6 23 25 23 22	•••	•••					22 24 21 20 20	18500 17500 18500 17500 17500 21000 21000	6.7 5.7 6.3 6.3 6.8 6.2 6.7 6.9		5 104	4.2	20	
11 12 13 14 15 16 17	53 63 70 *90 89 102 113 125 73	12 19 24 22 29 36 37 35	18 24 22 27 27 34 36 34	18 24 22 27 34 36	***	2 2 1 1	2 2	• • •	• • •		18 18 23 18 23 26	19000 17500 17500 19500 16500 15500	5 · 6 · 6 · 6 · 6 · 6 · 6 · 6 · 6 · 6 ·		1 • • 6 18: 1 • • 19: 1 9: 5 14:	2 3.2 3 4.4 3 3.7 9 3.7	18 2 19 2 20 0 2: 7 14 9 30 4 21	2 1 3 2 4 4 3 3

## Table 2.—CHARACTERISTICS OF HOUSING UNITS, BY BLOCKS: 1960—Con.

				All housin	ng units	b <b>y co</b> ndit	ion and p	umbing					Оссі	ipied hou	sing units			
				Sound			Deterio	orating			Ow	ner occupi	ed	Ren	ter occup	ied		1.01
Blocks within census tracts	Total popu- lation	Total	Total	With all plumb- ing	Lack- ing some or all	Total	With all plumb- ing	Lack some facil	or all	Dilap- idated	Total	Average value (dollars)	Aver- age num- ber	Total	Average con- tract rent	Aver- age num- ber	Occu- pied by	or more per- sons
				facil- ities	facil- ities		facil- ities	flush toilet	flush toilet			(dollars)	of rooms		(dollars)	of rooms	white	room
403 2 3 4 5 6 7	*2806 132 *194 233 424 397 354 332 137	907 41 76 127 131 120 94 45	871 40 60 75 122 126 119 88 42 137	849 40 57 75 121 121 107 88 42	22 3 1 5 12	35 1 1 5 5 1 6 3 8	34 1 1 5 5 1 6	1			345 15 27 22 51 57 44 42 27	13000 13000 15000 14500 11000 11500 12500 16000	5.4 5.8 5.4 5.6 5.4 5.7 5.7	543 26 33 51 74 72 71 52 17	66 70 62 66 69 85 64 62 59	3.9 4.2 3.7 3.8 4.3 3.9 4.0 4.2 3.7 3.5	31 12 5 1 7 1 3	88 3 4 10 12 12 7 7
10	208	67	62	62	•••	4	4		•••	1	26	11500	5.0	38	62	3.8	•••	13
404 2 3 4 5 6 7 8	3917 38 170 198 188 273 361 358 300 33	1113 18 42 56 57 83 111 108 84	1108 18 41 54 57 83 111 108 84	1101 18 41 54 57 83 107 108 84	7	1	1			1	684 ••• 53 55 55 29 4 26 8	16500 17500 14000 13500 16000 15500 17000	6.2 6.7 5.7 5.5 5.3	408 17 9 3 2 50 101 102 58	106 106 118  100 102 109 113	3.5 3.3 4.7  3.3 3.4 3.5 3.7	623 22 28 24 17 15 41 62 6	154 5 2 3 16 32 39
11 12 13 14 15 17 18 19 20	98 62 33 154 240 134 87 66 91	29 20 9 40 75 30 22 15 18 49	29 20 9 39 74 30 22 15 18	27 20 9 39 74 30 22 15 18 49	2	1 1	1		0 0		23 16 5 36 67 29 18 13 15	17000 17000 18500 16500 18500 17000 19500 18000	7.5 5.9 6.2 7.0 6.2 6.1 6.6 5.8 8.1	5 4 3 6 1 4 2 3 7	93 83 	3.5	22 14 2 29 56 22 15 10 14 35	2 2 2 2 2 2 2 2 2 2 2 2 2 2 2 2 2 2 2 2
21 23 24 25 26 27 28 29	125 33 144 140 134 99 25 40 65	28 8 35 47 38 30 9 13 17	28 8 35 47 38 30 9 13 17	28 8 35 47 38 30 9 12 17	1						25 8 34 43 37 29 2 8 10	15000 16500 17000 17000 19500 18500 19000 18500	7.2 6.6 6.5 5.7 6.4 6.2  5.6 6.3	3 1 3 1 7 5 6	63 97 81	3.3 3.0 3.7	20 533 40 35 23 5 8 12 4	
31	25	7	7	7	•••	•••		•••	•••	•••	7	19500	7.1		•••	•••	4	••
405 2 3 5 6 8 9	1702 471 576 108 58 21 22 231 215	552 156 174 35 17 10 8 90 62	528 155 169 35 17 9 8 84 51	514 145 167 35 17 9 64 51	14 10 2	22 5 1  1	18	2	0 0 0 0 0 0 0 0 0 0 0 0 0 0 0 0 0 0	1	128 30 51 5 3 1 16 21	14500	5.2 5.3 5.1 5.4  4.8 5.4	420 126 120 30 14 8 77 74	63 62 68 62 70 48 48 59	3.8 3.8 4.1 3.5 4.9 3.6 3.1 3.3 4.3	30 14 12 2 1 1 1	3
407 2 3 4 5 6 7	*4315 *390 288 320 137 664 570 90 115	1383 106 90 95 39 189 163 31 39	39 187 163 25 33	1312 82 86 93 37 183 158 24 32	42 18 2 1 2 4 5 1	29 6 2 1	2	13	•••		378 34 32 41 19 61 78 15	14500 11000 11500 16000 12500	5.6 5.7 6.1 5.8 5.6 6.4 5.6 6.6 5.9	981 71 52 53 20 125 84 21 23	70 75 60 61	4.0 3.8 4.6 4.9 4.8 4.9 5.0 3.3 3.3	188 76 40 35 3 30 2	15 2
10 12 13 14 15	431 72 133 769 220 25 76	169 29 46 266 77 9	25 46 266 77 8	266 77	***	1	1	3			16 13 8 26 18 1		3.9 4.4 5.0 4.4 5.3	153 16 38 233 56 8 25	69 57 62 59 70	3.1 3.5 3.5		1 4
409 2 3 4 5 7 10 11		138 106 132 135 34 6 108 81	137 100 130 129 24 5 103 81 40	133 93 130 127 21 5 103 81 40	2 3	47 1 6 2 6 10 	6 2 6 6 6 5	6 1		1	249 33 28 58 29 13 4 33 24 17	15500 17000 19500 14500 14500 14500 19500 13500	5.4 5.8 5.6 5.7 6.0 4.8 5.6 5.4	551 103 76 72 104 17 2 71 48 23	66 83 78 61 65 67 64 56	3.4 4.4 3.5 3.6 3.5 3.7	127 55 42 16 4 	1

# Table 2.—CHARACTERISTICS OF HOUSING UNITS, BY BLOCKS: 1960—Con.

			,	All housi	ng units	by condi	tion and p	lumbing					Осс	upied hou	sing units	<del></del>		
Blocks	T.,		ļ	Sound			Deteri	orating			Ov	vner occupi	ed	Ret	iter occup	ied		1.01
within census tracts	Total popu- lation	Total	Total	With all plumb- ing facil- ities	Lack- ing some or all facil- ities	Total	With all plumb- ing facil- ities	some	king or all ities No flush toilet	Dilap- idated	Total	Average value (dollars)	Average number of rooms	Total	Average con- tract rent (dollars)	Average number of rooms	Occu- pied ' by non- white	1.01 or more per- sons per room
410 3 4 5 6 7 8	988 136 43 360 163 120 57 19	323 60 11 106 55 38 18 4	214 60 6 72 32 22 22 14	203 60 60 72 21 22 6	11	105 5 30 23 16 12	88  5 26 13 15 12	17  4 10 1	000	4	145 31 10 57 11 19 4	13000 19500 10000 12500 7500 12000	5.8 5.7 6.3 6.1 5.4 4.8	154 15 1 45 43 18 12	73 109 82 65 60 81	3.7 3.3 4.2 2.9 4.3 3.9	162 46 50 44 6 8	41 32 15 11 3 3
411 3 4 5 6 7 8 9	2138 125 130 241 108 149 372 309 257 134	638 35 31 66 32 51 102 101 80 49	609 31 29 66 32 51 94 98 72 47	601 30 29 66 32 49 94 93 72	2 5	28 4 2  8 3 7 2	28 4 2  8 3 7 2			1	343 21 24 36 18 27 41 54 51	13500 13500 13000 14000 14000 14000 13500 13000 11500	5.3 5.5 6.1 5.8 5.6 5.0 5.3 4.7 5.4	276 14 6 28 14 21 56 28 28	82 69 71 96 89 70 104 74 73	4.3 4.9 4.9 5.4 4.6 3.8 4.1 4.0	1	62 5 3 7 8 12 7 7
11 12 13	102 166 45	28 50 13	26 50 13	26 50 13	:::	2	2	•••	•••	:::	15 21 8	***	5.6 5.1 4.9	13 28 5	71 75 85	4.9 4.4 6.0	.1	2 6 2
413 3 4 5 6 7 8 9 10	2245 137 243 202 152 142 212 27 127 470	717 40 78 72 43 47 66 9 43	705 40 76 72 43 47 64 8 42 153	678 34 72 71 41 47 64 7 41 146	27 6 4 1 2	11 2  2 1	2 2 1 1 1	2		1	283 18 36 32 19 6 31 3 15	14500 16500 14500 15000 16000	5.1 5.2 4.9 5.3 5.5 4.7 5.1	418 20 41 38 23 40 34 6 28	64 69 60 67 59 74 58 60	3.7 3.80 3.50 4.35 4.35 4.35 4.35 4.35	13	108 6 9 7 9 11 8 2 5
12 14 15 16	103 135 241 54	35 36 78 16	34 35 75 16	33 35 71 16	4	1 3	1	2	•••	1	15 19 42 8	12000 10500	5.1 5.4 5.0 5.4	20 17 34 7	64 63 79 73	3.9 3.8 4.0 3.9	2 11	3 7 11 2
414 2 4 5 6 7 8 9	*2826 *315 *199 **51 *101 *117 128 97 101 23	766 84 52 11 24 25 34 28 31	664 78 51 10 15 15 25 22 14	654 76 51 10 15 15 25 21	10 2	84 5 1 1 6 9 5 12	73 5 1 1 4 8 6 5 12	10	1	18 1 3 1	541 44 46 8 13 17 26 14 11	14500 14000 14000 10500 12000 13500 14000 15500 11500	5.4 5.4 7.0 7.6 7.4 6.1 5.5	219 40 6 2 11 8 8 14 20	76 75 59 85 66 65 84	4.1 3.8 3.7 3.7 4.8 3.9 4.4	746 84 52 103 24 34 28 28	82 11 6 5 3 4 4 3
11 12 13 14 15 16 18 19 20	34 *252 151 *137 *182 29 *180 101 134 **104	11 67 37 31 42 7 41 36 46 21	8 66 33 24 37 4 38 34 34	8 63 30 24 37 4 38 34 34	3 3	3 1 4 7 5 3 3 2 5 3	3 1 4 7 3 3 1 2 4 5	2	1	*** *** *** 7	7 44 26 20 31 6 39 26 28	14000 17000 14500 15500 15500 15500 16000 13000 14500 15500	6.3 6.8 6.7 6.7 6.4 6.8 6.5 6.0 7.3	3 22 10 11 11 1 2 10 16 10	81 73 62 87  94 77 87	3.6 5.1 4.2 4.6  4.4 3.2 4.6	10 66 36 31 41 6 38 34 44 21	5 6 8 5 1 1 1 4 2
22	174 216	65 67	65 67	65 67	•	•••		:::	• • • •	:::	55 64	14000 6500	4.3 4.2	10 3	101	4.4	64 66	2 11
415 4 6 7 8 9 10	*1908 296 254 40 332 338 80 298 *270	574 92 74 8 103 102 23 91 81	549 87 68 4 97 99 22 91 81	538 86 67 4 97 97 22 88 77	11 1 1 1 1 1 1 1 1 1 1 1 1 1 1 1 1 1 1 1	23 4 5 4 6 3 1	23 4 5 4 6 3	0 0 0 0 0 0 0 0 0 0 0 0 0 0 0 0 0 0 0		2 1 1	212 39 26 1 36 47 13 31	12500 14500 10500 10500 11500 14000 15000	5.3 5.2 5.7 5.5 5.2 4.9 5.4	351 52 48 7 66 54 9 55 60	62 63 58 69 61 67 59 58	3.9 4.2 3.8 5.4 4.0 4.0 3.8 3.7 3.3	4 · · · · · · · · · · · · · · · · · · ·	85 11 11 2 9 11 3 21
420	*804 160 45 159 70 91 *112 167	269 69 15 49 17 28 27 64	261 69 15 49 17 25 23 63	247 69 15 49 17 25 21	14	5	5  3 1		* * * * * * * * * * * * * * * * * * *	3	196 40 12 39 16 25 18 46	19000 17000 17000 19000 25000 21000 23000 16000	6.5 6.1 5.6 6.5 6.4 8.2 8.1	40 2 2 10 1 3 7	91 92 104 77	3.3 2.8  4.0	209 42 14 47 17 27 23	10 2 3 1 2 1 1
422 1 2 3	876 118 115 108	259 38 40 29	246 37 39 28	239 37 36 27	7	13 1 1	12	1	• • • •	***	221 29 28 26	21000 18000 17500 16500	7.2 6.0 6.2 7.2	36 9 12 3	99 92 76	3.5 2.9 3.3	241 37 37 28	6 2

# Table 2.—CHARACTERISTICS OF HOUSING UNITS, BY BLOCKS: 1960—Con.

Bright   Property		į		T		ng units	by condi							Occi	upied hou	sing units		· · · · · ·	
wishing within the property of	DI. I			ļ	Sound			Deteri	orating			Ov	vner occupi	ed	Rer	iter occup	ied		Π
### 150   Facility   F	within census	popu-	Total	Total	all plumb-	ing some	Total	all plumb-	some facil	or all ities		Total	Average value	age num-	Total	con-	age num-	pied by	m
1					facil-	facil-		facil-	flush	flush				of		rent	of		10
### 15	5	74 64	20 23	19 23	19	•••	1	1	• • •	•••	• • • •	19	23000	7.5	1		• • • •	19	
11. 28			23 23	21	21							22	24000	7.9	1	• • •	• • • •	22	
12. 66	9	69	20		19	•••	1	1	1	•••	• • •	20			• • • •			19	
1																			
1.53		72	18	17	17	•••	1	1	•••	• • • •	•••	17	16000	6.6	1	•••	•••	17	
1	3	153	40	39	38							36					Į.		ļ
5		104														• • •	•••	23	ļ
12   25   26   26   27   27   28   28   28   28   28   28	6	50	16	16	16,	•••		• • •				13	24000	7.8	2			13	
10 44 11 20 19 9 19 10	8	12	3	••••	• • • •	• • • •		••••	•••	••••	•••	•••	•••	•••		•••	•••	•••	
1 #4877										•••		9	31000	9.3	1	•••		, ,	
11 301 95 88 96 2 7 7 7 7 38 11500 4-9 45 6 4 1.0 3.2 3.3 3.4 3.4 3.5 3.4 3	6																	4	
135   40   34   34   54   5   5   5   14   15   15   15	7••••								9	•••				5•1	362				
108   39			40				7	7											l
Second   S		108	39	31	29	2	4	3			4							i	l
6 294 84 69 69 15 11 44 28 5.2 34 59 6.0 1.1 8 6 2 1 33 9500 5.3 40 62 44.2 1 1 1 1 1 1 1 1 1 1 1 1 1 1 1 1 1 1 1			53 80										• • • •		33	61			
5	6,	294	84	69	69		15						1						
10. 145 42 42 42	8							6	2	<b>}</b>	1 1	33	9500	5.3	40	62	4.2	1	ļ
12	10	145	42	42	42		•••	••••									4.2		ĺ
1																			
2 46 16 16 16 16	1	• • •					- 4			1									
4. **66			16		. 16	•••													
5 **94								1 1											
77. 80 22 20 26	5		23	23	23		-												l
9						l 1			•••		••••	21	16000	6.3	5			23	
9			35												1				
11 *159	9	1 1	25	25	25	•••	•••	•••	•••	•••	•••	20	17500	7•2	5	121	3.8	23	
15 46	11	*159	47	45	44	1	2	2											
3         **#488         9         9         9          1         1          8         14000         6.9         1          9           9           9           9            9   <	15	46	14	12	9		2	2	•••	***	• • • [	8	19500	6.4	6	86	3.5	12	
4         106         28         27          1         1           23         13000         6.5         5         90         5.8         27           6         134         34         34   <		**48	9	9															
6 134 34 34 34 34 34										•••		23	13000	6.5	5			27	l
8 69 20 19 19 1 1 19 13500 6.1 4 21 8 19 13500 6.2 3 18 11 19 13500 6.2 3 18 12 18 18 18 18 18 18 18 18 18 18 18 18 18	6	134	34	34															
9 231 56 55 55 1 1 1 49 15500 6.3 7 90 5.1 55 11 23 8 8 8 8 13500 6.2 3 8 13500 6.2 3 8 13500 6.5 1								1				19							1
10	9	231																	İ
14 95 32 31 31 1 1 1 8 13000 6.5 1 8 15 32 16 55 15 15 15					. 36	•••	•••		• • •		•••	32	13500	6.2	3	***	•••	33	
15   144   49   49   49   49   49   49   4											l		13000	6.4				8	
16       55       15       15       15       15       15       1.5 </td <td></td> <td></td> <td></td> <td></td> <td></td> <td></td> <td></td> <td></td> <td></td> <td></td> <td></td> <td>31</td> <td>15000</td> <td>6.5</td> <td>1</td> <td>•••</td> <td></td> <td>32</td> <td></td>												31	15000	6.5	1	•••		32	
1 200 61 59 56 3 7 3 4 22 21 10000 44.8 39 58 44.0 5 3 198 61 48 48 11 11 2 33 10000 5.1 34 56 3.9 4.1 10 51 18 16 15 1 2 2 2 8 4.1 10 59 4.1 11 10 59 4.1 13 13 1 1 1 1 10 159 4.1 151 18 18 18 3 3 3 11 10 10 159 4.1 16 11 22 2 10 15000 44.5 15 67 4.3 11 11 2 11 12 16 11 2 16 11 2 17 18 17 18			15	15	15	•••	•••		• • •	•••	•••	13	15500	6.4	1	•••		14	
2 215 60 53 55 7 3 4 2 21 10000 5.1 34 56 3.9 4.1 10 2 33 10000 4.8 28 61 4.1 10 33 9 9 9 9 9 1 2 2 8 4.1 10 59 4.1 10 8 63 4.3 11 1 11	7																		
4     51     16     15     1     2     2      8      4.1     10     59     4.1        10     33     9	2	215	60	53	53	•••	7	3										ı	
10 33 9 9 9 9 3 3 3 3 1 1 1 1 15 65 4.1 1.0 65 4.1 1.0 65 4.1 1.0 65 4.1 1.0 65 4.1 1.0 65 4.1 1.0 65 4.1 1.0 65 4.1 1.0 1.0 1.0 1.0 1.0 1.0 1.0 1.0 1.0 1	4											33	10000	4.8	28	61	4.1		
14 95 32 31 31 1 1 1 1 1 1 1 65 41 1 1 1 1 1 1 1 1 1 1 1 1 1 1 1 1 1 1	10		9	9	9	•••													
15 227 60 47 44 3 13 13 16 44.5 15 67 4.3 17 18 17 18 18 18 18 18 18 18 18 18 18 18 18 18 18	14	95							• • •			10	15000	4.7	11	65	4 • 1	• • •	
17 3 1		227	60	47	44	3	13	13	• • •	• • •		22		5.0	37	62	4.5		
22   184   194   13   13   10   1   1   1   10   10	19	12	. 4	• • • •	•••				•••	•••			•••		•	• • • •		•••	
22   156   42   42   42           27   1450   5.1   15   71   4.3	22	156			13	***	1	1 1	***	•••	•••	6		5.8	8	126	3.5	•••	

# Table 2.—CHARACTERISTICS OF HOUSING UNITS, BY BLOCKS: 1960—Con.

	T			All housi	ng units	by condit	ion and p	lumbing			<del></del>		Оссі	upied hou	sing units			ta-in-
				Sound			Deteri	orating			Ow	ner occupi		r <del></del>	iter occup	ied		
Blocks within census tracts	Total popu- lation	Total	Total	With all plumb- ing facil-	Lack- ing some or all facil-	Total	With all plumb- ing facil-	some facil With	king or all ities No	Dilap- idated	Total	Average value (dollars)	Aver- age num- ber of	Total	Average con- tract rent	Aver- age num- ber of	Occupied by non-white	1.01 or more per- sons per
				ities	ities		ities	flush toilet	flush toilet				rooms		(dollars)	rooms		room
23 24 25 26	253 100 92 112	60 29 25 30	60 27 25 30	60 27 25 30	***	2	2	• • • •	•••	•••	40 16 15 27	18000 13500 18000 19500	5.3 4.8 5.4 5.4	20 13 10 3	78 63 88	4.2 3.6 4.2	6	8 5 2 1
439 2 3 5 6 7 8	2372 214 227 426 411 37 140 80 16	726 75 67 130 120 10 46 23 7	683 72 65 128 118 7 45 23 6	643 66 65 120 108 7 40 21	40 6 8 10 5 2	32 3 3 1	29 3 2 1	1		11	249 28 29 47 41 18 9 2	12000 13500 11500 16000	4.8 5.1 4.7 4.7 4.5 4.7 4.7	461 47 37 80 78 9 27 13 4	60 65 62 57 52 62 59 73	3.9 3.6 4.0 3.8 3.7 3.7 3.8 4.4	45 7 11 2 2 2	119 7 10 29 25 3 4 3
10 11 12 13 14 15	21 62 259 90 53 241 86	7 15 75 25 14 81 29	7 14 66 23 14 66 27	64 64 23 14 60 27	2	1 9 2 10 2	1 8 2 9	1	  	5	4 5 26 6 1 21 10	* * * * * * * * * * * * * * * * * * *	6.0 5.5 5.3 4.6 4.7	2 10 48 19 13 55	64 56 67 64 67	4.0 4.1 4.2 5.9	2 2  12 3	3 13 4 4 8
2 3 4 5 6 7 8 9	*3934 45 *180 112 **86 81 **120 164 *160 *214	1092 12 51 32 17 23 33 53 54 47	904 12 51 32 4 23 32 44 25 8	894 12 51 32 4 23 31 44 25 8	10	166 13 13 9 9	159 13 13 9 9	7		22	575 10 46 26 7 12 21 25 17	12000 11500 11500 11500 11500 12000 13000 12500 10000 11500	5.8 5.5 5.7 5.5 5.7 6.5 5.4 6.1 6.1	496 2 5 6 9 11 26 16 33	86 103 77 102 79 68 69	4.5 3.4 4.5 4.5 4.7 4.7 4.8 5.4	959 11 46 26 16 21 28 31 17	133 2 3 2 4 2 2 5 11
11 12 13 14 15 16 17 18 20	67 80 **53 48 *117 60 **65 133 **198 *139	20 17 13 11 25 15 15 29 40 37	8 10 13 11 19 15 15 20	8 10 11 11 19 15 13 14 19 33	2 2 2 1 1	11 5  5  13 16	9 5  4  13 16 2	1	* * * * * * * * * * * * * * * * * * *	1	10 8 7 13 14 12 11 23 25	13000 11500 12500 11500 8500 11500 12000 13500 12500	5.2 6.0 6.0 7.6 5.7 6.5 6.5 6.5	9 6 5 4 12 1 3 18 17 10	62 95 91 98 98 90 64	4.8 5.3 4.2 5.3 4.9 3.9 4.7	11 14 11 23 10 12 27 38	3 7 2  5  7 6 4
21 22 23 25 26 28 29 31	*213 118 259 231 141 293 301 121 7 128	53 26 89 69 509 96 46 28	33 17 76 64 50 93 94 46	33 17 76 64 49 93 94 46	1	18 4 11 4  3 1	18 4 11 4	2 1		2521	34 11 35 51 16 30 42 16	12500 12500 9500 10500 	6.6 6.5 4.6 5.1 4.7 5.1 4.7 5.6	19 15 50 18 34 67 53 29	87 82 69 82 86 94 79 97	4.55 4.55 4.55 4.54 4.4 4.4 4.1	525 762 445 945 945 38	6 4 8 6 4 7 13 1
442 3 5 6 7 8 9 10	*1425 14 14 97 55 15 142 *125 155	436 4 5 25 11 39 29 56	368 3 20 10 38 29 55 48	368 3 20 10 38 29 55 48		62 1 5 1 1	59 1 5 1 1	3		6	213 2 18 7 7 22 22 22 29	14500  13000 14000 15000 17000 16000 16000	6.2 6.4 7.0 6.4 6.0 6.4	208 3 7 4 17 6 21	70 67 79 98 81 65	4.4 4.9 5.8 5.8 5.4	76 1 4 5 20 14 7	36  1 2 4 1 7
12 13 14 15 16	*158 164 188 133 6	49 53 61 43 2	45 40 47 25	45 40 47 25	***	2 12 14 16	2 9 14 16	3	•••	2	18 32 23 20	17000 12000 13000 11000	5.8 6.1 6.3 6.0	27 21 36 22	71 69 57 73	4.1 3.8 4.4 4.4	1 7 6 7	4 3 7 5
443 2 3 5 6 7 8 9	966 112 71 19 29 62 68 94 61	291 34 19 5 9 19 21 30 19	275 32 17 5 9 19 21 26 19 8	259 29 16 5 9 17 19 22 18 8	16 3 1  2 2 4	16 2 2	12 2 2	4			133 12 13 1 4 9 12 8 9	12000	5.1 4.5 4.8 4.9 5.7	152 22 6 4 10 21 3	64 56 78 61 60 48 55	3.8 3.7 3.7 4.0 3.2 3.3	13	4154 • 11442
14 15 16	154 117 143	46 33 46	43 30 46	43 28 45	2	3	3	2	4	•••	27 14 17	11500 15000 11000	4.9 5.0 4.7	18 19 27	59 61 69	3.7 4.0 4.5	 3 10	1 6 8 5

### Table 2.—CHARACTERISTICS OF HOUSING UNITS, BY BLOCKS: 1960—Con.

				All housir	g units	oy condit	ion and pl	umbing					Оссі	pied hou	sing units			
DI I				Sound			Deterio	rating			Ov	vner occupi	ed .	Ren	ter occup	ied		1.01
Blocks within census tracts	Total popu- lation	Total	Total	With all plumb- ing facil- ities	Lack- ing some or all facil- ities	Total	With all plumb- ing facil- ities	Lack some of facili With flush toilet	or all	Dilap- idated	Total	Average value (dollars)	Average number of rooms	Total	Average con- tract rent (dollars)	Average number of rooms	Occu- pied by non- white	or more per- sons per room
446 3 4 5 6	*1107 374 *151 **55 29 *488	736 228 74 4 8 418 4	704 227 50  6 416	391 227 48  6 105	313 2  311	32 1 24  2	8 1 2 	23	1	***	17 12 1	15500	3.9	673 210 71 6 379	71 62 65 73 77	1.9 2.6 2.9 4.0 1.3	6 1 1 ••• 4	32 11 3 11 2 16
446-1 2 3 4 5 6 9	*2025 369 22 20 *158 90 *166 225 225 343	1123 209 12 8 54 57 76 111 161 210	915 173 2 3 13 4 76 110 161 205	666 172 2 3 10 3 54 77 46 171	249 1  3 1 22 33 115 34	207 36 10 5 41 53	120 15 2 5 23 19	87 21 8  18 34			94 8 2 5 16 3 9 14 21	20000 22000 17500 22000	5.7 5.4  6.8 7.1  5.7 5.3	956 197 10 2 37 51 64 92 122	89 122 57 72 83 77 77 58 87	-	1	55 6 1 9 6 3 5 6 2
11	177 229	130 95	127 41	87 41	40	54 54	53	1	:::		8 4	19000	5.0	91	92 88		1	6
448 2 3 5 6 7	*1522 156 149 57 109 93 65 **167	497 45 46 21 41 35 18 50 69	469 45 46 21 40 35 18 42 67 22	467 45 46 21 40 35 18 41 66	2	27	21	6		1	273 25 24 11 17 11 9 26 33	18000 18500 21000	6.6 6.1 7.0 7.7 6.6 6.3 6.1 6.6 6.3	212 20 21 9 22 23 9 23 34	84 99 89 78 106 92 89	5.5 4.2 4.9 4.0 4.3 4.2 3.5	1	26 2 3 2  2 3 4
10 11 12	128 *236 112	40 73 37	38 67 28	38 67 28		2 6 9	2 6 9	•••		:::	25 47 27	19000	6.7 6.5 6.9	13 25 10	130	4.4		2 4
450 2 3 4 5 6 7	*1526 164 105 117 102 36 68 64 109 **79	13 25 22	17 6 14 11	3 14 17 6 14 11 31	3	199 4 31 22 18 7 11 11 2	29 22 16 6 11	2 1	1	2	17 17	19000 16500 19000 17500 15500 17500 17000	6.1 5.6 6.5 6.6 5.6 5.6 5.0 5.6	7 4 7 18 6	995 95 95 95 88	3.6 3.5 3.7 3.5 3.7 3.5	.1	11 2  1 1  2
10 11 12 13 14 15 16	132 68 112 74 61 74 79	23 38 23 20 26 26	6 10 5 12 11 25	10 5 12 11 25		6 17 28 18 8 15	17 28 17 8 15	1		3	17 29 13 16 17 21	17000 17000 16500 18500 17000 20000	6.8 7.1 5.8 6.1	10	104	3.7 4.2 4.6 4.6	1	1 **** 2 *** ***
452 2 3 4 5	111 **30	29 8 14	27 7 13	27 7 13		5 2 1 1 1	1 1			•••	27	23000 21000 20000	6.9 7.2 8.1		5		1	1
453 5 6 7 8 9 12 15	14 45 14 238 248 196 43 49	1 12 35 75 81 65 65 65 65 65 65 65 65 65 65 65 65 65	11 35 35 78 81 65 14 14 14 14 14 14 14 14 14 14 14 14 14	11 35 78 79 65 14 14 12 12 2 32 46	2				•		50 50 32 10	17500 14000 14500 16000 16000	5.3 5.3 5.3 5.3 6.4	18 42 2 3: 3: 3: 4: 4: 4: 4: 4: 4: 4: 4: 4: 4: 4: 4: 4:	7 76 3 76 2 84 1 77 1 77 1 77 1 77 1 77 1 77 1 77 1 7	5 5.4 4.6 4.6 7 3.7 3.7 3.7 3.7 4.6 4.6 4.6 4.6	377	2 9 2 5 5 3 · · · · · · 3 2 1
18 1 2 3 4 5 6 7 8	*243' . 8' . **5 *35 34' . 11 . *12 . 13	7 1004 5 2 6 1 3 14 0 3 4 3 1 4 7 19	4 999 3 2 7 1 14 2 14 8 3 3 3 8 4 19	2 52 9 961 1 2. 7 17 6 146 2 146 8 31 3 3. 8 46 4 19	36		5 5 2 2				244 2 1, 20 1, 20 20 20 20 20 20 20 20 20 20 20 20 20	22000 1 22000 1 22000 4 24000 23000 8 20000 4 20000 7 23000	6 - 1 0 6 - 8 7 - 0 0 6 - 1 7 - 1 7 - 2 7 - 2 7 - 3 0 6 - 1 7 - 2 7 - 3 0 6 - 1 7 - 3 0 7	733 734 124 124 111 111 111 111 111 111 111 11	3 9 11 2 · · · 3 5 6 9 8 14 8 8 9 7 6 11 6 14	2 3.: 2 3.: 3.: 9 3.: 6 3.: 7 3.: 1 3.:	2 5	3 44 5 8

# Table 2.—CHARACTERISTICS OF HOUSING UNITS, BY BLOCKS: 1960—Con.

<del></del>	ĺ			All housi	ng units	by condi	tion and p	olumbing					Occ	upied hou	sing units			
<b></b>				Sound			Deteri	orating		T	Ov	vner occupi		·	iter occup		T -	T
Blocks within census tracts	Total popu- lation	Total	Total	With all plumb- ing facil-	Lack- ing some or all facil-	Total	With all plumb- ing	some	king or all ities No	Dilap- idated	Total	Average value (dollars)	Aver- age num- ber	Total	Average con- tract rent	Aver- age num- ber	Occu- pied by non-	1.01 or more per- sons
				ities	ities		facil- ities	flush toilet	flush toilet			(40.74.5)	of rooms		(dollars)	rooms	white	room
10 11 12 13	88 135 79 132 96	38 49 34 53 40	36 49 34 52 40	22 45 28 44 40	14 4 6 8	2	2		***	•••	14 20 16 18 6	20000 25000 24000 21000	6.0 7.7 7.1 6.0 8.3	23 27 16 35 33	75 66 90 65 73	2.9 3.3 2.9 3.0 3.5	1 1	2 2 1 3
455 13	3 3	1 1	•••		•••	•••	•••	***	•••		•••	:::	•••	:::	:::	:::	:::	***
456 2 3 5 6 7 8	789 101 83 77 21 47 29 73 68 31	256 35 25 25 14 9 23 21	254 35 25 24 5 14 9 23 21	253 35 25 24 5 14 9 23 20	1	1	.1			1	205 28 24 16 5 11 9 22 14	20000 20000 17500 22000 17000 17000 17500 19500 24000	6.6 6.0 6.2 6.8 7.0 6.4 6.6 7.2 6.9	45 6 7 2 1 7	103 124 116	4.1 4.2 3.4  4.0	1	5 2 1 1
10	125 45 89	44 14 30	44 14 30	44 14 30		•••	:::	•••	•••	•••	30 11 24	22000 26000 20000	6•2 7•1 6•9	13 3 6	98 96	4.2 4.7	:::	:::
1000 2000 2000 3000 5000 7000 8000 9000	1543 137 175 224 274 184 132 83 170 164	532 46 65 77 88 64 53 31 59	501 46 63 59 83 61 53 31 59 46	501 46 63 59 83 61 53 31 59 46	•••	29 18 5 2	29 18 5 2			1	322 26 35 42 49 39 35 22 39	17000 15500 17500 18000 15000 15000 15000 15500 17500	5.9 6.0 5.9 5.2 6.2 5.6 5.6 6.1	198 19 30 35 36 22 15 7 20	91 117 92 116 77 78 76 77 87	4.4 4.7 4.9 4.9 4.9 4.7 3.6 4.2 3.7	1	15 1 3 6 2
1 2 3 5 6 8 9	*1447 98 108 77 101 84 105 59 73	547 28 33 24 32 23 32 19 21 47	543 28 33 24 32 21 32 18 21 46	541 28 33 24 32 21 32 18 21 46	2	4 2 1	4  2  1				241 27 32 23 30 22 30 19 20	29000 35000 32000 31000 30000 24000 26000 23000 28000 27000	7.6 7.6 7.7 8.3 7.2 7.3 7.8 7.1 8.0 8.5	298 1 1 2 1 2  1 33	107	2.9	2 1	18
10	281 *331	131 157	131 157	129 157		•••	:::	:::	***	• • •	11 14	21000 25000	6•0 6•9	120 137	86 128	3.0 2.6	•••	9 8
459 2 3 4 5 6 7 8	*1958 168 238 *269 263 202 184 187 98 349	608 44 78 90 78 71 50 51 33	597 43 78 87 74 71 50 51 33	596 43 78 87 74 70 50 51 33	1	3 4	3 4		•••	3	329 27 35 47 48 29 30 39 16 58	16500 16500 17000 15000 21000 18000 14500 17000 17500	6.1 7.1 5.3 6.1 6.3 5.9 6.2 5.8 6.8 6.1	269 16 41 42 30 42 19 12 16 51	88 77 78 91 74 97 72 100 71	4.6 4.8 5.6 4.7 4.7 4.2 5.4 4.3		35 34 4 35 5 4 1 6
460 2 3 4 5 6 7 8	*2625 *121 34 31 179 7 162 416 91 359	1181 47 13 17 78 1 76 212 33 170	1092 47 12 13 78 76 201 33 169	1028 47 9 5 78 ••• 76 176 33 169	64 3 8  25	84 4 	71	13		5	140 6 7 5 12 •••	17500 17000 15500	5.7 5.3 5.7 4.6 5.1  5.0 7.1	1004 41 6 12 62 ••• 71 197 26 157	91 75 61 51 70 ••• 76 102 69 121	2.9 3.3 3.3 1.8 2.9 2.9 2.7 3.8 2.7	7	95 6 1 11 11 9 9 2
10 11 12 13 14 20 21	**93 322 114 162 197 64 229 44	25 155 40 51 115 32 89 27	25 154 21 25 115 32 69 21	25 153 19 18 113 32 69 5	1 2 7 2	1 19 26  20 5	1 18 26  20	1		1	12 8 18 25 5	18000 18000 21000 14000 	5.5 4.5 5.6 5.5 7.4	12 146 18 25 103 29 73 25	73 72 75 104 123 70 69 58	3.9 2.9 4.4 4.3 2.3 3.4 3.2 1.8	1 1 1	2 10 5 3 10 17 4
461 2 3 4 5 6	*1313 105 235 *139 183 118 66 87	404 36 69 40 50 42 17 30	312 33 57 40 18 40	309 33 57 39 16 40	1 2	92 3 12  32 2 17 7	91 3 12  32 2 17 7	1		•••	154 11 29 16 12 15 3	16000 13000 16000 17000	5.9 5.6 5.7 6.6 5.6 6.0	240 23 39 24 36 25 13	76 73 75 75 75 85 73 102 72	4.5 4.8 4.4 4.3 4.4 4.5 4.6	3	29 3 6 1 8 2 3

## Table 2.—CHARACTERISTICS OF HOUSING UNITS, BY BLOCKS: 1960—Con.

464 *937 326 1 **46 13 2 77 22 3 56 14 4 31 13 5 41 13 5 61 18 8 72 18 9 74 20 10 322 145 11 102 30 465 *2296 799 1 22 9 2 *131 50 4 175 64 5 *131 50 4 175 64 7 153 47 8 82 28 9 376 136 10 231 80 11 150 48 12 245 75 13 142 59	29 2 36 3 55 3 997 97 29 2 27 22 107 10	facil- ities 29 29 36 36	or all facil- ities	Total	Deterion With all plumbing	Lack some			Ow	ner occupio		Ren	ter occupi	ied		1.01
within census lation bopulation tracts  8 115 29 9 *115 36 10 150 55  462 *2762 997 1 *96 29 2 *103 36 131 18 8 126 44 9 99 35 10 77 30  11 \$140 41 12 \$183 56 131 259 10 77 30  11 \$140 41 12 \$183 56 131 259 14 154 59 16 147 68 17 154 59 18 24 12 2 155 45 3 194 74 18 256 1 294 12 2 115 75 11 306 117 8 128 93 5 294 16 1 294 12 2 115 35 11 344 116  464 *937 326 465 \$226 799  465 \$226 799 10 30 3 102 30  465 \$226 799 74 20 3 155 30 465 *2296 799 74 20 3 155 30 465 *2296 799 74 20 3 155 30 4 175 56 2 75 5 211 55 5 221 45 3 15	29 2 36 3 55 3 997 97 29 2 27 22 107 10	otal plumb ing facilities	ing some or all facil- ities	Total	all plumb- ing	some			-							
9 *115	36 3 55 3 997 97 29 2 27 2 107 10	facil- ities 29 29 36 36	facil- ities				ties	Dilap- idated	Total	Average value	Aver- age num-	Total	Average con- tract	Aver- age num-	Occu- pied by non-	or mor per- son
9 *115	36 3 55 3 997 97 29 2 27 2 107 10	36 36	1		facil- ities	With flush toilet	No flush toilet			(dollars)	of rooms		rent (dollars)	of rooms	white	pe
1	29 2 27 2 107 10	36 36	• • • •	19	18	1	•••		16 20 23	16000 15000 17500	7•0 6•3 5•2	13 15 32	92 80 57	5•2 4•7 4•4	2 ••• 1	
12 183 56 13 259 71 14 111 35 15 218 16 147 68 17 154 59 18 236 99 63 *1924 698 1 24 12 2 115 45 3 194 73 44 284 284 55 5 294 127 6 54 117 11 306 117 8 172 57 11 344 116 64 *937 326 164 *937 326 1 **4*46 2 77 22 2 13 5 44 1 31 13 5 56 18 8 72 18 9 74 20 10 322 145 11 102 30 165 *2296 799 1 22 30 165 *2296 799 1 22 30 165 *191 98 7 153 47 8 376 16 278 9 376 16 231 80 11 159 13 142 14 **1983 915 14	131 12 18 1 44 4 35 3	970 90.24 25 25 106 106 75 75 128 128 18 41 41 41 35 22	12	21 2 3 3 3 3 3 1	20 2	1		6 3 2	408 13 17 23 39 26 13 19 20 13	17500 22000 23000 15500 15000 14500 14000 18000 17500	6.3 6.1 7.2 6.4 6.3 5.3 5.6 5.2 6.9	567 13 10 80 36 101 5 24 14	90 104 82 118 74 109 73 79 78	3.5 4.5 5.9 3.0 3.8 4.8 4.4 2.4	.8 1 1 1 1 .1	
1 24 12 2 115 45 3 194 73 4 284 127 6 294 127 6 54 21 7 306 8 172 57 11 344 116 64 *937 326 6 31 13 5 4*46 13 7 36 4 31 13 5 56 14 8 72 18 9 74 20 10 322 145 11 102 30 165 *2296 799 1 22 2 1	56 5 71 6 35 72 7 68 6 59 5	41 41 51 56 64 63 35 35 72 72 68 65 59 56	1 2  7	5 6	6	1		1	34 36 42 15 30 13 29	16000 17500 17500 16000 14000 13500 17000 27000	6.6 6.4 6.5 6.2 5.1 6.6 6.5	7 17 28 18 41 55 30 72	86 91 78 78 72 55 95	4.1 4.5 4.6 4.8 3.8 3.1 4.0 2.8	1	
1	12 45 73 93 127 127 21 117 57 37	674 656 12 45 73 7. 93 86 126 122 21 9 99 54 35 33	3 3 2 4 4 2 3	23  18 3 2	22  17 3 2	1		1	221 3 21 35 13 7 24 27 19	23000 15500 16500 14500	5.4 5.2 5.4 6.0 5.6 5.6 5.8 5.8	466 7 36 49 57 113 13 93 28 18	79 88 80 81 78 102 78 68 76	3.6 3.4 3.7 3.5 3.0 3.2 3.7 4.5	1	
11 102 30  65 *2296 799  1 22 9  2 100 30  4 175 64  5 211 75  6 278 98  7 153 47  8 82 28  9 376 136  10 231 80  11 150 48  12 245 75  13 142 59	13 22 14 13 13 20 18 18	323 32: 12 1: 22 2: 14 1: 13 1: 13 1: 20 2: 18 1: 18 1: 20 2:	2	3	3	* * * * * * * * * * * * * * * * * * *	0 0		190 12 21 14 13 11 20 18 18	35000 36000 38000 31000 39000 34000 34000 35000 39000	8.2 8.3 9.9 8.1 8.5 8.1 6.0 8.6 7.7 9.1	136	106	3.9	1 1	
1		145 14 28 2		2	2	•••	:::	•••	23 20	39000 28000	7•0 7•5	122 10	105 108	3.7 3.9	:::	
11 150 48 12 245 75 13 142 59 166 *1983 915 1 *324 147 2 **132 13 3 **75 7	9 30 50 64 75 98 47 28	796 77 9 30 3 47 3 64 6 75 7 7 98 9 47 4 28 2 136 13	3 11 1 3 4 1 2 5 1	3	3		* * * * * * * * * * * * * * * * * * *	•••	290 2 15 14 20 20 28 19 16 38	17500	5.4 5.4 5.6 5.6 5.6 5.6 5.6 5.6 5.6 5.6 5.6 5.6	493 7 15 32 41 54 70 28 11 97	74 63 79 82 101 63 64 74 78	4.0 2.9 4.5 3.7 4.1 3.8 4.4 4.1 3.7	.1	
1 *324 147 2 **132 19 3 **75 7	48 75	80 8 48 4 75 7 59 5	5 2	***	•••			•••	25 26 48 19	15500 14500 15500 11000	5.7 5.8 5.3 4.9	52 22 27 37	77 77 81 64	4.5 4.0 3.6 3.3	1	
5 22 10 6 590 290	147 1 19 7 380 3 10 290 2	912 90 145 14 19 1 7 380 38 10 1 289 28 62 6	7			2 2	101 101 100 100 100 100	•••	81 24 19 7 12 5 9	35000 32000 34000 37000 35000 42000	7.2 7.9 7.9 8.0 6.9 5.4 5.7	763 122  366 5 262	126 132  112 142 144 129	3.2 3.1  3.0 3.8 3.3 3.5		
1 68 26 2 230 74 3 355 118	26 74 118 114 1	903 88 26 2 7 118 11 113 11 143 14 57 5 65 5 137 13	6 ··· 8 ··· 3 ··· 3 ··· 2 5 6 9	1 1 1	1 1 1	0 0			228 10 36 24 28 14 32 29	20000 21000 21000 22000 23000 20000 21000 16000	6.0 4.0 5.0 6.4 6.6 6.9 5.8 6.6 5.9	659 16 38 92 85 128 23 30 104	97 109 104 101 87 112 89 106 83	3.2 3.6 4.2 3.4 3.5 2.9 3.2 3.2 3.1	2	

### Table 2.—CHARACTERISTICS OF HOUSING UNITS, BY BLOCKS: 1960—Con.

	1			All housi	ng units	by condi	ion and p	olumbing				<del></del>	Oce	upied hou	sing units			
<b></b>				Sound			Deteri	orating			Ov	vner occupi	ed	Rer	ter occup	ied		1.01
Blocks within census tracts	Total popu- lation	Total	Total	With all plumb- ing facil- ities	Lack- ing some or all facil- ities	Total	With all plumb- ing facil- ities		king or all ities No flush toilet	Dilap- idated	Total	Average value (dollars)	Average number of rooms	Total	Average con- tract rent (dollars)	Average number of rooms	Occu- pied by non- white	or more per- sons per room
468 2 3 4 5 6 9	*2743 237 148 162 *182 176 185 228 293 410	924 94 41 56 58 70 64 84 96	877 91 37 56 58 60 57 84 91	864 89 37 56 57 57 50 84 91	13 2  1 3 7	43 2 4 10 5	42 2 4 10 4	1	0 0	2	478 20 21 29 39 133 52 61 58	15000 15500 17500 16500 16500 14500 15500 14500 14500	5.8 5.7 5.4 5.9 5.4 6.9 5.7 5.9	431 71 19 26 17 58 29 30 32 76	86 118 91 93 86 73 82 79	4.0 3.2 4.6 4.6 4.5 3.1 5.4 3.6 4.7 5.5	1 2	52 55 53 27 8 • • • 4
10 11 12 13	300 231 178 13	90 78 55 4	90 61 55	90 61 55	•••	17	17	•••	•••	•••	45 60 45	16000 14000 14000	5.5 6.0 5.9	45 17 10	93 72 96	5.0 3.2 4.7	2	3 4 1
469 2 3 4 5 7 8	*4846 65 *674 314 334 372 428 604 *322 *258	2015 22 253 127 158 160 185 268 114 110	1995 22 252 118 158 160 185 267 111	1986 22 252 118 158 156 183 264 111	9	19	19	•••	•••	1	211 4 27 14 5 17 21 7 34	22000 23000 18500 20000 26000 23000 19000 18000	5.5 6.3 6.4 5.2 5.8 6.7 3.7 5.6 5.1	1768 18 221 113 149 136 161 256 77 80	101 101 96 106 105 108 101 91 117	3.2 3.7 3.3 3.2 3.0 3.3 2.7 3.1 3.1	13 1 5	161 29 11 11 10 18 21 6
10 11 12	303 904 268	122 371 125	118 371 125	371 125		4		•••	•••		38 12 2	24000 30000	5 • 2 3 • 7	82 354 121	75 108 111	3.4 3.2 3.2	.4	9 33 5
470 2 3 4 5 7 8	*2531 11 *112 84 129 44 139 113 146 118	759 3 33 27 45 14 44 35 43	707 33 27 42 14 44 35 41	699 33 27 38 13 44 35 41	4	2	2	4	•••	11	510 23 24 14 9 23 33 33	14000 15000 13500 13500 12500 14000 14000 15000	6.1 6.6 5.7 5.7 6.0 6.5 6.2 6.2	234 10 3 26 5 21 2 10	81 84 103 68 75	4.7 4.2 4.3 3.6 5.9	4	34 ••• 2 ••• 5 1
10 11 12 14 16 17 18 19 20	75 280 335 *262 33 74 119 135 84 113	26 76 85 86 84 34 40 26 32	26 75 85 63 6 24 32 38 21 30	26 75 85 62 6 24 32 38 21 28	1	21 2 2 4 2 6	17 2 2 4 2	4	•••	2	23 59 51 54 6 14 20 18 20 26	15500 14000 14000 13500 11000 14000 14500 14000 15000	6.0 6.1 6.4 6.0 5.5 6.2 5.7 6.2	3 17 33 30 2 10 12 20 5	71 88 65 69 73 80 84 78	5.0 5.8 3.8 5.9 4.3 5.2 4.4 4.2	1 2	1 1 8 1 1 3 1
		}	ı		***	6	6	•••	•••	4	25	13500	5•7	13	82	3.8	•••	6
471 5 6 7 8 10 11 12	*2112 145 137 40 298 419 264 *208 250 63	832 54 49 14 153 195 116 60 85 19	827 54 49 14 153 195 116 60 84 15	825 54 49 14 153 194 116 60 83 15	1	5	5				233 26 33 5 2 1 12 45 53 12	16500 14500 17500  16000 16000 13500	5.6 5.7 5.4 5.2  4.4 6.0 5.8 6.3	589 28 16 9 147 190 103 15 32 7	96 92 84 66 89 122 73 94 86 72	3.2 4.1 3.3 4.6 2.9 3.0 2.9 4.2 5.4 4.2	1 1 1 1 1 1 1 1 1 1 1 1 1 1 1 1 1 1 1 1	51 1 3 8 9 18 1 3
14	71	26	26	26	•••	•••	•••	•••	• • • •	•••	10		4.6	16	66	3.5	i	2
472 2 3 4 6 7 8	*2057 31 137 57 114 63 68 102 78 57	650 9 40 16 31 16 20 26 25 17	648 9 39 16 31 16 20 26 25 17	646 9 39 16 31 16 20 25 25	2	1	1				498 40 13 30 16 18 25 25	31000 37000 33000 32000 37000 35000 37000 39000 31000 31000	7.0 8.6 6.7 7.4 7.3 7.9 8.2 8.7 6.5 7.2	141	119	3.6	5	5
10 12 13 14 15 16 17 18	88 82 40 *72 88 82 109 356	25 19 22 23 13 22 28 23 33 147	25 19 22 23 13 22 28 23 33 147	25 19 22 23 13 22 27 23 33 147	1		•••				24 19 22 23 12 15 28 18 32	33000 32000 33000 32000 29000 25000 29000 29000 25000 25000 25000	7.1 6.6 6.4 7.1 6.6 6.3 6.9 7.1 6.9 6.0	1 6	116	5.2	•••	•••

### Table 2.—CHARACTERISTICS OF HOUSING UNITS, BY BLOCKS: 1960—Con.

				All housir	ng units	by condit	ion and p	lumbing					Оссі	ipied hou	sing units			
Blocks	_			Sound			Deterio				Ov	ner occupi	ed	Ren	iter occup	ied		1.01
within census tracts	Total popu- lation	Total	Total	With all plumb- ing facil- ities	Lack- ing some or all facil- ities	Total	With all plumb- ing facil- ities	Laci some facil With flush toilet	or all	Dilap- idated	Total	Average value (dollars)	Average number of rooms	Total	Average con- tract rent (dollars)	Average number of rooms	Occu- pied by non- white	or more per- sons per room
20	61 85 97 59	20 25 34 16	19 25 34 16	19 25 34 16	•••	1 ***	1	***	•••	•••	14 21 23 13	27000 26000 25000 20000	6.6 7.1 6.4 7.1	6 3 10 3	120 113	4.0 4.5		
1 2 3 4 5 7 8 10	*1284 130 202 188 *96 344 18 47 29 191	505 51 62 66 34 128 6 18 12 115	474 48 54 66 27 126 5 12 11 113	469 45 52 66 27 126 5 12 11 113	532	24 2 8 7 1 4 1	24 28 7 1	4 9 0 0 0 0 0 0 0 0 0 0 0 0 0 0 0 0 0 0 0	•••	7 1 1 1 2	154 23 29 35 20 9 5 6 5	16000 15500 16000 19000 14500 15500	5.1 5.8 5.4 4.9 5.0 4.6 5.8 4.7 4.0 4.5	318 21 32 30 14 119 1 12 7 80	106 66 74 88 90 127 67 81	3.6 3.9 4.1 3.7 3.1 3.6 4.8 3.9 3.0	1	
2 3 4 6 7 8 9 10	*2231 48 *90 145 108 88 20 24	831 20 1 28 57 29 30 11 6	818 19 26 57 27 29 10 6	815 19 26 57 27 29 10 6	3	12 1  2  2 1 1	12 1 2 2 1 1		•••	1	393 11 12 19 12 16 8 6	14500 14500 15000 25000	5.5 4.5 5.1 4.7 4.9 6.3 6.8	357 8 15 37 17 13 2	88 77 68 152 93 78	4.2 4.4 3.3 3.6 4.9 4.7	1	
12 13 14 15 16 17 18 19 20	109 148 *151 115 155 143 172 242 149 *177	46 119 50 36 52 56 60 76 44 65	42 119 50 36 52 56 60 76 44 65	42 119 50 36 52 54 60 76 44	2	4	****	*** *** *** *** ***			16 18 32 29 38 29 30 37 25	15000 15500 16000 16000 15500 13500	5.1 5.5 5.0 5.7 5.7 4.9 5.4	29 32 18 7 14 27 29 38 19	89 89 102 70 90 62 85 76 79	3.9 4.2 4.6 5.1 3.3 4.1 4.0 4.6 4.0 3.7	1	
22 23 24 25	7 17 45 62	3 5 11 24	5 11 24	5 11 23	:::	:::		•••		•••	4 10 11	18000	6.7 5.5	1 1 12	77	5.6		•
476 3 4 5 6 7 8 9	1298 110 52 50 112 52 44 94 129 78	393 34 19 15 35 18 13 26 37 24	377 34 18 14 35 16 13 24 37	377 34 18 14 35 16 13 24 37		11 1 2	11 1 2		***	5	357 32 19 13 29 15 11 25 35	32000 30000 29000 31000 31000 35000 37000 35000 35000 33000	6.9 6.8 6.3 8.2 7.3 6.8 7.3 7.0	28 1 1 4 2 2 1 2	128	4-1		
11 12 13 14 15 16 17 18	140 42 25 20 25 68 112 120 25	37 12 8 8 8 19 33 39	33 12 7 7 8 19 30 38 8	30		1	1 2	•••	•••	1 1 1	36 11 8 8 8 16 29 32 6	33000 37000 32000 31000 34000 30000 28000 29000	6.9 6.7 6.1 5.8 5.4 6.3 6.8 6.5	3 3 6 2	89	3.8		
478 8 9 10 11 12 13 14	*5817 117 102 78 31 32 72 14 114 51	1972 28 29 25 9 9 19 3 30	1941 28 23 23 9 9 19 29	23 9 9	4	31 6 2			•••		1428 27 25 24 8 9 19	27000 36000 29000 34000 35000 26000 28000 *** 31000 27000	4.7 7.1 6.8 7.0 6.6 7.9 7.8  7.0	521 1 4 1 1 	108	3.2	2	
20 · · · 21 · · · 23 · · · 24 · · · 25 · · · 26 · · · 27 · · · 28 · · · 29 · · · 30 · · · ·	32 89 113 156 146 153 224 106 85	13 26 39 45 43 47 96 32 27 56	13 24 39 42 41 47 96 32 26	24 39 42 41 47 96 32 24	2	2 3 2 	3 2 				5 24 33 35 35 38 37 26 20 20	21000 17500 15000 13500 13500 13500 17500 16500 19500	4.8 6.3 6.3 6.3 6.4 6.3 5.8 6.5 6.1 6.8	7 2 6 10 8 9 56 6 7 35	83 70 77 78 74 85	3.3 3.2 4.6 3.1 3.3 1.3 3.5 5.0 3.7	1	
31 32 33	1718 1175 272	390	531 390 121	390	• • •	10	10	•••	•••	***	533 389 9	30000 31000 33000	3.8 3.5 6.7	8	85 117	3.9		

## Table 2.—CHARACTERISTICS OF HOUSING UNITS, BY BLOCKS: 1960—Con.

	1			All housin	ng units	by condit	ion and p	lumbing					Осеч	ipied hou	sing units		<del></del>	
				Sound			Deteri	orating			Ow	ner occupi	ed	Ren	ter occup	ied		1.01
Blocks within census tracts	Total popu- lation	Total	Total	With all plumb- ing facil- ities	Lack- ing some or all facil- ities	Total	With all plumb- ing facil- ities	Lack some facil With flush toilet	or all	Dilap- idated	Total	Average value (dollars)	Average number of rooms	Tota!	Average con- tract rent (dollars)	Aver- age num- ber of rooms	Occupied by non-white	or more per- sons per room
34 35 36	307 295 *168	150 129 48	150 127 48	150 127 48	•••	2	2	***	•••	***	1 26 41	24000 30000	7.8 7.0	146 92 6	118 112 101	3.3 3.0 3.8	.1	1 2
479 2 3 4 5 7 8 11	*3416 *102 337 124 397 226 186 119 76 434	1228 34 190 39 130 80 66 45 23	1208 34 185 32 130 80 66 45 23	1195 34 185 31 126 80 65 40 23	13	20	19	1	0 0		605 15 26 18 57 48 58 38 22 83	16000 18500 11500 14500 16000 16000 17000 16500 17000	5.4 4.9 5.6 5.9 5.2 5.4 5.7 5.4 5.3	549 19 102 21 72 31 8 7	94 83 125 76 111 120 91 63	4.2 3.5 4.0 5.3 4.0 3.7 3.3 2.6		53 2 5 1 6 5
15 16 17 18 20 21 22	245 212 195 158 107 172 162 164	85 81 78 51 31 47 53	83 81 76 51 31 44 53	83 79 76 51 31 44 53	2	2	2 3		**************************************	•••	36 31 35 19 12 29 38 40	13000 17000 16000 15000 15000	5.5 4.7 4.9 5.6 5.7 6.4 6.0 5.6	47 50 42 29 19 18 13	69 80 80 72 85 71 73 82	4.3 4.0 4.2 4.6 5.0 5.2 5.0 3.8	1	3 1 2 4 2 6 1 1
480 2 3 4 5 6 7 8	*1872 27 100 96 183 105 166 117 107	587 8 30 28 58 58 58 58 35 35 29	564 8 28 26 51 38 58 35 33	560 28 26 51 38 58 35 33 29		22 2 7	19	3		1	403 7 20 16 31 28 34 30 30	15500 21000 16000 17500 14000 15000 15000 15000 15500	6.2 7.4 6.7 6.9 6.3 5.6 6.2 6.2 6.4 6.3	177 1 9 11 26 9 23 4 3	93 92 72 70 66	4.0 5.1 4.9 3.8 3.8 4.0	1	26
10 11 12 13 14 15 16 17 18 19	149 66 48 **129 65 21 **37 62 56 57	46 24 15 38 19 7 5 17 25 16	43 17 15 38 19 7 5 17 25 16	43 15 15 38 19 7 5 125 16	2	2	2	3	000	1	34 15 11 18 15 2 2 16 15 14	14500 17000 24000 19500 16500 13000 12500	5.9 6.9 7.5 5.6 6.1  6.7 4.7 6.6	12 9 4 20 4 5 3 1 9 2	75 78 96 74 88	3.1 3.4 4.5 4.8 3.8		4 1 3  1 2
481 2 4 5 6 7 8	*3454 603 813 1167 346 *324 167 13	1379 273 359 473 109 100 52 3	1349 270 359 472 98 96 51	1347 270 357 472 98 96 51	2	23 3 1 8 4 1	23 3 1 8 4 1		000 000 000 000 000 000	7 3	203 13 20 30 68 52 18	17500 22000 24000 16500 15000 16000	5.8 5.2 4.9 5.7 6.0 6.3 5.3	1163 259 338 435 39 47 34	92 78 88 106 72 101 95	3.3 3.2 3.3 4.3 4.2 3.9	9 1 1 3 3 -1	97 18 30 32 3 7 7
482 2 3 4 6 7 8	1103 148 95 252 90 80 59 53 71	383 40 28 119 28 23 18 15 24 17	380 39 28 119 28 23 18 15 24 15	378 39 28 119 28 23 18 15 24	2	1	1		•••	2	207 34 27 20 24 21 13 13 7	24000 21000 27000 31000 33000 26000 20000	7.8 7.1 8.1 9.3 8.6 8.7 8.1 7.9 5.3 5.4	170 6 1 99 3  5 2 17	83 87 84 84 88 88 81 58	3.5 3.8 3.2 3.8 4.7 4.8	.1	10 2 1 1 2
10 11 12 13	37 26 34 116	16 9 11 35	16 9 11 35	16 9 11 33	2	•••	• • •	•••	•••	***	3 6 11 23	31000 21000 15500	7.8 7.3 6.6	12 - 3		3.2	1	4
483 2 3 4 5 8 9	*1997 *343 294 **75 178 50 4 70 69 248	692 108 108 25 70 16 22 23 86	585 101 108 18 58 12 ••• 18 21	579 97 108 18 58 12 	1	86 6 11 4 2 20	78 6 11 4 4 2	8	•••	21	307 52 37 8 21 3  12 15	17000 15000 21000 21000	5.4 5.4 4.8 5.1 5.0 6.0 6.1 5.2	361 51 70 16 47 11	94 66 102 ••• 87 60	3.7		41 7 9 1 6 1
11 12 13 14 15	107 106 121 86 246	35 41 42 27 87	33 38 35 22 59	33 38 35 22 59	***	2 1 6 4 20	2 1 6 4 18	2	***	2 1 1 8	13 22 26 17 39	18000 20000 19000 14000	5.8 5.6	22 16 14 8	66 66 87 80	4.7 4.1 4.6 4.8		1

#### Table 2.—CHARACTERISTICS OF HOUSING UNITS, BY BLOCKS: 1960—Con.

T				All housir	ng units l	by condit	ion and pi	umbing					Осси	pied hou	sing units			
D. I	Ì			Sound			Deterio	orating			Ow	ner occupi	ed	Ren	ter occup	ied		1.01
Blocks within census tracts	Total popu- lation	Total	Total	With all plumb- ing facil- ities	Lack- ing some or all facil- ities	Total	With all plumb- ing facil- ities	Laci some facil With flush toilet	or all	Dilap- idated	Total	Average value (dollars)	Average number of rooms	Total	Average con- tract rent (dollars)	Average number of rooms	Occu- pied by non- white	or more per- sons per room
484 2 3 4 5 6 7 9	*4134 123 156 172 *187 144 136 68 62	1274 40 47 49 49 49 39 20 16 24	1261 40 46 49 49 49 37 19 16 24	1247 40 46 49 49 49 37 19 16	14	11	11	• • • • • • • • • • • • • • • • • • •		2	897 36 39 45 44 39 34 14 15	14500 16500 15000 13500 13500 13500 15500 17500 17600	6.2 5.6 5.7 6.3 6.4 6.4 6.6 7.1	361 4 7 4 4 8 5 5 1 5	74 90 ••• 77 87	3.4 3.6  3.5 4.4 4.4 4.6	5 1 1	78 1 4 1 4 3 1
10 11 12 13 14 15 16 17	57 78 199 333 290 255 215 222 183 182	15 24 117 97 96 76 59 63 56	15 24 117 95 93 76 59 63 56 50	15 24 117 90 93 76 59 63 56	5	2 2	2 2	4 0 0 4 0 4		1	12 20 12 59 47 54 58 55 47	18000 15000 15000 15500 14500 14500 14000 15000	7.4 6.8 7.1 6.1 5.9 5.8 6.4 6.1 6.0 6.3	3 103 37 47 21 1 8 9	71 66 83 77 78 76	1.6 4.6 3.9 4.0 3.0 3.2		16
20 · · · · · 21 · · · · 22 · · · · 23 · · · · 24 · · · · 25 · · · · 26 · · · · · 26 · · · · ·	147 79 77 150 300 201 44	48 23 43 82 52	48 28 23 43 80 51	48 28 23 43 72 51	8	2 1 1	2	* * * * * * * * * * * * * * * * * * *		•••	40 9 6 42 55 40	14500 14000 14500 13500 16500 14000	6.0 6.4 5.5 6.4 6.6 6.4 6.8	8 18 17 1 25 12 2	74 52 62 70 85	3.1 3.5 3.5 4.8 6.2	2	
485 1 2 4 5 6 10	*2413 116 98 180 98 25 33 13 73 286	916 42 33 60 32 9 12 5 30	915 · 42 33 60 31 9 12 5 30	895 42 33 60 24 9 12 5 30	20	1	1			•••	286 26 24 34 10 4 8 3 17 22	16000 15500 15500 16500 16500 12000	5.7 4.7 6.2 5.6 5.6 5.6 4.6 5.4	611 16 8 24 21 5 4 1 13	103 102 146 87 62 101	3.4 3.3 4.5 4.6 3.9 3.0	2	69
13 14 15 16 17	*248 176 409 37 146 475	79 59 168 16 64 191	79 59 168 16 64 191	78 59 168 16 56 188	1  8 3	• • •	•••	***	•••		40 33 23 12 30	17000 16000 17500 18000 13500	5.6 6.2 5.6 6.3 5.3	37 24 139 4 32 190	87 72 123 ••• 85 118	4.2 3.9 3.3 2.8 3.1		11
489 2 3 5 6 8 9	*953 57 37 25 21 **34 24 25 59	282 2 11 7 8 2 5 7 16	2	11		36 5 1 4 		2	•••	14	194  5 3 1  4 3 9	16500   15500 16500	5.5	84 6 4 6 1 4 7	42 40 194	4.1 3.5 5.0  4.1 3.9		2
12 13 14 20 21 22 25	84 26 28 63 247 126 62 13 2	18	6 21 73 31 18	18 8 6 21 73 31 18		2	2			2	14 7 5 20 61 30 15	9500 18000 14000 16000 20000 20000	4.9 5.1 5.8 5.6 5.3 6.1	15 3 3 1 15 15 1 3	84	3.7		10
492 3 5 6 7 8 9 10	*4906 17 495 958 769 536 362 163 144	5 198 376 296 212 116 57 43	198 376 296 212 116 57	576 296 212 116 57	•••		•••		0 0 0 0 0 0 0 0 0 0 0 0 0 0 0 0 0 0 0 0		513 5 9 6 16 30 22 35 40	29000 30000 21000	7.4 6.1 3.3 4.8 5.0 6.0 4.9 6.2	1182 173 350 273 172 92 22	110 111 112 111 151 107	3.2 3.7 3.3	7 2 1	12 13 22 11 11
13 15 16 17 18 19 20	210 229 190 141	38 22 47 59 70 60	22 47 59 70 60	38 22 47 59 70 60		0 0 0		0 0 0	•••		22 12 20 43 51 62 43 40	20000 20000 20000 18500 16500 17500 18000	5.8 5.3 6.2 6.7 6.2 6.0 6.0	17 26 2 3 8 7 16	108 112 ••• 87 89	3.6 3.9 3.5 3.7 3.5	1	••

# Table 2.—CHARACTERISTICS OF HOUSING UNITS, BY BLOCKS: 1960—Con.

				All housin	g units b	oy conditi	on and p	lumbing					Оссі	ipied hou	sing units			**************************************
	Ì			Sound			Deterio				0,	vner occup	ied I	Rer	ter occup	ied		1.01
Blocks within census tracts	Total popu- lation	Total	Total	With all plumb- ing facil- ities	Lack- ing some or all facil- ities	Total	With all plumb- ing facil- ities	Lack some of facili With flush toilet	or all	Dilap- idated	Total	Average value (dollars)	Average number of rooms	Total	Average con- tract rent (dollars)	Average number of rooms	Occu-, pied by non- white	or more per- sons per room
493 2 3 4 5 6 7 8	1712 118 133 234 67 161 127 97 127	552 36 38 74 20 41 43 43 53	541 36 38 73 20 41 41 32 43 53	535 36 38 73 20 40 41 31 43 53	1	11	11				385 29 18 63 19 36 32 22 43	14500 16500 17000 19500 18000 13000	5.9 5.1 6.1 6.8 6.6 5.6 5.2 4.5	162 6 19 11 15 10 10 17 10	70 79 75 109	4.0 3.8 4.4 4.1 4.8 3.8 3.6	1	25 3 3 3 1
10 11 12	174 181 128	60 65 46	54 64 46	54 62 44	2 2	6	6 1	•••	•••	***	28 37 31		5.1		89	3.7 4.6 3.9		1 1
493-1 2 3 4 6 7	2554 113 420 5 185 238 213 140 27	847 41 141 2 68 86 62 46 9	585 38 133 66 84 62 46 9	577 38 131 65 82 62 44 9	2 2 1	187 3 8	185	2		75	22 75 22 28 26	1350	4.9 5.5 5.3 5.1 5.5 5.3	19 64 45 58 36 30	71 68 67 64 73 70	4.2 4.5 4.4 4.9		39 2 3 2 4 2
10 11 12 13 14 15 16 17	148 161 162 94 37 194 35 41 89	56 56 51 28 11 57 13 14 30	20 4 2 28 1 7  1 6 25	20 4 22 28 1 7 1 6 25	•••	26 38 34 8 41 9 3	26 38 34  8 41 9 3			10 14 15 2 9 4 10	21	1 100 7 1500 7 1350 6 1100 9 1200 8 2200	5 5 5 5 5 5 5 5 5 5 5 5 5 5 5 5 5 5 5	20 20 20 20 20 20 20 20 20 20 20 20 20 2	61 70 64 64 65 56 56 7 59 56 56 56 56 56 56 56 56 56 56 56 56 56	3.7 4.2 5.1 4.8 4.8 5.1		1455 14 2 1 2
495 2 3 4 6 7 8	1146 10 38 32 63 37 21 190 196	4 15 12 20 14 8 57	15 11 20 14 8 57	359 15 9 20 14 7 57 60		3  1 	1		4 4 4 4 4 4 4 4 4 4 4 4 4 4 4 4 4 4 4 4		1 3	8 5 1 1350 7 4 0 1400 9 1450	4 0 5 0 5 0 5	2 2 2	7 76 6 89 4 66 60	4 · 6 · 4 · 6 · 4 · 6 · 4 · 6 · 4 · 6 · 6		1
12 13 14	168 144 103	43		43		•••				. [ ••	•   2		0 5	5 2		5 5.	1	
496 2 3 4 5 7 9 10	139 68 46 138 192 194 *431	39 22 11 38 50 59 121	38 22 11 38 48 57 121	38 22 11 38 48 57 121		2 2		2			. 3 . 1 . 3 . 4 . 5	5 1600 6 1650 1 1600 2 1650 3 1500 6 1350	00 6 00 7 00 6 00 5 00 5	7 6 7 8 2 6 8 8	5	3 0 4 1 3 5 3 6 3.	3	1 1 3 1 5
12 13 14 15 17 18 19 20	165 155 142 132 80 51 191	31 35 32 38 34 18 4 63 34 36	7 47 7 39 8 36 8 27 8 16 2 62 8 38	47 39 38 27 27 38 38 38 38 38 38 38 38 38 38 38 38 38	3							12 140 158 155 16 155 12 170 22 150 5 190 21 155 28 150 21 155	00 5 00 7 00 5 00 5 00 5	9 8 1 7 6 1 4 9 1 9 1 9 1	9 8 9 6 9 6 9 6 9 6 9 6 9 6 9 6 9 6 9 6	0 3. 5 5. 6 3. 8 3. 8 3. 5 3.	8	22 21 11 11 11 11 11 11 11 11 11 11 11 1
497 4 5 6 7 8 9 10	224 333 120 17 200 190	7 10 4 7 6 6 6 7 6 5 6 5 6 1 6 1 5	0 60 100 1 4 2 6 7 6 7 5 0 5	3 68 106 1 4 1 6 7 6 7 5 7 5	3 · · · · · · · · · · · · · · · · · · ·			2			1	91 160 143 175 73 165 35 155 165 166 160 160 160 175 175 175 175 175 175 175 175	00 5 00 5 00 5 00 5 00 5 00 5 5 00 5	1 5 4 9 0 6 4 5	26 16 34 5 13 17 17 17 17	66 4. 73 3. 73 3. 58 4. 70 3. 52 4.	5 4 2 4 9 9	
12	26	3 9	5 8	5 8	6			7				46 150 67 145						::

# Table 2.—CHARACTERISTICS OF HOUSING UNITS, BY BLOCKS: 1960—Con.

		<del></del>		All housin	g units	by condit	ion and p	lumbing					Осел	pied hou	sing units			
_ ]	]			Sound			Deteri	orating			Ow	ner occupi	ed	Ren	ter occup	ied		1.01
Blocks within census tracts	Total popu- lation	Total	Total	With all plumb- ing	Lack- ing some or all	Total	With all plumb- ing	Laci some facil	or all ities	Dilap- idated	Total	Average value	Aver- age num- ber	Total	Average con- tract	Aver- age num- ber	Occu- pied by non-	or more per- sons
				facil- ities	facil- ities		facil- ities	With flush toilet	No flush toilet			(dollars)	of rooms		rent (dollars)	of rooms	white	per room
99 1 2	*3318 254 247	1158 97 96	1116 97 96	1112 97 96	4	23	23	•••	***	19	601 6 23	16000 16000 16000	5.3 3.7 5.1	537 91 68	72 68 70	3.8 3.7 3.6	.1	61
4	322 186	131 74	131 74	131 74	***	***	:::	***	***	• • • •	47 27	17000 19000	5•1	82 47	73 74	3.2 3.4	***	
5	304 13	106	106	105	1	•••	•••	• • •	•••	• • • •	74 2	16000	5.6	27 4	82	3.9	•••	
8	95 84	34 29	34 29	34 28	1	•••	***	***	***	• • •	27 21	15500 15500	4.7 5.1	7 8	116	4.0 3.8	:::	
10	105 196	33 68	32 57	32 57	•••	1 4	1 4	•••	•••	7	21 49	15000	5.4	18	77 54	4.3	•••	,
11	297 207	94 73	93 54	92 54	1	•••	•••	• • • •		10	58 32	16000	5.4	36	57 61	4•1 4•5		
13	**122 *325	39 93	38 86	38		•••	7	• • •	•••	1	17	14000	4.5 5.2	21 40	62 87	3.6 4.3	.1	1
15	89	34	] 34 ]	86 34		7				***	53 25	17500	5.2	9	54	3-6		]
17	36 79	12 26	12 26	12 26	• • • •	• • • •	• • •	***	• • • •	• • • • • • • • • • • • • • • • • • • •	11 20	16000 18500	5.4	6	83	3.0	:::	
18	117 147	39 47	38   47	38 47	•••		1	***	• • •		28 41	19000 17000	5.5	11	131	3.5 5.3		
20•••	93	27	26	26	•••	1	1	•••	•••	•••	19	17000	5.5	8	108	3.8	•••	
2	*2763 9	1186 4	1179	1169	10	7	7		•••	•••	192	15500	5.9	9,65	91	3.0	13	10
3 4	227 54	65 16	64 16	64 16	:::	1	1	***		:::	56 9	14000 19000	6.5	7	108	4.7		Ì
5 6	**64 42	14 15	14 15	14 15	:::			•••			9 10	17500	6.6	5 4		5.6	:::	
8 9	72 149	30 83	30 82	30 82		··i	1	•••	•••	•••	5 13	16500	5.8	25 68	65 80	2.4	1	Ì
10	153 41	64 13	64 13	64 13		• • • •		•••			10	19000	6.3	54 4	68	3.1		١.,
12	682 197	361 99	357 99	347 99	10	4	4	•••			8	16500	3.4	341	93	2.5	1 +	4
14	30 44	10 15	10 15	10 15		•••		:::	:::		7	19000	7.0	86 2	81	3.2		••
16	28 854	10 348	10 348	10	•••		:::	• • • • • • • • • • • • • • • • • • • •	•••		10	17500 14000	7.2	5	85	3.8	• • • •	• 9
18 19	65 52	23 16	23 15	348 23 15			•••			•	13 5 7	12000	6.0	329 17	98 113 85	3.2 4.8	1 ***	3
502	*1209	343	318	312	6	25	25					]	7.4			5.6		2
2	90 48	22 16	17 12	16 12	1	5 4	5 4			***	228 11 11	20000 17500 17500	6.4	105 9 4	104	4.6	108 8 2	
3	55 73	18 22	16 14	16 14		2 8	2 8	•••		•••	12	18500	7.2	5	71	4.6	3	1
5	115 57	39 13	37 13	35 13	2	2	2	•••		:::	11	18500 23000	6.9 5.8	13 26	80 78	3.9 4.1	1 6	
7	105	31 27	31 26	29	2						11	19500 20000	7.9	12	81	5.7	10	1
9	107	30	30	26 30		•••	•••	:::	:::		22 28	20000 18000	7.4	5 2	93	3.2	15	•
10 11 12	*129 102 *106	32 31 25	31 29 25		•••	2	1 2	:::	:::	:::	27 23	18500 21000	7.8 7.2	5 6	78 74	3.8	5 7	.
13	*128	37	37	25 36	i		***	:::	***		18 27	19500 23000	7.8	10			14	
1	*1175 65	343 19	325 19	323 19	2	18	18		•••		272 13	17000 16000	6.4 5.4	65 5	89 91		69	د
3	74 56	20 16	15	20 15	***	1	1	***	***		18 15	16500 16500	6.2	2			3	
5	78 66	19 18	17	19 17		•••	1	• • •			17	16000	6.7	1	***		4	ļ
6 7	**59 125	21 39		21 35		***		•••	•••	***	13	16500 17000	5.1	8	80		1	
8 9	135 117	34 33	29	29 33		5	5			***	30 27 24	17000 19500 20000	6.9	8 7 9	99 97 96	4.9	12 13 13	
10	107	32 48		31 43		1 3	1				26	18000	6.8	6	94	4.0	5	
12	148	44		41		3		:::	***	:::	35 37	16500 15500	5.9 6.9	11	72 76		3	
1	*1698 242	481 105	105	105	2	10	10			:::	322 11	18000	6.9 7.5	153	84		229	
3	116	40 11	11	11	:::	***	• • • •	1 :::	• • • •		23	19500	6.2	92	76 113	4.5	23	
5	69	28				•••					26	20000	7 • 1 8 • 4	2			17	1 .
7 8	54 91	18		18	•••	•••		•••			18	20000 16500	6.6	3			16	
9 10	75 69	17	17	17							17	16500	6 • 6 7 • 8	2			13	
11	99	32	32	32	,,,		<b> </b>			•	28		6 • 6 5 • 5	4	•••		15 25	l
13 14	89 101	23	23	23	***				:::	***	15 20	15000 16000	5.5 7.1	7	74	4.6	17	1
15								:::		***	25 10		7.4	3	•••		17	'

### Table 2.—CHARACTERISTICS OF HOUSING UNITS, BY BLOCKS: 1960—Con.

					All housi	ng units	by condi	tion and p	olumbing	<del>- , ,</del>		<del>                                     </del>		Occ	upied hou	sing units	<del></del>		
					Sound				orating			Ov	vner occupi	ed	Rer	iter occup	ied		
	Blocks within census tracts	Total popu- lation	Total	Total	With all plumb- ing	Lack- ing some or all	Total	With all plumb- ing	some facil	king or all ities	Dilap- idated	Total	Average value	Aver- age num- ber	Total	Average con- tract	Aver- age num- ber	Occu- pied by non-	1.01 or more per- sons
					facil- ities	facil- ities		facil- ities	With flush toilet	No flush toilet			(dollars)	of rooms	,,,,,,,,,,,,,,,,,,,,,,,,,,,,,,,,,,,,,,,	rent (dollars)	of rooms	white	per room
	16 17 18 20	89 89 79 **129	24 29 21 10	24 29 16 5	24 29 16 5	***	* * * * 5 5	5 5	•••	•••	•••	21 22 16 7	17500 19000 19500 22000	7.0 6.7 7.6 8.0	3 4 5 3	82	3.4	11 20 12 3	1 1 1
	505, 2 3 5 6 7 8	*940 43 85 111 60 119 132 149 *147	286 13 31 30 35 22 34 37 41 43	280 13 31 30 35 16 34 37 41 43	280 13 31 30 35 16 34 37 41 43		5	3	2		1	183 8 15 18 24 14 27 22 27 28	16500 17500 11500 15000 16500 14000 15500 16500 18000	5402598598 555545559	102 5 16 12 11 8 7 14 14	80 65 69 64 87 63 76 87 105	3.9 4.8 3.7 3.8 4.2 3.6 4.3 4.4 4.1 3.1		19 14 1 1 1 2 5 2 2
:	506 2 3 4 5 6 7	1474 122 68 78 123 119 86 91 86	407 31 16 25 31 40 24 22 24 23	284 31 16 25 14 14 6 10 15	284 31 16 25 14 14 6 10 15	•••	121 17 25 18 12 9	120 16 25 18 12 9	1		1	320 28 14 5 29 33 19 22 20 23	18500 17000 19000 19000 17500 19500 19000 19000 18000	7.3 7.3 8.0 5.0 7.2 6.5 7.4 8.0 6.7 7.7	79 3 2 18 2 6 5	91 70 71	4.6 4.4 5.8 5.4	99 5 20 9 20 10 13	16
	10 11 12 13 14	118 68 84 154 179	32 22 25 39 53	15 11 22 39 53	15 11 22 39 53	•••	16 11 3	16 11 3	•••	•••	1	20 19 21 34 33	22000 21000 20000 17500 17500	7.0 7.7 7.2 7.2 7.6	11 1 4 5 20	118	5.3 3.6 4.3	13 5 1 9	2 1  3 1
5	1 2 3 4 5 6 7 8	2670 122 138 175 98 20 123 65 100 186	818 40 46 50 34 9 33 19 30	812 40 46 50 34 9 33 19 30 56	803 38 46 50 34 9 31 19 30 56	2	4	4		•••	2	625 29 31 42 23 9 32 16 26 53	17000 14000 18500 17000 17500 16000 16500 18000 17000	5.5 5.2 5.5 6.0 5.3 4.2 5.7 6.1 5.9	186 11 15 8 11 2 4	100 82 101 93 72	3.9 4.5 3.8 3.6		48 2 3 4 2
	10 11 12 13 14 15 16 17 18	91 124 212 189 168 205 187 173 69 46	27 39 66 52 53 62 61 53 16	27 39 66 49 53 62 60 52 16	27 39 66 49 53 60 60 52 16	2	3	3		•••	1	25 36 45 48 42 28 41 29 9	16000 16500 17500 16000 18500 22000 17000 17500 18500 21000	5.0 5.1 5.0 5.6 5.5 5.3 5.4 5.3	2 20 4 11 34 18 22 7	144 83 107 83 77 75 82	3.8 3.7 3.4 4.3 4.0	1	2 2 6 2 3 7 2 2 5 2
	20	95 84	27 28	27 28	27 28	•••	:::	***	•••	•••	:::	25 26	15000 16500	5.7 6.1	2 2	::-	:::	:::	1
5	1: 2: 3: 4: 5: 6: 7: 8:	2018 104 139 150 125 113 106 121 224	666 31 36 44 38 31 37 35 57	664 31 36 43 38 30 37 35 57	664 31 36 43 38 30 37 35 57		1	1	•••			363 27 31 38 28 27 22 27 2 21	16000 16000 15500 15500 20000 18000 15500 17000	6.6 7.1 7.3 6.3 6.8 7.0 6.3 6.3	287 4 5 7 2 15 7 54 6	86 67 74 101 58 75 121 85	3.4 3.8 3.0 3.7 4.0 4.3 4.9 3.0	35 1 2 4 10 2	39 1 1 2 2 2
	10 11 12 13 14 15	98 209 213 126 157	29 26 98 103 44 48	29 26 98 103 44 48	29 26 98 103 44 48	•••	•••	•••	•••		•••	23 32 42 29 34	16000 13500 15000 15000 17000	7.0 6.4 5.5 6.9 7.1	5 26 63 59 15 14	93 70 80 71 131 68	3.4 5.8 2.1 1.6 3.5 4.2	1 3 5	1 2 4 11 1 4
5	10 2 3 4 5 6 7	1520 67 27 48 78 151 131 162 188 72	437 18 10 14 20 37 37 42 58 25	433 18 10 14 20 37 36 42 58 25	432 18 9 14 20 37 36 42 58 25	1	1	1				336 14 7 13 17 34 29 30 38 19	16500 17500 21000 17500 17500 15500 17000 15500 17000	6.4 6.0 5.5 5.8 7.4 6.2 5.8	95 4 2 1 3 3 8 12 20	82  78 76 85	3.6  3.9 4.0 3.2	19	29 1 1 1 3 2 6 4
	11	97 123 127	31 40 37	31 40 37	31 40 37	• • • •						26 30 34	16000 16500 16500	7·1 6·7 6·3	10 3	91	3.9	1 2 1	1 1

# Table 2.—CHARACTERISTICS OF HOUSING UNITS, BY BLOCKS: 1960—Con.

					ng units	by condi	tion and p	olumbing		1			Осс	upied hou	ising unit	3		
Blocks	Tairl		ļ	Sound	Τ		Deter	iorating			0,	wner occup	ied	Rei	nter occup	ied		
within census tracts	Total popu- lation	Total	Total	With all plumb- ing facil- ities	Lack- ing some or all facil- ities	Total	With all plumb- ing facil- ities	some faci With flush	king or all lities No flush	Dilap- idated	Total	Average value (dollars)	Average number of rooms	Total	Average con- tract rent (dollars)	num- ber of	Occu- pied by non- white	1.01 or more per- sons per room
13	148 101	40 28	37 28	37 28	:::	3	3	toilet	toilet		19 26	16500 16000	6.0	20	65	3.7		1
511 2 3 4 5 6 8 9	2274 211 189 306 227 146 243 106 65	737 77 64 101 69 46 78 38 23	703 71 64 98 67 43 75 28 23	693 71 62 96 67 43 75 28 23	10	32 6 3 3 3 3 10	22	10 6 2		2	438 32 31 67 48 40 65 18 16	16500 13000 14500 16500 15500 18000 19500 18000 17500	5.7 5.5 5.7 6.9 5.8 4.8 6.0 5.4	283 37 31 33 21 4 12 20 7	69 56 69 85 81 78 82 87	4.2 3.8 4.5 4.1 3.2 3.3 3.8 4.4	**** *** *** *** *** *** ***	3
12 13 14 15	225 272 22 65 72	69 82 8 23 22	69 82 8 23 22	67 82 6 21 22	2 2	•••	•••	•••	***	•••	37 42 4 8 8	12500 12000	5.6 5.5 5.3 4.9	31 39 4 15	59 66 61 55	4.6 4.9 3.7 4.1	•••	.,
512 2 3 4 5 6 7 8	2403 7 139 90 63 72 122 108 54 62	708 1 45 27 19 17 39 34 16 20	703 45 27 19 17 38 33 16 20	699 444 27 19 17 38 33 16 20	1	1	1			1	577 40 21 19 17 31 30 15	16000 18000 16500 18000 16500 16000 16500 16500	6.6  7.1 6.3 6.7 7.9 6.6 6.8 7.0 7.0	126	82 67 95	3.6 3.7  2.9	5	2
10 11 12 13 14 15 16 17	77 79 74 114 112 118 66 76 108 77	25 24 25 28 33 35 19 26 31 28	25 22 24 28 33 35 19 26 31	25 22 24 28 33 35 19 26 28	3	2	2	•••			24 22 24 24 31 25 16 17 26 23	16000 15000 16500 17000 16500 16500 16500 16500 16500	6.7 6.2 6.3 7.1 6.3 6.5 6.4 6.3	1 2 1 4 2 9 5 9 5 2	86 96 62	3.4 3.7 1.8	2	***
20 21 22 23 24 25	120 230 152 17 140 116 10	35 60 41 4 38 35 3	35 60 41 38 35	35 60 41  38 35	***	***	•••	•••	• • • •	•••	29 24 32 36 26	16000 14000 16000 15000 14500	6.4 5.9 7.3 6.2 6.1	6 35 9	79 66 56	4.5 4.1 3.8	2	1
13 1 3 4 5 6 7 8 9 10	2013 35 89 88 129 131 64 249 116	655 11 29 26 36 51 20 78 41	641 11 29 26 36 51 20 78 41	640 11 29 26 36 51 20 78 41	1	12	12			2	395 10 16 14 23 27 14 56 24 32	15500 21000 15500 18000 18500 18500 18500 17500 13500	5.68 5.80 5.69 5.55 5.75 5.75 5.75 5.75	237 1 13 11 13 13 13 6 21 17	77 72 86 71 96 81 74 73 58	4.5 5.1 5.2 5.4 3.6 4.7 4.5 4.1		36 *** 1 1 1 1
11 12 13 14 15 16 17	135 122 181 114 118 149 61 87	45 64 40 33 45 21 30	43 36 64 37 33 42 17 28	43 36 63 37 33 42 17 28	1	1 3 4 2	1 3 4 2		***	2	32 20 26 21 25 29 11	13500 18500 12500 14500 14000 10500 13500	5.8 5.6 5.2 5.5 6.2 5.8 5.8 5.7	13 16 33 17 8 13 10	65 70 106 69 66 62 66 82	4.2 5.1 4.3 4.0 4.9 4.4 4.3		• •
10 3 4 5 6 7 8 9	3582 61 68 152 1096 319 328 603 223 290	1120 24 22 50 294 109 99 224 70	1112 24 22 50 294 109 99 217 70	1109 24 22 50 294 109 99 217 70 87	3	7	8				814 16 11 39 292 104 71 67 43 65	17000 19500  17000  17000 16000 17000 18500 16500	5.89 4.92 4.81 5.89 5.99	297 8 11 11 25 28 155 25	80 84 73 87 ••• 75 78 106 69	3.4 2.9 4.8 3.5 3.6 3.3 3.7 3.7	6 2	80 31 31 20 4
12 13 14	144 33 31 234	47 14 6 71	47 14 6 70	47 14 6 70	•••	:::	1		•••	:::	37 10 6 53	15000 19000 24000 17000	5.4 4.4 6.0 5.4	3	76  81	3.7		
1	2087 131 154 156	554 34 38 36	553 34 38 36	553 34 38 36	***	1	1	:::	•••		429 30 30 30	15500 15500 16000 15500	6.3 6.1 6.5 6.6	116 4 7 6	86 72 69	4·1 3·0 3·3	68 1 10	34 1 5

# Table 2.—CHARACTERISTICS OF HOUSING UNITS, BY BLOCKS: 1960—Con.

				All housi	ng units	by condit	ion and p	lumbing					Occu	pied hou	sing units			
				Sound				orating			Ow	ner occupio	ed ed	Ren	ter occup	ed		1.01
Blocks within census tracts	Total popu- lation	Total	Total	With all plumb- ing facil- ities	Lack- ing some or all facil- ities	Total	With all plumb- ing facil- ities	Lac some facil With flush toilet		Dilap- idated	Total	Average value (dollars)	Average number of rooms	Total	Average con- tract rent (dollars)	Average number of rooms	Occu- pied by non- white	or more per- sons per room
4 5 7 8 9 11 12 13	168 188 176 146 150 116 77 164 209 252	44 58 45 41 44 32 41 58	43 58 45 41 44 32 22 41 51 68	43 58 45 41 44 32 22 41 51 68		1			000		42 26 38 34 29 19 39 46 37	15000 17500 15000 16000 19000 14000 15000 15000 15500	6.3 5.5 6.5 6.5 6.5 6.5 6.5 6.5 6.5	2 31 6 6 15 3 3 1 4 28	85 75 83 75	4.2 4.2 4.0 3.7	16 1 2 6 20	3 2 1 1 6 1 2 2 6
517 5 6 7 8 9 10 11	*2072 57 146 175 18 94 55 132 33 272	703 17 50 67 6 28 21 43 11	664 16 48 64 6 26 16 40 11	638 16 45 61 6 26 16 40	26 3 3	38 11 13 25 3 4	27	10	1	1	290 13 26 16 10 8 21 8	13500 13000 11500 12000 12000	5.1 6.5 5.1 4.9 4.7 5.1 4.7 5.1	399 33 49 5 18 12 21 61	57 62 59 65 60 68 77	4.3 4.6 3.7 4.0 4.6 4.3 4.4 4.5		55 25 41 15
15 16 17 18 19 20	101 *212 318 103 110 246	37 64 105 38 47 75	34 64 105 34 44 66	34 59 100 30 44 65	5 5 4	3 4 3 9	3 ••• 2 3 4	2	***	•••	16 22 46 17 21 32	12500 22000 12000 13000	4.7 5.3 4.9 5.0 4.9 5.3	20 41 58 21 22 42	63 49 50 49 60 58	4.3 4.2 4.2 4.7 4.7	***	1 7 13 2 3 8
518 2 3 4 5 6 7	*1935 149 122 124 127 134 168 *160 152	561 40 39 32 31 37 49 47 40 33	553 36 39 29 31 37 49 47 40 33	549 34 39 27 31 37 49 47 40 33	2	3	3				463 32 33 30 27 30 44 38 34 26	15500 14500 14500 15500 15000 14500 15500 15500 16500	6.1 6.3 5.6 7.4 6.7 6.0 5.9 5.9 6.1 6.9	76662163654	84 80 65 77 66 96	3.5 3.0 3.0 3.0 3.0 4.8	116 1  5 5 6 6 13	36 35 4 2 1 4
10 11 12	238 249 205	74 73 66	74 73 65	74 73 65	•••	1	1	•••	•••	•••	65 57 47	15000 16500 19000	5.7 5.8 5.7	15 14	80 102 90	3.0 4.3 3.4	14 25 34	6 5 5
519	63 63	24 24	24 24	18 . 18	6			•••		•••	777	***	5.0 5.0	17 17	61	4.2 4.2	***	:::
520 2 3 5 6 7	*1487 112 104 83 **55 113 121 95 105 *128	407 29 26 22 10 32 32 29 31	407 29 26 22 10 32 32 29 31 33	407 29 26 22 10 32 32 29 31							330 25 21 21 5 28 30 23 18 22	16000 16500 17000 22000 16500 14500 16000 16500 17000	6.6 8.1 7.9 7.8 5.2 6.7 7.4 7.1 5.9 7.0	68 3 5 1 4 4 2 5 13	87 102  87 76 97	3.9 4.2  3.0 3.4 4.7	101 3 3 7 2 3 4 8 12	23 1 2 2 1 2 4 1
10 11 12	248 223 100	62 66 35	62 66 35	62 66 35	•••	•••	•••	•••	•••		55 58 24	14000 14500 14500	5.7 5.3	5 6 9	87 72 93	3.6 3.2 4.4	20 19 7	7 3
521 2 3 4 5 6 7 9	*2140 346 327 265 **111 175 293 *316 240	680 104 106 89 28 53 101 97 81	678 104 106 88 28 53 101 96 81	638 85 96 88 28 53 101 96 70	40 19 10	1	1	•••			360 68 45 42 11 16 45 46 69	13500 13000 13000 19000 19000 16000 11000 13500	5.654.63.63.29	315 35 60 46 17 37 54 51 12		4.8 5.3 4.9 5.0 5.0 4.4 5.0 5.3		34 5 2 3 3 7 5 7
11 12	28 5	9 2	9	9	:::	:::	:::	•••	:::	•••	8	16000	5.6		:::	:::	:::	:::
522 2 3 4 5 6 7 8	*1483 79 84 89 120 126 *80 128 214	413 21 20 22 32 31 20 32 33 59	408 21 20 22 32 31 20 31 32 59	408 21 20 22 32 31 20 31 32 59	•••	5	5				348 20 19 21 28 25 18 21 27 48	16000 17500 19000 18000 15000 17000 16000 17000 16000	6.6 7.0 8.1 7.5 6.2 6.6 7.4 7.8 7.3	50 1 1 3 5 2 7 3	77	4 • 1 • • • • • • • • • • • • • • • • • •	178 4 8 11 17 10 3 8 19	24 2 1 .3 3
11	221 255	71 72	70 70	70 70	:::	1 2	1 2		• • •	:::	57 64	15000 14500	6.0 5.9	9		3.7 4.1	31 29	

## Table 2.—CHARACTERISTICS OF HOUSING UNITS, BY BLOCKS: 1960—Con.

			Walter Invest	All housin	ng units	by condit	ion and p	lumbing					Оссі	apied hou	sing units			
				Sound			Deteri	orating			Ov	vner occupi	ed	Ren	ter occup	ied		1.01
Blocks within census tracts	Total popu- lation	Total	Total	With all plumb- ing facil- ities	Lack- ing some or all facil- ities	Total	With all plumb- ing facil- ities	some	king or all ities No flush toilet	Dilap- idated	Total	Average value (dollars)	Average number of rooms	Total	Average con- tract rent (dollars)	Average number of rooms	Occu- pied by non- white	or more per- sons per room
524 2 3 4 5 6 7 8	1882 51 174 172 165 177 188 177 203 184	495 158 158 158 158 158 159 159 159 159 159 159 159 159 159 159	479 15 47 52 33 39 51 48 48 47	477 15 47 50 33 39 51 48 48 47	2	10	10			1	382 12 38 37 27 37 39 33 33 38	16000 18500 19500 17500 19000 15500 16500 15000	6.6 6.7 6.9 6.5 7.4 6.6 6.5 6.0 7.0	98 38 12 62 12 15 14 12	81 87 87 84 70 73 84 86	3.9 3.1 4.2 4.5 3.9 3.5 4.1 3.4	291 7 39 29 18 26 29 28 34 33	40 6 3 4 3 4 5 4
11	104 175	32 46	31 43	31 43	***	1 2	1 2	***	•••	1	24 42	14000 14500	6.0 6.7	7 4	74	3.6	12 21	2 2
525 2 3 4 5 8 9	2045 238 208 222 268 78 21 2 153 240	689 78 76 80 82 26 7 1 51	656 76 76 80 70 13 2 ••• 51	625 69 76 71 69 13 2  50	31 7 9 1	21 2 10 4 5	19 10 4 5	2	•••	12 2 9	363 44 38 32 39 10 3	13000 11500  15500  13500 12500	5.46611555555555555555555555555555555555	310 33 35 47 42 15 4	63 62 63 74 61 53  60 68	4.3 4.5 4.9 3.9 4.5 4.1  4.1 4.3		30 2 1 2 5 3 1
11 12 13 14	94 130 280 111	43 46 80 40	43 46 80 39	43 46 78 34	2 5	•••	***	•••	•••	•••	10 34 54 24	11500 12500 13000	4.3 5.1 5.8 5.8	31 12 24 14	59 72 62 45	3.3 4.3 5.0 3.4	***	2 2 3 3
526 2 3 4 5 6 7 8	*1983 152 185 147 161 167 172 168 175 199	544 47 52 37 52 44 48 43 47 54	46 54 48	535 42 50 36 52 44 48 43 46 54	3 3	5 2 1 1 1	5 2 1 1		•••	1	398 37 28 25 43 35 30 26 39 43	15000 14000 14000 14000 14500 14500 14500 14500	6.4 6.4 6.0 6.0 6.2 6.2 6.1 6.9 6.5	129 8 21 11 7 7 18 16 7 8	84 83 72 86 91 86 78 74 95 113	3.9 3.4 3.9 3.6 3.1 3.5 3.8 4.8 4.8	356 26 15 22 44 33 34 23 35 37	52 4 6 7 2 5 5 6 3 7
12	131 *148	38 34		38 34		:::	:::	:::	•••	***	33 28	17500 18500	6.5 6.5	6	86	4.2	21 30	3
527 2 3 4 5 6 7 8	2714 43 181 280 256 218 222 114 406 40	919 14 66 94 91 81 66 38 132	63 50 69 77 62 38 116	751 8 58 39 67 66 62 38 115	42 4 5 11 2 11	95 2 1 35 16 4 4	57 1 10 12 3 4	38 1 1 25 4 1		31 2 9 6	374 7 23 18 31 27 26 22 62 4	13500 18000 19500 12500	5.1 5.0 4.9 5.2 4.8 4.7 5.1 5.2 5.5	514 7 40 74 58 44 39 15 67	51 49 42 35 44 52 59 61 58 56	4.2 4.3 4.0 3.9 4.0 4.3 4.4 5.3 4.6 3.8	1	75 1 6 11 11 4 7 2 9
10 11 12 13 15 17 18	233 114 183 40 73 72 69 170	84 38 57 14 24 28 20 54	28 57 13 24 27 20	62 26 55 12 24 27 20 54	3 2 2 1	16 9	16 3	6	•••	1	39 17 26 11 13 11 3	13500 9500 6500 12500	4.9 5.5 4.9 4.4 4.9 5.3	42 20 31 2 11 15 17	57 45 64 49 54 51 62	4.2 4.2 4.5 4.5 3.9 4.6 3.9		4 2 6 2 3  2 5
528 2 3 4 8 9	*1399 *260 122 114 37 55 12 114 106 48	400 55 36 30 11 18 6 33 35	55 35 26 7 12 6 32 34	26 7 12 6 32 34	***	20 1 4 4 6	4 4 6 	•••	•••		258 44 29 23 7 4 3 22 13	17000 16000 18500 19500  19000 16000 17000	6.4 7.1 5.8 6.6 6.4  6.8 5.9	137 9 7 7 4 12 3 11 22 3	81 96 80 90 83 82 82	3.7 4.1 3.1 3.6 4.2 3.7 3.4	259 40 26 24 11 7 1 28 13	37 6 5 3 
12 13 14 15 16	77 61 100 131 162	27 16 36 36 47	16 36 35	36 35	•••	1	· · · · · · · · · · · · · · · · · · ·	•••	•••	•••	15 5 25 30 28	17000 17500 15000 17000	6.1 6.0 6.6 6.3 5.9	12 11 11 6 19	62 89 90 74 76	3.4 3.6 3.6 3.5 3.8	13 10 25 25 28	3 4 1 2 2
529 3 6 7	196	33	68 23	63 21	5 2	17	17			1	103 8 15 7 12	10500	5.4 6.8 4.4 5.0 5.0	210 14 51 26 14	49 51 42 35 59	4.1 4.2 4.0 4.2 3.8	•••	33 6 8 3

# Table 2.—CHARACTERISTICS OF HOUSING UNITS, BY BLOCKS: 1960—Con.

				All housi	ing units	by condi	tion and p	olumbing		· · · · · · · · · · · · · · · · · · ·			Осс	upied hou	sing units	-		
Blocks				Sound			Deter	iorating			O.	vner occup	ied	Rer	iter occup	ied		10:
within census tracts	Total popu- lation	Total	Total	With all plumb- ing facil- ities	Lack- ing some or all facil- ities	Total	With all plumb- ing facil- ities	some	king or all lities No flush toilet	Dilap- idated	Total	Average value (dollars)	Average number of rooms	Total	Average con- tract rent (dollars)	Average number of rooms	Occu- pied by non- white	or more per- sons per room
9 10 11 12 15 16 17 20	152 10 30 68 44 62 56 65 1	48 4 9 24 12 21 20 19 17	48 9 18 12 17 19 18	48 9 18 12 16 18 18	1	6	6			1	16 2 9 3 5 9 8	9500	5.3 5.7 5.2 5.7 7.0	32 6 13 9 15 9	56 41 55 61 54 53 59	3.7 3.7 4.5 4.7 4.3 3.7 5.1	***	2 2 1 2
530 2 3 5 6 7 8	*2309 212 179 179 193 197 *238 226 133 107	645 63 54 54 55 55 52 37 28	595 59 50 48 48 52 54 52 35 26	593 59 50 48 48 50 54 52 35 26	2	50 4 4 6 6 3 1	50 4 4 6 6 3 1		0 0 0 0 0 0 0 0 0 0 0 0 0 0 0 0 0 0 0	•••	513 53 41 43 50 49 46 29 25	14500 16500 15500 16500 13500 14500 13500 13500 16500	6.5 6.2 6.3 5.9 6.7 6.6 7.0 6.5 6.7	121 10 13 10 4 6 7 5 7	79 87 87 83 70 85 89 90	3.6 3.9 3.1 3.0 3.5 3.3 2.8 4.1	248 22 28 19 11 19 28 30 18	45 2 2 3 3 4 4 2 3
10 11 12 13	118 168 161 72 126	41 50 44 24 34	41 44 29 23 34	41 44 29 23 34	•••	6 15 1	6 15 1	***	•••	•••	26 26 25 21 33	14000 14000 15500 13500 14000	6.0 6.8 6.5 6.7 6.4	13 23 17 2 1	72 84 56	3.9 4.3 3.3	9 22 14 •••	1 3 9 1 5
532 2 3 4 5 6 7 8	*1955 125 144 141 146 103 59 130 110 98	546 32 37 38 38 31 15 29 30	545 32 37 38 38 31 14 35 29	545 32 37 38 38 31 14 35 29		1	1				416 29 36 37 27 27 15 26 20 23	16500 16000 16500 15500 15000 16500 17500 16500 18000	6.0 6.2 5.9 6.1 5.9 5.7 6.8 5.7 5.9	121 3 1 1 1 1 4	98 86 100	3.5 3.4 4.0 3.8	167 5 9 3 12 16 10	43 3 2 4 1 5 3
10 11 12 13 14 15	117 230 135 95 *166 49 107	34 75 37 32 41 14 28	34 75 37 32 41 14 28	34 75 37 32 41 14 28	•••	•••	•••	•••	•••	•••	12 57 21 28 22 11 25	20000 16500 16000 16000 15500 16000 16500	6.0 5.6 5.6 6.1 6.3 6.7	22 18 16 2 15 1	101 79 112 128	4.5 3.2 4.6 4.7	5 24 17 11 21 8	1 2 5 11 2
1 2 3 4 5 7 8 9	*1714 140 9 141 215 167 175 114 88 95	477 37 5 44 63 47 50 32 23 27	475 37 4 44 63 47 50 31 23 27	475 37 4 44 63 47 50 31 23 27	•••	1	1		•••		370 30 4 36 46 40 47 31 16 24	16000 16500 14000 17000 17000 16000 13500 17500	6.1 6.1 5.8 6.8 6.2 5.7 6.6 6.4	103 6 1 8 17 7 3 1	98 86 74 72 79	3.5 3.2 3.4 3.2 3.3	17	37 4 2 5 1 2 1 2
11 12 13 14 15	169 93 43 74 *153 38	41 26 13 17 44 8	41 26 13 17 44 8	41 26 13 17 44 8			•••	• • •	•••		39 19 8 12 10	16500 17000 15000 16000 15000 19000	6.0 5.9 5.8 5.9 6.1 6.6	2 7 4 5 32	91 85 135	3.3 3.6 3.4	4 1 3	2 5 3 9
535 4 5 6 7 22 23 24	*1341 4 64 116 97 182 124 78 270 268	461 15 40 34 66 36 29 99	175 13 37 26 52 11 8 2 7	172 13 36 26 52 11 8 2	1	282 2 3 8 10 25 21 97	260  2 3 2 9 25 20 89 88	22  6 1  1 8 2		4	127 1 15 8 24 8 13 15 28	11500 12000 11000 13000	5 • 1 • • • • • • • • • • • • • • • • • •	314 14 25 24 40 28 16 77 61	47 68 61 42 40 49 46 40 50	4.3 4.5 4.0 4.4 4.2 5.1 4.4		50 5 3 4 4 8
26 27 28	*115 11 12	36 4 4	12	12		24	20	4	•••	:::	11		5.5	24	49	4.B	:::	4
536 2 3 4 5 6 7	1840 157 96 148 73 68 24 140 148	528 48 31 44 19 20 11 40 44 42	526 47 31 44 19 20 10 40 44 42	526 47 31 44 19 20 10 40 44 42	•••	2	1	•••	•••		422 37 23 29 13 15 9 35 40 38	16000 16500 16000 15500 20000 17000 15000 15500 15500	6.5 6.5 6.6 5.8 6.0 7.0 6.8 6.7 6.5	104 11 7 15 6 5 2 4 4	85 91 85 81 80 91	3.8 3.8 4.1 3.8 4.3 3.6	2	29

Table 2.—CHARACTERISTICS OF HOUSING UNITS, BY BLOCKS: 1960—Con.

					ng units	by condi									sing units		r	
Blocks	m- ,		<u> </u>	Sound	1	-	Deteri	orating			0,	vner occupi	ied	Rer	iter occup	ied		1.0
within census tracts	Total popu- lation	Total	Total	With all plumb-	Lack- ing some or all	Total	With all plumb-		king or all litics	Dilap- idated	Total	Average value	Aver- age num-	Total	Average con- tract	Aver- age num-	Occu- pied by	mo
				facil- ities	facil- ities		ing facil- ities	With flush toilet	No flush toilet		Total	(dollars)	ber of rooms	Total	rent (dollars)	ber of rooms	mon- white	ro ro
10 11 12 13 14 16	18 161 148 112 116 103 164	5 44 38 28 35 29 50	5 44 38 28 35 29 50	5 44 38 28 35 29 50		• • •	•••		0 0 0 0 0 0 0 0 0 0 0 0 0 0 0 0	•••	4 37 35 27 28 23	17000 15500 16500 15500 15000 15000	6.5 6.8 7.6 6.0 6.0	1 7 3 1 7 6 21	75 *** 85 82 103	3.4 3.7 3.0 4.0	1	
38 2 3 4 5 6 7 8	1617 125 137 111 108 81 76 43 106	449 37 32 30 33 23 23 24 30 41	447 37 32 30 33 23 23 14 30 41	447 37 32 30 33 23 23 14 30		2	2	# 0 4 0 4 0 0 4 0 0 0 0 0 0 0 0 0 0 0 0 0			357 28 27 27 27 20 17 12 21	15500 15500 16500 18500 16500 15000 17500 14000	6.7 6.5 7.0 7.6 6.6 6.7 5.6 7.4 6.1 6.7	85 85 85 63 62 80	103 254  84  77	3.4 3.6 3.6 2.5 3.0 3.3 3.5	1	
10 11 12 13 14	129 113 151 147 144	36 29 39 38 44	36 28 39 38 43	36 28 39 38 43	•••	1	1	•••	•••	•••	28 27 31 31 31	15000 14500 14500 14500 14500	6.7 6.5 6.4 6.7 6.8	6 2 8 6 12	92 76 83 90	3.7 3.1 3.5 3.3	***	
20 12 13 14 15 16 17 18	1183 31 36 426 82 31 206 145 42 136	400 12 12 151 29 8 75 39 13 46	316 126 126  8 75 39 13 35	316 12 6 126 126 75 39 13		83 6 25 29	83 6 25 29		•••	1	166 1 25 6 7 43 36 11 34	17500  19500 20000 18500 18500	5.4  5.1 3.8 5.9 5.1 6.2 5.9	226 11 10 123 20 1 31 31 2	52 38 32 46 47  82 	3.9 4.3 3.9 3.8 3.8 3.5	1	
0	*3262	1017	1010	2	-	13	13	•••	•••	***	2	•••	•••	13	46	4.3	•••	
1 2 3 4 5 6 7 8	87 96 *120 128 96 71 61 77 113	27 33 42 38 36 19 20 21	27 33 40 38 35 19 20 21	1005 27 33 40 38 35 19 20 21	5	2	2			1	689 8 18 16 30 23 15 14 14 29	15000 14000 15500 15500 15500 15500 15500 16500	6.1 5.6 5.7 5.8 5.7 5.8 5.9 5.5 5.5 5.6	304 18 14 25 8 10 4 6	85 136 93 73 194 78 ••• 94 81 64	3.7 4.7 3.9 3.4 3.3 4.0 3.7 4.3	1	
10 11 12 13 14 15 16 17	67 102 109 100 72 52 148 129 155 92	22 28 34 33 25 19 64 30 50	22 27 34 33 25 19 64 30 49 27	22 27 34 33 25 17 64 30 48 27	2	1	1			•••	12 24 24 23 23 12 15 27 31	13500 12000 13000 14000 14000 1500 15500 14000 19000 12000	5.6.2 5.8 6.3 5.4 6.4 6.4 6.5	10 4 9 4 1 7 49 3 19	89 74 66 63 77 56	4.1 4.1 3.9 3.2 4.2 4.5	1	
20 21 22 23 24 25 26 27 28	221 181 68 178 144 87 68 181 170 **83	68 57 19 50 45 22 45 24 63	68 57 19 49 45 25 22 49 63	68 57 19 49 45 25 22 49 63		1	1		000		52 48 19 45 38 23 19 40 26	16000 15500 17000 16500 14000 12500 14000 15000 14500 14000	6.5 6.1 7.0 6.6 6.2 6.2 6.6 5.7	14 7 5 5 2 3 8 35 3	91 84 ••• 92 ••• 62 100	3.7 3.1 3.4 3.6		
30	**6	•••	•••	•••	•••	•••	•••	•••	•••		•••	•••			•••			
1	5 5	2 2	:::	•••		:::	:::	•••	•••		:::	•••		:::	:::	:::	:::	
1 2 3 4 5 6 7 8	4526 92 125 124 106 114 74 31 36 81	1375 31 32 29 37 32 19 10 14	1349 26 28 27 36 32 19 10 14 20	1344 26 28 27 36 32 19 10	5	21 5 3 2 1	20 5 3 2 1	1		5	1044 28 31 28 23 25 17 8	15000 15000 14000 14500 17500 17500 17500 20000	6.2 5.8 5.9 6.5 6.5 6.9 6.9	308 2 1 1 14 7 2	77 69 89	3.9	5	
10	104 38 88	37 12 29	37 12 29	35 12 29	2		•••		•••	•••	20 29 10	18000 16500 17000	6.6	7 2	83	3.3	1	

## Table 2.—CHARACTERISTICS OF HOUSING UNITS, BY BLOCKS: 1960—Con.

***************************************				All housi	ng units	by condi	ion and p	olumbing	71 . · · · · · · · · · · · · · · · · · ·		ſ		Occ	upied hou	sing units			
bi. i				Sound			Deter	orating			Ov	vner occup		r <del></del>	iter occup			,,,,
Blocks within census tracts	Total popu- lation	Total	Total	With all plumb- ing	Lack- ing some or all	Total	With all plumb- ing	some faci	king or all lities	Dilap- idated	Total	Average value	Aver- age num- ber	Total	Average con- tract	Aver- age num- ber	Occu- pied by non-	1.01 or more per- sons
				facil- ities	facil- ities		facil- ities	With flush toilet	No flush toilet			(dollars)	of rooms		rent (dollars)	of rooms	white	per room
13 14 15 16 18 20 21 22	111 40 78 147 70 88 147 54 77	38 13 23 43 21 21 44 21 24	38 13 23 43 19 20 42 21 24	38 13 22 43 19 20 42 21 24	1	1	1 1			1 2	31 8 12 39 20 19 41 7 24 37	14500 15000 13500 13500 13000 14000 16500 13000	6.0 6.0 6.2 6.1 5.8 6.1 5.7 6.3 5.5	7 3 9 3 1 2 3 14	90 73 75	3.6		1 1 2 2 1 1
24 25 26 28 29 30 31 32	14 154 191 208 146 137 124 118 137	44 44 58 54 41 45 40 34 35 23	44 57 54 41 45 39 34 35	44 57 54 41 45 39 34 35	***	1	1			1	38 48 50 39 36 36 29 29	15000 13500 14000 14000 13000 13000 15000 17500	6.1 6.2 6.3 6.4 6.2 6.3 6.2 7.0	6 10 4 1 8 3 5 6 3	76 71 77 77	3.7 3.1 3.2 3.5	1	34221
34 35 36 38 40 42 43	79 96 177 108 149 137 138 106 117	22 34 60 39 53 41 44 39 35	22 34 58 36 53 40 44 39 35 38	22 34 58 36 53 40 42 39 35 38	2	1	2 3	1		•••	19 15 26 17 21 30 33 16 24 28	15500 15500 16500 15500 15000 14500 14000 14500 15500	6.4 6.7 6.7 6.9 5.5 6.0 6.4 6.6 6.3 6.3	3 19 30 20 29 10 11 23 11	69 80 72 71 65 83 77 72 85	3-5 4-5 4-1 4-2 4-2 3-6 3-5 5-3	I	1 2 1 4
1 2 3 4 5 6 7 8	*2600 337 301 300 234 125 38 75 79 160	923 126 102 97 88 47 9 32 37	753 126 102 70 68 47 9	748 124 100 70 67 47 9	5 2 2	170 27 20 32 37 53	161 27 17 30 33 53	3			377 41 37 26 48 39 5 6 6	16000 8500 16500 15500	5.3 5.4 5.4 5.5 6.0 4.0 5.7	521 80 64 68 39 5 4 26 29	53 48 57 57 59 77 35 40 49	4.2 4.2 4.7 4.8 4.3 3.0 4.0 4.1 3.8		70 11 8 8 3 1 4 2
10 11 12 13 14 15	**76 333 189 101 112 140	24 115 65 42 36 43	23 115 65 42 36 43	23 115 65 42 36 43	•••	1	1	•••	•••	•••	8 25 24 31 34 37	16000 18000 15500	4.5 4.8 4.7 5.4 6.0 5.6	14 87 41 10 1 6	67 51 63 60 •••	4.5 4.2 3.7 3.3	•••	2 10 5 1 1 2
545 2 3 4 5 7 8 9	3420 249 295 305 216 219 457 472 430 546	1229 96 106 113 77 84 158 178 146 177	1214 96 105 113 77 81 147 178 146 177	1051 60 79 79 65 81 147 176 137 140	163 36 26 34 12  2 9 37	15	15				203 21 19 26 18 19 24 22 18 25	15000 16000 16000 16000	4.6 5.0 4.4 4.4 4.5 5.1 4.4 4.5 4.6	1005 70 87 87 57 57 63 132 152 126 152	51 41 47 49 47 50 55 54 53 52	4.29 4.13 4.13 4.49 4.13 4.49 4.18		99 9 8 7 6 7 11 15 19
547 2 3 4 5 6 7 8 9	3562 278 237 261 282 178 508 424 386 341 323	1334 114 99 104 107 73 175 150 136 129	1237 95 73 97 64 73 175 148 136 129	1137 87 72 93 62 70 169 111 136 129	100 8 1 4 2 3 6 37	97 19 26 7 43	70 15 14 5 35	27 4 12 2 8			292 24 24 21 21 11 21 29 41 42	13000 8500	5.2 1.8 5.1 4.8 5.3 5.3 5.3 5.3 5.3 5.6	1020 89 75 82 83 62 153 117 92 84	53 45 50 49 48 46 62 49 64 63	4.1 4.7 4.0 4.1 4.4 4.0 4.1 4.5 5.2 5.4	2	53 8 4 5 2 13 4 4 3
548 2 3 4 5 6 7 8 9	2086 137 101 223 9 101 104 118 208 226	602 46 35 69 4 33 28 31 61 69	602 46 35 69 33 28 31 61 69	599 46 34 69  33 28 31 61 67	3						514 34 21 52 ••• 29 24 28 53 56	15000 16000 15500 17500 15500 15500 15500 14500 14500 14500	6.2 6.5 6.0 6.0 6.6 6.0 6.7 6.3 6.0	84 12 14 16 • 4 4 3 8 12	87 70 90 99  80 87	3.7 3.3 3.5 4.1  3.5 3.5	2	18 4 1 1 5

#### Table 2.—CHARACTERISTICS OF HOUSING UNITS, BY BLOCKS: 1960—Con.

				All housin	g units	by condit	ion and p	lumbing					Осси	pied hou	sing units			
DI I				Sound			Deteri	orating			Ov	ner occupie	ed	Rer	ter occup	ied		1.01
Blocks within census tracts	Total popu- lation	Total	Total	With all plumb- ing facil- ities	Lack- ing some or all facil- ities	Total	With all plumb- ing facil- ities	Lack some facil With flush toilet	or all	Dilap- ida ted	Total	Average value (dollars)	Average number of rooms	Total	Áverage con- tract rent (dollars)	Average number of rooms	Occu- pied by non- white	or more per- sons per room
12	298	83	83	83	•••			•••	•••	•••	80	15500	6.0	2	•••	•••	•••	1
549 2 3 4 5 6 7 8 9	*4120 408 213 291 266 304 *356 459 403	1587 152 86 118 99 107 142 187 183 152	1481 152 84 115 96 105 142 143 183 152	1448 152 84 115 95 105 142 141 176 139	33 ••• 1 2 7 13	98 2 3 2 3 2 38	93 2 3 3 36	5	0 0 0 0 0 0 0 0 0 0 0 0 0 0 0 0 0	6	214 17 15 22 17 26 25 21 12 18	18500 20000 16000 19000 18500	5.0 5.1 5.0 4.8 4.8 5.4 4.8 5.4 4.9	1345 135 71 95 80 78 114 161 167 133	58 61 50 45 59 61 64 56 58	4.7 5.0 4.6 4.2 4.3 5.1 4.6 4.7 4.6 4.8		51 7 1 5 8 3 2 5 5 4 3
11 12 15	187 385 19	71 149 7	55 114 6	55 112 2	2 4	16 33 1	15 31 1	1 2	•••	2	8 17	18500	5.0 4.8	62 127 6	65 65 48	4.7 4.8 3.7	:::	2 5 1
551 2 3 4 5 7 8 9	*4216 26 236 227 *491 578 515 361 303 273	1629 11 99 78 188 204 198 128 121	1629 11 99 78 188 204 198 128 121	1525 10 86 78 182 197 197 128 115	104 13 6 7 1				***		216 *** 36 25 24 23 22 14 11 24	22000	5.1 5.4 6.3 5.0 5.0 5.0 5.1 4.7	1399 11 60 50 163 180 175 114 108	51 61 63 62 67 62 59	4.8 4.0 5.1 5.2 4.8 5.0 4.7 4.7		38 34 32 44 1
10 11 12 13 14	163 19 60 472 492	75 8 29 180 193	75 8 29 180 193	56 5 21 174 184	19 3 8 6 9	***		•••	•••	• • • •	14 17	•••	4.3 4.7 4.7	68 8 29 166 176	65 44 60	3.0 5.0		1 2 4 8
552 2 3 4 6 7 8 9	*2453 121 92 45 84 136 *292 147 111	757 33 27 17 27 41 97 40 35	757 33 27 17 27 41 97 40 35	755 33 27 17 27 41 97 40 35	2		•••		•••		351 25 23 14 20 6 19 11 8	18500 30000 24000 21000 23000 22000 25000 25000 23000 21000	6.2 7.3 6.1 6.2 6.5 6.3 5.8 6.4 6.4	385 5 4 3 6 35 78 29 26	95 124 119 117	3.6 3.7 3.8 3.7 3.7		78 *** 1 *** 1 6 17 8 6
11 12 16 17 19 20 21 23	161 142 28 80 27 27 83 87 153	60 60 11 27 8 8 32 28 42 34	11 27 8 8 32 28 42 34	34	2					•••	7 11 8 7 19 20 33 29	23000 17000 15000 15000	5.4 5.6 6.1 6.4 6.5 5.2 6.2	9	106 70 70 75 122	3.2		10 4
24 25 26	99 109 **192	28 30 31	30		•••	•••						16000	5.8 6.1 5.9	2	2   •••			3 2
553 3 4 5 6 7 8	65 78 65 *194 398 198 505	27 28 74 169 84 201	27 28 72 169 84 200	68 135 70 197	14	2	1	1	• • •		22 39 34 57	14500 8500	4.9 ••• 4.8 5.1 4.9 5.2 3.9	23 24 47 128 49	44 47 7 91 3 52 9 61	5.4 3.0 4.0 4.0	3	4
554 2 3 4 5 7 8	197 124 269 348 321 104 123	71 39 71 94 96 30	71 39 70 93 95 95 30 36 31	71 39 70 93 95 36		1	1 1				1136 65 87 25 25	24000 19500 17000 16000 16000 16000 14000	4.6 6.0 6.1 6.0 6.2 5.0 6.3	5	7 96 5 87 7 84 5 76 5 76 5 55 6 100	3 · · · · · · · · · · · · · · · · · · ·	7	7 1 7 3 3 1 4 4
10 11 12 13	231	86	86	86							1	15500	6.3	8	7 8	3 · 3 ·	9 6	• • • •
555							3 1											32

#### Table 2.—CHARACTERISTICS OF HOUSING UNITS, BY BLOCKS: 1960—Con.

<del>50-1</del>	<b></b>			All housi	ng units	by condit	ion and p	lumbing					Осси	pied hou	sing units			
n' '				Sound			Deteri	orating			Ow	mer occupio	xd	Ren	ter occup	ied		1.01
Blocks within census tracts	Total popu- lation	Total	Total	With all plumb- ing facil- ities	Lack- ing some or all facil- ities	Total	With all plumb- ing facil- ities	Some facil With flush toilet	or all	Dilap- idated	Total	Average value (dollars)	Average number of rooms	Total	Average con- tract rent (dollars)	Average number of rooms	Occu- pied by non- white	or more per- sons per room
2 4 5 6 7 8	267 196 173 *156 311 379	96 66 61 62 118 149 7	96 66 53 62 118 149 7	90 63 25 62 118 147 6	6 3 28  2	8	1	7		•••	38 25 3 17 30 48	14500 15500 11500 11000 12500	6.0 5.9 5.2 4.9	57 39 55 43 88 97 6	61 65 41 54 58 52 40	5.0 5.0 3.9 3.9 3.6 4.1 3.3	1	2 2 8 1 13 4
556	1971 240 200 245 241 215 232 89 120 92	597 69 63 78 77 64 68 28 34	595 67 63 78 77 64 68 28 34	591 67 63 78 77 62 68 26 34	2	2 2	2 2				545 68 59 66 62 57 63 26 32	15000 14000 15000 16500 16500 15000 15000 14000 13500 14500	5.9 6.1 5.6 5.7 6.0 6.0 5.9 6.1 6.1	48 42 12 14 6 5 2	94 117 92 72 83	3.4  3.5 3.5 2.8 3.0		23 2 6 6 4 3
10 11 12	94 97 106	27 30 31	27 30 , 31	27 30 31	•••	•••	:::	•••	•••	:::	26 29 30	15500 13500 15500	6.4 5.2 5.3	1 1 1	:::	•••	•••	1 1
557 2 3 4 5 6 7	3457 115 166 84 160 34 208 459 456 381	1296 40 66 30 59 10 71 174 175	1203 25 49 24 38 4 70 173 175	1109 25 49 23 38 4 60 118 159	94 1 10 55 16	91 15 16 6 21 1	90 15 16 6 21 6	1		1	352 13 32 17 13 1 7 27 22 44	17000 15500 25000 17500 21000	5.4 5.2 5.5 6.0 5.8  5.1 4.5 4.9	940 26 34 13 46 9 64 145 153 98	59 73 56 66 59 54 56 49 54	4.4 4.8 5.5 5.5 4.7 5.1 4.5 4.8	***	64 2 3 2 1 4 12 6
11 12 13 14	424 197 152 108 238 275	157 84 54 39 98 97	157 84 38 30 98 96	155 82 38 30 92 94	2 2  6 2	15 9	15 9		•••	1	43 25 30 13 23 42	16000 12500	5.5 5.0 5.8 6.0 5.3 5.6	114 59 23 26 75 55	67 59 56 61 71 64	4.0 3.8 4.0 4.9 3.7 4.9	•••	15 2 3 1 6 3
558 2 3 4 5 6 7	1666 112 122 113 100 84 91 130 56	486 34 35 32 29 29 33 34 15	486 34 35 32 29 29 33 34 15	483 34 35 32 29 29 33 34 15	3						427 29 26 29 29 27 27 34 14	15500 13500 15500 16000 14000 14500 15500 15000	6.2 5.8 6.2 6.5 5.7 5.7 5.9 6.4 6.6	55 5 9 3 2 6	73 76  48	3.8 3.6 3.7  2.8		22 1 4 1 1 2 3
10 12 12 13 14	138 81 57 167 186 166	37 24 17 48 53 50	37 24 17 48 53 50	37 24 17 48 50 50	3	•••	•••	•••	•••		33 22 17 40 43 41	13500 15500 16500 17500 16500 17000	6.3 6.5 6.7 6.6 6.1 6.3	3 2 ••• 7 9 8	81 69	4.9 3.7 3.3	•••	3 ••• 2 4
559 2 3 4 5	1073 122 197 499 70 185	391 39 68 186 26 72	387 38 68 183 26 72	371 38 64 171 26 72	16 4 12	3 1 2	1	2	•••	1	81 13 19 32 5	13000 13500 14000	4.7 5.2 4.6 5.0 4.0	300 26 49 148 21 56	53 49 58 55 52 44	3.9 4.7 4.6 3.6 3.0 4.1		36 4 4 19 3 6
560 2 3 4 5 6 7	*1540 36 99 13 104 24 70 89 67	434 13 29 4 35 8 20 23 18 33	434 13 29 35 8 20 23 18 33	434 13 29  35 8 20 23 18 33	***						353 7 26 26 6 20 23 16 27	15500 18000 14500 14500 16000 21000 14500	6.2 5.3 5.7 6.0 6.2 6.1 5.9 5.7 6.0	78 6 3 6 2		4.0 3.0 4.7		23
10 11 12 15 16 17 18 19	172 91 **81 107 77 8 62 76 156	55 27 19 28 19 3 19 17 41 23	55 27 19 28 19 19 17 41 23	55 27 19 28 19 19 17 41 23						8 8	42 19 16 19 18 ••• 15 14 36	15500 14000 16500 15500 14000 15500 15000 15000	6.2 5.8 6.5 6.8 6.6 6.3 6.7	13 8 3 9 1 •••4 3 5 2	86	6.0	6 0 0 6 0 0 6 0 0 6 0 6 0 6 0 7 0 8 0 8 0 8 0 8 0 8 0 8 0 8 0 8 0 8 0 8	3 1 1 1 1 4 1 4

#### Table 2.—CHARACTERISTICS OF HOUSING UNITS, BY BLOCKS: 1960—Con.

=====				All housir	g units l	by condit	ion and pl	umbing			<del></del>		Occu	pied hou	sing units			
				Sound			Deterio	orating			Ow	ner occupi	ed	Ren	ter occupi	ied		
Blocks within census tracts	Total popu- lation	Total	Total	With all plumb- ing facil-	Lack- ing some or all facil-	Total	With all plumb- ing facil-	Lack some facili	or all ties No	Dilap- idated	Total	Average value (dollars)	Aver- age num- ber of	Total	Average con- tract rent	Average number of	Occupied by non- white	f.01 more per- sons per
				ities	ities		ities	flush toilet	Hush toilet				rooms		(dollars)	rooms		room
561 3 4	36 •••	11 1 1	10	10	•••	•••	•••	•••		1	•••	•••	•••	9	***	5.8		
5•••	5	1	***	:::			•••	•••	• • •	•••	• • •	:::	:::	•••	:::	•••	:::	::
10	4	1	***	:::	• • • • • • • • • • • • • • • • • • • •	:::	:::	***	•••	• • • •	***			***	***	***	:::	::
12	3	1	***	:::	•••			•••	• • • •	•••	:::	:::	•••	•••	:::	***	:::	1
15	8 6	1	•••	•••	•••	,	•••	•••	• • • •	•••	• • • •	•••	•••			•••	•••	
562	1318	388	385	383	2	3	3		•••	•••	335	15000	6.3	48	84	4.2	.,.	
2	76 131	28 37	28 37	28 37	•••	• • • •	:::	•••	• • •	***	20 30	13500 16000	5.9 5.6	7		3.9 4.5	:::	
3 4	105	36 35	36 35	36 35	•		:::	•••	• • • •	:::	30 34	14000 14500	6.7	1	***	3.2	:::	١.
5	128 97	41 26	41 26	39 26	2			•••	:::		33 26	15000	6.6	6		2.5		١.
7••• 8••• 9•••	99 93	28 26 24	27 25 24	27 25 24		1	1	•••		•••	24 25 23	15000 14500 17000	6.6	1 1	•••		***	١.
10	104	31	31	31				•••	•••		25	16000	6.8	6	1	4.5		
11 12 13	92 104 71	26 29 21	25 29 21	25 29 21		1	:::	•••	•••		20 27 18	15500 14500 16000	6.0 6.3 6.2	6 2 3		5.8	:::	'
564	1565	533	511	501	10	22	21	1	•••		239	15500	6.4	286		3.7	1	
2	70 101	20 28	20 28	20 28	:::				• • • •	•••	14 23	17500 15000	7.4	5	117	5.0		1
3 4 5	94 70 118	36 17 36	36 17 36	36 17		:::			:::	***	13	17500	6 • 6 7 • 5	27	•••	3.3	:::	۱ ٔ
6	189	79	79 29	36 79 29				:::	:::	:::	32 15 19	15000	5.8 6.8 5.7	64 10	81	3.2		
8 · · ·	57 200	18	17	17	10	1 1	1 1			• • • • • • • • • • • • • • • • • • • •	12		5.7	6 83	66	4.0		١.
10	154	48	42	42	•••	6	5	1	<b></b>		31	14500	5.9	17	80	4-1	,1	
11 12 13	83	24	24		***	14				•	1 17 15			29 7 5	83			
14	189			55	:::	:::	***	:::	:::	:::	33			22				l
565	783 157	52	52		2	7			:::	:::	150 28	12500	5.8	111	60	4.8		
2 3 4	141 18 120	) 6	6	6	:::	4			:::		26 3	• • •	• • •	25			1	
5	103	36	36	36	•••	2	•••	1			18 25 20	17000	5.3	11	61	4.4		
8	59	17	17	17							13	11000				• • • •	.,,,	
10	32	14	14	14	•••	•••	•••	•••	•••		8	•••	4.5	5	48	3.6	' '''	
566						•••		***	•••	***	6			1				'
1 2	79	21	21	21	•••	2					269 19	16500	6.4	1		3.8		1
3 4	149 *147	66	66	64	2		•••				13	16000	5.8	53	64			1
5 6	7				•••	• • • •	1					•••	•••		.   •••			
7 8	115	5 33	33	33	:::			:::		•••	30		***					
9	100	37	37	36	. 1		1		•••		26	15000			5	•••		1
11	91	30	)   30	29	1		.∥	***	•		24 17	17000 27000	6.3	1 5	75	4 • 2	5   •••	1
13 14 15	41	20	19	17	2	.   1	.   1	•••	•••		1	19000	6.7			3.4		١.
567							11											
3	26:	2   90	90	90	•••	• • • •				• • • •	41	10500	5.6	48	B 60	) 4•9	)	• ]
5	28	5 102	2 102	102	2   •••		. ]		•••	• • • •	48	18000	5.9	52	2 66	5 5	5   •••	• ]
6 7	18- 14	6 60	D   59	59	·	. [ _ 1	L   1			• • • •	52	15500	6.8	1 (	B 76	4 . 6	5	.
8.,. 9	• 7	3 2	5 2	5 2	3		•   •••		•	.	11	L	6.5	5   14	4 74	5.4	4	•
10				- 11						.   ,	28	13500	6.5	1.	7 60	4.	s :	2
11	•   1B	51 6	2   6	1   6	L   •••	•   .	1 1		.   •••	•   •••	30	o   •••	. 5.5	5 3:	2 7:	ι  5•6	) · ·	• 1

# Table 2.—CHARACTERISTICS OF HOUSING UNITS, BY BLOCKS: 1960—Con.

	T	T		All housi	ng units	by condi	tion and p	olumbing					Осс	apied hou	sing units			
				Sound			Deter	iorating			Ον	ner occupi	ed	Ren	ter occup	ied		10.1
Blocks within census tracts	Total popu- lation	Total	Total	With all plumb- ing facil-	Lack- ing some or all facil-	Total	With all plumb- ing facil-	some	king or all lities No flush	Dilap- idated	Total	Average value (dollars)	Aver- age num- ber of	Total	Average con- tract rent (dollars)	Average num- ber of	Occu- pied by non- white	or more per- sons per
		-		ities	ities		ities	toilet	toilet				rooms		(4011-14)	rooms		TOOM
12•••	191	62	62	62	•••	•••	•••	•••	•••	•••	28	15500	5•8	33	70	4.8	•••	2
568 2 3 4 5 6 8 9	3269 97 19 46 52 74 27 24 27 60	1001 26 6 21 16 24 7 10 12	959 22 5 21 15 22 7 10 12	953 22 5 21 15 22 7 10 12	6	41 4 1 2	41 4 1 2			1	667 24 12 15 11 7 3	16000 14000 15000 15000 15000 13000	6.2 6.0 5.6 6.4 6.1	305 2 1 2 10  7 12 5	95 173 56 44	4.0 4.9 3.1 3.3 4.0	1	63 2 2 3 2
11 12, 13 14 15 16 17 18	156 114 78 90 109 72 37 19 27	53 39 27 31 26 21 11 8 9	53 39 27 30 25 20 9 8 9	53 34 27 30 25 20 9 8 9	5	1 1 2	1 1 2		0 0 0 - 0 0 0 0 0 0 0 0 0 0 0 0 0 0 0 0	•••	27 9 16 26 25 17 10 5 8 25	13500 14500 15000 12000 14000 14500 16500 17500	4.1 5.4 6.2 5.9 6.1 5.8 6.0 5.8	26 30 10 5 1 4 1 1 1	107 103 179 68	4.0 3.8 4.7 2.8	1	3 3 3 1 1
21 22 23 24 25 26 28 31	37 112 148 125 51 3 87 35 54 86	10 28 46 33 12 1 21 12 17 30	10 28 46 33 12 21 12 17 30	10 28 46 33 12 21 12 17 30							9 18 32 27 12 15 7 12 17	23000 22000 16000 15000 15000 14500 16000 17500	7.6 6.9 6.7 6.2 6.3  6.4 5.4 5.8	1 10 14 5  6 4 5	206 79 77 73 79 88	4.5 3.6 4.2 3.5 4.0 4.1		2 2 2 2 2 1 1 1 1
32 33 34 35 37 38 39 40	89 86 99 82 63 38 114 86 45 21	22 29 25 26 21 11 40 23 16	22 29 25 26 19 10 40 23 15	22 29 25 26 19 10 40 23 15		2 1	2 1				14 11 15 17 15 10 17 16 13 5	15000 17500 16500 18500 17500 17500 14500	6.4 5.6 5.8 6.3 7.1 7.1 7.1 6.8 5.8	8 17 10 9 5 1 23 6 3	64 61 96 85 71 68 83	4.4 3.7 4.6 4.0 4.4 3.1 4.3	1 1	4 2 2 1 1 5 1
42 45 45 47 48 49	83 67 32 97 57 51 125 71	29 24 7 33 13 15 34	29 24 7 17 10 15 28	29 24 7 17 10 15 28 19		15 3	15 3		• • • •	1	20 22 5 9 10 11 32 18	19500 19000 16500 14500 17500 14000 18500	6.4 5.4 6.4 5.8 6.2 6.6 6.3 7.0	9 1 2 22 3 1	86 51	3-4 4-0	1	1  6 1 1
569 2 3 4 6 7 8 9	1786 91 69 90 106 79 156 156 144	621 30 23 31 36 31 54 50 55	621 30 23 31 36 31 54 50 55	621 30 23 31 36 31 54 50 55		•••			•••		466 18 18 19 20 23 41 42 43	15500 14500 15500 13500 15000 14500 16000 15500 16500	5.6 5.4 5.6 5.6 5.7 5.8	152 12 5 12 16 8 13 8 12	74 70 64 85 81 73 76 65	4.1 4.2 3.6 5.1 5.1 5.0 4.8 5.7 3.7	•••	15 2 1 1 
10 11 12	175 316 245	68 112 78	68 112 78	68 112 78	:::	• • • •	•••	:::	:::	• • • • • • • • • • • • • • • • • • • •	52 86 62	15500 15500 15500	5•8 5•8 6•0	15 24 16	74 71 77	3.2 3.2 3.4	•••	4 3 1
577 2 3 4 5 7 8	3527 246 431 374 31 14 51 84 261	1340 87 168 153 11 6 22 39 95	1292 87 168 146 11 4 17 33 83	1207 85 156 145 11 3 14 22 56	85 2 12 1  1 3 11 27 6	48 7 2 5 6 12	22	26  5  2 5 6 6			425 37 17 18 6 2 2 8 22 14	15000	5.4 5.5 5.2 5.0 5.0 3.9 5.0	893 49 151 133 5 4 20 29 72 34	60 70 59 60 78 48 43 52	4.6 5.4 5.9 5.0 4.0 8.8 4.0 8.8 4.0	1	41 3 11 ••• 2 3 2
10 11 12 13 14 15	184 115 391 434 392 213 184	68 44 138 160 149 87 64	63 44 137 152 149 87 64	63 44 137 132 147 87 64	20 2	5 1 8	1 8	•••		•••	27 18 59 60 69 37 29	15500 15500 13000 16000	5.6 5.3 5.8 5.5 5.5 5.5	39 24 77 98 75 48 35	69 59 70 57 65 63 71	4.4 5.0 4.3 4.4 4.9	***	1 1 8 5
578	*2765 141	785 37	769 37	757 37	12	15	15	:::	•••	1	623 36	15000 15000	6•1 6•4	139 1	110	3.8	3	44 1

# Table 2.—CHARACTERISTICS OF HOUSING UNITS, BY BLOCKS: 1960—Con.

T	T			All housin	g units l	y conditi	on and pl	lumbing					Occu	pied hou	sing units			
}	ŀ			Sound			Deterio				Ow	ner occupi	ed l	Ren	ter occupi	ed		1.01
Blocks within census tracts	Total popu- lation	Total	Total	With all plumb- ing facil- ities	Lack- ing some or all facil- ities	Total	With all plumb- ing facil- ities	Lack some of facili With flush toilet	or all	Dílap- idated	Total	Average value (dollars)	Average num- ber of rooms	Total	Average con- tract rent (dollars)	Average number of rooms	Occu- pied by non- white	bet bet bet- bet- or
2 3 4 5 7 8 9 10	159 106 61 91 105 164 8 99 92 83	39 29 19 31 28 50 3 25 20 28	39 29 19 31 27 50 25 20 28	39 29 19 31 26 45 45 25 20 28	5	1					38 25 18 23 20 32  18 17 25	16000 14000 15000 13500 14000 16000 16000 14500	6.3 6.4 6.3 6.0 6.4 6.0 6.3 6.9 7.6	1 3 1 6 8 17	89 94 79 221	4.5 4.5 3.5 4.9		2 3 4 4 3 2 2 4 4 4 4 4 4 4 4 4 4 4 4 4
12 13 14 15 16 17 18 19 20	109 73 35 38 62 88 181 74 48	32 19 8 8 17 28 60 20 14 22	30 19 8 8 16 28 48 20 14 22	28 48 20 14	4	1	11			1	29 15 8 7 12 21 45 20 13	17000 14000 15000 12500 15500 18000	6.8 5.8 7.3 6.0 5.0 5.0 5.8 5.3	3 3 4 7 13 12	95 84	3.6 4.2		2 2 2 1 1
22 23 24 25 26 27 28	69 **265 130 137 148 48 88	19 64 37 44 42 19 23	19	37 44 40 19	2	•••			•••	•••	19 52 29 24 27 11 22	15000 12500 14500 15500	5.9 5.6 6.4 5.7 6.0 5.6 5.9	10 7 18 15 4	74 78 75	2.9 4.4 3.8 3.3		2 4 4 2
579 2 3 4 5	568 69 421	24 165	49 150 200 24	46 144 200 24 164	10 3 6					1	32 29 24 19 21	14000	5.4 5.0 5.7 5.1 5.5 4.8 6.0	488 17 118 171 5 144 33	66 63 74 62 60	4.8 3.2 5.0 5.0 3.2 4.3		1 2
580 2 3 4 5 6 7 9	17 134 121 70 97 143 116	8 41 36 15 27 27 39 30 30	39 35 19 27 39 39	8 8 39 5 34 19 7 27 9 39 5 36	1	2 1	2				37 37 19 23 36 32	7   16000 7   13500 2   15500 9   16500 5   18000 5   14500 2   13000	6.4 6.3 6.3 6.0 6.4 6.2	4		3.8		
11 12 13 14 15 16 17 18	135 81 114 61 144 48 65	5 40 25 30 1 36 1 38 3 17 9 21	3 3 3 1 1 2 1 2 1 1 2 1 1 1 1 1 1 1 1 1	7 37 2 12 1 21 2 21 2 27	1				•••		26 28 18 1 34 1 34	15500 15500 14000 17000 14500 16000 16000 17500 17500	6.3 6.0 6.5 6.6 6.1 5.8 5.7 6.0	3	84	3.5	5	
21 22 23 25 26 27 28 29	64 79 64 65 66	5 2 2 2 8 2 1 8 2 8 1 1 2 8 8 1 1 2 8 8 1 1 2 8 8 1 1 1 1	20 20 20 20 20 20 20 20 20 20 20 20 20 2	0 20 2 22 6 26 1 21 6 16 7 17 1 21							10 23 11 10 11 11	2 17000 9 19000 6 17500 4 16000 4 14500 6 19500 4 17500	6 · 2 5 · 5 6 · 1 6 · 1 6 · 2 5 · 4 5 · 8 5 · 8		1 7 80 4 2 3 4 5 7:	4.	4	
31 32 33 34 35 36 37	8 9 8 10 8	2 2 2 2 6 2 1 2 7 3 8 3	2 2 4 2 5 2 4 2 0 3	1 2: 2: 3 2: 3 2: 3 2: 3 2: 9 3: 4 2:	1 1 2 1 3 ••• 5 •••			1			1 1 2 2 2	7 1600 8 1600 0 1600 0 1450 4 1700 4 1700	5.4 0 5.4 0 5.2 0 5.3 0 5.5	27	5 4 6 3 3 5 5 6 8	9 4.	2	: .
581 20 3 4 5 6 7 8 9	17 3 13 24 17 22 36 26 37	57 17 10 17 16 18 8 8 8 11 17 15 17 17 17 17 17 17 17 17 17 17 17 17 17	7 5 6 1 1 0 5 6 6 1 1 1 1 1 1 1 1 1 1 1 1 1 1 1 1 1	7 5 6 1 6 5 3 8 5 6 2 8 71 17 19 10	7						23300 4411 2310 11111111111111111111111111111111	1 1500 17 1500 7 1350 12 1350 12 1250 12 1600 15 1150	0 5.4 0 5.6 0 5.6 0 5.6 0 5.6 0 5.6	9 1 1 2 2 7 4 3 9 4 9 12 1 8	9 7 9 8 3 7 0 4 12 6 10 7 14 6 19 5	7 5. 2 3. 1 5. 9 4. 4 5.	0 · · · · · · · · · · · · · · · · · · ·	

# Table 2.—CHARACTERISTICS OF HOUSING UNITS, BY BLOCKS: 1960—Con.

<del></del>		Γ		All housi	ng units	by condi	tion and p	olumbing			i		Occ	upied hou	sing units	· · · · · · · · · · · · · · · · · · ·		
				Sound				iorating		T	Ov	vner occupi		<del></del>	iter occup			
Blocks within census tracts	Total popu- lation	Total	Total	With all plumb-ing facil-	Lack- ing some or all facil-	Total	With all plumb- ing		king or all lities	Dilap- idated	Total	Average value (dollars)	Aver- age num- ber	Total	Average con- tract rent	Aver- age num- ber	Occu- pied by non-	0r more per- sons
				ities	ities		facil- ities	flush toilet	flush toilet			(======	rooms		(dollars)	of rooms	white	room
12 13	69 123	28 48	28 48	28 48	•••	•••	•••	•••	•••	:::	14 9	17500 22000	5•7 5•0	14 39	63 60	4.4 4.6	•••	•••
583.,., 1 2.,,	3246 287 267	1203 104 105	1202 104 105	1146 103 103	56 1 2	1	1	•••	•••	•••	389 38 52	20000	5.5 5.1 5.6	799 65 53	60 62 61	4.9 4.4 5.1	•••	45 7
3	269	99	99	96	3	•••	• • •	:::		:::	38	20000	5 . 8	61	63	5 - 1	***	2 2
4 5	202 291	79 100	79 100	76 94	3 6	• • • •				• • • •	34 39	• • • •	5.9	45 60	61 59	5.0 5.2	***	•••
6 7	327 364	124 130	124 130	124 125	***	***				•••	40	• • •	5.6	79	65	5.0	• • •	4
8.,,	309	120	120	114	6	• • • •	•••	:::	• • • •	• • • •	47 51	• • •	5.6 5.6	68 68	61 62	5•1 4•7	• • • •	5 2
94.44	274	108	107	95	12	1	. 1	•••	•••	•••	15	•••	5.3	91	53	4.3	• • •	5
10 11 12	24 202 430	10 76 148	10 76 148	6 63 147	4 13 1	:::	:::	***		***	1 20 14	•••	5.4 5.1	9 55 132	52 59 57	5•1 5•2 5•0	• • • •	1 2 9
585	3804	1509	1383	1257	126	125	112	13		1	444	18000	5+2	1035	57	4 • 4	2	45
2	312 258	135 97	135 90	105 88	30 2	• • •	***	• • • •		• • •	50	21000	5.4	80	58	3.9	• • •	1
3	151	53	41	39	2	12	.11	1	•••	• • • •	28 20	17000 21000	4 • 9 5 • 8	68 32	59 56	4.7 4.6	• • • •	2 3
4 6	156 304	108	52 88	52 82	***	11 20	11 15	***		• • • •	16 22	***	5 • 2 4 • 9	47 83	56 53 54	4.5 4.5	•••	3
7	260	106	59	58	1	47	46	1			23	• • • •	4.7	80	54	4.6	• • •	6 3
B 9	254 319	113 120	93 115	90 101	3 14	20 5	17 2	3	:::	* * * *	27 44	• • •	4.9 5.4	83 75	54 56	4.0 4.5	•••	6 2
10	337	142	142	113	29	• • •	•••	•••		•••	49		5.2	90	56	4.3	.1.	•••
11	291	106	104	101	3	2	2			•••	37		5.4	67	63	4.3		6
13	205 209	.80 83	80 83	75 79	5 4		,	:::	• • •	• • • •	25 15	•••	5.2	54 68	61 58	4 • 6 4 • 5	• • • •	14
14 15	95 257	37 100	37	29	8	• • • •	• • • •		•••	• • • •	5		5.8	31	52	4.3		1
16	271	111	98 111	93 111	,	1		***	• • •		31 34	• • •	5.3	66 75	61 64	4.7	.,.	2 4
17•••	125	55	55	41	14	•••	•••	•••	•••	• • •	18	•••	5.6	36	54	3.9		1
587	3146	1287	1278	12011	7,1													
1	355	155	154	1204	74	9	9	• • • •		***	359 56	17500 19000	5•3 4•7	921 99	63 68	3.8	5 2	53 2
2 3	316 200	137	137 84	132 73	5	•••	•••	•••	•••	•••	45	10500	5 • 1	92	65	4.2	•••	2
4	380	137	132	129	11	**5	5	• • • •		:::	25 58	20000	4.9 6.1	59 79	66 73	4.5	1	1 6
5 6	335 382	154 156	153 156	136	17	1	1	•••	• • • •	•••	40	•••	5.5	114	63	4.2	:	1
7	311	122	122	138	18						41 49		5 · 1 5 · 4	115 72	65 66	4.6	* * * .	
8,,,	867	342	340	326	14	2	2	•••	•••	•••	45	• • • •	5•6	291	57	3.4	2	35
588	1072	314	311	<b>.</b>			_											
1	96	22	22	311		2	2	:::	• • •	1	281 20	16500 18000	6.1	27 1	86	3.7	1 1	7 3
3	107 85	25 25	25 25	25 25	:::	:::	:::	•••	•••	• • • •	23	18500 20000	6.4	3	• • •	•••	• • • •	1
4	67	20	20	20	• • •			:::	• • • •	• • • •	21 17	15500	6 • 1	3	• • • •	***	• • • • •	• • •
5	129 108	38 37	38 37	38 37	•••	:::	:::	***	***		31 31	17000 15500	6.4 5.5	7	74	3.7	•••	1
7 8	67 104	24 29	21	21	• • •	2	2	:::		i	23	15500	5.5	ĭ	- :::		• • • •	• • •
9	119	39	2 <del>9</del> 39	29 39	***	:::	• • • •			:::	29 38	17000 15000	6 · 1 5 · 5	1	:::	***	•••	1
10	190	55	55	55					ł		48	17000	6.7	7	81		•••	
				33	•••		•••	•••	• • • •	•••	40	17000	•••	′	81	3.6	•••	1
589	4165 43	1634 14	1536 14	1479 14	57	91	90	1	•••	7	289	18500	4.8	1327	56	4 • 4	1	72
3	521	190	190	185	5	:::				***	20		5.1	11	55 59	4.1	• • •	1 5
5	37 565	19 211	19	19	***	• • •	•••	•••	•••	• • • •	2		•••	16	60	3.4	• • • •	
6	378	143	211 143	201 143	10	:::	:::	:::	:::		25 31	31000	5•0 5•0	182	60 64	4.9 5.0		4 5
7 · · ·   8 · · ·	310 262	132 111	131	124	7	1	1	•••	•••		38	• • •	4.8	94	56	4.1		7
9	145	58	56	99 51	12	2	···i	1	***	• • • •	29 18	13500	4.7	81 40	50 72	3.9	• • • •	5 5
10	147	57	57	51	6		•••	•••	•••	•••	12		5.3	45	48	4.6		2
11	457	203	203	196	7	• • •		•••	•••	•••	28	•••	4.5	170	54	3.9		6
13	426 242	156 95	87 69	86 68	1	63 25	63 25	***		6	24 18	• • • •	4.6	130 76	50 53	4.1	•••	14
14	315	127	127	127	•••	• • • •	•••	• • • •	•••		23	17000	4.4	103	53	4.6	.1	5 4
15	125 192	41 77	41 77	41 74	***		:::		:::	:::	2 16	15000	4.8	39 61	65 53	4.9	•••	4
ĺ				' 7	1	***	•••	•••	•••	***		13000	7.0	31	ادد	7.0	•••	5
590	1186	338	338	338	•••				••••		299	15500	6.0	36	84	3.5	.,.	17
2	76 147	26 40	26 40	26 40	***	:::	•••	• • • •	••••	•••	24	15500	5.5	2	• • •	• • •	•••	
3	181	51	51	51			• • •		• • • •	***	35 34	14500 15500	6.5	5 16	77 87	3.9	• • • •	2 3
5	179	50 29	50 29	50 29	:::	:::	•••	•••	• • • •	•••	47	16000	6.2	3	• • •	• • •		1
6	139	36	36	36	•••	• • • •	• • • •	***	• • • •		28 32	16000	5.8	4	***	• • • •	• • • •	6
7••• 8•••	79 96	25 26	25 26	25 26		***	:::	:::	• • •	:::	24 22	16000 16500	5.4 5.7	1 4	•••	•••	• • •	•••
9	77	20	20	20						:::	20	16000	5.9			•••	• • • •	2 2

# Table 2.—CHARACTERISTICS OF HOUSING UNITS, BY BLOCKS: 1960—Con.

Blocks	r				g unita	by condit	ion and pi	umbing					Occu	ipied nou	sing units			
Hiocks	}			Sound			Deterio				Ow	ner occupie	ed	Ren	ter occup	ied		10.1
within census tracts	Total popu- lation	Total	Total	With all plumb- ing facil-	Lack- ing some or all facil-	Total	With all plumb- ing facil-	Lack some facili	or all ities No	Dilap- idated	Total	Average value (dollars)	Aver- age num- ber of	Total	Average con- tract rent	Aver- age num- ber of	Occu- pied by non- white	or more per- sons per
				ities	ities		ities	flush toilet	flush toilet				rooms		(dollars)	rooms		roon
10	50 32 30	16 11 8	16 11 8	16 11 8	•••	•••	:::	***	•••	•••	15 11 7	17000 16000 16500	5•9 5•4 6•3	•••	•••	:::	***	**
1	5044 306 272	1924 126 114	1576 126 113	1554 126 113	22	310 1	253 1	57	•••	38	436 34 32	13000 18000 22000	4.8 4.7 4.5	1428 90 77	52 55 55	4.2 4.3 4.1	1	13
3	343 328	133 116	133	133	•••	***		• • •	•••	***	31 30	8500	4.7 5.1	100	49 52	4.4	***	ļ
5	343 170	119 79	119 79	117	2	•••	•••	• • •	•••	•••	39 26	8500	5•1 5•0	78 34	61 84	4.4	***	
8	283	99	78	78	•••	13	13		•••	8	31	13500	5•2 5•9	67 54	54 49	4.5 4.1	***	,
10	222 374	78 142	140	64 140	•••	11 2	11	1	***	•••	23 24	11500	4.5	116	56	4.1	•••	'
12	367 285	137 115	62 28	55 26	7 2	73 77	56 50	17 27	***	10	27 19	17000	4.4 4.9	106 93	49 47	4.0 4.0	· i	
13	354 371	135 138	71 138	68 138	3	60	49	11	***	4	29 25	17500	4.8	98 112	52 47	4.4		;
15	344 391	124 151	124 67	124	***	73	72	1	:::	111	20 27	8500	4.9	104 122	46 48	4.1	:::	
17***	291	118	118	111	7	.:.		•••	•••		19		5.1	91	53	4.1		'
592	*1226 142	336 35	335 35	334 35				•••	:::	:::	320 32	17000 17500	5.9 6.2	16 3	81	2.9	:::	1
3	132	36 24	36 24	36 24		:::	• • • •		•••		33 24	18000 15500	6.1 5.1	3		***		
5	*165 79	43 26	42 26	42 26	•••		1	•••	•••		38 26	16500 15500	6.0 5.4	5	66	1.8	.,,	.,
6	78	26	26	26		•••		•••	•••	•••	26	16500	5.1		•••			1 .
8	71 68	26 24	26 24	26 23	l "i	:::				:::	26 24	15000	5.7		:::	***		.
10	143 167	35 36	35 36	35 36	•••	•••		•••			34 36	18000	6.4		•••	•••		
11	111	25	25	25	***	***	•••	•••	***	•••	21	19000	6.9	4	•••	•••	***	'
593	*3561 185	1350	1183 55	1175 55	8	162		8	3	5	459 21	15000	5.5 5.5	860 40	65 57	4.2		1
3	161 115	53 46	50 46	50 46	:::	3		• • •		•••	24 21	19000	5.2 5.8	29 24	59 64	5.0		1.
4	**81	18	18	17	1						7		5.6	11	59	4.8	•••	
6	254 200	92 71	69	77 69		15 2	2	1	3		35 39	17500 13000	5.7	54 32	107	4.7		
7 8	231 81	82 37		38 11	-	43 25		3	:::	1	26 7		5.7	55 27		4.7	***	١,
9	307 208	107 79	1	106 79	1	•				•••	45	11000	5.4	50	60	4.2		١.
11	224 309	85 122	85	84	1	•••	:::		:::		28 30	18000	5.4	54	64	4.6	1	Į.
13	275	108	108	118 106	2				:::	1	49 46	:::	5.5	59	57	4.9		
14	260 86	122	19	77 19	***	45 21		3			10		5.1 5.8	110		2.9		:
17	191 393	73 153		72 151	:::	2	•••	:::	:::	1	16 49		4.9 5.7	103	62	3.8		
594	*1738 78			478 22	:::	3		:::			459 18		5.9	20		3.4		
3	114 92		32	32 27	•••	***	<b> </b>		•••	•••	28	18500	5.8	3	•••	•••		
4	*153	41	40	40		i	1 . 1	:::	***		26 38	16500	5.9	2	•••			.
5	172 193			53 46		:::	16			:::	51		5.8	2		:::		
7 8	207 92	53 27		53 27		:::	•••			•••	50 26	16500	5.8	3	• • •			١.
9	112	30	30	30	•••	•••		•••	•••		29	17500	5.9	i		•••	•••	
11	139	43	42			1	. 1				43							
13	143 109										34 30	17000	6.0	•••	•••	•••	1	
595	28 <u>1</u> 7 210						11	1	1									
3	123 300	46	46	41	5		• • • • • • • • • • • • • • • • • • • •		•••	•••	13	12500	6.0	33	56	4-2	2   •••	•
4	91	42	42	42				***										
5	99 260	105				•••				•••	12		5.3	20	66	5.1		•
7 8	177 105	` ∫ 5€	53	53	• • • •	1 3	3 3		• • • •	• ] •••	20	12500	5.3	36	61	4.9		•
10	111	43	41	41	•••	1												
11 12 13	246 113 2	36	36	36	• • •	4	2   2		•••	• • • •	20	•	5.9	16	77	4.9	) ••·	• [
	152	2 59	9 59	59	•••	•••					20	14500		36	65			•
15	168	3 63	3 63	62	2   1		.]				34	25000	4.8	26	3 78	:   3.3		

#### Table 2.—CHARACTERISTICS OF HOUSING UNITS, BY BLOCKS: 1960—Con.

		T			All housi	ng units	by condi	tion and p	lumbing				· · · · · · · · · · · · · · · · · · ·	Оссі	ipied hou	sing units			- <del></del>
					Sound		<u> </u>	Deteri	orating		I	Ow	mer occupi			ter occup			
	Blocks within census tracts	Total popu- lation	Total	Total	With all plumb- ing	Lack- ing some or all	Total	With all plumb- ing	some facil		Dilap- idated	Total	Average value	Aver- age num- ber	Total	Average con- tract	Aver- age num- ber	Occu- pied by non-	1.01 or more per- sons
					facil- ities	facil- ities		facil- ities	With flush toilet	No flush toilet			(dollars)	of rooms		rent (dollars)	of rooms	white	room
	18 19 20	284 140 164	111 50 64	111 50 64	111 50 64	***	•••	•••	•••	•••	•••	40 15 23	26000	5.5 5.7 5.0	71 34 41	67 59 53	4.0 3.8 4.2	• • • •	3 4 4
	596 2 3 4 6 7 8 9	*1478 110 119 **108 84 147 151 148 156 126	433 324 24 26 33 44 48 42 39 43	433 32 34 24 26 33 44 48 42 39	433 32 34 24 26 33 44 48 42 39							371 31 29 21 21 31 40 46 39	18000 17500 17500 19000 18500 22000 18000 17000 17500	5.7 5.8 5.8 5.8 5.6 5.6 5.6 5.6 5.5 5.5	5 - 5 5 5 8 8 8 8 8 8	86	3.8	1	26 1 3 1 4 3
	11	121	39 29	39 29	43 39 29	•••	• • • •	***	•••	•••	•••	30 25 24	15500 18500 18500	5•7 6•9	11 13 4	87 80	3.2		3 4 1
,	597 2 3 4 5 6 7 8 9	1163 39' 81 24 137 29' 122 255 70 155	403 15 27 11 43 9 34 95 29 53	168 15 25 6 34 9 15 14 15 5	167 15 25 6 34 9 15 13 15 5	1	232 5 8 19 81 14 48	196 2 5 8 16 61 12 44	36 33 20 2 4	0 0	1	140 10 13 5 27 8 14 23 8 12	12000	5.2 6.0 5.6 5.8 6.3 5.1 4.7 4.5 4.6	253 5 14 6 15 1 20 67 18 41	45 68 71 67 62 47 41 43 41	4.3 3.2 4.4 4.7 4.7 4.7 4.4 4.1 4.0 4.4	•••	35  3  7 .11 2
•	598 2 3 4 5 6 8 9 10	*1870 190 104 *156 329 246 150 130 112 224	550 58 31 40 97 77 38 43 30 59	545 56 31 39 97 77 38 43 30 58	544 56 31 39 96 77 38 43 30 58	1	1	5 2 1 1				422 53 30 36 91 35 37 30 20 47	15500 17500 19500 15500 13500 13000 15000 15000 15000	5.9 6.3 6.3 5.1 5.3 5.8 6.0 6.7 6.1	118 4 14 40 ••• 11 10 12	105 119 81 142 78	4-1  4-2 4-3 4-3	1	33 2 1 5 6 6 1 3 2 5
5	12	152	53 571	53 568	53 564	4		•••	•••	•••	•••	22	15500	6•5	29	108	4•7	•••	1
	1 2 3 4 5 6 7 8	70 142 145 153 128 172 22 221 344	50 53 53 53 48 53 9 81	22 48 53 53 48 53 9 81	22 44 53 53 48 53 9 81	4	2	2				337 20 35 28 30 30 33 7 40	14500 13500 12500 16000 15000 15500 20000 16000 15000	5.6 6.3 5.5 5.6 6.0 5.5 5.6 5.6 5.6 5.6	220 1 15 22 22 17 19 2 37 72	73 56 98 69 68 65 72 73	4.4 3.9 4.6 5.1 4.2 4.5 3.9		2 2 1 2 3 3
	11	175 79	54 26	53 26	53 26	•••			***	:::	:::	46 21	14000 11500	5•8 5•8	8 5	60 75	3.4 4.2	:::	1
6	1 2	1261 105 100 104 139 88 127 122 97 188	375 28 27 37 47 29 35 35 26	368 28 27 37 45 29 34 35 24	367 28 27 37 45 29 33 35 24	1	2	7				348 28 27 34 43 29 33 31 25 49	17500 18500 19500 15000 15000 18000 18000 16000 19500 17500	5.2 6.4 5.4 5.5 5.5 6.2 5.8 6.1	27 3 4  2 4 1	116	3.8		13 1 2 1 1 1
	10	96 95	26 29	26 29	26 29	:::	:::	:::	:::	***	:::	24 25	17500 19000	6•1 6•4	2 4	•••	•••	:::	2 1
6	01 2 3 4 5 6 7 8	2070 393 525 166 114 197 288 43 219	713 145 178 60 42 65 98 12 68 45	704 145 178 60 42 65 93 12 64	702 145 178 59 42 65 93 12 63 45	1	5	9 ••• 5 ••				352 74 88 31 23 38 41 7 34 16	14000 13000 14000 14000 10000 15500 19000 14000	5.4 5.6 6.0 5.0 5.1 5.9 5.0 4.9	348 68 85 27 19 27 56 5 33 28	70 63 70 70 63 74 68 83 93	4.6 4.8 4.9 4.6 4.4 4.2 4.8 4.8		32 3 11 2 1 5 5 1
6	1	974 6 79	305 1 19	305	304 19	1	•••		•••	• • •		267	18000	6•1 6•2	12	92	3.4	•••	10

# Table 2.—CHARACTERISTICS OF HOUSING UNITS, BY BLOCKS: 1960—Con.

		<del></del>	<del></del>	All housin	g units	by condit	ion and p	umbing		<u>_</u>			Оссі	pied hou	sing units			
				Sound			Deterio	orating			Ow	ner occupi	ed	Ren	ter occup	ied		1.01
Blocks within census tracts	Total popu- lation	Total	Total	With all plumb-	Lack- ing some	Total	With all plumb	Lack some facil	or all	Dilap- idated	Total	Average value	Aver- age num-	Total	Average con- tract	Aver- age num- ber	Occu- pied by non-	or more per- sons
				ing facil- ities	or all facil- ities		ing facil- ities	With flush toilet	No flush toilet			(dollars)	of rooms		rent (dollars)	of rooms	white	per room
3 4 5 6 8 9 10 11	86 111 107 80 9 96 110 105 102 83	31 29 26 2 48 31 29 29	31 29 26 • • • • 48 31 29 29	30 31 29 26 48 31 29 29	1				0 0 0 0 0 0 0 0 0 0 0 0 0 0 0 0 0 0 0		28 28 28 23 27 31 27 26 27	17500 19000 17500 19000 18500 18500 18500 17500	5.9 6.2 5.8 5.7 6.1 6.1 6.3 6.3	2 3 1 3		***		1 2 2 1 1 1 1 1 1 1 1 1 1 1 1 1 1 1 1 1
603 2 3 4 5 6 7 8	1290 34 128 179 75 136 132 166 119	475 12 46 54 30 55 58 43 50	442 12 42 48 30 54 44 58 39	432 42 42 48 30 54 44 58 35	10	30 3 6 1 9	25 2 6 1 7 4 5	1 2	1	1	252 10 20 34 20 39 27 26 19	16000 20000 17000 14000 16000 17500 14000 16000	5.3 4.5 7.9 5.6 7.2 5.6 7.2 5.6 5.6 5.3	212 2 22 19 10 16 25 32 24 27	62 64 64 62 73 62 55 50	4.4 4.7 4.2 4.3 4.8 3.8 4.9		15 3 2  2 6
10 11 12 13	129 33 5 51	44 11 1 18	42 11 18	42 9 18	2	•••	•••	•••	•••	2	23 5 10	14500 18500 17000	5.1 6.0 4.8	21 6	64 74 67	4.3 5.2  4.9	***	1
1 2 3 4 5 6 7	874 7 42 43 39 55 56 100 106	268 1 11 16 10 17 18 31 30 29	16 10 17 18 29	264 11 16 10 17 16 29 30 29	2	2	2				240 10 11 10 14 15 28 27 25	17500 21000 18500 19500 17500 17000 16000 19000	5.8 6.2 4.8 6.1 6.0 5.7 5.3 6.0 6.2	26 1 4 3 2 3 3	•••	4.0		11
10 11 12 13	98 102 100 29	32 32 29 12	29	32 32 29 12	•••	•••		•••		***	30 30 27 12	16500 17500 16500 16000	5.9 6.3 5.4 5.0	2 2 2	•••	•••	:::	2
506 2 3 4 5 6 7	1359 87 77 72 69 89 149 80 116	421 26 26 25 27 46 23 34	26 26 25 23 27 46 23 34	27 46 23 34		1	1				362 20 20 23 23 24 23 21 29	17000 19000 16000 16000 15000 17000 17000 19000 19500 18500	5.9 5.4 5.9 6.0 6.4	57 6 5 2 2 23 25 5	88 98 65 83	3.4	1	17
10 11 12 13 14	98	33 32 30 30 30	32 30 30	32 30 29	1	1	1	•••	•••		30 30 30 30	15500 16000 16500	5.5 5.4 5.6		•			1
607 2 3 4 5 6 7 8	79 106 219 53 56 77 56 115	76 18 23 24 20 41	27 32 74 18 21 23 20 41	27 32 74 18 21 22 20 41		1	1 1				20 57 14 19 22 19	11000 18000 16000 15000 16500 18000 20000	5.3 5.4 5.2 5.6 5.8 5.7 5.5	13 15 18 4 1 2 1	107 66 86	4.2 4.9 3.1		
10 11 12	153	43	i∥ 43	43	:::	:::					35	22000	5.8	ή ε	113	4.5	5	1 3
1 · · · · 2 · · · · 3 · · · · · 4 · · · · · 5 · · · · · 6 · · · · 7 · · · · 8 · · · · 9 · · · ·	67 72 94 76 55 158 151 202	25 25 24 46 46	25 23 25 21 24 46 43	25 23 25 21 22 45 43	2	2	2				21 22 21 13 41 37	18500 19000 20000 14500 18000 16500	6.5 5.8 6.7 6.0 4.8 6.2 5.8	11 2 2 7 7 7 7 7 7 7 7 7 7 7 7 7 7 7 7 7	81 97 96 88	3.5 3.4 3.4		
10	117	7 3		7 37	'   •••		•••	•••	•••			19500	5.8			3.8	3   ••	• • • •

# Table 2.—CHARACTERISTICS OF HOUSING UNITS, BY BLOCKS: 1960—Con.

**********				All housi	ng units	by condi	tion and p	lumbing					Occi	upied hou	sing units		~~~	
DI_ 1				Sound	,		Deteri	orating			Ov	vner occupi	ed	Ren	iter occup	ied		1.00
Blocks within census tracts	Total popu- lation	Total	Total	With all plumb- ing facil- ities	Lack- ing some or all facil- ities	Total	With all plumb- ing facil- ities	some	king or all ities No flush toilet	Dilap- idated	Total	Average value (dollars)	Average number of rooms	Total	Average con- tract rent (dollars)	Average number of rooms	Occu- pied by non- white	1.01 or more per- sons per room
610 2 3 4 5 6 7	1146 126 88 101 88 102 41 55 62	313 24 28 227 13 157 27	313 33 24 28 23 27 13 15 17 27	313 33 24 28 23 27 13 15 17				* * * * * * * * * * * * * * * * * * *		•••	296 32 23 27 19 26 9 14 15 26	17500 17000 16000 17000 18000 16500 17000 16500 18500	6.0 6.0 5.7 6.5 6.0 4.9 5.9 6.4 6.1	13	82	3,5	1 1 3	10 3 1
10 11 15 16	90 92 50 76 70	24 26 15 23 18	24 26 15 23 18	24 26 15 23 18	•••	• • • • • • • • • • • • • • • • • • • •	•••	•••	***	•••	24 26 15 23 17	16000 17500 19500 18500 18500	5.4 5.7 6.0 6.7 6.5	1	•••	•••	•••	1 1 •••
612 2 3 4 5 6 7 8	*1663 99 96 83 94 88 92 109 115	455 29 27 27 27 29 27 28 29	451 29 29 27 27 28 27 27 29 28	450 29 29 27 27 28 27 28 28	1	1	1			•••	441 29 28 27 26 27 28 28 29	17000 17500 15000 17000 16000 16000 15500 17500 18500 17500	5.9 5.9 5.5 6.0 5.7 5.6 5.7 6.1 6.0 5.9	14	91	3.8		17 1 1 1 2 2 3
10 11 12 13 14 15	103 103 *108 106 129 102 127	28 28 30 30 31 25 29	28 27 30 30 31 25 29	28 27 30 30 31 25 29	***	1	1	•••		•••	27 28 28 27 31 23 28	17000 18000 17500 17500 16500 17000 18000	6.1 6.2 5.9 5.6 6.0 6.2	2 3	•••	•••	•••	1 1 2 2
2 3 4 5 7 8 9 10	5325 6 993 1 251 256 130 207 290	1948 2 368 1 1 50 78 49 69	1940 363 50 78 49 69 98	1886 360  49 78 49 69 98	54	5	5	•••			565 49 19 42 21 35 45	11500	5.4 5.3 5.2 5.2 5.5 5.4	1352 316 31 35 28 33 53	59 57 50 65 61 60 61	4.8 4.5 5.2 5.2 4.9 5.2 5.2		69 20 3 1 1 3
12 13 14 15 16 17 18 19 20	106 214 24 355 361 132 272 540 683 304	36 92 11 138 128 54 98 202 240	36 92 11 138 128 54 98 202 240	36 87 6 129 125 49 89 200 238 104	55 59 35 59 22 10	• • • • • • • • • • • • • • • • • • • •					14 38 4 57 51 22 44 24 11	18000	5.1 5.7 5.4 5.5 5.7 5.6 5.5 5.7	22 52 7 80 72 32 53 174 223	64 81 507 777 57 64 54 52 67	4.8 4.8 4.9 4.4 4.7 5.0 4.7	•••	21.5512655
23 24 25	59 118 121	24 41 53	23 41 53	23 41 53	:::	1	1 •••	:::	•••	:::	18 18 1	13000	5+6 5+2	6 22 49	64 53	4.7 5.0 3.2	•••	 2 6
1 2 3 5 6 7 8	1210 59 77 93 106 103 102 91 108 123	341 19 28 22 28 29 30 28 28 29	340 19 27 22 28 29 30 28 28 28	340 19 27 22 28 29 30 28 28 28		1	1	•••			324 19 26 21 27 28 28 28 28	18000 14500 15000 20000 17500 18000 16500 18500 20000	5.2 5.2 4.9 6.1 6.4 5.7 6.2 6.1	15	83	3.5		12 2 1 2 2 1 1 1 1
10 11 14 16	109 98 92 36 13	29 28 28 9 3	29 28 28 9	29 28 28 9	•••	•••	•••	•••	•••	•••	28 26 25	19000 19000 17000 16500	6.2 6.0 4.9 6.2	1 2 2	•••	•••	•••	•••
5 5 6 7 8 9	2398 83 106 120 142 136 153 110 122 69 75	621 20 30 31 33 34 38 26 28 18	620 20 30 30 33 34 38 26 28 18	619 20 30 30 32 34 38 26 28 18	1	1	1				608 20 29 31 33 34 38 25 28 18	20000 20000 17500 18000 20000 21000 21000 18000 19500 21000	5.9 6.0 5.1 4.8 5.8 6.1 6.2 6.4 6.5 6.6	11	103	4.5	•••	20 1 4 2 1 1 1

### Table 2.—CHARACTERISTICS OF HOUSING UNITS, BY BLOCKS: 1960—Con.

				All housin	g units h	y conditi	on and pl	umbing					Осен	pied hou	sing unite			-
				Sound			Deterio				Ow	ner occupie	—т	·	ter occupi	ied		
Blocks within census tracts	Total popu- lation	Total	Total	With all plumb- ing	Lack- ing some or all	Total	With all plumb- ing	Lack some facili	or all ties	Dilap- idated	Total	Average value	Aver- age num- ber	Total	Average con- tract	Aver- age num- ber	Occu- pied by non-	I.01 or more per- sons
				facil- ities	facil- ities		facil- ities	With flush toilet	No flush toilet			(dollars)	of rooms		rent (dollars)	of rooms	white	per room
11 12 13 14 15 16 17 18 20	71 49 92 114 108 117 124 15 19	18 12 23 29 30 31 32 6 5	18 12 23 29 30 31 32 6	18 12 23 29 30 31 32 6							15 12 23 29 30 31 30 4 5	17000 20000 21000 19000 17500 17500 17000	6.3 6.0 6.1 5.2 5.2 5.2 5.2	2		# 4 4 # 4 4 # 4 6 # 4 6 # 4 6 # 5 7 # 5 7		1 1 1 1 4
22 23 24 25 26	85 26 108 128 112 97	21 7 32 39 31 24	21 7 32 39 31 24	21 7 32 39 31 24	•••	•••	•••	* * * * * * * * * * * * * * * * * * *			21 7 32 36 30 24	25000 30000 21000 18500 20000 21000	5.9 6.7 6.3 6.2 6.5 7.0	3 1	•••	•••	***	1
616-1 3 4 5 6 7 8 10	1115 35 50 63 36 14 21 72 46 35	314 10 14 16 12 4 5 23 14	302 9 14 16 12 ••• 4 19 14	302 9 14 16 12 ••• 4 19 14		1	8	*** *** *** *** ***	0 0 0 0 1 0 0 1 0 0 0 0 0 0 0 0 0 0 0 0 0 0 0 0	4	293 10 14 15 10  5 20 14	18000 18000 18500 20000 19500 16000 16500 17000	5.7 5.2 5.3 5.7 5.6 6.2 5.8 5.7	17	83	4-4	2	1
12 13 14 15 16 17 18 19 20	36 30 94 37 48 19 27 41 36	11 10 30 11 15 6 8 9	8 9	11 7 30 11 15 6 8 8 9		1	3		***		10 6 30 11 13 6 8 8 9	17500 16000 18000	5.5 5.8 5.7 5.0 4.8 4.3 6.0 6.5 6.2 5.6	1 3  2  1				1
22 23 24 25	96 99 42 43		11	24 24 11 12		i	; ;			•••	24 25 7 10	18500	6.0 6.4 5.9 5.8	4	•••	•••	1	1
618 2 3 4 5 6 7 8 9	516 241 152 133 127 141	224 96 54 41 41 43 30 28	94 54 36 33 42 30 28	223 94 54 36 33 42 30 28	1 1	16 ••• 2 ••• 5 7 1	16 2 5 7 1			1	266 3 17 32 40 40 42 23 25	20000 19500 17500 20000 18000 18000	6.2 6.0 6.1 5.9 6.7	391 215 77 22 1 1 1 7	111	3.4		1 1 1 1 1 1 1 1 1 1 1 1 1 1 1 1 1 1 1 1
11 12 13	58	18	18	18	•••	***	***	:::			15	22000	5.5					2
619 2 3 5 6 8 9	242 137 36 173 285 239 126	88 46 12 55 104 76 41	88 45 9 55 104 76	85 42 7 52 100 74 32	3 2 3 4 2 2	2	2	1	* * * * * * * * * * * * * * * * * * *	2	26 30 24 27		5.4 5.6 5.2 5.5 5.0 5.3 4.9	59 35 7 25 78 49 21	65 66 66 66 65	3.7 4.2 4.2 4.6 4.6 4.6 3.7 4.6 4.6		7 5 1 4 5 7 6
10 11 12 13 15 16 17	79 116 375 397 147 68	26 39 5 121 7 127 7 45 3 21	26 39 114 124 5 37 1 19	26 39 113 124 37	1	3	7 3 5	1	•••	2	25 56 55 11	15500	4.1 5.0 4.7 5.3 5.9 4.6 5.1	13 63 71 26 12	6' 6' 7. 120 5-6'	4 4 6 4 6 4 6 4 6 5 7 4 6 6 7 4 6 6 7 4 6 6 7		1 4 10 10 6 1
620 1 2 3 4 5 6 7 8	24 54 104 133 22 194 204 18	4 28 3 33 1 6; 4 54 0 56	5 15 5 27 5 32 5 65 4 54 5 55	5 15 7 27 5 33 5 63 4 54	5						1: 2: 3: 6: 5: 5:	22000 22000 7 19000 2 18000 2 17500 4 17500 3 18500 2 17500	6.5 6.5 6.5 6.5 6.5 6.5 6.5 6.5 6.5 6.5					**************************************

# Table 2.—CHARACTERISTICS OF HOUSING UNITS, BY BLOCKS: 1960—Con.

<del>- 111 - 111</del>				All housi	ng units	by condit	ion and p	lumbing			<del></del>	····	Occi	ipied hou	sing units			
Blocks				Sound			Deteri	orating			Ow	ner occupi	ed	Ren	ter occup	ied		1.01
within census tracts	Total popu- lation	Total	Total	With all plumb- ing facil- ities	Lack- ing some or all facil- ities	Total	With all plumb- ing facil- ities	Lac some facil With flush toilet		Dilap- idated	Total	Average value (dollars)	Average number of	Total	Average con- tract rent (dollars)	Average number of rooms	Occu- pied by non- white	or more per- sons per room
10 11 12	92 103 100	30 32 33	30 32 33	30 32 33	•••	•••	•••	•••	•••	***	30 29 32	17500 17500 18000	5.5 5.5 5.4	3	•••	***	•••	1 1 1
621 2 3 5 6 7 8 9	*2208 92 148 *206 226 138 268 269 290 387	722 28 42 60 78 50 92 91 128	711 28 39 59 76 48 91 93 91 127	709 28 39 59 74 48 91 93 91 127	2	11 2 2 1 1 1	11 3 12 2 1 1				320 11 19 25 42 25 40 37 37 51	16000 18000 15000	5.8 5.9 5.7 5.7 4.6 5.3 4.8 5.3	391 17 23 35 36 24 52 56 71	68 65 108 67 62 66 64 59 74	4.3 4.6 4.6 4.5 4.0 4.1 4.3 4.3 4.1		46 2 4 7 1 2 4 6 7 11
621-1 2 3 4 6	908 323 153 158 129 91 54	279 103 45 44 39 31	279 103 45 44 39 31 17	279 103 45 44 39 31 17	•••					•••	174 67 27 26 23 20 11	13500 15000 11000 16000 15500 11000 12500	5.5 5.4 5.7 5.4 4.9 5.8 6.1	96 33 18 17 16 6	67 71 66 57 73 61 69	4.5 4.4 4.2 4.9 4.3 5.2	***	16 7 2 2 3 1
623 2 3 4 5 6 7 8	1933 11 57 89 159 156 306 210 154 111	730 5 23 35 51 47 110 74 62 40	723 5 23 35 51 47 105 72 62 40	723 5 23 35 51 47 105 72 62 40		7 5 2	7  5 2				325 8 16 28 23 40 42 32	15500 11000 17500 16500 17000 15500 12000 10500	5.4 6.0 4.9 5.8 5.2 5.7 5.2 5.3	393 15 19 23 23 68 32 29 18	66 61 55 74 73 64 73 62 72	4.0 3.4 3.9 4.5 4.5 4.2 4.1 3.7		26 1 1 2 3 2 1 4
10 11 12 13	167 224 182 107	66 106 64 47	66 106 64 47	66 106 64 47	•••	***	•••	•••	•••	•••	38 22 41 12	15500 18000 15500 15000	5.4 4.8 5.8 5.5	28 80 21 34	73 63 70 59	4•7 3•4 4•1 3•5	•••	*** # 1 4
624	797 797	200 200	200 200	200 200	:::	***	•••	:::	:::	:::	193 193	17000 17000	5•5 5•5	5 5	85 85	3•0 3•0	4 4	14 14
1 2 4 5 6 9	2666 13 65 65 264 276 152 99 224	937 55 25 22 85 95 49 29 69	926 5 25 22 85 95 49 29 69	909 5 25 22 85 95 49 29 69	17	10	9	1		1	461 4 19 19 37 43 37 19 41	15500 14500 14500 15000 16000 15000 14000 17000	5.5 5.5 5.6 5.7 5.7 5.7 5.7	460 6 3 47 48 12 10 27 44	65 61 86 64 71 71 74 63	4.5 3.0 4.8 4.7 4.1 5.4 4.4 3.8		4 · 2 2 5 6 4 · 3 4
11 12 13 14	335 300 382 251	111 109 144 100	106 108 144 95	101 107 144 88	5 1 ••• 7	4 1 5	4 1 4	1	•••	1 :::	51 54 64 25	11500 15000 19500 13500	5.5 5.4 5.3 5.2	57 53 78 75	61 57 62 59	4•7 4•3 4•7 4•4	•••	4 6 4 3
626 1 2 3 4 5 6 7 8	2521 118 129 155 62 80 75 154 130 72	711 35 37 44 17 19 20 36 35 28	697 35 37 44 17 19 20 35 33	696 35 37 44 17 19 19 35 33 27	1	14	14				595 34 34 40 17 18 19 34 33	15000 16000 15500 15000 17000 14500 13500 16000	5.9 5.7 5.5 5.5 5.5 5.5 6.1 6.2	100 3 4 1 1 2 2	91	3.8	9	32 2 4 1 1 2 3
10 11 12 13 14 15 16 17 18	86 141 40 61 43 58 38 97 167	23 41 11 18 10 17 12 27 46 43	23 40 11 17 10 16 12 27 46	23 40 11 17 10 16 12 27 46 42		1	1 1 1		•••		17 34 8 13 9 11 11 20 37 38	13500 15500 16000 16000 15000 14000 16500 15000	5.8 5.7 5.4 6.1 6.7 6.1 5.9 6.2 5.7	6734 161694	71 83 88 76 85	3.5 4.6  3.8  3.0 3.2	1 3	2 1 1 1 1 2 4 1
20 21 22 23 24 25	158 48 65 60 94 29	47 14 15 17 27 9	45 14 14 17 26 9	45 14 14 17 26 9	•••	1	2  1  1	•••	• • • •	•••	40 14 12 13 16 3	13500 15500 13000 15000 16000	6.3 5.8 6.8 6.1 5.8	6 2 4 10 6	68 82 170	4.0 3.9 3.8 3.8	1 2	1 3 1

#### Table 2.—CHARACTERISTICS OF HOUSING UNITS, BY BLOCKS: 1960—Con.

l				All housir	g units	by condit	ion and p	lumbing					Оссі	ipied hou	sing units			
Blocks				Sound			Deteri		·		Ow	ner occupie	≥d	Ren	ter occup	ied		1.0
within census tracts	Total popu- lation	Total	Total	With all plumb- ing	Lack- ing some or all	Total	With all plumb- ing	Lack some facil	or all	Dilap- idated	Total	Average value	Aver- age num- ber	Total	Average con- tract rent	Aver- age num- ber	Occu- pied by non-	or mor per son
	J	i		facil- ities	facil- ities		facil- ities	flush toilet	flush toilet			(dollars)	of rooms		(dollars)	of rooms	white	root
27••• 28•••	64 20	21 7	21 6	21 6	•••	••• 1	•••	:::	***	:::	21 6	14000 13500	5.9 6.8	:::	:::	:::		:
27	3015 125	1061 42	1044 42	1038 42	6	15	15	• • •	:::		463 34	14000 14000	5.6 5.5	579 8	65 79	5.0 3.4	.,1	
3	141 123	47 47	46 45	46 45	***	1 2	1 2	• • •		:::	40 40	14500 15000	5.7	7	68 69	3.7		
5	142 234	52 80	52 79	52 79	• • • •	···i	i	• • • •		:::	38 40	14000	5•3 6•2	14 39	70 73	6.2	***	
7	232 248	85 89	78 87	78 86	1	7	7		***	2	33		5•8 5•7	50 66	61 58	5.2	***	
9•••	264 410	83 141	83 141	79 141	4	***		• • •			42 53	10000	5 · 8′ 5 · 5	41 87	78 59	5.7 4.8	***	'
10	387 391	146 136	145 134	144 134	1	1 2	1 2	• • •	•••		41 37	• • •	5.3 5.4	102 94	61 78	5.0 5.1	:::	
12	318 *3187	1116	112	1089	15	1 12	10	2	•••	•••	381	15500	5•1 5•4	715	60	5.0 4.6	1	
2	136 58	51 19	50 19	50 19		ĩ	1	•••			18 14	13000	5.7 5.6	31	45 57	4.2 5.6		
3 4	167 251	57 96	56 88	56 88	:::	8 1	1 8	• • • • • • • • • • • • • • • • • • • •			26 41	14000 15500	5.7	27 52	57 61	4.6		
5	225 258	75 84	75 84	74 84	1	• • • •	:::	• • •			35 31	15000 20000	5.5 5.2	40 53	61 56	4.8		}
7 8	66	27 22	27 22	26 22	1	• • •					9		4.8 5.4	18	62 54	4.0		
9	115	44	44	44	•••	•••	•••	•••	•••	•••	8	•••	4.5	36	59	3.9	•••	
11	*241	74 74	74	74		• • • •	:::	• • • •	• • • • • • • • • • • • • • • • • • • •	• • •	21	16000	5.1	53	58	4.0	:::	
13	166 422	63 144	63 144	63 144		:::	:::	:::		•••	36 23	15000	5•3 5•2	25 118	64	4.9	1	
15	354 237	120	119	115 94	6			1	:::	:::	33	:::	5•5 5•2	86 59	50 50	5 · 1	***	ļ
16	1646	136 467	135 466	132 466	3	1	1	1			39	17000	5•4	96	71	3.4	1	
2	260 292	68 78	68 78	68 78			:::				432 67 76	17000	6.2	2	***			
3 4	111 168	36 48	36 48	36 48	•••	• • •					35 44	16000 15500	5.6	2	•••		1	
5	277 263	76 76	75 76	75 76		1	1	• • • •		•••	70 73	17000	6.3	6	67	3.3		
7	35 78	13	13	13	• • • •	•••		• • • •	:::		8	17000	6.6	4	•••		:::	
9	49	15	15	15		:::			•••	:::	18	17000	6.3	1		:::	:::	
10	113	35	35	35	•••	•••	•••	•••	•••	•••	27	15000	5.8	8	57	3.5		
632	2203 172	639 49	592 49	587 49	5	46	44	2	:::	1	568 47	18000 19500	6 • 1	71		3.4	5	
2 3	67 88	21 25	21 25	21 25		***					20 21	19500	6.4	1		1		
4 5	181	50 51	51	50 51	:::	***	:::	• • •			50 51		6+6				:::	
6 7	76 236	21 63	21 63	21	• • • •						17	19000	6.4	4	<b>)</b> ···		2	
8 9	79 73	23 24									18	19500	6.3 5.5	5	115	4.0	• • •	-
10	69 99	18 30	25	25	:::	2 5	5				18	18000	6 • 4 5 • 7				:::	
13	173 91	43 27	19	19		7				1	40 25	17000 15500	5.7	3 2		,		
14	115 124	34 38	33		2	1 5					30	16000	6.1	4				
16 17	135	48 40	38	38		10	8	2	• • • •	•••	35	17000	5.4	1.3	90	3.2	. 1	. ]
18	61 43	19 15	15	14	1		4				11	17500 17500		8	212	3.6		1
633	1473	550			3						291		5.4	251				
3 4	93	40	40				• • • •		• • •		19	15000	5.3	19	7:	3.6		.
5	236 254	88	88	88	•••	• • • •		•••	•••	•••			5.1		7.	4 • 4		•
7	269 259	100	100	100			• • • •				49	16500	5.4	51	73	4.2		1
9	326	122					1											
633-1 1 2	1647 107 188	578 34 63	34	34	• • • •	• • • •		•••	• • • •		12	• • •	5.7	22	: 60	)   5.3	• • • •	1
3	218 256	77	77	77							44	16500	5.3	31	7:	4 • 5		۱,
5	169					1 :::								22				

### Table 2.—CHARACTERISTICS OF HOUSING UNITS, BY BLOCKS: 1960—Con.

				All housi	ng units	by condit	ion and p	lumbing				· · · · · · · · · · · · · · · · ·	Оссі	ipied hou	sing units		. = -	
				Sound			Deteri	orating			Ow	ner occupi	ed .	Ren	ter occup	ied		
Blocks within census tracts	Total popu- lation	Total	Total	With all plumb- ing	Lack- ing some or all	Total	With all plumb- ing	some	king or all ities No	Dilap- idated	Total	Average value (dollars)	Aver- age num- ber	Total	Average con- tract rent	Aver- age num- ber	Occu- pied by non-	1.01 or more per- sons
				facil- ities	facil- ities		facil- ities	flush toilet	flush toilet			(dollars)	rooms		(dollars)	of rooms	white	per room
7 8	197 279	74 94	74 94	74 94		•••	•••	•••	•••	:::	39 56	13000 18000	5•2 5•8	35 37	73 63	4•4 4•8	***	3 2
635 2 3 4 5 6 7	*2859 **65 **50 185 236 76 482 271 370	972 20 19 71 82 25 154 89	970 20 19 71 82 25 154 89 129	965 20 19 71 82 25 154 89	5	2	2	0 1 0 0 1 0 0 1 0 0 1 0 0 1 0 0 1 0 0 1 0 0 1 0	010 010 010 010 010 010		522 15 9 55 48 18 83 38	17000 16000 19000 20000 15000 15000 12500 14500	5556665555	438 4 10 16 32 7 71 50 65	74 73 76 66 75 73 68 63	5.6.6.6.6.6.6.6.6.6.6.6.6.6.6.6.6.6.6.6	1	27 2  6  6 2 3
9 10 11	264 318 381	57 85 111 130	57 85 109 130	57 85 109 127		2	2		•••	•••	29 39 60 68	15500 17500	6.1 6.3 5.9 6.1	27 45 50 61	97 72 84 79	5.6 5.6 5.4	• • • •	1 1 3
637 2 3 44 5 6 8	3239 147 144 114 104 67 90 383 112 215	1090 48 53 35 40 23 30 133 37 71	932 48 53 35 40 16 15 124 37	930 48 53 35 39 16 15 124 37	1	156  5 15	155  5 15 8	1	0 0 0 0 0 0 0 0 0 0 0 0 0 0 0 0 0	2	753 34 50 21 30 18 13 110 31	17500 15000 16000 17500 16000 15500 16500 18000 19500 18500	0 0 8 0 5 7 4 5 7 0 6 6 5 6 6 5 6 6 6 6 6 6 6 6 6 6 6 6 6	323 13 15 14 10 5 17 22 6	92 70 78 97 164 58 64 81	4.2 3.9 3.3 3.67 4.8 3.7 3.3 4.0		38 32 32 11 3 5
10 11 12 13 14 15 17 17 18	205 158 164 104 97 38 50 90 102 290	66 57 54 35 34 12 17 27 33	52 23 11 22 14 11 17 27 33	52 23 11 22 14 11 17 27 33		14 34 43 13 20 1	14 34 43 13 20 1				10 46 40 31 29 8 13 27 30	17000 18500 17500 17000 17000 13500 18000 17500 17500	6.8 7.1 6.4 5.4 5.5 5.6 6.7 6.3	55 11 12 4 5 4 4  3	116 84 73 66 	4.7 4.3 3.8 3.6		4 2 1 2 1 2 1
20 22 23 24	182 140 122 121	59 47 43 43	59 47 43 42	59 46 43 42	1	1	1	•••	•••	***	45 36 32 34	17000 21000 17500 19000	6.2 6.4 5.8 6.3	13 9 11 7	70 74 78 70	3.7 5.7 3.6 3.3	•••	1 3
638 2 3 4 5 6 7	*3157 14 56 62 94 77 33 126 65 91	895 5 13 16 24 18 8 33 20 25	876 5 13 16 24 18 8 33 20	875 13 16 24 18 8 33 20 25	1	15	15			4	763 3 13 16 24 18 8 30 18 23	16500 17500 17500 17000 16000 15500 15500 16500	5.9 5.8 5.8 5.7 6.0 6.1 6.2	111 2	75	4.1	•••	45
11 12 13 14 15 16 17 18 19	74 92 81 67 39 27 32 36 44	22 26 25 21 10 7 8 11 12	22 26 25 21 10 6 7 11 12 28	22 26 25 21 10 6 7 11 12 28		1 1	1 1	•••			22 22 22 18 10 5 7 10 10 26	13500 16000 17000 18500 18000 17500 19000 18500 16000	5.9 5.9 5.9 6.6 5.8 7.9 5.8	2 2 2 2 2 2 2 2 2 2 2 2 2 2 2 2 2 2 2 2				2 1 2
21 22 25 26 27 29 30	73 59 92 64 90 81 78 90 163	21 23 22 20 27 23 21 22 41	21 23 21 20 27 23 20 20 41 43	20 23 21 20 27 23 20 20 41 43	1	1	1	•••	• • • • • • • • • • • • • • • • • • • •		18 21 21 17 20 18 16 21 39	16500 15000 17000 17000 17000 17500 16000 16000	5.45 5.25 5.44 6.45 6.45 5.66	32 137 55 127	77 61	3.4 4.6 4.2		1 1 4 2 1 2 2
32 33 34 35 36 37 38 40	5 41 42 33 35 68 89 84	3 14 11 12 12 16 19 24 20	13 11 12 12 16 18 24 20	13 11 12 12 16 18 24 20		1	1				12 8 11 12 15 16 23 18 21	18000 20000 16000 17500 16500 18500 18000	55889602820 555556566	1 2  3 1 2 3	0 0 0 0 0 0 0 0 0 0 0 0 0 0 0 0 0 0 0		* * * * * * * * * * * * * * * * * * *	1
42 43 44	66 **37 13	20 3 6	20 6	20	* * *	• • •	***	***	• • •	***	17 *** 4	19500	6.2	3 ••• 1	***	9 4 4 9 8 9	8 7 7 8 7 7 9 7 9	***

# Table 2.—CHARACTERISTICS OF HOUSING UNITS, BY BLOCKS: 1960—Con.

				All housi	ng units	by condi	tion and p	olumbing					Осс	upied hou	sing unit	<del></del>		
D1. 1				Sound			Deter	iorating		]	0.	vner occupi	ied	Rei	iter occup	ied		Τ
Blocks within census tracts	Total popu- lation	Total	Total	With all plumb- ing	Lack- ing some or all	Total	With all plumb- ing	some facil	ities	Dilap- idated	Total	Average value	Aver- age num- ber	Total	Average con- tract	Aver-	Occu- pied by non-	or mor per- son
				facil- ities	facil- ities		facil- ities	With flush toilet	No flush toilet			(dollars)	of rooms		rent (dollars)	ber of rooms	white	per
45 46 47	20 11 62	5 6 17	5 5 16	5 5 16	•••	1 1	1 1	• • •			3 3 8	17000	5.5	2 1 8	64	4.0		١.,
48	58 61	20 20	18 18	18 18	***	2 1	2 1	•••	•••	•••	12 16	15500 16500	5.7 6.1	6 4	73	4+5	••••	
50	33 20	12 7	11 7	11	***	•••			•••	1	10	16500	5.6	2	•••	:::	***	
55 56	52 30	16 10	15 10	15 10	• • • •	1	1	***	•••	:::	5 8 7	19500 11500 16500	5.8 6.3 5.6	2 7 1	57	4.7	***	•
39	2235 150	816 47	777 45	768 45	9	37	32	5	•••	2 2	427 40	17500 17500	6.0 6.3	368 6	74 63	4.4 4.3	•••	
3	104 257	40 86	40 86	40 86	***	***	***	•••	•••	•••	32 50	18000	6.0 6.4	8	82	3.1	• • • •	١.
5	202 235	77 93	77 93	75 93	2	•••	***	•••	• • •	:::	41	20000 22000	6.5	35 32	79 71	5.7 4.3	***	:
6.,,	120	50	49	49	• • • • •	i	i	• • • •	***		40 18	21000 14500	6•2 5•9	50 31	100 61	4.3 4.6	***	
7••• 8••• 9•••	25 316 73	11 106 24	11 106 17	11 106 17	•••	7	7	***	•••	•••	5 49 15	19500	3.4 6.0 5.8	5 54 8	101 70 66	3.4 4.7 4.6	•••	١,
10	166	67 4	59	55	4	8	4	4	•••		35	14000	5.3	29	65	4:3	•••	
12	183	69	69	69		:::	•••	:::	•••	• • • • • • • • • • • • • • • • • • • •	21	18500	6.2	48	67	•••	***	•
14	11 94	34	33	6 33	***	1	•••	•••	•••	•••	3	•••	•••	3	• • • •	3.4	•••	
17	101 191	33 69	23 59	23 56	3	10 10	9 10	1	:::		27 19 31	14000 14000 15000	5.5 5.7 5.6	7 13 36	83 65 72	4.6 4.4 4.1	•••	
41	2844 10	911	907	907	•••	3	3		•••	1	906	14000	4-1	3	•••	•••	•••	
3	1175 1659	386 521	386 517	386 517	•••	3	3	•••	•••	1	385 517	11000 14500	3.9 4.2	1 2	•••	•••	•••	2
1	1956 126	676 44	668 43	666 43	2	8	8 1	:::	:::	:::	469 28	16000 17500	5•6 5•5	187	79	3.6	•••	1
3	53 111	23 38	23 37	23 37		1	";		•••		19	19500	5.7	16	84	5.2		•
4 5	148 158	50 53	50 53	48   53	2	•••	•••	•••	•••	•••	26 35	18500 16000	5.3	12 15	86 76	3.8	***	
7	150 186	54 63	52 61	52	•••	2	2	:::	***		31 35	17500 15000	5•4 5•5	20 18	66 119	3.8 3.2	•••	
8	129 141	45 47	45 47	61 45 47		2	2		•••		45 33 37	17000 15000	5•4 5•8	14 10	81 81	3.4 3.6		
10	171 198	66 67	66 66	66 66		•••		•••	•••	:::	48 47	15000	5.5	10	76 68	3.4		
13	221 55	68 23	68 23	68 23	***	• • •	•••	• • • •	•••		46	14500 15500	5.9	19 20	67 67	3.7	:::	
15	64 14	21	21	21	•••		***	:::	***		16 14	15000 21000	6.0	4 7	80	***	•••	
18	31	10	10	10	:::	:::	•••	•••	***	:::	6	12000	5.7	•••	:::	3-4	• • • •	•
1	*2862 52 141	882 18 47	875 18 47	873 18	2	7	7	:::		:::	731 15	18500 15000	6.5	137	93	3.7		1
3	142	50	50	47 50			***	:::	***	:::	38	15000	6.0	3 9	78	3.0	***	
5	151 131	48 48	48 48	48 48	***	:::		•••	•••	•••	35	16500	5.9 6.0	11	78 90	3.1	:::	•
7•••	142 135	50 41	50 41	50 41	•••	• • •	•••	***	•••		36 37	16500 16000	6.0	10 11	90 79	3.4	• • •	•
9	107 *107	35 31	35 31	35 31			:::	***	•••	•••	34 32 25	18000 18500 21000	6.0 6.3 7.0	6 3 4	87	3.8	• • • •	•
11	126 105 147	35 30 44	35 30	35 30	:::	:::	:::	:::	:::	:::	32 28	20000	6.6	3	•••			•
13	138	38	43 38	42 38		1	1	:::	•••	•••	34	19000 17500	6.4	10	105	4.2		
15	79 84	24	24	24 23	•••	•••	•••	•••			34 23	15500 25000	7.7	4	• • •		:::	•
17	114	31 29	30 28	30	:::	··i	1		***	:::	22 27	23000	7•8 7•6	1	•••	•••	•••	•
18	*48	17	15	28 14	1	2	2	:::	• • • •	•••	23	23000	8.0	6	143	4.8	:::	•
20	**23	6	6	6	•••	••••		***	:::	***	12 5	22000	6.8	5	•••	3.2	:::	•
21	152	27 43	27 43	27 43	:::	:::	:::	•••	• • • .	•••	26	24000	7.4					
23	143 *146	40 44	40 43	40 43		•••	•••		• • • •	• • • •	33 34	19000	6.4	10	91 87	3.5 3.2	•••	
25	133	42 41	42 40	42 40	:::	••••	1	•••	•••		37 37 34	16000 16500 17500	6.5	7 5	82	3.7 3.8		••
1	2859 61	801 20	794 20	792 20	2	7	7		•••		690	19000	6.8	106	103	3.6	6	2
3	144 168	41 45	41 45	41 45	***		:::	:::	***		17 36	16000	5.9	3	•••	•••	•••	
5	139 123	43 38	43 38	43	:::		•••	:::	:::		36 38	16000	6.2	9	84	3.7		
6	113	30 28	28	38 28	:::	•••	***2				36	14500 16500	6.1	5 2	89	3.2	:::	
	-00	~~	28	27	1	•••	•••	•••			28 26	20000	6.8	1	•••	•••	•••	••

# Table 2.—CHARACTERISTICS OF HOUSING UNITS, BY BLOCKS: 1960—Con.

				All housi	ng units	by condi	tion and p	olumbing					Oce	upied hou	sing units	· <del>····································</del>		
Blocks				Sound			Deteri	orating			Ov	vner occupi	ed	Rer	ter occup	ied		1.01
within census tracts	Total popu- lation	Total	Total	With all plumb- ing facil- ities	Lack- ing some or all facil- ities	Total	With all plumb- ing facil- ities	some	king or all ities No flush toilet	Dilap- idated	Total	Average value (dollars)	Average number of rooms	Total	Average con- tract rent (dollars)	Average number of rooms	Occu- pied by non- white	or more per- sons per room
8 9 10 11 13 14 15 16	112 113 112 100 78 79 109 114 104 123	27 27 27 28 21 24 26 33	27 27 27 28 21 24 26 33 29	26 27 27 28 21 24 26 33 29	1					•••	25 25 25 27 19 21 24 28 26	24000 24000 26000 23000 24000 20000 21000 21000 21000	7.6 7.9 8.4 8.1 8.6 7.4 8.1 7.3 7.5 7.5	1221232431			12	1
18 19 20 21 23 24 26	140 156 135 18 157 122 103 136	34 44 76 36 33 42	34 40 41 7 46 36 33 41	34 40 41 7 46 36 33 41	***	4	4			•••	32 23 35 7 38 32 24 32	20000 20000 17000 16500 16500 16500 16500	7.1 7.0 6.0 6.3 5.8 6.3 5.8	2 20 6 8 4 9	92 82 209 176 79	3.5 3.3 3.3 3.4 3.6	1	1 5 2 2
653 1	7 7	3 3	***	:::	:::	:::	***	• • •		:::	•••	***	•••	•••	:::	:::	•••	:::
2 3 6 7 11 12 14	2414 52 55 38 9 59 67 65 107	722 13 23 15 4 19 20 22 31	716 13 20 15  19 20 22 31 27	716 13 20 15 19 20 22 31 27	•••	3	2	1		3	570 11 14 11 ••• 15 16 21 28 24	15500 15500 13000 15500 15000 16000 16000 14000 15500	6.7 5.6 5.5 5.2 5.7 6.5	137 2 8 2 • • 4 4	91	3.5	1	38
16 17 18 20 21 23 24	84 106 90 56 83 92 73 99 113 131	23 30 26 17 23 29 26 30 32	23 30 26 17 23 29 26 30 32	23 30 26 17 23 29 26 30 32 34		1	1				21 24 15 14 21 20 23 27 28	16500 18500 20000 16000 16500 15000 14500 16500	6.89 6.4 6.4 6.1 6.1 6.1 6.1 6.1	2 60 10 2 2 7 3 6 4 7	92 76 82 82 70	4.0 3.2  3.9 3.0		3 3 1 2 2 2 4
26 27 28 30 31 32 33	84 78 78 81 159 141 131 70 106	23 29 26 25 50 42 32 25 25	23 29 26 25 49 41 32 25 25	23 29 26 25 49 41 32 25 25		1 1	1	1	•••		18 22 20 20 38 30 22 18 24	16500 14000 15500 14500 14500 14000 15000 14500	6.1 5.7 6.2 6.3 6.0 6.1 6.1 5.6	5 7 6 5 11 12 9 6	74 67 73 67 79 140 82 86	3.0 3.1 3.3 3.0 3.4 2.9 3.9 3.2	1	2 1 1 1 2 8 2
655 6 7 8	*808 245 258 180 **125	265 77 81 67 40	265 77 81 67 40	265 77 81 67 40	•••	•••	•••	•••	•••	•••	155 52 50 35 18	12500 12500 11000 14000 13000	5.5 5.7 5.6 5.4	106 25 31 31 19	65 71 62 64 63	4.4 4.0 4.6 4.4 4.3	•••	14 5 6 2 1
556 2 3 4 5 6 7 8	3039 46 46 31 62 95 73 66 100	823 10 17 7 18 29 21 23 29 33	816 10 17 7 18 29 21 23 29 33	815 10 17 7 18 29 21 23 29 33	1	7	5	2	•••		658 10 13 6 13 16 16 17 24	17000 17000 18000 14500 17000 17000 12500 18500 15500	6.0 5.7 5.9 6.8 6.1 5.3 6.4 5.3	148 ••• 3 15 13 5 5 5	108	4.4 4.0 4.3 4.6 4.0 3.4 4.8		32 2 1 1 2 1
10	67 83 145 74 69 48 84 85 28	21 23 33 20 20 14 22 22 7	21 23 33 20 20 12 22 22 7	21 23 33 20 20 12 22 22 7		2	2		•••		14 20 29 16 18 11 15 22 7	17500 16000 14500 18500 16500 16500 17000 22000 18000	5.9 6.1 6.1 6.4 6.1 6.2 6.1 6.0 5.9	7 3 4 2 2 3 6 2	78	4.0		3 2 1
20 21 22 23 24 25 26	72 69 34 19 26 94 112 46	20 21 9 6 25 26 14	20 21 9 6 6 25 26	20 21 9 6 6 25 26 14	•••		•••			•••	18 15 8 5 6 20 24	20000 16000 18000 17500 16500 18000 18500	6.4 5.7 5.8 6.2 6.0 5.8 6.1	1611	95	4.8		1

### Table 2.—CHARACTERISTICS OF HOUSING UNITS, BY BLOCKS: 1960—Con.

				All housir	g units	by condit	ion and pl	umbing		7	<del></del>	<del></del>	Occı	ipied hou	sing units	<del></del>		
				Sound			Deterio	rating			Ow	ner occupi	ed	Ren	ter occup	ied		1.01
Blocks within census tracts	Total popu- lation	Total	Total	With all plumb- ing facil- ities	Lack- ing some or all facil- ities	Total	With all plumbing facilities	Lack some facili With flush toilet	or all	Dilap- idated	Total	Average value (dollars)	Average number of rooms	Total	Average con- tract rent (dollars)	Average number of rooms	Occu- pied by non- white	or more per- soms per
28 · · · 29 · · · · 30 · · · · 33 · · · · 34 · · · · 37 · · · 38 · · · · 39 · · · · 44 · · · 45 · · ·	6 94 94 35 74 76 111 169 114	2 22 22 7 22 20 28 43 38 38	22 22 7 22 19 28 43 38 38	22 22 22 7 22 19 28 43 38				1		•••	22 21 7 13 13 24 29 29	20000 19000 20000 16000 13000 19500 18000 17500 18500	6.4 6.2 7.0 5.4 6.0 6.3 6.3	1 8 5 3 14 4 5	84 132	3.8 5.2 6.0	*** *** *** *** *** ***	1 1 2 2 *******************************
46 47 48 49 50	8 30 6 129 80 12	3 10 2 37 19 2	8 37 19	8 37 19	•••	2	1	1		•••	7 32 17	15500 17500	5.4 5.8 6.0	3 4 2	• • •		***	1 2
657 2 3 4 5 6 7	2054 178 88 110 190 188 122 67 197	685 54 30 38 69 64 36 22 65	672 54 28 38 69 64 36 22 65	671 54 27 38 69 64 36 22 65	1	13	13				425 46 13 30 56 58 30 19 48	16000 19000 15000 16500 15500 16000 19500 14500	5.8 5.9 5.7 6.1 5.6 6.3 5.6 5.9 5.3	255 8 17 8 12 6 6 2 17 50	74	4.3 4.6 4.6 3.4 4.2 3.5 4.2 5.0		34 1 1 3 1 2 1 3
11 12 13 14	33 254 221 88	13 96 60 26		7 93 60 25	***	6 3 •••	6 3 	•••	•••	:::	4 8 42 12	13500 19500	5.3 6.0 6.3	9 88 18 14	56 64	4.9 3.9 5.3 4.1	:::	1 9 5 2
657-1 2 3 4 6 8	1277 248 144 230 235 128 149 60	62 23	71 75 40 61 23	431 90 42 68 75 40 61 23	6 2 1 3	1 ••• ••• ••• 1	1				216 44 28 35 34 24 29 10	16500 15000 20000 17000 16500 15000 15000	5.5 5.9 5.5 5.2 5.6 5.9 5.0 4.3	210 46 15 36 40 16 25 13	61 82 67 76 62 69	4.6 4.4 4.8 4.3 3.8	2 2	25 4 6 5 2 1 1
659 2 3 4 5 6 7	1908 135 118 161 140 141 122 106 97	36 36 53 40 46 37 32 37	36 36 53 40 45 37 32	37		4				1	462 329 41 34 38 29 26 27 25	17500 16000 16000 19000 18500 21000	5.9 6.3 5.5 5.2 5.2 5.3 4.9 6.0	136 3 7 11 5 7 8 5	70 87 97 110 55	3.9 3.5 2.4 3.7 4.5 5.2		26 1 3 3 3 3 
10 11 12 14 15	287 58 2 122 81 143 90	18 1 43 24 43	18 43 23 43	23 43		1	1	•••		•••	63 17 29 18 29 24	17500 15500 18500 12500	5.8 5.4 5.6 6.1	30 1 14 6 13	66 87	3.4 4.5 5.4	•••	
660 2 3 4 5 6 7 8	70 52 18 59 103 86 12	24 17 6 17 29 24	24 17 6 17 29 24	24 17 6 17 29 22	2	13	1	1	000	***	554 17 15 3 15 20 20	15500 15000 17000 17500 17500 21000	6.1 5.5 6.1 5.8 6.2	4 • •	82	4.5		3
10 11 12 13 15 16 18 19	114 180 75 120 113 66 122	28 31 31 32 31 31 31 31 31 31 31 31 31	25 45 21 31 25 16 35 35 35	28 45 20 31 25 16 35	1			***			16 28 30	20000 18500 16500 16000 15500	5 · 8 · 5 · 6 · 5 · 9 · 5 · 4 · 5 · 9 · 5 · 8 · 9 · 5 · 8	1 1 C	96	4.0 4.0 5.2 5.8		1 2 3 1
24 25 26 27 28 29	105 71 72 8	5 3 5 2 2 2 1 2	2 2	2 2 2 2 2 2 2 2 2 2 2 2 2 2 2 2 2 2 2	1 3 1 2		5 5 2 1 2 2	:::	•••		20 17 19	15500 20000 21000 3 22000	5.8 6.5 6.3 6.2	10	161	4		

#### Table 2.—CHARACTERISTICS OF HOUSING UNITS, BY BLOCKS: 1960—Con.

				All housi	ng units	by condi	tion and p	lumbing					Осс	upied hou	sing units	<del></del>	= <u>n</u>	<del>-</del>
				Sound			Deteri	orating			Ow	vner occupi	ed	Rer	ter occup	ied		1.01
Blocks within census tracts	Total popu- lation	Total	Total	With all plumb- ing facil- ities	Lack- ing some or all facil- ities	Total	With all plumbing facilities		king or all ities No flush toilet	Dilap- idated	Total	Average value (dollars)	Average number of rooms	Total	Average con- tract rent (dollars)	Average number of rooms	Occu- pied by non- white	or more per- sons per room
30 31 32	84 86 43	20 20 12	20 20 12	17 20 12	3	•••		•••	•••	•••	20 19 11	22000 22000 20000	6.0 6.0	•••	•••	•••	•••	2
661 2 4 5 7 8	1485 271 155 305 116 197 232 159 50	421 69 37 80 36 61 70 52	412 69 37 80 36 60 70 49	412 69 37 80 36 60 70 49	•••	1 3 5	9		000		341 67 37 57 26 57 51 33	18500 17500 18500 18000 20000 20000 20000 15000 14500	5.5 6.1 5.2 5.1 5.4 4.7 5.4	79 2 22 10 4 19 19	104 132 100 96	4.2 5.5 3.7 3.1 3.9		15 1 4 1 2 4 3
663 2 3 4 5 6 8 9 10	3191 202 140 49 74 98 200 243 240	1024 56 46 18 31 30 61 78 72 53	1015 56 46 18 31 30 60 78 72 53	1013 56 46 18 31 29 60 78 72 53	1	7	7			2	860 51 35 13 21 23 55 70 63	18000 16500 17500 19500 21000 17500 18500 18000 17500	6.1 6.2 6.3 6.6 6.5 6.5 6.4 6.2	146 5 11 3 2 6 8 8 8	84 85 88 ••• 78 114 99	3.6 3.2 4.4 3.2 4.7 3.9 4.0	1	28
14 15 18 19 20 21 22 23	103 85 19 21 25 20 9 45 18	34 25 7 7 8 5 3 15 6	33 24 7 7 7 8 4 14 6 49	33 24 7 7 8 4 ••• 14 6		1	1		0 1 0 0 0 0 0 1 0 0 1 0 0 0 0 0 0 0 0 0 0	1	34 21 5 5 7 4 ••• 12 6 46	18500 18500  15000 18000 18000	6.1 5.0 4.8 5.4 5.0 4.0 6.3	422111			1	2
25 26 28 29 30 31 32	169 127 83 8 184 214 237 254	53 46 27 4 57 65 84	52 46 25 57 65 84 84	52 46 25 57 65 84 84		2	2		•••		47 31 18 50 58 62 69	19000 19500 17500 ••• 18000 19500 17000 18500	6.5 5.1 5.6 6.0 6.9 5.9	5 15 9  7 6 21 14	66 87  84 81 73 76	3.6 3.1 3.0 3.9 3.0 3.1 3.6	•••	32
1 2 3 4 5 6 8	3490 72 173 59 56 109 93 86 6	905 17 54 13 15 31 29 27 2	872 16 53 13 15 31 29 27	867 16 53 13 15 31 27 27	2	28	19	3	6	5	774 13 36 12 12 25 22 20	17500 20000 14500 15500 17500 16000 15000	5.9 6.0 6.7 6.3 6.2 6.1 6.2	111 4 18 1 3 6 7 6	84 82  75 79 88	3.7 3.0 3.5 3.4 3.3		53 2 1 1 1 2
10 11 12 13 14 15 16 17 18	45 117 132 79 60 84 115 117 165 369	13 30 34 22 14 20 26 31 37 87	13 30 34 22 14 20 26 31 37 85	13 30 34 22 14 20 26 31 37		2	2	•••			10 22 33 20 14 20 26 31 37 85	15500 17000 19000 16000 16000 18500 19000 18500	6.6 9 3 3 4 4 7 6 8 5 5 5 5 5 5 5 5 5 5 5 5 5 5 5 5 5 5	58122	86	4-1		5 1 2 1 3 1 4
20 21 22 23 24 26 27 28 29	127 115 50 49 37 46 100 88 98 79	30 28 10 22 10 12 24 21 23 21	30 28 10 22 10 12 23 20 23	30 28 10 22 10 12 23 20 23		1 1	1 1				28 23 10 11 10 12 20 16 22 18	18000 20000 19000 19000 19000 19500 18500 17500 17500	2237 5.7 5.9 6.1 6.1 6.8	254413		3.4	•••	1 1 1 1
31 33 34 37 38 41 63 65	16 40 38 77 111 65 22 15 13	6 7 20 26 15 5 3	5 9 7 20 26 15 5	5 9 7 20 26 15 5		1	1				3 9 7 19 24 15 5	20000 20000 20000 19000 17500 20000	6.0 6.4 5.9 6.1 5.8	2				1 1 2 3
67 68 85	23 11 24	5 3 15	5 1	5	1	11	4	1	6	3	5	17500 3500	5.6 4.3	2	•••		•••	1

#### Table 2.—CHARACTERISTICS OF HOUSING UNITS, BY BLOCKS: 1960—Con.

					ng units	by condi	tion and p	olumbing		,			Осс	upied hou	sing units			
DI 1				Sound			Deteri	orating			Ov	vner occupi	ed	Rer	ter occup	ied		100
Blocks within census tracts	Total popu- lation	Total	Total	With all plumb- ing facil- ities	Lack- ing some or all facil- ities	Total	With all plumb- ing facil- ities	facil With flush	or all ities No flush	Dilap- idated	Total	Average value (dollars)	Average number of rooms	Total	Average con- tract rent (dollars)	Average number of rooms	Occu- pied by non- white	1.01 or more per- sons per
94	47					_		toilet	toilet	_								
	63	18	9	7	2	7	6	1	•••	2	9	4000	4.7	8	64	4.3	•••	'
10000 11000 10000 11000 13000 14000	1170 307 249 97 117 32 200 40 128	467 94 73 25 43 69 108 14	466 94 72 25 43 69 108 14	466 94 72 25 43 69 108 14		1	1	0 0			264 74 55 25 21 7 37 13	18000 16000 22000 22000 22000 14000 13500	5.5 5.4 5.7 6.0 5.0 5.0 5.0 5.0	99 19 18 19 5 29	113 119 124 128 108 109	4.9 5.0 5.0 5.6 5.0	2	***
1 · · · · · · · · · · · · · · · · · · ·	2187 231 288 246 175 172 97 100 38	728 80 96 80 49 52 38 33 11	728 80 96 80 49 52 38 33 11	724 80 96 79 47 52 38 33 11	1 2	1.0				•••	498 48 65 56 27 29 26 19 8	17000 16000 18000 15500 17500 17500 14000 14500 14000 21000	5.5 5.6 5.0 5.7 5.3 5.6 6.6 5.1	195 29 30 22 20 22 6 13 7	73 70 77 71 64 69 63 69	4.1 3.9 4.2 4.8 4.0 4.9		33
10 11 12	250 199 287	77 70 92	77 70 92	77 70 91	: 1	•••		•••	•••	•••	57 63 76	19000 18000 18000	5.6 5.8 6.1	20 7 16	84 81 69	4.1 3.6 2.6	***	1 2 5
569 1 5 6 7 8 9 10	1851 215 92 267 283 266 296 149 137 146	531 60 30 70 87 81 83 40 37 43	531 60 30 70 87 81 83 40 37 43	531 60 30 70 87 81 83 40 37 43					•••		394 48 13 67 36 46 72 39 32 41	20000 20000 20000 21000 20000 21000 22000 21000	5.9 5.8 6.2 5.3 5.5 5.9 6.2 6.0	133 12 17 3 49 34 11 1 4	106 93 114  111 113 90	3.8 3.2 3.8  3.9 4.0 3.1	1	27 6 1 2 5 5 5 5
71 2 3 4 5 6	1447 31 108 153 312 290 300 253	448 8 35 52 96 90 88 79	446 8 33 52 96 90 88 79	446 8 33 52 96 90 88 79		2	2		•••	•••	416 8 32 44 87 85 83 77	17000 18000 17000 16500 16500 16500 17000	5.8 6.4 5.8 5.5 6.0 5.8 5.8	31  3 8 9 5 4	116  83 91 87	3.1 3.0 3.0	1	16 **** 2 4 2 4
71-1 1 4 5 6 7 8 9	1354 225 285 287 218 89 9 130	410 74 80 82 64 26 2 45	410 74 80 82 64 26 ••• 45 37	409 74 80 81 64 26  45	1	•••				•••	371 65 75 70 58 25 ••• 43	18000 17000 18500 17500 18500 21000 18000 18500	5.8 5.8 5.6 6.1 6.3  5.8	35 8 5 10 6 1	121 102 183 81	3.8 3.4 3.6 4.4 3.3	1	12 2 4 1 3
77 2 3 4 5 6 7 8	2085 187 142 172 162 99 141 126 62 118	678 59 47 50 52 33 47 44 21	674 59 47 50 52 33 47 44 21	672 59 47 50 52 33 47 44 21	2	3	2	1		1	532 38 41 45 39 30 42 34 16 25	18000 16500 18500 18500 19500 17500 18500 20000 19000 18500	6.1 5.6 6.0 5.9 6.7 6.7 6.8 5.6	142 21 6 5 12 3 5 9	87 70 86 99 80  83	3.7 3.6 3.7 3.7 3.6 2.6 3.6 3.2	5 2 2	22 2 3 1 1 3 2
10 11 12 13 14 15 16	79 121 104 4 245 149 113 61	31 41 30 2 79 53 30 22	31 40 29 78 53 30 22	31 40 29 78 53 30 20	2	1	1 1			1	23 28 27 65 39 24 16	20000 17000 18000 16000 17000 19500 17500	6.0 5.7 6.1 6.1 6.1 6.7	8 12 3  14 13 6	79 84 78 84 93	3.0 3.9  3.6 4.1 5.0 3.8		1 1 2 2 1
1 2 3 4 5 6 7 8	*3918 **7 151 91 80 **60 1926 153 106 *203	1529 45 26 21 8 792 55 40	1519 ••• 44 26 20 8 791 55 40 74	1519 44 26 20 8 791 55 40 74		10	10	•••			398 35 19 21 7 16 41 18	18500 20000 18000 18000 13500 16500 17000 17500	5.7 5.8 5.9 5.6 6.0 2.6 5.4 5.8	1099 8 7  769 12 20 57	100 83 90 106 92 77 59	2.8 3.5 4.7  3.0 3.5 3.6 3.2	13	155 6 2 90 1

#### Table 2.—CHARACTERISTICS OF HOUSING UNITS, BY BLOCKS: 1960—Con.

				All housir	ng units	by condit	ion and p	lumbing	<del></del>			<del></del>	Occu	pied hou	sing units			<b>1</b>
Di i				Sound			Deteri	orating			Ow	ner occupi	ed	Ren	ter occup	ied		1.01
Blocks within census tracts	Total popu- lation	Total	Total	With all plumb- ing facil- ities	Lack- ing some or all facil- ities	Total	With all plumb- ing facil- ities	Lack some facil With flush toilet	or all	Dilap- idated	Total	Average value (dollars)	Average number of rooms	Total	Average con- tract rent (dollars)	Average number of rooms	Occu- pied by non- white	or more per- sons per room
10 12 13 14 15 16	217 95 123 176 168 154 106	67 39 80 119 48 51 33	66 36 77 119 48 51 33	66 36 77 119 48 51 33	***	3 3	1 3 3		0 0 0 0 0 0 0 0 0 0 0 0 0 0 0 0 0 0	•••	55 18 7 11 40 42 28 23	19000 19500 20000 18000 18000 20000 21000	6.5 6.4 4.9 2.5 6.0 5.8 5.7 6.0	12 17 68 101 7 9 4	79 74 106 86 89 95	3.0 1.6 1.9 3.2	1	2 14 22 2 4 1
680 2 3 4 5 6 8	3520 80 76 225 175 69 91 92 13 72	955 22 22 61 43 17 26 23 5	934 22 22 61 43 17 26 23 5	934 22 22 61 43 17 26 23	•••	20	19	1			838 22 20 55 38 14 22 23 4	17000 17500 18000 17500 17000 16000 18500 16500	5.8 6.2 6.0 6.1 5.9 5.5 5.4 5.2	102 5 5 3	62	4.0 3.8 3.8	1 1	59 1 3 5 3 2
10 11 13 16 17 18 19 20	97 216 73 72 48 16 76 92 80 162	22 58 20 20 17 22 26 28 43	20 55 20 20 17 21 26 28 43	20 55 20 20 17 21 26 28 43	***	2 2	2 2			1	19 58 20 20 8 18 23 24 35	15500 20000 22000 19500 18500 14500 15500 12500	5.4 5.8 6.0 5.8 6.1  6.2 6.0 5.2	2 8 4 2 3 8	52	3.6	1	3 3  1 2 1
22 23 24 25 26 28 29 30	104 99 119 123 112 113 102 76 117 128	29 23 29 27 31 29 29 26 31	29 23 29 27 29 28 27 24 31	29 23 29 27 29 28 27 24 31	***	1	2 1 2 2				29 23 29 26 26 27 22 21 27 30	16500 19000 21000 19000 16500 16000 16500 16500 14500	6.0 6.0 5.5 6.4 5.7 5.9	15 27 75 4	80	5.2	1	2 2 2 3
32 33 34 35 36 37 40 41	89 108 64 8 7 59 62 54 86 42	26 31 19 2 5 15 15 17 23	23 31 19 5 14 13 16 23	23 31 19 5 14 13 16 23	•••	1 2 1	1 2 1				23 25 16 1 13 13 13 20 8	16500 17000 13500 14000 14500 17500 17000 13500	5.8 5.4 5.4 6.3 6.2 5.8 5.9	3 6 3 1 2 2 3 5	54	3.5	•••	1 1 2
43  1 2 3 4 5 6 8 9	1019 209 86 20 52 72 204 67	301 57 25 6 5 16 19 61	266 47 24 6 5 16 13 57 8 15	265 47 24 6 5 16 13 57 8	1	34 10 1  6 4	34 10 1  6 4 1 2			1	224 42 24 6 1 13 8 41 9	16500 16500 18500 18500 18000 17000 17000 15000	6.2 6.3 6.9 6.7 6.9 5.1 6.6 6.3	73 15 1 1 4 3 11 18	90 91  89 91	3.8 3.7  4.0 3.8		14 2  3 2
11 12 13 14 15 16	27 57 61 34 12 69 16	8 22 15 9 4 21 7	7 22 14 4 ••• 17 7	7 21 14 4 ••• 17 7	1	1 5 	1 5 		•••	1	8 10 14 9	14500 15000 15500 15000 15000	5.6 5.3 5.5 6.6 	12 1 1 4	93	4+1	1	2
683 6 9 10 11 12	640 5 10 169 287 169	396 1 66 132 135 62	396 66 132 135 62	396 66 132 135 62	•••	•••	•••	•••	•••	•••	3  1 1		•••	223 65 100 55	149 156	3.7 3.7	1	1 1 6
687 2 4 5 6 8 9	*3795 1018 425 281 560 178 163 **117 34	1468 424 186 109 248 58 44 29 13	1450 424 186 97 248 57 44 29 11	1450 424 186 97 248 57 44 29		16  12  1	16		•••		24 13 29 29 50 41 27		5.4 6.4 5.7 6.0 6.4 6.5 5.1	1044 396 173 80 215	106 3 93 69 5 88 7 71	3.3 3.0 3.1 3.2 3.4		32 14 12 18 3 3

# Table 2.—CHARACTERISTICS OF HOUSING UNITS, BY BLOCKS: 1960—Con.

					ng units	by condi								upied hou	ısing un <b>i</b> t	s		
Blocks	Total		<b> </b>	Sound	T		Deter	iorating			0	wner occup	ied	Re	nter occup	pied		T.,
within census tracts	popu- lation	Total	Total	With all plumb- ing facil- ities	Lack- ing some or all facil- ities	Total	With all plumb- ing facil- ities	some	king or all lities No flush toilet	Dilap- idated	Total	Average value (dollars)	Average number of rooms	Total	Average con- tract rent (dollars)	Average number of rooms	Occu- pied by non- white	1.0 or mor per son per
11 12 13 14	183 201 205 185 208	75 57 59 52 97	74 57 59 51 97	74 57 59 51 97	•••	1	1		•••	1	29 51 48 48 8	15500 16000 16000 17500 19500	4.9 5.9 6.1 6.3 6.4	44 6 11 4 87	88 222 71 ••• 123	3.4 3.0 3.6	4	
590 3 4 5 6 7 8 9	1336 8 3 70 50 94 135 142 59 22	366 2 1 20 14 26 30 39 20 8	350 17 14 22 29 36 19 7	349 17 14 22 29 36 18	1	12 2 3 1 3	12 2 3 1 3			1	308 16 12 22 28 36 17	15500 11500 13500 15500 18500 12500 12500 17000	5.8 6.1 5.7 5.8 6.2 5.9 6.4 5.6	37 4 2 4 2 3 2	97	4.4	1	
11 12 13 14 15 16 17 18 19 20	53 19 46 11 6 2 70 58 25 51	21 6 15 4 2 20 15 6	21 5 15 20 15 6	21 5 15  20 15 6			1	•••		1	8 5 10  19 10 6	12000 19500 19500 16500 15000 16500	5.6 6.2 6.0 5.8 5.5 6.5	4 1 1 4				
22	138 91 105 78	34 23 25 18	34 23 25 18	34 23 25 18	•••	•••	***	•••	•••	•••	33 21 23 18	17500 17500 17000 17000	5.7 5.6 5.5 5.7	1 2 2	•••	•••	•••	
93 2 3 4 5 8	2749 412 550 133 609 170 230 452 193	1139 178 242 44 258 71 82 180 84	1123 178 241 39 255 66 81 179 84	1120 177 241 39 255 66 81 177 84	3 1	16 1 5 3 5 1	14  1 5 3 3 1	2	•••		125 38 7 3 39 14	16000 15500 18500 18500 16000 19000	5.8 6.7 3.0 6.1 5.8 5.1	1006 178 236 6 250 68 43 165	109 90 118 105 128 90 78 98	3.2 2.9 3.1 4.5 3.3 3.4 3.3 3.3	6	•
94 2 4 5 6 7 8 9	1607 18 22 53 70 120 31 67 10	420 6 9 15 16 28 9 19	385 6 8 15 16 28 8 17 5	381 6 8 15 16 28 16 5	1	1 2	19	1	4	11	326 2 2 14 16 28 7 15	16000 15500 16000 16000 13000	5.5 5.1 5.2 5.1 5.7	69 3 5 1	85	4.0	5	
11 12 13 14 15 16 17 18 19	124 180 7 58 81 5 22 127 104	29 38 4 15 22 1 8 29 32	29 38 15 22 8 25 27 5	29 38 15 22  8 25 27 5		4 5	4		4	1	27 38 12 18 5 25 22	17000 18500 19500 18000 12000 16000 15500	5.0 5.7 6.3 5.7 4.8 5.4 5.3	2 4 1 4 5 1	73	3.4		• • • • • • • • • • • • • • • • • • • •
21 22 23 26 27 28 29 30 31	20 89 89 59 24 55 26 55 26	5 23 22 17 6 1 14 8 3	5 22 22 17 6  14 7	5 22 22 17 6  11 7	3	1 4	1	1		3	4 21 10 9 5	18000 17500 13000	5.7 5.8 6.0 6.0	1 12 6 1	117 124  72	4.9 5.0	5	• •
34	12	4			:::	:::	:::	:::	•••	5	6	:::	5.0	2	:::	:::	:::	
5 2 3 4 5 6 7 8 9	*2266 109 *213 213 194 227 284 387 378 143 118	793 33 59 74 62 78 116 155 132 48 36	792 33 59 74 62 78 116 154 132 48 36	788 32 59 74 62 78 115 152 132 48 36	1 2	1	1				370 25 51 29 56 73 27 25 25 25 27	21000 21000 19000 21000 20000 20000 25000 25000 25000 23000 19500	6.4 5.9 6.4 6.6 6.7 5.7 6.0 7.0 6.9 6.0	418 7 8 45 6 4 89 128 107 15	97 82 73 144 108 ••• 86 96 91 95	3.4 4.5 3.2 4.2 3.3 3.3 3.3 3.3 3.3 3.3 4.4	5 1 2 2 2	1 1 1

### Table 2.—CHARACTERISTICS OF HOUSING UNITS, BY BLOCKS: 1960—Con.

				All housi	ng units	by condi	ion and p	lumbing				<del></del>	Оссі	ipied hou	sing units			
p				Sound			Deteri	orating			Ov	ner occupi	ed	Rer	ter occup	ied		1.01
Blocks within census tracts	Total popu- lation	Total	Total	With all plumb- ing facil- ities	Lack- ing some or all facil- ities	Total	With all plumb- ing facil- ities	some	king or all ities No flush toilet	Dilap- idated	Total	Average value (dollars)	Average number of rooms	Total	Average con- tract rent (dollars)	Average number of rooms	Occu- pied by non- white	or more per- sons per room
697 2 3 4 5 6 7 8	8360 685 962 590 114 657 1338 225 55	3232 265 405 233 37 264 593 70 17	3222 265 404 233 37 264 593 70 17 68	3217 264 404 232 37 263 592 70 17 68	1 1 1	10	10				961 4 9 24 23 3 121 69 16 56	24000 20000 22000 22000 22000 22000 24000 20000	5.8 4.9 5.1 6.1 5.4 4.2 6.1 5.8	2149 261 392 205 24 258 385 1 1	114 108 110 106 85 110 144	3.3 3.5 3.2 3.2 3.7 3.2 3.5	27 2 5 3 1 3	167 18 25 23 19 27
10 11 12 13 14 15 17 18	31 23 97 86 92 33 75 94 137	9 10 31 29 28 12 26 36 45 27	9 10 31 29 28 12 26 35 45 26	9 10 31 29 28 12 26 35 44 26	1	1	1				8 27 25 24 11 16 26 37	23000 22000 24000 28000 29000 34000 27000 27000 31000	6.3 6.8 6.1 6.2 6.4 6.7 5.8 5.6 6.3	12 4 4 1 10 9 8 8	139 110 122 114	5.1 4.6 3.8 5.3		1 1 1 1 2
20 21 23 24 25 26 27 28	69 105 4 185 117 147 546 161 539 76	23 26 1 55 43 53 256 59 221 26	22 26 55 43 53 256 59 220	22 26 55 43 53 256 59 220 26	***	1	1				20 26 40 25 37 27 37 10	30000 32000 30000 27000 25000 30000 27000	6.8 6.7 6.0 5.8 6.0 5.6 5.8 5.4	2 15 18 15 217 21 207 10	118 116 100 102 119 108	3.9 4.6 4.0 5.0 4.1 3.2	2	1 2 1 2 14 18
30 31 32 33 34	57 200 68 120 167 197	20 67 23 34 54 65	19 66 22 33 54 65	19 66 22 33 54 65	•••	1 1 1 1	1 1 1 1	•••	•••	***	13 40 21 26 47 50	17000 34000 20000 26000 29000 16500	5.5 5.9 5.7 6.7 6.0 5.8	7 26 2 8 7 13	120 106 117 103 73	3.4 3.9 4.4 4.3 3.8	***	1 1 1
703 2 3 4 5 7 8	2524 123 234 119 117 177 146 143 239	885 37 82 39 39 55 49 43 79	884 37 82 39 39 55 49 43 79	881 37 81 39 39 55 49 43 79	1	1	1				534 35 72 34 35 40 34 55 39	19000 21000 18500 19000 19500 21000 19500 20000 17500	5.6 5.7 5.0 5.5 6.3 5.6 6.4 5.6	315 2 8 4 4 7 9 9 24	115 145  88 112 90 96	3.5 3.8  3.4 4.0 3.4 3.7 3.0	6	44 2 1 1 1 5
10 11 12 13 14 15 17	46 156 376 149 60 45 85 176	18 66 138 66 20 38 20 50	18 66 138 66 20 38 20 50	17 66 138 65 20 38 20 50	1	***	***				14 51 14 13 6 43	17500 20000 18000 16000 14000 15500	5.4 5.5 5.4 5.2 6.0 5.9	3 62 86 62 5 4 14 7	139 118 120 74 •••	3.2 3.3 3.2 3.0 5.6 3.3	3 .2	8 10 4 3
707 2 3 4 6 7 8	*2177 207 215 156 243 203 166 89 **204 168	687 64 61 49 89 63 50 29 50	686 64 61 49 89 63 50 29 50	686 64 61 49 89 63 50 29 50		1	1		0 0 0 0 0 0 0 0 0 0 0 0 0 0 0 0 0 0		556 59 56 45 49 543 25 47	20000 21000 24000 21000 20000 19000 22000 17000 18000	6.1 6.2 6.8 6.1 6.0 6.1 6.0 6.4	122 4 5 39 57 4 2	117 144 132 225	3.9 5.4 3.7 3.6 4.1	7 1 1 1 1 1 1 1 1 1	19
10 11 12 13	53 191 114 *168	17 59 42 63	17 59 42 62	17 59 42 62	•••	1	1	•••	•••	•••	15 47 31 34	20000 16000 13500 16000	6.0 6.0 5.2 5.6	1 12 11 25	99 69 71	3.8 3.6 3.4	1	1 2 3
709 2 3 4 5 6 7 8	*2071 *213 253 344 36 23 179 153 191 157	692 71 80 138 14 7 58 47 57	686 70 79 137 14 7 57 47 57	686 70 79 137 14 7 57 47 57		1	1				507 47 68 18 14 7 57 44 52 52	20000 19000 18500 22000 20000 23000 19000 26000 18500 21000	6.0 6.0 6.8 4.8 6.1 6.2 6.4 6.4	178 23 11 119  1 2 4	116 98 98 119	3.4 4.0 3.5 3.2	7 3	18
10 11 12 13	61 110 213 138	18 35 60 49	18 35 59 49	18 35 59 49	•••	1	1	•••	•••	•••	12 34 57 45	27000 20000 22000 18000	5.3 5.4 6.3 5.9	6 1 3 4	137	3.7	•••	1 2

# Table 2.—CHARACTERISTICS OF HOUSING UNITS, BY BLOCKS: 1960—Con.

				All housi	ng units	by condi	tion and p	olumbing					Осс	upied hou	sing units			
Blocks			<u></u>	Sound			Deter	iorating			Ov	vner occupi	ed	Ren	ter occup	ied		T
within census tracts	Total popu- lation	Total	Total	With all plumb- ing	Lack- ing some or all	Total	With all plumb-	some	king or all ities	Dilap- idated	Total	Average value	Aver- age num-	Total	Average con- tract	Aver- age num-	Occu- pied by	1.0 or moi per
				facil- ities	facil- ities		ing facil- ities	With flush toilet	No flush toilet			(dollars)	ber of rooms	Total	rent (dollars)	ber of rooms	non- white	pe reo
11 2 3 4 5 6 7 8	*3604 7 549 366 467 395 548 242 210 **820	1349 4 252 151 163 145 200 81 69 284	1341 250 150 162 144 200 79 69 283	1336 249 149 162 143 200 78 69 282	1 1 1 1 1 1 1 1 1 1 1 1 1 1 1 1 1 1 1 1	8	8 2 1 1 2				297 20 50 41 35 22 51 60 18	19500 22000 25000 16500 18000 17000 22000	5.5 6.1 5.9 5.0 6.3 6.4	1018 229 89 119 107 177 29 8 256	111  73 162 124 128 84 97 117	3.4 4.9 5.5 5.5 4.0 4.9 3.9 3.9	18 6 3 1 1	•
13 2 3 4 6 7 9 11	11114 1135 778 591 510 654 759 167 1211	4745 461 299 239 202 272 308 59 485 159	4740 460 299 239 202 272 308 59 484 159	4728 460 299 239 200 272 307 59 484 159	12	1	1		0 0 0 0 0 0 0 0 0 0 0 0 0 0 0 0 0 0 0	1	84 14 30	23000	4.4	4442 440 299 239 200 237 308 57 483	121 148 91 90 130 120 103 162 121	5.4 3.5 3.6 3.4 3.4 3.7 3.6 3.7	32 15  1	2
13 14 15 16 17 18 19	651 639 718 732 753 824 364 277	279 453 300 307 315 327 157 123	279 453 300 307 313 327 156 123	279 453 298 305 313 327 152 122	2 2	1	1		0 0 0 0 0 0 0 0 0 0 0 0 0 0 0 0 0 0 0	1	1 2 5 16 7 4 2	22000 22000	4.8 3.0 3.7	270 264 294 291 304 322 155	128 142 119 115 100 126 113	3.4 3.2 3.2 3.3 3.6 3.3	5	
13-1.,. 1 3 4 5 6 7 8 9	*8451 798 775 457 702 303 421 1159 392 429	4601 1270 310 175 294 130 179 460 330 163	4596 1269 310 174 294 130 179 460 330 162	4591 1269 310 174 294 130 179 458 330	5	1	1			1	276 46 26 10 14 11 21	21000 26000 28000 18500 18500 22000 20000 20000	5.8 6.3 6.9 4.6 4.5 5.2	3181 348 302 129 264 119 165 447 127	125 190 150 162 122 118 119 116	3.3 3.4 4.0 3.6 3.2 3.5 3.5 3.2 3.4 3.3	36 4 2 6 1 1 5	ı
11 12 13 14 15	207 430 532 *954 892	68 196 237 397 392	68 196 237 397 390	68 195 237 396 389	1 1 1 1	1		•••	• • •	1	57 33 1 4 8	19000 18000 25000	6.2 5.4 	11 155 231 388 379	115 89 128 87 111	3.4 3.1 3.2 3.2 3.0	1 2 1 6	•
4 4 5 6 7	253 133 5 7 108	93 34 1 4 54	43 16 ••• 24	43 16 24	•••	46 17  27	43 17  25	2	1	4 1 3	54 25 27	8500 10000 6500	6.0	22 8 ••• 11	61 59  73	5.0 5.0 5.1	•••	
1	11	5 5	5 5	5 5	:::	•••	•	•••	•••	:::	• • • •		•••	5 5	•••	2.2	:::	
1 2 4 9 13 14 15 16 17	5209 50 10 2842 395 958 4 156	3962 4 1062 450 2 1514 153 407 1 66	3956 1059 449 1514 152 406	3949 1059 449 1514 151 406	7	6	6			•••	57	21000  20000 24000	5.0 5.7 3.1 6.2	1956  9  1078 144 395	139 110 137 151 151	3.5 3.9  3.5 3.4 3.3	35  15  14	1
20	699 95	272 31	272 31	266 31	6	• • •	:::	:::		:::	12		5•5 5•0	255 19	128 113	3.4 4.8	5	,
9 4 5 6 7 8 9 10	2328 135 795 462 151 98 165 408 73 41	811 44 291 155 52 36 58 136 27	810 44 291 155 52 36 58 135 27	810 44 291 155 52 36 58 135 27		1	1			•••	266 29 26 34 27 31 46 39 22	19000 20000 19000 19500 19500 18500 18000 22000 19500 16500	5.7 5.4 5.5 5.2 6.3 5.8 6.1 6.3	535 14 259 118 25 5 12 97	125 108 126 130 87  84 126	3.5 3.7 3.2 3.6 4.0 4.0 3.8 3.6 4.2	9 5 5 1	
1 2 3 5	*6297 157 1475 1165 699 *837	2320 51 557 435 269 289	2320 51 557 435 269 289	2317 51 557 435 269 289	3		• • •	• • •	•••	•••	243 49 2 6 7	22000 19500 30000 28000 22000	6.1 6.0 3.5 4.1 6.0	2049 1 555 414 260 247	129 122 148 126 138	3.4 3.5 3.6 3.3 3.5	33 1 10 10 1	1

# Table 2.—CHARACTERISTICS OF HOUSING UNITS, BY BLOCKS: 1960—Con.

<del>11</del>			V	All housi	ng units	by condi	tion and p	lumbing	<del>~~~</del>				Occ	upied hou	sing units			
Dist				Sound	·		Deteri	orating			Ov	vner occupi	ed	Rer	ter occup	ied		1.01
Blocks within census tracts	Total popu- lation	Total	Total	With all plumb- ing facil- ities	Lack- ing some or all facil- ities	Total	With all plumb- ing facil- ities	some	king or all ities No flush toilet	Dilap- idated	Total	Average value (dollars)	Average number of rooms	Total	Average con- tract rent (dollars)	Average number of rooms	Occu- pied by non- white	or more per- sons per room
7 9 10 11	804 476 512 172	295 184 185 55	295 184 185 55	293 184 184 55	2	•••	***	***	•••	•••	43 51 46	22000 23000 23000	6.6 6.2 6.5	251 182 131 8	123 112 131 85	3.5 3.2 3.3 1.6	2 4 2	8 20 6 2
725 1 8 9 10	501 20 26 338 86 31	235 8 8 181 28 10	235 8 8 181 28 10	226 8 6 174 28	9 2 7	•••	•••	•••	•••	•••	46 2 5 2 28 9	36000 37000 36000 38000	8.7 11.0 8.9 8.9	187 6 3 178	105 49 106	3.2 4.0 3.1	• • • •	10
727 · · · · · · · · · · · · · · · · · ·	*1051 47 92 98 153 107 100 102 101 *99	310 13 27 29 44 32 26 32 29	308 13 25 29 44 32 26 32 29	308 13 25 29 44 32 26 32 29	•••		000	0 0		2	292 11 24 27 382 29 29 29	32000 40000 34000 32000 28000 27000 31000 35000 35000 32000	8.1 10.1 9.1 8.5 7.9 8.2 7.3 7.7	14	155	5.8	5.1	1
10	64 88	23 26	23 26	23 26	:::	•••	:::	• • • •	•••	•••	23 24	31000 37000	7•8 7•6	2	•••	:::	:::	***
729, 2 3 4 5 6 7	*1586 *54 46 116 115 154 197 158 152 158	510 15 13 35 34 51 57 56 47 52	506 15 12 34 34 51 57 56 47 50	505 15 12 34 34 51 57 56 47 50	1	1 1 1 2 2	1 1			•••	388 14 13 27 30 44 50 44 44	18000 30000 25000 20000 21000 18500 16500 16500 15500	6.3 7.1 7.2 6.4 7.2 6.0 6.2 6.4 6.2	117 1 8 4 6 7 13	78 99 105 68 92	3.8 4.6 4.0 3.4 3.4	.2	17
10 11 12 13	160 103 66 107	52 38 21 39	52 38 21 39	51 38 21 39	1	•••	•••	• • •	•••	•••	44 16 14 5	16000 17000 18500	6.1 5.1 6.1 5.8	7 22 7 32	78 70 84 65	3.7 3.2 3.6 4.0	1	1 5 1 2
731 2 3 4 5 6 7	*1773 123 131 102 138 168 133 137 *202	595 39 38 34 46 59 49 50 61	592 39 38 34 46 59 49 49 61	591 39 38 34 46 59 49 49 61 48	1	3	3	•••			434 34 38 33 35 44 38 40 42 20	18500 20000 22000 21000 20000 18500 19500 17000 16500	6.2 6.4 7.2 6.6 6.7 6.1 5.9 6.2 6.4	146 4 ••• 9 14 10 9 17 27	110  127 160 88 87 174	4.1  5.2 4.4 3.3 4.0 4.1 3.9	1 1	12  2  1
10 11 12	145 168 199	45 54 72	44 54 71	43 54 71	:::	1	<u>1</u>	:::	:::		30 48 32	15000 16000 16000	5.8 6.0 5.7	15 6 35	74 93 84	3.7 4.0 4.3	1	3 1 2
733 2 4 5 6 7 8 9	1716 787 76 81 36 79 93 86 87	622 340 25 31 14 20 29 23 25	618 339 25 29 14 19 29 23 25 29	618 339 25 29 14 19 29 23 25 29		2	2				292 42 17 19 9 19 28 23 24 27	30000 30000 26000 38000 34000 39000 32000 38000 35000 27000	7.8 6.2 7.4 7.8 7.1 9.9 9.0 9.1 8.0	327 297 8 11 5 1	107 103 128 160	3.8 3.7 4.1 5.4 5.2	3 2 1	13 12
11	152 117	42 44	42 44	42 44	:::	:::	•••	:::	•••	:::	40 44	26000 23000	7•4 6•9	2	:::	:::	:::	***
735 2 3 4 5 6 7	958 22 44 46 61 67 22 40 70 97	262 4 12 12 14 21 4 12 21 21	282 12 12 14 21 14 21 12 21	280 12 12 14 21 14 21 21 21 27	2					•••	244 11 11 14 20 10 18 25	31000 42000 39000 41000 35000 35000 29000	8.3 10.6 10.4 9.1 9.0 9.0 8.9 8.2	29	152	4.9	1	1
10 11 12 13	101 95 154 139	30 31 53 41	30 31 53 41	30 31 51 41	2	•••	•••	• • •	•••	•••	27 26 36 39	32000 24000 24000 26000	9.0 7.3 6.9 7.3	1 4 14 2	143	4.0	1	2

# Table 2.—CHARACTERISTICS OF HOUSING UNITS, BY BLOCKS: 1960—Con.

		<del>, , , , , , , , , , , , , , , , , , , </del>		All housin	o units	by condit	ion and n	lumbing					Occı	pied hou	sing units	<del></del>		
				Sound		, ,,,,,,,,,,,,,,,,,,,,,,,,,,,,,,,,,,,,,		orating			Ow	ner occupie			ter occup	ied		
Blocks within census tracts	Total popu- lation	Total	Total	With all plumb-	Lack- ing some	Total	With all plumb-	Lack some facil	or all	Dilap- idated	Total	Average value	Aver- age num-	Total	Average con- tract	Aver- age num- ber	Occu- pied by	or more per- sons
				ing facil- ities	or all facil- ities		ing facil- ities	With flush toilet	No flush toilet			(dollars)	of rooms		rent (dollars)	of rooms	white	per room
737	*2080 **36 502 *174 47 337 167 130 61 120	966 6 283 83 16 152 64 56 18	964 6 283 82 16 151 64 56 18	936 6 278 82 16 150 64 56 18 37	28	2	1				170 25 6 1 9 13 14 15 24	33000 30000 36000 42000 28000 26000 38000 28000	6.9 4.3 5.2 3.7 7.8 6.2 7.8	758 6 230 73 15 143 50 41 3	124 74 125 86 73 77 119 162	3.3 3.2 3.5 4.1 3.0 4.3 3.5	1	38 2 7 4 1 20 2
12 13 14 15 18	166 54 40 45 180 21	104 19 12 14 96 4	104 19 12 14 96	84 19 12 14 96	20	•••		•••	* * * * * * * * * * * * * * * * * * *	***	14 18 11 12 4	39000 32000 37000 35000	5.8 8.1 9.5 9.2	90	166	2.2  4.1	*** *** *** ***	2
739 2 3 4 5 6 7 8	4903 217 573 401 185 192 621 472 299	2194 91 227 177 89 85 239 190 114	2193 90 227 177 89 85 239 190 114 69	2187 90 227 177 89 84 239 190 114	1	1	1 1				127 16 7 *** 8 13 1 1 19 21	33000 29000 30000 32000 30000  32000 37000	6.4 6.4 6.4 6.4 7.1	1998 74 220 175 81 72 238 189 95	133 113 109 159 113 165 166 180	3.5 3.9 3.5 3.7 3.2 3.6 4.1 3.9 3.9	13	65 2 19 1 4 3 6 3
10 12 13 15 16	639 194 16 357 411 178	302 84 6 229 213 79	302 84 6 229 213 79	300 84 6 229 212 77	2  1 2	***			***	•••	3 18 6 9 5	36000 39000 35000	7.3 8.2 3.1 3.4	298 66 161 205 76	135 94 119 118 102	3.4 3.3 3.3 3.0 3.4	1	
741 2 3 4 5 6 7	54 728 839	1628 25 267 252 19 16 278 331 19	1628 25 267 252 19 16 278 331 19	1627 25 267 252 19 16 278 331 19	1				•••		157 22 7 20 19 16 7 5 17	36000 30000 42000 30000 38000 42000 42000 37000 35000	6.4 6.5 2.9 5.1 7.9 2.3 3.6 7.8 7.9	1432 253 253 229  256 318 1	136 119 124 126 149	3.4 3.3 3.1 3.2 3.5	31 8 11 ••• 10	29 31 31 30 18
10 11 12	825 101 67	330 52 18	52		:::		***	• • • • • • • • • • • • • • • • • • • •	•••	***	7 1 17	42000 37000	4.0 7.7	320 50 1	152 159	3.7 4.1		
743 2 3 4 5 9	245 793 278 251 807 143 463	71 76 291 73 64 293 47	71 76 289 72 64 292 47 165	71 76 289 72 64 290 47	•••	2 1	1				232 46 6 17 6 41 43	25000 23000 25000 23000	5.8 4.5 2.2 6.4 3.0 6.5 6.6	1502 70 285 285 73 47 283 4 122 254	125 122 144 	3.5 4.8 4.0 3.2 4.7 4.8 3.2 3.2	1	21
12 13									***		17 42		6+1 6+3	252 84		3.3 3.5		
745 6 8 9 10 12	916 487 286 67 341	325 190 108 21	325 190 108 21	325 190 108 21	• • •	• • •		•••	***	• • • •	149 26 8 27 16 41	20000 23000 22000	4.8 6.0 6.4 6.0	780 289 171 80 4 75	130 137 131	3.3 3.2 3.4		1
747 3 4 6 7 8 12 13	297 261 284 282 195 175 90	111 104 98 96 61 61 62 23	111 103 98 98 61 61 60 23	111 103 98 98 61 60 23					•••		23 18	31000 39000 40000	6.3		104 102 107 118 139 124	3-1 3-1 4-0 4-0 4-0		1 1
15 16 17	834	274	274	274		• • • •				• • •	15	28000	6.3	251	123	3.6	( :	i !

# Table 2.—CHARACTERISTICS OF HOUSING UNITS, BY BLOCKS: 1960—Con.

		1	<del></del>	All housi	ng units	by condi	tion and p	nlumbing				<del></del>		uiad kan	sing units	-		
				Sound				iorating	<del></del>	1	Ov	ner occupi			iter occup			
Blocks within census tracts	Total popu- lation	Total	Total	With all plumb- ing	Lack- ing some or all	Total	With all plumb- ing	some facil	ities	Dilap- idated	Total	Average value	Aver- age num-	Total	Average	Aver- age num-	Occu- pied by non-	1.01 or more per- sons
				facil- ities	facil- ities		facil- ities	With flush toilet	No flush toilet			(dollars)	ber of rooms		rent (dollars)	ber of rooms	white	per room
757 2 3 4 5 6 7 8	8246 47 83 79 52 64 60 64 68 36	3649 16 22 20 18 16 19 17	3639 16 22 20 18 16 19 17 19	3630 16 22 20 18 16 19 17 19	9	9	9			1	391 16 21 20 15 16 19 17 19	34000 35000 38000 38000 37000 35000 36000 38000 39000	7.2 7.8 7.9 8.7 7.7 7.8 8.2 8.2 7.5	3168	132	3.3	30	125
10 11 13 14 16 17 18 19	56 63 78 31 49 18 18 90 858 856	17 17 21 9 10 10 22 397 383	17 17 21 9 10 10 21 397 382	17 17 21 9 10 10 10 21 397 382			4 4 4 4 4 4 4 4 4 4 4 4 4 4 4 4 4 4 4				17 17 20 8 9	37000 40000 37000 42000 40000  37000 42000	8.4 8.5 8.5 8.1 8.7 8.2 3.4	1 1 9 10 4 381 369	145 145 145 145	2.9 2.6 3.3 3.5	4 5	•••
22 23 24 25 26 27 28 29 30	793 225 163 930 550 275 353 195 250 222	360 93 71 455 222 116 158 102 134	360 93 71 454 222 116 158 100 130	360 92 71 454 220 116 156 100 130 92	2	1	24				7 3 5 7 2 15 26 20	24000 42000 22000 20000 20000	5.6 3.6 3.3  6.3 6.6 5.8	346 90 66 444 218 114 154 87 107 68	129 105 98 123 163 107 185 101 96	3.3 3.4 3.2 3.6 3.6 3.6 2.5 2.3	4 5	14924955544
32 33 34 35	246 369 350 180 475	163 171 169 80 205	162 171 169 80 205	162 169 169 80 203	2	1		•••	• • •	•••	13 7  2 21	30000 22000  35000	3.9 2.9  8.8	105 164 168 76 183	95 97 99 132 102	3.3 3.2 3.3 3.6 3.1	1	12 ••• 2 8
766 2 3 4 5 6 7 8	986 162 132 147 130 73 82 81 56	290 47 36 41 37 26 24 23 15	275 47 36 40 37 24 22 12	271 47 36 40 37 24 21 12	1	13	11 1	2		2	212 34 29 41 32 17 16 15 7	12500 12500 14000 14000 12000 11000 13500 11500	5.30 5.25 5.55 5.55 5.55 5.55	72 11 6  4 8 7 8	76 68 90 78 76 52 69	4.4 5.0 4.7 4.5 3.6 4.8		23 4 5 3 2 2 2 2 2 2 2 2 2 2 2 2 2 2 2 2 2 2
11 12 13 14 15	5 5 5 44 50	2 1 3 14 18	11 14	11 11	3	2	2 2	1	• • • •	1	9	10000	••• ••• 4•7	5 14	79 92	5.2 4.1	.2	***
76B 7 8 9 10 11 12 13	456 8 68 57 71 76 10 3 56 59	139 3 23 20 17 23 1 19 21	134 23 20 17 23  19	134 23 20 17 23  19	•••	2	3	•••		2	97 20 11 14 13 	11500 10500 13500 9500  11500 8500	5.6 5.4 5.0 5.7 5.5 5.5	34 2 9 3 7	67 65 67	3.6 3.3 4.0	40 6 8 7 9	16  2 4  2
15	19 29	5 6	5 6	5 6	:::		::-	:::	• • • •	:::	3 6	13000	6.7		•••	•	1	1 1
769,	3916 739 363 112 786 616 1300	1710 347 124 36 352 305 546	1705 345 124 36 351 305 544	1703 345 124 36 349 305 544	2	5 2 1 2	1 2	2 2	•••	•••	151 37 34 3 2 75	23000 24000 20000 23000	6.3 6.7 6.3	1554 347 87 2 349 300 469	94 85 95 102 94 96	3.3 3.0 3.6 3.4 3.1 3.4	1	81 27 6 ••• 14 13 21
769-1 3 4 5 6	1391 114 51 41 57 358 770	602 52 16 15 16 152 351	602 52 16 15 16 152 351	601 52 16 15 16 152 350	1	• • •		•••		•••	77 2 12 10 15 27	27000 31000 22000 28000 28000 21000	6.9 8.0 7.0 7.5 6.4 6.6	521 50 4 5 1 125 336	89 70 50 50 98 89	3.2 3.4 3.6 3.2 3.1	2	32 3  6 23
771 1 2	*888 42 102	270 12 40	270 12 40	270 12 40	:::	:::	:::		• • •	:::	222 11 22	35000 25000 37000	8 • 1 8 • 1 6 • 8	41 1 16	129 137	4.8 3.5	3 1 1	•••

# Table 2.—CHARACTERISTICS OF HOUSING UNITS, BY BLOCKS: 1960—Con.

				All housir	g units	by condit	ion and p	lumbing					Оссі	ipied hou	sing units			
יום	,			Sound			Deteri	orating			Ow	ner occupi	ed .	Ren	iter occup	ed		1.01
Blocks within census tracts	Total popu- lation	Total	Total	With all plumb- ing facil-	Lack- ing some or all facil-	Total	With all plumb- ing facil-	Lac some facil With flush	or all	Dilap- idated	Total	Average value (dollars)	Average number of	Total	Average con- tract rent (dollars)	Average number of	Occu- pied by non- white	or more per- sons per room
3 4 5 6 7 9	29 79 140 28 30 57 **66	7 21 45 10 8 13 14 21	7 21 45 10 8 13 14 21	7 21 45 10 8 13 14 21	ities	•••	ities	toilet	toilet	•••	7 20 25 9 8 12 14	42000 36000 32000 37000 39000 41000 36000 36000	9.3 8.0 7.2 9.1 8.8 9.8 8.4 9.2 8.4	1 19	111	4.6	•••	**** **** **** **** ***
11 12 13 14 15	32 29 44 53 31 64	9 7 15 18 7 23	9 7 15 18 7 23	9 7 15 18 7 23	•••	•••	***				7 7 12 18 7 22	30000 30000 37000 31000 25000	7.9 7.8 8.4 6.7	1	***	***		***
773	796 796	322 322	322 322	321 321	1 1	:::	:::	:::	:::	:::	2 2	***	:::	317 317	88 88	3.7 3.7	4	16 16
773-1 2 3 4 5 6	1532 509 366 319 46 51 149	643 243 178 125 10 15 49 23	643 243 178 125 10 15 49 23	643 243 178 125 10 15 49 23	***	*** *** *** *** ***		*** *** *** *** ***		•••	115 23 9 11 9 14 26 23	32000 29000 27000 33000 39000 32000 32000 32000	7.9 5.3 7.6 10.2 9.4 8.6	522 219 165 114 1	74 71 67 88 •••	3.1 3.0 2.6 4.0  3.3	.1	30 8 16 1
775 2 3 4 5 6 7 8	*2496 67 **92 397 323 66 68 278 218 34	961 20 22 206 132 19 17 97	948 20 22 206 132 19 17 96 84	942 20 22 203 131 19 17 96 84	3	5	5				198 19 22 15 30 19 17 21 8	32000 30000 32000 31000 22000 34000 35000 35000 38000	9.1 9.5 9.4 7.2 10.2 9.5 9.1 9.3	743 1 188 100	91 94 126 85 99	3.2 2.9 3.0 4.0 3.6	2	56 *** 4 5 *** 3 7
10 11 12 13	41 124 **83 *705	11 50 18 276	11 46 13 273	11 44 13 273	2	2 2	2 2			4 3 1	9 6 14 9	35000 36000 38000 30000	10.6 9.8 9.1 10.1	2 42 4 257	79 78	3.2	1	1 7 111 29
779 2 3 4 5 6 8 9	*13256 *1274 1707 71 188 157 82 287 16	3916 394 533 22 52 44 22 75 4 545	3744 393 528 13 33 13 5 75	3740 393 528 13 33 13 5 75	4	169 5 9 19 31 17	169 5 9 19 31 17	•••	•••	3 1	572 4 13 20 51 44 22 42	22000 24000 24000 20000 23000 23000 21000	6.2 6.9 6.9 7.0 7.0	3289 375 507 1 1 33	120 137 150 	3.9 4.1 3.8  4.9	147 37 94	388 39 69 
11 12 13 14 15 16 18 20	446 484 407 133 35 242 195 116 395 497	119 107 92 34 8 55 45 32 114 139	92 11 4 45 31	118 107 92 11 4  45 31 114 139	***	23 4 55	23 4 55			1	1 4 8 2 19 31 18	23000 21000 21000 20000	7.3 6.1 6.3 6.2	117 107 91 26 53 26 1 96	113 122 121 121 122 122 122 133 107	4.2 5.0 5.0 5.0 5.0 5.0 5.0		14 15 14 5 7 3
23 24 25 26 28 29 30 31	402 484 324 149 152 293 487 *407 328	118 145 97 42 45 87 144 119 96	145 97 42 45 87 144 119	118 145 97 42 44 87 144 118 96	1	•••			***		3 27 42 40 15	21000 20000 18000 27000	6.0	116 139 70 ••• 71 143 117 95	107 106 106 107 109 107	4.0 4.0 3.9  3.8 4.1 3.9 3.8 3.7	2	10 16 6 10 10 9
33 34 35 36 38 41	82	56 116 11 20 70	21 56 116 9 18 70	116 9 18 70	***	1 ••• 2 1	1		****	1	12 19 20 5 18 45 42	27000 19000 21000  19000 25000 19500	6.2 5.9 5.3 6.2 6.2 5.5	85 2 36 113 6 2 25	106 126 108 102	3.5 4.7 3.3	1  2 1	17
779-1 1 2 3.,.	142	42	42 70	42 66	4			• • • •			1057 18 42 4	23000	6.1 4.1 5.5	729 24 27 132	121 105	3.4	1 :::	96

#### Table 2.—CHARACTERISTICS OF HOUSING UNITS, BY BLOCKS: 1960—Con.

				All housin	ıg units	by conditi	on and p	lumbing					Occu	pied hou	sing units			
}				Sound			Deterio				Ow	ner occupie	ed	Ren	ter occup	ied		1.01
Blocks within census tracts	Total popu- lation	Total	Total	With all plumb- ing facil- ities	Lack- ing some or all facil- ities	Total	With all plumb- ing facil- ities	Lack some facili With flush toilet	or all	Dilap- idated	Total	Average value (dollars)	Average number of rooms	Total	Average con- tract rent (dollars)	Average number of rooms	Occu- pied by non- white	or more per- sons per room
4 5 6 7 8 9 10 11	533 308 893 286 230 187 196 149 *241	149 82 325 83 63 58 58 45 71	149 82 325 83 62 58 58 45 71	148 82 325 81 62 58 58 45 71	2	1	1		*** *** *** *** *** *** *** *** ***		14 18 80 61 55 57 43	38000 24000 23000 20000 19500 18500 21000 28000	4.1 4.9 6.2 6.1 5.9 6.5	135 82 290 3 1 3	118	4.0	12	18 12 39 1
14 15 16 17 18 19 20 22 23 24	60 73 83 104 178 138 99 24 463	20 21 26 29 52 38 30 6 132 57	20 19 25 26 52 38 30 6 132 57	20 19 25 26 52 38 30 6 132 57	•••	2 1 3	3				20 21 25 29 47 34 29 5 120	32000 32000 24000 20000 21000 24000 24000 22000 21000	6.7 6.8 5.8 6.7 6.5 6.4 6.0 6.2 6.5	5 4 1 1 1	136	***	1 1 1 1	1 1
25 26 27	185 122 200	55 35 54	55 35 54	55 35 54	:::		***	:::	•••		51 35 54	22000 28000 30000	6.5 6.2 6.0	4	:::	•••	3	•••
779-2 1 2 3 4 5 6 8	*3538 46 **15 141 367 527 198 388 529 526	1183 13 53 132 183 76 105 180 180	1181 12 53 132 183 76 105 180 179	1181 12 53 132 183 76 105 180 179		1	1	•••		1 1	143 12  13 12  16	31000 15500  36000 33000 26000 30000	3.5	1019 52 130 165 61 102 163 168	93 93 93 86 109	3.5 3.4 3.5 3.5 4.0	4	163 1 8 18 22 4 21 25 33
11 13 14 15	553 79 55 47 67	183 23 18 15 19	183 23 18 15 19	183 23 18 15 19	•••	***		***		***	5 23 16 14 19	33000 35000 34000	6.5 6.3 6.5	1		•••	•••	31
779-3 1 2 3 5 6 7	5923 163 295 214 194 171 235 261 157	1743 41 75 50 52 51 60 65 37	51 60 65 37	1740 40 75 50 51 60 65 37	•••	1 1 1	•••	1 1 1			886 40 73 48 49 29 58 65 37	19500 19000 21000 19000 20000 19000 18000	6.0 6.1 6.2 6.1 6.0 6.1 6.1	22	127	5.0	1	2
10 11 12 13 14 15 16 17	274 209 297 428 230 248 209 78 173 574	84 150 58 62 52 22 47	54 84 150 58 62 52 22 47	54 84 150 58 62 52 21	1	***					16 56 62 48 19	21000 21000 22000 20000 20000 20000	6.1 6.1 6.0 6.0 6.3 6.2 6.1 6.1	14:	2 10° 2 10° 3	7 4.0		11116
20 22 23 24 25 26 27		93 94 15 11 29 28	93 94 15 11 29	92 94 15 11 29			•••		•••		19	21000	6.6 5.8 0 6.2 0 6.2	99	1 10 0 11 3	8 3.0 8 3.0 8 3.0	9	
779~4 3 4	78 43 35	13	13	13						• •	• ] 13		7•3	1	2	•   ••	• •	•   •••
788 2 3 4 5 6 7 8	132 136 200 119 135 113 *132	5 36 5 37 5 36 6 41 5 33 2 34	5 31 35 47 36 40 31 32	5 5 5 5 5 5 5 5 5 5 5 5 5 5 5 5 5 5 5	5						3 2 2 3 3 3	1100 5 1350 6 1250 1200 1200 1300 8 1200 4 1050	5.00 5.00 5.00 5.00 5.00 5.00 5.00 5.00	7 1 1 5 2 2 2 3 5	1 2 2 9 9 7 6 7 6 6 9	10 3. 19 4. 10 3. 19 4. 11 3.	1 1 1 9 2 1 4 1 1 8 1 2 1	4 6 5 5 3 9 8 9
10						- 1		3				8 1250 2 1300			3 .	30 3.		3

#### Table 2.—CHARACTERISTICS OF HOUSING UNITS, BY BLOCKS: 1960—Con.

				All housir	ng units	by condit	ion and p	lumbing			<del></del>	<del></del> -	Оссі	pied hou	sing units		·	-
	į	i		Sound			Deteri	orating			Ov	ner occupi	ed	Ren	ter occup	ied		
Blocks within census tracts	Total popu- lation	Total	Total	With all plumb- ing	Lack- ing some or all	Total	With all plumb- ing	Lac some facil	or all	Dilap- idated	Total	Average value	Aver- age num- ber	Total	Average con- tract	Aver- age num-	Occu- pied by non-	0r more per- sons
				facil- ities	facil- ities		facil- ities	With flush toilet	No flush toilet			(dollars)	of rooms		rent (dollars)	ber of rooms	white	per room
12 13 14	94 144 74	26 38 19	26 38 19	26 38 19	***	• • •	•••	•••	***	•••	26 31 16	12500 14000 17000	5.7 6.0 6.3	7	85	3.7	18 26 11	*** q 1
790	*1688 *132 155 102 87 156 75 170 71 83	460 400 405 252 244 516 24	306 37 37 26 21 23 12 19 5	291 35 36 23 20 23 10 19 5	15 2 1 3 1 2	134 3 3 4 18 8 34 11	120 3 3 3 18 6 30 11	14		20 1 4 5	304 25 26 17 20 37 14 11 13	13500 15000 13000 13000 13000 12500 12500 13000 11500 14000	5.7 5.5 5.7 5.8 6.2 5.5 5.9 6.5 5.5	141 13 14 9 3 4 8 44 2	76 77 69 69 59 59	3.8 3.7 3.8 3.3 3.3 3.5	211 21 23 10 11 18 1 14 6	72 7 5 4 3 7 1 9
11 12 13 15 16 17 18	91 57 152 37 24 42 35 92 127	28 15 32 8 7 12 10 21 32	15 7 19 5 6 11 9 16 28	15 7 18 4 5 9 8 16 28	1 1 2 1	10 7 9 3 1 1 1 5 4	10 59 2 1 1 4 3	2		3 1 4	21 11 28 4 5 9 8 16 26	15000 15500 14000  14500 14500 12000 13000	5.9 5.1 5.5 5.6 5.4 5.0 5.7	7 4 4 4 1 3 2 5 5	103	4.6	21 12 23 6 4 7 6 11	3 8 3 1 2 2 4 7
1 2 3 4 6 7 8	*1486 79 *93 130 65 45 13 12 98 67	372 25 22 32 13 11 3 3 22	352 24 21 32 13 11  29	344 22 21 31 13 11  28 18	1	20	20			***	325 22 20 30 13 11  22	15000 12000 14000 16000 17500 16500 13500 13500	5.9 5.9 6.8 5.9 6.5 5.7	41 3 2 1	71	4.4   3.7	169 14 17 24 12 10	58 3 6 2 2
10 11 12 13 14 15 16 17 18	19 78 109 117 89 35 50 32 76 30	6 20 31 25 24 7 10 4 16	29 22 21 5 9	20 27 22 21 5 9	2	2 3 3 3 2 1	2 3 3 2 1			***	5 19 30 24 21 7 9	15000 15000 15500 14500 13000 15500 16500 18500	5.4 5.9 5.2 6.0 6.1 6.1	1 1 1 3 3	•••		2 4 3 4 2 7	2 2 3 5 3 2 3
20 21 23 24 26	97 74 14 9 55	23 23 5 1 9	23 22 5	23 22 4	1	1	1	***			14 17 4	15000 13000 15500	6.2 5.5 6.5	9 2 1	86	5.1	11 9 1 	3 4  3
793	4 4	2 2	:::	:::	:::	:::	:::	:::		:::	:::	:::	:::	:::	:::	:::		:::
797 2 3 4 7 8 9 14	*2332 **10 192 798 309 147 265 34 155	845 2 83 304 91 38 93 15 91	83 304 91 38 93 15	835 304 91 38 93 15 91	1	8	8			1	178 10 18 43 1 12 15 12	22000 26000 18500 17000 18500	5.5 6.3 4.8 4.5 4.7 5.8 6.5	625 71 283 46 35 80 51	110 137 102 110 124 110	3.2 3.3 4.0 5.0 3.3	14 1 3 3 2	78 5 28 11 4 21
16	237 28	10		63 2	:::	7	7	:::	:::	1	22	18500	6.0	41 10	112 26		2	7
799 2 3 4 6 7 8	*2499 75 166 207 179 100 126 151 182 172	775 21 49 68 56 32 44 50 64	21 47 65 52 29 44 50	754 21 47 65 47 29 43 50 63	5	• • • •	2 3 4			1	475 12 31 47 25 22 22 27 33 26	18500 17500 17500 19500 20000 17500 18000 20000	5.5.5.6 5.5.5.6 5.5.2 5.5.4 6.0 5.5.4	283 9 17 21 30 10 19 22 28 23	92 82 103 96 94 98 78 95	5.0 4.4 4.1 3.5 4.4 3.9 3.6 4.0	.1	38 4 2 7 7
10 13 14 15 16 17 18	162 118 80 63 150 73 65 13		38 24 19 40 20 23	38 24 19 40	***					1	25 33 22 11 39 14 9	14500 18000 19000 19500 19500 26000	5.2 5.8 5.9 5.8 6.0 6.2 6.6	26 5 2 7 1 6 13	91	3.4 4.0 4.7 3.8	1 1 1 1 1 1 1 1 1 1 1 1 1 1 1 1 1 1 1 1	6 1 2 2 1

# Table 2.—CHARACTERISTICS OF HOUSING UNITS, BY BLOCKS; 1960—Con.

	T			All housi	ng units	by condi	tion and r	olumbing				<del></del>	Occi	upied hou	sing units	<del> </del>		<del></del>
				Sound		ľ		orating	<del></del>		Ow	ner occupi			ter occup		<u> </u>	<del></del>
Blocks within census tracts	Total popu- lation	Total	Total	With all plumb- ing	Lack- ing some or all	Total	With all plumb- ing	some facil	king or all ities	Dilap- idated	Total	Average value	Aver- age num-	Total	Average con- tract	Aver- age	Occu- pied by non-	1.01 or more per- sons
				facil- ities	facil- ities		facil- ities	With flush toilet	No flush toilet			(dollars)	of rooms		rent (dollars)	ber of rooms	white	per room
21 22 23	120 115 **46	36 37	36 37	36 36	1	•••	•••	•••	•••	•••	25 25	18000 19500	5•7 6•0	10 11	66 92	3.4 4.3	• • • •	. 4
803 2 3 4 5 6 7 8	2651 85 101 139 34 148 100 143 144 104	835 40 33 41 10 48 31 49 47 29	819 40 31 39 9 48 30 49 47 27	819 40 31 39 9 48 30 49 47 27	•••	16	16	0 0			533 2 19 29 8 28 20 26 19	18500 20000 20000 20000 21000 16500 19500 17500 18500	5.5 4.7 5.7 6.1 4.9 5.6 5.2 5.3	288 37 12 12 1 20 9 21 26 8	91 92 95 89 81 98 82 89	3.65 4.44 4.4 3.8 3.4 3.4 4.0	2	50 3 2  3 1 4 3
10 11 12 13 14 16 17 18 19	290 62 156 110 82 124 130 286 51	95 20 49 36 20 38 39 86 16	95 20 45 36 20 38 39 82 16 15	95 20 45 36 20 38 39 82 16		4	4				59 12 33 26 20 26 32 66 13	18500 17500 16500 19500 16500 18000 17500 20000 15000	5.5 5.3 5.5 5.5 5.7 5.8 6.2 5.5	34 16 10 12 7 19 2	121 71 93 88 70 77 81	3.9 3.8 3.7 3.6 3.5 3.5 4.4	1	112323172
21 22 23	157 59 96	49 16 28	49 16 28	49 16 28	•••	•••	•••	•••	•••	•••	32 13 19	21000 18500 16500	5.1 5.5 5.7	17 3 9	83 79	3,9 3.2	• • • •	4 1 2
803-1 2 3 4 5 6 7 8 9	3480 98 35 126 92 155 100 108 111	943 25 10 31 28 40 25 26 28 35	938 25 10 31 28 40 25 26 28 35	938 25 10 31 28 40 25 26 28 35		5	5				822 25 9 31 17 38 25 25 28 34	19000 18500 20000 20000 20000 19000 18000 18500 20000	5.8 6.1 5.8 6.1 5.5 5.7 6.0 6.1 6.2	111 11 2 11 2	98	3.6	1	47 1 1 2
11 12 13 14 17 18 20 21 22	107 142 117 31 23 80 13 40 65 108	29 45 35 11 7 26 3 10 18 35	29 44 35 11 7 26  8 18	29 44 35 11 7 26  8 18 35		2	1	•••			28 39 25 11 3 15 ••• 7 15 22	19000 19000 19500 19000  11500 16500 19500	6.2 5.8 6.2 4.9 5.4 5.4 5.4	1 6 10 3 10	90 98 87	3.3 3.3 3.2		2
23 24 25 27 28 29 30 31	124 150 107 66 54 130 190 378 153 78	41 47 31 18 16 36 49 88 39 23	41 46 31 18 16 36 49 88 38 23	41 46 31 18 16 36 49 88 38 23		1	1		•••		34 38 23 16 13 29 43 87 38 17	18500 19000 18000 17000 23000 22000 20000 17500 17500 19500	5.6 5.5 5.5 5.5 5.5 5.5 5.5 5.5 5.5	6 9 8 2 1 4 5 1 1 6	69 91 77 100	3.7 2.6 3.9 3.8		2 3 3 2 1 11 4
33 34 35 36	101 33 109 126	22 9 26 31	22 9 26 31	22 9 26 31	***		:::	•••	•••	•••	22 8 25 29	20000 22000 20000 19500	5.8 5.5 6.0 5.8	1 1 2	•••	:::	•••	2
809 4 13 14 16 17 18 19 20	8756 911 234 185 167 59 102 167 196 183	2684 269 59 46 50 20 28 54 53	2682 269 59 46 50 20 28 54 53	2680 269 59 46 50 20 28 54 53	2	2	2				834 262 58 45 34 15 28 51 52 46	16500 6500 19000 22000 23000 20000 22000 20000 19500 20000	5.704859120 6.120	1807 6 1 16 5	122	3.7 3.3  3.4 3.4	15	263
21 24 25 28 30 31 32 34	195 181 188 651 791 695 1284 954 922 691	56 49 57 209 269 245 406 312 280	56 49 57 209 268 245 406 311 280	56 49 57 209 267 244 406 311 280 176	1	1	1			•••	54 49 43 54 4 3 26 9	22000 22000 22000 22000 22000 22000 22000	6.3 6.1 5.3 5.5 5.5	2 14 151 254 226 374 299 279 175	121 125 125 124 117 119 119	4.4 3.4 3.4 3.6 3.6 3.9 5.1	4 4 2 3	1 25 49 38 49 64 21

# Table 2.—CHARACTERISTICS OF HOUSING UNITS, BY BLOCKS: 1960—Con.

			1		ng units	by condi									sing units			
Blocks	т		<b></b>	Sound	<del></del>		Deter	orating		-	Ov	vner occupi	ed	Rer	ter occup	ied		1.0
within census tracts	Total popu- lation	Total	Total	With all plumb- ing facil- ities	Lack- ing some or all facil- ities	Total	With all plumb- ing facil- ities	some	king or all ities No flush toilet	Dilap- idated	Total	Average value (dollars)	Average number of rooms	Total	Average con- tract rent (dollars)	Average number of rooms	Occupied by non- white	per son per roo
1 2 3 4 5 6 7 8	3023 102 21 151 198 192 273 117 174	857 31 7 49 54 55 70 32 45	838 29 7 46 53 53 70 30 45 41	836 29 7 46 52 53 70 30 44 41	1	17 2 3 1 2 2	17 2 3 1 2 2	      		2	686 19 5 33 38 30 48 25 37	13000 15500 15000 13500 13500 13500 12500 12000 12000	5.6 6.0 6.0 6.3 6.4 6.4 5.8 6.0	162 12 15 16 25 20 7 8	76 86 90 65 72 85 61	4.1 4.2 4.4 4.5 4.1 4.1 3.9 4.5	71 4 7 15 11 4 12	4
10 11 12 13 14 15 17 18	177 86 52 164 168 178 126 121 106	52 24 15 49 51 51 32 25 35	52 23 15 48 52 50 36 32 26 33	52 23 15 48 52 50 36 32 26 33		1	1 1 2				43 20 14 48 47 46 28 22 32	12500 15000 15000 13500 11000 12500 13500 14500 13500	5.4 5.4 5.4 5.7 5.7 5.6 6.4 5.6	8 1 1 4 5 8 4 4 3	78 70 76	3.8 3.4 3.4	1 3 3 3  2 1	
20 21 22 23 25 26	59 49 112 72 27 36	15 16 30 23 6 11	15 16 28 23 6 9	15 16 28 23 6 9	•••	2	2	•••	•••	2	15 14 26 20 6	13500 14000 12500 12500 15500	5.1 4.8 5.0 5.3 6.5 5.2	2 3 2	58	3.0	1 4	•
18 2 3 4 5 6 7 8	*2837 262 330 58 116 80 76 107 129 133	845 78 88 18 31 28 23 32 41 42	644 58 66 16 24 21 18 23 20	640 58 64 16 22 21 18 23 20	2	151 20 21 2 7 7 5 5 18	149 20 21 2 7 7 7 5 4 18 3	2		50	528 53 54 10 25 16 16 25 23	14000 12500 12500 12500 13000 15000 9500 14000 11500	5655646588	280 25 34 8 5 8 5 7 12	76 73 82 75 68 69 95 98 76 72	4.1 3.8 3.9 4.1 3.6 3.6 4.8 5.0 4.5 4.3	1	
10 11 12 13 14 15 16 17 18	138 155 146 165 47 75 103 151 **59	45 48 35 50 18 21 31 44 17	34 38 23 43 18 16 25 30 11	34 38 23 43 18 16 25 30	•••	9 8 7 2  4 4 13 2	9 8 7 2 4 4 12 2 6	1	•••	2 2 5 5 1 2 1 4 5	30 36 22 34 10 15 22 27 9	13500 11500 16000 13000 19000 18500 15500 12500 18500	5.6 6.1 6.0 5.9 5.4 5.2 6.0 5.7	12 10 12 16 3 4 7 14 8 23	67 74 93 69 ••• 79 73 78 71	3.3 3.7 4.3 3.8  4.4 3.8 5.0 4.3		
20 21 22 23 24	145 110 63 8 10	46 34 20 2 3	45 26 11	45 26 11	•••	5 2	5 2	•••	•••	1 3 7	23 16 9	9500	4.9 5.6 5.0	21 17 10	85 74 73	4.5 4.0 4.4		:
57 1 2 3 4 6 7 8 9 10	*4677 66 97 142 69 143 83 186 165 264	1375 18 42 56 22 44 25 60 40 66	1375 18 42 56 22 44 25 60 40 66	1373 18 42 56 22 44 25 60 40 66	2						1179 10 21 27 22 38 23 38 40 66	19000 22000 22000 16000 19500 20000 20000 19500	5.8 5.7 4.9 5.8 5.8 5.1 6.1	171 8 14 19  6 2 21	90 63 63 89 95	3.6 3.9 4.1 4.1 4.3	1	* 1 1 1 1 1 1 1 1 1 1 1 1 1 1 1 1 1 1 1
11 12 13 14 15 16 17 18 20	150 147 113 **59 123 211 243 175 139 207	37 46 33 16 38 49 61 42 39 53	37 46 33 16 38 49 61 42 39	37 46 33 16 38 49 61 42 39							36 45 25 15 36 49 61 42 38	20000 18500 21000 22000 18000 20000 19000 20000 18000 18000	6.1 5.5 6.3 5.7 6.0 6.1 6.2 5.6 6.0	1 7 2	89	3.3		•
21 22 23 24 25 26 27 28 29	186 144 97 140 136 139 198 130 131	50 44 30 50 47 45 68 39 46	50 44 30 50 47 45 68 39 40	50 44 30 48 47 45 68 39 40	2						42 41 26 41 45 43 49 29 14	19500 16000 19000 17000 16000 18000 18500 18500 18500	5.7 5.8 5.8 5.8 5.5 5.5 5.5 5.5 5.5 5.5 5.5	8 3 8 2 2 18 10 26	80 120 89 93	2.9 4.4 5.1 3.4 3.3		•
31 32 33	204 158 74	61 45 23	61 45 23	61 45 23	***				•••	•••	59 40 22	18000 18000 16500	5.9 5.8 5.8	1 5		2.4	2	• 1

#### Table 2.—CHARACTERISTICS OF HOUSING UNITS, BY BLOCKS: 1960—Con.

<del>3223</del>		<del> </del>		All housir	ng units	by condit	ion and p	lumbing					Occu	pied hou	sing units			
<b>.</b>				Sound			Deteri	orating			Ow	ner occupi	ed	Ren	ter occup	ied		1.01
Blocks within census tracts	Total popu- lation	Total	Total	With all plumbing facilities	Lack- ing some or all facil- ities	Total	With all plumb- ing facil- ities	Laci some facil With flush	or all	Dilap- idated	Total	Average value (dollars)	Average num- ber of rooms	Total	Average con- tract rent (dollars)	Aver- age num- ber of rooms	Occu- pied by non- white	or more per- sons per
838	*4033	1226	1201	1196	5	24	23	toilet	toilet	1	927	17000	5.7	287	87	4.2	•••	51
1 2 3 4 5 6 7	153 87 105 199 108 147 94	40 30 34 51 33 46 33	40 30 33 51 33 46 32 39	40 30 33 51 33 46 32 39	***	.1	1	•••	• • •	***	27 28 31 28 31 28 31 22 26	18500 15500 17000 28000 18500 13500 14500	5.7 6.5 5.8 5.4 5.6 5.6	13 4 6 20 4 15 11	80 85 106 72 78 76	4.2 5.2 5.3 3.9 3.8 3.2	• • • • • • • • • • • • • • • • • • • •	3 1 3 1 5 1 3
9 10 11 12 14 15 16 17	96 123 161 183 157 158 192 163 165 173	2 95 55 55 55 40 45 55	921 5120 5120 4016 4050	9241528 401528 401520	2	3 2 6	326				25 38 45 48 39 39 48 33 41	13000 14500 14500 13500 13500 13500 15000 14500	4099698069 6655555655	4 6 8 9 10 3 13 13 12 9	71 92 88 88	3.0 3.3 3.7 4.4 3.8 3.5 4.6		1 3 3 3 3 3 3 3 3 4 1
20 21 23 24 25 26 27 28	196 118 101 57 129 127 136 173 109	50058 40058 418 448 4868	58 379 153 141 441 448 366	58 37 27 15 38 41 41 48 36	2	3 1	3 1	0 0		***	45 34 23 11 30 29 27 32 21	16500 16500 20000 19000 19000 17000 28000 24000 19500	6.0 5.7 6.7 5.7 5.5 5.4 5.2	11 67 4 8 12 14 16 12 9	93 82 79 81	4.5 4.0 3.4 3.8 4.2 4.4 5.1 5.1		1 3 3 2 2 2
30 31	**90 114	23 33	21 32	32 21	:::		2	:::	:::	***	17 25	15500 18500	5•6 5•2	6 8		4.8 4.1		2 2
340 2 3 4 5 6 9	*5217 95 239 119 192 163 127 7 14	1548 27 75 41 52 50 42 59	1404 27 73 41 40 42 41	1397 27 73 41 40 42 39	2	139	137	2		5	1083 20 51 30 40 33 28	14500 18500 11500 11500 12500 13000 12000	5.7 5.5 5.3 5.4 5.5 5.4 7.4	441 6 24 10 12 16 14	74 67 73 60 81 77	3.9 4.7 3.9 3.7 4.4 4.0 3.5	2	116 2 3 3 4 1 3
10 11 12 13 14 15 16 17	208 208 **179 152 153 *234 167 217 180 199	62 58 52 47 60 52 71 57 58	62 62 58 52 47 59 27 51 39	62 62 57 52 47 59 27 51 39	1	1 25 19 18	1 25 19 18			1	44 35 23 28 31 45 35 41 47 48	14500 15000 14500 14500 14500 14000 14000 14500	5.44 5.9 5.40 5.9 6.2 6.6 6.0 6.1	18 26 34 23 15 14 14 27 9	80 69 66 79 73 84 68 90	3.5 4.7 4.0 3.6 3.6 3.6 3.5 4.2 3.5	1	6863196627
20 21 22 23 24 25 26 27 28	179 197 187 179 214 139 15 193 121	50 657 555 64 43 47 347 341	41 48 57 53 64 43 47 34 42	41 48 55 53 64 43 47 34 42	2	9 18 2	9 18 2				46 49 44 40 48 37 38 24	15500 14500 13500 14500 14500 12000 16000 20000	6.6 5.5 6.1 5.8 5.7 5.8 6.0 5.5	2 177 122 144 155 6	75 115 77 73 67 96	3.7		1 2 4 6 4 1 9
30 31 32 33	124 118 154 155 161	32 36 42 44 42	28 34 42 42 42	28 34 41 42 42	1	1	1	•••		1	21 28 25 31 28	14000 14000 17000 14500 13000	5.6 5.5 5.6 5.6 5.1		71 76 84	4.7		5 1 4 2 4
845 3 4 5 6 7 9	*1693 **85 785 170 175 117 78 95 94	533 16 265 47 55 37 23 28 31	401 14 263 24 15 4 7 13 31	400 14 263 24 15 4 7 13 31	1	76 2 15 15 20 10	75 2 15 15 20 10	1		56 2 8 25 13 6 2	186 13 10 29 34 24 18 14 22	17500 18000 21000 20000 13500 10500 14500 16500 22000	5.8 7.2 7.7 6.3 5.5 5.5 6.1 5.0 5.3	242 17 20 13 5	137 86 72 70 70 71 77 77	3.6 4.7 4.1 4.2 3.8 4.1	4 3 7 1	50 2 33 3 3 4
11	29	9	8	8		1	1		•••	•••	- 5	•••	6.0	4	• • • • • • • • • • • • • • • • • • • •	•••		•••
846	2496 15	725 4	717	715	2	7	7	:::	:::	1	529	19000	. 5.6	189				32

# Table 2.—CHARACTERISTICS OF HOUSING UNITS, BY BLOCKS: 1960—Con.

	T			All housi	ng units	by condi	tion and 1	plumbing			Ī		Occ	upied hou	Ising unit			
Blocks			<u> </u>	Sound			Deter	iorating			0	wner occup			ter occup		]	Τ-
within census tracts	Total popu- lation	Total	Total	With all plumb- ing	Lack- ing some or all	Total	With all plumb- ing	some faci	king or all lities	Dilap- idated	Total	Average value	Aver- age num-	Total	Average con- tract	Aver- age num-	Occu- pied by	1.0 or more per-
				facil- ities	facil- ities		facil- ities	With flush toilet	No flush toilet			(dollars)	of rooms	Total	rent (dollars)	ber of rooms	non- white	sons per room
3 4 5 6 7 8 9 10 11	67 170 182 159 102 121 145 140	10 18 48 52 45 32 37 43 39	10 18 47 52 45 32 37 40 39	10 18 46 52 45 32 37 39 39	1	1 1 1 1 1 1 1 1 1 1 1 1 1 1 1 1 1 1 1 1	1	**** *** *** *** *** *** *** ***	•••	**************************************	7 15 36 38 39 25 33 32 23	17500 15000 30000 16500 20000 20000 18000 18000	4.9 5.3 5.1 5.4 5.4 5.9 5.6 6.2	3 3 12 14 6 7 4 10 15	110 101 119 74 ••• 92 97	5.1 5.1 4.8 4.1 4.3		1 1 3 2 2 1 2 2 1
13 14 15 16 17 18 19 20 21	120 146 119 129 123 106 120 72 33	56 58 54 40 54 51 21 12	35 38 34 40 34 32 30 21 11 12	35 38 34 40 34 32 30 21 11		2	2	0 0		1	24 28 25 26 20 20 14 7	16000 18500 18000 18000 20000 14500	5.4 6.0 6.3 5.5 5.7 6.0 6.1 6.4 5.3	11 10 8 13 8 14 10 7	170 82 91 87 77 75 82 106	3.8 3.9 4.1 3.4 4.8 4.4 4.2 4.1		2 1 3 1 2
23 24 25 26 27	32 62 75 55 36	12 19 18 16	12 19 18 16 9	12 19 18 16 9	***	•••			444	•••	11 12 12 11 7	15500	5.8 5.2 5.6 5.3 5.4	1 6 5 2	99 78 81	4.3 4.0 3.6	• • •	1 3 2
846-1 7 8 10 11 12 13 14 15	623 69 38 42 94 58 55 107 119 41	171 21 9 12 23 16 14 34 31	168 21 9 11 22 16 13 34 31	165 21 9 11 22 13 13 34 31	3	1	3  1 1 	1 7 0 4 7 0 6 7 0 6 7 0 6 0 0 9 0 0 1 0 0			135 16 7 8 22 12 14 20 27	18000 19500 20000 16500 14500 14000 20000 21000 21000	5.7 5.5 5.4 5.8 5.3 6.0 5.1 6.2 6.0	25 24 13 . 24 2	76	3.6		16 2 1 6 1 1 3
851 2 3 4 5	*3094 146 *225 *529 *454 210 1237 293	1335 43 66 346 175 94 499	1284 10 64 335 174 93 496	1260 10 64 334 170 74 496 112	24 1 4 19	49 33 2 11	44 33 2 6	5		1	137 13 26 8 43 5 13	16000 14000 15000 15000 19000	5.4 6.3 6.3 6.0 4.3 6.8 4.8 5.7	1025 29 36 186 131 88 473	91 66 78 122 82 71 93 62	3.3 4.6 4.4 3.5 3.4 2.7 3.1 3.4	32 7 11 4 	126 6 12 11 11 16 64
853 2 3 4 5 7	*1430 *162 **59 **89 252 451 *322 **95	540 78 13 6 106 190 124 23	506 75 10 6 105 190 102 18	500 73 10 6 105 190 100	6 2 2 2	27 3	24 2	3 .1   1	•••	7 3 1 1 2	48 1 6 1 10 15	31000 12000 38000 35000 29000	5.6 5.8 5.1 6.1	483 76 6 5 105 179 104 8	100 64 70 81 119 114 102	3.5 3.1 5.3 5.0 3.1 4.1 3.2 2.9	15 .2  1 4 7	42 8 2 11 7 10
855 2 3 4 5	2837 327 182 470 679 1179	1521 213 92 285 333 598	1492 203 83 283 326 597	1452 203 75 283 306 585	40 8 20 12	21 7 4 2 7	18 4 4 2 7	3	• • • • • • • • • • • • • • • • • • • •	8 3 5	42 5 7 8 15 7	28000 28000 24000 18000 37000 25000	5.6 9.2 8.3 5.4 3.7 5.0	1271 128 82 198 317 546	104 115 92 133 85 105	3.0 3.0 3.2 3.2 2.8 3.0	18 1 5 2	84 7 3 16 22 36
857 1 2 3 4 5	*3134 *335 *649 787 1213 **150	1271 127 273 339 491 41	1244 111 273 338 486 36	1239 111 272 337 486 33	5 1 1 3	20 9 1 5 5	20 9 1 5	•••	•••	7 7	75 22 11 9 11 22	22000 22000 20000 36000 22000 19500	6.8 6.1 7.5 4.9 7.4 7.5	1174 102 256 321 477	94 114 96 98 87 83	3.3 3.2 3.3 3.3 3.2 4.2	13 4 2 5 2	108 12 15 32 47 2
859 2 4 5 6 7 8 9	*4626 **34 **61 208 28 1448 647 1120 879 *201	1805 13 17 95 8 646 355 341 277 53	1798 13 17 95 6 645 355 341 276 50	1775 8 17 94 6 642 355 341 264 48	23 5 1 2 2	2 1	2 1			1	659 5 12 10 5 4 33 324 236 30	20000 27000 32000 3500 11000 11500	4.4 5.2 9.0 5.7 8.0 5.2 4.1 4.5 5.5	1017 8 5 81 3 613 233 17 35 22	99 82 95 71 108 85 100 86 114	3.3 2.9 4.6 3.3 3.1 3.2 5.5 4.0	20	125 1 5 50 19 28 18
861 2 3 4 5	*1954 954 43 90 85 28	841 537 13 26 25	817 535 13 16 25	802 535 11 16 25 13	2	19	19	• • •	•••	5 2	133 19 10 18 13 6	21000 35000 18500 23000	6.8 4.4 8.3 7.4 7.2 8.3	560 390 3 8 9	92 98 90 119	3.3 3.3 2.4 4.6	12	50 27 1

# Table 2.—CHARACTERISTICS OF HOUSING UNITS, BY BLOCKS: 1960—Con.

				All housi	ng units	by condit	ion and p	lumbing			<del></del>		Оссі	ipied hou	sing units			
				Sound			Deteri	orating			Ow	ner occupi	ed	Ren	ter occup	ied		10.1
Blocks within census tracts	Total popu- lation	Total	Total	With all plumb- ing facil- ities	Lack- ing some or all facil- ities	Total	With all plumb- ing facil- ities	Lac some facil With flush toilet	or all	Dilap- idated	Total	Average value (dollars)	Average number of rooms	Total	Average con- tract rent (dollars)	Average number of rooms	Occu- pied by non- white	or more per- sons per room
7 8 9 10	**153 30 68 152 351	14 17 21 44 131	13 17 21 41 123	8 11 21 41 121	5 6 ••• 2	*** *** 3 7	37		***	1 ••• ••• 1	8 4 15 21 19	16000 22000 19500 15500	6.6 6.8 7.2 6.7	5 11 6 20 104	50 59 108 75 75	1.6 2.4 3.8 4.7 3.4	 35	3 1 4 13
863 1 2 3 4	2128 708 284 505 631	956 336 115 219 286	953 335 113 219 286	863 312 112 187 252	90 23 1 32 34	3 1 .2	2	1	 	•••	91 53 14 18 6	20000 20000 22000 19500	5.8 5.5 6.8 5.6 6.3	819 278 76 188 277	100 96 151 88 99	2.9 2.8 3.5 2.9 2.8	52 2	93 25 15 29 24
3 3 4 6 7 8 10	*2209 **251 211 381 128 266 116 85 239 150	667 71 60 113 39 80 33 24 102 38	647 71 60 110 36 78 29 22 98 36	647 71 60 110 36 78 29 22 98 36		19	19			1	444 57 42 51 20 45 27 15 54 35	14500 13500 14000 13000 13000 14500 15500	6.1 6.2 6.1 6.2 6.1 5.8 6.3	186 12 18 61 18 35 6 9	85 83 80 73 72 103 84 82 112	54.54.69 54.69 54.54.54.54.8	.1	21 5 5 1 3 2
13 14 15 16 17	24 200 38 46 43 31	6 51 12 13 14 11	6 51 12 13 14 11	6 51 12 13 14 11	•••	•••	•••	• • • • • • • • • • • • •	•••	•••	6 44 12 11 14 11	18000 16500 12500 11500 12500 13000	6.7 6.4 5.4 5.9 5.5	6	101	4.5		1
865 2 3 4 5	*1759 407 615 214 *405 68 50	831 185 332 73 189 30 22	755 185 317 57 178 9	639 185 204 57 178 6	116 113	52 13 10 10 6 13	48 13 9 7 6 13	4 1 3		24 2 6 1	70 1 8 19 26 7 9	21000 15500 16000 27000 26000 27000	6.1 7.6 3.8 8.6 6.7	727 179 303 54 157 22	84 75 82 107 93 88 68	3.0 3.4 2.7 4.5 2.7 2.3 4.7	18 24 7 .5	57 9 14 1 25 8
867 2 3 4 8 9 10 11	653 78 185 63 109 44 21 28 68 57	197 27 46 15 35 13 7 7 22	159 21 38 14 34 11 3 5 15	157 21 38 14 32 11 3 5 15	2	31 6 7 1 1 1 4 2 3	26 6 3 1 1 1 4 2 3 5	5		1	67 11 18 4 6 7 4 5 7 5	12000 15000 9500 11500	5.8 5.8 5.7 6.8 5.3 6.2 5.4	125 15 28 11 29 5 2 2 15	66 72 68 65 71 80 ••• 48 62	4.6 4.3 5.8 4.1 5.4 5.4 4.5 4.1	34 9 3 4 2 4	19 2 4 6 3 1
871 3 4 7 10 13 15 16	2290 2 206 47 8 264 50 4 41 1668	597 3 80 12 2 66 20 3 12 399	533 79 5 41 5	531 79 5 40 44	1	40 5 19	32 5 19 5	1	3	24 1 2 6 6	45 8 4 28 1	18000	5.7 6.3  5.3	545 70 8 15 11 397	61 68 61 63 66 87 58	4.0 3.5 3.9 4.5 4.1 2.1 4.1	186  7  14 .5 .6 153	164 9 2 11 1 6 135
875 2 3 4 5 6 7 10 11	681 62 9 133 12 111 123 22 72 84	183 19 26 5 26 31 62 29	105 5 2 14 21 6 17 27	103  5 2 14 21 6 17 25	2	70 19 16 12 10 5 2	12 12 10 5 2			5 3	77 17 3 10 18 3 9	7000 8500	5 · · · 5 · · · · · · · · · · · · · · ·	104 19 2 16 13 3 18	66	4.4 4.9 3.8 3.7	54 19 17 4 10	
878 2 3 4 5 6 7 8 9	591 36 4 25 42 134 38 73 19	172 9 1 7 13 41 11 23 6	169 8 7 12 41 11 23 5	167 8 7 12 41 11 23 5	2	1	1		000 000 000 000 000 000 000 000		129 4 7 11 37 8 15 5	13500 12500 14000 13000	5.5 5.3 5.0 5.4 5.6 6.0 5.0	43 2 4 3 8 1 2	75	4.3 5.4   4.5	1	15
11 12 13 14	94 75 13 12	26 19 2 4	26 19	26 19	•••	•••	•••	***	•••	•••	22 10	12500	5.8 5.1	9	61	3.8		5

### Table 2.—CHARACTERISTICS OF HOUSING UNITS, BY BLOCKS: 1960—Con.

	T			All housi	ng units	by condit	ion and p	lumbing					Оссі	ıpied hou	sing units			
				Sound			Deteri	orating			Ow	ner occupi	ed	Ren	ter occup	ied		
Blocks within census tracts	Total popu- lation	Total	Total	With all plumbing facilities	Lack- ing some or all facil- ities	Total	With all plumbing facilities	Lack some facil With flush toilet	or all	Dilap- idated	Total	Average value (dollars)	Average number of rooms	Total	Average con- tract rent (dollars)	Average number of rooms	Occu- pied by non- white	1.01 or more per- sons per room
15	14	5	5	5		•••	•••				3	•••	•••	2		•••	•••	•••
884 8 10 11 12 13 14 15	*7554 30 104 14 37 78 230 276 136 82	2181 8 29 5 10 21 55 64 30	1964 8 29 5 10 21 55 64 30	1952 7 29 5 10 21 55 64 30 21	12	154	131	21	2	63	1548 5 20 3 9 14 45 22 3	14500 20000 26000	5.48 5.50 5.60 5.94 5.8	547 3 9 2 1 7 10 38 26	128 134 149 166 169 98	4.5 6.0 5.4 5.7 5.9 6.0 5.2	2	167 1 1  1 2 6 1
17 18 19 20 21 23 24 25 26	14 22 30 119 59 132 122 81	2 5 1 10 30 18 38 36 26 44	5 10 29 17 37 36 26 40	10 29 15 37 36 26	2	1 1 1 4	1 1 1 4	400	•••		7 20 13 26 26 22 28	16500 17500 16500 14500 17500 17500	7.1 6.8 6.0 6.3 6.1 6.4 6.1	10 5 10 5 12 9 4	89 73 81 87	4.8 4.0 3.6 3.8	0 0	3 2 4 3
27 28 29 30 31 32 34 35	109 124 67 30 6 10 100 92 135 31	31 35 17 9 4 3 28 24 33 8		31 35 17 9  28 22 33	•••	2	2				22 24 14 7  21 18 26 8	16500 16500 23000 23000 14500 18500 21000	6.0 5.8 5.8 7.1  5.2 6.0 5.9 6.6	9 11 3 2  7 6	115 125  86 75 84	5.2 4.7  4.1 3.5 3.0		2 1  3 3
37 38 39 40 41 42 43 44 45	120 **16 102 208 54 87 126 82 127	34 1 27 68 17 24 39 31 37	41 5 23 39 31 34		2	1 2 27 12 1	1 2 21 11 1 	6	•••		24 21 32 4 21 26 21 26 25	18500 16000 11500 17500 18500 15500 16000 15500	6.2 6.7 5.4 7.3 6.4 6.5 6.6	10 5 33 10 2 13 5 10 5	76 48 62 80 70 63 84	3.8 4.0 4.1 4.7 3.9 3.4 4.4 3.8	1	1 2 11 5 1 3 2 2
47 48 49 50 51 53 54 56	118 121 47 3 42 114 94 157 60	32 31 13 1 1 14 29 27 40	31 13 	27 31 13  14 29 27 37		3	3				26 25 10  9 23 22 35	16000 16000 19000 28000 20000 18000 16000	6.2 6.1 5.9 6.1 5.7 6.1 5.9 6.3	56356555	71 96  84	3.6 4.0 3.2 4.0 3.8 4.6 3.6		1 3 1 1 1 1 1 6
57 58 59 60 61 63 64 65	*355 336 72 131 87 111 91 25	119 114 19 38 26 29 25 9	38 26 29 25 9	50 17 38 26 29 25	6	32 36 2	26 30 2	6 4	2	33 22	71 75 15 29 19 27 25 8	8000 6500 19500 18000 21000 19000 25000	5.15 5.15 6.19 6.46 5.46	28 28 4 9 7 2	44 27 83 79	4.5 4.2 4.0 3.9		11 16 2 2 1
67 68 69 70 71 72 73 74	52 111 85 120 73 28 42 70 56	18 30 20 30 25 13 12 23 21 26	30 20 30 25 12 12 23 21	20 30 25 12 12 23 21	***				•••	1	9 25 17 24 19 10 9 21 16 24	24000 17500 17500 19500 19500 14500 22000 15500 16500 20000	6.4 6.0 6.4 5.8 5.9 6.2 6.8 6.2 5.7	4554523252	81	3.2 4.8 	110	1 4 4 4 4 4 4 4 4 4 4 4 4 4 4 4 4 4 4 4
77 78 79 80 81 82 83 84	52 110 79 88 62	25 15 20 31 20 26 18	15 20 30 20 28 18	15 20 30 20 28 18		1	1				22 10 10 21 19 18 15 75	19500 18000 18000 19000 20000 17500 17000 7500	6.3 6.2 6.2 5.1 6.2	3 5 7 10 1 9 3 25	94 ••• 74 169 ••• 81	3.1 5.1 4.0		1 2 15
87 88 90	119	36		34	1	1	1			5	91 29	7500 7500	5.4 5.5	19 5	47	4.4 5.0		7 4

# Table 2.—CHARACTERISTICS OF HOUSING UNITS, BY BLOCKS: 1960—Con.

	· ·	<del></del>		All housi	ng units	by condit	ion and p	lumbing					Оссі	ipied hou	sing units			
D1 1				Sound			Deteri	orating			Ov	ner occupi	ed	Ren	ter occup	ied		1.01
Blocks within census tracts	Total popu- lation	Total	Total	With all plumb- ing facil- ities	Lack- ing some or all facil- ities	Total	With all plumb- ing facil- ities	Lack some facil With flush toilet	or all	Dilap- idated	Total	Average value (dollars)	Average number of rooms	Total	Average con- tract rent (dollars)	Average number of rooms	Occu- pied by non- white	or more per- sons per room
889 · · · · · · 2 · · · · 2 · · · · · 4 · · · ·	*9038 8 **14 18 36 9 158 171 117	2812 3 1 5 12 40 43 29	2405 5 12 40 43 29	2390 5 12 40 43 29	15	305	268	37		102	1889 1 8 37 43 27	7500 19000 20000 22000 23000	4.3 5.6 6.1 6.0	847	77	3.7	194	306
10 12 13 14 16 24 25 26 27	1648 845 1374 607 7 7 3 163 *242	504 254 409 217 2 1 46 72 193	499 254 408 217  27 29 164	499 254 408 217  27 27 158	2 6	5 20 6	5 15 6		•••	14 23 23	425 252 406 172  15 26	3500 5000 6500	4.0 3.9 4.0  4.9 4.7 5.0	79 2 3 30 41 179	96  53 57	4.1  4.4 4.2 3.7	5 1  12 30 20	50 24 39 22  8 11 22
30 31 34 35 36 37 39	862 13 42 148 64 473 296 124 62	270 41 49 20 184 108 3 35 22	267 11 44 19 174 5	267 11 44 19 173 5	1	3 5 1 10 97 28 3	3 3 1 4 96 27 3	2 6 1		6	268 10 18 12 12 6	13000	3.6 6.7 6.3 7.2 4.5 6.2  6.3 5.3	1 30 6 170 102	78 106 65 60	4.0 6.2 3.1 3.0	12 16 12 8	27  5 2 32 21
41 42 43 44 46 50	182 241 **66 285 98 31	57 78 17 79 27	22 24 8 30 23 10	22 22 8 28 23 8	2 2	28 26 9 49 4		10 4	•••	7 28	27 28 7 21 12 5	15500	7.0 5.8 6.4 6.0 6.2 6.8	25 50 9 55 13 4	57 58 66		19 18 6 13 2 3	7 8 3 16 2
892 2 4 5 6 7 8 9 10	3197 71 73 84 97 31 69 34 54	842 21 20 24 22 19 19 8	834 21 20 24 22 9 19 8 12	834 21 20 24 22 9 19 8 12		4	4	•••			758 21 19 24 20 8 18 8	22000 21000 23000 22000 23000 24000 24000 23000	6.1 6.0 6.0 6.3 5.9 6.2 6.3 6.3	2	•••	4.2	1	1
15 16 17 18 19 20 21 22 23 24	61 658 74 92 98 92 122	2 15 19 15 17 21 22 18 25 22	18 25	22 18 25					0 0 0 0 0 0 0 0 0 0 0 0 0 0 0 0 0 0 0 0	***	15 16 15 16 21 22 18 25	21000 19500 19000 20000 19500 18500	5.8 6.0 6.1 6.2 6.2 6.5	•••		• • •		
25 26 27 28 29 30 31 33	88 70 72 41 112 84 71 112 47	21 22 23 11 12 26 22 20 24 14	11 12 26 22 20 24	22 23 11 12 26 22 20 24			•••		:::		23 22 20 21	21000 21000 18000 19500 19500 19500 19500	5.0 6.0 5.9 5.4 6.2 5.8 6.2	3 3 3 4 4 4 4 4 4 4 4 4 4 4 4 4 4 4 4 4	5			1 1 1 1 1 1
35 36 37 38 39 41 43 48	102 90 95 87 63 37 41	23 20 22 21 15 13 9 12 3	20 22 21 15 13 9	20 22 21 15 13 9	***	•••	•••	000			20 22 20 15	20000 2 18000 3 18500 5 19000 22000 9 23000	6.5					1
50 51 52 53 54 57 59 84	74 77 50 35 18 26 19 20	18 18 14 9 6 13 5 2	18 14 9 6 13 5	18 14 9 6 13 5							1	20000 1 19000 8 22000 6 7 21000 5 24000	5.9 5.9 6.0 5.0 6.0 6.0 6.0 7.2		2			1

#### Table 2.—CHARACTERISTICS OF HOUSING UNITS, BY BLOCKS: 1960—Con.

				All housit	ng units	by condit	ion and p	lumbing					Оссі	pied hou	sing units			
рі <b>1</b>				Sound			Deteri	orating			Ov	ner occupi	ed	Rer	iter occup	ied		1.01
Blocks within census tracts	Total popu- lation	Total	Total	With all plumb- ing facil- ities	Lack- ing some or all facil- ities	Total	With all plumb- ing facil- ities	some	king or all ities No flush toilet	Dilap- idated	Total	Average value (dollars)	Average number of rooms	Total	Average con- tract rent (dollars)	Average number of rooms	Oceu- pied by non- white	or more per- sons per
87 95 96 97 98 100 102 103	138 25 12 12 12 14 16	1051115812	7	7			1								•••		0 0 0 0 1 0 0 1 0 0 0 0 0 0 0 0 0 0 0 0 0 0 0 0 0 0 0	
105 106 107 108 109 110	24 36 40 29 22	6 11 11 8 10 1 7	6 11 11 8 9	6 11 11 8 9	***	1	1	•••	•••	2	10 9 6 2	25000 19000 20000	5.0 5.3 7.3	1 2  4	•••	***		2 1 1 1
895 16	15 15	4	:::	•••	•••	• • •	•••	:::	•••	•••	••••	•••	•••	:::	:::	•••	***	***
907 3 4 5 6 7 8 9	766 17 46 75 146 77 108 32 53	213 4 10 20 34 24 23 6 16	10 20 34 22 33 6	193 10 20 34 22 30 6	3	2	2	•••			158 10 19 30 19 12 6	16500 18500 19000 19000 19500 18500 13500	5.7 5.7 5.5 5.6 5.5 5.5 5.5	51 1 4 5 21	60 54 58	3.8	****	26 1 3 4 1 5 2
12 13 39 48 49 51	34 13 33: 17 97 8	8 4 11 5 32 2	11 4 21	8 11 4 21	•••	1 8	1 8	•••		3	7 3 5 21	15000 10000 9000	6.3 5.8 5.1	7	90	3.9 3.4	***	1 2 ••• 4
916 2 3 4 5 6 8	1395 126 18 63 24 60 72 34 33	2917 291 24 39 10 108 35 32 37	2545 214 11 22 8 73 30 29	2539 213 11 22 8 73 30 29 28	3	367 77 13 17 2 35 5 3	361 77 13 17 2 35 5 5	6		5	400 38 8 15 6 19 14 9	10500 9000 6000 7000 9500 7000 6500 6500	4.9 4.7 4.4 4.7 6.7 4.8 4.4 4.8 5.9	17 3	66	4.2		56 6 3 2 2 7 3
12 16 19 23 24 25 26 27	4 4 7 32 8 27 42 64 70	1 4 14 18 30 16 10 47 57	-16 10 40 51	13 18 30 16 10 40 51		1    7 6	1  7 6			  	2 2 7 3 6 14 18 22	10500 14500 8000 10500	4.4 6.3 4.7 5.3			**** *** *** *** *** *** ***		3 1 1 2 2
31 32 33, 34 35 36 41 42	33 18 12 10 2 	72 77 28 17 13 12 3 34 35 26	16 12 11		•••	10 6 1 1 1 1 8 11	8 6 1 1 1 1 8 11	2			10 3 2 4 1	12000	4.9	1 1				1
44 45 49 50 51 52 53 54	2 3 22 30 34 2 19 26	20 24 8 47 25 35 31 33 38 68	35 31 33 35	25 35 31 33 35	2	5 11 1 2	5 11 1 2	•••	•••	2	10 10 10 10 5 7	11000 18500 14000 13000 11500	5.0 5.1 5.3 4.2 4.1					2 2
56 57 58 59 60 62 63	91 37 4 13 4 9	285	89 22 20 13 79 260	89 22 20 13 79 260	•••		40 25	1	•••		23 8 2 ••• 5 2 4 5	8000 8500 7500	5.2 4.9  4.2	2		•••	1	5

## Table 2.—CHARACTERISTICS OF HOUSING UNITS, BY BLOCKS: 1960—Con.

				All housi	ng units	by condi	tion and p	lumbing					Осс	upied hou	sing units			
*** *				Sound			Deteri	orating			Ov	vner occupi			iter occup			
Blocks within census tracts	Total popu- lation	Total	Total	With all plumb- ing facil- ities	Lack- ing some or all facil- ities	Total	With all plumb- ing facil- ities	some	king or all ities No flush toilet	Dilap- idated	Total	Average value (dollars)	Average number of rooms	Total	Average con- tract rent (dollars)	Average number of rooms	Occu- pied by non- white	1.01 or more per- sons per room
65 66 67 68 69 70 71 88	25 23 17 4 26 64 56 40	79 67 35 20 24 71 72 68	76 57 34 20 24 71 72 67	76 57 34 20 24 71 72 67		39	391			1	9 4 6 1 7 19 17	14000 17000 13500 13000 14000 13500	5.2 4.7 5.0 4.7 4.6 4.5	1	• • •			1 2 1 3
916-1 1	**193 **193	29 29	29 29	29 29	***	•••	•••	•••	• • •	:::	12 12	•••	3•8 3•8	14 14	103 103	6.4 6.4	3	3 3
918	94 94	33 33	32 32	32 32	:::	1	1	:::	•••	•••	22 22	32000 32000	7•6 7•6	2 2	:::	•••	• • •	•••
919, 2 3 4 5 6 7 8	*3155 17 95 129 100 167 181 136 114 63	996 72 429 6155 43 422	800 7 29 41 25 61 50 19 11	786 7 28 41 25 58 49 19 10	14	155 1 4  5 22 20 9	148 2 1 4 5 22 20 9	7		41  2 11 2	573 18 26 15 32 30 22 18	14500 10000 15500 14000 13500 11500 12500 9000	5.46.2799.27 5.55.55.55.55.4.7	394 5 14 15 27 21 21 24	71 69 69 66 64 70 69 73 56	5688556855 4444444444	.7	43 1 2 4 2 4 1 2 3
10 11 12 15 16 17 18 19 20	143 168 2 106 75 123 163 246 1	45 64 1 34 27 40 60 74 1	22 47 32 24 10 24 74	22 47 29 24 10 22 74	3	20 10 2 3 19 32	20 6 2 3 19 30	2		3 7  11 4	20 16 11 14 23 34 38	14000 12000 19500 15000 12500 18000	5.7 5.4 5.9 6.0 5.6 5.3	25 47 23 13 16 23 34	63 51 68 64 76 64 97	4.6 4.7 4.8 4.4 4.8 5.6	1	1 1 4
22 23 24 25 26 27 28 29 30	99 173 55 15 75 86 130 89 34	27 46 16 3 34 28 38 28 10	23 46 16 34 28 37 27 10	23 46 16 34 28 37 26 10	1	1	1			1	18 44 16 20 20 31 22 9	22000 18000 14500 14000 13500 11000	5.8 6.0 6.0 5.9 5.8 5.7 5.4 6.1 6.1	92 •••587611	100 86 82 73	3.6  4.0 4.5 3.7 4.5	1 3	1 1  1 1 2 1
32	**155 *144	20 43	20 43	19 42	1	:::	:::	:::	•	• • • •	9 32	16500 12500	5.3 5.3	7 11	115 67	4.3 3.9		1
922 2 3 4 5 7 8	2466 74 129 105 65 114 135 122 59 32	825 20 37 34 23 46 43 37 17	799 20 37 34 23 46 43 37 17	797 20 37 34 23 46 43 37 17	2	26	26	•••	•••		593 18 32 24 17 8 25 24 12 8	34000 32000 27000 33000 33000 34000 40000 39000	7.4 7.7 7.2 7.1 6.4 5.9 6.6 6.7 5.8	131 3 8 4 17 13 5	145 107 138 127 170 130	4.4 3.8 3.4 4.1 4.8 4.6		14
10 11 12 13 14 15 16 17 20	108 84 33 26 75 84 77 47 28 40	29 26 10 9 28 31 27 20 8 32	27 26 7 9 22 29 27 17 8 32	27 26 7 9 22 29 27 17 7 32	1	2 3	2 6 2 3		•••		26 24 8 8 23 24 21 14 8	36000 32000 26000 34000 29000 32000 29000 40000 27000	7.0 5.8 7.4 6.7 6.7 6.6 6.7 7.6	3	166	5.8		1
23 24 25 26 27 28 30 31	50 64 77 83 64 66 30 18 44 28	27 25 22 28 20 9 7 14	25 24 20 21 18 19 7 14 13	25 23 20 21 18 19 9 7 14	1	2 1 2 1	2 1 2 1 1 1		•••		10 19 19 22 16 19 9 5	29000 29000 32000 28000 37000 40000 39000 39000 36000	6.5 6.7 7.4 7.3 8.4 7.7 8.8 7.8 8.0 5.7	1 1 1		•••		
33 34 35 36 37 38 39	32 24 41 52 50 69 60	13 12 16 17 13 14	12 12 15 17 13 14 16	12 12 15 17 13 14 16	•••	1	1		•••		9 5 9 15 12 13	32000 42000 32000 42000 40000 40000 36000	7.8 8.0 7.4 9.0 9.7 9.5 8.9	3	•••	•••	•••	1

Table 2.—CHARACTERISTICS OF HOUSING UNITS, BY BLOCKS: 1960—Con.

			)	All hous	ing units	by condi	tion and	plumbing					Осс	upied hou	ising unit	8		
Blocks	Total			Sound			Deter	iorating			0	wner occup		· · · · · · · · · · · · · · · · · · ·	nter occuj		T	T
within census tracts	popu- lation	Total	Total	With all plumb- ing facil- ities	Lack- ing some or all facil- ities	Total	With all plumb- ing facil- ities	some	king or all lities No flush toilet	Dilap- idated	Total	Average value (dollars)	Average number of rooms	Total	Average con- tract rent (dollars)	num- ber	Occu- pied by non- white	1.0f or more per- sons per room
40 41 42 45	42 68 46 21	16 24 11 6	16 24 11 6	16 24 11 6	•••	***	***		•••		11 20 8 5	39000 42000	9•2 9•7 9•9 7•8	· · · · · · · · · · · · · · · · · · ·	•••			
925 2 3 4 5 7 8	*3110 10 47 150 29 22 148 154 35 63	1038 5 18 53 9 48 59 10 23	444 5 12 41 7 9 32 41 6	435 5 9 41 7 8 32 39 6	3	501 4 6 2 12 14	469 469 2 11 14	32		93 2 6 4 4 4 5	423 9 27 4 4 19 16	12500	5.4 4.4 5.1 5.2 5.5 6.5	596 59 23 5 28 42 10	66 54 55 62 50 65 86 70 55	4.2 4.0 3.1 4.7 4.4 4.2 4.4 4.1 5.8 4.8	1	8B *** 1 5 2
10 11 12 13 14 15 16 17	#1 #108 186 172 108 164 162 128 197	16 29 35 50 56 51 54 57	9 23 7 28 26 19 19 13 7	9 21 7 28 26 19 19 13 7	2	5 14 20 14 15 26 42 38	3 13 18 14 10 25 34 36	2112		2 12 11 10 4 6 2	2 11 11 30 21 16 18 25 20 28	9000 12500 14000 11500	4.8 5.4 5.6 4.6 5.4 5.4 5.7	14 18 22 28 28 20 31 32 44	180 69 54 73 73 67 55 54 65	3.6 3.9 3.6 4.2 4.0 4.7 4.2 3.7 4.1	1	1 1 3 4 8 7 6 5 2 1
20 21 22 25 26 27 28 30	69 175 163 104 27 72 80 157 153 105	21 57 43 32 8 30 27 50 54 33	4 2 6 8 1 30 19 26 12 15	4 2 6 8 1 30 19 26 12 15		17 55 36 24 7  8 17 38	14 55 36 22 7  8 15 36	2 2 2		1  7 4 7	8 21 25 20 6 9 11 19 16 20	12000 12000 14000 14000 13500 10000	4.9 4.3 5.7 5.8 5.7 4.7 5.6 5.5 5.3 6.6	13 34 17 12 2 21 16 31 38	48 61 67 64 62 56 57 58 77	4.2 4.6 4.7 4.6 4.0 4.3 4.8 4.1 3.6		395312 22236
928 1 2 3 4 5 6 7 8	*4117 139 118 120 103 106 73 97 54 147	1266 43 38 38 33 35 28 28 16 38	1259 43 38 38 32 33 28 28 16 38	1252 43 38 38 32 32 28 28 15 38	1	7	7				932 30 33 31 24 24 23 18 12 25	32000 30000 31000 30000 27000 30000 28000 32000 26000 34000	7.0 6.9 6.2 6.2 6.8 6.4 6.8 6.2 7.2	265 11 4 6 7 8 5 10 3	142 132 120 111 147 131 126	4.5 4.2 4.0 3.7 4.0 3.8 4.7	3	19
10 11 12 13 14 15 16 17 18	105 112 105 137 **119 137 100 161 86	31 36 34 41 29 39 33 47 30	31 34 34 41 29 39 33 47 30	31 30 34 41 29 39 32 47 30	1	2	2				28 26 26 24 19 27 20 28 21	31000 30000 27000 29000 30000 29000 25000 33000 29000 31000	6.8 7.1 6.3 6.6 7.3 7.8 8.4 6.7 7.2	3 8 8 16 9 11 13 15 8 5	184 131 127 154 165 118 122 145	2.98 4.23 4.77 4.6 4.6 5.4		1 1 2 2 1 1 1
20 21 23 24 25 26 27 28	151 132 136 137 130 67 79 *113 110	49 36 43 36 21 27 32 33 36	49 36 43 36 21 26 32 33 36	49 36 43 36 21 26 32 33 36		1	1				37 30 34 37 30 16 19 27 27	32000 36000 33000 29000 37000 36000 34000 35000 35000	7.2 6.9 7.4 6.6 7.1 8.4 7.0 7.4 7.6	8 8 4 5 3 4 2 1 3	120 155	4.0	2	*** *** *** 1
30 31 32 33 34 35	117 88 88 150 114 110	39 30 28 45 38 36 34	39 30 28 45 38 36 34	39 30 28 45 38 36 34	•••		•••		•••		27 19 21 27 27 22 21	34000 36000 35000 33000 33000 35000 28000	7.2 7.3 7.9 7.4 6.3 7.3 6.4	8 7 4 17 10 9	142 180 141 142 143 132	4.9 4.3 4.1 4.8 4.7 4.0		1 2 1
229 2 3 4 5 6 7 8 10 11	*4685 158 152 106 202 35 41 88 55 88	1491 57 47 39 61 10 55 38 16 31	1448 56 45 39 44 10 54 37 15 31	1391 50 45 39 44 10 54 37 15 31	57	42 1 2 17 1 1 1	41 1 2  17	1		1	807 40 28 34 10 6 24 13 23	17500 20000 17500 18000 18500 22000 23000 21000 16500	5.8 5.7 5.8 5.6 7.4 6.5 7.0 6.3	603 17 7 11 23  9 3	70 78 75 82 76  85	4.4 2.9 4.7 5.0 4.9 4.1	3	94
13	132	21 35	20 35	20 33	2	1	1	:::	:::		19 30	16500 18000	7.0 6.3	2	64	4.0		1 2

#### Table 2.—CHARACTERISTICS OF HOUSING UNITS, BY BLOCKS: 1960—Con.

				All housi	ng units	by condit	ion and p	lumbing				Z 3-442	Öccı	ipied hou	sing units			
				Sound			Deteri	orating			Ov	vner occupi	ed	Ren	ter occup	ied		1.01
Blocks within census tracts	Total popu- lation	Total	Total	With all plumb- ing facil- ities	Lack- ing some or all facil- ities	Total	With all plumb- ing facil- ities	some	king or all ities No flush toilet	Dilap- idated	Total	Average value (dollars)	Average number of rooms	Total	Average con- tract rent (dollars)	Average number of rooms	Occu- pied by non- white	or more per- sons per room
14 15 16 17 18 20 21 22	40 90 76 89 *121 185 98 151 102	14 29 23 25 32 59 32 50 27	14 29 23 24 32 59 32 48 26	14 29 23 24 35 55 32 48 26	1 4	1 2 1 2	1 2 1 2		•••		13 16 19 20 15 32 19 24 23 38	19500 18000 17000 23000 19500 19500 19500 16000 15500	6.2 5.5 6.1 7.8 6.3 5.6 6.3 5.6	1 12 3 5 15 27 13 26 4	67 69 106 71 116	5.3 6.2 4.8 4.8 4.8 4.8 4.2		5 1 2 2 2 2 2
24 31 32 35 35 36 37 38	562 2 135 136 1 144 77 132 93 66	163 1 32 35 1 46 27 40 27 20	160 30 35 44 27 40 27 20	160 30 35 44 25 38 23 18		2	1	1	•••		74 21 19 12 12 13 9	16500 11500 12500 12500 12500	5.5 6.1 5.9 5.6 6.1 6.1 6.5	85 11 14 34 14 27 18 7	70 81 74 57 60 61 48 75	4.1 4.68 4.8 4.2 4.4 4.9 4.1	1	20 6 5 1 1 2 2
40 42 43 45 46 47 48 50	**60 119 94 56 35 32 68 11 101	20 41 32 18 12 11 22 7 33 13	20 41 32 18 11 22 7 32	17 38 30 15 10 9 16 7 27	3323126 . 52	1	1		•••	1	11 20 15 6 3 5 9 1 5	15500	5.2 5.3 5.5 5.8 5.7	9 20 14 11 9 6 12 5 28 9	62 78 56 70 56 47 60 40 50	34.85705099 44.545.534	• • • • • • • • • • • • • • • • • • • •	24 43 11 11 11 15 5
51 52 54 56 58	219 159 72 17 17	63 45 24 8 5	63 41 24 8 5	63 39 22 5 5	2 2 3	4	4	•••	•••	•••	32 20 9 4 3	19500	5.1 6.2 4.9	30 21 15 3 2	68 73 57	5.0 5.0 4.0	1	3 3
934 5 6 7 8 9 10 11	*6619 19 78 65 130 145 145 **126 194 194	3623 24 27 25 42 46 77 37 55 82	3051 24 27 24 42 46 76 31 46 82	2455 247 27 242 46 44 31 46 82	596 1 32	571	213	358		1	894 17 11 25 25 29 15 28	25000 24000 22000 22000 23000 24000 30000 20000	5.7 5.6 5.4 6.1 5.7 6.5 6.1	1455 4 9 13 19 12 22 27	100 154 108 160 120 114 99 89	3 · · · · · · · · · · · · · · · · · · ·	7	194 1 2 3 3
13 14 15 16 17 18 19 20 21	142 162 131 190 161 159 138 *110 39 41	47 45 41 64 60 57 49 40 16	47 45 41 64 60 57 49 40 16	47 45 41 64 60 53 36 38 16	4 13 2				0 0	•••	30 31 28 32 30 25 20 15 8	23000 23000 22000 21000 25000 29000	6.6 6.9 6.0 5.3 6.8 6.0	11 10 11 31 25 27 23 20 7	101 102 119 103 89 104 97 94 84	3.7 4.1 3.4 3.4 3.8 3.8 3.8 3.8 3.8		2323557
23 24 25 26 27 28 29 30 31	36 173 165 191 144 132 110 147 79	12 51 101 124 74 81 65 88 40	12 29 73 43 61 80 61 71 40	12 28 49 31 38 57 48 52 37 57	24 12 23 23 23 13 19	22 28 81 13 1 4 17	20 8 31 11 1 1 13	20 50 2 3 4		•••	11 22 20 18 12 15 24 15	20000 27000 27000 24000	5.1 5.1 4.7 4.7 5.4 5.4 5.2	12 38 52 61 45 27 29 17	57 74 68 64 92 71 95 87 95	4.452645508 4.452645508	1	2 7 6 8 7 9 1 4
33 34 35 36 37 38 39 40 41	132 145 140 178 **106 187 111 94 149 **175	41 53 43 68 31 59 34 82 89	41 53 43 68 31 59 34 82 89	41 53 43 67 31 56 33 52 78 65	3 1 30 11 17		1			•••	23 32 26 15 12 20 17 17 23 26	27000 25000 25000 23000 29000 30000 26000	098389 QQAAA	17 18 15 50 17 35 17 15 30 28	154 108 222 127 104 111 105 124 99	5.1 5.5 4.5 5.8 5.8 5.6 2.9 2.6	1	3 1 3 7 5 9 5 3 6 3
43 44 45 46 48 50 51	81 152 293 194 137 217 183 67 228	97 104 241 199 166 182 209 104 197	96 104 225 189 124 75 133 20 145	57 68 135 98 68 64 111 8	39 36 90 91 56 11 22 12	1 16 10 42 107 76 84 52	1 5 2 34 25 20 24	11 10 40 73 51 64 28			15 13 19 10 15 18 23 9	0 0 0 0 0 0 0 0 0 0 0 0 0 0 0 0 0 0 0 0	5.87 5.75 4.57 5.45 5.45	15 49 115 70 44 69 51 16	122 90 81 163 154 122 64 85 73	2.5 2.4 2.5 3.5 3.6 2.6 3.6 3.0	3	1 11 12 7 1 8 5

#### Table 2.—CHARACTERISTICS OF HOUSING UNITS, BY BLOCKS: 1960—Con.

				All housir	ng units	by condit	ion and p	lumbing				<del></del>	Оссі	apied hou	sing units		_	
<b>.</b>				Sound			Deteri	orating			Ow	ner occupi	ed	Ren	ter occup	ied		1.01
Blocks within census tracts	Total popu- lation	Total	Total	With all plumb- ing	Lack- ing some or all	Total	With all plumb- ing	some facil	ities	Dilap- idated	Total	Average value	Aver- age num- ber	Total	Average con- tract	Aver- age num-	Occu- pied by non-	1.01 or more per- sons
				facil- ities	facil- ities		facil- ities	With flush toilet	No flush toilet			(dollars)	of rooms		rent (dollars)	ber of rooms	white	per room
938 2 3 4 5	**1599 9 20 26 16 47	1473 2 6 5 44 9	1148	563	585	322 • • • 5 5 5 44	116 5 5 3	206	•••	3	117	24000	4.8	329 6 5 2	69 51 55	3.5 3.5 6.6	2	94
7 8 9 11 12	49 256 *118 206	38 222 206 174	31 61 180 161	31 34 33 81	27 147 80	7 161 26 13	7 41	120 26 13	***	•••	1 8 3 19	•••	4.5 4.3	12 65 45 49	65 63 63 72 78	4.3 3.4 2.5 3.7	1	26 9
13 14 15 16 17 18 20	94 213 22 **162 88 12 26 57	335 212 45 32 56 16 21	334 205 45 45 29 30 14 20	37 175 45 29 30 14 20	297	1 7 3 26 2	3 26 2	3	* • • • • • • • • • • • • • • •	•••	19 26 3 5 3 8 12	25000 23000 25000 36000 29000	4.4 6.2 6.0 5.6 3.8	16 49 3 22 1	66 70 77 77	2.9 2.9 3.4	***	5 9 2 ••• 6 ••• 2 2
22 23 24 26 27	18 18 1 17	1 7 5 1 5	7 3	3	4	2	2	• • • •	***	•••	3			3 2 5	61	5.2	***	2
28 29 30 32 33	60 42 4 9	17 9 1 2 2	10 7	10 7	***	7	5		•••	2		13500	4.6	12 9	59 63	5.3 4.3	***	2 *** ***
939 3 4 5 6 7	*2777 3 24 34 18 65 5 29 *202	830 1 8 10 5 17 1 10 54 26	613 2 3 8 7 53	610  2 3 8  7 53	3	184 2 3 1 8	183 2 3 1 8	1	•••	33 6 5 1	551 6 8 4 16 5 34	15500 11000 9500 11500 19000 12500	5.6 6.2 5.9 5.3 6.2 5.9	256 2 2 1 1 1 19	71 ••• ••• ••• 90 85	4.5  5.1 4.1		48 1 1 1 3
14 16 17 18 19 23 24 26	87 67 97 64 30 14 16 24 27	24 18 27 13 9 3 6 7 9	24 18 27 13 7  3 5 7	22 18 27 13 7  3 5 7	2	1 2 1 2	1 2 1 2		•••	1	18 16 23 13 8 ••• 4 6 9	13500 11500 14000 17000 16000  19500 14000	5.9 5.8 5.8 6.0 6.4 5.5	1	70	5.0		2 3 1 3 
27 28 29 30 31 32 33 35	47 39 43 *169 37 162 92 99 98	13 13 15 54 12 46 28 33 25 28	10 17 22	19 10 17 22		26 16 12 3	26 16 12 3		•••	1 2 4	7 11 12 31 9 26 18 18 22	11500 17000 17500 17500 15000 13500 13500 16500 18500	5.19 5.8 5.8 5.6 5.6 5.6 5.6 5.8	6 2 3 21 3 17 10 11 3	65 72 78 56	4.8 3.9		2
37 38 39 41 42 45 45	83 70 97 98 56 2 38 109 147	25 21 26 30 25 1 11 33 40 43	28 24 5 33 14		***	23 29	2 1  6  23 28	•••	•••	3	20 18 22 20 11  6 15 22 21	18000 17500 10000 10500 15500	5.6 5.6 5.3 5.8 5.2 5.3 5.3	5 3 4 10 6 ••• 5 17 18 22	79 66 52 60 59	4.4 4.2 4.5 3.6 5.1 4.9 4.5	* * * * * * * * * * * * * * * * * * *	3 1 1 1 1 2
47	143	44	20	20	• • • • • • • • • • • • • • • • • • • •	24	24	***	•••	•••	22	14500	6.0	22	75	4.5	•••	•••
942 2 3 4 5 6 9	796 19 65 60 46 164 83 70 27	1137 7 28 70 141 111 107 172 84 56	70 138 103 105 136 70	253 5 18 24 15 37 40 26	786 2 10 46 123 66 65 110 62 56	3 7 2 36	3	33 4 2 33		1	93 7 9 2 13 16 11 4	15000 16500 23000 11000 6000 8000	5.9 7.9 5.9 5.1 4.6 4.8	166 6 11 15 12 30 11 14 3	52 49 58 59 67 48 68	3.8 4.6 3.7 4.6 4.4 4.5	2 2	34 1 2 4 10 4 3
11 12 13 14 15	7 10 1 121 123	3 88 27 121 122	87 27 93	3	84 27 58	1 28	•••	1 28	***	•••	3 12 14	19000	6.3	1 1 39 22	63	2.8	•••	1 ••• 4 4

## Table 2.—CHARACTERISTICS OF HOUSING UNITS, BY BLOCKS: 1960—Con.

¥1				All housi	ng units	by condi	tion and p	lumbing					Oca	unied bou	sing units			
				Sound				orating		T	Ov	vner occupi		r	ter occup		1	
Blocks within census tracts	Total popu- lation	Total	Total	With all plumb-	Lack- ing some or all	Total	With all plumb-	some	king or all ities	Dilap- idated	Total	Average value	Aver- age num-	Total	Average con- tract	Aver- age num-	Occu- pied by	I.01 or more per-
				facil- ities	facil- ities		facil- ities	With flush toilet	No flush toilet		Total	(dollars)	of rooms	iotai	rent (dollars)	ber of rooms	non- white	sons per room
942-1 3 5 6 7 9 10	*9544 2 46 58 90 3 71 70	3122 1 19, 73 45, 11, 13, 17,	1859 19 69 43 11 11 14	1500 19 14 28 11 11 13	359 *** 55 15 ***	587 4 2 2 3	266 4 2 3	320	1	676	398 9 75 13 8	12500	5.2 5.0 6.0 5.8 	2023 8 9 25	62 63 54 59  66	3.7 4.3 4.8 4.0 4.6 5.0	1097	864
12 13 14 15 16 17 18 19 22 25	188 136 194 91 218 329 64 3 3160	70 51 50 65 141 139 30 1 704 1	46 44 34 80 83 29 704	54 45 49 65 20 704 46	1 5 18 18 9	66 222 46 51 1	10 6 9 12 19	13 34 32 1		6 5 15 5	29 21 32 12 21 32 21 54	13500 16500 16500 10500 12500 9000	5 · 5 · 5 · 5 · 5 · 5 · 5 · 5 · 5 · 5 ·	28 247 19 429 23 649	78 65 61 55 63 65 94 56 76	3.8 3.9 4.5 3.9 4.1 3.3 4.2 3.7	1 402	2 3 8 3 10 14 2 299
27 28 29 30 31 32 34 35 36	63 3 1 111 234 *195 *153 388 *295	14 1 28 69 64 53 127 73	7 21 13 17 39 11	7 21 10 13 22 5	3 4 17 6	5 3 55 36 10 16 22 8	5 3 22 14 10 2	32 22 14 21	1	2 4 1 11 4 100 51	8 10 4 8	12000	5.8	10 19 57 43 33 127 73	78 116 61 55 76 65 66	4.7 4.9 3.3 3.3 2.4 3.7	60 43 23 125 73	4 20 19 11 63 50
38 39 40 41 42 43 45 46	94 74 125 609 366 *363 49 68 151	19 16 26 115 89 90 12 27 38 22	1 6 5	1 6 5		27 7 14 6 24 20	2 4 3 6  23 20 3	3 11		19 16 24 108 75 83 12 2 12	1 2 1 1 1 1 1 1 1 1 1 1 1 1 1 1 1 1			18 16 24 114 89 11 26 37	68674896476855566	2.9 3.4 3.7 2.7 3.4 4.5 4.5 5.3	10 14 20 80 81 79 8	14 13 16 81 55 46 6 1
48 49 50 51 52 53 54 56	142 206 43 69 *140 130 80 165 41	34 46 10 127 68 65 199 90 12	7 91 41 51 132 60 2 44	7 42 31 39 32 56 2	49 10 12 100 4	7 7 3 36 22 10 65 30 10 5	7 7 7 3 4 9 10 5 6 10 5	32 13 60 24		20 39 7 5 4 2	3 10 19 17 11 24 1	20000	5.8 5.4 5.4 5.2 5.8	34 43 10 8 22 28 24 32 11	70 56 59 60 65 64 65 54 76	4.0 5.6 4.4 5.9 5.6 5.5 5.5 4.1 5.5	18 26	13 26 23 6 33 7 34
945 2 3 4 5 6 7 8	*2866 26 57 68 66 38 20 12 66 40	838 7 14 18 19 12 5 3 17	797 7 14 17 19 12 4 ••• 16	795 7 14 17 19 12 4	2	31 1  1	31  1  1	•••		10	680 7 12 18 19 10 5	27000 33000 37000 35000 37000 37000 27000 27000 35000	6.4 9.1 8.8 7.4 9.4 7.4 8.6 	123	77	4.4	1	38
10 18 19 21 22 31 32 33 34	68 67 76 29 18 66 64 88 19	19 2 17 19 19 5 15 17 20	18 17 18 15 5 15 17 20	18 17 18 13 5 15 17 20	2	1 2	1 2			2	19 9 14 7 5 15 17 19	31000 17500 17000 11000 33000 30000 34000 36000 37000	7.6 4.1 5.3 5.1 7.2 9.1 8.8 8.1 6.4	8 5 5	69	4.0 4.2 3.4		3 4
36 37 39 40 41 42 43 44 45	39 32 61 105 117 115 81 56 35	17 8 15 28 34 32 22 18 11	17 8 15 28 34 32 22 17 11	17 8 15 28 34 32 22 17 11		1	1				10 8 15 28 33 32 18 16 11	28000 40000 33000 32000 27000 29000 22000 24000 23000 20000	5.9 6.9 7.3 5.9 6.4 5.7 5.0 2	1 4 2				1 1 1 
47 48 49 50	57 *54 72 51	17 19 20 15	17 19 16 14	17 19 16 14	•••	3	3	•••		1 1	13 14 16 13	23000 19000 22000 22000	6.0 5.5 5.8 5.8	4 2 3 2	• • •		•••	1 1 2 1

## Table 2.—CHARACTERISTICS OF HOUSING UNITS, BY BLOCKS: 1960—Con.

T				All housin	g units l	y condit	ion and p	lumbing			<del></del>		Occu	pied hou	sing units			-
	ļ	ļ		Sound			Deterio	orating		_	Ow	ner occupie	d	Ren	ter occupi	ed		1.01
Blocks within census tracts	Total popu- lation	Total	Total	With all plumbing facilities	Lack- ing some or all facil- ities	Total	With all plumbing facilities	Lack some of facili With flush toilet	or all	Dilap- idated	Total	Average value (dollars)	Average number of rooms	Total	Average con- tract rent (dollars)	Average number of rooms	Occu- pied by non- white	or more per- sons per room
51 52 53 55 56 57 58 59	10 23 52 95 111 186 41 36 23	3 7 13 32 38 53 14 10 7 8	6 12 27 36 42 14 10 7	 6 12 27 36 42 14 10 7	0 0 0 0 0 0 0 0 0 0 0 0 0 0 0 0 0 0 0	1 2 11	11			1 5	5 8 18 19 26 13 4 6	18000 13500 42000 40000 16500 18000 17500	6.0 5.9 5.1 4.6 4.3 4.4 5.5	2 5 13 18 26 1 6 1	74 60 69 68	2*0 4*0 4*4 5*0		1 2 1 2 8 1
61 62 63 65 65 67 69	7 26 40 62 127 133 64 9 7	7 11 12 18 32 31 16 3	7 11 12 18 32 30 16	7 11 12 18 32 30 16	***	1	1		000		3 7 11 16 32 30 15	22000 21000 22000 21000 18500 19000	5.6 6.1 6.1 5.8 5.8 5.9	1 1 1 1 1 1 1 1 1 1 1 1 1 1 1 1 1 1 1 1	•••			1 1 3 1 1 1 1 1 1 1 1 1 1 1 1 1 1 1 1 1
947 2 3 4 5 7 8	*2040 112 133 187 210 74 118 111 123 87	647 41 51 53 73 24 31 40 38	543 33 50 44 73 20 30 36 38	538 33 50 44 73 20 30 36 37	5	94 8 1 9 4 1 4	88 8 1 8 4 1 4	5	1	10	346 21 25 36 45 14 20 19 19	16500 23000 16000 17500 17500 14000 12000 13000	5 4 4 4 5 5 5 5 5 5 5 5 5 5 5 5 5 5 5 5	272 12 14 17 26 8 11 20 19	67 78 83 65 71 61 63 66 71	4.5 3.8 4.4 4.3 4.5 4.1 5.0 4.6 4.7 5.4	***	48 6 3 8 3 1 3
11 12 13 14 21 22 23 24 25	29 **115 103 149 13 152 113 120 8	39 34	39 42 33 27 10	20 39 40 33 27 10	2	10 1 13 12 14	5 1 1 13 12 14	5	•••	10	13 24 23 24 16 15	15500 17500 17500	5.8 5.3 5.6 5.0 5.4 5.3	10 7 14 20 22 23 19	70 56 72	2.9 4.4 4.5 4.6 4.5 4.1 4.6		3 1 2 4  5 2 3
27 28	40 12	12		9	:::	3	3	:::	:::	:::	7	14500	5.4		76	5.2		
952 4 5 7 11 12 14	2042 5 2 2 57 41 24 16 30	20 13 9 5	18 11 7 4	873 18 11 7 4 4	982	95 2 1 1	1			34  1 1 1 2	16	11000	5.2  4.9 5.4 4.7	528 ••• 4 6 2 4 5	58	4.0	1	2 1
16 17 18 19 20 21 22 23 24	110	2 83 93 96 16 48 82 138 259	83 83 61 22 61 138 259	83 80 58 22 51 65	10 73	11 20 21	77 177 716 21	5		13	18	11000 13500 18000	5.2 5.6 4.7 7.6	65 80 10 26 61	75 69 69 76 60 60 60 60 60 60 60 60 60 60 60 60 60	4.1 3.5 3.4 3.5 4.2	15 26	10 18 23 6 7 12
26 27 28 29 30	17 146 50	220 32 92 196	220 32 92 196	47 8 73 87	173 24 19 109	• • •		• • • •			3	11000 11000 12000	4.2	17 5:	7 65 2 ••• 5 66 4 69	3.4	1	2  8 1
962 2 3 5 10 11 12 13	135 179 59 50	1 1 1 1 1 1 1 1 1 1 1 1 1 1 1 1 1 1 1	5 7 5 19 3 38 3 30	5 18 38 30		40	5				2!	9000 8000 9500 5 18000	5.00	1.	92 70	5.0	1	1 2 3 16 3 16 3
15 16 17 18 19 20	32 4 13:	2 1: 1 1: 5 4:	2 12 4 14 0 40	12 40	1						1 3	3 16000 6 17500 0 12000	7.5 5.9 5.3	2	8 79 5 8 3 7, 5 7,	9 4.4 7 4.6 2 4.4 2 4.5	2	2 3

#### Table 2.—CHARACTERISTICS OF HOUSING UNITS, BY BLOCKS: 1960—Con.

				All housi	ng units	by condit	ion and p	lumbing					Occi	pied hou	sing units			
81.1				Sound			Deteri	orating			Ov	ner occupi	ed	Ren	ter occup	ied		1.01
Blocks within census tracts	Total popu- lation	Total	Total	With all plumb- ing facil- ities	Lack- ing some or all facil- ities	Total	With all plumb- ing facil- ities	Lac some facil With flush toilet	or all	Dilap- idated	Total	Average value (dollars)	Average number of rooms	Total	Average con- tract rent (dollars)	Average number of rooms	Occu- pied by non- white	or more per- sons per room
21 22 23 24 25 26 27	145 137 150 **233 156 106 90 50	49 45 41 58 47 37 30	49 45 41 41 45 33 23	49 45 41 41 45 33 23	***	17 2 4 3	17 2 4 3			4 2	24 14 20 14 24 20 7	14000	5.6 4.5 5.7 5.5 5.3	22 30 21 40 21 17 20	72 72 85 80 88 85 72 81	4.2 4.2 4.7 4.3 4.0 4.2 3.7	2 3	364 45 174
964 5 15 16 17 18 27 30	*2215 25 27 26 59 195 65 12 **14	2780 8 8 16 24 67 18 4	2571 6 3 16 18 34 18	874 6 3 16 18 34 18	1697	150 24 5 24	114 2 4 5 24	36		59 1 1 9	249 3 6 7 13 21 12	15500 10500 16500 14000 17500	5.09824.2	412 2 1 5 41 6	71  70 122	3.7  3.0 4.3 4.7 	32	119 2 2 2 1
32 33 34 35 36 37 38 40	193 35 184 182 131 5 65 91 22 15	50 8 66 64 39 2 16 29 7	36 8 54 19 16  13 13	36 8 54 19 14  13 13	2	12 27 8 1 16 7	9 12 27 8 1 5 4	11 3		18 15 2	35 4 30 12 9	13500 13500 16500 17000	5.1 5.1 4.8 5.0 5.5 5.6	11 4 36 40 21 ••• 7 21 7	77 64 68 78 69 70 66	4.5 3.8 4.3 4.7 4.1 2.8 3.0	8 3 16 3	4 3 2 10 10 5 8
43 45 46 47 48 49 50 51	59 63 13 10 43 40 12 69 145	28 33 51 29 92 58 19 38 342 363	28 27 51 29 92 57 19 38 341 363	28 27 15 7 22 34 8 28 71 20	36 22 70 23 11 10 270 343	6	6			1	5542.54284		5.6 6.8  4.6  3.8	14 9 1 6 6 2 21 5 3	80 89 86 74 52 61	4.1 4.3 5.0 5.0 5.0 3.9 3.3		2 5 1 5 2 7 5 1
53 54 55 56 57 58	87 92 16 80 32 40	241 327 166 212 109 74 14	241 327 166 189 109 74 14	41 108 16 20 49 39 6	200 219 150 169 60 35 8	23	1	22		***	10 4 7 3 3		4.7  3.7 	25 17 21 6 11	66 76 68 89 95	2.9 3.5 1.9 4.5 3.4	1	7 12 18
972 80 82 83 84 85 86	3040 29 33 119 187 85 101 170 83 27	3678 20 31 91 162 64 48 95 53	3479 2 19 89 157 53 37 60 42	3391 2 19 89 157 53 37 60 42	88	191 14 12 2 5 11 11 34 11	187 14 12 2 5 11 11 34 11 7	44	000	1	217 2 6 28 30 19 5 16 17	13000 7000 11500 11500 10500 14000 10500	5.4 4.3 5.4 5.6 6.4 4.9	612 4 3 7 20 7 19 23 10 4	81 *** 89 78 57 81 77 77	4.0  4.7 4.5 4.6 4.4 5.1 4.3	72	159 1 2 3 8 5 5 11 2
99 103 104 110 111 112 113 114	1523 45 78 67 59 113 62 40	1 414 24 14 34 43 45 27 25 128	414 5 7 34 43 44 27 13	414 5 7 34 43 44 27 11 76	2 34	19 7  1	15 7  1 11 17	4		1	3 3 1 11 9 15 14 3	14000 16000 16000 12000	5.4 5.8 5.5 5.5	408 11 12 8 9 15 8	82 87 83 80 81 91 91 56	3.8 3.8 4.9 4.1 4.3 4.1 3.2	64 5	**************************************
116 117 128 125 126 130 132 133	13	90 16 5 2 169 171 170 137 107	90 14 4 169 171 164 137 107 83	90 14 4 169 163 164 137 107 83	8	6	21				3 2				•••	•••		
137 138 140 141 142 143 144 145	4 5	79 56 46 59 43 44 53 50 33	79 56 46 56 42 43 49 47 33 41	79 56 46 56 42 43 49 47 33 41		3 1 1 4 3	3 1 1 4 3		0 0 0 0 0 0 0 0 0 0 0 0 0 0 0 0 0 0 0	•••	1			1	•••			

#### Table 2.—CHARACTERISTICS OF HOUSING UNITS, BY BLOCKS: 1960—Con.

				All housin	ng units	by condit	ion and p	lumbing					Осси	pied hou	sing units		Z <del>ERZĄJ</del> 1112	
DIU-				Sound			Deteri				O٧	ner occupie	:d	Ren	ter occup	ied		1.01
Blocks within census tracts	Total popu- lation	Total	Total	With all plumb- ing facil-	Lack- ing some or all facil-	Total	With all plumb- ing facil-	Lack some facil	or all	Dilap- idated	Total	Average value (dollars)	Aver- age num- ber of	Total	Average con- tract rent (dollars)	Aver- age num- ber of	Occu- pied by non- white	or more per- sons per
				ities	ities		itics	flush toilet	toilet		<u> </u>		rooms		(dollars)	rooms		rootn
147 148 149 152 156 157	10 4 40 8	79 55 80 210 343 4 36	79 95 80 210 343  34 76	60 45 72 210 343  28 76	19	2	2	1 0 0 1 0 0 1 0 0 1 0 0 1 0 0 1 0 0 1 0 0			5 1 3 		6.2	5 	92	4.0		3
973 1 2 3 4 7 8 9	*2631 27 *107 70 37 68 167 78 51	727 9 22 17 9 21 42 21 14 34	685 9 21 17 9 21 42 21 14 34	681 9 21 17 9 21 42 21 14 14	4	41	40			1	602 8 20 17 8 21 39 19 14 25	23000 35000 28000 28000 32000 26000 21000 24000 27000 23000	6.04 7.26 6.63 5.55 6.04 5.5	118 2 1 3 2	89 ••• ••• ••• 82	4.3		30
11 12 13 14 15 16 17 18	171 52 100 180 147 82 113 161 60 57	45 13 25 44 39 24 27 48 22 14	45 13 25 44 39 24 27 46 21	45 13 25 44 39 24 27 46 20		· · · · · · · · · · · · · · · · · · ·	2				45 12 25 44 38 23 26 43 18	24000 22000 25000 26000 23000 23000 22000 19500 25000	6.0 5.9 6.2 5.8 5.7 6.3 5.7 6.3	1  1 1 5 3	101	3.2		1 
21 22 23 24 25 26 27 30 31	121 130 109 73 70 66 38 43 111	30 43 30 23 22 18 11 12 37	23 15 13 11 11 24	30 43 21 23 15 13 10 11 23 7	1	9 7 5 1 12 3	7 5 1 12 3	,		1	29 18 21 15 11 12 9 15	17500 15000	6.2 6.2 5.8 5.8 6.2 5.1 6.3 5.7	1 25 8 8 11 6 2 3 19	62 82 55 60	5.3 4.4 4.0 5.5		1 1 2 4 1
981 2 3 4 5 6 7	2118 29 18 88 29 65 65 95 76	18 17 30	7 5 17 6 18 17 30 24	557 7 5 17 6 18 17 30 24		62		9		6	414 77 44 17 18 13 7 24	28000 21000 29000 20000	6.3 7.9 7.4 5.4 6.7 6.6 5.8 6.4	185 1 1 1 4 20	76	3.4		31
10 · · · · 12 · · · · 12 · · · · 13 · · · · · 14 · · · · 15 · · · · · 17 · · · · · 18 · · · · 19 · · · · · 19 · · · ·	84 30 49 95 76	28 22 8 14 27 23	16 16 28 22 8 14 27	22 8 14 27 23		***	•••			1		24000 25000 21000 23000 17000 21000 19500	6.6 6.7 5.8 6.3 5.7 7.2	3 3 4	87	4-0		
20 21 22 23 24 25 26 27	72 34 110 144 105 107 160	27 13 35 35 36 55	26 13 13 14 29 29 23 5 16	26 13 31 29 22 16	1	10 12 20 16	1 9 11 13	1 1 7			23 24 16 12 14	15500 15500 13500 14000 12000 14500	6.2 6.9 5.9 6.2 5.8 4.8 5.1	14 14 19 22 35	64 7 7 7 55 9 56 6 65	5.0 4.3 5.0 4.1 5.4 6.4 7.4 7.4 7.4 7.4 7.4 7.4 7.4 7.4 7.4 7	2	] ;
987 2 3 5 6 7 8 9	**132 187 64 35 69 71 45	5: 10 3: 2: 11 10 2:	30 5 49 5 13 5 29 2 22 9 19 5 16 8 28	13 13 29 22 19	2	3	2	1			19 40 10 10 10 10 10	26000 22000 19500 3 20000 3 20000 3 20000	6.7 6.1 6.5 6.0 6.2 5.6 6.1 6.1	10	9 9 7 7 7 7 7 7 7 7 7 7 7 7 7 7 7 7 7 7	4.2	1 3	
11 12 13 14 15 16	262 97 230 23	5 5	6 66 6 26 9 59	5 5 5 5	5						5° 2!	17000 17000 18500 15500	6.1 5.8 5.5 5.1	10	9 8 6 8 1	7 3.7 9 5.2 4 4.5	2	1

#### Table 2.—CHARACTERISTICS OF HOUSING UNITS, BY BLOCKS: 1960—Con.

	T			All housi	ng units	by condit	ion and p	lumbing		<u></u>			Occi	ipied hou	sing units			
				Sound			Deteri	orating			Ov	ner occupi	ed	Ren	ter occup	ied		1.01
Blocks within census tracts	Total popu- lation	Total	Total	With all plumb- ing facil- ities	Lack- ing some or all facil- ities	Total	With all plumb- ing facil- ities	Lac some facil With flush toilet	or all	Dilap- idated	Total	Average value (dollars)	Average number of rooms	Total	Average con- tract rent (dollars)	Average number of rooms	Occu- pied by non- white	or more per- sons per room
18 19 20 21 23 24 25 26	134 175 91 69 49 15 155 3 33	43 49 28 18 14 45 21	43 49 27 16 14 43 8	43 49 27 16 14 43		1 2	2	0 0		1	32 46 16 18 13 17 17	22000 16000 19000 18000 28000 17000 	6.135 6.12 6.12 59 52	11 3 12 1 28 4	75 64 70	3.6 4.7 4.3 4.9	1	6 1  3
991 2 3 4 5 6 7 8	*7660 *1127 251 130 36 187 95 38 113 633	2480 384 101 42 11 55 29 11 31 223	2468 384 101 42 11 55 28 11 31 223	2464 383 101 42 11 55 28 11 31 223	1	10		2		2	901 24 8 39 10 42 22 11 26	25000 33000 29000 16500 28000 19500 22000 26000 22000	6.4 7.4 7.5 5.2 9.1 5.7 6.6 6.9	1501 358 93 1 1 12 6	170 201 72  92 93  89	4.0 4.2 2.7 3.6 4.3 4.8 4.0	30	116 13 20  4  2
10 · · · · 11 · · · · 13 · · · · · 14 · · · · · 15 · · · · · 16 · · · · · 17 · · · · · 18 · · · · 19 · · · · 20 · · · ·	558 6 *654 1054 36 49 91 81 86 43	190 224 366 11 14 28 24 27	190 224 366 11 14 28 24 27	190 224 366 11 14 28 24 27							17 10 11 27 19 23	20000 34000 28000 22000 23000 22000 29000	5.1 7.0 7.5 6.4 6.5 6.8	186 214 318 1 3 1 5 4	180 182 176 74	4.0 4.1 4.0 3.8	2 69	10
21 22 23 24 26 27 28 30	105 43 43 29 16 47 87 39 90 129	28 12 13 8 6 13 25 11 25 36	28 12 13 8 6 13 25 11 25 33	28 12 13 8 6 13 25 11 25 33							28 12 10 6 6 13 25 10 24 23	23000 25000 32000 33000 40000 34000 25000 24000 25000 18500	5.4 5.9 6.3 8.0 6.3 6.7 6.2 7.1 6.6 5.7	3 2	85	5.3		1
31 32 33 34 35 36 37 38 39	126 75 38 29 93 41 40 1 54 27	41 25 10 11 24 10 11 17	41 25 10 11 24 10 11	41 25 10 11 24 10 11	•••				0,00		26 21 10 11 24 10 11	22000 22000 26000 28000 30000 34000 31000 26000 25000	5.9 7.0 7.5 6.4 7.1 6.3 6.9	13 3	137	4.6	2	1
41 42 43 44 45 47 48 49	41 73 21 27 40 46 83 66 14 53	10 18 5 10 13 12 23 20 4	10 18 5 10 13 12 23 20	10 18 5 10 13 12 23 20					6 0 0 0 0 0 0 0 0 0 0 0 0 0 0 0 0 0 0 0	•••	10 18 5 10 12 12 23 20	30000 29000 32000 27000 23000 25000 25000 24000	6.3 6.7 7.0 5.7 5.8 7.0 6.3 5.7	1			2	1
51 52 53 54 56 57 58 59	54 46 50 39 50 69 **53 20 32 94	16 11 13 10 15 20 14 6 12 27	15 11 13 10 15 20 14 6 9	15 11 13 10 13 20 14 5 9	2	2		2		1	11 11 10 12 20 13 5 6 22	27000 29000 28000 28000 15500 30000 24000 	6.55 6.64 6.65 6.65 6.65 6.7 6.7	2 3 1 1 6 4	*** *** *** *** *** 47	3.8		1 1
62	107 121 41	35 36 15	35 36 12	35 36 12	•••	3	3	•••		•••	24 25 5	20000 21000 24000	6.3 6.8 6.0	7 8 10	58 101 63	4 • 1 4 • 6 4 • 1	***	1 1 2
992 1 2 3 4 12 14 15 18 19	*2632 147 77 55 **78 122 85 238 122 100 149	3348 38 19 19 20 156 51 147 37 39	3286 38 19 19 20 139 48 118 37 38	2245 38 19 19 20 114 28 106 37 38 39	1041  25 20 12	61 17 3 29	30  3 17	31  17 		1	263 26 12 14 14 4 9 23 18	21000 26000 26000 24000 28000 23000 20000 12500	5 6 7 2 5 5 5 5 5 5 5 5 5 5 5 5 5 5 5 5 5 5	489 11 7 5 5 32 17 52 14 24 23	91 149 104 93 128 81 92 91	4.048674.6 4.67294.2 4.67294.2 5.3	39	112  2  1 7 2 11 4 1

#### Table 2.—CHARACTERISTICS OF HOUSING UNITS, BY BLOCKS; 1960—Con.

				All housir	ng units	by condit	ion and p	lumbing	<del></del>				Оссі	ipied hou	sing units			
				Sound			Deteri	orating			Ow	ner occupi	ed	Ren	ter occup	ied	<u> </u>	
Blocks within census tracts	Total popu- lation	Total	Total	With all plumb- ing	Lack- ing some or all	Total	With all plumb- ing	Lac some facil With	or all	Dilap- idated	Total	Average value (dollars)	Aver- age num- ber	Total	Average con- tract rent	Aver- age num- ber	Occu- pied by non-	01 more per- sons
				facil- ities	facil- ities		facil- ities	flush toilet	flush toilet				of rooms		(dollars)	of rooms	white	room
20 21 23	117 88	50 27 4	48 23	48 23	• • •	2	3	2	***	1	5	• • •	4.2	20 16	110 88	5.3 4.3	16 2	5
26 27	10 28	8 38	8 38	8 36	2	•••	:::	***	:::	:::	3 4	:::	• • • •	•••	82	4.5		2
28 29 30	18 94 19	19 46 8	19 46 8	19 46	•••	• • •	:::	•••			8	9000	6.4	10	103	5.2	···i	
31	51 86	16 28	16 28	8 16 28	•••	•••		•			2 1 1	• • •	•••	15 26	89 72	4.1 3.8		**
36 37	3 26	63 84	63 84	63 61	23	• • •		• • • • • • • • • • • • • • • • • • • •	•••	•••		:::	4.8	1 2		:::		
38.,,	56 58	58 40	58 40	58 36	4	• • •	• • • • • • • • • • • • • • • • • • • •	:::	:::	***	8 5	17500	4.5 7.6	11	116	4.4	:::	•••
40 41 42	74   292   11	125 278 76	125 278 76	113 170 45	108	• • • •	• • • •	:::			10 16	18000 27000	5.5 4.9	16 75	81 79	3.9 3.8	''1	1
43	17 25	25 220	25 220	21 122	31 4 98	• • •			•••		•,•	•	4.3	11 8	91 46	2.0		**
45	27	219 57	219 57	52 57	167	***	•••	•••	•••	•••	4	•••	•••	3	•••	•••	•••	
48 49	6 2	258 236	258 236	40 100	218 136	• • •				• • •	··· i	•••	• • • •	1	}			11
50	• • •	28 38	28 38	28 20	18	***					:::	***	• • •			:::		**
52	17	159	159	94	65	• • • •		:::	:::	:::	2		• • • •	2		***	:::	••
54 55	56	22 141 73	16 141 73	16 109 72	32 1		6			***	4		•••	8	89	4.4		
57••• 58•••	149 4	48 17	48 17	48 17	•••	• • •	• • • •		:::	:::	9	:::	4.8	27	82	4.3	***	
59···	•••	80 37	80 37	80 12	25	:::	• • • • • • • • • • • • • • • • • • • •		:::	:::	:::		•••		:::	:::		::
63	13 37	86 12	86 12	47 12	39	:::	:::		:::	:::	5 8	17500 32000	5.0 7.6	4			:::	::
64 66	22 20 31	10 14 15	10 14 15	10 14 14	1								•	6 5 8	82 101 58	3.7 5.0 3.8		
68	•••	14	14	14	•••	• • • •	***	•••	***			:::	• • • •	•••				••
997	4265 43	1124 13	1119 13	1117 13	2	3	3		:::	2	914 7	21000	5•0 5•1	201	108 158	4•1 5•3	4	110
3 4 5	139 77	11 35 24	11 35 24	11 35	:::	:::	:::	:::	:::		9 29	25000	5.9 6.0	6	153	5.8		٠٠ ا
6	77 128	16	16 29	24 16 29	• • • •		• • • •				17 16 28	30000 30000	5.7 7.2 7.0		134	5.1	2	::
8 9	79 297	22 80	20 80	20 80		1	1			1	19 80	22000	5.9	2				1
11	544	152 12	152	152 11	•••	1	1	•••			1 8	15000	5.5	151	106	4.0	1	
12	595 733	164 212	164 211	164 211	•••	•••					163 210		4.1			***	1	1: 2:
15	27 86	7 22	22	7 22	•••	• • •				***	6 19	18500 21000	5.8	3			• • • •	••
16 17 18	81 116 188	22 36 51	21 36 51	21 35 50	1			:::	:::	•••	21 28	21000	5.4	6	89	3.5	:::	
19	28 50	11 13		11	1		***				47 10 13	18000 21000 24000	5.7 5.3 6.1	1		***		••
21	54 60	14 14	14 14	14 14	:::	• • •			:::		14	24000 20000	6.0					
23 24	165 171	32 37	32 37	32 37							11 31 34	19500	6.3	1 3				
25	164	39 38	39 38	39 38	:::						38 38	19500	5.7 5.7	1				
27 28	34 69	12	12	12	:::	:::	:::	:::	:::	:::	5 12	18000	5.6	•••	:::	***		
997-1	3887 1247	1086 337	1081 337	1080 337		5		•••			1068 336	11000 4500	4.7	4			2	7:
5 13	1223 14	340 4	340	339	1						328	8500	4.3	1			:::	3
24	786 264	242 72	241 72	241 72	• • • • • • • • • • • • • • • • • • • •	1		:::			239 71		4.8 5.1	2			1	1
26 27 28	29	7	5	5	:::	2		:::		:::	7	38000	8.1			:::	:::	
29.,,	33 36	8 9	8 9	8 9	•••	:::	:::	:::	:::	:::	8 9	39000 40000	7.3 8.1	:::	:::	:::	:::	::
30 31 32	38 51 41	11 15 10	10 14 10	10 14		1	1		• • •	:::	11 15	36000 34000	6.9	:::		:::	***	::
33	41 42	10	9	10 9 10	•••			***			10	40000	7.8 6.6 8.6					ļ
35		11		îi			:::	:::			10		7.4		:::			

### Table 2.—CHARACTERISTICS OF HOUSING UNITS, BY BLOCKS: 1960—Con.

			~ —	All housi	ng units	by condi	ion and p	lumbing				<del></del>	Occı	ipied hou	sing units	<del></del>		
Blocks				Sound			Deteri	orating			Ow	ner occupi	ed	Ren	ter occup	ied		1,01
within census tracts	Total popu- lation	Total	Total	With all plumb- ing facil- ities	Lack- ing some or all facil- ities	Total	With all plumb- ing facil- ities	Lack some facil With flush toilet	or all	Dilap- idated	Total	Average value (dollars)	Average number of rooms	Total	Average con- tract rent (dollars)	Average number of rooms	Occu- pied by non- white	or more per- sons per room
998 2 3 4 5 6 7 8	*7902 **119 153 581 95 8 14 97 81 368	4431 43 63 191 43 2 6 28 31 142	4294 30 63 189 28  6 28 31	3647 30 63 189 20  6 28 30 142	8	117	1	52	* * * * * * * * * * * * * * * * * * *	20 1	367 8 4 7 10 ••• 4 13 23	19500 13500 24000	5.8 5.4 6.5 5.5 5.5 5.5 5.5 5.5 5.5	2356 33 59 178 15  2 14 6	117 59 76 132 150  97 86 123	3.69 3.09 3.00 3.00 4.00 4.00 4.00 4.00 4.00 4.00	1	362 6 8 19 3  2 1
10 11 12 13 14 16 17 18 19	532 **127 20 99 138 29 82 76	2 178 8 17 36 44 10 29 23	178 8 24 44 10 28 23	170 8  23 44 10 28 23 48	1	17 12	6 4	11 8			7 2 1 17 31 7 19 15 20	26000 19500 16000 22000 19500	5.0 6.5 6.0 6.7 6.1 5.4	166 6 10 15 11 3 8 6	132 88 58 89 126  236 119	5.29 5.49 15.625 44.5	.,.	13 3 1 5
21 22 23 24 25 26 27 28 29	69 9 37 33 118 22 56 70 68 54	28 4 12 42 39 15 26 27 53	26 12 29 32 15 21 22 52 52	26 12 29 32 15 16 22 34 25	5 18	13 6 5 5 1	2 13 6  5 5			1	13 8 3 13 4 11 14 12	18000	6 · 1 · 1 · 9 · 4 · 4 · 9 · 5 · 4 · 9 · 5 · 4 · 9 · 5 · 5 · 9 · 5 · 5 · 6 · 6 · 6 · 6 · 6 · 6 · 6 · 6	11 12 26 5 10 9	71 100 121 74 104 67	3.6  2.9 4.3 4.0 2.8 4.0 2.8 3.3	•••	1
31 32 33 34 35 42 49 50	52 13 35 8 *** **147 26 20 39	41 68 61 11 56 59 155 115	41 68 61 11 22 59 155: 115	38 49 61 11 22 28 155 115	31	6 34	6 13	21			6352	32000	5.3 4.6 4.2 5.3	12 6 1 13 14 3	86 117 85 158	3.2 4.7 3.6 2.1		4 1 2 3 1
52 53 54 58 60 61 63 64	2086 41 22 1045 927	203 173 233 811 15 57 426 395 136 70	203 173 233 811 15 57 425 394 136 70	203 4 26 811 15 24 425 394 31 44	169 207  33  105 26	1	1	0 0 0 0 0 0 0 0 0 0 0 0 0 0 0 0 0 0 0			10 11 5 8 3	6000 16500 30000	3.2 6.4 5.6 3.3	14 750 4 3 373 353	80 116  124 121	3.0 3.1 3.1 3.1 3.0	•••	70 66
999	**751 **751	139 139	139	139 139	•••	• • •	•••	•••	•••		•••	:::	:::	137 137	101	5.6 5.6	12 12	
1008, 1 3 4 5 7 8 9 10	*6348 4 79 95 23 42 55 104 105	1919 1 18 24 6 11 11 28 31 20	1519 17 24 1  11 30 7	1486 17 23 1 11 30	33	254	249  5  12 1	5	•••	1146	971 16 18 6 11 11 19 25	25000 27000 27000 21000 11500 11000 23000 27000 25000	6.5 7.8 7.0 7.0 6.0 6.2 7.6 6.4 6.4	862 2 6	224	4.0 5.3 4.8 4.2 6.8	19	1
13 14 15 16 17 20 21 23	135 181 82 102 174 90 67 62 63	31 44 22 30 44 25 19 16 38	18 31 7 7 36 22 8 13 30	18 31 7 7 36 22 8 13 30		11 10 18 5 7 2 5	11 11 10 18 5  7 2 5	0 0		2 2 5 5 3 4 1 3 18	23 33 18 22 38 23 10 15 12 27	22000 27000 24000 24000 30000 25000 34000 26000	6.9 6.9 8.3 7.8 7.1 6.7 6.5 7.2 6.6	7 11 4 6 6 1 8 1 6 35	142 102	4.6 5.5 5.7 5.3 5.0 4.7 5.7	***	1
25 26 27 28 29 30 31 32 34	57 14 *111 92 107 145 92 147 75 80	16 4 39 27 36 44 28 50 20	16 35 27 35 40 26 50 20	16 35 27 35 40 26 50 20 23		4 2	4 2			1	12 15 25 25 32 20 7 16 21	24000 25000 25000 24000 31000 30000 32000 40000 30000	7.2 5.6 6.6 6.9 7.4 7.5 7.4 7.1	22 1 10 11 7 35 4	99 111 133 104 196	4.8 4.9 4.5 5.0		3
35 36	104 211	30 64	28 60	28 60	•••	2 4	2 4	:::	:::	:::	18 45	27000 23000	7.6 6.6	12 18		5.2 4.1		

#### Table 2.—CHARACTERISTICS OF HOUSING UNITS, BY BLOCKS: 1960—Con.

				All housin	g units l	oy conditi	on and pl	umbing					Осси	pied hous	sing units			
21.	ĺ			Sound			Deterio				Ow	ner occupie	:d	Ren	ter occup	ied		1.01
Blocks within census tracts	Total popu- lation	Total	Total	With all plumb- ing facil-	Lack- ing some or all facil-	Total	With all plumb- ing facil-	Lack some of facili	or all ties No	Dilap- idated	Total	Average value (dollars)	Average num- ber of	Total	Average con- tract rent	Aver- age num- ber of	Occu- pied by non- white	or more per- sons per
				ities	ities		ities	flush toilet	flush toilet				rooms		(dollars)	rooms		moot
37 38 40 42 43 44 45 46	536 136 **63 19 *149 55 382 265 23 *142	159 48 19 4 46 31 108 93 4	146 23 13 31 31 108 90	144 23 13 13 31 31 108 90	2	13 25 6 11	10 25 6 10	1		4	107 16 14 19 10 25 5	19000 19000 20000 21000 19500 23000	4.9 6.0 5.6 6.2 7.0 6.7 5.2	49 29 5 25 20 82 88	80 63 74 98 113 64	4.3 3.8 4.6 3.8 4.0 4.1 3.3	2 4	23 2 1 2 2 2 11 24
48 49 50 51 52 56 58 59	66 120 9 138 97 28 88 114 196	28 40 3 40 21 11 29 34 74 36	28 40 31 15 6 29 13 74 34	10 37 31 15 6 29 13 74 34	18	20	3 6 5 20 2			6	6 19 19 13 4 20 28 2	25000	5.8 6.5 5.9 6.2 6.6 7.4	22 20 21 8 7 8 6 69	95 118		*** *** *** ***  ***	7 2 111 5 3 111 111
61 62 63 64 65 68	8 69 62 **102 75 117 120	37 27 42	17 11 4 27 42		9	1 4	1 4	•••	•••	11 29	13 10 6 8 9	34000 27000	5.8 5.5 5.5 5.3 5.2 6.0	32	128 76 80 70	2.8 3.9 3.0	* * *	1 1 5 2
1010 2 3 5 6 7 8 9	*5686 253 280 87 197 97 444 34 63 **121	113 33 70 41 182	51 113 30 68 27 180 10	68 26 166 10	:::	254 15 3 2 13 2 1 1	\ ··:	6		188	19 19 11 16	24000 28000 25000 28000 18500	6.1 7.7 4.3 5.4 7.2 6.5 6.2	14 56 20 170 8	96 124 105 92 0 63 0 83	4-4 3-3 3-7 4-8 3-4 5-3 4-9	1	
11 12 13 14 15 16 17 18	217 21 167 *139 *399 85 **221 37	62 76 144 5 23 68	7 58 71 128 23 68 97 27	7 58 51 120 23 68 9	20	2 4 5 15	1 1 4 5	1 3		16	1 20	25000 25000 28000	6.2 4.2 5.6 6.2 7.8	56 109	65 65 65 65 65 65 65 65 65 65 65 65 65 6	3 3 3 3 3 5 5 5 5 5 5 5 5 5 5 5 5 5 5 5		12 5 14
22 23 24 25 26 30 32 34	53 52 74 334 59	H 9 B 4 B 1 B 1 B 1 C 1 C 1 C 2 F 2 F 2 F 2 F 3 F 3 F 3 F 3 F 3 F 3 F 3 F 3 F 3 F 3	9 4 4 1 4 1 1 1 5 4 2 2 5 9 5 9 5	9 1 41 14 1 14 1 15 2 2 22 5 95		2	2				1 1 5	33000 35000 38000 2 38000 2 18000	6 · 2 6 · 6 6 · 6 6 · 9 7 · 1 7	2	3 9 11 2 9	3 4. 9 4.	4 1	111
36 37 39 40 41 42 43 44	96 16! 146 241 61 13	5 5 7 8 8 14 2 7 3 3	7 51 4 36 7 7: 3 68 1 14 0 20 8 70	7 41 5 43 69 3 43 1 141 0 20 0 31	16 32 4 3 2 5 2 5 1 3 9 1 1 3 9 1 1 1 1 1 1 1 1 1 1 1 1 1		3	5 7	3	2	1 1	5 21000	5.5 5.5 5.5 5.5	1 3 5 5 2 8 6 1 2 2 2 8	2 10 0 8 6 7 1 13 1 11	7 3. 2 4. 7 3. 7 3. 7 3. 8 3. 0 2.	3 0 2 6 7 8 1!	2 6 8 9 11
48 49 50 51 52 62 63 64	2 10 10 **6	9 2 9 3 9 1 5 5	5 1 4 4 1 4 4	9 14 14 15 15 15 15 15 15 15 15 15 15 15 15 15	4	1 2	1 1 2 2 3 3 3 3 3 3 3 3 3 3 3 3 3 3 3 3	1 0 3	3		27 7 8	6 1 1600 2 1250 8 1500	5.00 6.00 6.00 6.00 6.00 6.00 6.00 6.00	0 6 7 2 6	3 2 7 6 9	7 4.8	1 36	3
67 68 69 70 71 72	:	5 7 31	6 9 5	1	2	1	3 6 1 5	3 3 6 5 6 			1 2	• •			1	7 5	0	

### Table 2.—CHARACTERISTICS OF HOUSING UNITS, BY BLOCKS: 1960—Con.

<del>1, 15 (                                 </del>	1	T	-	All hous	ing units	by condi	tion and p	olumbing					Осс	upied hou	sing units			
				Sound			Deter	iorating			O	wner occup			iter occup			
Blocks within census tracts	Total popu- lation	Total	Total	With all plumb- ing facil- ities	Lack- ing some or all facil- ities	Total	With all plumbing facilities	some	king or all lities No flush toilet	Dilap- idated	Total	Average value (dollars)	Average number of rooms	Total	Average con- tract rent (dollars)	Average number of rooms	Occu- pied by non- white	I.01 or more per- sons per room
1017 2 3 6 11 14 16	45 46 109 89 65 92	15 8 17 32 23 18 32	15 8 17 32 23 18 32	8 17 31 23 18 28	20					1	1114 8 15 31 21 17	20000 23000 19000 24000 27000 26000 22000	6.0 5.9 6.3 5.6 5.9 5.7 6.0 5.8	1137 6 2 1 2 1 32 2 14	109	4.2 4.2 3.5	10	162
32 · · · · 35 · · · · 35 · · · · 36 · · · · 37 · · · · 37 · · · · 42 · · · · 44 · · · · 44 · · · ·	145 89 131 149 133 61 51	34 25 31 35 34 14		13 34 25 31 35 34 14 13 14						•••	11 54 12 22 35 34 14 9 9	18000 19000 19000 20000 20000 19500 24000	5.5 5.0 6.1 6.4 6.0 6.1 5.7 6.3	12 8	121 111 111 145	5.3 4.6 5.0	1	25143121
45 46 47 50 51 53 54 56	50	36 21 32 12 26 14 55 40 17 28	36 21 32 12 26 14 55 40 17 28	36 21 32 12 26 14 55 40 17 28							35 19 31 6 21 11 51 39 17 27	18500 20000 19000 27000 19000 18000 16500 19500	6.4 6.2 6.3 5.5 6.1 6.6 6.1 6.4 6.2	1 1 6 5 3 4 1	159	5.8	1	1 4 4 2 1
57*** 58*** 59*** 60*** 61*** 62** 63*** 64*** 65***	178 158 176 91 86 65 18 33 15	40 37 49 22 22 17 5 7 3	40 37 49 22 22 17 5 7	40 37 49 22 22 17 5 6	1						39 36 45 22 22 17 5 6	19000 20000 25000 27000 24000 21000 22000 25000	6.2 6.0 6.2 6.0 6.1 6.2 6.5	1 3	•••		1	1
67 68 69 70 71 72 73 76 77	130 88 103 125 120 60 131 472 327 657	39 30 31 35 35 20 47 132 88 176	39 30 31 35 35 20 47 131 88 176	39 30 31 35 35 20 38 130 88 172	9 1	•••	•••		•••	1	37 28 29 33 24 13 29 2	19000 19000 20000 21000 25000 20000 20000	6.0 5.9 6.1 6.2 6.2 6.2	1 2 2 1 11 7 17 130 88 174	138 101 75 107 107	5.4 3.7 2.2 3.9 4.4	1	1 ••• 2 2 17 11 25
79 80 81	822 988 653	224 260 185	224 260 185	224 260 185		:::	• • • • • • • • • • • • • • • • • • • •		•••		29 22 31	20000	6•1 6•0 5•2	192 238 153	111 108 114	4•1 4•4 4•5	:::	22 28 10
1029 1 2 3 4 5 6 7 8	*1993 169 129 22 13 36 34 **141 163 27	574 48 35 6 4 11 10 33 53	543 48 35 6 ••• 11 10 15 53	541 48 35 6 11 10 14 53	2	20	20		000	11	274 23 5 7 9 23 23	20000 23000 13000 17000	5.8 6.0 6.0 5.9 5.6 6.2 6.1	285 47 12 1  4 1 9 23	101 106 104	4.3 4.4 4.6 4.6	1	33 5 1
10 11 12 16 17 18 19 20 22 23	62 92 105 10 4 354 148 42 28	23 27 34 3 1 104 39 11 8	16 25 32 104 39 11 8	16 25 32 104 39 11 8		5 2 2	5 2 2			2	11 17 21  22 2 9 2	10500 18000 12500 21000 21000	5.1 5.5 5.5 6.0 6.2	12 10 11 82 37 2 6	67 91 76 102 109	3.8 4.1 4.2 4.0 4.6		1 2
25 26 27 29 30	50 62 13 75 26 142	16 16 4 20 5 41	16 16 20 3 41	15 16 20 3 41	1	2	2	• • •			12 15 20 4 32	22000 23000 21000 20000	5.7 6.1 6.0	3 1 1 8		4.9	•••	1
1032 7 8 9	*9112 2657 79 25 102	2607 581 23 8 33	2564 581 22 7 33	2527 581 22 7 33	37	38 1 1	38	•••	• • • •	5	730 20 7 23	21000 12000 11500 18000	6.7 6.4 5.9 7.1	1838 581 3 1 8	78 60	4.0	410	397 208 2 1

#### Table 2.—CHARACTERISTICS OF HOUSING UNITS, BY BLOCKS: 1960—Con.

T				All housir	ng units	by condit	ion and p	lumbing					Оссі	pied hou	sing units		~	
1011				Sound			Deteri	orating			Ow	ner occupi	ed	Ren	ter occup	ied		1.01
Blocks within census tracts	Total popu- lation	Total	Total	With all plumb- ing facil- ities	Lack- ing some or all facil- ities	Total	With all plumb- ing facil- ities	Laci some facil With flush toilet	or all	Dilap- idated	Total	Average value (dollars)	Average number of rooms	Total	Average con- tract rent (dollars)	Aver- age num- ber of rooms	Occu- pied by non- white	or more per- sons per room
11 12 13 14 15 16 17 18 19	26 15 **130 44 104 86 **152	8 5 37 15 1 23 31 27 3	8 5 30 15 23 31 27	8 5 24 15 23 31 27	6	5	5		0 0	2	5 3 15 6 8	16500 15000 14000 21000 18000	6.4 6.9 5.3 6.8 6.8 7.4	2 20 8 10 25 19	96 90 94 71 67	2.6 3.1 4.9 3.4 4.6	1 30 12	9 2 111 3 5 3
21 22 24 25 26 27 28 29 30	94 99 **155 129 119 361 360 575 39	29 27 29 11 36 33 131 109 178	29 24 29 11 36 33 130 109 174	29 22 27 11 36 33 130 109 174	2 2	3  1  4 2	1 4				22 14 17 8 22 12 26 46 33	21000 16500 21000 19000 15500 15500 17000 18500 16000	5.7 6.8 6.5 7.9 6.8 6.2 6.7 6.0 6.5	6 13 10 3 14 19 104 62 142 3	78 88 88 79 74 72 82 101	4.3 4.0 4.3 4.0 3.8 3.9 4.1 3.6	22 22 1 1	1 3 1 1 5 10 7 30 3
32 33 34 35 36 37 38 39 40	47 67 **30 72 18 117 42 94 28 10	15 20 4 19 6 39 12 21 8 3	15 20 18 6 39 12 21	15 19 18 6 37 12 21 8	2	1	1		000 000 000 000 000 000 000		10 8  3 8 13 4	16000 12000  18500 19000 21000	6.9 6.1  5.4 8.4	5 12 19 3 31 4 8	68 76 61  62 149	4.4 4.6 4.0 3.5 6.5	2 9	7 7
42 43 44 45 47 48 49 50	52 26 69 37 23 41 333 235 129 412	11 8 20 11 6 17 110 77 42 154	11 8 20 11 6 17 110 77 36 144	11 8 20 11 6 17 110 77 36 135	•••	6	6		1 0 0 1 0 0 1 0 0 1 0 0 1 0 0 1 0 0 1 0 0 1 0 0		9 6 18 9 6 7 34 29 20 26	31000 30000 29000 40000 30000 24000 28000 20000 21000	6.7 6.8 7.9 8.9 8.2 6.6 6.9 7.7 6.3 5.3	2 2 2 76 48 20 125	102 88 77 198 73	4.5 4.5 3.6		1 3 11 5 13
52 53 54 55 57 58 59 60	106 73 23 98 337 478 188 61 92 26	35 22 17 34 134 177 60 21 21	30 21 17 34 134 177 60 21 21	30 21 4 34 134 177 60 21 21	13	5	5	•••			8 7 1 14 22 23 12 21 6	12500 18000 27000 25000 26000 28000 32000	6.0 6.1 6.4 6.6 6.0 6.4 6.9 6.8	26 11 12 33 119 150 37	75 79 51 61 86 93 95	4.4 4.7 1.4 3.3 3.4 4.9 3.7	2	5 1 6 6 22 1
63 64 65 66 67	25 97 50 110 30	26 16 26 7	6 26 16 26 7		2		•••	•••	*** *** ***	•••	6 26 10 25 6	32000 30000 23000 26000 34000	6.8 6.9 7.2 7.7 7.5	6	1	4.8		***
1033 2 3 4 5 7 8	4375 111 125 96 160 151 141 92 128 167	1238 39 37 23 47 44 43 24 40 48	36 37 23 45 44 43 23	1222 36 37 23 45 44 43 23 40		12 2 2 1	2			1	1010 28 33 19 36 32 28 19 33 40	20000 15000 17500 18500 15000 16000 17500 18000 18500	5.9 5.6 6.1 5.8 5.7 6.0 5.8 6.4 5.4	197 11 4 4 11 10 15 4 6	95 116 80	4.2 4.3  3.8 4.4 4.2 4.2 3.3	3	52 1 1 2 2 3 4 1 1 3
10 12 13 14 15 17 18 19	159 134 25 132 14 38 146 141 98	16 9 41 43 31 52	42 5 27 16 9 40 43 31 52	5 27 16 9 40 43 31 52	***	15	1		•••		42 33 5 27 2 8 32 40 25 33	17000 21000 22000 22000 20000 23000 16000 18000 20000	5.6	3 8 1 5 2 1 9 3 6	119  97			2 1  1 1 2 5
21 22 25 26 27 28 30 31		46 2 12 8 36 32 2	45 12 8 36 32	45 12 8 36 32	***					1	43 41 3 8 36 31 38 22	21000 25000 24000 20000	5.9	1 1 2 2 5	90	***	1	4 2 *** *** 1 *** 1

#### Table 2.—CHARACTERISTICS OF HOUSING UNITS, BY BLOCKS: 1960—Con.

	- I			All housin	g units	by condit	ion and p	lumbing					Occi	pied hou	sing units		<u></u>	
				Sound				orating			Ow	mer occupi	ed	Ren	ter occup	ed		1.01
Blocks within census tracts	Total popu- lation	Total	Total	With all plumbing facilities	Lack- ing some or all facil- ities	Total	With all plumb- ing facil- ities	Lack some facil With flush toilet	or all	Dilap- idated	Total	Average value (dollars)	Average number of rooms	Total	Average con- tract rent (dollars)	Average num- ber of rooms	Occupied by non- white	or more per- sons per room
33 34 35 36 37 38 40 41	106 27 155 142 142 128 144 186 80	32 7 45 36 34 35 50 27 2	32 7 45 36 34 35 50 27	32 7 45 36 34 35 50 27			**** *** *** *** *** ***	0 0	0 0		15 5 45 34 34 35 48 19	16500 22000 21000 22000 23000 21000 22000 23000	5.28 5.81 6.13 6.13 5.6	17 2  2  2 	111	3.6		3 1 1
1039 2 3 4 5 6 7 8 9	5612 344 68 69 98 125 40 40 27	1665 11 25 16 23 35 11 10 8 7	1583 11 25 16 25 35 11 10 8	1578 11 25 16 25 35 11 10 8 7	5	71	70	1	•••	11	1149 4 6 16 24 28 11 10 8 3	19000 17500 19500 22000 26000 24000 27000 28000	6.1 5.2 6.7 7.2 6.5 5.9 6.5 7.1	463 77 19 10 6	97 84 96 110	4.0 3.9 3.2 4.7		102
10 11 12 13 14 15 16 17 18	88 54 108 74 72 69 11 5 227	27 19 36 22 21 20 5 4 87	27 19 36 22 21 20 5 79 36	27 19 36 22 21 20 5  78	1	6 2	6			24	19 11 20 18 12 15 5 28 27	19500 19500 18500 18000 16000 16000 16000 16000	5.5 5.8 6.1 5.9 5.7 5.8 5.8 5.8	7 8 16 4 8 4 4 42	96 97 81 •••	3-1 2-4 3-6  4-4  4-4 4-2		1 2 3 4 1
21 22 23 25 26 27 28 29	126 231 139 179 137 28 91 70 19	37 63 34 49 41 9 27 22 6 31	36 52 30 49 39 9 27 22 6	36 52 30 49 39 9 27 22 6 31		2	2	•••	•••	3	26 51 29 38 32 9 27 22 5	15500 19000 20000 22000	6.7 5.8 6.0 6.3 6.0 6.8	10 11 5 11 9	77 78 101	3.8 4.7 3.0 3.6 4.4 	1 1	2 7 3 5 1
32 33 34 35 37 38 40	108 207 158 81 99 117 84 153 153	26 60 36 23 27 38 33 43 43	26 58 35 23 27 38 33 29 32	26 58 34 23 27 38 33 29 32	1	14	13	1		1	19 32 29 18 24 25 22 35 29	17000 17000 19000 19500 18500 18000 18500 20000	5.8 5.8 5.8 6.4 6.1 6.3	5	83 92 *** 88 86 80 97	4.6 5.0 4.7  4.2 4.0 4.1 5.2		3 3 4 1 1 1 4 4
42 43 44 45 46 48 49 50	151 220 112 120 204 163 106 196 121	49 80 34 57 57 47 33 49 30	49 80 32 45 42 42 33 49 30 42		2	2 15 4			000	1	35 4 27 22 50 34 27 44 29	18000 18500 16500 18500 19500 17000	6.2 4.9 6.2 5.9 5.8 6.4 5.9	17 7 11 11 5	115 91 95 81 168 73 87	4.2 4.1 3.7 3.9 4.6 5.2	***	3
52••• 53•••	122 241	27 64	27 64	27 64	:::	:::	:::	:::	:::	:::	26 35					4.3	:::	
1047 24 34 44 55 64 77 88	4726 184 108 55 93 39 95 133 122	1496 50 36 14 31 12 28 39 36 32	1485 50 36 13 31 12 26 39 34 32	36 13 31 12 26 39 34	•••	11	2		0 0 0 0 0 0 0 0 0 0 0 0 0 0 0 0 0 0 0 0	000	34 23 11 26 7 21 29 28	22000 22000 22000 17000 19500 19500 19500	5.9 5.7 5.5 5.2 5.7 5.5 6.1 5.9	10	92 90 90 90 90 90 90 90 90 90 90 90 90 90	4.3 4.2 4.6 3.8 5.3 4.9	1	5 1 2 1 1
10 11 12 13 14 15 16 24 30 31 10 - 10 10 10 10 10 10 10 10 10 10	127 139 6 81 186 146 71 87 152	36 36 30 30 59 42 22 28 49	36 36 29 59 42 20 27 49	29 59 42 20 27 49		1	2	• • •	• • •		45 46 40 21 24	21000 3 18000 17500 1 18000 1 18500 3 3500	5 · 8 · 6 · 2 · 6 · 6	2	5 113 5 113 9 88 2	3 3.5	2	3 2 2 3 1
36 37	61 12	24	24	24	:::	:::								1	7 10	3.4	.)	. 2

# Table 2.—CHARACTERISTICS OF HOUSING UNITS, BY BLOCKS: 1960—Con.

<del></del>			ı		ng units	by condi	tion and p	olumbing					Осс	upied hou	sing units	·	<del></del>	
Blocks	Total			Sound	-		Deter	orating			Ov	vner occupi	ed	Ret	iter occup	ied	]	\
within census tracts	popu- lation	Total	Total	With all plumb- ing facil- ities	Lack- ing some or all facil- ities	Total	With all plumb- ing facil- ities	some	king or all lities No flush toilet	Dilap- idated	Total	Average value (dollars)	Average number of rooms	Total	Average con- tract rent (dollars)	Average number of	Occu- pied by non- white	1.01 or more per- sons per
38 40 41 42 43 44 45 47 48	19 39 49 24 11 49 19 36	7 12 15 7 3 2 5 13 6 12	7 12 15 7 ••• 5 13 6	7 12 15 7  5 13 6	•••	1 0 0 1 0 0 1 0 0 1 0 0 1 0 0 1 0 0 1 0 0 1 0 0		0 0			7 12 13 7 2 13 6	26000 29000 28000 36000 30000 32000 23000	6.4 5.8 6.4 7.1  7.1 6.7	3				1
50 51 52 53 54	134 122 116 101 625 1196	1 66 36 36 30 200 386	66 36 36 30 198 386	66 36 36 30 198 386		2	2				25 24 20 198 382	19500 21000 20000 3500 3500	5.8 5.5 5.6 3.6	62 11 12 10 1	95 123 86 112	3.2 4.1 4.0 3.49	.1	4 2 3 26 41
1059 2 3 4 5 7 8	*4325 98 177 106 136 173 98 124 58	1176 25 45 28 34 44 27 38 16	1164 25 45 28 32 43 27 38 16 33	1163 25 45 28 32 43 27 38 16 33	1	12	12	0 0	0 0		1052 25 44 27 34 43 18 24 15	23000 23000 23000 25000 21000 23000 20000 22000 27000 22000	6.0 6.2 5.5 5.5 5.9 6.2 6.1 5.3 6.7	122 1 1 1 9 14 1	96  101 114	4.1   4.9 4.1	2	49 1 3 1 1 3
10 11 12 13 15 16 17 18	143 131 139 119 133 154 112 132 188 140	40 37 40 34 36 42 29 36 50 36	40 37 40 34 36 42 26 35 50	40 37 40 34 36 42 26 35 50 36		3	3		0 0 0 0 0 0 0 0 0 0 0 0 0 0 0 0 0 0 0		36 37 37 32 34 41 29 34 25	26000 26000 19500 21000 23000 25000 25000 23000 23000 22000	5.5 5.5 6.4 5.8 5.6 5.6 6.1 5.9 5.3	4 3 2 2 1 25 15	108	4.0 4.5	1	1 1 1 2 1 11 3
20 21 22 23 24 25 26 27 28	122 54 127 203 102 17 138 136 89	33 17 34 52 22 5 39 34 26 41	33 17 33 52 22 5 39 34 25	33 17 33 52 22 5 39 34 25		1	1	•••			33 17 34 50 22 5 37 34 26 40	22000 25000 21000 19000 22000 22000 21000 22000 28000 23000	5.8 5.7 6.1 5.9 6.0 5.6 7.0 6.3 6.1 6.0	2		**** **** **** **** ****	010 010 100 100 100 100 100 100	2 2 3 4
30 31 32 33 34 35 36 37 38	110 *164 49 72 31 36 44 47 40 81	36 44 15 19 11 10 14 12 11 31	36 44 15 17 10 10 14 12 11	36 43 15 17 10 10 14 12 11	1	2 1	2				28 37 15 17 11 10 14 12 10	18500 20000 23000 27000 22000 30000 25000 21000 24000 21000	5.6 6.2 5.6 6.6 5.6 6.4 7.1 7.0	7 7  2  1 19	99 68	4 • 1 4 • 7 • • • • • • • • • • • • • • • • • •		1
1072 14 17 20 21 22 23 24 25	*2878 14 203 10 77 76 66 68 79 67	1016 5 75 6 52 24 25 18 23	695 3 63 4 26 10 16 8 10	651 2 60 3 21 10 16 8 10	44 1 3 1 5	249  8 2 26 13 7 7 11 13	228 8 2 14 13 7 7 11	21		72 2 4 1 2 3 2 4	712 3 53 3 18 16 20 13 21	9000 8000 10500 10500 10000 9000 8000	5.7 5.5 5.6 5.5 6.5 6.5 5.4	149 1 12 13 4 3 4 2	65 54 55	4.4 4.3  3.2		83 2 8  2 3 2 3
26 27 28 29 30 32 33 34 35	55 **37 91 7 25 11 27 64 57 106	18 9 29 4 8 3 7 18 15 28	18 2 2 2	18 2 2		4 23 7 3 10 11 19	4 23 7 3 10 11			3 4 1 3 8 2	12 9 24 6 7 18 12	9000 8000 9500 9000 7000 6500 9500	5.1 6.9 6.2  6.0 4.8 6.3	1	71	4.5		1 1 2 4 4 2 4
37 38 39 40 41 42 43	23 17 35 96 67 75 10	6 3 45 26 17 22 5	42 2 3 22 4 15	32 2 3 22 22 2	10	2 17 14	2 1 17 14	1	•••	1 7	5 10 22 16 18 4	9000 7500 8000 9500 10500	5.8 5.9 6.0 6.4 6.1	1 3 4 1 4				1 2

### $Table\ 2.-CHARACTERISTICS\ OF\ HOUSING\ UNITS,\ BY\ BLOCKS;\ 1960--Con.$

				All housi	ng units	by condi	tion and p	lumbing		<del></del>		<del></del>	Осс	upied hou	sing units		······································	
				Sound			Deteri	orating			Ov	vner occupi	ed	Ren	iter occup	ied		1.01
Blocks within census tracts	Total popu- lation	Total	Total	With all plumb- ing facil- ities	Lack- ing some or all facil- ities	Total	With all plumb- ing facil- ities	Lac some facil With flush toilet		Dilap- idated	Total	Average value (dollars)	Aver- age num- ber of rooms	Total	Average con- tract rent (dollars)	Average number of rooms	Oceu- pied by non- white	or more per- sons per room
45 50 51 52 53 54 55 56	54 22 25 70 65 109 87 151 130 186	30 7 9 24 16 30 27 49 49 58	28 7 9 24 16 30 26 40 35 49	27 7 9 24 16 30 25 39 34	1 1 1	1	9 12 7	1		1 2 2	9 6 6 22 13 26 23 41 45	10000 9500 10000 10500 9000 8500 10000 9500 8000	4.9 6.0 4.3 5.6 5.7 5.7 5.7 5.9 5.8	10 13 2 3 4 2 7	67  59 62	3.5   5.4		1 1 2 4 4 2 1 5
59.+. 60 61 62 63 64	298 33 53 81 24 16	113 9 18 24 15 13	109 9 18 24 8 7	100 9 18 24 6 6	2	7 4	3  3 1	4 3	•••	2	76 5 15 20 2 4	9500 7500 10000 9500	5.5 5.0 6.1 5.5	13 4 3 2 4 1	71	4.7	• • •	11 1 3 2
1081 5 6 8 9	288 104 72 46 10 56	90 32 27 13 1 17	88 31 26 13	87 30 26 13	1	2 1 1	1	• • •	•••	• • • •	77 28 19 13	21000 21000 21000 22000 18500	6.1 6.2 5.6 5.9	6 2 3	74	4.7	1	2 1
1081-1 2 4 5 6 7 8 9	1187 110 99 113 124 205 177 121 155 83	299 26 26 29 29 50 43 33 41 22	299 26 26 29 29 50 43 33 41 22	299 26 26 29 29 50 43 33 41 22						•••	299 26 26 29 29 50 43 33 41 22	31000 31000 30000 29000 31000 32000 31000 29000 32000	6.3 6.5 6.2 6.2 6.7 6.7 6.5 6.6 6.7				•••	2
1083 2 3 4 5 6 7 8	1906 37 46 65 73 42 101 80 26 65	576 10 10 19 22 13 28 24 9	575 10 10 19 22 13 28 24 9	572 10 10 19 22 13 28 24 9	3	1	1	•••			422 9 8 19 22 13 28 22 9	19000 20000 23000 20000 22000 22000 20000 18500 20000	5.9 6.1 6.4 5.9 5.9 5.8 6.1 6.0	144	80	3.9		34 2 1
11 12 13 14 15 16 17 18 19	149 115 85 80 83 79 221 181 153 225	46 32 26 26 26 22 67 56 39 78	46 32 26 26 26 22 67 56 39 77	46 32 26 26 26 21 65 56 39	1 2						42 32 25 26 26 22 30 26 38 25	17500 19000 18500 19500 20000 18500 17500 13000 17500 16500	6.4 6.1 5.5 5.7 6.2 5.9 5.1 5.9	3 1 1 34 29 1	68 85	4.1 4.2 3.5		1 1 1  1 6 7
1091 3 4 5 6 7 8 9	*2154 **55 13 60 59 51 55 55 62 34	613 11 4 17 18 14 16 20 19	595 11 17 18 14 16 19	594 11  17 18 14 15 19	1	17	17			1	515 11 ••• 17 15 14 14 13 13	26000 35000 28000 27000 27000 30000 27000 31000 25000	6.7 6.5 7.1 7.1 6.9 7.6 7.2 6.5	91  3  1 7	96  84 79	3.7	2	10
11 12 13 14 15 16 17 18 19	73 59 54 83 56 98 86 **27 21	18 20 13 19 15 30 25 6 7	16 18 12 19 14 29 17 6 7	16 18 12 19 14 29 17 6 7		2 2 1 1 1 8 8	2 2 1 1 1 1 8				16 15 12 19 14 22 17 5 6	25000 24000 29000 25000 22000 27000 22000 25000 27000	6.4 6.8 7.1 6.7 6.6 5.7 6.5 8.0 7.5	2 5 1 8 8 1 1	94	3.6 3.8		1 2
21 22 23 24 25 26 27 28 29	69 74 85 67 50 88 139 112 89 61	17 24 28 23 17 33 53 34 26	17 24 28 23 17 33 53 34 26	17 24 28 23 17 33 53 34 26				000			14 22 27 21 12 30 23 33 25	25000 21000 20000 24000 25000 19000 29000 28000 29000	6.4 5.9 5.7 6.4 5.3 5.8 7.8 6.9 7.1	3 2 1 1 5 3 27 1	91	4.0		1

## Table 2.—CHARACTERISTICS OF HOUSING UNITS, BY BLOCKS: 1960—Con.

					All housi	ng units	by condi	tion and p	olumbing		·			Occ	upied hou	sing units			
	Pt.st.				Sound			Deter	orating		J	0,	vner occupi			ter occup		T	Ţ
	Blocks within census tracts	Total popu- lation	Total	Total	With all plumb- ing facil-	Lack- ing some or all facil-	Total	With all plumb- ing facil-	some facil With	king or all lities	Dilap- idated	Total	Average value (dollars)	Average num- ber of	Total	Average con- tract rent	Aver- age num- ber	Occu- pied by non- white	1,01 or more per- sons
					ities	ities		ities	flush toilet	flush toilet				rooms		(dollars)	of rooms	winte	per room
	31 32 33 34	64 53 **137 16	19 13 10 4	19 13 10	19 13 10	***	•••		•••	•••	•••	19 12 9	30000 36000 28000	7•4 7•3 7•1	1	•••	•••	 i	1
	1097 4 5 7 8 9 10 11	*1975 95 28 108 113 131 23 61 52	597 26 11 34 41 40 10 7 17	586 26 11 34 41 40 10 7 17	586 26 11 34 41 40 10 7 17	***	10	10	* * * * * * * * * * * * * * * * * * *	000	1	439 22 7 28 27 30 10 5 17	21000 22000 21000 20000 15500 21000 20000 19000	6.0 5.6 5.8 5.8 6.5 6.6 6.8 6.5	152 3 3 6 13 10	93 69 80 77	4.0 2.7 3.3 3.2	1	25
٠	13 14 15 16 17 19 20 22	19 38 37 29 48 67 33 14 91	7 11 14 9 12 22 11 5 32 8	7 11 13 9 12 22 11 5 29 7	7 11 13 9 12 22 11 5 29 7		1	1			•••	6 10 13 12 12 10 2 13	25000 21000 18000 25000 25000 25000 34000	7.2 6.7 7.2 6.1 6.8 6.5 6.7	1 1 2 1 3 18	76	4.3 4.0	111 111 111 111 111 111 111 111	111 111 111 111 1111 1111 1111 1111
	24 25 26 27 29 30 31 32	*71 *70 53 60 31 *66 63 *82 82 75	18 16 19 11 17 21 20 25 24	17 18 16 18 11 17 21 20 25	17 18 16 18 11 17 21 20 25 23		1	1				15 15 13 10 15 15 15	23000 23000 24000 24000 20000 23000 18500	6.7 6.7 6.3 6.7 6.3 5.5 4.6 5.0	3 3 6 1 2 6 19 11 18	90 98 116 92	4.3 3.8 4.9 3.3	1	1 1 1 *** 1 3 3
	34 35	126 155	35 39	35 36	35 36	:::	3	3	:::		:::	28 35	17000 17500	6.4 6.5	7 4	89	3.0	:::	3 2
	1099 3 4 5 7 8 9	*4094 27 149 203 *246 212 251 340 227	1138 7 38 55 57 55 71 99 79	999 7 38 55 57 55 33 13 72	995 7 38 55 57 55 33 13 72	4	99  30 54 7 8	99  30 54 7 8	•••		40 8 32	863 7 36 53 51 55 58 50 21	14000 20000 16000 12500 13500 13000 11000 12000 17000 14000	6.1 5.1 6.3 6.2 6.4 5.5 6.4 5.5	262 2 2 6  11 48 57	79  79  96 50 70	3.7 4.7 3.5 3.5 3.0	3	100 1 1 3 6 1 4 13 14 2
	11 12 13 14 15 17 18 19	157 188 182 205 146 176 118 148 89	43 52 52 53 42 50 35 39 23	43 52 53 42 50 35 39 23	43 52 52 53 42 50 35 39 23			•••				29 46 45 52 40 46 34 36 22 16	11500 12000 11500 12000 11500 11500 15000 12500 17500	6.1 6.5 6.3 6.4 6.3 6.3 6.1 5.8 6.5	12 5 6  1 4 1 3 1	107 77 77 	4.9 5.0 5.2	1	2 1 4 7 2 2 1 2 1 3
	21 22 23 24 25	118 **21 150 141 209 168	30 42 41 59 60	30 42 41 59 60	30 42 39 58 59	2 1 1		•••	•••	• • •	•••	17 27 38 49	21000 17000 18500 19000 16500	5.7 5.5 6.0 5.6 5.4	13 15 3 8 49	110 137 99 68	4.7 5.1 4.5 2.9		5 1 4 3 17
	2 3 4 5 6 7 8 9	*2455 **96 137 49 74 68 97 68 60 89	680 25 32 13 17 19 25 15 16 26	641 25 27 11 17 10 21 12 16 26	639 25 27 11 17 10 21 12 16 26	2	39 5 2	34 5 2	5			554 24 30 11 15 6 17 10 16	22000 24000 17500 15500 15000 14000 18000 17500 20000	6.9 7.6 7.6 7.9 5.0 7.8 9 7.8 9	109 1 1 1 12 8 5	91  50 71	4.7 5.2 5.1 6.0	27  2 15 6 4	27
	11 12 13 14 16 17 18 20	66 80 54 37 35 74 37 47 87	21 22 14 10 12 24 8 19 25	21 22 13 8 12 24 8 19 25	21 22 13 8 12 22 8 19 25 13	2	1 2	1 2				19 21 9 8 11 20 8 14 18	25000 25000 25000 27000 23000 21000 26000 25000 19000	6.4 6.5 8.3 6.5 7.4 7.3 6.1 7.1 6.2	2 1 5 2 1 2 4 7 4	86	6.6		1 1 1 1 1 1 1 1 1 1 1 1 1 1 1 1 1 1 1 1

## Table 2.—CHARACTERISTICS OF HOUSING UNITS, BY BLOCKS: 1960—Con.

				All housi	ng units	by condi	ion and p	lumbing	-				Осс	upied hou	sing units	·	<del></del>	
Blocks				Sound	7		Deteri	orating			Ov	vner occupi		r	iter occup			
within census tracts	Total popu- lation	Total	Total	With all plumb- ing facil- ities	Lack- ing some or all facil- ities	Total	With all plumb- ing facil- ities	some	king or all ities No flush toilet	Dilap- idated	Total	Average value (dollars)	Average number of rooms	Total	Average con- tract rent (dollars)	Average number of rooms	Occu- pied by non- white	1.01 or more per- sons per room
22 23 25 26 27 28 29 30	73 **111 60 109 37 42 50 96 43	19 25 15 34 11 12 28 13	18 21 15 33 9 12 12 28 13	18 21 15 33 9 12 12 28 13		14	1 4 1 2			•••	17 20 12 11 9 10 12 24 12	16500 15500 22000 25000 23000 23000 24000 31000 19500	7.0 6.4 7.7 6.0 7.8 7.5 7.5	2 5 3 22 2 1	81	5.8		3
40 41 42 43 44 45	39 45 46 131 85 59 79	14 13 15 41 23 16 21	14 10 15 41 23 16 21	14 10 15 41 23 16 21	•••	3		•••	•••	•••	11 11 11 37 23 16 21	23000 17000 17000 29000 28000 27000 23000	6.6 6.6 6.8 5.9 6.6	2 1 3 1	•••	•••		1
1123 2 3 4 6 7 8	*2016 *129 99 72 39 151 46 95 174 92	652 29 27 19 17 70 13 32 46	569 21 24 19 16 70 12 30 40 23	569 21 24 19 16 70 12 30 40 23		73 5 3 1 1 2 6 2	5445	19		10	233 11 15 15 7 1 10 14 16 15	19000 12000 14500 21000  19000 14500 16000 18000	6.3 5.4 5.8 5.7 7.3 7.3 5.6 5.3 6.5	406 18 12 3 65 3 18 30	82 73 76 95 102 86 75 88	3.8 4.4 4.3 3.5 4.2 4.3 4.6	61 21 11 11 4 25	55 6 3 .2  5 1
10 · · · · 12 · · · · · 12 · · · · · · · ·	51 103 92 5 129 108 124 77 79 **64	16 26 27 2 55 33 52 23 37	16 26 4 55 32 28 14 37	16 26 4 55 32 28 14 37		17 1 24 9	10 10 1 20 2	7		6	10 18 11 10 14 6 3	23000 17500 16500 22000	7.6 7.1 6.2  7.0 6.7 5.8	58 16 44 19 46 20 24 2	84 106 57 93 112 64 69	3.8 3.8 3.4 4.7 3.4 4.9 3.4		1
20 21 22 23 24	44 60 39 112 32	12 18 17 41	12 18 17 41 8	12 18 17 41 8	•••	2	2	•••	•••	•••	12 12 4 10 1	19500 17000 28000	7.8 6.3 5.1	5 13 30 9	61 84 69	3.6 3.5 3.7 4.4	•••	2
129 2 3 4 5 6 7 8	1914 61 92 74 69 67 86 70 87	586 17 19 21 20 21 26 22 23	554 16 19 21 20 18 24 21 23	553 16 19 21 20 18 24 21 23 24	1	32 1	32 1	•••			390 14 16 14 17 18 21 20 21 21	22000 22000 19500 21000 21000 24000 25000 22000 21000 22000	6.5 6.8 5.9 6.2 5.9 5.6 5.8 6.2 5.9	184 3 7 3 3 4 2 2	92	5.4	2	18 1 1 1 1 1
10 12 13 14 15 16 17 18	82 67 85 66 143 64 48 78 51	22 17 27 20 46 22 16 20 16 18	22 10 27 20 45 21 16 17 13	22 10 27 20 45 21 16 17 13	•••	7	7 1 1 1 3 3 2				20 13 18 16 10 16 12 18 15	22000 23000 22000 21000 24000 24000 24000 23000 22000 24000	7.0 6.7 7.0 7.2 7.3 7.7 7.5 7.0 6.8	36 4 36 5 3	109 130 95	5.5 3.5 4.0	1	1
20 21 22 23 24 26 27 28	67 46 88 17 30 28 71 52 96	19 16 26 9 11 10 28 18 32	16 14 26 7 11 9 28 18 32	16 14 26 7 11 8 28 18 32	1	3 2 2 1	3 2 2 1				18 9 8 10 4 11	21000 20000  28000 24000 21000	6.6 5.9  7.0 6.6  6.0 4.9	1 7 26 9 2 ••• 23 7	86 125 48  88 90 135	3.3 4.6 3.3  3.7 4.1 4.7	1	1 1 1 1 1 1
133 2 3 4 5 6 7 10 11	1981 283 220 101 129 121 140 163 138 88	616 95 70 26 47 32 40 45 32	615 95 70 26 47 32 40 45 32	614 95 70 25 47 32 40 45 32	1	1	1				325 1 9 21 23 16 8 37 30 27	21000 21000 21000 20000 17500 19000 18500 21000	6.0 5.7 6.1 5.3 6.4 6.3 6.1 6.6	253 92 59 5 14 16 28 8	107 102 106 139 94 128 110	3.6 3.1 5.2 4.9 3.5 5.5	1	74 25 15 2 5 2 13 2
13	83 88	27 25	27 25	27 25		:::					23	21000	5.9	4				2 1 1

#### Table 2.—CHARACTERISTICS OF HOUSING UNITS, BY BLOCKS: 1960—Con.

	<u> </u>			All housin	ıg units	by condit	ion and p	lumbing					Осси	pied hou	sing units			
ъ.				Sound			Deteri	orating			Ow	ner occupie	:d	Ren	ter occup	ied		1.01
Blocks within census tracts	Total popu- lation	Total	Total	With all plumb- ing	Lack- ing some or all	Total	With all plumb- ing	Lac some facil	or all ities	Dilap- idated	Total	Average value	Aver- age num- ber	Total	Average con- tract	Aver- age num- ber	Occu- pied by non-	or more per- sons
				facil- ities	facil- ities		facil- ities	With flush toilet	No flush toilet			(dollars)	of rooms		rent (dollars)	of rooms	white	per room
15 16 17 18 20 21	85 80 65 54 111 20 12	23 27 21 13 36 24 3	23 26 21 13 36 24	23 26 21 13 36 24	***	1	1				22 19 19 12 29 6	22000 24000 23000 23000 22000 25000	5.9 5.2 5.9 6.5 5.6 5.8	1 8 1 7 1	87 131	3.5	1	1
1139 2 3 4 5 6 7 8 9	3920 35 119 81 48 144 119 160 179 59	1282 9 36 22 19 42 32 46 63	1281 9 36 22 19 42 32 46 63 18	1279 9 36 22 19 42 32 46 63 18	2	i ••• ••• ••• •••					519 8 30 20 16 36 26 43 25	20000 21000 19000 19500 25000 21000 26000 21000 22000 16500	5.9 6.4 6.2 6.9 6.6 6.7 6.0	718 6 2 2 5 6 3 36 5	97	3.4 4.2 5.0 4.5 3.6 4.4	1	135
11 12 13 14 15 16 17 18	3 99 100 154 135 316 139 160 119	1 35 39 57 44 143 35 52 39	35 39 57 44 143 35 52 39	35 39 56 44 143 35 52 39	1						12 8 19 16 5 26 10 14	20000 20000 23000 20000 20000 22000	4.65 5.8 7.0 5.1 4.0 5.1 5.4 5.4	21 31 37 28 132 8 42 25	115 104	355239 35239 353245 3538	*** *** *** *** *** *** ***	1 7 3 14 2 10 6
21 22 23 24 27 28 29 30 31	119 5 137 112 87 95 241 125 475 223	36 16 41 40 26 34 84 316 59	36 41 40 26 34 83 31 146	36 41 40 26 34 83 31 145 59		1	1				1 21 4 9 1 30 54	18500 19000 16000	5.6 6.0 6.1 5.4 5.3	34 18 35 21 24 78 88 13	113 104 108 109	3.8 3.9 3.2 3.4 3.5 3.6 5.0	3	10 7 7 5 1 17 1 24 2
1141 3 4 5 6 7 8 9 10	*2885 59 82 15 38 62 90 108 123	827 17 25 6 12 20 26 34 42 48	816 17 25 6 12 20 26 34 42 48	805 17 25 6 12 20 26 34 42 48	11	9	9			2	747 12 25 5 9 18 23 33 38 45	22000 22000 26000 24000 22000 22000 19500 21000 23000	6.7 5.4 7.1 6.0 6.3 7.1 6.6 6.5 6.7	68 4 1 2 2 2 1 3 3		4.2	1	29  1  1  1
12 13 15 16 17 18 20 21	**34 131 132 90 112 121 176 135 76	32 37 28 27 34 50 40 25	32 37 28 27 34 50 40 25	28 37 28 25 34 50 40 25	2	1	1	•••			28 32 25 26 28 48 36 21	24000 24000 25000 25000 25000 20000 18500 24000 26000	5.8 6.2 6.4 7.1 7.0 6.6 6.9 7.9	3 5 3 1 5 2 4 3	116	5.2	2	3 3 1 2 1 2
23 24 25 26 27 28 30 31	78 103 71 83 72 170 140 117 123	20 30 22 22 22 43 40 36 36	22 43 40 36 32	20 30 22 20 22 42 38 36 32	1 2	***	35				19 27 21 21 17 39 36 31 33 37	23000 22000 20000 23000 21000 20000 20000 20000 20000	7.0 6.5 6.3 6.4 6.8 6.4 6.5 7.2 6.9	1 3 1 1 5 4 3 3	108	***		1 1 1 5 2 2
1147 2 3 4 6 7 8	2074 159 180 233 140 86 90 67 46	599 40 56 65 39 28 30 14 14	40 56 65 39 27 30 14	591 40 55 65 39 27 30 14 14	1	1	1				482 37 32 49 36 23 24 13	24000 19500 21000 16500 24000 24000 21000 33000 33000	7.3 6.9 6.8 6.4 7.3 7.0 6.9 8.7 8.6	112 3 24 15 3 5 6	88	3.3 6.4 3.8 3.7	:::	12 2 1 2 1
11 12 13 14 15 16	95 61 79 130 175 179 119	27 18 24 38 57 54 36	18 23 33 57 54	27 18 23 33 57 54 36	:::	1 5	5		•••	**************************************	26 14 22 34 35 35	25000	6.2 6.5 6.3 7.4 7.1 6.9 8.3	1 3 21 19	105	4.3		1 3.

## Table 2.—CHARACTERISTICS OF HOUSING UNITS, BY BLOCKS: 1960—Con.

				All housi	ng units	by condi	tion and p	lumbing					Оссі	upied hou	sing units			
				Sound			Deteri	orating			Ov	vner occupi		r	iter occup		l	
Blocks within census tracts	Total popu- lation	Total	Total	With all plumbing facilities	Lack- ing some or all facil- ities	Total	With all plumb- ing facil- ities	some	king or all ities No flush toilet	Dilap- idated	Total	Average value (dollars)	Average number of rooms	' Total	Average con- tract rent (dollars)	Average number of rooms	Occu- pied by non- white	1.01 or more per- sons per room
18	111 79	27 22	27 22	27 22	:::	•••	•••	•••		:::	27 21	33000 28000	9.3	1	***	***	•••	:::
1151 3 4 5 6 7 8 9	1355 107 110 164 114 66 58 38 50	374 37 28 46 34 18 16 15	370 37 28 43 33 18 16 15 26	370 37 28 43 33 18 16 15 16		3	3 1				318 18 26 39 26 18 16 15 16	24000 25000 19000 16500 23000 25000 24000 25000 26000 29000	7.2 6.9 6.5 6.0 7.5 7.7 8.3 7.8	54 18 2 7 8	95 93 96 77	4.8 3.7 6.0 5.5	1	13 2 4 3
11 12 13 14 15	115 109 90 76 151	26 26 25 20 41	26 26 25 20 41	26 26 25 20 41	***	***	•••	•••	* * * * * * * * * * * * * * * * * * *	•••	26 26 22 17 27	28000 30000 27000 22000 19000	8.5 8.3 7.9 7.0 6.5	3 3 13	85	4.8	• • • •	1
1155 2 3 4 5 6 7 8	2073 92 94 79 89 96 93 182 113 308	684 27 27 23 24 28 24 51 28	666 27 27 23 24 28 23 43 28 124	665 27 27 23 24 28 23 42 28	1	18	17	1		•••	301 23 20 16 22 26 18 44 27 16	17500 20000 17000 19500 15000 17000 22000 17500 14500	6.6 6.2 7.0 7.1 6.7 6.7 6.7 6.7 5.9	371 4 7 6 2 2 6 6 1 103	74 84 80 112 111	5.0 5.7 5.2 4.7	3 ••• ••• ••• 1	67 1 1 2 1
10 11 12 13 14	190 423 125 85 104	68 165 35 25 35	67 161 31 25 35	67 161 31 25 35	***	1 4	1 4 3	1	•••	****	27 4 18 15 25	20000 16000 17000 17000	6.7 5.6 7.4 5.8	41 161 16 9 7	55 81 91 81 85	2.6 3.2 3.8 4.3 4.1	1	10 22 5
1157 2 3 4 5 6 7 8	2381 107 81 91 91 87 84 94 62 18	854 24 25 25 29 25 21 28 15	830 24 25 25 28 25 21 28 15 6	810 24 25 25 28 25 21 28 15 6	20	23	14	9	0 0 0 0 0 0 0 0 0 0 0 0 0 0 0 0 0 0 0		481 21 20 20 23 21 19 23	20000 19000 20000 21000 24000 26000 20000 17500 17000	6.3 7.1 5.9 6.4 6.6 6.7 7.1 7.3	314 54 56 50 85 85 85 85 85 85 85 85 85 85 85 85 85	109 102 112 •••	3.4 4.2 5.0	5	30
10 11 12 13 14 15 16 17 18	98 74 67 58 79 56 43 34 62 39	31 24 20 24 21 12 11 23	31 21 24 20 21 21 12 11 17	31 21 24 20 21 21 12 11 10	7	3	3	5	0 0 0 0 0 0 0 0 0 0 0 0 0 0 0 0 0 0 0		23 19 16 18 15 9 12 10 6 7	19000 20000 22000 24000 15000 26000 27000	7.3 7.3 6.3 6.2 6.6 6.9 7.5 7.9 8.8 8.9	826299	80 108 92 137 55 50	3.9 3.7 3.8 5.0	2	1
20.,. 21 22 23 24 25 26 27	228 129 70 390 106 20 58 55	151 48 32 137 34 10 22 21	151 47 32 130 33 8 22 18	151 46 32 128 30 8 22 15	2 3	1 6 1 2	2 1 2	4		1	5 14 2 117 17 5 13	22000 14000 15500 17500	5.8 6.8 4.8 6.4 5.8 6.8	108 33 30 18 14 4 8	144 94 102 75 114 ••• 86 74	3.2 3.0 3.0 4.6 3.4	1 1	4 2 3 4 2
1159 2 3 4 5 6 7 8	*3058 57 157 296 236 100 65 43 63	1085 13 50 132 93 40 20 14 20	1063 13 50 130 93 40 20 14 20 26	1056 13 50 130 93 40 20 14 20 26	7	21	20	1		1	386 13 40 20 32 34 16 11 14 23	21000 28000 23000 25000 25000 25000 21000 27000 21000 19000	6.4 7.5 6.8 6.7 6.5 6.1 6.1 6.7 6.1	657 9 109 61 5 4	116 107 117 66 74	3.6 4.4 3.4 3.3 3.6	1	50
10 11 12 13 14 15 16	243 130 102 87 65 *974 **242	88 43 31 24 29 378 62 22	88 43 27 24 26 368 60 21	88 43 25 22 25 366 60 21	2 2 1 2	4 3 9 2 1	3 3 9 2	1	•••	1	24 29 22 16 16 32 25	18500 16500 18500 21000 24000 18000 19000 15500	6.1 5.7 6.4 6.2 7.2 6.5 6.1	60 14 7 8 3 328 34 3	125 80 74 75 131 89	3.4 4.0 5.4 5.5 5.5 4.6	••• ••• 4 2	5 2 2 1 1 24 1 2
1	*1449 22	603 7	597 7	597 7	•••	6	6	•••	:::		164 4	23000	6.4	369° 3	98	3.6	14	35

# Table 2.—CHARACTERISTICS OF HOUSING UNITS, BY BLOCKS: 1960—Con.

				All housi	ng units	by condi	tion and	plumbing					Ocn	upied hou	ising unit		-	
D1 1				Sound			Deter	iorating		Т	0	wner occup		T	ter occur			
Blocks within census tracts	Total popu- lation	Total	Total	With all plumb-	Lack- ing some	Total	With all plumb-	some	king or all lities	Dilap- idated		Average	Aver- age	Rei	Average	Aver-	Occu- pied	1.01 or more
			Total	facil- ities	or all facil- ities	lotai	ing facil- ities	With flush toilet	No flush toilet	James	Total	value (dollars)	ber of rooms	Total	tract rent (dollars)	num- ber of rooms	by non- white	per- sons per room
2 3 4 5	61 91 450 *137 688	16 25 220 35 300	16 24 218 32 300	16 24 218 32 300	***	1 2 3	1 2 3	•••	•••		16 17 99 24 4	27000 23000 18500 23000	8.5 8.1 5.3 7.6	8 63 11 284	107 83 124 100	4.4 3.7 4.8 3.5	7	1 11 3 20
163, 2, 3, 4, 5, 6, 7, 8, 9,	*3635 888 *899 59 197 479 382 *232 147	1584 463 33 346 23 79 216 176 82 47	1552 460 28 342 22 78 216 176 74 39	1497 451 28 329 22 69 216 176 54 39	55 9 13 20	30 3 5 4	24 3 5 5 6 8 2	.6		1	174 15 7 9 12 30 1 32 42 29	22000 17500 20000 19000 27000 25000  19000 18000	6.4 6.1 5.9 5.3 8.7 7.8 5.8 6.4	1220 321 25 333 11 46 212 149 38 17	98 81 99 92 85 91 112 126 81 120	3.47 3.73 3.33 3.83 3.27 2.99 4.0	13 3 12 2	99 35 39 111 8 6
167 2 4 5 6 7 8 9 10 11 13 14	1306 121 49 82 77 55 52 129 227 70 167 138 30 109	473 44 21 25 34 18 20 38 95 24 55 58 8	424 33 19 20 25 6 17 38 95 24 54 58 6	424 33 19 20 25 6 17 38 95 24 54 58 6		47 11 2 4 9 12 3	45 11 23 39 12 2	1		1	146 21 3 11 7 7 8 9 19 18 11 15 8 5	18000 16000 12000 11000 20000 20000 16500 17500 22000	6.1 6.1 6.2 7.1 5.6 5.2 4.9 6.5 4.9	315 20 17 14 22 10 9 19 77 13 40 50 3	78 65 64 66 85 60 74 108 67 98 86 75	3.8 4.1 3.6 4.4 3.6 6.0 4.3 5.1 3.9 3.9	.1	32 5 1 2 1 2 8 2 5 3
171	*2570 363 151 224 90 94 98 **53 54 *87	860 113 49 99 28 30 22 6 14 24	796 66 48 99 28 30 22 14 24	780 66 48 99 28 30 25 14	16	63 47 1	58 47 1	5		1	352 37 23 27 26 21 21 4	24000 28000 28000 28000 23000 26000 28000	6.9 6.3 7.3 8.2 7.6 8.5 8.0	497 75 25 72 2 9 1	77 79 83 71	3.5 3.6 4.3 3.1 2.8	4	73 20 1 3  1 2
10 11 12 13 14 15 16 17 18 20	72 73 127 4 23 35 35 24 72 26	19 33 44 2 7 10 8 7 26 8	19 30 44 7 10 8 7 20	19 30 35 7 10 8 7	9	3	3				14 16 2 12 6 10 8 4	23000 16500 27000 21000 20000	8.4 6.4 5.6 8.2 7.8 7.8	30 30 32 	62 104	4.8 3.8 3.4 		7
21 23 24 25 26 27 28 29	56 38 6 40 108 75 109 110 323	14 9 1 14 39 27 38 31 138	13 9 12 37 27 38 31 138	13 9 12 34 27 38 31 135	3	2 2	2 2			•••	2 2 2 20 21 15 18	19000 18000 18000 19500 22000	6.3 5.9 4.6 6.3 4.6	12 7 5 19 6 22 13	79 69  75 53 96 113 124 67	3.6 4.8 4.0 3.6 3.9 3.8 3.6 5.5 2.8	1	2 1 1 1 1 1 1 20
75 2 3 4 5 6 7 8	*4727 144 123 79 91 265 144 69 80 *158	1626 54 40 24 32 98 50 18 23 47	1614 54 40 24 31 98 50 18 23	1611 54 39 24 31 98 50 18 23	1	11	11			1	620 15 24 24 8 26 28 17 23	22000 22000 25000 23000 23000 20000 23000 30000 31000 24000	6.9 7.2 7.0 7.9 6.9 6.9 8.2 6.7	966 38 16 23 71 21	88 115 140  87 66 83	3.4 3.3 3.7 3.2 3.1 3.7	5	145 3 1 1 11 3
10 11 12 13 14 15 16 17 18	213 37 56 757 301 109 195 201 162 12	96 9 13 323 105 33 76 57 58	96 9 13 323 102 33 76 57 58	96 9 13 323 102 33 76 57 58	***	3	3	•••			9 13 1 28 20 9 8	28000 21000 23000 23000 18000 20000 21000	9.1 8.1 6.5 5.8 5.3 7.3 5.6	96 307 75 11 67 49	85 77 86 84 117 106	3.4  3.1 3.2 4.4 3.3 3.3 3.5	2	4 ••• 45 15 q 8 17
20	44 **54	12 16	12 16	12 16	:::	:::	:::				10 14	23000 22000	7.6 7.7	2 2				***

#### Table 2.—CHARACTERISTICS OF HOUSING UNITS, BY BLOCKS: 1960—Con.

				All housi	ng units	by condit	ion and p	lumbing					Оссі	pied hou	sing units			
51.1				Sound			Deteri	orating			Ov	vner occupi	ed	Ren	ter occup	ied		1.01
Blocks within census tracts	Total popu- lation	Total	Total	With all plumb- ing facil- ities	Lack- ing some or all facil- ities	Total	With all plumb- ing facil- ities		king or all ities No flush toilet	Dilap- idated	Total	Average value (dollars)	Average number of rooms	Total	Average con-' tract rent (dollars)	Average number of rooms	Occu- pied by non- white	or more per- sons per room
22 23 24 26 27 28 32 34	128 72 49 84 71 49 115 14 70	29 14 14 215 12 35 22 38	28 12 14 15 15 35 8 21 38	28 12 14 22 15 12 35 6 21	2	1 1	1 2		•••	•••	23 13 13 18 12 12 29 4 19 38	19500 19000 20000 25000 19000 20000 20000 18000	7.3 7.5 8.5 7.9 8.5 6.5 6.5	61143	92	5.3	1	1 2 1
35 36 37 38 40 41	88 64 71 85 185 105 61	26 18 25 31 75 30 23	26 18 25 31 75 30 22	26 18 25 31 75 30 22	•••	• • •	•••		•••		26 12 14 20 14 25 15	20000 17000 16000 19500 19000 20000 20000	6.0 5.4 5.4 5.0 5.4 7.0 6.	59 5	134 85 81 81 92	5.7 5.0 3.2 3.2	•••	1 1 2  8
1181 2 3 4 5 6 7	*1777 120 192 102 170 264 179 *136 128 65	591 40 55 34 56 98 75 43 42 19	590 40 55 34 56 97 75 43 42	588 40 55 34 56 97 75 43 42	2	1	1				279 24 23 25 21 10 11 24 19	20000 24000 23000 22000 23000 25000 21000 24000 19500	5.918735.647 5.5555555647	287 14 32 29 83 59 15 22	105 81 131 95 112 107 98 128 76	3.67 4.18 3.3 4.46		57 3 11 1 8 16 7 3
10 11 12 13	124 177 80 40	43 51 24 11	43 51 24 11	43 51 22 11	2	•••	•••	• • •	•••	•••	37 44 18 8	16000 18500 25000	5.2 6.0 6.1 6.3	6 6 5 3	87 87	3.7 3.3 3.4	•••	2 1 1
1185 2 3 4 5 6 7 8 9	1581 64 51 29 42 175 95 152 135	526 24 16 10 14 60 27 47 35 58	518 24 16 10 14 60 27 47 30	515 24 16 10 14 60 24 47 30 58	3	8	8		•••	•••	206 12 14 8 9 16 20 20 20	17000 22000 16500 17500 14500 15000 18500	6.14885.1566.4	311 11 2 1 5 43 7 26 14 38	76 111 ••• 87 64 81 92 95 70	3.7 4.0 4.4 4.1 3.7 4.6 4.1 3.4	1	47 1 2 2 4 4 3
11 12 13	292 235 144	100 97 38	99 96 37	99 96 37	***	1 1 1	1 1 1	•••	:::	•••	18 20 29	18000 17000 16000	5•7 5•8 6•3	82 73 9	72 67 116	3.4 3.1 5.6	i 1	18 12 1
1187 2 3 4 5 6 7 8	*1767 236 316 155 124 **127 **76 181 18 98	553 80 99 45 36 27 22 83 4	544 777 95 44 36 27 22 83	540 76 94 44 36 27 22 83 28	1 1 1	22	2 2			5 1 2 1	242 29 24 31 28 16 13 22 22	18500 16000 17500 20000 20000 25000 28000 18000	6.9 6.4 6.7 7.0 6.8 8.9 8.3 7.0	307 49 75 14 8 11 9 60  8	78 76 76	3.7.4 3.4.4 3.4.4 5.2 2.9.3 3.4	1 1 1	47 11 14 2 1
11	145 125	42 34	42 34	42 34	•••	•••	:::	•••	***	• • • •	30 16	18000 15000	6•6 5•5	11	89 85	4.5 4.7	:::	2 2
1189 2 3 4 5 6 7 8 9	1708 74 122 132 113 172 46 12 211 186	550 25 43 44 41 52 12 61 58	550 25 43 44 41 52 12  61	548 255 43 44 41 50 12 61 58	2						331 14 30 27 19 37 9 42 26	18000 15000 17000 19000 19500 15500 18500 17500 18000	6.3 6.5 6.3 6.3 6.8 6.2 5.8 6.1	199 11 10 11 21 11 3	84 76 73	4.2 4.9 4.2 4.9 4.0 3.8  4.9 4.0	4 	26
11 12 13 14	138 129 77 146	48 40 25 37	48 40 25 37	48 40 25 37	• • • •					***	34 31 15 25	19000 18500 17500 18000	6.2 6.2 7.0 6.2	13 8 10 11	82 86 90	4.9 4.9 4.2 5.3		2 1 1 4
1191 2 3 4 5 6	2106 137 238 250 328 180 255 210	673 48 66 84 112 56 77 64	637 42 63 79 112 56 75 64	634 42 63 79 112 56 75 63	3	31 5 3 2	31 5 3 2			3	333 25 39 39 30 31 45	17500 15500 19500 16000 18500 15500 17500 18500	5.8 5.1 6.1 6.4 5.5 6.1 5.6	313 20 27 40 79 22 32	85 83 93 68 98 77	4.2 4.3 4.5 4.1 3.7 5.0 4.1	1 1 1 1 1 1 1 1 1 1 1 1 1 1 1 1 1 1 1 1	40 44 58 24 3

#### Table 2.—CHARACTERISTICS OF HOUSING UNITS, BY BLOCKS: 1960—Con.

				All housin	g units l	by conditi	ion and p	lumbing		-			Осси	pied hous	sing units		*****	
1	}			Sound	T		Deterio	orating			Ow	ner occupi	ed	Ren	ter occup	ied		
Blocks within census tracts	Total popu- lation	Total	т. 1	With all plumb-	Lack- ing some	T	With all plumb-	Laci some facil	or all	Dilap- idated	T-1-1	Average	Aver- age num-	Total	Average con- tract	Aver- age num-	Occu- pied by	or more per-
			Total	ing facil- ities	or all facil- ities	Total	ing facil- ities	With flush toilet	No flush toilet		Total	value (dollars)	ber of rooms	lotai	rent (dollars)	ber of rooms	non- white	sons per room
8 9 10	166 164 178	50 56 60	43 47 56	42 47 55	1	7 9 3	7 9 3	•••	•••	***	33 21 27	16000 17500	6.0 5.1 5.3	13 32 29	70 68 79	5.2 4.3 4.3	***	3 3 4
1193 1 2 3	1978 136 113 124	619 44 31 36	606 44 30 36	604 44 29 36	1	13	13	• • •	•••		344 40 24 31	18500 19000 22000 22000	6.4 6.9 6.9 6.9	257 3 6 5 8	74	3.9 4.3 5.2 5.0	7	38 1
5 6 7 8	145 149 123 321 324 264	44 43 43 102 114 81	44 43 43 99 109 77	44 43 43 99 108	1	3 5 4	3 5 4	•••		•••	35 36 32 37 40 39	19500 18000 18000 21000 16000 17000	6.8 5.9 5.4 5.7 6.8	5 7 62 72 39	95 84 75 63	4.8 3.9 4.0 3.4	1	10
10	279	81	81	81	•••	•••	•••	•••	•••	•••	30	18000	6.3	50	78	1	1	11
1195 2 3 4 5 6 7 9	1403 84 132 115 153 171 55 169 244	410 26 37 33 41 44 17 48 71	407 26 37 33 41 43 17 48 71	405 24 37 33 41 43 17 48 71	2	1	1				320 21 31 32 38 36 16 46 50	20000 19000 18000 17000 18000 20000 19500 19000	6.4 7.2 6.9 7.5 7.1 6.5 5.9 6.2 5.7	83 5 1 3 8 1 1 21	78	3.8 5.6 4.0	.3	16 1 1 2 2 2 3
10	217	70	70	70		•••	•••			•••	39	11500	5.6	29	124	4.2	1	4
1197	3	1			***	•••	:::		:::	•••	•••	:::	:::	•••		1	:::	
1199 2 3 4 5 6 7 8	1500 305 128 232 144 179 138 87 108 96	24	39 41 31 55 36 28 25 20	35 28 25 20	1	31 5 1 33 4	1 3 4	•••			41 29 20 22 22	20000 21000 18000 19500 20000 23000 20000 22000 24000	6.0 6.0 5.7 7.2 6.0 6.1 7.0 6.8 7.3	14 .7 .8 .6 .2	75 77 88 102 88 102 88 103	4.3 4.5 4.2 3.9 4.3 4.3 4.0		10
1201 2 3 4 5 6 9	*1282 104 101 159 168 *157 101 136 **64	33 28 42 61 43 28 33	25 26 27 60 35 28 30	25 26 27 60 35 28 30	***	29 21 11 11 33 33 33 33 33 33 33 33 33 33 33	11	1	•••		18 21 24 24 25 24 26 26 26 26 26 26 26 26 26 26 26 26 26	16500 16500 13000 17000 13500 13500 19000	6 · 2 6 · 4 6 · 4 6 · 4 6 · 4 6 · 2 7 · 3 6 · 7 5 · 6	16	5 56 76 7 7:	5.3 5.3 4.6 3.5 4.4 5.5 5.6	19 19	
10 11 12		. 24	24	24			•••	• • • •	•••	•   •••	. 12	26000	7 - 1		2 •• 9 9 5 8	B 4•3		"
1203 2 2 4 5 6 8	109 63 118 113 24 100	3 36 3 36 3 36 4 10 3 29	33 34 35 36 36 36 36 36 36 36 37 36 37 37 38	33 33 33 39 39 36 30 30 30 29		3					2: 2: 2: 2: 1	16000 2 19500 5 18000 6 20000 7 23000 1 26000	6 6 6 6 6 6 6 6 6 6 6 6 6 6 6 6 6 6 6	3 1 3 1	1 8 6 8	8 4.3 3.4.4 4.4 5 4.4	5	
10 11 12 13 14	141 212 3: **162	1 4/ 2 6 3 1 2 3	1 61 1 1 3	4 44 1 60 1 11 3 38	j 1						3	7 16500 8 3200 8 3200	5 · · · · · · · · · · · · · · · · · · ·	7 1 5 2 5 1	4 10 3 10 3 ••	7 4. 3 5. 2 5.	9	
1205 2 3 4 5 6 8	20° 15: **5° 11' 5° 10:	9 6 7 1 4 4 7 2 3 3 9 5	4 2 2 0 1 1 1 4 1	1 2 6 6 6 1 6 1	5	2 2	4 2 6 2 7 2 8 4 2	1 6 6 6 6 6 6 6 6 6 6 6 6 6 6 6 6 6 6 6	1		2 3 1 2	2 1350 7 1450 8 1050	0 5. 0 6. 0 5. 0 5. 0 5.	5 4 5 1 7 1 7 2 7 3 7 3	1 7 6 8 4 6 8 6 8 6	2 4. 8 4.	1 10 9 11 0 8 7 • • • • • •	3 5 1

#### Table 2.—CHARACTERISTICS OF HOUSING UNITS, BY BLOCKS: 1960—Con.

				All housi	ng units	by condi	ion and p	olumbing					Occ	upied hou	sing units			
				Sound	·····		Deteri	orating			Ov	vner occupi	ed	Rer	iter occup	ied		
Blocks within census tracts	Total popu- lation	Total	Total	With all plumb- ing facil- ities	Lack- ing some or all facil- ities	Total	With all plumb- ing facil- ities	some	king or all ities No flush toilet	Dilap- idated	Total	Average value (dollars)	Average number of rooms	Total	Average con- tract rent (dollars)	Average number of rooms	Occu- pied by non- white	or more per- sons per
9 10 11 12	85 82 91 184	25 23 31 59	25 23 31 59	25 23 31 59	• • • •	• • •	•••	•••	•••		17 16 20 45	13000 18000 14000 14500	5.2 5.9 5.9 5.5	8 7 10 14	87 79 79 84	4.4 4.7 4.7 3.3	3	2 2 1 2
1207 1 2 3 4 5 6 7 8	2386 93 196 123 182 99 125 91 130	648 260 351 304 334 334	641 23 58 34 51 29 34 28 31	639 22 58 34 51 28 34 28 34 31	1	6 3 2	2	1	0 0 0 0 0 0 0 0 0 0 0 0 0 0 0 0 0 0 0	1	514 12 34 15 38 23 22 24 25 26	18500 15000 11500 15500 18500 22000 24000 21000 21000	5.8 4.9 5.2 6.4 6.7 5.9 6.4 6.6 6.1	123 13 26 19 13 7 12 4 7	79 69 72 61 80 99	4.05 N 5 N 5 N 5 N 5 N 5 N 5 N 5 N 5 N 5 N	1	43 1 6 1 3 3
10 12 13 14 15 16 17 18 19	75 96 58 3 84 90 27 35 43	22 22 19 1 23 22 8 9 13	22 22 19 23 22 8 9	22 22 19 23 22 8 9 13							18 22 17 21 18 6 9 13	24000 20000 19000 18500 18500 18500 19500 16000	885 • 025454 655 • 6655555	1		•••	1	2 1 1 2
23 24 25 26 27 28	138 103 104 125 154 23	34 23 26 30 38 5	34 23 26 30 38 5	34 23 26 30 38 5	•••	•••	• • • • • • • • • • • • • • • • • • • •	•••	•••	•••	32 23 26 26 37 5	17500 17000 17000 17500 17500 15000	5.7 5.6 5.3 5.8	2  3 1	•••	•••	•••	3 1 4 7
1215 2 3 5 6 8 9	3592 3 33 10 15 27 119 147 144 167	1059 12 12 3 4 8 34 42 48 56	963  6  8 33 42 47 48	963  6  8 33 42 47 48	•••	95	95			1	795 9 6 30 32 35 32	18000 15000 18000 20000 18000 17500 16000	5.4	240	89  93 74 88	3.5  3.0 3.4 2.9	5	53
10 11 12 13 14 15 16 17	21 108 113 207 226 103 130 112 34	6 26 32 71 56 24 30 28 10	6 26 32 71 56 24 30 28 10	6 26 32 71 56 24 30 28 10		20	20				6 26 28 48 54 24 30 28 8 33	18500 21000 21000 21000 18000 18000 18500 20000 19500 16500	7.2 6.6 6.5 5.3 6.2 6.3 6.3 6.3	20 2 20 20	85	2.3		1 5 2
20 · · · 21 · · · · 22 · · · · 23 · · · · 24 · · · · 25 · · · · 26 · · · · 27 · · · · 28 · · · · 30 · · · ·	232 100 197 173 223 202 191 166 165 34	73 27 58 52 65 65 66 55 47 60 12	37 11 58 52 63 64 55 47 60 11	37 11 58 52 63 64 55 47 60		36 16 2 2	36 16  2 2				50 22 45 43 33 46 33 38 41 8	14500 14500 17500 16500 16500 17500 17500 18000 16000	5.5 5.9 5.9 6.0 5.7 6.1 4.9 6.1	23 5 11 7 31 15 22 7 17 3	91 109 75 77 92 109 95 89	3.9 5.0 4.2 3.1 3.6 3.5 3.4 3.0 2.7	1	4 3 1 2 6 3 4 1 3 1
1223 3 4 5 7 8 9	3090 88 108 65 123 70 115 95 86	886 28 30 24 36 25 37 29 35 28	834 14 25 24 29 23 35 25 28 27	833 14 25 24 29 22 35 25 28 27	1	48 14 5 7 2 2 4 6	48 14 5 7 2 2 4	•••	•••	4	739 14 26 16 25 17 21 21 17	22000 19000 15000 16000 18000 15500 15500 14500 11500 23000	5.8 5.1 5.2 5.5 5.5 5.6 4.8 6.0	137 13 4 8 11 6 15 8 15	88 74 75 89 589 80 84	3.8 3.3 4.8 3.6 3.2 3.7 4.4 3.4 3.2	2	30 5 2 4 2 1 2
11 12 13 14 15 16 17 18 19	89 104 102 139 97 94 127 64 99	25 31 28 40 26 27 33 18 23	24 29 28 39 26 27 33 14 23	24 29 28 39 26 27 33 14 23		1	1	•••		2	22 26 25 30 26 24 28 15 23	20000 19000 22000 24000 21000 24000 23000 16500 21000 20000	5.2 5.7 6.0 5.3 5.9 6.2 6.3 6.0	3530.243	59	4.2 3.9	1	2
21	92 56 27	23 14 8	23 14 8	23 14 8	•••			• • •	• • •		23 13 8	30000 30000 27000	6.1 6.3 6.4	•••	•••	•••	• • • •	1

#### Table 2.—CHARACTERISTICS OF HOUSING UNITS, BY BLOCKS: 1960—Con.

			<del></del>	All housir	ng units	by condit	ion and p	lumbing			<del></del>		Оссі	ipied hou	sing units			
ъ.				Sound			Deteri	orating			Ow	ner occupi	ed	Ren	iter occup	ied		1.01
Blocks within census tracts	Total popu- lation	Total	Total	With all plumb-	Lack- ing some	Total	With all plumb-	Laci some facil	or all	Dilap- idated	Total	Average value	Aver- age num-	Total	Average con- tract	Aver- age num-	Occu- pied by	or more per- sons
			10121	facil- ities	or all facil- ities	Total	facil- ities	With flush toilet	No flush toilet		Total	(dollars)	of rooms	Total	rent (dollars)	ber of rooms	non- white	bet bet
24 25 26 27 28 29 30	61 112 98 89 72 115 106 95	15 30 28 29 21 32 31	15 30 28 29 21 31 31 23	15 30 28 29 21 31 31 23	***	1	1		0 0 0 0 0 0 0 0 0 0 0 0 0 0 0 0 0 0 0	***	15 28 27 25 20 29 27	31000 26000 25000 22000 24000 23000 19500 19000	6.5 6.3 5.6 5.7 5.7 6.2 6.0 5.9	2 1 4 1 3 4 2				***
32	83 97 74	21 24 21	21 24 21	21 24 21	•••		•••		•••	•••	21 20 20	25000 29000 26000	6.0	4	***	•••	1	••
35	68 9845	19 2898	2892	2891	1	6			•••		2683	33000	4.3	205	86	3.8	39	30
1 2 3 4 5 6 7 8	94 108 172 145 97 117 147 132 2723	25 35 57 47 31 36 39 805	22 35 57 46 31 36 39 38	22 35 57 46 31 36 39 38 805		1	1				17 22 20 19 20 25 26 30 797	17500 17000 21000 20000 16500 16500 17000 17000	5.4 5.0 4.7 4.8 5.6 5.6 5.6 4.0	7 13 37 28 10 11 12 9	56 81 85 75 82 90 102 84	4.3 3.9 3.6 3.7 3.5 3.9 4.0		8
10 11 12 13 14 15 16 17	1335 2400 79 122 62 70 91 113 1232 168	376 700 22 36 20 20 25 32 380 50	376 700 22 36 20 19 25 32 380 50	376 700 22 36 20 19 25 32 380 49		1	1				365 690 17 30 15 13 22 28 380 41	18000 18500 23000 24000 24000 18000 22000	4.0 4.0 5.7 6.0 5.7 5.7 4.0 6.5	9 8 5 6 5 7 3 4	86 98 75 94 89	3.9 3.5 3.8 3.7 3.8 4.4	1 2 1 1 1 1 1 1 1 1 1 1 1 1 1 1 1 1 1 1	5 <sup>1</sup>
20 · · · 21 · · · 22 · · · 23 · · ·	164. 52 80 142	42 14 27 40	42 14 27 40	42 14 27 40	***	•••	•••		•••	•••	38 13 22 33	17000 18500 16500 19000	6.2 5.9 6.0	4 1 5 7	84 93	2.6 3.4	1 2	
1227~1 2 3 4 5 6	8631 129 111 140 45 123 5000 2519 564	2429 37 39 42 21 34 1369 702 185	2424 37 38 42 21 34 1369 702 181	2424 37 38 42 21 34 1369 702 181		1	1		•••	4	143 32 28 27 7 29 8 5	18000 15500 18000 21000 17000 22000 22000	5.6 6.2 5.5 5.7 4.9 5.4 4.0 4.3	2266 4 6 13 14 4 1359 696	91 63 92 78  89 88	4.1 3.2 3.5 4.0 4.1 4.2 3.3	217   127 86	28 18 5
1241 2 3 4 5 6 7 8	3831 38 27 11 55 117 80 23 124 82	1063 10 7 3 14 28 25 6 29	1019 10 7  14 28 24 6 28 25	1019 10 7 14 28 24 6 28 25		42	42	•••		2	895 10 7 14 26 24 5 29	20000 31000 30000 24000 19500 21000 29000 23000	5.9 6.3 6.0 6.1 6.0 5.4 6.4 6.2 5.7	159  2 1 1		3.9	58 1 1 4	4
10 11 12 13 14 15 16 17	97 59 33 33 31 34 186 177 183 75	26 15 9 8 7 8 47 44 44 27	15 9 8 7 8 47 44	26 15 9 8 7 8 47 44 44 27		•••					26 14 9 8 6 8 45 44 43 21	30000 25000 25000 27000 25000 28000 20000 18500 17000	6.4 6.0 6.0 6.5 6.5 5.8 6.1	1 2 2 1 6	:::	3.7	1 2	**
20 21 22 24 25 26 27 28	76 87 79 91 71 182 151 144 180	22 22 24 29 21 45 39 39 47	22 24 28 21 45 39 39	22 22 24 28 21 39 39 47		1	1		•••		17 19 21 21 17 45 39 39 44 36	16500 16500 16500 19500 16000 17000 19000 20000 20000	5.8 6.2 5.7 5.0 6.0 6.1 6.9 5.3	3 3 7 3 	84	3.9	10 13	
30 31 32 33 34 35 36	116 57 84 119 245 94 82 196	36 14 27 40 87 28 21	14 24 34 61 28 20	20	•••	3 6 25	6 25		•••	1	28 14 23 28 23 19 17 40	14000 15000 14000 13500 16000 19500 21000	5.6 6.1 5.7 5.3 5.3 6.3 5.1	6 3 12 64 9 4	85 64 102	3.6 3.7 4.6	1 2 1	

## Table 2.—CHARACTERISTICS OF HOUSING UNITS, BY BLOCKS: 1960—Con.

21 to	1	Ī		All housi	ng units	by condi	tion and p	lumbing					Occ	upied hou	sing unit			
				Sound			Deter	iorating			O,	vner occup		<del></del>	iter occup		1	
Blocks within census tracts	Total popu- lation	Total	Total	With all plumb- ing facil-	Lack- ing some or all facil-	Total	With all plumb- ing facil-	some	king or all lities	Dilap- idated	Total	Average value (dollars)	Aver- age num- ber	Total	Average con- tract rent	Aver- age num- ber	Occu- pied by non-	1.01 or more per- sons
				ities	ities		ities	flush toilet	flush toilet			(	rooms		(dollars)	of rooms	white	room
38 39	78 91	21 23	21 23	21 23	:::	***	•••	•••	•••	***	21 20	26000 20000	6.1 6.1		•••	***	•••	2
1247	*4256 189 182	1165 51 50	1156 51 47	1154 51 47		8	8	•••	:::		1067 44	22000 19500	6.3	93 6	103 91	4.2 4.0	5	18
3	184	48	47	47	***	3 1	3			***	48 47	19500 21000	6.5	2	••••	***	.1.	:::
4 5	124 80	31 19	31 18	31 18		1	1	•••	•••	•••	31 19	24000 31000	7•1 6•8	•••	•••	•••	• • • •	• •••
6••• 7•••	24 89	6 22	6 20	6 20	•••	***	•••	•••	•••	•••	6	30000	6.5	:::		•••	.1	• • • •
8	133 190	36 54	36 54	36 53		•••	1	.,.	•••		21 35	29000 25000	7.0 6.7		•••	***	.2	:::
10	211	58	58	58	1	•••		•••	•••	•••	40` 54	25000	6.0	14	108	4.5		•••
11	88 87	24 24	24 24	24 24	•••	• • •		•••	•••		56 24 24	20000	6.3 6.8		***	***	• • • •	•••
13	123 **13	35	35	35	•••	•••	•••	• • •	• • • •	:::	33	20000	6.7 6.8	2		•••	***	•••
15	144	36	36	36		• • •		• • • •	•••	***	36	20000	6.2			***	•••	•••
17	67 52	19 16	19 16	19 16	***	• • • •		•••	•••	***	19 16	23000 22000	6.2 6.4	• • •	•••	•••	***	2 1
18	185 170	48 44	48 44	48 44	***	• • •	•••	•••	•••	•••	44	22000	6•7 7•0	4.	•••	•••	• • • •	1
20	54 50	15 14	15 14	15 14	•••	•••		•••	•••	<b></b>	15	24000	6.9	•••	•••	•••	•••	•••
22	141 84	36	36	36	•••	***	:::	• • • •	• • • •		14 33	25000 23000	6.7		:::	* ***	•••	•••
24	53	22 13	22 13	22 13			:::	•••			22 13	28000 27000	6.5	•••	•••	•••	•••	•••
25 26	55 101	14 27	14 27	14 27		•••	•••	•••	***	•••	14	25000	6.1	• • • •	•••	•••	• • • •	•••
27	196 161	56 49	56	56	•••		***	• • • •	***	• • • •	26 43	20000 18500	5.9 5.1	13	105	4.2	• • •	***
29	112	31	49 31	49 30	i	:::	•••	***	***	***	28 27	17500 20000	5.2 6.3	21 4	101	4 • 1	1	2
30 35	134 118	43 35	43 35	43 35	:::		•••	• • •	•••	•••	27 34	21000 24000	4.9	16	106	4.3	• • •	2
36 37	97 113	31 29	30 29	30 29	•••	1	. 1	•••	•••	• • • •	30`	22000	6.2	1	•	•••	• • • •	1
38	97 57	27	26	26		.1	···i	:::	•••		29 26	26000 20000	6.3	••••	•••	• • • •	• • • •	1
40	158	15 49	15 49	15 49	***	• • •	•••	•••	•••	***	15 48	19000 20000	6.2 5.9	•••	***	•••	•••	1
41	140	38	38	38	•••	•••	••••	•••	***	•••	36	22000	6.1	2	•••	•••	***	2
1257	*2460 92	738 26	733 26	731 26	2	5	5	•••	•••	•••	407 23	15500 17000	5.8 6.0	313	103	3.5	399	46
3.,,	64 63	22 20	22 20	22 20	•••	•••	• • • •	• • •	•••	•••	17	14500	5.4	5	87	3.2	18 16	1
4	79	21	21	21	• • • •		• • • • • • • • • • • • • • • • • • • •	• • • •	• • • •	***	14 19	23000 16000	5.6 6.3	5 2	85	4.0	17 19	***
7.,.	185 188	39 50	38 50	38 50	***	1		:::	• • • •	•••	31 34	13000 14000	5.7 5.7	7 16	84	2.9	35	10
9	138 118	54 47	54 47	54 47	***	:::	•••	•••	••••	•••	6	16000	5.5	47	142 103	3.5	45 48	10 6
10	292	119	119	119	•••		***	•••	•••		10	14500	5.5	37 116	105 111	3.4 3.4	41 116	7
12	106 55	32 16	30 16	30 16	•••	2	2	:::	•••		25 15	15000 17500	6•1 6•2	7	81	4.0	15 5	•••
15	51 85	16 27	16 27	16 27		:::	• • •	•••	•••	:::	13 21	16500 17000	5.5	3	•••	***	•••	•••
16	98   91	25 30	23 30	23 30	•••	2	2	•••	• • • •	•••	21	14500	5.8 6.2	3 4	•••	•••	5	2
18	84 46	27	27	27			***		•••	***	27 23	14500 17500	5•8 5•8	3 4	•••	•••	1	1
20	**220	15 18	15 18	13 18		:::	:::	***		***	11 12	13500 14500	5•7 6•1	4	• • •	•••	•••	,
22	96	35	35	35	•••	•••	•••	•••	•••	•••	22	14000	5.7	11	76	3.6	8	2
23	68 64	24	24 21	24 21			•••	• • •	•••	***	13 14	14000 16500	5.3 5.4	9	87 98	4•2 3•5	2	1
25	89 49	26 17	26 17	26 17	•••	• • •	• • •	:::	• • • •	:::	20	18000	5•8 4•7	4 7	•••	•••	2	1
28	39	11	11	11	•••	•••	•••			***	5		5.4	6	124 93	4•6 4•7	•••	1
1265	1377	441 33	422 27	422		17	13	4		2	339	17000	5.8	94	89	3.3	4	22
2	75	22	21	27 21	***	6	4	2	•••		24	21000 22000	5.7 5.6	9	79	3.2	•••	1
4	74 64	21 22	20 19	20 19		3	1	•••	• • •		19	20000	6.6	2	•••	•••		1
5	44 75	12 22	12 21	12	•••	•••	• • •	•••	•••	•••	19 11	21000	6.1	3	•••	•••	***	•••
7	76 133	27	26	26	:::	1	1		• • • •		21 25	19000 15500	6.5	1 2	•••	•••	• • •	1
9	20	38 4	35	35	:::			***	•••	1	26	16500	5.6	12	173	3.6	2	4
10	61 216	18 78	17	17	•••	•••	•••		•••	1	14	17500	6.8	3	•••			•••
12	165	54	78 54	78 54	• • • •	:::	•••		• • • •	:::	48 41	14000 13500	5.8 5.6	27	76 87	2.3	2	1 5
14***	132	41 37	41 37	41 37			• • •	***	:::	• • • •	33 30	13500 13500	5•4 5•3	8 7	76 75	3.6	•••	4
15	. 40 ]	15	12	12	•••	•••	• • •	•••	•••		8	15000	5.8	4		3.7		3

#### Table 2.—CHARACTERISTICS OF HOUSING UNITS, BY BLOCKS: 1960—Con.

					All housin	ng units	by condit	ion and p	lumbing					Occi	pied hou	sing units	· · · · · · · · · · · · · · · · · · ·		
					Sound			Deteri	orating			Ov	ner occupi			ter occup	ied		
	Blocks within census tracts	Total popu- lation	Total	Total	With all plumb- ing facil- ities	Lack- ing some or all facil- ities	Total	With all plumb- ing facil- ities	Lac some facil With flush toilet		Dilap- idated	Total	Average value (dollars)	Average number of rooms	Total	Average con- tract rent (dollars)	Aver- age num- ber of rooms	Occu- pied by non- white	1.01 or more per- sons per room
-	1267 2 3 4 5 6 8	**2819 **68 117 66 76 132 100 63 89 111	635 9 291 24 327 229 33	629 9 27 19 24 34 27 22 29	628 9 27 19 24 34 27 21 29	1	2	2	0 0		1	545 7 28 17 23 32 21 16 28 33	18500 29000 17000 21000 21000 16000 19500 21000 21000	6.0 6.4 6.1 5.7 6.0 6.4 6.4 6.2	80 2 1 4 1 2 5 6 1	89  95 134	3.9 4.0 5.0	6	8
	11 12 13 14 15 16 17 18 20	122 108 139 92 142 140 99 123 **743	39 39 48 31 43 42 31 30 40	39 39 48 31 43 41 31 58	39 48 31 43 41 31 38		1	1	0 0			33 33 31 29 41 40 28 26	20000 18000 18500 21000 18500 19000 17500 14000	6.2 5.2 6.4 6.1 6.0 6.1 6.2	65 13 22 22 3 13 4	84 90 93  75	2+8 4+0 4+1  3-7	1 1 1 •••	1 1 1 1 1 1 1 1 1 1 1 1 1 1 1 1 1 1 1 1
	22	104 60	35 17	35 17	35 17		:::	•••	***	:::		29 16	15000 15000	5.6 6.4	1	:::	***	··;	1
	1273 2 3 4 5 6 7 8	*1375 80 164 165 71 73 108 132 **40	381 447 25 18 32 48 4	377 21 43 47 25 17 32 44 8	377 21 43 47 25 17 32 44 8	•••	1	1	0 0 0 0 0 0 0 0 0 0 0 0 0 0 0 0 0 0 0 0	000		358 20 42 43 21 17 30 41 8	33000 30000 28000 31000 28000 31000 35000 35000	7.4 7.5 7.2 7.4 7.0 6.5 7.4 6.8 7.8	17 1 2 2 3 1 2 3	127	4.6	1 1	8 2 1 1  2
	10 11 12 13 14	**79 118 156 41 60 71	18 33 39 11 16 20	18 33 39 11 16 19	18 33 39 11 16 19	•••	1	•••			•••	18 31 38 10 16 19	37000 36000 36000 40000 39000 38000	8.3 7.3 7.7 7.4 8.9 7.9	1	***	•••	***	111 2 111 111
	1275 2 3 4 5 6 7	2824 101 122 100 83 64 87 114 53	808 32 32 28 24 19 22 36 19	804 32 32 28 24 19 22 35 19	804 32 32 28 24 19 22 35 19			1	0 0 0 0 0 0 0 0 0 0 0 0 0 0 0 0 0 0			771 31 32 28 24 16 22 31 15	31000 28000 28000 26000 25000 30000 32000 28000 24000 24000	7.0 6.6 6.7 6.7 6.5 7.1 7.3 6.6 6.1 5.9	22	179	4.9	**** *** *** *** ***	3
	10 11 12 13 14 15 16 17	104 59 82 53 106 108 63 44 34	32 16 23 18 30 30 22 13	31 16 23 18 30 30 22 13 11	31 16 23 18 30 30 22 13 11		1		0 0 0 0 0 0 0 0 0 0 0 0 0 0 0 0 0 0		•••	32 14 21 18 28 29 19 13	28000 31000 33000 29000 35000 30000 38000 37000 31000 33000	6.8 6.9 7.8 7.4 7.4 7.0 7.3 7.0 7.3	2 1 2		***	1::-	****  ***  ***  ***  1  ***  ***
	20 21 22 23 24 25 27 28 29	86 102 96 91 33 65 71 81 88 67	25 28 28 24 10 15 16 22 24 20	25 26 28 24 10 15 16 22 24 20	25 26 28 24 10 15 16 22 24 20	0 0	2	2	0 0		• • • • • • • • • • • • • • • • • • • •	25 28 28 24 10 15 16 22 24 20	29000 28000 29000 28000 38000 36000 36000 35000 40000	6.5 6.6 6.7 7.4 7.1 7.3 7.1 6.8 7.8	0 0 0 0 0 0 0 0 0 0 0 0 0 0 0 0	0 0		5 8 7 6 9 9 8 9 0 0 0 8 0 0 0 8 8 0 9 7 8	100 000 000 000 000 000 000 100 100
	30 31 32 33 34 37 38 39	106 99 58 72 53 103 36 38	27 30 16 21 11 27 12	27 30 16 21 11 27 12	27 30 16 21 11 27 12 10		6 p 0 6 g 6 7 6 6 8 4 6 9 g 6 9 g 6 9 g 6	6 8 6 6 7 0 7 9 0 6 4 6 6 4 6 6 9 0	0 0	0 0 0 - 0 0 0 0 0 0 0 0 0 0 0 0 0 0 0 0	9 8 6 0 9 0 6 0 0 6 0 0 6 0 0 6 0 0 6 0 0 6 0 0	26 26 16 21 11 25 11	38000 35000 32000 32000 39000 31000 32000 40000	7.8 7.8 8.2 7.0 7.9 6.5 6.5	1 1	2 0 5 0 0 0 0 0 0 0 0 0 0 0 0 0 0 0	* * & & & & & & & & & & & & & & & & & &	1	1 ••• ••• 1 ••• •••
	1291 2 3 4 6 7	12080 1033 459 728 536 2144 1876	3809 281 122 199 177 810 677	3807 280 122 199 177 810 677	3804 280 121 199 176 810 677	1	2 1	2	0 0 0 0 0 0 0 0 0 0 0 0 0	0 0 0 0 0 0 0 0 0 0 0 0 0 0 0	6 0 6 6 0 6 6 0 6 6 0 6 6 0 6 6 0 6	729 1 5 7 45 9 56	29000 22000 22000 29000 16000 24000	6.4 4.0 4.0 6.8 3.2 5.9	3004 275 114 187 130 776 606	126 136 138 139 121 123	3.5 4.0 4.0 4.0 3.3 3.4 3.2	9321	403 33 15 19 17 79 83

## Table 2.—CHARACTERISTICS OF HOUSING UNITS, BY BLOCKS: 1960—Con.

		<del></del>		All housir	ng units	by condi	ion and p	lumbing					Оссі	pied hou	sing units			
				Sound			Deteri	orating			Ow	ner occupi	ed	Ren	ter occup	ied		1.01
Blocks within census tracts	Total popu- lation	Total	Total	With all plumb- ing facil- ities	Lack- ing some or all facil- ities	Total	With all plumb- ing facil- ities	Lack some facil With flush toilet	or all ,	Dilap- idated	Total	Average value (dollars)	Average number of rooms	Total	Average con- tract rent (dollars)	Average number of rooms	Occu- pied by non- white	or more per- sons per room
9 · · · · · · · · · · · · · · · · · · ·	228 131 1238 121 142 120 131 458 320 616	75 43 326 32 35 32 30 148 112 198	75 43 325 32 35 32 30 148 112 198	75 43 325 32 35 32 30 148 112 198	•••	1	1	0 0 0 9 0			19 11 31 32 34 31 30 18	28000 28000 35000 34000 28000 29000 29000 31000	6.7 6.5 6.3 6.6 6.3 6.2 6.5	56 32 293  125 107 195	121 121 134  118 118	3.3 4.0 4.0 3.4 3.4 3.4	0 0 0 0 0 0 0 0 0 0 0 0 0 0 0 0 0 0	8 45 45 22 17 41
20 21 22 24 25 26 27 28	370 92 83 92 92 94 72 65 50	120 26 24 27 26 25 18 16 13	120 26 24 27 26 25 18 16 13	120 26 24 27 26 25 18 15 13	1			0 0	0 0		15 26 24 25 26 24 18 16 12	31000 26000 26000 31000 30000 28000 34000 34000 35000 27000	6.3 6.2 6.5 7.0 6.5 7.6 7.6 7.9 7.8	102	118	3.4		17
31 32 33 34 35 36 37	97 92 100 90 100 105 80 75	24 25 27 26 29 27 24 21	24 25 27 26 29 27 24 21	24 25 27 26 29 27 24 21				0 0	0 0 0 0 0 0 0 0 0 0 0 0 0 0 0 0 0 0 0	* * * * * * * * * * * * * * * * * * *	24 25 27 26 29 26 23 20	26000 26000 26000 24000 25000 26000 26000 25000	6.4 6.5 6.6 6.3 6.2 6.3 6.3	  	•••	•••		1
1291-1 2 3 4 5 6 7 8	*4126 20 684 77 71 119 42 160 80 77	1233 84 284 23 22 34 12 44 24	1230 8 284 23 21 34 12 44 23 24	1228 8 283 22 21 34 12 44 23 24	1 1	1	1				930 1 9 22 18 34 12 42 24	29000 26000 29000 28000 31000 30000 27000 30000	6.7 4.2 6.2 6.4 6.6 6.5 7.0 6.7	279 7 256 1 4	173 178 175	3.9 4.1 3.8 	1 2	25 16 1 1 1
10 11 12 13 14 15 16 17 18	**82 80 110 99 95 104 82 132 141	19 22 28 30 30 30 24 37 39	18 22 28 30 30 30 24 37 39	18 22 28 30 30 30 24 37 39	***	•••				1	17 21 27 30 30 30 22 36 39	32000 32000 26000 26000 24000 24000 24000 24000 22000 29000	6.6 6.8 6.5 6.3	1				2
20 21 22 23 24 25 26 27 28	21 96 95 85 96 87 91 67 70 84	25 26 25 24 21 23 18 19 24	6 25 26 25 24 21 23 18 19 24	25 26 25 24 21 23 18 19 24		•••		•••			6 25 25 25 24 21 23 18 19	35000	7.1 7.0 6.9 6.4 6.8	1				1 1
30 31 32 34 35 36 37 38 39	61 128 87 85 52 64 74 22 *86	18 31 25 18 14 16 20 7 25 23	18 31 25 18 14 16 20 7 25 23	18 31 25 18 14 16 20 7 25 23							18 31 25 18 14 16 20 7 25	30000 32000 34000 33000 35000 30000 34000 29000	6.8 7.3 6.7 7.2 7.1 6.6 6.6		***	*** *** *** *** ***	000	1
41 42 43 44 45	24 89 97 55 32	6 25 26 15 9	6 25 26 15 9	6 25 26 15 9	8 0 g 0 0 0 0 0 0 0 0 0	0 4 0 0 4 0	000	4 0 0	0 0 0 0 0 0 0 0 0	0 0 0 0 0 0 0 0 0 0 0 0	6 24 25 15 9	30000 30000	6.7 6.6 7.3	1	***	****	8 9 4 9 7 9 8 9 9 9 9 9	6 0 0 0 0 0 0 0 0 0 0 0
1301 2 3 4 5 6 7 8 9 10	5479 68 105 118 95 110 86 117 88 45	1455 19 31 34 35 34 26 30 23 14		1440 18 30 33 35 35 26 30 23 14	2	12	12		0 0 0 0 0 0 0 0 0 0 0 0 0 0 0 0 0 0 0		830 15 31 34 34 26 30 23 14	23000 19500 20000 19500 20000 23000 24000 23000	5.9 6.1 6.3 6.1 6.3 6.7 6.2 6.6	000		0 0 0 0 0 0 0 0 0 0 0 0 0 0 0	0 0 0 0 0 0 0 0 0 0 0 0 0 0 0	1

## Table 2.—CHARACTERISTICS OF HOUSING UNITS, BY BLOCKS: 1960—Con.

	T	i		AD 1 -							· 							
		ļ	1	Sound .	ng units	by condi				r				upied hou				·
Blocks	Total		<u> </u>	R	I	<del> </del>		iorating		-	O	vner occup	ied	Rei	iter occup	ied	1	1.01
within census	popu- lation	Total		With all	Lack- ing		With all	some	king or all	Dilap-		1.	Aver- age	Ì	Average	Aver-	Occu- pied	or more
tracts	1200	TOLAL	Total	plumb- ing	or all	Total	plumb- ing	<del></del>	lities	idated	Total	Average value	num-	Total	con- tract	age num-	Ьу	per-
				facil- ities	facil- ities		facil- ities	With flush	No flush	1		(dollars)	ber of		rent (dollars)	ber of	non- white	per per
	<del> </del>		ŀ				11	toilet	toilet	<u> </u>			rooms		(	rooms		tnon
22	82	22	21	21		l			<b></b>	1	21	22000	6-4					
23 24	119 56	32 16	32 16	32 16		• • • •	•••	•••	•••	•••	25	23000	6.6	7	123	4.6	"1	2 2
25 26	96 216	34 60	30 60	30 60	***	4	**4	:::	•••	:::	15 19	20000 17500	6.2	15	123	3.8	:::	";
27··· 35···	92	28	28	28				:::	•••		39 25	15500 16000	6.2	21 3	107	4.0	***	3
36	134	21 37	20 35	20 35	***	1 2	2	•••	•••		18 27	14500 14500	6.7	3 7	61	4.0	1	2
38 39	1343 790	350 199	350 199	350 199	***		:::	***	•••	***	7	42000	4-6	343 199	79 84	4.6 4.1	1	18 28
41	881	223	221	221	•••	2	2		•••		216	15000	5.3	7	90	3.3	•••	
42	582	143	143	143	•••	•••	•••		•••	•••	142	18500	4.8	i	***	•••	ì	11
1333	4582	1376	1372	1372	•••	4	4		•••		1177	24000	<b>.</b> .					
2 3	285 281	88 83	88 83	88 83	•••	•••	•••	•••	•••		1171 52	24000	5.9 4.0	200 36	119 114	4•2 4•0	5	38 7
4 5	218 105	63 31	63 30	63	• • • •			***	•••		57 44	31000	4•1 5•4	26 18	123 115	4.0 5.0	• • • •	8
6	127	37	37	30 37	• • • •			•••	•••	•••	31 36	27000 26000	6.0	1	***	•••	***	***
7••• 8•••	129 102	37 33	37 33	37 33	***		***	•••	•••		35 32	25000 23000	6•4 6•2	2 1	•••	•••	***	***
9 10	146 136	39 34	39 33	39 33	***	••• 1	••• 1	•••	•••		39 34	24000 25000	6.4	•••	•••	***	•••	1
11	116	33	33	33	•••	•••	•••		•••		33	25000	6+6	•••	•••	***	•••	1
12	94 106	27 32	27 32	27 32	•••		•••	•••	• • •	••••	27	26000	6.4	•••	• • • • • • • • • • • • • • • • • • • •	***	***	1
14 15	80 90	31 28	31 27	31 27	•••	• • • •	•••	•••	•••	•••	32 29	24000 21000	6•3 5•8	2		***	•••	***
16 17	90 79	26 26	26	26	•••			:::	•••	•••	28 26	24000 24000	6.2	***	•••		***	***
18	85	24	26 24	26 24		• • • •	•••	•	***	***	25 24	24000 24000	6.4	1	:::		•	***
19 20	138 142	43 42	43 42	43 42	• • • • • • • • • • • • • • • • • • • •	• • •	***	• • • • • • • • • • • • • • • • • • • •	•••	•••	41 40	25000 23000	6.4	2 2			•••	***
21	127	40	40	40							38	21000	6.4	1			•••	•••
22	128 126	36 34	36 34	36 34	***	***	•••	•••	•••	•••	34 32	24000 22000	6.6 6.5	2		•••	•••	2
24 25	103 92	31 32	31 32	31 32	•••	***	•••	•••	•••	••••	29	23000	6.0	2	••••			i
26 27	100 122	28 36	28 36	28 36			•••	•••	•••	***	31 26	22000 24000	5.9 6.1	1	:::		··i	2
28	98 122	30 34	29	29	•••	1	1		• • •	•	34 30	23000 24000	6.3	2	:::		1	1
30	123	34	34 34	34 34	-::			•••	•••	***	33 34	24000 27000	6•2 6•5			:::	•	1
31 32	118 92	34 29	34 29	34		•••			•••		34	25000	6.3					
33	189	59	59	29 59			•••		• • •	-::	29 36	28000 36000	5.6	22	116	5.0	:::	
35	228 265	78 84	78 84	78 84	•		•	:::	•••	•••	39 47	•••	4.0 4.1	38 37	120 117	4.0 3.8	2	5 7
1339	1,,,,,										- 1			- "	'	7.0		•
1	1470 99	445 25	445 25	445 25		:::	***		•••	***	432 24	22000 25000	6.2	13	88	3.5	•••	5 2
3	25 81	7 24	7 24	7 24	:::	:::	:::		•••		_7	24000	6.1	•••	:::			***
4 5	88 91	26 28	26 28	26 28	:::		•••	-:::			24 25	23000 22000	6.4	i	***	***		
6 7	149 206	46 65	46 65	46 65	•••	• • • •	:::			:::	26 43	23000 19000	6.2	3	***	***	:::	***
8	130 134	42 39	42	42		:::	***		•••		64 42	19500 22000	6.0			•	:::	
10			39	39	•••	••••	•••	•••		•••	39	22000	6.2	•••	•••	•••	•••	***
11	156 127	45 42	45 42	45 42		•••	***	:::	• • • •	:::	41 41	25000 23000	6.3	4	:::	•••		***
12	184	56	56	56	•••	•••	•••	•••	•••	•••	56	22000	6.2		:::	•••		i
1341	3437	997	995	995		2	2				855	22000	6.0	137	114	4.0	6	24
2	110 141	30 38	30 38	30 38	:::		:::	• • •	•••	•••	21	26000	5.6	8	155	5.4	•••	1
3 4	89 155	28 57	28 57	28 57		• • • •	•••	• • • • • • • • • • • • • • • • • • • •	••••		28 24	23000 21000	5.8 5.8	10 4	119	4.5	2	<u>.</u>
5 6	40 52	12	12 16	12		• • •	:::		:::		17 12	19000 20000	5.8	40	117	3.3	2	•••
7	51 36	18	18	16 18	***				•••		16 15	23000 19000	6•3 5•0	•••			:::	***
10	95.	27	10 27	10 27	:::	:	***	***	•••		9 25	28000 24000	7.0 6.1	1 2			:::	***
12	42 25	15	13	13		2	2		•••		6	24000	4.2	8	107	3.4		2
14	245	68	68 68	11 68	•	:::	•••	•••	•••		49	18500	5.3	5	66	3.4	•••	•••
15	62 76	15 22	15 22	15 22	• • • •		•••	•••	••••	•••	14	31000	6.3	1	•••	••••		***
17••• 18•••	78 71	22 23	22 23	22	•••		***	***		:::	22 21	28000 23000	6.3		:::		•••	***
19 20	115 132	37 37	37 37	37		:::	•••	:::	***		22 35	20000	5.7 5.8	2	:::			2
21	96	27	27	37 27			•••	• • • •	:::	***	37 27	23000	5•8 5•7	::-	•••	•	•••	1
22 23	132 98	35 28	35 28	35	•••		•••	•••	••••		34	21000	5.9	1				2
	70	~- o §	-0 H	28	•••	••••	•••		••••	•••	27	22000	6.0	ī		••••		•••

## Table 2.—CHARACTERISTICS OF HOUSING UNITS, BY BLOCKS: 1960—Con.

				All bourin	og units	by condit	ion and n	lumbing				<del>* ; *                                 </del>	Occu	pied hou	sing units			***************************************
				Sound	ig units	by conditi		orating			Ow	mer occupi			ter occupi	ed		
Blocks within census tracts	Total popu- lation	Total	Total	With all plumb- ing facil- ities	Lack- ing some or all facil- ities	Total	With all plumb- ing facil- ities	Lack some of facili With flush toilet	or all	Dilap- idated	Total	Average value (dollars)	Average number of rooms	Total	Average con- tract rent (dollars)	Average number of rooms	Occupied by non- white	1.01 or more per- sons per room
24 25 26 27 28 29 30 31 33	131 53 70 201 63 23 24 77 130 147	37 13 18 56 18 6 4 23 36 42	37 13 18 56 18 6  23 36 42	37 13 18 56 18 6 ••• 23 36 42		# 6 0 # 6 0 # 6 0 # 6 0 # 6 0 # 6 0 # 6 0 # 6 0		•••			37 13 17 38 14 6 ••• 21 35	22000 29000 30000 18000 27000 22000 23000 22000	6.2 7.0 7.9 5.2 6.6 8.3  6.0 6.3 6.4	18 4 2 1	122	5.0		1 1 1 1 1 1 1 1 1 1 1 1 1 1 1 1 1 1 1 1
34 35 36 37	160 192 100 135	45 49 32 42	45 49 32 42	45 49 32 42	***	***			***	***	41 49 30 42	23000 23000 22000 21000	6.2 5.6 6.0	1	***		***	1
1347 6 7 8 9 14 16 17 18	10590 210 216 287 220 21 2062 108 131 452	3629 54 56 66 55 6 722 31 38 151	3627 54 56 66 55 6 722 31 38 151	3627 54 56 66 55 6 722 31 38 151		2	2	•••	# # # # # # # # # # # # # # # # # # #		377 54 56 65 54 6 46 31 37	23000 22000	5.4 5.9 6.0	3182 1 1 658 146	140	3.7  3.7  3.5	16	196 2 1 3 36 1 20
23 23 24 26	1975 643 1237 743 2285	664 211 403 251 921	664 210 403 251 920	664 210 403 251 920		1	1				3	***	***	208 399 239 901	144 149 143	4.0 4.0 3.9	3 3 2 3	20 14 45
1367 2 3 4 5 6 7 8	6561 16 53 6 27 80 92 59 78 63	1814 6 15 2 6 22 28 15 17	22 27 15 17	1810 6 15 6 22 27 15 17	•••	1	2			1	1412 4 11 6 19 20 14 17	16500 18500 20000 28000 27000	6-8 5-4 5-8 6-2 6-9		96	3.7		2
10 11 12 13 14 15 16 17	41 21 75 64 90 102 85 95 179	20 24 25 25 28	6 22 20 24 25 25 28 44	12 6 22 20 24 25 25 28 44		}					42	30000 33000 31000 2 33000 5 30000 2 28000 7 27000 2 20000	6.7 6.3 6.5 6.5 6.4 0 6.3 0 6.6	••				1 1 1
25 25 26 27 28 29 31 37	1885 513 162 160 173 174 157 160 127 742	132 39 38 43 44 43 46 51	132 39 38 43 44 44 43 45	39 38 43 44 43 46					***		130 34 34 42 44 44	1900 8 2000 3 2000 4 1950 2 1800 6 1700	5-1 0 5-6 0 5-6 0 5-6 0 5-4 0 4-7 0 4-8	4	1	7 3-:		1 1 1 2 2 3 2 4
40 41	559 342											8 1800 8 2000						
1377 3 4 5 6 7 8 9 10	68 85 79 101 617 321 489 713	180 24 28 180 92 133	18 26 24 28 3 180 2 92 3 133	16 26 28 180 92 133	3						1 2 1 2 1	8 2500 2 2500 9 2700 2 2800 1 2200	0 6.6 0 5.5 0 6.6 0 6.6 0 6.6	)	2 5 12 5 12 66 11 136 12 11 136 12	2 4. 7 5. 9 4. 7 4. 9 4.	6 2 3 0	2 13 1 13 1 17 2 27
12 13 14 15 16 17 22 23 24 25	133 137 126 138 137 939 893 741 628	3 33 3 33 7 35 9 25 9 25 1 19 8 17	2 32 3 33 5 35 5 35 6 25 6 22 0 189	33 35 35 36 37 25 25 22 18	2 3 5 6 6 9 9			1			333333333333333333333333333333333333333	2	00 6. 00 6. 00 6. 00 6.	5 2 3 1 1 1 2 2 4 1	1 1 1 1 47 122	22 4. 24 4. 20 4.	1 3	9 53 4 50 2 25

## Table 2.—CHARACTERISTICS OF HOUSING UNITS, BY BLOCKS: 1960—Con.

				All housi	ng units	by condi	tion and	plumbing			·		Occ	upied ho	sing unit	<del></del>		<del></del>
Dt1	ľ			Sound			Deter	iorating		T	0	wner occup			nter occup		T	Т
Blocks within census tracts	Total popu- lation	Total	Total	With all plumb- ing facil- ities	Lack- ing some or all facil- ities	Total	With all plumb- ing facil- ities	some	king or all lities No flush toilet	Dilap- idated	Total	Average value (dollars)	Average number of rooms	Total	Average con- tract rent (dollars)	Aa.	Occu- pied by non- white	I.01 or more per- sons per room
27 28 29 30 31 32 34	97 76 74 83 105 123 149 171 91	26 19 20 22 26 31 37 42 22	26 19 20 22 26 31 37 42 22	26 19 20 22 26 31 37 42 22			•••			•••	17 19 20 21 26 31 37 41	25000 26000 26000 23000 23000 21000 21000 25000 22000	6.0 6.2 6.0 6.3 6.0 5.8 5.6 6.2 5.9	9	125	4.9	2	2
1385 4 5 6 7 8 10	1816 10 20 68 68 176 114 62 30 44	471 4 16 15 41 28 18 8	470 16 15 41 28 18 8	469 16 15 41 28 17 8	1	1	1	0 0	•••	•••	439  16 15 41 28 18 8	29000 34000 31000 40000 28000 30000 28000 30000	6.8 7.1 7.1 7.8 6.9 6.8 7.6	6	118	5.2	1	2 **** *** *** *** *** *** ***
12 13 15 15 20 21 24	137 85 69 54 95 55 80 32 48 73	34 21 15 13 22 13 20 10 24 17	34 21 15 13 22 13 20 10 24 17	34 21 15 13 22 13 20 10 24 17			* B * * * * * * * * * * * * * * * * * *		000. 000. 000. 000. 000.		33 20 15 13 22 12 20 9 11	30000 40000 38000 33000 30000 28000 23000 23000 19500 28000	6.8 7.9 7.9 7.2 6.2 6.8 6.3 6.4 6.2	1			1	****
26 28 30 31 32 33 34 35	54 59 88 91 39 63 14 19 45	14 15 20 23 12 19 3 8 13	14 15 20 23 12 19 ••• 7 13	14 15 20 23 12 19 7 13		1	1	•••			14 15 20 22 12 16 ••• 6 10	23000 21000 23000 29000 29000 26000 22000 24000 20000	6.1 5.8 6.3 6.0 6.9 5.9 6.3 6.2 5.7	1				***
1399 2 3 4 5 6 7 8	*1901 29 54 67 81 90 93 **21 99	537 9 15 24 28 27 26	537 9 15 24 28 27 26	535 9 15 24 28 25 26 26	2					•••	505 8 15 24 26 23 25 26 28	22000 22000 24000 22000 22000 23000 21000 21000 21000	6.0 5.9 6.3 5.6 6.0 6.0 6.2 6.3	29	105	4.6		9
10 11 12 13 14 15 16 17 18	128 143 115 132 71 80 97 91 87	42 43 30 30 22 22 27 27 26 30	42 43 30 30 22 22 27 27 26 30	42 43 30 30 22 22 27 27 26 30							32 34 30 30 21 22 27 26 24 30	23000 28000 22000 22000 18500 21000 22000 21000 21000 22000	5.4 5.6 6.0 5.7 6.2 6.2 6.1	9 8	98	5.0	1	1
21	102 111	27 28	27 28	27 28	:::	:::	:::	:::	• • • •	:::	27 27	21000	6.0	•••		:::		2
1403 2 3 4 5 6 7 8	2814 91 137 121 120 135 174 140 238 184	737 26 37 31 29 33 40 39 60 50	737 26 37 31 29 33 40 39 60 50	736 26 36 31 29 33 40 39 60 50	1		•••	•••			694 26 35 25 28 32 40 38 58	21000 21000 19500 26000 26000 24000 20000 17500	6.1 6.7 6.1 6.5 6.5 6.3 6.1 6.0 5.6	35 2 4 1 1	99			23 *** 1 *** 1 *** 1 3 1 3 2
10 11 13 14 15 16 17 19 20	151 109 118 87 124 90 103 109 134 237	40 31 30 26 29 24 25 32 39 61	40 31 30 26 29 24 25 32 39 61	40 31 30 26 29 24 25 32 39 61						•••	38 27 25 28 22 29 38 61	17500 18500 24000 27000 22000 25000 24000 24000 23000 21000 17500	5 · 6 · 8 3 · 6 · 5 · 5 · 6 · 5 · 5 · 5 · 5 · 5 · 5	2 1 4 4 1	98	3.5		2 2 2 1 1 1 1 3 2

### Table 2.—CHARACTERISTICS OF HOUSING UNITS, BY BLOCKS: 1960—Con.

		=======================================		All housir	ng units	by condit	ion and p	lumbing					Оссі	pied hou	sing units			
<b>5</b> 1 .				Sound			Deteri	orating			Ov	ner occupi	ed	Ren	ter occup	ied		1.01
Blocks within census tracts	Total popu- lation	Total	Total	With all plumb- ing facil- ities	Lack- ing some or all facil- ities	Total	With all plumb- ing facil- ities	Lack some facil With flush toilet	or all	Dilap- idated	Total	Average value (dollars)	Average number of rooms	Total	Average con- tract rent (dollars)	Average number of rooms	Occu- pied by non- white	or more per- sons per room
1409 1 2 4 5 6 7 8 9	*1119 101 105 105 86 88 93 101 103	310 27 26 26 27 27 26 28 27 37	310 27 26 26 27 27 26 28 27 37	310 27 26 26 27 27 26 28 27 37		0 0		0 0	0 0 0 0 0 0 0 0 0 0 0 0 0 0 0 0 0 0 0	•••	264 22 26 25 25 26 26 23 23	22000 25000 26000 23000 20000 19500 21000 21000 24000 22000	6.4 7.1 7.5 6.4 5.8 5.9 6.5 5.9	45 4 •••2 2 2 3 14	113	4-5		5
11	123 *76	37 22	37 22	37 22	•••	• • • •	:::	• • •	•••	• • • •	24 20	21000 20000	6.2	13 2	126	5.2	***	•••
1409-1 2 3 4 5 6 7	2822 102 104 152 49 166 191 204 166 95	747 262 32 34 442 47 52 41 30	741 26 32 35 14 47 48 41 30	741 26 32 35 14 42 47 48 41		1 2	1	0 0		2	700 26 26 35 12 36 46 46 38 28	19500 25000 27000 21000 24000 20000 12500 15000 18500	6.2 6.0 5.3 6.1 6.3 6.1 5.9 5.9 6.1 5.7	44 6 2 6 1 6 2 2	106 116  99 	4.1 4.2  4.2 4.3	1	30 2 2 2 3 4 2
10 11 12 14 15 16 17 18	92 55 9 100 119 98 109 107 42	25 24 27 26 26 31 11 25	25 16 24 27 26 26 31 11 24	25 16 24 27 26 26 26 31 11 24				0 0		•••	24 14 24 27 26 26 26 31 11 20	19000 19000 16500 19500 18500 18000 22000 24000 22000	5.9 4.9  5.4 6.5 6.0 6.7 7.0 5.7	1 2		3.0		1 2 1 2
21 22 23 24 25 26 28 31 33	112 16 40 94 129 73 61 34 83	31 13 27 35 18 12 10 25 2	31 13 27 35 18 12 10 25	31 13 27 35 18 12 10 25					•••	•••	28 11 27 31 18 12 10 23	24000 21000 22000 22000 14500 16000 21000	6.6 6.4 5.9 6.2 6.5 6.1 6.9 6.8	2	•••		1	1 1 2 2
35 36	50 85	13 24	13 24	13 24	•••	•••	:::	•••	•••	:::	13 23	23000 22000	7•2 7•0	· · i	***	•••		•••
1417 2 3 4 5 6 7 8	4611 105 159 179 155 28 89 98 104	1316 34 45 49 46 7 31 30 34	1314 34 45 49 46 7 31 30 34	1313 34 45 49 46 7 31 30 34		2	2		•••	•••	1077 24 42 43 44 7 30 28 30 7	21000 23000 18000 19000 21000 25000 19000 20000 18500 18500	5.9 5.8 6.2 6.7 6.9 6.6 5.7 5.9 5.8	229 8 2 4 1 1 1 1	125	4.0	2	38 2 2
10 11 12 13 14 15 16 17	70 88 97 73 16 125 149 145 160	21 31 34 27 5 43 48 42 38 26	21 31 34 27 5 43 48 42 38 26	21 31 27 5 43 48 42 38		•••		•••	•••		21 30 34 26 5 38 48 39 37 23	18000 18000 19000 19000 19500 18500 22000 25000	6.8 5.6 5.6 6.2 6.5	1 1 4	•••		***	1
20 21 22 25 26 27 28 29	91 56 29 3 37 69 100 67 24	24 16 10 1 11 20 30 15 6 26	24 16 10 11 20 30 15 6	24 16 10 11 20 30 15 6		•••					21 16 10 8 19 30 15 6	20000 24000 18500 31000 28000	5.5 5.6 5.1 6.4 6.3	3	•••			1
31 32 33 34 35 36 39 40	116 25 151 123 67 26 97 96 82	29 38 34 18 6 26 25 23	29 8 38 34 18 6 26 25 23	29 8 38 33 18 6 26 25 23	1	•••		•••			26 7 38 32 18 6 25 24 23	18500 18000 20000 21000 23000 25000 25000	4.6 5.2 5.4 6.3 6.5 6.5	2 	***	:::		•••

#### Table 2.—CHARACTERISTICS OF HOUSING UNITS, BY BLOCKS: 1960—Con.

	1			All housin	ng units	by condit	ion and p	lumbing	· · · · · · · · · · · · · · · · · · ·				Occi	pied hou	sing units			~~~
253. 3				Sound			Deteri	orating			Ow	ner occupi	ed	Ren	ter occup	ied		1,01
Blocks within census tracts	Total popu- lation	Total	Total	With all plumb- ing facil- ities	Lack- ing some or all facil- ities	Total	With all plumb- ing facil- ities	some	king or all ities No flush toilet	Dilap- idated	Total	Average value (dollars)	Average number of rooms	Total	Average con- tract rent (dollars)	Average number of rooms	Occu- pied by non- white	or more per- sons per room
42 43 44 45 47 48 49 50	240 201 136 73 15 52 100 59 85	64 52 36 20 54 24 24 24	64 52 36 20 34 24 24 24	64 52 36 20 3 14 24 23 24	***	2	2	   	000 000 000 000 000		10 20 3 8 23 24 24	27000 26000 21000 19000 20000	4.9 6.1 6.0 6.3 5.9 6.1	54 52 26 14 16	125 131 125  124 131	4.0 4.0 4.0 4.0	***	4 5 3 
52 1417-1 2 3	156 3. 131 22	24 46 1 38 7	46 38 7	46 38 7	•••	•••	•••	•••	•••	•••	40 35 4	25000 25000 26000	7•2 5•7 5•7	6 3 3	96	4.3	•••	***
1429 2 3 4 5 7	4039 84 20 114 168 165 163 142 123	1130 20 5 30 46 49 43 44 34	1126 20 5 30 46 49 43 44 34	1122 20 5 30 46 49 43 44 34	4	   	4				948 20 5 28 37 37 34 37 26	22000 21000 24000 19000 21000 21000 21000 21000	6.2 6.1 5.8 6.0 5.8 5.9 5.6 5.7	176 2 8 11 8 7 8	101 180 182 64 78 104	3.8  3.9 3.1 3.8 5.6 4.4	2	43 1 1 1 2 3
10 11 12 13 14 15 16 19	96 164 210 165 115 179 160 92 111	32 39 60 48 37 48 53 29 29	32 39 60 47 37 47 52 29 29	32 39 60 47 37 45 52 29 29	2	1	1		•••		24 39 54 22 28 45 36 20 26 23	24000 21000 20000 28000 24000 20000 26000 24000 21000	5.1 7.0 7.1 6.5 6.7 7.0 7.0 5.8 6.5 6.3	8 6 25 8 3 17 9 3	71 79	3.9 4.3 4.6 2.9 4.3		2 100 3 100 100 100 100 100 100 100 100 1
21 22 23 24 25 26 27 28 29	24 36 85 117 67 172 116 99 128 83	5 12 25 31 20 42 29 29 32	5 12 25 31 20 42 29 28 32	5 12 25 31 20 42 29 28 32		1	1		•••		5 11 23 28 17 41 27 27 27 32 21	22000 21000 20000 24000 18000 21000 23000 19500 26000	7.0 5.3 5.9 5.8 6.2 6.1 6.3 6.2 5.6	1 2 2 3 1 2 2		**************************************		1 3 1 2 1 1 1 1 1 1 1 1 1 1 1 1 1 1 1 1
31 33 34 35 36 37 38	141 50 104 11 68 142 151 80	37 15 25 3 19 41 44 26	37 15 25 19 41 44 26	37 15 25 19 41 42 26	2	•••	•••	•••	•••		34 14 23 15 29 31	27000 24000 25000 26000 25000 21000 19500	6.3 5.9 6.3 6.4 7.3 6.1 5.8	3 1 2 4 12 13 2	74 85	3.1 2.8		1 3 4
1435 2 3 4 5 6 7	2284 139 85 83 124 102 86 103 152 174	671 42 26 28 36 31 29 29 40 55	670 42 26 28 36 31 29 29 40 55	669 42 26 28 36 31 28 29 40 55	1		1		•••	0 0	574 42 26 28 35 27 22 21 34	2000 22000 22000 20000 21000 22000 21000 22000 16500	6.0 6.2 6.3 5.9 6.3 5.9 5.7 5.3	94 ••• 1 3 7 8 6	141  91 177 99 69	3.6  4.4 3.6 3.8 3.3	1	30
10 12 13 14 15 16 17 18 20	146 188 213 148 87 75 85 87 89 97	50 56 56 43 21 21 24 25 26 26	55 56 43 21 21 24 25 26	50 55 56 43 21 21 24 25 26 26		1	1	•••			36 42 46 31 20 17 22 25 25 26	15500 17500 19500 22000 25000 24000 21000 22000 22000	6.1 5.7 5.9 5.5 6.2 6.1 6.0 6.2 6.0	13 14 10 12 1 4 2	91 183	3.2 3.6 3.9 		4 3 2 1 
1441 2 2 3 4 5	3851 89 109 125 225 301 137	1175 22 27 32 76 96	1172 22 27 32 76 96	1164 22 27 32 76 96	8	3	3		•••		577 22 26 29 6 22 24	21000 24000 21000 19000 20000 17500 17500	5.9 6.1 6.1 5.9 6.2 5.3 5.5	579 ••• 1 2 67 69	113  110 108	3.4 3.4 3.8 3.9	3	105 *** 1 8 7

#### Table 2.—CHARACTERISTICS OF HOUSING UNITS, BY BLOCKS: 1960—Con.

				All housin	ng units	by condit	ion and p	lumbing				· · · · · · · · · · · · · · · · · · ·	Осси	pied hou	sing units			
				Sound			Deterio	orating			Ow	ner occupi	ed	Ren	ter occup	ied		1.01
Blocks within census tracts	Total popu- lation	Total	Total	With all plumb- ing facil- ities	Lack- ing some or all facil- ities	Total	With all plumb- ing facil- ities	Some facil With flush toilet	or all	Dilap- idated	Total	Average value (dollars)	Average number of rooms	Total	Average con- tract rent (dollars)	Average number of rooms	Occu- pied by non- white	or more per- sons per room
7.,. 8 9 10 11 12 13 14 15	106 200 367 464 445 150 90 56 82	35 65 116 155 143 19 27 18 25	34 65 116 155 143 38 19 27 17	34 65 115 152 143 38 19 27 17	1 3	1	1			0 0 0 0 0 0 0 0 0 0 0 0 0 0 0 0 0 0 0	23 38 26 2 11 38 19 25 17	16000 17500 20000 20000 20000 24000 22000 23000 23000	5.2 4.8 5.0 5.0 6.0 6.7 6.9	12 26 90 152 128	112 136 111 105 129	3.9 3.7 3.3 3.3 3.4		3 4 12 26 37 
17 18 19 20 21 22 23 24 25	173 60 55 45 55 84 113 106 149	50 16 19 13 19 23 33 33 36	50 16 19 13 19 23 33 33 36	50 16 17 13 19 23 33 31 36	2	0 0 0 0 0 0 0 0 0 0 0 0 0 0 0 0 0 0	0 0 0 0 0 0 0 0 0 0 0 0 0 0 0 0 0 0	0.0 0 0.0 0 0.0 0 0.0 0 0.0 0	0 0 0 0 0 0 0 0 0 0 0 0 0 0 0 0 0 0 0	0 0	45 16 15 13 17 19 31 32 36	23000 22000 22000 25000 20000 26000 21000 22000 25000	7.2 6.2 6.5 6.5 6.2 6.1 6.0 6.3	4 3 1 4 2	0 0 0 0 0 0 0 0 0 0 0 0 0 0 0 0 0 0	***		1 2
1447 2 3 4 5 7 8	*2374 38 51 23 196 *94 118 126 163	741 12 20 8 54 52 41 39 42	626 11 15 7 33 50 38 30 33	616 11 15 7 32 50 36 28 33	10	87 4 1 19 1 3 4 8 5	74 4 1 16 1 2 3 7 5	13		28 1 1 2 1  5	432 6 7 6 30 16 16 18 23	16500 16000 15500 13000 12500 15000 14000	5.4 5.2 4.7 5.0 5.4 5.0 5.7 5.6 5.7	244 6 13 2 24 8 24 20 17	77 59 64 70 130 64 57 68 53	3.9 4.2 3.8 3.8 4.5 3.8 4.5 4.3	249 2 3 45 10 11 10 13 22	73 2 2 1 8 3 5 9 3
10 11 13 15 16 17 18 19	26 **122 51 208 58 170 9 63 36 *115	7 29 16 59 17 48 4 16 7 26	2 21 16 59 16 39 10 7	2 21 16 59 16 37 10 7	2	57	56	1	•••	3	2 22 8 48 11 39 10 6	14000 13500 16500 12500 16000 16000 16000 17500	5.5 5.4 5.3 5.2 5.7 6.1	5 7 11 5 8 ••• 6	68 102 85 53 49	4.2 4.6 4.0 3.5 3.5 3.9	7 22  6 39  12 5	241327
21 22 23 24 25 26	64 66 10 26 129 180 128	27 25 4 10 36 57 43	12 18 7 36 57 42	11 18 7 36 57 42	1	6	5	4	•••	3	13 12 7 28 31 28	10000 17000 15000 18500 20000 38000	4.8 5.0 7.6 5.8 5.0 4.9	8 8 1 6 25 14	113	3.9 4.0 5.7 3.7	15	1 3  2 4
1451 2 3 4 5 6 7 8	*1365 57 169 197 205 **100 124 74 155	386 18 48 56 61 19 37 22 46	384 18 48 56 61 19 37 22 46	384 18 48 56 61 19 37 22 46		1	1	0 0 0 0 0 0 0 0 0 0 0 0 0 0 0 0 0 0		1	294 10 31 43 35 17 29 22 33 5	21000	7.3 6.2 6.0 5.6	89 8 15 13 25 2 8	91 99 101 115 75	4.4 4.7 4.5 4.4 3.3	1	14 2 2 3 1 3
10 12 13 14 15	21 15 54 58 65	6 3 12 16 18 19	12 16 18 19	6 12 16 18 19	•••	•••		0 0 0 0 0 0 0 0 0 0 0 0			12 14 18 18		6.5 5.9 6.3	2	***	***	* 4 * 0 * 0 * 0 * 0 * 0 * 0 * 0 * 0 * 0	1
1451-1 2 3 4 5 6 7 8	2302 108 73 92 55 54 25 16 77 72	680 37 19 24 16 24 9 5 21	660 30 19 24 16 24 9 4 20	16 24 7 4 20	15	8 4	5	3		12 3	492 22 17 22 16 13 3 18	13500 21000 20000 20000 20000	5.9 5.8 5.7 5.8 5.5	6 2 3	65 77	3.0	36 4 ••• 3 8 4 2	8 2 3 2 2
10 11 12 13 14 17 19 20 21	37 117 29 11 77 61 176 126 21 17	20 31 7 2 19 15 49 45 5 49		31 45 15 48 45	***	1	•••	•••	0 0 0 0 0 0 0 0 0 0 0 0 0 0 0 0 0 0 0 0	3	10 24 4 15 14 18 7	16000 16000 21000 19500 22000	5.8 5.6 6.3 5.7 5.4	5 3 3 3 3 3 5	102	3.8	1 1 1 3	3

#### Table 2.—CHARACTERISTICS OF HOUSING UNITS, BY BLOCKS: 1960—Con.

			,	All housin	g units	by condit	ion and p	lumbing				- 100	Occu	pied hou	sing units			
Blocks				Sound			Deteri	orating			Ov	ner occupi	ed	Ren	ter occup	ied		1.01
within census tracts	Total popu- lation	Total	Total	With all plumb- ing facil- ities	Lack- ing some or all facil- ities	Total	With all plumb- ing facil- ities	Lac some facil With flush toilet		Dilap- idated	Total	Average value (dollars)	Average number of rooms	Total	Average con- tract rent (dollars)	Average number of rooms	Occu- pied by non- white	or more per- sons per room
24 25 26 27 28 29	139 137 140 125 146 131 115	42 40 37 41 36	42 41 40 37 41 35 33	42 41 40 37 41 35 33	•••	1	1				36 32 33 35 37 29	17500 20000 23000 18500 16000 16000 17500	5.8 5.8 5.4 6.1 6.8 6.1	6 9 7 1 4 5	79 74 93	3.5 3.4 3.9	1- *** *** ***	2 3
1459 2 3 4 5 6 7 8 9	2980 98 133 101 161 108 114 220 220	884 31 42 33 50 37 34 63 62 46	674 29 42 33 50 37 34 63 62 46	671 29 42 33 50 37 34 63 62	3	210	210	000	1 · · · · · · · · · · · · · · · · · · ·		693 15 29 29 42 31 33 40 45	19000 28000 19000 17500 18000 24000 24000 17000 18000 20000	6.2 5.6 6.4 6.6 5.7 5.5 6.0 6.2 6.0	182 16 12 4 8 5 1 22 16	90 83 73 76 67 102 120	4.1 5.1 4.6 2.9 4.0 3.1 5.9		33 *** *** 3 *** 1 q
10 11 12 13 14 15 16 17 18	138 77 135 172 33 161 140 151 159 29	41 26 38 47 56 42 47 42 6	41 26 38 26 9 53 22 17 12	41 24 38 26 9 52 22 17 12 5	1	21 3 20 30 30	21 20 30 30 30	0 0 0 0 0 0 0 0 0 0 0 0 0 0 0 0 0 0 0			33 20 32 43 8 31 35 41 39	18000 21000 20000 18500 20000 18500 17000 19000 24000	6.6 5.7 6.5 6.6 5.6 5.7 6.4 6.8	5 6 4 1 25 7 6 2	81 86 93  124 97 80	3.6 3.8 4.5 4.0 4.9 3.5	1	1 1 1 1 2
20 21 22 23	208 125 35 93	60 32 12 28	11 8 1 9	11 8 1 9	•••	49 24 11 19	49 24 11 19		:::		44 28 10 19	17500 16500 19000 17000	6.1 6.4 5.4 5.7	16 4 2 9	78 103	3.8	100	3 4 1
1463 2 3 4 5 6 7 8 9	2655 71 92 681 151 190 40 281 106	845 24 29 204 45 69 12 96 34	836 22 29 203 45 69 12 94 34	836 22 29 203 45 69 12 94 34	**** **** **** **** ****	1	2			000 000 000 000 000 000	331 17 23 86 19 10 7 18 23	21000 22000 21000 21000 21000 20000 21000 20000	6.2 6.8 6.4 6.0 6.1 5.8 6.0 6.6 6.3	496 6 115 26 59 5 76 10	112 81 113	4.2 4.5 3.8 4.3 3.5 3.8 3.3	16	74 111 29 5 5 13
11 12 13 14 15 16 21 22	175 36 127 148 133 15 41 129 43 44	46 14 40 39 63 5 14 31 16	31 16	46 14 40 39 63 5 11 31 16		3	3	•••	000	000	17 9 11 10 5 3 12 27 9	20000 17500 20000 20000	7.2 5.2 5.9 6.5 4.8 5.4 6.6 5.9	29 55 28 29 55 2 1 4 1 7	113	3.4 3.9 4.0 2.9		55
1467 2 3 4 5 8 9	*2824 17 10 318 146 78 111 83 112 775	1068 8 4 142 75 24 42 29 45 302	6 142 74 24 40 29	1041 6 142 73 24 39 29 45 301	1	16 2 1	11 11 2 2	5	0.00		256 33 20 14 17 21 19	20000 22000 23000 24000 23000	6 • 5 7 • 8	756 4 94 28 8 23 7 24 297	113 103 116 109 111	3.4 3.9 3.6 4.0 4.6		79 101 5 3 2
11 12 13 14 15 18 19 20	*87 56 116 103 175 45 99 63 161	17 16 43 39 62 15 26 18 63	36 37 60 15 24 14	17 16 34 37 60 15 24 14 63	2	2 1 1 2 4	1 2 1	***	0 0 0 0 0 0 0 0 0 0 0 0 0 0 0 0 0 0 0 0	5	10 5 10 15	17500 13500 18000	6.0 4.8 6.4 5.4 5.5	4 7 32 24 52 10 16 3 60	62 81 88 71 125	4.9 4.5 4.2 3.9 5.3 5.6	5	1 1 7
22 23 24	57 48 67	20 15 23	15	20 15 23	•••	•••		***	•••		14 9 12	17000	5.8	6 6 11	77	3.5		:::
1471 2 3 4 5 6 7	*2218 20 36 48 96 42 85	28 14 25	7 11 14 28 14 25	25	***	1 0 0 0 0 0 0 0 0 0 0 0			0 4 9 0 4 9 0 4 9 0 4 9		25 12 19	20000 21000 21000 22000 20000 20000	6.0 6.1 6.4 6.4 6.3 5.7		61	4.6		21

## Table 2.—CHARACTERISTICS OF HOUSING UNITS, BY BLOCKS: 1960—Con.

-				All housi	ng units	by condi	tion and p	olumbing					Осс	upied hou	sing units			
				Sound			Deteri	iorating			Ov	vner occupi	ed	Rer	iter occup	ied	I	
Blocks within census tracts	Total popu- lation	Total	Total	With all plumb- ing facil- ities	Lack- ing some or all facil- ities	Total	With all plumb- ing facil- ities	some	king or all lities No flush toilet	Dilap- idated	Total	Average value (dollars)	Average number of rooms	Total	Average con- tract rent (dollars)	Average number of rooms	Occu- picd by non- white	or more per- sons per room
9 10 11 12 13 14 15 16 17	118 66 51 37 97 97 121 31 44	53 26 27 11 34 17 38 10 12 9	53 26 25 11 33 17 37 10 12 8	53 26 25 11 33 17 37 10 12 8		1	2	0 0		•••	11 8 4 8 13 10 18 10 11 8	16000  28000  19500 11000 22000 22000 19500	6.1 5.6 6.4 5.7 6.4 5.7 5.6 6.5 7.4	42 18 17 2 17 7 19	96 92 79 108 100 104	3.7 3.8 3.8 4.9 4.1 4.2		1 2 1 1 1 2 1
19 21 22 23 25 26 27 28	52 37 22 15 81 87 82 140 145	15 15 6 4 20 27 23 36 35 35	15 13 6 20 27 23 36 35	15 11 6 20 27 23 36 35 35	2	2	2	0 0 0 0 0 0 0 0 0 0 0 0 0 0 0 0 0 0	0 0 0 0 0 0 0 0 0 0 0 0 0 0 0 0 0 0 0		11 45 18 24 22 35 34	20000 20000 23000 23000 18500 18500 18500	6.5 5.2 6.1 5.7 6.3 6.0 6.0	4 10 1  2 1 1 1 1	70	3.0		1 2
29 30 31 32	*166 51 97 83	50 10 24 23	50 10 24 23	50 10 24 23	•••	•••	•••	•••	•••	•••	46 10 24 23	16000 17000 17500 17500	5.7 7.3 6.9 6.4	4 •••	•••	•••	•••	2
1479 7 8 9 10 11 12 13 15 16	436 101 24 25 15 53 46 48 68 13	152 47 9 7 8 15 15 17 4	152 47 9 7 8 15 15 13	151 47 9 7 8 15 15 13 17	1			•••			101 8 8 7 6 14 14 10 17	25000 30000 28000 27000 28000 23000 21000 18000 31000	7.6 9.1 7.3 8.7 7.8 7.0 6.5 8.6	46 38 1	108	4.4	•••	1
27	3	3 2		***	•	:::		:::			:::	•••	:::	:::	:::	•	***	:::
1479-1 4 5 6 7 8 9 10	3405 25 41 12 199 11 22 3 9	1000 7 14 4 73 2 8 1	913 7 11 71 8	909 7 11 71 8		83 3 2	3		1	14	751 7 14 7	17500 23000 25000 23000 23000 24000	6.7 7.3 7.7 7.1 6.5	218	106	4-1	9	43
26 28 29 30 31 32 33 34 35	45 96 50 11 75 55 33 81 71 28	17 25 18 2 18 12 10 21 19	17 25 18 17 11 10 20 18	17 25 18 17 11 10 20 18 8	•••	1 1	1 1				1 25 12 16 12 8 20 16 8	25000 19000 19000 11000 17500 17500 19000 17000	7.0 5.8 6.3 6.4 6.1 6.3 7.5	16 4	77	4.2	1	3 1 1 1 1 2
37 38 39 40 41 42 43 44 45	41 270 80 49 44 16 36 139 95	12 69 20 10 11 4 12 43 32	12 61 18 6 11 12 28 31	12 61 18 6 11 12 28 31	***	8 2 4  15 1	8 2 4  15 1				12 64 18 10 11 •• 12 33 31 16	21000 17000 22000 26000 27000 20000 21000 20000 20000	5.8 6.3 6.9 8.5 7.5 7.6 7.2 7.1	5 2	98 ••• ••• 73	4.4    3.9	2	3
47 48 49 50 51 53 54 55	74 57 79 113 27 105 140 173 185 233	19 15 22 43 8 27 43 46 62	16 15 4 41 7 23 40 42 41 55	16 15 4 41 7 23 40 42 41 55		3 14 2 1 4 3 1 5 7	3 14 2 1 4 3 1 5 7			4	18 13 7 17 8 24 33 42 45 60	22000 18000 19000 17500 12500 12500 12000 13500 12500 12000	6.7 7.5 5.0 5.8 6.4 6.8 6.5 6.7	1 15 20 3 2	73 50	4.8	2 1	22 2 1 5 4 2
58 59 60 61 62 63 64	177 37 96 56 83 40 6	48 11 34 25 31 19	47 11 34 25 31 19	47 11 34 25 31 17	2	1	1	•••		• • •	43 11 28 9 11	13000 21000 22000 21000	6.4 6.4 6.6 7.3 5.5	4 6 16 19 16	91 97 111 49	3.7 3.8 3.7 4.3	• • • • • • • • • • • • • • • • • • • •	3 1

#### Table 2.—CHARACTERISTICS OF HOUSING UNITS, BY BLOCKS: 1960—Con.

===-		<del></del>		All housin	ng units	by condit	ion and p	lumbing					Оссі	ipied hou	sing units		The state of the s	
				Sound			Deteri	orating			Ov	vner occupi	ed	Ren	ter occup	ied		
Blocks within census tracts	Total popu- lation	Total	Total	With all plumb- ing facil- ities	Lack- ing some or all facil- ities	Total	With all plumb- ing facil- ities	Lack some facil With flush toilet	or all	Dilap- idated	Total	Average value (dollars)	Average number of rooms	Total	Average con- tract rent (dollars)	Average number of rooms	Occu- pied by non- white	I.01 or more per- sons per room
65	19	5	5	5	• • •	•••	•••	•••	•••	•••	4	,		1	•••	•••	•••	•••
1483 2 3 4 5 6 7 10	*2011 6 17 3 27 17 21 48 3	589 3 4 1 9 5 6 1 4 1	575 9 5 6 14	574  9 5 6 14	1	9	9				546  9 4 6 14	35000 35000 36000 30000	7.9  8.4  9.7 7.1	29	104	6-1	7	6 
12 13 14 15 16 22 24 25	43 15 19 21 6 59 3 46 20 21	15 3 6 7 4 18 1 16 6	15 6 7 18 16 6	15 6 7 18	***	0 0					12 6 6 6 18	29000 40000 42000 27000 33000 40000	6.9 8.8 9.2 7.6 7.5 7.7		***			fas 00p 10s 1sc 1sc 1sc 1sc 1sc 1sc 1sc 1sc 1sc 1s
27 28 29 30 31 32 34 35	18 15 14 39 83 75 46 **12 32	5 4 4 10 22 22 12 7 8	5 10 22 22 12	10 22 22 12 7	1			0 0			5 10 20 22 10	35000 28000 27000 34000 34000 40000	10.0 9.2 7.3 7.4 8.6	2			1 0 0	100
37 38 39 40 41 42 43 45	17 27 51 108 19 28 29 25 15	5 9 13 32 8 11 9 6 5	5 9 13 32 8 11 9 6 5 7	5 9 13 32 8 11 9 6 5	***	•••					5 8 13 29 6 11 8 6 5	39000	9.6 7.6 9.3 7.4 7.0 8.3 9.5 8.8 9.0	2		•••		10 mm
47 48 49 51 52 53 55	28 20 36 47 27 58 54 36 25 8	9 8 10 10 10 20 15 9 8	10 10 20 15 9 8	9 8 10 10 20 15 9 8			•••				9 8 10 10 9 19 15 9	24000 31000 30000 33000 34000	9.8 6.0 7.6 6.4 7.8 8.5 8.6 8.4 9.3	1	000			4 b 4 c 4 c 4 c 4 c 4 c 4 c 4 c 4 c 4 c
57 58 59 60 61 63 64 65	23 15 30 7 18 17 26 39 21	4 4 11 1 2 6 6 6 10 7	11  6 6 6	6 10	***	•••	4	•••			6 6 6 10	27000 38000 36000 25000	8.3  9.8 7.5 9.5 7.4	2	• • •	***	101 001 001 001 001 001 001	1 0 1 0 1 0 1 0 1 0 1 0 1 0 1 0 1 0 1 0
77 78 80 81 82	76 25 42 164 37 40	24 6 12 44 9	6 12 42 9	12 42 9	•••	2	2			•••	12 36	19000 19000 19000 20000	5.8 5.6 5.6	7	68	4.9	***	411
1507 2 3 4 5 6 7 8	102 105 71 **23 21 25 28	24 29 19	24 29 19 6 7 5	24 27 19 6 7	2	•••	1				21 22 16	22000 25000 23000 23000 24000 30000 28000	6.3 7.2  8.4 8.6 8.6	2	120	4.4		2
11 18 19 20 21 22	87 45 52 40 50	11 13 12 18	31 14 5 8 2 12 3 17	14 8 12		5	5	• • • •	• • •		17 12 12 11	25000 231000 227000 29000 26000	6.8 9.3 8.2 7.2		152	3.4		444

## Table 2.—CHARACTERISTICS OF HOUSING UNITS, BY BLOCKS: 1960—Con.

===				<del></del>	All housi	ng units	by condi	tion and p	olumbing				7-1-1-1-1-1	Осс	upied hou	sing units			
					Sound			Deteri	orating			O	wner occup	ied	Rer	iter occup	ied		
	Blocks within census tracts	Total popu- lation	Total	Total	With all plumb- ing facil- ities	Lack- ing some or all facil- ities	Total	With all plumb- ing facil- ities	some	king or all ities No flush toilet	Dilap- idated	Total	Average value (dollars)	Aver- age num- ber of rooms	Total	Average con- tract rent (dollars)	Average number of rooms	Occu- pied by non- white	or more per- sons per room
	24 25 26 27 28 29 30 31 32	44 70 72 68 114 99 67 84 115	10 19 18 26 32 30 19 18 29	10 18 17 25 32 30 19 18 28 30	10 18 17 25 32 30 19 18 28 30		1	1	1	0 0	1	10 18 18 19 31 29 19 18 28	22000 20000 15500 13500 21000 21000 18500 18000 20000 22000	6.1 5.8 5.8 5.8 6.0 6.1 5.8 5.7 6.1	7	66	4.4		1 1 1 5 5
	34 35 36 37 38 40 41 42	84 24 26 49 14 86 58 56 95 41	23 7 7 12 4 34 17 16 24 12	22 7 7 12 34 17 16 24 12	21 7 7 12 34 17 16 24 12	1						21 7 7 12 11 17 16 24 12	26000 28000 28000 26000 29000 29000 28000 26000 26000	7.0 7.0 8.0 8.1  7.4 6.7 6.6 7.2 8.2	22	132	3.6		1
	44 45 46 47 48 49 50 52 53	20 64 144 151 73 60 67 100 73 69	7 16 37 39 19 18 17 25 17	7 16 37 39 19 18 17 25 17	7 16 37 39 19 18 17 25 17			•••				7 15 35 36 19 17 17 24 17	33000 31000 22000 21000 21000 22000 23000 23000 24000 22000	6.4 7.3 6.6 6.3 6.4 6.1 6.5 6.1 6.3	1 2 2	•••		•••	2 2
	54 55 56 57 58 59 60	47 30 35 75 49 20 45 15	12 7 10 20 15 7 9	12 7 10 20 15 7 9	12 7 10 20 15 7 9	•••						12 7 10 18 15 7 8	23000 27000 22000 21000 29000 25000 36000 30000	6.4 7.0 5.8 6.3 7.1 6.4 7.1 7.6	2	•••	•••	•••	1
150	7-1 2 3 5 6 7 8 9	2919 69 51 126 23 141 77 125 37	852 29 23 34 6 41 27 33 12	842 29 22 33 6 41 22 33 12	834 29 22 33 6 41 22 33 8	8	9	9 1 1 1  5			1	744 6 3 32 6 37 9 31 5	24000 17500 13000 20000 22000 18500 25000	6.6 5.8 6.6 5.8 6.2 6.6 6.8 9.2 6.6	93 19 19 1 1 4 15 1 7	85 51 95 98	4.0 3.5 3.9  4.5	5	19 3 1
	11 12 13 14 15 16 17 18 20	151 117 30 46 168 42 6 19 9	42 35 11 15 43 12 4 7 3	42 34 11 15 43 12 7	38 34 11 15 43 12  7	4	1	1				38 33 11 15 41 12 ••• 7	20000 21000 24000 21000 26000 27000 29000 26000	6.6 6.2 6.3 7.0 6.6 7.5 6.7	1			1	1 2
	21 22 23 24 25 26 27 28 29	13 58 79 107 42 97 99 38 77 84	3 19 23 28 12 31 32 11 19 20	18 23 28 12 31 32 11 19 20	18 23 28 12 31 32 11 19 20			•••			1	18 22 27 12 30 30 10 19	25000 26000 27000 25000 18500 23000 24000 29000 26000	6.4 6.7 7.1 6.6 5.9 6.1 6.5 7.4 6.6	1 1 2 1	•••			
	31 32 33 34 35 36 37 38 43	52 66 82 59 53 128 56 7 46	19 16 21 16 13 34 17 5 12	19 16 21 16 13 34 17 5 12	19 16 21 16 13 34 17 5 12							14 16 20 16 13 34 16 3 12	28000 28000 24000 26000 28000 33000 32000 25000 26000	7.4 6.9 6.3 6.4 6.9 7.5 7.5	1	81	3.8	1	1 2
	44 45 46 47 48	51 64 53 43 33 39	13 17 16 14 11	13 17 16 14 11	13 17 16 14 11	•••		•••	•••			13 17 16 14 10	29000 28000 23000 20000 22000 23000	7.8 6.5 5.9 5.9 6.1 6.3	1	•••	•••	•••	1 1

#### Table 2.—CHARACTERISTICS OF HOUSING UNITS, BY BLOCKS: 1960—Con.

			<del></del>	All housir	g units	by condit	ion and p	lumbing					Oceu	pied hou	sing units	<del></del>		
n	.			Sound			Deteri	orating			Ow	ner occupie	ed	Ren	ter occup	ed		1.01
Blocks within census tracts	Total popu- lation	Total	Total	With all plumb- ing	Lack- ing some or all	Total	With all plumb- ing	Lacl some facil With	or all ities	Dilap- idated	Total	Average value	Aver- age num- ber	Total	Average con- tract	Aver- age num- ber	Occu- pied by non-	or more per- sons
				facil- ities	facil- ities		facil- ities	flush toilet	No flush toilet		L	(dollars)	of rooms		rent (dollars)	of rooms	white	room per
1529 14 24 3 5 6	*3727 749 411 619 *680 506 62	1093 212 116 168 190 135	1093 212 116 168 190 135 17	1092 212 116 168 189 135	1  1	• • • •			0 0 0 0 0 0 0 0 0 0 0 0 0 0 0 0 0 0 0	***	1007 210 116 168 177 135	26000 29000 27000 23000 21000	4.7 4.4 4.3 4.4 4.9 4.7 6.6	8 2 4	101	4.8	2	81 18 11 14 13
9 18	75 457 10	18 122 7	18 122 7	18 122 7	• • •			***	• • • •	:::	17 121 3	22000	6.2 4.6	1	***	:::	1	15 15
19 20 21 22 29	45 42 31 19 17 4	21 9 9 7 54 8	21 9 9 7 54 8	21 9 9 7 54 8	•••	***				•••	11 9 9 7 6	30000 34000 33000 30000	6.9 6.7 6.1 5.3 5.7	•••	•••	•••		***
1529-1 4 5 6 7 8 9 10 11	8053 58 6 98 42 54 107 176 200 464	2135 15 3 22 11 16 28 43 53 115	2127 15 22 11 16 28 43 53 115	2126 15  22 11 16 28 43 53 115	1	8	8				2114 15 22 11 16 27 43 53	22000 27000 20000 19500 22000 19500 19500 29000 30000	5.0 6.7 6.1 5.5 6.6 5.7 6.5	11	121	4.2	3   1 	184
13 14 15 16 17 18 20 21	135 52 116 17 60 96 110 698 692 635	37 14 29 4 18 27 29 193 185	37 14 29 18 26 29 193 185 168	37 14 29 17 26 29 193 185 168	1	1	1	•••			37 14 29 14 27 26 193 185	26000 26000 24000 16500 16000 18500 16000 25000	6.1 6.0 6.0 4.6 4.7 5.2 4.4 4.5 4.4	2	•••			2 2 2 1 21 19 23
23 24 26 27 28 30 32 33	1126 364 94 98 83 64 59 150 352 788	303 97 23 26 21 17 12 42 92	303 96 23 26 21 17 12 41 92 209	303 96 23 26 21 17 12 41 92 209		1	1				299 96 23 26 21 15 12 42 91	19500 23000 24000 30000 33000 34000 20000	4.5 4.5 6.0 6.5 7.5 8.7 4.5	2	000	***	*** *** *** *** *** ***	31 11  9
36 37 38 40 41	460 383 35 68 40 51 22	121 101 9 16 11 14 6	121 101 9 16 11 14 6	121 101 9 16 11 14 6					•••	•••	120 100 9 16 11 14 6	25000 28000	4.7 4.6 6.0 6.9 5.9 6.3 6.0	1	0.0	001	1	9 17 1
1551 8 10 11 24 25 26 27 28	*11059 145 38 261 895 725 669 688 518	3176 52 9 91 228 248 190 192 140	248 190 192 140	192	1	1	1	•••	• • • • • • • • • • • • • • • • • • • •	1			5.9	2647 50 84 226 239 188 136	112 111 127 112 123 125	3.4 3.3 4.2 3.4 4.0 4.1	1 2 1	443 6 112 44 35 26 32 21
31 32 33 35 37 37 40 41	344 118 618 640 739 **523 42 108 93	93 36 176 180 218 129 11 26 24	36 176 180 218 129 11 26 24	180 218 129 11 26	***		:::				11 25 24	19000 18500 19000	5.5 5.6 5.7		124	4.0	3	14 24 25 25 15
43 45 46 47 48 50 51 52 53	95 102 106 117 94 97 7 21 47 38	25 24 28 25 25 25	25 24 28 25 25 25	25 24 28 25 25					• • •		9	19500 20000 18000 19500 17500 21000 20000 22000	6.2 6.4 6.3 5.5 5.3 6.6 7.6	• • •				1 1 2 1 4 2

## Table 2.—CHARACTERISTICS OF HOUSING UNITS, BY BLOCKS: 1960—Con.

				All hous	ing units	by condi	tion and	plumbing					Осс	upied ho	using unit	<del></del> -		
Dr. L				Sound			Deter	iorating			0	wner occup		T	nter occup		<u> </u>	T
Blocks within census tracts	Total popu- lation	Total	Total	With all plumb- ing facil- ities	Lack- ing some or all facil- ities	Total	With all plumb- ing facil- ities	some faci With flush	king or all lities No flush	Dilap- idated	Total	Average value (dollars)	Average number of rooms	Total	Average con- tract rent (dollars)	Average number of rooms	Occu- pied by non- white	or more per- sons per
55 56 57 58 60 61 62 63	82 55 38 **5 398 42 93 358 85	22 16 8 131 10 22 126 20	22 16 8 131 10 22 126 20	22 16 8 131 10 22 126 20 17	***			toilet	toilet		16 15 8 16 10 22 22 20	20000 22000 25000 27000 26000 25000 28000 27000 25000	5.5 5.5 6.1  5.6 7.1 6.5 7.0 6.7	113	98 113 111	4·2 3·3 3·3	1	21
65 67 68	858 3 414	264 1 136	264 135	264 135	***	1	1	•••	•••	:::	2	•••	•••	261 132	110	3.3 3.4	•••	65 26
1567 1 3 4 5	**7021 3 **1024 **300 **5694	22	22	22	•••	•••	•••	•••	•••	•••	•••	***	• • • •	22	69	6.0	1	1
1571 2 3 4 5 6 7 8	8721 619 26 53 65 88 536 534 371	2467 157 9 18 19 20 168 168 109	2457 157 9 18 19 20 168 168 109 32	2454 157 9 18 19 20 168 168 109 32	3	10	10				1759 28 6 14 19 20 	19000 18500 16500 19000 22000	5.7 5.1 5.8 4.8 5.0 6.1	688 125 3 3  164 165 106	116 129  118 116 121	4.0 4.6  4.2 3.9 4.0	6	135 17 ••• 1 16 18 13
10 11 12 14 15 16 17 18 19	131 139 101 110 122 122 183 149 113	40 41 32 32 32 50 37 29 24	40 41 31 32 32 32 50 36 28	40 41 31 32 32 32 30 36 28 24		1	1				40 36 27 32 32 32 48 34 28 23	17000 18500 21000 18500 20000 19000 18500 18500 18000	4.4 5.1 5.7 6.3 6.3 6.4 6.0 5.9 6.2	54	•••	3.0	1	3 2
21 22 24 25 26 28 29 30	43 40 49 13 103 94 109 90 121 111	12 10 14 4 31 30 30 25 29	12 10 14 31 30 30 25 28 27	12 10 14  31 30 30 25 28 27		1 3	1 3			•••	12 10 9  30 30 30 25 29	19500 19500 21000 19500 18000 19000 21000 18000 18500	6.6 6.0 5.2  6.4 6.1 6.1 6.0 5.8 5.3	5	113	3.6		1 1
32 33 34 35 36 37 40 41	103 129 65 75 77 220 106 121 113	29 34 17 17 20 51 32 32 33 31	29 34 17 17 19 51 32 31 32	29 34 17 17 19 49 32 31 32 31	2	1	1				29 31 16 16 19 50 31 31 32 31	18500 19500 22000 21000 20000 17500 19000 20000 20000 18500	5.8 5.9 6.4 5.7 5.4 5.9 5.4	3 1 1 1 1				2 1 3
42 43 44 45 47 48 49 50	103 110 121 91 130 105 109 111 106 105	34 31 31 25 30 29 32 30 28 31	34 31 31 25 30 29 32 30 28 31	34 31 31 25 30 29 32 30 28 31	•••		•••				31 30 29 25 27 28 28 26 28 25	18000 19500 19000 18500 20000 18500 22000 22000 22000 20000	6.1 5.8 5.2 5.7 5.7 5.5 6.2 5.7 5.5 6.8	3 1 4 4 4 6	78	3.2		1 1 3 2 2
52 53 54 55 56 57 58 59 60	49 119 92 125 109 109 96 101 83 86	13 39 30 37 31 31 28 30 25	13 39 29 37 31 31 28 30 25	13 39 29 37 30 31 28 30 25 25	1	1	1			•••	12 23 19 34 28 30 27 30 25 25	17500 16000 16500 18500 18500 18500 18500 18500 18500	6.0 4.9 4.6 5.7 6.0 5.6 5.6 5.9 6.0 5.7	1 16 10 3 3 1 1	98 91	3.3	1	2 2 3 1
62 63 65 66 67	51 11 42 53 47 12	14 4 11 15 14 5	14 11 15 14 5	14 11 15 14 5	•••		•••	•••	• • • •	• • • • • • • • • • • • • • • • • • • •	14 •••• 11 13 14 4	19000 16500 18000 16500	5.5 5.4 5.7 5.3	2	•••	•••		1

#### Table 2.—CHARACTERISTICS OF HOUSING UNITS, BY BLOCKS: 1960—Con.

		·	=	All housi	ng units	by condit	ion and p	lumbing	<del></del>				Occi	pied hou	sing units			7.0000 may 2000 N
				Sound			Deteri	orating			Ov	ner occupi	ed	Ren	ter occup	ied		
Blocks within census tracts	Total popu- lation	Total	Total	With all plumb- ing facil- ities	Lack- ing some or all facil- ities	Total	With all plumb- ing facil- ities	Lack some facil With flush toilet	or all	Dilap- idated	Total	Average value (dollars)	Average number of moms	Total	Average con- tract rent (dollars)	Average number of rooms	Occu- pied by non- white	I.01 or more per- sons per room
69 70 71 73 74 75 76 77	52 66 83 88 72 80 93 188 157	17 18 22 26 20 25 27 57	17 18 22 26 20 25 27 57 43	17 18 22 26 20 25 27 57 43	***	* * * * * * * * * * * * * * * * * * *		1 0 0 0 0 0 0 0 0 0 0 0 0 0 0 0 0 0 0	0 0		17 18 22 26 20 24 26 37 33	17500 17500 17000 18000 19000 20000 17500 18000 18500	5.4 5.6 5.5 6.5 5.5 5.7 5.0 5.2	1 1 19 10	90	3.3		1 2 2  7 3
1571-1 2 3 4 5 6 7 8	1467 115 74 27 46 104 61 30 96 84	445 34 24 9 16 34 21 11 24 23	441 34 24 9 16 34 21 11 24	440 34 24 9 16 34 21 11 24 23	1	44 **** *** *** *** *** ***	4			***	397 32 24 8 15 31 19 6 22 22	17000 20000 18500 20000 16500 17500 17000 21000 19500	5.4 5.1 4.7 4.6 5.3 4.9 5.1 4.7 6.2 6.0	40 2 1 1 2 2 4 2	81	3.6	1	21 *** 1 *** 2 *** 1
11 12 14 15 17 18 19 20	107 29 81 73 83 91 57 111 108	31 8 21 25 30 29 20 30 29 26	31 8 21 25 30 29 20 29 29 23	31 7 21 25 30 29 20 29 29	1	3	1		•••	•••	24 8 15 24 27 24 17 29 29	18000 15000 18000 13000 14000 14000 14500 16500 16000	5.7 4.9 5.3 4.5 5.2 4.9 5.0 6.5 6.4	7 6 3 4 1 1	74	3.4		2 1 2 1 2 1 2
1579 2 3 4 5 6 7 8	6345 28 49 5 20 69 117 107 46 27	1700 6 12 1 5 16 27 26 11	1690 6 11 5 15 25 23 11	1689 6 11 5 15 25 23 11		10	10				1285 6 12 5 16 27 26 11	19500 18500 19000 22000 23000 18500 19500 20000	6.0 5.3 6.3  7.4 6.8 6.0 6.1 6.2 5.7	390	111	3.6	•••	105
10 11 13 14 15 17 18 19	112 101 106 107 83 41 25 95 107	29 29 27 27 22 12 6 27 28 29	28 29 27 27 22 12 6 27 28 29	28 29 27 27 22 12 6 27 28 29	***	1	1	0 0			28 27 27 27 20 12 6 27 28	20000 21000 20000 20000 20000 19000 19000 19000 18500	5.9 6.0 6.1 5.8 6.7 5.6 5.7	1 2		•••		1
21 22 23 24 25 26 27 28 29	124 100 103 120 137 47 44 54 142	30 28 26 28 31 13 12 21 34	29 28 26 28 31 13 12 21 34 31	29 28 26 28 31 13 12 21 34 31	***	1	1				28 28 25 27 31 13 12 13 33	19500 20000 22000 19500 20000 17500 18500 19500 19500	6.1 6.0 6.1 5.9 6.3 5.5 5.8 5.9 5.8	1		•••	1	2  1  1 
31 32 33 34 35 36 37 38 39	139 107 136 124 129 122 87 119	32 32 30 29 29 31 25 29 28	32 32 30 29 29 31 25 29 28	32 32 30 29 29 31 25 28 28		•••					32 28 30 29 29 31 24 29 26	20000 20000 21000 18500 19000 20000 18000 18500 21000	6.4 6.6 5.8 5.8 5.7 5.7 5.7 5.5 6.3	1		•••	3	1 1 1 1 2
41 42 43 45 46 47 48 49 50	122 118 478 145 158 316 108 138 130 163	30 29 151 40 48 119 30 34 33	48 118 30	30 29 151 40 48 118 30 34 33		1	1		•••		28 29 3  2  28 32 32 33	18500 18500  21000 20000 19500 19000	5.7 6.1  6.0 6.2 6.3 6.4	2 147 39 46 117 2 1	111 120 116 110	3.4 4.0 3.8 3.4	1	32 8 8 12 12
51 52 53 54 55	129 133 110 108 74 84	34 33 28 32 20 20	33 28 32 20	34 33 28 32 20 20		•••		***	•••	•••	32 32 28 25 19	19000 19500 17000 20000 20000 22000	6.3 5.8 5.9 5.9 5.8 6.2	6	88	•••	•••	3 2 2 1 2

#### Table 2.—CHARACTERISTICS OF HOUSING UNITS, BY BLOCKS: 1960—Con.

*****		· · · · · · · · · · · · · · · · · · ·	- t	All housin	og units	by condit	ion and n	lumbing					Occi	pied hou	sing units		<del></del>	
				Sound		,		orating		l	Ow	ner occupi			ter occup			
Blocks within census tracts	Total popu- lation	Total	Total	With all plumb- ing facil- ities	Lack- ing some or all facil- ities	Total	With all plumb- ing facil- ities	Lac some	king or all ities No flush	Dilap- idated	Total	Average value (dollars)	Aver- age num- ber of rooms	Total	Average con- tract rent (dollars)	Average number of rooms	Occu- pied by non- white	or more per- sons per
57*** 58*** 59***	93 96 86 42	29 24 24 14	29 24 24 14	29 24 24 14	•••	•••	•••	toilet	toilet	•••	26 23 18 10	20000	5.9 6.1 5.8 5.3	1 6 4	138	5.0	1 2 1	1
1579-1 2 3 6 7 8 9 10	4154 34 111 99 109 4 92 70 57	1078 9 26 26 23 1 23 18 15 6	1078 9 26 26 23 ••• 23 18 15 6	1078 9 26 26 23 23 18 15 6	***		0 0	0 0		•••	1037 9 26 25 23 ••• 18 14	20000 24000 20000 22000 22000 21000 20000 22000	6.1 6.6 6.0 6.2 6.0 6.8 6.9 6.4	36 1 1	90	4.7	1	39
13 14 15 16 17 18 19 20 22	72 136 122 116 129 120 105 125 119 84	21 30 31 30 31 30 26 32 27 23	21 30 31 30 31 30 26 32 27 23	21 30 31 30 31 30 26 32 27 23	•••		•••		000 000 000 000 000 000	•••	20 30 30 28 31 29 26 32 27 23	22000 22000 21000 20000 19500 20000 21000 19000 18000 20000	6.8 6.4 6.6 5.8 5.5 5.7 6.0	1				2 4 1 2 2
24 25 26 28 29 30 31 32 33	135 120 115 115 111 56 72 65 51	29 29 30 30 28 15 19 18 13	29 29 30 30 28 15 19 18 13	29 30 30 28 15 19 18 13					000 000 000 000 000 000 000	•••	29 29 30 29 28 14 19 17 13	21000 20000 18500 21000 21000 21000 16500 17500 23000 18500	6.9 6.3 5.0 6.5 6.6 5.6 6.3	1		•••		1 1 2 2
35 36 37 38 39 40 41 42 43	114 115 110 126 113 149 91 111 99 85	36 35 30 34 28 32 26 30 26 23	36 35 30 34 28 32 26 30 26 23	36 35 30 34 28 32 26 30 26 23	•••	0 0		0 0 0 0 0 0 0 0 0 0 0 0 0 0 0 0 0 0	000 000 000 000 000 000		34 27 33 27 32 25 25 25 23	19000 19000 20000 21000 19500 16500 19000 18000 20000	5.8 5.8 6.2 6.1 5.8 5.5 5.8 5.9 6.0	1 3 1 1  1 5 3		3.8		1 1 2 7 1 2 2 2
45 46 47 48 49	109 82 89 33 40	28 25 29 10 12	28 25 29 10 12	28 25 29 10 12	•••	•••	•••		•••	•••	26 25 24 10 12	21000 19000 18000 19500 18000	6.3 6.0 6.0 6.5 6.3	5	66	4.2	1	•••
1579-2 3 4 5 6 7 8 9 10	4244 14 26 45 52 79 82 163 113 219	1164 8 12 12 18 24 27 48 29 58	1154 8 12 12 17 24 27 48 29 58	1153 8 12 12 17 24 27 48 29 58	1	7	7	0 0	000 000 000 000 000 000	3	980 4 8 12 16 20 23 41 29	17500 23000 17500 14000 16000 14500 16500 19500	5.9 5.8 5.7 5.0 5.5 5.9 5.7 5.9	160  2 4 7	108	4.1  4.7 3.5	4	71
12 13 14 15 16 17 18 19 20	184 52 69 76 104 80 87 87 32 104	54 14 17 16 22 20 23 24 7	54 14 17 16 22 20 22 24 7 28	54 14 17 16 22 20 22 24 7 28			•••		000 000 000 000 000 000 000	1	37 14 16 16 21 20 21 23 7 28	18500 20000 17500 18500 17000 19000 17000 18000 18000	6.2 5.8 6.0 6.6 6.1 5.8 5.6 5.7 5.9	14	121	3.6	1 1	2 1 3 2 3 1 1 1
22 23 24 25 26 27 28 29 30	108 121 129 158 54 81 59 8 6	34 36 37 42 14 20 17 3 2	34 35 37 42 14 20 17	34 35 37 42 14 20 17		1	1		0 0		31 31 35 37 14 20 15	16500 16500 18500 18000 19000 18000 17500	5.5 5.6 5.8 5.9 5.6 5.6 5.8	3 4 1 4 2 2 3	•••		***	1 4 1 1 1 1 1 1 1 1 1 1 1 1 1 1 1 1 1 1
32 33 34 35 36	32 99 114 115 130	8 27 30 37 37	8 27 30 37 37	8 27 30 36 37	1	•••	•••	•••	***	***	8 20 26 25 30	20000 19500 18000 16000 15500	6.9 6.3 6.3 5.7	6 3 12	75 88	3.3 3.9 3.6	•••	5 2 1

### Table 2.—CHARACTERISTICS OF HOUSING UNITS, BY BLOCKS: 1960—Con.

				All housi	ng units	by condi	tion and p	lumbing					Оссі	upied hou	sing units			
Blocks				Sound			Deteri	orating			Ov	vner occupi	ed	Rer	iter occup	ied		1.01
within census tracts	Total popu- lation	Total	Total	With all plumb- ing facil-	Lack- ing some or all facil-	Total	With all plumb- ing facil-	some facil With	king or all ities	Dilap- idated	Total	Average value (dollars)	Aver- age num- ber of	Total	Average con- tract rent	Average num- ber of	Occu- pied by non- white	i.01 or more per- sons per
37	133	30	29	ities 29	ities	1	ities	flush toilet	flush toilet				rooms		(dollars)	rooms		room
38 39 40 41 42 43 44 45	156 127 170 61 107 107 97 76 27	45345 45345 45829 27129	45 33 42 15 27 27 27 27 19	45 33 42 15 27 27 27 19		2	2			1	29 44 30 4 15 25 24 22 20 6	15000 15500 19500 18500 19000 17000 16000 16500	6.0 5.4 6.1 6.3 5.9 6.2 6.0 6.7 4.8	1 2 38 2 5 4 1 3	137	5.0 4.4	000 000 000 000 000 000 000	5 3 5 1 1 3
47 48 49 50	19 59 38 128	6 15 13 29	6 15 13 29	6 15 13 29	•••		•••		•••	:::	5 12 12 28	17500 18000 20000	6.8 5.4 6.1 6.4	1 2 1	•••	***	***	1 1 •••• 2
1617 2 3 4 5 6 7 8	*4956 179 104 71 84 76 79 62 62 68	1422 59 27 27 25 22 22 23 19	1416 58 27 27 25 22 22 23 19 18	1414 58 27 27 25 22 22 23 19	2	3	3	0 0		3	1233 42 27 27 23 21 22 22 18 18	16500 15500 17000 17500 19000 20000 19000 18000 19000 16500	6.4 6.5 6.1 6.3 6.1 5.9 5.7 4.8	166	77 84	3.6	1	71 6 1
10 11 13 15 16 17 18	51 56 47 75 32 105 91 65 96 122	12 15 11 19 9 33 22 18 28	12 15 11 19 9 33 22 18 28 38	12 15 11 19 9 33 22 18 28 38					0 0 0 0 0 0 0 0 0 0 0 0 0 0 0 0 0 0 0	• • • • • • • • • • • • • • • • • • • •	12 15 11 17 9 32 22 18 27 37	18500 17000 19000 20000 17000 17500 19500 18000 18000	5.57 5.77 5.79 6.28 6.02	1	*** *** *** *** *** *** *** ***			2 1 2 *** 1
21 22 23 24 25 26 27 28 29 30	91 37 90 137 181 128 232 42 109 138	33 10 21 36 48 40 65 10 26 50	33 10 21 36 48 40 65 10 26	33 10 21 36 48 40 65 10 26 50					0 0	•••	29 18 32 43 55 85 25	17000 18000 16000 15000 15000 17500 17500 14500 16000	5.7 6.4 6.2 6.6 5.3 5.7 6.0 6.6 6.9 5.2	4 13 4 5 8 8 2 1 25	103	3.8 3.4 4.1		3 1 3 2 4
31 32 33 34 35 36 37 38 40	206 127 234 87 *129 155 79 157 169 156	59 35 62 28 29 41 30 40 47	58 35 628 29 41 30 47 47	58 35 62 28 29 41 30 40 47 47		2	2				47 31 59 21 29 39 25 37 44	15000 16000 17000 15500 16500 14500 14000 15000	6.5 5.9 5.9 5.9 6.5 6.3 6.1 6.3	10 3 7 2 4 5 2 4	117	5.0	0 T 0 0 4 D 0 0 7 D 0 0 0 0 0 0 0 0 0 0 0 0 0 0 0 0 0 0 0	6 5 2 2 4 2 3
41 42 43 44 45 46 47	224 145 153 22 101 89 13	60 39 42 9 32 27 6	60 38 42 9 32 27 6	58 38 42 9 32 27 6	2	•••	•••	•••	0 0 0 0 0 0 0 0 0 0 0 0 0 0 0	1	53 31 38 1 15 22 4	14500 14000 14000 14500 13500	6.4 6.5 6.5 6.4 6.0	7 7 3 8 17 4 2	77 95 70 56	3.1 3.7 3.5 3.5	1	4 2 2 1 3
1621 2 5 6 7 8 9 11	*4842 143 147 102 124 136 142 131 98 43	1404 38 47 30 36 38 44 31 28	1387 37 47 28 36 38 44 30 28	1384 37 47 27 36 38 44 30 28	1	13	13			1	1111 36 35 26 33 33 35 26 28 9	16000 15000 15500 18500 20000 21000 17500 20000 15000	1286989321 66555556555	280 2 11 4 3 5 9 5	88 73  91 96	3.6 3.6 4.2 3.2 4.0	3	72 3 5  2  1 2
13 14 15 16 17 19 20 21	103 104 111 104 122 124 4 143 187	29 32 30 45 38 40 45 50	29 32 28 30 45 37 40 44	29 32 28 30 45 37 40 42	*** *** *** *** *** *** *** *** *** **	1	1 1		4 8 4 9 9 9 9 9 9 9 9 9 9 9 9 9 9 9 9 9	0 0 0 0 0 0 0 0 0 0 0 0 0 0 0 0 0 0 0	21 22 25 25 29 25 27 35	14000 15000 15000 15500 16000 15000 15000 15000	5.6.5 6.0 5.48 5.5 5.5 6.1	8 10 3 5 16 13 10 12	67 75 144 66 85 79	3.3 4.7 3.2 3.2 3.7 3.3 3.0 3.2	2 2 2 2 2 2 2 2 2 2 2 2 2 2 2 2 2 2 2	2 2 2 1 2 3
23 24 25	112 134 173	41 42 47	41 40 47	41 40 47	•••	2	2	* * *	0 1 6 ·	•••	24 30 41	15000 14000 15500	6.4 6.1 6.3	16 12 4	71 69	3.4	***	1 2 2

# Table 2.—CHARACTERISTICS OF HOUSING UNITS, BY BLOCKS: 1960—Con.

			<b></b>		ng units	by condi	tion and p	lumbing					Оссі	upied hou	sing units	1		
Blocks			ļ	Sound			Deteri	orating			O	vner occupi	ed	Ren	iter occup	ied	T	
within census tracts	Total popu- lation	Total	Total	With all plumb- ing	Lack- ing some or all	Total	With all plumb-	some	king or all ities	Dilap- idated	Total	Average value	Aver- age num-		Average con-	Aver- age	Occu- pied by	1.01 or more per-
-				facil- ities	facil- ities		ing facil- ities	With flush toilet	No flush toilet		Iotai	(dollars)	ber of rooms	Total	tract rent (dollars)	ber of rooms	non- white	sons per room
26 27 28 29 31 31 32 35 36 37 41 42 42 43 44 45 49 51	1955 986 1966 **383 481 951 111 413 1977 927 977 1352 477 472 564 472 564	58 48 48 48 48 226 30 2 11 443 313 29 488 16 15 13 17 28	545 288 488 488 7 122 266 300  1143 313 29 488 165 153 177 27	54 45 28 48 7 142 260 30 144 331 29 48 16 15 17 27		1	1				42 32 27 7 43 7 14 21 24 24 24 22 20 36 24 11 11	15500 15000 14500 15500 16500 16000 15000 15000 15000 15000 15000 15000 15000 15000 15000 15000 15000 15000 15000 15000 15000	789509464	1612155128170445	76 94 78 70 70 111 89 78 87 78	3.3 4.2 3.0 3.0 4.5 4.5 3.7 3.7		1 2 1 2 1 2 1 2 1 2 1 2 1 2 1 2 1 2 1 2