U.S. CENSUS OF HOUSING: 1960

Series HC(3)-319

CITY BLOCKS

# Steubenville, Ohio


Prepared under the supervision of WAYNE F. DAUGHERTY, Chief. Housing Division



U.S. DEPARTMENT OF COMMERCE Luther H. Hodges, Secretary

BUREAU OF THE CENSUS

Richard M. Scammon, Director (From May 1, 1961) Robert W. Burgess, Director (To March 3, 1961)





# BUREAU OF THE CENSUS

RICHARD M. SCAMMON, Director (From May 1, 1961) ROBERT W. BURGESS, Director (To March 3, 1961)

A. Ross Eckler, Deputy Director
HOWARD C. GRIEVES, Assistant Director
CONRAD TAEUBER, Assistant Director
MORRIS H. HANSEN, Assistant Director for Statistical Standards
CHARLES B. LAWRENCE, JR., Assistant Director for Operations
WALTER L. KEHRES, Assistant Director for Administration
CALVERT L. DEDRICK, Chief, International Statistical Programs Office
A. W. VON STRUVE, Acting Public Information Officer

#### Housing Division-

WAYNE F. DAUGHERTY, Chief
DANIEL B. RATHBUN, Assistant Chief
BRULAH WASHABAUGH, Special Assistant
MILTON D. LIEBERMAN, Chief, Coordination and Research

Decennial Operations Division—GLEN S. TAYLOR, Chief Electronic Systems Division—Robert F. Drury, Chief Field Division—Jefferson D. McPike, Chief Geography Division—William T. Fay, Chief Population Division—Howard G. Brunsman, Chief Statistical Methods Division—Joseph Steinberg, Chief

Library of Congress Card Number: A61-9347

#### SUGGESTED CITATION

U.S. Bureau of the Census. U.S. Consus of Housing: 1960. Vol. III, City Blocks.
 Series HC(3), No. 319.
 U.S. Government Printing Office, Washington, D.C., 1961.

For sale by the Superintendent of Documents, U.S. Government Printing Office, Washington 25, D.C. or any of the Field Offices of the Department of Commerce - Price 20 cents.

# Steubenville, Ohio

Table 1.—CHARACTERISTICS OF HOUSING UNITS, FOR THE CITY: 1960

Subject	Number	Percent	Subject	Number	Percent
All housing units	10,714	100.0	Occupied housing units—Con.		
CONDITION AND PLUMBING			COLOR	9,226	90.5
Sound With all plumbing facilities	8,897 8,447 450	83.0 78.8 4.2	White Nonwhite	964	9.5
Lacking some or all facilities  Deteriorating.  With all plumbing facilities.	1,530	14.3 10.0	PERSONS PER ROOM		
Lacking some or all facilities	458 442	4.3 4.1	1.00 or less	9,385 805	92.1 7.9
No flush toilet	16 267	0.1 2.7	AVERAGE NUMBER OF ROOMS		
Occupied housing units	10,190	100.0	Owner occupied Renter occupied	5.9 4.2	
TENURE			VALUE AND RENT		
Owner occupied	5,311 4,879	52.1 47.9	Average valuedollars Average contract rentdollars	15,300 54	•••

<sup>·</sup> NOTE. -- On the map for Steubenville approximately 270 blocks are identified.

# Table 2.—CHARACTERISTICS OF HOUSING UNITS, BY BLOCKS: 1960

			<del></del>	All housi	ng units	by condit	tion and p	lumbing					Оссі	upied hou	sing units			
				Sound			Deteri	orating			Ov	ner occupi	ed	Ren	ter occup	ied		1.01
Blocks within census tracts	Total popu- lation	Total	Total	With all plumb- ing facil- ities	Lack- ing some or all facil- ities	Total	With all plumb- ing facil- ities	Lack some facil With flush toilet	or all	Dilap- idated	Total	Average value (dollars)	Average number of rooms	Total	Average con- tract rent (dollars)	Average number of rooms	Occu- pied by non- white	or more per- sons per room
-ST-1 2 3 5 6 7 8	*2555 16 125 131 69 109 27 129 63 86	1257 3 45 91 38 46 12 46 123	569 21 83 27 13 4 24 24 24	381  15 33 27 13 4 16 24	188	577 14 2 11 27 7 16 98	267 14 29 22 6 14 8	309  25 12 90	1	1111 10 6 11 6	115 14 4 1 8 4 6	12500 14000 14000 15000	5.9 5.8 5.6 6.3	957 26 81 32 37 7 37 45 62	49 51 61 53 32 55 68 37	3.2 3.8 2.2 3.5 3.5 4.1 2.2	192 1 1 5 1	96 7 2 1 4 1 4
10 11 14 15 16 17 18 20 21	**79 71 **42 **66 48 **131 128 187 239	570 570 570 570 575 575 575 575 575 575	20 15 30 20 12 45 44	13 8 10 4 6 13 36	7 7 20 16 6 19	18 30 16 23 45 16 20 23	4 8 13 5 3 16 6 17	14 22 3 3 20 29 10 3		7 8 10 13 1  6 5 1	1 2 7 1 2 2 8 15	11000	7·1	37 38 8 25 32 39 48 48 55	80 44 43 50 45 47 41 44 47	1.8 2.4 6.8 3.4 2.6 1.5 3.0 2.9 4.5	2 7 4 1 1 22 31 21 32	4 3 2 5 9 7
22 23 24 25	109 180 113 197 *128	44 77 49 98 36	12 31 30 53 23	9 20 30 37 23	3 11 16	31 41 19 43 8	13 30 16 21 8	18 11 3 22	•••	1 5 2 5	5 13 5 7 9	13000	5.8 5.9 6.2 4.9 8.6	30 56 37 85 27	45 47 49 49 50	3.3 3.6 4.2 3.0 4.8	26 26 6 2	:
ST-2 2 3 6 8 9 10 11	*5136 7 504 8 196 133 86 91 **504	1670 2 124 2 60 43 32 21 125	1377 124 ••• 52 41 28 18 99	1288 124 52 40 23 18 98	1 5	256 8 24 3 25 17	220  8 2 2 2 3 22 17	35	1	37	530 1 30 32 23 18	12000  10000 12000 13000 13000 12000	6.0 5.9 5.8 5.8	1050 123 29 11 7 2 61	51 34 51 55 67 46	4.3 4.5 5.0 4.8 3.1 4.4 4.1	268 38  1	165 28 21 21 21
16 17 18 20 21 22 23 24	173 **244 160 140 *118 *138 **57 **123	50 62 41 41 37 55 27 30 34	23 40 24 31 31 39 24 24 31	23 38 24 31 29 39 24 24 31	2	26 9 16 10 6 16 3 2 3	26 5 15 10 6 7 3 2	9	•••	13 1 4	27 20 16 18 24 14 11 7	8500 12000 7500 7500 9500 17000 27000	5.6 6.1 6.4 6.2 7.9 6.1	23 38 24 22 11 37 10 22 21	39 46 37 60 58 57 73 67 51	4.6 4.2 4.3 5.0 5.2 4.1 4.8 4.9 5.0	32 15 21 16 2	7 12 12 2 2 2 1
26 27 28 29 30	98 *127 211 254 186 119	31 59 89 84 70 49	21 49 57 78 60 48	21 49 56 65 50 48	1 13 10	9 10 28 5 10	5 28 3 10	1 5 2	•••	1 1	5 16 19 21 24 6	18500 11000 11500 13000	7.8 5.4 6.0 6.0 5.6 5.0	25 39 63 61 39 42	49 59 49 68 49 55	4.8 3.7 3.7 4.5 3.9 4.2	1 5 10 3	4 2 6 6 5

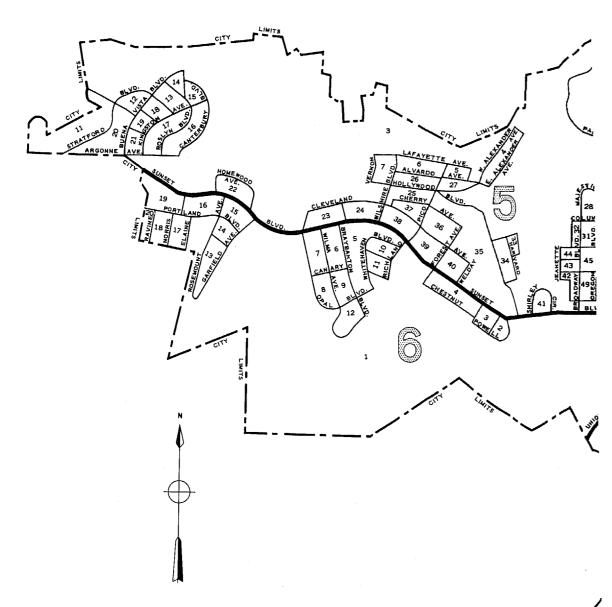
Table 2.—CHARACTERISTICS OF HOUSING UNITS, BY BLOCKS: 1960—Con.

N= -4 No N= 1				All housin	ng units	by condit	ion and p	lumbing					Оссі	upied hou	sing units			
Б, .				Sound			Deteri	orating			Ov	ner occupi	ed	Rer	iter occup	ied		1.01
Blocks within census tracts	Total popu- lation	Total	Total	With all plumb- ing facil- ities	Lack- ing some or all facil- ities	Total	With all plumb- ing facil- ities	some	king or all ities No flush toilet	Dilap- idated	Total	Average value (dollars)	Average number of rooms	Total	Average con- tract rent (dollars)	Average number of rooms	Occu- pied by non- white	or more per- sons per room
32 33 34 35 36 37 38 40	63 72 36 30 53 **135 144 212 *127	25 23 13 11 20 39 53 74 58 32	21 22 7 8 20 36 49 63 55 31	21 22 7 8 19 36 37 63 19	12	4 6 3 4 11 3	4  5 1  1 4 7 3	2		1	11 7 5 3 7 5 16 18 12 7	18500 9000 10500 15000 8500 11500	6.3 4.8 5.1 5.4 5.8 6.9 5.6 6.6	14 14 8 7 12 33 35 47 43 24	61 57 38 31 54 73 48 51 53	55.34.769808 44.537.69808	12 7	2 2 2 3 3 3 6 2
42 43 44	*154 98 38	61 34 13	59 33 13	57 31 12	2 2 1	2 1	2 1	•••	•••	:::	12 13 5	14000 12500	6.0 6.4 6.4	44 20 8	51 24 147	3.7 4.5 4.4	1 1 1	2 5 2
ST-3 2 3 4 5 6 8	*3212 *90 *940 92 99 199 143 126 *236	944 217 247 18 29 66 42 47 68	646 3 127 15 24 27 16 30 31	584 3 125 13 22 26 15 26 28 43	62 2 2 2 1 1 4 3	264 18 101 5 33 24 16 33	205 18 88 3 5 18 16 8 26	50 13 14 6 5 4	9	34 19 6 2	340 7 131 15 14 13 12 8 20 30	9000 8500 9000 8500 7500 8000 11000 8500 8000	5.7 4.9 5.7 5.7 6.1 6.3 5.9 5.5	556 14 106 3 14 50 29 34 43	42 46 44 42 38 37 35 42 52	4.4 4.4 4.7 3.3 4.7 3.7 4.7 5.0 2	302 8 100 3 7 33 18 24 30 6	152 5 40 6 3 10 6 9
10 11 12 13 14 15 16	213 55 128 238 77 185 96 *140	56 16 55 78 24 63 28 42	51 14 41 75 20 61 27 40	41 14 28 68 20 59 24 29	10 13 7 2 3	3 14 3 4 2 1 2	2  12 1 3 2 1 2	1 2 2 2 1	*** *** *** *** ***	2	20 2 5 16 11 11 7 18	6500 8500 8500 8500 11000	5.1 5.8 5.4 5.3 5.2 5.4	34 14 47 56 11 51 18 20	37 41 42 46 43 46 47	4.7 4.6 3.5 4.7 3.9 4.8 4.1	30 5 10 7 11 6 3	11 5 6 13 4 6 4 7
5T-4 2 3 4 5 6 7	4810 449 246 15 70 45 88 128 133	1616 145 80 5 28 15 28 29 39	1583 140 79 5 28 15 27 39 37	1573 138 79 5 27 15 27 39 37	10 2	32 5 1	28 3 1			1	921 83 56 44 14 14 26 19	15000 15500 17000 16000 26000 14000 11500 11500 12000	6 • 1 6 • 1 5 • 9 • • • • 5 • 6 7 • 2 5 • 6 5 • 5 5 • 9 5 • 8	651 61 23 1 14 1 13 13 19 8	65 61 78 82 59 59 62 56	44.8 .4 .44.9 8 648 .4 .44.9 8	2	57
10 11 12 13 14 15 16 17 18	99 55 107 77 113 112 143 239 204	30 20 33 25 35 40 50 79 76 20	29 19 32 25 34 39 79 76 20	29 19 32 25 34 39 79 73	3	1 1 1 1 1 1 1 1 1 1 1 1 1 1 1 1 1 1 1 1	1 1 1 1 1 1 1 1 1 1 1 1 1 1 1 1 1 1 1 1				24 14 20 22 27 20 37 52 47	12000 17000 12500 12500 12000 12000 14500 14500 12500	5.5 6.1 6.2 6.8 5.7 6.2 5.8 5.7 6.1	5 6 13 3 8 18 12 25 28 10	65 49 67 59 116 75 68 65	3.07 4.07 5.13 4.89 4.89 4.89		
20 · · · 21 · · · · 22 · · · · 23 · · · · 24 · · · · 26 · · · · 27 · · · · 28 · · · · 29 · · · ·	51 139 125 93 75 26 123 121 93	18 47 36 33 25 9 41 39 33	18 40 36 33 25 9 41 36 33	18 40 36 33 25 9 41 34 33 29	2	7	5	2			8 17 21 24 14 7 23 18 17 6	11500 12500 12500 14000 18500 21000 13500 12500 12500	5.8 5.9 6.3 7.4 7.7 6.3 6.4 5.9	10 30 15 8 11 2 15 18 15	56 603 611 67 58 63 64	4.4895 4.55 4.75 4.75 4.5		
30 32 33 34 35 36 37		33 8 20 32 38	12 22 28 23 33 8 20 32 38 47	12 22 28 23 33 8 20 32 36 47	2	1	1				5 15 17 6 21 8 19 15 15	11500 12000 13000 16000 25000 21000 18000 16500 14000	6.8 6.2 5.5 6.6 8.1 8.8 7.3 5.7	7 8 9 16 10 ••• 1 17 22 26	73 71 72 55 66  72 63	4.7 5.6 4.8 4.9 4.3 5.6 4.3		3
40 41 42 43	72 71 146 162 140	25 53 58	32 25 51 58 50	32 25 51 58 50	***	1	1	•••	•••	1	14 14 20 30 21	12500 12500 12500 13500 12000	5.6 5.9 5.7 5.3	14 10 31 28 26	60 63 60 59 56	4.2 4.7 3.9 4.7	***	
ST=5 2, 3 4 5 6	4651 117 1353 2 37 38 45	10 16	10 15	1458 26 433 10 15	1	24 11 5	20 8 4	1	3	2	1187 29 330 10 14 14	19000 10500 20000 18000 15500 18000	5.7 5.4 5.6 5.3 5.2 5.9	269 98 ••• 2	84 50 87	4.6 4.7 4.5	2	53 3 16

#### Steubenville, Ohio

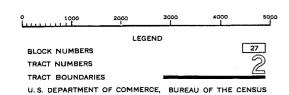
# Table 2.—CHARACTERISTICS OF HOUSING UNITS, BY BLOCKS: 1960—Con.

<del></del>				All housir	ng units	by condit	ion and p	lumbing					Оссі	pied hou	sing units			
				Sound			Deteri	orating			0	ner occupie	d	Ren	ter occup	ied		1.01
Blocks within census tracts	Total popu- lation	Total	Total	With all plumb- ing facil- ities	Lack- ing some or all facil- ities	Total	With all plumb- ing facil- ities	Lack some facil With flush toilet	or all	Dilap- idated	Total	Average value (dollars)	Average number of rooms	Total	Average con- tract rent (dollars)	Aver- age num- ber of rooms	Occu- pied by non- white	or more per- sons per room
11 12 13 14 15 16 17 18	127 51 64 24 34 135 102 23 114	37 15 19 7 10 32 32 12 9	36 15 19 7 10 31 32 12 9	36 15 19 7 10 31 32 12 9		1	1			•••	33 14 16 7 10 29 30 12 4	15500 15500 14500 17500 15500 15000 15000	23704465 555555555555	3 3 2 5 6	61 89	4.6	1	1 1  5 2 1 1
21 22 23 24 25 26 29 30	53 34 86 71 96 104 57 40 224 64	16 11 29 25 29 29 23 12 70	16 11 28 24 29 29 23 12 70 20	16 11 28 24 29 29 23 12 70 20		1 1	1 1				14 11 22 19 25 26 20 11 66	16000 39000 16000 15000 16500 14500 19000 31000 29000	5.9 8.5 5.9 5.9 5.4 5.7 6.7 5.6	2 6 3 3 2 1 3 2	88 78	4.8 4.0		1 1 1 1 1 1 1 1 1 1 1 1 1 1 1 1 1 1 1 1
32 33 34 35 36 37 38 39 40	31 47 123 316 82 44 43 79 100 175	11 16 40 92 21 12 15 24 36	11 16 40 92 21 12 15 24 36 52	11 16 40 92 21 12 15 24 36		•••					11 16 37 78 19 11 12 16 23 35	16000 16000 16500 14500 21000 21000 21000 18500 18500	0.488353131 65555555656	3 13 2 1 2 7 12 17	76  85 54	5.0 4.6 4.2 5.3		1 6 1 1 1 4
42 43 44 45 46 47 48 49	49 45, 42 65 30 89 79, 71	19 15 13 22 8 32 28 26 6	19 15 13 22 8 32 28 26 6	19 15 13 22 8 32 28 26 6		•••					12 11 11 18 8 17 19 15 4	20000 18500 17000 20000 39000 24000 25000 19000	5.48 5.55 5.65 5.76 5.76 5.76	7 4 2 3 15 9 11 2	110 83 80	3.4 4.6 4.2 4.1		1
ST=6 2 3 4 5 6 7 8	*2458 *1163 *46 62 145 156 58 76 67	737 332 13 21 50 55 21 23 20	723 327 13 21 50 55 21 23 20	719 325 11 21 50 55 21 23 20	2 2	14 5	14 5			***	587 247 11 18 31 36 21 22 19	21000 20000 13000 15000 26000 35000 20000 29000	5.8 5.7 5.7 5.6 5.3 6.6 7.3 5.8 5.9	141 82 2 3 17 19	78 72  109 82	4.6 4.8 4.3 4.3		32 16 1 1 1
10 12 13 14 15 16 17	65 46 51 73 11 90 70 71 50	22 13 17 19 4 27 23 16 13	13	23 16 13		2			•••		19 13 17 18 25 23 16 11	i	5.7 5.4 5.4 5.6 5.8 5.8 5.3 5.7	3  1  2 1	•••	4.9		2 1 1 1 1 1 1 1 1 1 1 1 1 1 1 1 1 1 1 1
20 1 2 3 4 6 8	#4018 *1070 *146 57 75 63 50 65 113	1513 309 46 16 33 23 20 24 42	1253 287 40 15 25 23 20 24	1222 280 39 15 24 23 20 20	31 7 1  1		36 12 1 4	4	•••	200 100 6	789 185 18 11 16 14 12 16 17 22	13500 11000 12500 16000 27000 13000 11500	6.9 6.1 5.8 6.9 6.8 5.7	477 113 26 5 17 9 8 7	61 59 45 66 128 66 58	4.6 5.1 3.9 4.2 3.5 5.1 4.3 4.1	31 6 12 1	52 13 7 1
11 12 13 14 15 16 17 18	95 119 23 188 *433 97 145 137 120 20	36 38 7 56 140 23 51 49	35 38 4 56 137 11 51 48	35 38 4 56 136 11 49 43	1 2 5 2	1 2 2 12	1 2 2 12		•••	1	24 20 3 41 87 10 21 27 27	8500 10500 9500 11000 11000	5.5 6.2 6.1 5.7 5.7 5.9 5.3	15 4 11 47 13 27 20 12	53 54 68 56 54	4.2 4.7 4.6 5.0 4.8 4.5 3.8	1 2 9	1 1 2 8 3 2 1 4
22 23 24 25	61 112 35 48	23 40 12	22 39 12	22 39 12		•••	1		•••	1	13 26 9 . 15	9000	6.2	13	61	5.2		1

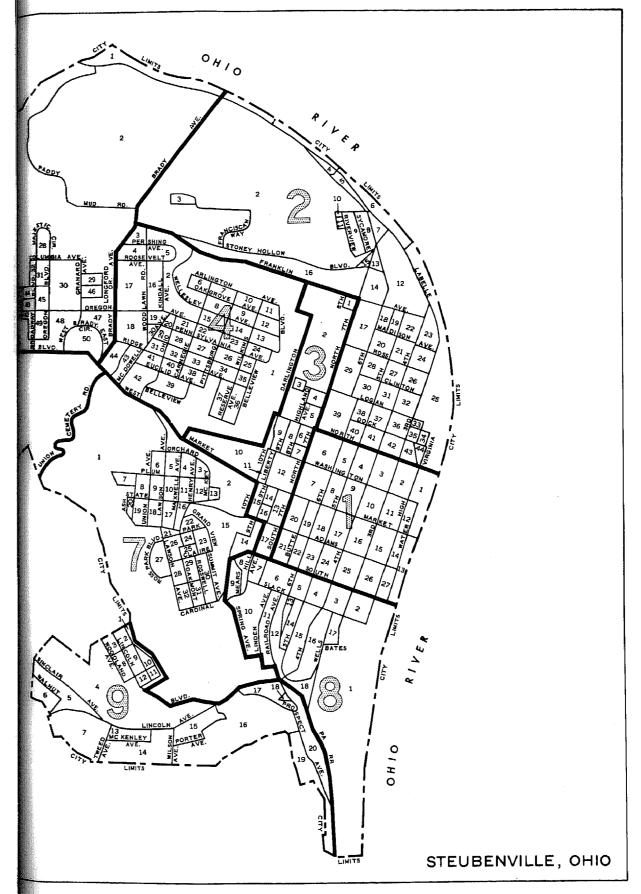


STEUBENVILLE, OHIO, BY CENSUS TRACTS AND BLOCKS:1960

SCALE IN FEET



ALL TRACT NUMBERS PRECEDED BY-ST



#### Table 2.—CHARACTERISTICS OF HOUSING UNITS, BY BLOCKS: 1960—Con.

<del></del>				All housir	ng units	by condit	ion and p	lumbing					Оссі	pied hou	sing units			
_, , ]				Sound			Deteri	orating			Ov	ner occupi	ed	Rer	ter occup	ied		1.01
Blocks within census tracts	Total popu- lation	Total	Total	With all plumb- ing	Lack- ing some or all	Total	With all plumb- ing	some facil	king or all ities	Dilap- idated	Total	Average value	Aver- age num- ber	Total	Average con- tract	Aver- age num- ber	Occu- pied by non-	or more per- sons
_			į	facil- ities	facil- ities		facil- ities	With flush toilet	No flush toilet			(dollars)	of rooms		rent (dollars)	of rooms	white	room
26 27 28 29	113 29 68 91 213 83	40 10 24 31 68 25	40 10 24 31 68	39 10 24 31 67 25	i •••• 1	• • •	•••	***	***	•••	24 9 16 22 41 21	15000 35000 17000 15000 12500 15500	6.2 7.9 6.2 6.0 5.9	13 1 8 8 27 4	67 83 47 61	4.8 4.4 4.1 4.6	• • • •	1  1 2
31 32	59	22	22	22	•••	•••		•••	***	:::	19	19500	6.9	3	•••			
5T-B 2 3 4 5 6 7	*3291 47 36 131 194 243 135 149 129	989 141 555 757 448 443	710 7 2 29 59 43 38 46 27	662 7 2 13 551 30 43 26 40	48 16 4 2 8 3	212 3 4 12 16 14 6 10 5	183 3 4 12 10 12 6 2 10	29  6 2		67 4 5 14  6	419 8 4 11 20 20 19 27 23 28	9000 13000 15500 15000 9000 9500 9000 9000 8500	5.6.8 5.82 5.6.6 5.6.6 5.6.2 5.6.2	530 6 7 43 47 37 25 20 19	46 30 32 48 48 48 62 46	4.2 4.2 3.1 3.7 5.8 4.1 4.4	167 1 3 1 16 15 6 3	116 ••• 5 7 12 6 4 2
10 11 12 13 14 15 16	587 386 171 167 *198 *359 165 **41	156 107 44 59 56 111 50	56 99 33 43 49 95 44	56 97 32 42 47 92 39	2 1 1 2 3 5	75 7 11 16 7 16 6	71 5 4 15 7 14 2	4 2 7 1 2 4 1	***	25	88 52 18 17 23 46 14	8000 8500 8000 7000 8000 10500	5.9 5.7 6.3 5.2 5.7 6.0	59 51 25 38 28 62 34 12	44 45 33 40 49 51 49 22	4.4 4.8 4.5 3.9 4.6 4.5 2.8	24 13 23 33 9	24 15 7 8 6 7 5
ST-9 2 3 4 5 6 9	58 38	701 33 19 11 103 53 5 46 23	577 33 19 11 91 34 40 23	22	17  5 1 1	111  9 17	99  7 15 	10	1 1 1 1 1 1 1 1 1 1 1 1 1 1 1 1 1 1 1 1	13  3 2 1 2	423 30 16 10 59 27 5 32 17	10000 14000 13500 15000 7500 7500 9000 14500	5.4 5.7 5.7 5.7 5.7 5.7 4.8 6.8	248 3 3 43 25 13 6	44 36 45 52 40 71	4.6 4.3 4.9 4.8 4.5 4.6		82 1 1 1 9 7 2 1
10 11 12 13 14 15 16 17 18 20	20 27 263 389 90 278 84 78	86 25 22	64 15 18 13	9 42 82 17 63 15 18	3551	18 21 2 22 10 4	16 20 2 19 8 4	2 1		5	10 5 27 66 11 42 12 13 9	16000 9500 7500 8500 8500 9500 10000	5.60 5.43 5.55 5.55 5.55 5.55 5.55	2 32 41 13 33 11 8 6	47 45 42 44 45 42 33	5.09 4.26 9.4 4.69 4.69		12 12 16 3 14 6 4

<sup>☆</sup> U.S. GOVERNMENT PRINTING OFFICE: 1961-612766/9

U.S. CENSUS OF HOUSING: 1960

Series HC(3)-320

CITY BLOCKS


# Toledo, Ohio

Prepared under the supervision of WAYNE F. DAUGHERTY, Chief Housing Division



U.S. DEPARTMENT OF COMMERCE Luther H. Hodges, Secretary

BUREAU OF THE CENSUS
Richard M. Scammon, Director (From May 1, 1961)
Robert W. Burgess, Director (To March 3, 1961)





# BUREAU OF THE CENSUS

RICHARD M. SCAMMON, Director (From May 1, 1961)
ROBERT W. BURGESS, Director (To March 3, 1961)

A. Ross Eckler, Deputy Director

Howard C. Grieves, Assistant Director

Conrad Tabuber, Assistant Director

Morris H. Hansen, Assistant Director for Statistical Standards

Charles B. Lawrence, Jr., Assistant Director for Operations

Walter L. Kehres, Assistant Director for Administration

Calvert L. Dedrick, Chief, International Statistical Programs Office

A. W. von Struve, Acting Public Information Officer

#### Housing Division-

WAYNE F. DAUGHERTY, Chief
DANIEL B. RATHBUN, Assistant Chief
BBULAH WASHABAUGH, Special Assistant
MILTON D. LIEBERMAN, Chief, Coordination and Research

Decennial Operations Division—GLEN S. TAYLOR, Chief Electronic Systems Division—Robert F. Drury, Chief Field Division—Jefferson D. McPike, Chief Geography Division—William T. Fay, Chief Population Division—Howard G. Brunsman, Chief Statistical Methods Division—Joseph Steinberg, Chief

Library of Congress Card Number: A61-9347

#### SUGGESTED CITATION

U.S. Bureau of the Census. U.S. Consus of Housing: 1960. Vol. III, City Blocks.
 Series HC(3), No. 320.
 U.S. Government Printing Office, Washington, D.C., 1961.

For sale by the Superintendent of Documents, U.S. Government Printing Office, Washington 25, D.C. or any of the Field Offices of the Department of Commerce - Price 40, cents.

Table 1.—CHARACTERISTICS OF HOUSING UNITS, FOR THE CITY: 1960

Subject	Number	Percent	Subject	Number	Percent
All housing units	105,805	100.0	Occupied housing units—Con.		
CONDITION AND PLUMBING			COLOR		
Sound With all plumbing facilities Lacking some or all facilities	2,690	85.7 83.2 2.5	White Nonwhite	39,569 10,539	69.5 10.5
Deteriorating.  With all plumbing facilities.  Lacking some or all facilities.  With flush toilet	2,024 2,004	12.2 10.3 1.9 1.9	PERSONS PER ROOM  1.00 or less	93,692 6,416	93.6 6.4
No flush toilet	20 2,170	2.1	AVERAGE NUMBER OF ROOMS		
Occupied housing units	100,108	100.0	Owner occupied	5.9 4.3	
TENURE			VALUE AND RENT		
Owner occupied	63,986 36,122	63.9 36.1	Average valuedollarsdollarsdollars	12,900 63	

NOTE .- On the map for Toledo approximately 3,370 blocks are identified.

Table 2.—CHARACTERISTICS OF HOUSING UNITS, BY BLOCKS: 1960

**************************************			T. F TY 17-22-2-	All housi	ng units	by condit	ion and p	lumbing					Occ	upied hou	sing units			
				Sound			Deteri	orating			Ov	vner occupi	ed	Ren	iter occup	ied		1.01
Blocks within census tracts	Total popu- lation	Total	Total	With all plumb- ing facil- ities	Lack- ing some or all facil- ities	Total	With all plumb- ing facil- ities	some	king or all ities No flush toilet	Dilap- idated	Total	Average value (dollars)	Average number of rooms	Total	Average con- tract rent (dollars)	Average number of rooms	Occu- pied by non- white	or more per- sons per room
2 2 3 4 5 6 7 8	5706 71 58 130 50 59 97 311 100	1776 16 15 39 14 16 34 101 36	1744 16 15 37 13 16 34 97 36	1740 16 15 37 13 16 34 97 36		31	30	1		1	1460 16 14 34 9 14 33 86 32	15000 16000 15500 15000 15000 15500 15500 15500	5.9 5.8 5.7 5.4 5.7 5.7 5.9	273 14 5 2 10 4	82 92 82	4 · 8 · · · · · · · · · · · · · · · · ·		54 1 3 3 1
10 11 12 13 14 15 16 17 18	44 89 53 39 93 162 106 48 102 255	15 23 15 13 24 50 33 14 31	14 23 15 13 24 50 33 14 31 67	14 23 15 13 24 50 33 14 31 65	2	1	1		0 0 0 0 0 0 0 0 0 0 0 0 0 0 0 0 0 0 0		15 22 14 11 23 40 29 13 29	14500 15500 17000 16500 17000 15500 16000 15500 15500	5.9 6.19 5.5 6.0 6.14 5.7 5.9	2 2 2 1 12	84	4.9		2  4 2 1
20 21 22 23 24 25 26 27 28	29 42 68 70 210 219 198 119 108 98	10 13 18 19 62 67 62 32 34	10 13 18 19 62 66 60 32 34 33	10 13 18 19 62 66 60 32 34 33		1 2	1 2				8 13 17 19 53 55 59 30 30 27	13500 13500 14500 15500 15000 14500 14500 14500 15500	5.8 5.3 6.1 6.0 5.9 5.9 5.8 5.9	2 9 10 2 1 3 6	83 84	5.1 5.0 	.,.	3 1 2 1
30 31 32 33 34 35 36 37 38	100 83 86 61 74 134 84 59 105	34 27 25 20 27 30 24 14 36	33 27 25 20 27 30 24 14 36 53	33 27 25 20 27 30 24 14 36 53		1	1				30 23 23 16 24 26 17 10 22 38	15000 15500 15000 15500 16000 16500 16500 16500 14500	5.9 5.7 6.1 5.9 5.8 6.1 6.4 7.0 6.5 6.3	43 23 14 53 15 15	74	5.4  5.4 		1  4 1
40 41 42 43 44 45 46 47 48	203 188 201 169 170 158 76 85 64 81	63 65 68 51 60 46 24 30 25	63 65 64 51 55 46 24 30 24	63 65 64 51 55 46 24 30 24 23		5	5				49 45 43 42 49 43 24 27 21	14000 14500 14500 14500 14500 15500 14500 12500 13000	5.9 5.7 5.7 6.2 5.7 6.0 5.8 5.6	12 19 21 9 11 3	78 82 77 131 83	4.8 5.2 5.1 5.2 4.5  3.8 4.3		3 4 ••• 2 1 ••• 1 ••• 1
50	20 76	14 25	14 22	14	:::				• • • •	:::	1 17	14500	5.9	11 7	58 76	3.0 5.1		4

#### Table 2.—CHARACTERISTICS OF HOUSING UNITS, BY BLOCKS: 1960—Con.

				All housi	ng units	by condit	ion and p	lumbing					Оссі	upied hou	sing units			
Blocks	77 1			Sound			Deteri	orating			Ow	ner occupi	ed	Rer	ter occup	ied		1.01
within census tracts	Total popu- lation	Total	Total	With all plumb- ing facil- ities	Lack- ing some or all facil- ities	Total	With all plumb- ing facil- ities	some	king or all ities No flush toilet	Dilap- idated	Total	Average value (dollars)	Average number of rooms	Total	Average con- tract rent (dollars)	Average number of rooms	Occu- pied by non- white	or more per- sons per room
52••• 53••• 54•••	87 89 38	29 29 13	29 26 11	27 26 11	2	3 2	 3 2	•••	•••	•••	23 21 2	13500 9500	5•8 5•5	6 7 10	67 64 61	2•8 4•9 4•4		 1 2
3 2 3 4 5 6 7 8	*6946 485 107 74 291 75 119 142 61	2331 197 37 25 112 48 35 18 39	2275 196 37 24 112 48 35 18 39	2275 196 37 24 112 48 35 18 39		55	55			1	1436 54 33 18 46 2 28 33 18 34	15000 15000 13500 13600 13500 17000 17000 18500 15500	80096 N264 5554 55555	756 113 3 7 56 30 3	85 86 70 82 90	4.6 4.0 3.0 4.1 4.2		95 13 2 7 1 3 6
10 11 12 13 14 15 16 17 18	206 420 294 123 *117 104 58 102 54 60	83 192 91 35 30 26 17 28 14	83 192 91 35 27 26 17 28 14	83 192 91 35 27 26 17 28 14	***	3	3			•••	35 16 57 26 27 24 15 24 13	15000 15000 14500 14500 14000 14500 16000 15000 17000	5.3 5.6 5.7 5.7 5.7 5.7 6.1	42 140 27 8 3 2 2 4 1	87 87 85 86 	4.3 4.2 4.6 4.1		2 4 3 4 2 1
20 21 22 23 24 25 26 27 28	99 114 38 71 160 67 *105 101 121	29 33 12 22 46 20 29 32 38	28 33 12 21 46 20 27 29 38 32	28 33 12 21 46 20 27 29 38 32		1 2 3	1 2 3	0 0 0 0 0 0		•••	22 30 8 19 36 17 26 26 31	16500 16000 17000 15000 16500 15500 15000 13500 14000	5.5 6.4 6.2 6.0 6.0 6.2 5.7 6.4	73 4 2 9 3 2 5 7	74 78 76 97	5.0 4.7 5.2 5.1		1  3 1 3  2 3
30 31 32 33 34 35 36 37 38	436 57 105 67 109 89 38 122 125	151 19 35 19 30 26 13 35 44	150 19 32 19 30 26 13 35 44	150 19 32 19 30 26 13 35 44	•••	3	3	000	0 0	•••	97 17 29 18 24 25 11 29 31	14500 15500 18000 15000 15500 16500 15000 14500 14000	5.9 6.3 6.2 6.1 6.4 6.4 6.5 6.1 6.0	52 2 5 1 6 1 1 5 13	78 79  85 136	5.1 5.4 6.2 5.6 4.5		5 2 2 3
40 41 42 43 44 45 46 47 48	190 155 113 136 70 53 77 86 56	57 52 35 48 24 21 25 29 23	55 46 35 48 22 20 25 28 23 26	55 46 35 48 22 20 25 28 23 26		2 1 1 3	2 1 1 3				40 33 25 35 20 17 22 17 9	14000 13500 14500 15000 15000 15000 15000 15000 13000	6.2 5.6 5.6 6.1 6.7 6.5 6.3 6.1 6.3	16 18 10 11 4 3 2 12 13 12	71 101 93 99  87 74 87	5.3 5.0 5.1 5.4  5.2 5.0 5.8		3 3 1  1  2
50 51 52 53 54	52 189 104 131 120 59	17 68 32 36 37 23	17 65 31 36 17 22	17 65 31 36 17 22	•••	1 1 19 1	19 1	• • •	•••	1	11 36 26 31 23 3	14500 14500 13500 12000 11500	6.0 5.7 6.5 6.0 6.1	5 5 5 14 18	68 76 82 84 56 66	5.4 4.9 4.6 4.8 4.9		1 1 2
1 2 3 4 6 7	5166 310 91 115 103 63 125 140 208 131	1629 93 23 31 31 16 36 41 67 40	1525 92 22 30 31 16 31 41 66 34	1519 92 22 30 31 16 31 41 66	6	100	92 1 1 1  5	8		2	1260 82 20 30 30 16 20 38 59	12500 14500 14000 13500 15000 14500 14000 14000 14000	5.7 5.4 5.7 4.9 4.9 5.1 6.2 5.6 5.3	336 11 3 1 1 16 3 5	71 88  77	4.5 5.2  4.3 4.2 5.0	1	88 6  3 2 2 2 2 2
10 11 12 13 14 16 17	140 205 84 97 95 153 194 43 97	42 56 26 28 29 51 56 16 33 60	40 56 26 28 29 51 56 16 33 60	40 56 28 29 51 56 16 33	1	2	2				33 50 20 21 27 44 50 15 26 51	13500 14000 14000 14000 13000 13500 14000 12500 15000 14500	5.7 5.6 5.8 5.4 5.7 5.5 5.5 5.5 5.5	9 6 6 6 2 7 6 1 7 9	71 86 85 85 75 79	4.2 4.3 4.2 3.6 4.3 4.1 4.7	•••	2 6 2 3 2 2 5
20 21 22 23 24	106 46 37 158 111	38 13 13 48 33	38 13 13 30 31	37 13 13 30 31	1	18 2	13 2	5	• • •	•••	32 12 10 31 31	12000 12500 12500 11500 11000	5.2 5.4 5.8 6.2 5.8	6 1 3 15 2	67	4.3  3.7	•••	2 1  2 2

# Table 2.—CHARACTERISTICS OF HOUSING UNITS, BY BLOCKS: 1960—Con.

<del>1032 - 11</del>			<del>=====</del>	All housir	ng units	by condit	ion and p	lumbing					Оссі	pied hou	sing units			
				Sound			Deteri	orating			Ow	ner occupi	ed	Ren	ter occup	ied		1.01
Blocks within census tracts	Total popu- lation	Total	Total	With all plumb- ing facil- ities	Lack- ing some or all facil- ities	Total	With all plumb- ing facil- ities	some	cing or all ities No flush toilet	Dilap- idated	Total	Average value (dollars)	Average number of rooms	Total	Average con- tract rent (dollars)	Average number of rooms	Occu- pied by non- white	or more per- sons per room
25 26 27 28 29 30 31 32 34	150 99 80 200 243 111 85 277 294 17	52 32 30 60 75 34 28 94 105	52 30 60 73 32 26 93 95 3	52 32 30 60 73 32 26 93 92 3		2 2 2 1 10 2	2 2 2 1 9 2			•••	30 26 16 33 57 30 25 76 66 2	11000 12000 10500 11500 11500 12500 12000 8000	5.7 5.5 6.2 6.2 5.9 5.9	20 6 12 23 16 3 17 37	64 69 136 65 66 56	5.1 4.0 3.2 4.9 4.1 4.9		1 1 6 5 2 3 5
35 36 37 38 41 42 43	59 87 73 103 19 20 14 59	23 32 21 40 5 6 3 18 45	17 27 20 24 	16 27 20 24 		6 4 16 5 6  4	4 1 16 5 6  4	2		1	15 16 22 3 5 13 26	8500 8500 9500 8000 5000 9500	6.1 6.3 6.1 5.9 5.8 7.0	6 13 5 15 2 1  5	63 67 61  42 67	4.0 4.8 4.8 3.7  5.8 4.4		1 1 1 1 2 1 1 2 2
7 8 10 11 12 14 15	*878 131 28 52 34 18 24 66 45	301 39 9 17 13 8 7 26 14 23	206 32 6 15 8 4 3 22 11	199 32 5 14 8 4 2 22 11	7 1 1 	46 5 1  3 3 1 3 1 2	46 5 1 3 3 1 3 1 2	•••	•••	49 2 2 2 1 3 1 2	166 30 2 12 11 5 6 12 7	7500 7500 7500 6500 6000 7500 8500 9500	5.7 5.8 5.2 5.0 5.3 5.9	116 6 5 2 2 1 13 6	56 43 59 ••• 54 51	4.7 5.3 5.6 6.4  4.1 5.0 5.6		20 3 1 1 3 2
19 20 21 22 23 24 26	95 42 34 31 69 **73 68 6	28 14 16 19 24 20 23	19 11 12 11 12 10 10	19 11 12 8 12 9 10	3	8 1 2 4 5 6 1	8 1 2 4 5 6 1	•••	•••	1 2 2 4 7 4 12	16 6 3 6 12 9 11	7000 6500 5500 6000 8000 7500	5.1 6.2 4.3 5.8 5.9 7.0	12 8 11 9 10 10	54 61 53 40 66	5.0 4.4 4.6 3.6 5.2 4.9 3.5	***	2 1  1 3 3
5 5 5 6 7	*5979 49 *154 234 209 213 199 191 214 214	1973 18 47 88 63 76 69 68 73	1908 13 38 84 58 60 62 68 73	1901 13 36 82 58 60 62 67 73 80	7 2 2 1	63 5 9 4 5 15 7	57 5 9 4 5 13 3	2 4	•••	1	1516 7 25 42 41 43 48 51 52	13000 12000 13000 13500 13500 13500 13000 12500 12500 14000	5.8 6.6 6.4 6.2 6.3 6.4 6.2 6.1	412 11 22 42 21 30 19 15 17	63 70 66 74 76 59 76 68	4.3 4.5 4.7 4.0 4.1 4.2 3.7 3.5 3.8 4.3	2	67 25 5 4 22 2
10 11 12 13 14 15 16 17	185 188 172 169 164 190 151 179 189	68 72 61 57 64 82 45 63 64	68 71 61 57 61 82 43 62 63	68 71 61 57 61 82 43 62 61		1 2 1 1	1  3  2 1 1	•••			55 52 51 47 43 46 36 56 62	15500 16000 13000 14000	5.8 5.6 5.3 5.5 5.4 5.8 6.1 5.5 5.3	1	72 78 78 75 79 73 86	3•2 4•9	1	1 1  4  1 1 2
20 21 22 23 24 25 26 27 28 34	231 188 238 244 243 238 260 238 72 7	66 65 70 72 73 69 66 68 23 2	65 65 70 72 73 69 66 68 15	65 65 70 72 73 69 66 68 15		1	7				64 60 59 69 67 67 59 59	12500 12000 12000 12500 12500 12000 12000 12000 12500 12500	5.7 5.4 5.7 5.9 6.0 6.2 6.2 6.0	6 9	77 78 86 83 59	6.0 4.8 4.3		3 2 1 2 3 3 2 
7	7568 66 69 75 22 84 88 80 91	2698 21 29 23 9 31 31 31 29	2665 20 27 22 9 31 31 31 29	2659 20 27 22 9 31 31 31 29	6	32 1 2 1	30	2	•••	1	2161 15 13 18 9 29 27 28 27 30	12500 10500 12000 12500 11500	5.3 5.2 5.2 5.6 5.4 5.4 5.6 5.3	5	69 75 73	4.4		70
10 11 12 13	90 71 85 51 104	29 35 34 20	29 35 34 20	29 35 34 20		•••		•••	***	***	23 29 31 14 29	12000	5.6 5.0 5.1 5.9 5.1	5 1 4	88	4.6		

#### Table 2.—CHARACTERISTICS OF HOUSING UNITS, BY BLOCKS: 1960—Con.

				All housi	ng units	by condi	tion and p	olumbing					Осс	pied hou	sing units		<del></del>	
DI 1				Sound			Deteri	orating			Ov	vner occupi	ed	Ren	ter occup	ied		1.01
Blocks within census tracts	Total popu- lation	Total	Total	With all plumb- ing facil- ities	Lack- ing some or all facil- ities	Total	With all plumb- ing facil- ities	some	king or all ities No flush toilet	Dilap- idated	Total	Average value (dollars)	Average number of rooms	Total	Average con- tract rent (dollars)	Average number of rooms	Occu- pied by non- white	or more per- sons per room
15 16 17 19 20 21 22 24	82 87 84 79 63 79 73 34 266	31 28 30 27 23 27 29 12 83 8	31 28 30 27 19 27 29 12 83 8	31 28 30 27 19 27 29 12 82 8	1	4	4				28 21 27 23 20 17 26 9 79	11500 12000 10500 11000 13500 13500 14500 14500	123 55.5 55.5 55.5 55.5 55.5 55.5 55.5 55	3723393332	72  86	4.7		2 1 1 1 1 2
25 26 27 28 29 30 31 32	59 108 79 66 83 86 81 84 94	21 34 24 27 33 29 29 30 32	21 34 24 27 32 29 29 30 32 32	21 34 24 27 32 29 29 30 32 32		1	1				20 31 22 23 25 29 26 24 30	15000 13500 14000 11000 12000 11500 11000 14500 14500	5.55.55.55.55.55.55.55.55.55.55.55.55.5	2226	71	5.0		1
35 37 38 39 41.,. 42 43	75 101 89 93 78 101 81 119 143	26 30 31 34 34 34 26 31 40	26 29 27 33 34 34 26 31 40	26 29 27 33 34 34 26 31 40		1 4 1	1 1 1			•••	25 21 27 28 31 32 21 29 38	13000 11500 10500 11000 11500 12500 12000 15000	5.423227626 55.555555555555555555555555555555555	18 4 5 3 ••5 21 3	73	5.0		1 2 2 2
45 47 48 49 50 51 53	117 101 90 84 104 102 66 87 119	33 36 32 31 35 31 22 29 44 53	33 36 31 31 35 31 22 29 44 51	33 36 31 31 35 31 22 29 42 51	2	1	1			•••	31 27 26 28 28 19 24 38	13000 11500 10500 11000 11000 10500 11000 9500	5.7 5.5 5.5 5.5 5.5 5.5 5.5 5.5 5.5 5.5	28457225512	70 81  65 79	4.0 4.2 4.6 4.8 4.4 4.5		5 1 *1. 1 3 1 ***,
55 56 57 58 59 60 62 63	148 195 147 31 86 139 110 90 95 73	54 62 64 11 34 51 36 33 25	53 60 62 11 33 51 35 33 30 24	53 60 62 11 33 49 35 32 30 24	2	1 1 1	1 2 1 1 1 1 1 1 1 1 1 1 1 1 1 1 1 1 1 1			1	45 51 33 9 26 37 31 29 29 29	11500 10500 11000 11500 10500 11500 9500 11000 12000	5.2 5.5 4.8 5.4 5.4 5.1 5.1 5.6 5.2	7 8 27 1 6 14 5 4 1 3	84 67 58 68 57 70	5.4 4.8 3.8 4.0 3.7 5.4	***	2 2 1 3 3 1 1
65 67 69 70 71 73 74 75 76	125 115 30 226 213 10 50 108 30 199	45 46 19 79 67 4 25 37 14 93	45 46 18 78 67 25 37 14	45 46 18 78 67 ••• 25 37 14		1 1	1 1				36 40 64 62 1 35 11 36	11000 10500 11000 15500 17000 17000 16000 19500	5.0 5.2 5.7 5.6 5.7  5.4 5.6 5.2	7 6 12 14 5 23 2 2 5	68 73 69 84 95 90	5.0 5.3 3.0 4.5 5.6  3.8	0 0 0 0 0 0 0 0 0 0 0 0 0 0 0 0 0 0	3
78 80 81 82 84 85	41 131 122 133 75 45 26	14 47 51 41 31 19	14 47 51 40 31 18	14 47 51 40 31 18 9	•••	1	1	1	***	•••	12 31 36 35 22 13	16000 15000 14000 11000 13000 12500 10500	4.8 5.4 5.3 5.2 5.0 5.1 4.9	2 13 15 6 9 4	97 94 66 50	4.3 4.3 4.5 3.6	9 0 0 9 0 0 9 0 0 9 0 0 9 0 0 9 0 0	1 3 ••• 2 1 1
8 4 5 6 7 8 5	*3949 14 12 56 81 154 87 172 *220	1397 6 4 17 29 55 32 63 81 81	1331 6 17 21 55 30 60 77 74	1314 6  17 21 53 30 60 75 70	17  2  2	58  4  2  3	57  4  2 3 3	1		4	724 11 16 35 12 41 34 24	10000 10000 7000 9000 8000 8000 7500 8500	6.3 5.8 6.0 6.5 6.4 6.2 6.3 6.8	586 5 10 18 16 18 43	66 61 56 59 61 57 54 73	4.8 3.0 5.0 4.7 4.9 5.2 4.3	1	56 1 2 1 2 1 3 3
12 13 14 15 16 17 18	186 187 174 64 153 142 75 77 **284	58 61 53 34 44 59 29 27	56 61 49 32 40 54 29 27	56 61 49 32 40 54 28 26	1	2 4 2 4 5	2 4 5	0 0 0 0 0 0 0 0 0 0 0 0 0 0 0 0 0 0	**************************************		37 36 31 15 20 40 16 17 36	8500 9000 10000 10000 11500 10000 13000 12500 13000	6.4 6.0 6.2 6.1 6.4 5.9 6.6 6.4	19 24 20 15 23 16 11	65 62 71 65 78 65 73 64 72	5.5 4.7 4.9 4.6 5.0 4.1 5.0 4.6		1 2

Toledo, Ohio

# Table 2.—CHARACTERISTICS OF HOUSING UNITS, BY BLOCKS: 1960—Con.

,				All housi	ng units	by condi	ion and p	lumbing					Occ	upied hou	sing units			
Blocks			ļ	Sound	1		Deteri	orating			Ov	vner occupi	ed	Ren	ter occup	ied		1.01
within census tracts	Total popu- lation	Total	Total	With all plumb- ing facil- ities	Lack- ing some or all facil- ities	Total	With all plumb- ing facil- ities	some	king or all ities No flush toilet	Dilap- idated	Total	Average value (dollars)	Average number of rooms	Total	Average con- tract rent (dollars)	Average number of rooms	Occu- pied by non- white	or more per- sons per room
21 22 23 24 25 26 27 28 29	161 227 179 130 123 115 139 65 83 **164	52 95 58 51 56 38 49 20 23	52 94 58 47 53 37 49 20 23	51 94 58 47 53 35 48 20 23	2 1	1 3 1	1 3 	1		•••	27 36 44 33 25 23 27 8 11	9500 12000 12000 11000 9500 11500 11500 12500	6.2 6.3 6.4 5.9 6.2 6.4 6.1 6.6 6.7	23 52 14 14 25 14 19 12 10	67 74 67 63 64 68 64 79 76	5.75.8 5.75.8 4.2 5.18 5.4 5.4		2 2 3 1 1 2 2 4 5
31	99 131	42 55	38 49	38 46		4 4	4	•••	•••	2	24 25	9000 9500	6•0 6•4	14 25	90 50	4.4 4.2	:::	1 2
9 5 6 9 10 11 12 13	*3849 61 46 31 57 64 62 31 50 95	1283 21 44 11 23 22 24 7 19 31	1183 21 42 9 22 21 24 5 19	1173 21 42 9 20 21 24 5 19	10	90	82 2 1 1 2	8		10	929 16.9 15 16 10 18 21	9500 10500 8500 9000 10500 9000 11500	6.1 6.1 6.1 6.6 6.0	299 43 32 7 4 11 5	61 70 62 54 59	4.5 2.5 4.6 4.2 4.6	1	57 1  1 1 3
15 16 17 18 20 23 24 25	65 83 121 75 188 3 211 89 151 175	21 23 53 31 61 62 28 49 55	21 22 52 27 61  53 28 49 55	212 222 527 6.3 28 49 55		1 1 4	1 1 3 7	1			18 20 22 18 50 49 27 41 50	11500 10000 11000 10500 10000 8500 10500 10000 9000	6.00 6.00 6.00 6.00 5.90 6.00	23980.21183	56 69 67 46	3.6 4.1 5.0 5.1		1 3 1 •••• 2 ••• 5 1 1 3
27 28 29 30 31 32 34 35	142 49 **15 115 83 187 264 75 133 *175	39 14 41 23 58 90 25 33	39 14 ••• 41 23 45 56 17 33	39 14 39 22 45 56 17 32 50	2 1	13 25 7	13 25 5			9	35 12 ••• 33 21 49 63 16 26 34	8500 7000 7000 10500 12000 9000 11000 10000 9000	6.1 6.2 5.2 6.3 6.1 5.8 6.2 6.7 5.8	4 2 · · · · · · · · · · · · · · · · · ·	46 46 61 69 61 62 47	5.0 5.0 5.4 6.0		5 1 3 1 4 2
37 38 39 40 41 42 44	78 *126 123 *187 41 158 104 136	24 44 38 53 19 55 43	24 44 38 53 15 52 37 38	24 43 38 53 15 52 37 36	1	4 5 6 9	3 5 7	1 2			14 30 33 44 11 44 28 34	9000 8000 8500 8500 10000 10000 8000 8500	6.0 5.8 6.3 6.1 6.4 5.4	9 10 5 9 7 9 12 11	45 49 52 62 61 45 45	4.3 5.0 5.2 4.0 6.3 3.7 5.1	***	2 1 2 5 1 1 1 1
10 2 4 5 6 7 8 9	5978 1 18 18 39 39 31 35 49 56	1956 1 3 5 12 14 10 12 17 18	1756  3 11 11 11 9 11 17	1717  3 11 10 9 11 17	1	187  2 1 2 1 1	171  2  2 1 1	16		13	1601 2 12 13 9 11 17	12000 12000 12000 12000 12500 14000 11500	5.6  5.0 5.5 4.8 5.3 5.1	310	52	4.5	2	82 1 2 1 1
11 12 13 14 15 17 18 19	18 71 123 49 57 52 57 104 63 51	8 21 41 17 17 18 17 29 17	8 21 41 17 17 18 17 28 17	8 21 41 17 17 18 17 28 17		1	1				6 21 38 17 14 18 17 25 16	10000 14500 15000 13000 17000 14500 16000 17000 16000	5.5 5.5 5.6 4.9 5.3 5.3 4.7	2 2 3 4 1 2				1 2
21 23 24 25 26 28 30 32	107 41 68 50 64 70 102 225 52 53	30 13 22 12 19 19 29 69 15	23 13 20 12 17 16 24 66 15	23 13 20 12 17 16 24 66 15	2	7 2 2 3 5 3	7 2 2 3 5 3	•••			25 13 21 12 19 19 24 69	11500 13000 14000 14000 15500 15000 13000 18500 16500 20000	5.9 4.29 4.55 5.28 5.1 4.8 5.5	5	64	3.8  4.6		3 1 3 1 1 2 1
34 35 36 37	64 57 53 45	17 17 16 14	17 17 15 14	17 17 14 14	1	1	1			• • •	17 17 16 13	17000 17500 14500 15000	5•1 5•3 5•3 5•2	1	•••			3 1 2

# Table 2.—CHARACTERISTICS OF HOUSING UNITS, BY BLOCKS: 1960—Con.

				All housir	ng units	by condit	ion and p	lumbing					Оссі	pied hou	sing units			
Blocks	Т.,			Sound				orating Laci			Ow	mer occupi		Rer	ter occup		Occu-	1.01 or
within census tracts	Total popu- lation	Total	Total	With all plumb- ing	Lack- ing some or all	Total	With all plumb- ing	some facil	or all	Dilap- idated	Total	Average value (dollars)	Aver- age num- ber	Total	Average con- tract rent	Aver- age num- ber	pied by non- white	more per- sons per
				facil- ities	facil- ities		facil- ities	flush toilet	flush toilet			(	rooms		(dollars)	rooms		room
38	156 129 131	52 38 36	25 25 26	25 25 26	• • •	23 13 10	23 12 10	1	•••	4	44 32 33	10000 10000 11500	6.1 5.8 5.9	3 6 3	49	4.7	***	2 3 1
40 41 42	156 137	53 49	31 45	31 44	1	21 2	21	•••	:::	1 2	38 35 37	8500 9000 8500	6.3 6.3 5.6	13 10 8	59 52 36	5.0 5.2 4.5		1
43 44 45	119 88 137	46 35 53	46 33 38	46 29 33	4 5	2 14	2 5	9	•••	1	25 33	10500 12500	5.5 5.2	8 18	42 43	4.3 3.9	• • • •	1 2 3
46 • • • 47 • • •	150 19	41 5	41 5	41 5		• • •	•••	***	***	***	41 5 7	14500 16500 13500	5•9 5•6 5•6	•••		•••		ź
48 49 50	24 141 112	7 48 40	7 48 39	7 48 39	•••	1			•••	***	46 36	12500 12500	5•8 6•0	2 3	48	4.5	:::	2
51 52 53	108 142 139	33 47 48	33 44 45	31 42 44	2 2 1	3	1 3	2	•••	•••	25 35 32	10500 8000 8500	5•6 6•2 6•4	8 9 11	46 52	4.3 4.4	• • •	1
54 55	175 109	54 38 43	52 34 43	48 34 42	4	2	2 4	• • • •	• • •	•••	33 31 36	9000 8500 8500	5•8 5•9 5•7	21 7 7	49 49 39	4.5 4.6 4.7		1 1
57	115 156 84	53 31	50	48	2	2	2		•••	1	35 24	8500 11000	6.2	16 6	75	4.9	•••	2
58 59 60	108 141	36 44	35 37	31 35 37	•••	1 7	1 5		•••	•••	26 37 28	9000 12500 14000	6•1 5•9 5•5	9 7 1	55 51	4.9	•••	2
61 62	94 ••• 52	31 1 17	30 •••	30 16	• • •	1	1		•••	:::	16	12500	6.0	···	70	3.8		1
64 65	61 49 50	23 16 16	20 14 15	19 14 14	 1	3 2 1	3 2 1	• • • •	•••	***	15 13 15	10000 13000 11500	5•1 5•2 5•3	8 3 1	:::	:::	1 	2 3
67	. 131 152	45 45	34 36	34 34	2	9	9	•••	•••		31 35	10500	5.5	13	54 51	5.4	1	2 2
69 70 71	128 77 93	37 30 35	37 29 30	37 27 28	2 2	 1 5	1 5	• • • •		***	24 24 23	8500 6500 8500	6•2 5•8 5•4	13 6 9	45 51 54	4.5 5.7 4.7		1
72 73 74	93 128 112	31 52 45	27 44 42	27 41 40	3 2	4 8 3	8 3	•••	•••	• • • • • • • • • • • • • • • • • • • •	26 33 29	8000 7500 7500	5+3 6+1 5+3	5 16 14	42 38	4.6 3.9 4.3		2 1
11	*4477	1389	1293	1280	13	80	74	6	•••	16	1127	11000	5.5	219	78	4.9	157	86
2 3 4	13 5 155	4 1 48	45	44		1		•••	• • • •	2	38	11000	4.8	8	120	5.0	:::	1
5••• 6•••	112 130 106	30 44 40	28 41 40	28 40 40	··i	2 3	2 2	1	***	•••	24 39 33	11500 11000 10000	5•2 5•3 4•9	5 3 6	59	4.8 5.2	1	1 1
7••• 8••• 9•••	63 91 97	18 23 37	18 21	18 20	1	2	2	•••	•••	:::	14 18 31	10000 11000 12500	4.6 5.2 5.5	3 4 5		4.4		5 3 1
11	102	38 23	36 38	35 38		1		***	•••	•••	26 19	12500 12500 10500	5.4	11	82	4.9		2
12 13 14	161 101	50 34	22 48 34	22 48 34	•••	2	2		•••	•••	37 24	10000	5 • 6 5 • 4	13	73 55	4.6 4.7 3.9	• • • •	2 1 2
15 16 17	118 108 86	42 26 28	42 26 28	42 26 28	•••	:::		•••		***	23 22 27	14000 14000 15000	5.4 4.8 4.8	15 4 1	:::	:::		5 2 3
18 19 20	100 91 *254	26 25 72	25	26 25 70		***	:::	•••		•••	24 23 54	14000 12000 11000	4.9 5.0 5.5	1 16	***	4.8	7 37	3
21	52 83	16	18	14 18	:::	1 1	1 1			1 1	13 17	9500 8000	5+1 5+6	1 2	•••	:::	5 10	
23 24 25,	64 43 68	11 20	9	17 9 20	3	1		i	:::	1 1	20 9 19	7000 8500 11500	5.2 6.0 5.2	1 1			6 5 6	1
26 27 28	76 102 98	22 29 30	29	29			:::		:::	•••	18 26 28	14500 12500 12500	4 • 8 5 • 5 5 • 6	3 2	• • • •			1
29 30	84 103	26 29	26	26			:::		:::		25 23	12500 11000	5.6 5.4	6	• • •			3
31 32 33	87 80 97	29 29 26	29	29							25 26 17	11000 11000 12000	5.8 6.3 6.4	3 3 9		5.0		1 2
34 35 36	96 71 107	35 25	35 24	34 24	1	***	···		:::	:::	22 22	10000 11000	5•7 5•9	12 3 4	53	4.4		2
37••• 38•••	**50 95	29	15 28	15 28		5 •••	5 1		• • • • • • • • • • • • • • • • • • • •	:::	28 14 29	11500 10000 11000	5•8 5•6	1	:::	:::	:::	2
39 40	100 82	25	25	25	:::	:::	:::	:::	***	:::	28 23	11500	5•9 5•7	1				"
41 42 43	86 55	23 17	23 16	23 16		1				***	23 21 12	12000 11500 9000	5.5 5.2 4.7	1 2 5	66			2
45 48 49	105 86	34 29	33 17	32 17	1	2 1 11	1	:::		4	6 21 25	7000 7000 8000	5•2 5•2 5•7	12	59	•••	12	2
50 51 52	139	16	37 13	36 13	1	11	9	2		5	38 13 25	7500 8500	5.9 6.1	8 2 12			1 8	

# Table 2.—CHARACTERISTICS OF HOUSING UNITS, BY BLOCKS: 1960—Con.

	Ī			All housin	g units	by conditi	ion and p	umbing					Осси	pied hou	sing units			
		. 1		Sound				orating			Ow	ner occupi	d	Ren	ter occup	ied		1.01
Blocks within census tracts	Total popu- lation	Total	Total	With all plumb- ing facil-	Lack- ing some or all facil-	Total	With all plumb-ing facil-ities	Lack some facili With flush	or all	Dilap- idated	Total	Average value (dollars)	Average number of rooms	Total	Average con- tract rent (dollars)	Average number of rooms	Occu- pied by non- white	or more per- sons per room
				ities	ities		ities	toilet	toilet									
53	102	39	20	20	•••	19	18	1		•••	30	9000	5.7	. 3	•••	•••	8	3
12	*4022 227	1243 75	891 75	873 75	18	292	252	39		60	756 63	9500 18500	5•8 5•1	390 2	50	5.0	163	124 4 1
2	*66 6	19 2 8	19	19	• • • •	• • •	•••		***	•••	17	16000	5.4	2	• • • •	• • • •		•••
5	18 40	12	B 12	8 12	• • • •	***	•••	• • • •	•••	•••	6 8 10	12000	5.4	3 3	:::			2
7	54 62	13 15	13 14	13 14	:::	1	· i	• • •		• • • •	15 17	9500 11500	5.5 5.3			•••		3 4
8 9	75 70	18 17	18 17	18 17	:::	:::	:::	• • • •		• • • • • • • • • • • • • • • • • • • •	15	11500	5+2	1	•••	•••	•••	1
10.,.	55 86	12 21	12 21	12 21			:::	•••	***	:::	11 17	11000 11500	6.2 5.8	4		•••	:::	1 1 2
12	58 2	19	18	18	•••		•••	•••	1	***	17	12000	5.6	2	• • •	•••		
17	9 89	3 28	28	28	:::	•••	• • •	• • • •	•••	:::	19	11500 6500	5.7 6.2	7		5.1 5.2		3
21	43 2	12 1	9	9		3					6	8500	6.2	5		• • • •	• • • •	***
24	48 64	18 17	7 5	3	2	10	10	2	:::		9	6500	5.9	6	40			5
25 26	33 12	10 2			•••	4	2	2	•••	1	7	8000	5.3		•••	• • • • • • • • • • • • • • • • • • • •	9	1
30	16 58	3 19	11	11		7	6	1	:::	1	7	9500	6.0	11	35 48	4.7 5.0	8 8	2 7
32 33	98 47	26 17	11	13 10	3	7	6 5	1			5 8 9	7000 7000 8000	5.8 5.9 5.9	5 15	53	4.8	4	3 3
34 35	86 37	27 13		18 11	1	7 2	2	• • •	:::	1	6 7	15500	6.3	7	46	5.6		1
36 42	85 6	22	16		:::				:::	:::	•••	•••	•••	•••	•••	•••		•••
46 47	67 74	19 26	13 18	13 17	···;	6 8		:::	:::	:::	14		5.6 5.3	13	40		7	2 2 3
48 49	96 77	24 19	15 5	15		10	10			1 4	12 14 9	8000	5.9 5.9 6.2	12 5		5.4	7	3 3 4
50 51	99 59	25 19	11	6 11	• • •	14	14		:::	5	15		5.7	2			7 2	2
52 58	29 15	8	•••	5		2	• •••	1		1		• • •	•••	• • •	***			• • •
59••• 60•••	41 134	13 39		7 35		6 3		:::	:::	1	29			8	50	i	1	2
61 62	127 102	43 33		23 24	:::	15		2	:::	5	21	7500	6.0	9	49	5.4	• • •	5 2 2
63	99 88	34 30	29	29 14		5 16			:::	:::	15	7000	5.3	11	. 50			3
65 66	13 79	4 21	7	7		14					14	i i	5.9	6	5 37		3	3
72 73	46	11	9	9		2		2		•••	10	7500	7.3	1	41		• • •	3
74 75	52 60	13 27	. 10	lk .	1	10	6	•••	•••	11	13	8000	6.1			1		1
76 77	77 28	22 8 29	4	4		3	3	•••		1		7500	6.1					
80 81 82	100 52 46	17	16	16		1	1	•••			11	. 8500	5 • 9	) :	2	•  •••	• • • • •	•••
83 84	5	3	• • • •			• • • •					•••				•   •••	• • • •	• • • • •	•••
98	5 23	12	8		1	• • • •	3	i				6500	6 - 5	5 3	2	• • • •	•  •••	
100	1		1	1		1 .	.			1	1 .				4			
101	50	23	20	16	. 4	3	:   3	• • • •	•••	• • • •	9	5500	5.4		3 41			
104 105	29	7	• • •		•••	. 3	2	1	•••	4	. ا	6500	5+6	11		5 5 .	1	. 3
106	*124		41	41	•••	5	5			• • •	10	7000	6 • 1		5	7.4	4	1
108	87	31	. 30	30	• • •	1	1 1	•••	• • •			7500	6.0	5 .	7 5	4 4 . 0	o	. 2
118	1	1	•••			•••		1	•••	l _			1		1	i		İ
119 120 121 122		12	4 4	4		16	10				10	10500	4 • 6	1	2	4.	7 22	3 6
13				3849	1		35											
3	147	56	45	43	3 2	10	10	• • • •		.   1	. 2	9 12500	5 -	7	1 70 7 6' 9 8:	7 4.	7	•••
5 9	119	36	33	33	3	. ] 2	3					•   ••	• • • •			•   ••	•   •••	••••
11 13	72	28	28	28	3	:   :::	•••		••	• • • •	. 2	5 14500	5 - 8	3	9 8	7 5.0		2
14 15											I							

#### Table 2.—CHARACTERISTICS OF HOUSING UNITS, BY BLOCKS: 1960—Con.

<del></del>	: ::::			All housi	ng units	by condi	tion and p	olumbing		-			Оссі	ıpied hou	sing units			
DI. 1				Sound			Deteri	orating			Ои	ner occupi	ed	Ren	iter occup	ied .		1.01
Blocks within census tracts	Total popu- lation	Total	Total	With all plumb- ing facil- ities	Lack- ing some or all facil- ities	Total	With all plumb- ing facil- ities	some	king or all lities No flush toilet	Dilap- idated	Total .	Average value (dollars)	Average number of rooms	Total	Average con- tract rent (dollars)	Average number of rooms	Occu- pied by non- white	or more per- sons per room
16 17 18 21 22 23 24 25	118 122 85 41. 112 135 131 114 106	45 44 28 16 39 36 41 39	45 44 28 16 39 36 41 39	45 44 28 16 39 36 41 39	•••			•••			34 34 23 14 28 34 34 32 29 33	20000 20000 19500 21000 19500 19000 20000 20000 21000	7884900800 5555566560	11 10 5 2 2 4 2 8 9	114 119 98  108 107	4.7 5.4 5.6  4.8 5.2		2 2
29 31 32 34 36 37 38 39	121 102 39 96 55 91 65 63 26	40 45 18 36 23 28 25 27 9	39 45 18 36 23 28 25 27 9	39 45 18 36 23 28 25 27 9	•••	1	1			•••	32 18 12 24 17 22 16 14 8	17000 16500 17000 18000 16500 15000 18500 17500 14000	1785095662 6555655556	8 25 6 12 4 6 9 13	75 110 85 80  83 92 83	4.8 4.0 4.7 4.7 5.1 5.2		1 1 1 1 1
41 42 43 44 45 49 56 57	54 102 109 51 67 107 169 11 35	16 35 33 17 21 39 65 6 22 33	16 35 33 17 21 38 61 62 23	16 35 33 17 21 38 60 6 22 33	1	1 4	3	1			13 24 30 12 18 29 41 4	15000 21000 17500 19000 19500 15500 11500	5.8 6.6 6.3 7.0 6.9 6.0 5.7	3 4 3 10 22 21 13	101 140 61 81 107	5.3 4.3 4.7 3.7 5.2		1
60 61 62 65 67 69 71 73	48 59 136 108 103 106 110 122 114 104	24 30 57 43 38 36 43 39 37	24 29 57 43 38 36 43 39 37	24 29 57 43 38 36 43 39 37	•••						15 9 30 33 27 28 32 32 33 27	18500 17000 18000 21000 23000 20000 21000 21000 19500	5.6 5.1 5.8 5.7 6.5 6.0 5.8 6.1 6.3	9 20 26 10 9 8 11 7 3 9	122 110 100 117 113 113 128 119	5.4 4.6 4.3 4.5 5.2 4.8 5.1 4.6 4.9		1
76 77 78 79 80 81 83 84 85	71 69 49 52 **559 143 84 100 85	20 20 15 17 97 37 22 25 23	20 19 15 17 97 36 22 25 23	20 19 15 17 97 36 22 25 23		1	1				20 19 14 17 26 31 21 24 21	23000 25000 33000 32000 25000 24000 25000 26000 27000 33000	6.5 6.1 5.9 6.8 6.5 6.8 7.1 7.4 7.2 8.5	71 5 1	57	4.i 4.i 6.2	1 1	5
87 88 90 91 92 93 95	55 86 68 59 60 73 87 75 97	18 20 20 19 18 21 24 22 27 23	18 20 20 19 18 21 24 22 27	18 21				0 0 0 0 0 0			16 20 20 19 18 20 24 22 27	34000 32000 33000 34000 31000 29000 29000 30000 32000 29000	8.8 8.2 7.7 7.9 6.6 6.9 7.5 7.3 8.4 7.7			•••		1
97 98 99 100 102 103 104 105	66 69 90 101 74 76 75 83 59	23 21 23 25 24 25 23 25 22 21	23 21 23 25 24 25 23 25 22	23 21 23 25 24 25 23 25 22 21	•••			0 0			21 20 21 24 24 24 22 25 21	30000 30000 26000 29000 28000 31000 32000 29000	7.8 7.2 7.2 7.5 7.2 8.0 7.6 7.6 7.1	1 1 1 1 1 1 1 1 1 1 1 1 1 1 1 1 1 1 1 1				
107 108 109 110 1112 113 114 115	85 **52 58 59 61 62 64 12 47	23 13 17 17 19 16 15 5	23 13 17 17 19 16 15 5 14 22	23 13 17 17 19 16 15 5 14 22					0 0 0 0 0 0 0 0 0 0 0 0 0 0 0 0 0 0 0		22 10 17 16 18 15 15 15	26000 29000 29000 28000 28000 30000 32000 28000 28000	7.0 8.2 7.6 7.3 6.8 7.6 7.8  7.2 6.1	1 1 1 1 3			0 0 0 0 0 0 0 0 0 0 0 0 0 0 0 0 0 0 0	
118 119 120 122 123 124	83 61 90 66 21 66 62	34 21 37 33 7 21 20		34 21 37 33 7 21 20			•••	•••			24 21 17 8 7 21	26000 29000 34000 28000 28000 30000 33000	6.7 6.2 6.6 6.4 6.1 6.6	8 20 22	151 126 83	5.0 4.6 3.4	***	***

# Table 2.—CHARACTERISTICS OF HOUSING UNITS, BY BLOCKS: 1960—Con.

				All housir	ng units	by condit	ion and p	lumbing					Оссі	pied hou	sing units			
Błocks	_ ,			Sound			Deteri	orating			Ow	ner occupi	ed	Rer	ter occup	ied		1.01
within census	Total popu- lation	Total		With all	Lack- ing		With all	Lacl some facil	or all	Dilap-		Average	Aver- age		Average con-	Aver-	Occu- pied	or more per-
tracts	iadon.	TOLAI	Total	plumb- ing facil-	some or all facil-	Total	plumb- ing facil-	With	No	idated	Total	value (dollars)	num- ber of	Total	tract rent	num- ber of	by non- white	sons per
				ities	ities		ities	flush toilet	flush toilet				rooms		(dollars)	rooms		room
126··· 127···	61 70	19 22	19 22	19 22		:::	•••	•••	•••	•••	19 22	31000 35000	6•6 7•1	•••		•••		•••
128	74 58	21 18	21 18	21 18				• • •	***	•••	21 18	35000 33000	7•2 6•7	***	•••	•••	• • •	***
130	76 87	25 27 28	25 27	25 27	•••	:::	•••	• • • •	•••	•••	23 27 27	27000 27000 27000	6.4 6.4 6.9	2		•••	• • •	•••
132 133 134	84 91 74	24 22	28 24 22	28 24 22	•••			•••	• • • •		23	27000 33000	7•0 7•7	1		•••	• • •	1
135	60 94	21 20	21 20	20	1	•••	•••		• • • •	•••	21 19	32000 35000	8.3	1		•••	•••	1
136 137 138	59 58	19 18	19 18	20 19 18	•••		•••	• • •	•••	•	19 18	34000 38000	7.4 7.4	•••	:::	***	•••	***
139	64 152	19 62	19 52	19 52	•••	10	10	• • • •		•••	17 30	32000 10000 14000	7•5 6•0 5•2	1 29 2	107	4.7		•••
141 142 143	23 7 **360	8 4 55	8 *** 55	55	• • • •			• • •		•••	6 45	16000	5.7	9	•••	4.2		*** L
144	207 153	103 68	103 68	102 68	1	:::	:::	•••	• • • •	• • • •	36 21	19000 24000	5•2 6•0	63 44	87 97	3.6 3.9	• • •	2 1
146 147	129 30	41 10	41 10	41 10		•••		•••	• • • •	***	30 10	15500 14500	6.0	•••	***	4.8	• • •	***
148	93 71 25	30 34 8	30 34	30 34	• • •	2	2	• • •	• • • •	***	28 26 5	16000 27000 12000	6•0 6•9 5•4	2 8 3	166	5.1	• • • •	•••
152 153 154	316 617	118 226	6 118 226	118 225	1			•••			11 38	23000 28000	4.8 6.2	100 186	95 92	3.9 3.8	.2	6 12
155 156	130 305	63 133	63 133	63 131	2	:::	:::	•••	•••	• • • • •	9	30000	4.0	61 121	90 93	3.6 3.8	•••	1
14	*4016	1595 35	1275	1245 9	30	291 20	254 20	37	•••	29 6	760 11	10500 8500	5.8 5.5	728 18		4.3 4.6	15	56
1 · · · 2 · · · 3 · · ·	70 4 15	4 8			•	•••			•	•••	5	7000	6.2	2		***		***
4 5	79 66	33 21	24 10	24 10	:::	8 11	11 11	:::			23 14 4	11500 9500	6.0 5.6	7 3	52	5.6	1	1
9••• 10•••	22 2 152	8 1 72	4 69	69		3	 3		•	***	15	10500	5.3	53	100	4.2	•••	1
11***	87 95	34 42	22 19	21 19	1	12	12 22	•••	• • • •	1	16	10500	5•6 5•2	16	66	4.4	1	2
13	356 204	133 85	67 64	67 58		57 18	52 12	5	:::	3	57 20	8500 9000	6+0 5+8	68 59 44	51	4.4 4.2 4.5		3 7 3
15 16 17	227 118 103	96 41 40	70 39 37	70 39 37	:::	25 2 3	25 2 3	•••	***	1	47 26 22	7500 10500 11500	5.5 5.2	14 16	68 69	4.9 4.3	•••	***
18	107 119	40 64	36 63	36 63		4 1	4		:::	:::	22 14	13000 12000	5.9	18 50	78	4.1 3.5	•	***
20	58 141	18 43	16 43	16 43	•••	2		•••	:::	***	16 38	10500 11500	5.9	4	***			2
22	223 215	86 80	80 67	80 64	***	13	11	5 2 10		•	57 30	10000 8500	5.8 6.0	26 41 11	59	4.7 4.4 1.1		6.
24 26 28	14 4 **59	12 9 25	1 14	14	•••	11 9 8	1 9 8	•••		3	•••	***	***	17	41	4.5	2	2
29 30	6 85	9 32	2 20	20	•••	7	ii	7	:::	i	18	5500 8000	5.3	11 7	112	2.0 4.9 5.7	4.	2 5
31 32 33	103 169 130	27 47 39	22 46 28	20 46 28		5 1 11	5 1 11	•••	•••	•••	17 23 24	9000	6.8	21 15	68	4.6		5 4
34	225	78	75	75	•••	3 4	3 4	•••	:::		50 10	9000	6.4 6.1	25		6.0		5 1
35 36 37	55 8 130	17 3 42	13	13 42	•••			•••	•••		37	11500	5.6	5	67	5.2 5.3		2
38 39	114 107	48 44	47 42	47 42	•••	1 2		2		• • • • • • • • • • • • • • • • • • • •	33 29 15	14000 11500 12500	5.7 6.1	13 13	69	4.3		
40 41 42	64 67 120	31 33 61	31 33 61	31 33 61	•••				•••	•••	12	16500 15000	6.1	20 47	88 83	4.3	•	2
43	21	27	27	9	18	•••	• •••	•••		•••	11	9500	5.8	12	I .		ŀ	1
44	72	27	26	26		1	1	***				10000	6+2	744		İ		72
15	4610 99 263	1680 57 79	1264 53 20	1223 39 20	14	349 4 53	309 4 49	40	:::	67	837 7 36	8500 6500	6.3	37 33	53 48	3+3 4+8	# 6. 00 #0. #0. #0	I FE
6 7	101	32 57	32 52	32 51				5		•••	15 20	8500 8500	6.6	15 33 28	57	5-0 5-1 4-9		1 3 2
10	126 140	49 46	46 38	41 36	5 2	2 8	2 8 4	•••			20 20 21	8500 8500 8000	5.9 6.6 6.5	24	51 53	5-0 4-3		3. 12
11 12 13	92 94 166	40 36 60	36 31 58	35 29 57	1 2 1	4 5 2	5 2			:::	21 32	8000 8500	6.4	12 26	59	4.4 4.4	1.00	2 1
14	149	48 27	43 6	43 6		5 15	5 15	• • •		***	30 15	7500 8500	6.2	16	76	5.0 5.3 4.5	•••	2 1 3
16	93 176	28 58	7	7	• • •	13	9	• • •	:::	12	13 41	7500 9500	6.1	16				

# Table 2.—CHARACTERISTICS OF HOUSING UNITS, BY BLOCKS: 1960—Con.

	T			All housir	ng units	by condit	ion and p	lumbing			***************************************	·	Оссі	pied hou	sing units		·	
	ł			Sound			Deteri	orating			Ow	ner occupi	ed	Ren	ter occup	ied		1.01
Blocks within census tracts	Total popu- lation	Total	Total	With all plumb- ing facil- ities	Lack- ing some or all facil- ities	Total	With all plumb- ing facil- ities	Lac some facil With flush toilet		Dilap- idated	Total	Average value (dollars)	Average number of rooms	Total	Average con- tract rent (dollars)	Average number of rooms	Occu- pied by non- white	or more per- sons per room
18 19 20 21 23 24 25 26 27 28	172 96 79 61 91 46 300 112 121	59 51 23 16 29 17 117 36 40	42 50 23 16 29 17 63 33 39 33	42 50 23 16 28 17 62 33 39	1	16 1  49 3 1	16 1  38 3 1	11		5	44 11 21 16 18 12 50 26 31 28	9500 16500 13500 17000 21000 16500 12500 13000 12000	6.5.42 6.22 6.29 6.59 6.59	14 38 2 11 5 63 7 8	80 74 128 69 76 64 62	5.4 3.1  5.4 3.6 4.1 5.3 4.7		1 1 2 1 1 6 2 1 1
29 30 31 32 35 36 37 38 40 42 44	137 91 81 83 140 14 17 56 135 146 160 211 26 50	43 45 33 25 56 5 8 24 52 62 56 89 90 64	42 23 24 16 15 11 45 51 89 40 20	42 23 24 16 13  45 48 53 88 46 128	3	1 18 5 6 37 7 7 11 2	1 16 5 6 27 7 7 10 2	10		443455	29 19 7 14 16 2 11 37 20 33 41 3 2	9000 9000 8500 9000 7500 9500 9500	6.0 6.2 6.4 5.9 6.0 5.8 6.4 6.5 6.3	13 23 25 11 37 5 61 15 36 20 43 5 18 245	62 66 59 67 58 45 52 53 61 62 53 52 53 62	5.2 4.0 5.0 4.0 3.9 4.5 5.2 5.2 5.2 5.2 4.5 4.5 4.5	1 1	111111111111111111111111111111111111111
46  10 2 3 4 5 6 7 9 10 12 13	*6651 *566 158 283 62 105 95 128 135 128 91 17 195 236	2401 160 59 122 27 45 28 50 37 33 64 84		2157 155 58 116 25 46 28 46 46 37 33 34 64 82	24	2166 55 44	2100 55 44	6		4	1255 134 23 41 16 22 22 14 19 20 30 29 6 39 52	14000 18500 12000 12500 11500 11500 11500 12500 12500 12500 14000 15000	6.9 7.4 6.7 6.6 6.2 6.0 6.3 6.8 7.0 6.7 6.8 6.5 7.0	1002 20 32 69 10 22 28 7 7 26 5	72 81 69 68 60 71 61 75 67 	4.7 5.2 4.1 3.9 4.5 4.5 4.1 5.6 5.4 5.4 4.3		62 3 2 6 3 2 2 3 2 1
15 16 17 18 19 20 21 22 24 25 26 27 28 29	173 161	40	51 104 55 44 57 34 38 55 48 54 34	52 61 98 55 34 55 34 35 48 54 34 34 34 34 34	6	2 42 42 20 2 2 2 6 1	2 42 42 16 2	4		1	26 35 25 21 41 21 37 26 19 45 39 40 21	11500 11000 11500 15000 15000 15500 15500 15500 15500 15500 12500 10000	7.4 6.5 6.8 6.5 6.9 6.6 7.9 7.5 7.5 7.5 6.7	28 27 34 58 33 44 22 6 14 16 16	70 78 80 82 88 98 96 94 66	5.2 5.0 5.1 4.9 5.3 4.3 6.4 4.6 5.8 5.8		1
30 31 32 33 34 35 36 37 38	116 125 **62 110 139 *112 *125 170	34 33 19 36 44 45 62 70	34 33 19 36 44 44 36 30	34 33 19 36 44 44 36 30		1 26 39 40 2	1 26 37 40				21 24 12 29 29 8 20 34 37	11000 13500 16500 16000 18500 14000 13000 11500 11500	7.0 7.7 7.8 8.0 7.9 8.6 7.3 6.9 6.3	10 7 7 6 14 32 32 32 32 72	71 76 65 62 91 65 79 70 68 72	5.4 5.6 4.9 6.2 5.6 4.5 5.3 4.4 3.9	0 0 0	1
40 42 43 44 45	57 7 44 129	29 1 11 47	16 11 45	16 9 45	2	4 13 ••• 2 2	4 13  2 2		***	1	35 9 ••• 4 29 25	12000 7000 10500 10500	6.7 5.4  6.7 6.2	38 18 6 16 21	62 72 75	5.5 4.9		1
17 2 3 4 5 6 7 8 9	112 150 154 218 222 177 210 145 165	2 38 47 59 8 81 7 66 7 66 7 66 6 78	36 42 53 79 68 54 72 47 40 40	36 42 53 63 66 52 70 47 39	16 2 2 2	2 5 6 2 8 12 6	5 6 2 8 10 6	2		30	869 23 34 35 45 60 47 58 21 24	8500 10000 11000	6.1 6.5 6.4 6.1 5.9 5.8 5.6 6.5 6.3	23 29 43	50 63 49 38 43 45 50 56	4.9 5.8 4.8 3.6 4.8 4.6 4.6 4.6		1 2 1 2 4 1

# Table 2.—CHARACTERISTICS OF HOUSING UNITS, BY BLOCKS: 1960—Con.

	·T			All housir	ng units	by condit	ion and p	lumbing			·		Оссі	pied hou	sing units			
				Sound	1		Deteri				Ow	ner occupio	ed .	Ren	ter occup	ied		1.01
Blocks within census tracts	Total popu- lation	Total	Total	With all plumbing facilities	Lack- ing some or all facil- ities	Total	With all plumb- ing facil- ities	Lack some facili With flush toilet	or all	Dilap- idated	Total	Average value (dollars)	Average number of rooms	Total	Average con- tract rent (dollars)	Average number of rooms	Occu- pied by non- white	or more per- sons per room
12 13 14 15 17 18 20 21	109 111 35 65 66 73 121 120 107	40 41 14 23 28 31 41 45 36	36 37 13 22 27 24 35 27 32 38	36 36 13 22 27 24 34 27 32 32	1	3 4 1 1 1 7 6 18 4	2 4 1 1 7 6 16 4	1		1	30 29 4 10 10 16 28 21 23	8000 9500 9500 9500 8000 8000 8000 8000	51 - 55 6 59 0 6 5 - 6 5 6 6 5 6 6	9 10 9 13 17 10 10 20 11 22	58 3 0 5 2 1 5 5 5 4 7 8 6 9	5.0 3.9 4.9 4.4 5.3 4.9 4.9		1 2 1 3 2 5
23 24 25 26 27 28 29 31 32	117 71 110 127 89 81 83 91 71	45 26 36 69 27 37 30 33	45 22 27 67 25 13 37 27 24 23	41 20 27 62 25 12 37 27 24 23	5	49 24 12 39	4 8 2 3 11	1 1		2	13 21 16 17 16 14 10 21 18	8500 7000 8000 8000 6500 6000 7000 6500 6000 8000	6.9 6.0 5.9 5.6 5.7 6.0 6.1 5.8	31 4 19 41 13 10 26 9 14	53 47 67 53 47 50 51 54 47	4.0 4.9 3.3 5.2 5.1 4.2 5.7 4.1 5.3		3 1 2 1  2 1
33 34 35 36 37 38 39 40 41	99 84 73 105 102 116 101 65 77	32 29 46 30 32 33 34 27 40 42	27 24 46 24 27 16 21 23 33 26	27 24 21 24 27 16 21 23 32 25	25	5 4 6 5 17 12 3 7	5 4 6 5 16 11 3 7	1 1 1		1 1 1	16 20 1 12 17 8 18 13 10	7000 9000 7500 8000 8000 8000	5.6 6.1 5.8 6.4 7.0 6.1 6.1 6.9	13 8 39 16 15 24 11 10 26 22	51 52	5.2 5.4 3.7 5.5 5.1 4.8 5.1 4.5 3.9		5 1 6 3 1 2 6 2
43	*118	39	21	21		18	18	•••		•••	14	7000	6.3	20	55	4.8	1	2
18 2 3 5 6 7	*5070 101 108 81 76 104 92 **109 112	1673 42 39 25 25 32 27 31 32 42	1494 41 39 24 23 32 25 29 30	1475 37 39 23 23 32 25 29 30 41	19 4	152 1  1 2  2 2 2 2	141 1 2 2 2 2 2			27	1116 34 32 21 14 20 18 26 25	8000 8000 8000 8500 9000 8500 7500	5.9 5.3 5.6 6.2 5.3 5.9 5.9 6.6	10 11 9	54 55 55 52 47	4.8 3.9 4.4 5.1 4.5 4.7 5.8		79 12 3 2 3 2 3 2 3
10 11 12 13 15 16 17	115 128 181 141 104 119 138 64 75	37 41 65 53 35 38 48 23 25	25 38 55 47 35 34 44 22 24	25 37 53 47 35 34 44	:::	12	12 1 2 4 4 4 1 1	•••	0 0 0	28 1	25 25 41 21	10500 8500 9000 10000 11500 10500 10000 8000	6 • 1 6 • 5 5 • 7 5 • 4 6 • 0	19 22 22 7 12	46 37 52 53 51 56	4.6 3.7 5.0 4.6 4.8 5.5		2
20 21 22 23 24 25 26 27 28	89 59 150 118 66 103 106 93 20	37 29 30 4	33 20 33 22 29	33 20 33 22 29		6 1 10 6 1 4 7	5	1	0 0 0 0 0 0 0 0 0 0 0 0 0 0 0 0 0 0 0 0	7	25 25 25 25	7 9000 8500 7500 7 7500 9000 8500 1 7500	5.8 5.9 6.0 6.1 6.6	10	56 56 56 56	4.8 5.0 6.3 5.8 4.6		3
30 · · · 31 · · · 32 · · · 33 · · · · 34 · · · · 35 · · · · 36 · · · · 37 · · · · 38 · · · 39 · · · ·	167 72 98 *99 121 117 121 100 121 85	30 32 50 34 30 31	24 30 31 50 32 29 30	24 28 30 49 32 28 30	2 1 1 1	2	2		•••	1	18 19 30 20 15 16	6 6000 6 7500 6 6000 6 6000 6 7000 7000	5.9 5.9 5.9 5.9 5.9 5.9	20 20 11	52 51 54 52 51 54 63 55 73 56 56	5 5 5 5 5 5 5 5 5 5 5 5 5 5 5 5 5 5 5		1 2 3 6 2 4 2
40 41 42 43 44 46 47	101 117 76 99 103 125 88 108	30 38 30 35 34 37 35 36	27 37 23 24 27 31 26 24	37 21 24 27 31 26	2	1 7 11 7 6 9	1 6 7 7 6 8	1			10 17 22 22 23	9500 6 6500 7 9000 7 8000 2 7000 1 6500	6 · 5 · 6 · 6 · 6 · 6 · 6 · 6 · 6 · 6 ·	21 21 21 31 31 31 41 31	55 7 55 7 55 8 56 8 48	5 4.7 5 5.7 5 4.2 5 5.0 4.6 3 4.5		1 2 1 2 1
19 3 4	*3430 2	1		:::	4 * *					•						•		93

# Table 2.—CHARACTERISTICS OF HOUSING UNITS, BY BLOCKS: 1960—Con.

Ī				All housi	ng units	by condit	ion and p	lumbing	· · · · · · · · · · · · · · · · · · ·				Occi	upied hou	sing units			<del></del>
				Sound				orating			Ow	лег оссирі		·	ter occup			1.01
Blocks within census tracts	Total popu- lation	Total	Total	With all plumb- ing	Lack- ing some or all	Total	With all plumb- ing	Lac some facil		Dilap- idated	Total	Average value (dollars)	Aver- age num- ber	Total	Average con- tract rent	Aver- age num- ber	Occu- pied by non- white	or more per- sons per
				facil- ities	facil- ities		facil- ities	flush toilet	flush toilet			(	rooms		(dollars)	of rooms		room
5 7 8 9 10 11 12 13	17 43 13 68 57 107 **87 109 88 46	4 14 6 20 19 40 26 35 35 16	2 1 2 12 21 17 20 25 11	2 1 2 12 21 17 20 21 11		12 18 7 12 6 12 6 12 4	12 5 17 7 12 6 12 4 5	1		7 3 3 2	8 5 16 14 29 19 25 18	7500 8500 8500 8500 8500 7500 7500 6500	5.4 6.0 5.6 5.4 5.4 5.4 5.4	5 1 4 5 7 7 9 13	52 50 50 44 53 36 56 58	5.0 4.8 5.33 4.1	14 3 23 23 7	2 1 2 1
15 16 17 18 19 20 21 22 23	30 61 86 49 47 32 57 77 113	11 17 18 16 13 10 14 21 29	11 78 81 11 9 4 4 9	11 7 8 11 9 4 4 9		86 34 5 10 12 17 22	86 53 43 9 12 17 22	2	1	1	8 11 11 10 6 13 14 20 24	7500 9000 9500 9500 8500 9000 7500 7500 7500	5.2 5.4 6.0 4.9 5.0 5.5 5.8	2 4 7 4 2 4 1 6 9	45 45 52 46 52	5.3 5.0 5.9	1 8 11 6 5 2  3 8	13714
25 26 27 28 29 30 31 32 37	65 64 54 205 218 238 23 24 11	16 23 21 65 63 69 8 9	1 15 18 46 41 45 8	1 13 18 46 41 45 8	2	14 8 2 8 13 21	14 8 2 8 13 21	3		1 1 11 9 3	14 14 12 50 46 55 7 5	7500 8000 8500 9500 7000 9500	6.1 5.7 5.6 5.7 5.4 5.6	2 8 6 10 14 10 1 4	51 58 57 57 51	5.9 6.0 5.2 5.2 5.7	23 18 21	4 1 2 7 7 5 
38 39 40 41 42	329 211 237 160 34 13	101 68 80 43 16 7	81 64 68 38 15 4	81 64 67 38 15	1	20 4 12 5 1 3	20 4 12 5 1 3	•••	•••	•••	67 57 48 33 15	7000 7500 6500 7000 6000	6.0 6.3 5.5 5.7 5.7	30 9 30 10 1 2	94 62 57 48	5.2 6.7 4.5 4.8	1	6 3 8 5
20 4 5 10 12 13 14	*4089 136 103 81 104 116 88 17 40 65	1458 41 36 23 39 56 27 7 15	1136 26 22 18 28 19 14 1	1106 26 22 18 23 19 14 1 11	5	315 15 14 5 11 37 13 6 4	301 13 14 5 11 37 13 6 4	13 2	1	7	752 20 20 13 19 26 23 5 11	8000 6500 8500 8500 9500 8500 7000 ***	6.2 5.9 6.4 5.8 6.1 6.5 5.6 5.4 6.3	618 19 13 10 17 22 4 2 4 3	54 62 57 48 62 40	4.5 4.6 4.5 4.4 4.1	1	85 6 2 1 4
16 17 18 20 21 23 24	18 102 106 *180 212 196 159 62 112 216	7 34 30 71 72 66 59 23 36 82	7 14 12 66 66 66 16 15 11	7 14 12 62 65 66 16 15 11	1	20 18 5 6 43 8 25	20 18 5 6 43 8 25 2			1	7 22 17 31 42 35 33 15 23	8000 8500 8500 9000 8500 7500 7500 7500 6000 7000	6.7 6.6 6.8 6.1 6.6 6.0 7.0 6.5 5.7 6.1	11 11 36 27 29 24 8 12 25	61 68 58 47 53 48 52 48 53	5.3 5.0 4.5 5.0 5.1 5.0 4.6 4.8		1 1 5 5 3 1 2 6
26 27 28 29 31 32 33 36	272 236 287 184 51 128 95 212 89 83	92 76 107 78 21 53 33 79 32 29	76 61 101 73 21 53 18 78 32	73 61 101 72 21 53 18 68 30 27	1 1 10 2 2	16 15 6	13 11 6 	3 4		5	37 44 43 31 10 15 7 30 14 21	7500 6500 10000 11500 13500 11500 7000 8000 8500 7500	5.8 5.9 5.9 6.1 6.2 6.5 7.3 6.4 7.6 5.6	51 28 58 39 10 34 22 40 16	51 49 55 59 53 61 52 59 55	4.2 5.0 4.5 3.7 6.5 3.6 3.9 4.4 5.1		7 5 5 7 4 5 3 1
39 42	112 227	46 69	61, 34	32 61	2	11 8	10 8	:::	1	1	29 42	7000 8000	5•6 6•9	12 24	60 49	4•8 5•8	.1	2 4
21 2 3 4 5 7	#6500 ##347 243 309 291 336 #400 #352 372 251	2690 48 82 97 108 125 151 139 147 87	2510 32 73 88 108 122 147 117 126 82	2422 32 73 86 107 122 138 109 115	88 2 1 9 8	171 14 9 9 ••• 3 4 22 21	155 14 9 9 3 3 22 14 5	16		9 2	823 24 53 41 50 51 47 60 47 32	14500 12500 14500 18500 16000 14000 12000 11000 10500 12000	7.2 6.6 7.5 8.7 7.9 7.5 6.9 6.6 6.3	1628 18 26 46 53 63 94 71 86	79 74 73 98 84 69 73 74 63 62	4.3 5.5 4.5 6.0 5.0 4.8 4.2 4.4 4.4	16	76 2 1 5 2 3 6 4 7
10-+- 11 12 13 14 15	80 99 156 152 179 *193	39 48 73 73 67 70	39 48 53 73 61	35 48 53 60 61 68	13	15	15			5	9 13 27 26 23 18	8500 10500 12000 15000 15000	6.2 6.1 6.3 6.5 6.1	28 32 38 39 43 48	56 60 55 60 68 72	4.1 4.0 4.2 3.8 5.0 5.3	2	1 3 1 2 2

# Table 2.—CHARACTERISTICS OF HOUSING UNITS, BY BLOCKS: 1960—Con.

3				All housi	ng units	by condit	tion and p	olumbing					Oce	upied hou	sing units			
				Sound			Deteri	orating			Ov	ner occupi	ed	Ren	iter occup	ied		101
Blocks within census tracts	Total popu- lation	Total	Total	With all plumb- ing facil- ities	Lack- ing some or all facil- ities	Total	With all plumb- ing facil- ities	some	king or all ities No flush toilet	Dilap- idated	Total	Average value (dollars)	Average number of rooms	Total	Average con- tract rent (dollars)	Average number of rooms	Occu- pied by non- white	I.01 or more per- sons per room
16 17 18 19 20 21 22 23 24	134 *114 **117 **224 80 107 83 47 30 **84	56 53 36 124 30 34 29 18 14	56 53 36 124 26 25 16 16 13 33	53 53 36 122 26 25 16 16 13 33	2	9 13 1	4 9 13 1			1	26 21 20 19 18 17 17 12 9	15000 19500 18500 19500 19500 12500 12500 12500 20000	7.2 8.9 8.3 7.4 8.2 8.0 7.0 7.6	29 29 15 77 7 16 12 4 5	75 119 83 109 69 87 74	4.5 4.1 4.0 4.7 5.8 5.3	1	1 1 1
26 27 30 31 32 33 35 36 37	*133 **84 79 87 *350 **256 156 224 **8 **155	70 41 51 52 216 93 108 60 112 2	70 40 50 52 209 92 98 46 111	70 38 49 52 198 92 98 46 95	11 11 16	1 1 7 1 9 14 1	1 1 2 1 7 14	5		1	7 3 10 8 23 27 23 13 18	32000 29000 16000 20000 19000	8.4 8.4 8.1 7.9 8.0 7.6 7.0 5.2	60 34 39 38 174 54 78 40 85	98 66 81 97 105 88 78 69 58	9756460N6 · 3.	3	3 14 14 27 6
22 1 2 3 4 5 6 7 8	*5785 **575 216 159 121 144 234 **276 218 162	2125 107 81 50 41 69 111 104 73	1856 101 76 48 41 69 100 86 58 55	1760 79 76 44 32 64 97 86 58 48	96 22 4 9 5 3	246 6 5 2  8 18 15	230 6 5 2  7 18 15	16		23	567 32 32 18 21 19 34 36 24 23	10000 8000 10000 9500 9500 9500 12500 11500	6.6 6.2 6.9 6.6 6.8 6.3 6.7 7.0 7.0	1335 63 39 26 19 46 69 61 45 28	62 52 60 62 58 65 61 80 73 62	4.9 4.7 4.9 4.0 4.0 4.0 4.5	132	118 5 1 1 ••• 2 4 6
10 11 12 13 14 15 16 17 18	195 251 114 97 *116 *226 **261 **268 111 94	65 90 48 36 57 108 116 95 46	61 84 47 36 57 88 84 73 40 65	59 76 47 36 50 88 81 70 37 58	2 8 7 3 3	20 20 20 6 1	4 6 1  19 16 19 6	1 4 1		12 2	29 28 11 18 10 18 12 23 8 7	10500 9500 11000 10500  13500 18000 10000 9000	6.7 6.3 7.7 7.3 5.9 6.5 7.3 6.7 7.5	32 53 31 13 42 70 83 60 33 43	63 57 66 61 60 65 62 62 64 63	4.5 4.2 4.0 4.4 4.1 3.2 4.3 4.9 3.7	1 1	6 9 1 2 4 6 2 2
20 21 23 24 25 26 27 28	**128 *123 104 *154 103 266 252 306 143 198	49 53 46 80 39 109 78 89 54	46 50 41 79 34 82 61 66 41	46 50 41 78 31 80 61 61 41	1 3 2	3 5 1 5 21 17 23 13	3 5 1 5 18 17 19 13	3		6	13 13 17 7 12 19 19 30 13	14000 11500 12500  10500 8500 7500 6000	5.5 6.3 7.0 6.7 7.4 5.9 6.1 4.9 6.2	32 31 22 68 26 80 57 52 34	74 63 72 61 58 60 59 56 57	3.1 4.2 5.0 3.5 4.5 4.9 5.4 4.8	1 2 8 22 47 9 28	1 3 7 10 10 7
30 1 2 3 4 5 6 7 8	170 *5152 91 5 206 *189 218 141 184 154 81	53 2067 62 48 42 60 40 51 63 37	1384 60 16 29 30 23 32 54 24	1282 60 16 29 26 23 32 47	102	10 638 2 32 13 29 16 19 9	551 2 31 13 23 16 18 7	87	•••	45	347 7 7 10 26 12 12 18 5	8000 7500  7000 7500 6000 7500 8000 9500	6.5 6.1 5.9 6.7 6.1 7.3 6.7 5.7 5.8	36 1451 20 35 31 28 27 35 40 28	58 53 49 52 54 49 55 54	5.0 3.9 4.8 5.1 5.4 4.2 4.6 5.6 3.4	500 15 39 29 39 24 17 16	208 3 12 11 13 8 10 7
10 11 12 13 14 15 16 17 19	**125 *162 **42 98 208 100 112 72 175 118	40 76 18 50 161 51 61 38 101 49	23 40 14 15 114 33 36 25 64 25	23 40 14 14 114 33 36 25 57	1	13 36 4 35 47 18 21 13 31 24	10 35 4 35 41 18 21 11 24 22	3 1  6  2 7 2	•••	4	12 6 5 7 10 16 5 12	7000 11500 9000	6.3 6.8 5.0 4.4 6.4 6.8 5.1 5.8	25 66 15 36 116 40 38 24 75 38	55 65 59 56 66 63 56 63 59 56	4.5 3.8 3.9 3.9 3.9 3.9 5.0 3.9 5.0 3.9	6	3 2 1 8 3  1 2
21.,. 22 23 24 25 26 27 28 29	51 162 137 25 9 95 163 *263 93 *225	45 106 110 20 6 45 63 105 36 88	45 91 100 9 6 39 46 48 15	45 88 88 9 4 35 46 37 15	3 12 2 4  11	15 7 11 6 17 57 21	7 4 7  4 13 38 18	2 4 19 3 5		3	9 4 1 3 9 12 19 5	7000	7.0 5.6 5.9 5.3 5.2 5.5	41 87 86 12 3 30 44 76 23 61	72 55 68 58 51 63 50 61 57	2.0 3.4 2.4 3.7 4.0 4.2 3.2 5.1 4.2	1  3 8 2	1 2  2 5 12 4

# Table 2.—CHARACTERISTICS OF HOUSING UNITS, BY BLOCKS: 1960—Con.

				All housir	ng units	by condit	ion and p	lumbing					Оссі	ipied hou	sing units			
. וום	_			Sound			Deteri				Ov	ner occupi	ed	Ren	ter occup	ied		1.01
Blocks within census tracts	Total popu- lation	Total	Total	With all plumb- ing facil- ities	Lack- ing some or all facil- ities	Total	With all plumb- ing facil- ities	Lack some facil With flush toilet	or all	Dilap- idated	Total	Average value (dollars)	Average number of rooms	Total	Average con- tract rent (dollars)	Average number of rooms	Occu- pied by non- white	or more per- sons per room
31 32 33 34 36 37 38 39	297 204 227 216 177 79 27 100 *74 47	76 57 53 47 48 19 17 32 23	32 33 52 34 39 7 11 21 14	27 30 46 32 37 7 2 18 11	5 5 6 22	44 24 1 12 8 2 6 5 6	41 23 10 8 2 4 5 6	2		10 10 6 3	9 19 15 23 16 3 1 1 4	6000 6500 7500 5500 4000	5.5.5.9 6.6.5.5.9	61 31 34 24 30 16 9 28 21	55 65 56 54 48 41 41 49 73	45.35 55.1 55.1 5.8 7 5.2 5.2 4.2	48 40 47 43 46 18 6 25	26 4 15 10 8 4 2 4 2
24	*7998 94 104 114 124 111 85 94 36	2556 28 33 35 34 34 27 32 11	2459 24 32 35 29 30 26 31	2444 32 35 29 30 26 31 11	15	94 4 1 5 4 1	88 4 1 5 4 1	6		3	1790 21 21 22 28 23 21 21	15500 9000 10000 10500 12000 15500 15500 28000	6.2 6.0 5.8 6.1 5.9 6.5 6.9 6.4 7.5	688 6 11 12 5 11 5 9	84 66 65 78 71 206 151 84	4.7 6.0 4.3 5.4 5.2 5.5 5.0 6.0	147	109
10 11 12 13 14 15 16 17	57 26 10 41 **180 245 216 220 57	14 5 3 11 38 79 87 71 31 55	14 5 11 38 79 87 71 31 54	14 5 11 38 79 87 71 31							13 5 11 23 56 46 49 8	35000 34000 17000 17000 14500 16500 16000 25000	9.2 9.8 8.8 6.1 5.6 6.5 5.6	15 22 40 22 23	86 118 112 98 134	5.1 4.9 3.9 4.0	- 0 0 - 0 0	2
20 21 22 23 24 25 26 27 28	250 126 94 55 34 30 16 43 95	76 38 27 14 11 6 4 13 36	76 38 27 14 11 6  13 36 32	76 38 27 14 11 6  13 36 32					0 0 0 0 0 0 0 0 0 0 0 0 0 0 0 0 0 0 0		67 33 25 13 11 6  11 23 25	14000 14500 14000 35000 33000 38000 24000 14500	5.8 5.7 5.6 8.2 9.3 7.4 6.7	8 3 2   1 11 6	83   73 78	4.6  5.3 6.0		
30 32 33 36 37 38 40 41	111 157 125 128 100 92 109 120 89 58	31 57 44 30 30 34 34 38	31 55 44 34 30 30 33 33 38	31 53 44 33 30 30 33 33 38	1	2	2		0 0		24 45 29 28 26 27 29 27 25	13500 9000 10000 11000 12500 12500 11000 13000 23000	6.5 5.9 5.8 6.1 6.3 6.2 5.8 6.0 7.9	6 11 15 5 3 4 6 10	85 58 60 77  74 67	5.5 4.3 4.3 5.4 6.3 5.0		
44 45 46 47 48 49 50 51 52	97 41 50 56 69 35 48 79 87	26 12 15 16 17 11 8 23 31	16 17 11 8 23 29	26 12 15 16 17 11 8 23 29		2		000			25 12 13 14 17 11 8 19 22 24	21000 27000 30000 37000 35000 40000 32000 16000 14500	7.2 7.5 8.5 8.1 8.5 9.8 7.5 5.8	1 1 4 9		4.9		11
54 55 56 57 58 60 61 64	77 64 108 134 129 64 14 151 228 263	66	20 31 46 48 20 5 23 49	23 20 31 46 44 20 5 23 49	4	3 2 1 2 2 2 15 15 15	3 2 1 2 2 2 13 15 12	2		1	18 20 24 29 30 14 1 20 39	15000 13500 14000 8500 8500 6500 7500 7500	6.6 6.0 5.8 6.0 5.8 6.1  5.6 6.2 6.2	4 3 9 18 17 7 4 18 23 55	73 66 61 52	4.9	23 23 39	••
67 68 69 70 71 72 74 75	152 80 72 76 78 48 82 69 180 36	26 32 18 26 30 94	32 24 26 31 18 25 30 93			2 2 1 1	2 1 1 1		•••		29 16 16 17 17 14 20 22 31	12000 16500 14000 16000 13500	5.9 6.2 6.3 6.4 6.1 6.3 6.1 6.0 5.4	13 14 9 8 15 3 6 5 5	80 86 76 78 93	3.9 4.9 5.1 4.0 5.3 5.0 4.0		• •
81 82 83 84 85	50 91 163 46 54 24	35 53 14 17	35 53 13 16	35 53 13 16		1 1 1	1 1	•••		• • • • • • • • • • • • • • • • • • • •	12 17 29 9 12 6	17000 18000 17500 16500	5.8	2 17 23 5 5	84 97 82 73	4.8		

# Table 2.—CHARACTERISTICS OF HOUSING UNITS, BY BLOCKS: 1960—Con.

<del>11</del>				All housi	ng units	by condit	ion and p	lumbing				-:	Occ	upied hou	sing units	<del></del>		
n				Sound			Deteri	orating			Ow	vner occupi	ed	Ren	iter occup	ied	<u> </u>	1.01
Blocks within census tracts	Total popu- lation	Total	Total	With all plumb- ing facil- ities	Lack- ing some or all facil- ities	Total	With all plumb- ing facil- ities	Lac some facil With flush	or all	Dilap- idated	Total	Average value (dollars)	Average number of	Total	Average con- tract rent (dollars)	Aver- age num- ber of rooms	Occu- pied by non- white	or more per- sons per
87 88 90 91 92 93 94	50 126 42 129 107 39 300 101	14 35 18 34 34 9 86 31	14 35 18 34 34 9 86 25	14 35 18 34 34 9 85 25	1	6		toilet	toilet	***	10 31 9 33 31 7 69 19	17000 12500 17000 12500 14500 12500 11000 6500	5.8 5.6 5.6 5.4 6.2	4 3 9  3 2 13 10	78 	4*8 4*4	1	2 2 4
25 1 2 3 4 5 6 7	*6992 11 112 190 184 273 173 154 71	2070 6 36 64 70 74 52 31 16	1503 3 12 27 36 36 47 27 16 13	1471 3 12 25 36 36 47 27 16	2	518 2 24 37 34 38 5 4	466 2 24 35 27 38 4 4	50 2 7	2	49	1144 4 15 25 35 46 28 24 15	8500 8500 8500 7500 9000 9500 9000	6.4 6.9 5.8 6.5 6.0 6.4 6.5 6.7	822 2 19 38 29 24 23	61 59 51 55 61 60	4.5 4.5 4.7 4.2 5.0 3.8 4.3	1334 2 5 20 38 46 29 14	229  3 7 3 10 4 4 1
11a 12a 13a 14a 15a 16a 17a 18a 19a 20a	303 396 *385 19 211 206 49 112 385 127	86 114 125 10 56 68 17 35 111	60 78 103 6 45 60 9 29 97 36	60 77 102 6 45 59 9 29 97	1	26 36 22 11 8 8 5 14 2	26 34 19 11 8 8 13	1	1	4	63 63 64 2 35 39 9 13 69 29	7500 8500 9000 10500 10500 6500 9000 9500	6.2 6.1 5.9 6.5 6.6 6.7 6.4 6.2 6.3	20 45 58 6 20 26 6 22 33 8	56 58 564 554 65 67 55 69 62	4.9 4.8 4.1 4.0 4.6 3.6 6.3 4.0 4.1 5.5	49 78 100 6 45 49 6 23 83	9 13 10 1 6 9 1 3 15
21 22 24 25 26 27 28 29	629 120 228 226 35 129 197 310 192 58	183 37 58 59 12 34 54 90 41	159 31 47 49 6 24 40 71 29	154 29 45 47 6 24 38 68 29	5 2 2 2 2 3 3	23 4 8 10 6 10 5 18 9	22 4 8 10 6 10 5 12 9	6		1 2 3  9 1 3	98 19 31 38 4 23 23 53 28	9000 10000 11000 8500  8000 7500 8000 8500 7500	5.9 6.6 6.8 7.0 7.1 6.6 7.1	76 17 25 21 11 25 34 12	66 59 64 61 57 62 59 63	5.2 4.7 5.0 5.0 4.6 4.5 4.6 5.3	123 28 51 47 10 26 44 59	19 6 7 6 3 5 7 10 7
31 32 34 35 36 37 38 39	214 265 130 20 80 209 126 259 149	61 60 41 11 19 64 58 73 75	41 43 32 11 14 50 19 57 29	41 43 32 11 14 50 18 52 24	1 5 5	18 15 9  3 10 27 16 46	18 15 9 10 22 16 22	4	1	2 2 2 4 12	38 43 22 4 10 40 18 28 23	8500 8000 8000 8500 8500 8000 9500	6.3 6.5 6.1 6.2 6.6 6.4 6.2	22 16 18 7 9 22 27 40 39	90 57 54 49 52 60 51 61 70	4.5 5.0 4.8 4.6 5.7 4.9 3.8 5.3	52 50 33 4 15 40 22 52 16	6 12 6 4 5 6
26 2 3 4 5 6 7 8 9	*7546 185 66 168 66 179 50 273 145 275	2395 82 19 52 28 51 40 64 39	1903 79 17 47 28 32 38 48 34 53	1783 76 17 47 26 32 38 44 34	120	480 3 2 5 19 2 16 5 24	411 3 2 3 19 2 15 5	6B 2	1	12	992 35 15 27 12 13 2 29 24 33	10000 11500 11000 10500 11500 12500 10000 11000	6.7 6.5 6.3 6.7 6.3 8.2  6.8 7.1	1229 39 4 21 10 36 26 35 11 42	62 70 68 62 65 72 70 71 67	4.3 4.5 4.4 4.5 4.9 3.5 4.7 6.6	1899 22 12 47 16 31 3 51 26 72	241 2 1 4 2 7
11 12 13 14 15 16 17 18 19 20	185 *153 218 208 157 217 *277 218 129 *224	53 54 61 75 44 108 99 61 40	53 54 46 42 36 95 65 56 38	53 46 44 39 35 89 61 52 38	8 2 3 1 6 4	15 33 8 13 34 5 2	15 19 8 6 32 5 2	14 7 2	•••		38 20 26 30 17 16 28 30 16 28	13500 13000 10000 10000 12500 12000 14000 10500 11500	7.2 6.3 6.5 6.0 7.2 5.3 7.4 6.5 6.8	14 28 33 42 25 80 57 29 23	70 66 63 59 63 60 62 64 64	3.7 4.6 4.2 3.8 4.1 3.5 4.1 4.7 4.5	48 47 44 66 37 43 78 54 36	8 4 10 5 7 2 6 8 3 5
21 22 23 24 25 26 27 29 30	297 194 294 *422 143 **147 *168 142 152 108	93 59 89 145 44 38 45 44 49	83 38 62 76 34 29 38 42 35 41	71 31 58 65 24 27 33 41 34	12 7 4 11 10 2 5	10 21 27 69 10 9 7 2	5 18 24 58 8 9 6 2 14	5 3 3 10 2	1		37 22 41 54 10 17 22 25 22 20	9500 10000 8000 9500 9000 7000 8500 7500 8000 10000	6.6 6.4 6.6 6.9 5.9 6.3 7.0 6.8 6.4 6.1	49 35 43 77 28 19 16 18 25 20	57 59 57 57 63 100 62 86 47 62	4.3 3.9 3.8 4.2 4.3 5.2 4.8	82 50 77 114 36 36 35 38 47 38	12 7 10 18 12 8 6 1 6
31 32 33 34 35 36	336 186 27 129 144 *148	103 58 9 40 41 48 45	101 58 9 33 28 44 21	98 56 9 33 28 41 21	3 2	2 7 13 4 24	2 7 11 3 14	2 1 10	•••	•••	50 39 4 24 23 24 11	9000 10000 8000 7500 8000 8000	6.4 6.6 6.4 6.7 7.3	48 16 4 15 18 21 32	72 67 53 58 58 58	4.4 5.1 4.7 5.2 4.5 4.1	97 52 6 37 40 41 40	7 1 1 4 4 2 7

# Table 2.—CHARACTERISTICS OF HOUSING UNITS, BY BLOCKS: 1960—Con.

				All housi	ng units	by condit	ion and p	lumbing	······································		<del></del>		Occ	upied hou	sing units	· · ·		
י ומ				Sound	r		Deteri	orating			Ov	vner occupi	ed	Rer	iter occup	ied .		1.01
Blocks within census tracts	Total popu- lation	Total	Total	With all plumb- ing facil- ities	Lack- ing some or all facil- ities	Total	With all plumb- ing facil- ities	Lac some facil With flush toilet	king or all ities No flush toilet	Dilap- idated	Total	Average value (dollars)	Average number of rooms	Total	Average con- tract rent (dollars)	Average number of rooms	Occu- pied by non- white	or more per- sons per room
38 39 40 41 42 43 44	**62 105 76 161 151 77 54 301	14 33 28 53 40 28 22 80	21 21 46 24 20 20 75	1 21 19 42 23 15 19	1 2 4 1 5	3 9 7 7 16 8 2 5	1 97 7 15 8 2 5	1		9 3	3 9 24 12 11 14 26	10000 7500 10000 9000 12000 8500 9000	7.3 5.9 7.1 6.5 7.4 6.3	8 19 13 26 24 15 7 48	49 66 50 55 54 47 57 61	3.64.4 4.4 5.8 5.1 5.0	11 27 21 47 36 24 15	5 3 7 2 1
27 2 3 4 5 7	**3216 *269 140 *254 103 46 25 50 139 **39	1670 52 87 137 60 35 12 32 96 28	1235 41 72 137 60 35 12 30 96 28	909 41 27 93 40 21 12 12 96 25	326 45 44 20 14	384	195	189	000 000 000 000 000 000 000	51	100 4 3 8 6 6	12500	6.2  6.4 4.7 6.2 	1296 45 63 103 45 22 12 25 84	68 63 52 56 48 50 55 48 62 46	3.0 4.9 2.8 3.1 2.7 2.9 2.3 3.1 3.3	168 42 47 37 4	115 19 8 11 4 1 2 5
10 11 12 13 14 15 16 17	**19 51 30 30 27 94 47 34 11	12- 52- 24- 32- 14- 36- 30- 31- 1- 1-	12 52 1 14 30 29 31 31	5 28 1 12 27 17 13	7 24 2 3 12 18	24 31 5	24 6 5 1	25		1	1 4 6	5000	5.7	6 40 14 24 10 30 17 30 11	49 57 71 54 42 49 49 47 118	4.8 4.9 2.1 4.3 3.9 1.9	1 1 1 1 1 1 1 1 1 1 1 1 1 1 1 1 1 1 1 1	1 5 2
20*** 21*** 22*** 24*** 25*** 26*** 27*** 28***	66 35 89 179 134 57 **262 6 	51 29 47 140 60 31 15 1	34 18 9 55 15 13 13	34 1 9 23 10 13 5	17 32 5	11 33 85 40 10 2	25 22 23 8 2	8 8 63 17 2		17 5 8	4 7 4 2	14000	4.9	48 24 34 99 52 27 14	121 29 54 43 59 64 75	2.4 1.3 3.9 2.1 4.3 3.1 2.0	4.0	2 11 4 3
30 31 32 33 34 35 36	**150 *196 135 91 104 26 73 95	59 70 85 42 74 23 49 53	54 66 85 39 39 23 20	54 62 78 35 16 11 20 3	4 7 4 23 12	5 4 3 35 29 41	3 4 1 7	2 2 28 20 9	0 0 0 0 0 0 0 0 0 0 0 0 0 0 0 0 0 0 0	•••	3 2 9 3 1 3 5 1	15000	7•3 ••• 4•8	52 50 57 36 67 19 38 43	54 72 236 61 50 41 42 54	3.3 4.7 3.4 3.9 2.1 2.5 2.6 3.2	1 4	6 11 2 2 4 3
28	**2494 **43 31 105 48 3 19 25 **149	1915 5 15 21 51 7 7	1231 5 13 49 2 4	775  5 13 49 2 4 2	456	567 2 7 8 2 3 1 4	190 2 4 8 2 3 1 4	377	0 1 0 0 0 0 0 0 0 0 0 0 0 0 0 0 0 0 0 0	117 3 3  2 1	42 6 11 	7500	5.6 5.8 6.1	1483 5 8 29 2 6 5	57 52 54 57 102 63 57	1.9 5.2 3.8 6.0 2.6 5.5 6.4	136 5 14 18 1 2 4 6	76 1 1 5 1
17 18 22 30 30 31 35 35	**10 56 8 19 1 **42 93 **55 10 63	5 37 8 25 1 19 118	1 29 4 15 118	1 27 4  15 4	2	8 4  5 2	8 4  5			25 4 ••• 7	2	# 0 0 0 0 0 0 0 0 0 0 0 0 0 0 0 0 0 0 0		3 35 7 16 17 88	67 76 31 89 43	3.8 3.0 1.3 1.4 1.1		***
38 39 40 41 42 43 46 51 55	*183 151 **8 83 67 27 6 229 15 39	130 109 1 86 45 43 9 224 13	90 105 81 6  9 223 13	90 101 40 5  180 13	41 11 12 43	37 4 5 39 43 1	23 4  1 23 5	14 4 16 38		3	3 2	2 6 6 6 7 6 6 8 7 6 8 7 7 8 8 7 8 8 8 8 8 8 8 8 8 8 8 8 8 8		96 97 68 43 24 5 211 10	49 51 57 41 34 31 69 75	2.6 2.7 1.4 2.3 1.5 1.6 1.1	12	3 4 6 6  14 2
57*** 60*** 61*** 62*** 63*** 64*** 65*** 66***	4 16 273 64 91 32 1 68 51	3 24 266 71 89 20 1 60 33	100 71 89 7	57 2 7	43 69 89	24 166 13 55	5 34 7 22 9	19 132 6.	0.00 0.00 0.00 0.00 0.00 0.00 0.00		# 3 ***		B g at: B Brabe B B at: Brabe at: Brabe at: B Brabe at: B Brabe at: B Brabe at: B Brabe at:	15 221 63 89 16	34 47 43 43 53 53	1.6 1.8 1.1 1.0 2.8 5.2	10 18 2 1	7 1 2 1

# Table 2.—CHARACTERISTICS OF HOUSING UNITS, BY BLOCKS: 1960—Con.

			XXXX	All housi	ng units	by condit	tion and p	lumbing				<del></del>	Occi	upied hou	sing units			
F				Sound			Deteri	orating	*		Ov	vner occupi	ed	Ren	ter occup	ied		1.01
Blocks within census tracts	Total popu- lation	Total	Total	With all plumb- ing	Lack- ing some or all	Total	With all plumb- ing	some facil	ities	Dilap- idated	Total	Average value	Aver- age num- ber	Total	Average con- tract	Aver- age num- ber	Occu- pied by non-	or more per- sons
				facil- ities	facil- ities		facil- ities	With flush toilet	No flush toilet			(dollars)	of rooms		rent (dollars)	of rooms	white	per room
68 69 70	46 1 44	42 2 62	42 •••	21 •••	21 8	33	:::	32	•••	:::		•••		37 29	58 42	1.2	•••	
74	**53 **49	17 29	17 29	16 29	1	•••	•••		***	***		• • • •		16 27	320 176	2.4	• • • •	1
76	40 18	59 21	59	57		:::	***	***	•••	21	• • •	:::	:::	32 18	49 26	1.0	•••	4
79 83.,.	8 **22	3	:::	• • • •	•••	• • •	• • • •	• • • •	• • • •	•••	• • •		:::	***	***	•••		***
85	13	2	•••	•••	411	• • • •	•••		•••	•••	***	•••	•••		•••	•••	•••	•••
86	3	2	•••	***	•••	•••	***	•••	•••	•••	***	•••	•••	•••	•••	•••	•••	•••
1	*3873 63	1512 21	825 19	685 19	140	606 2	342	264 2	• • • • • • • • • • • • • • • • • • • •	81	270 15	7000 8000	6•1 5•7	1033	48	3.5	24	161
3	194 163	55 48	53 41	51 41		2 7	2 6	1		***	17 18	7500 8000	6.7	36 28	47 49	4.6 5.4	• • •	6 5
5	96 43	44 19	40 18	39 18	1	4 1	4		:::	***	9	8000 6500	6•1 5•0	30 10	40 36	4.7 5.1	• • • •	
6 7	155 84	47 23	47 23	45 23	2	•••	•••	• • •	•••	•••	13 17	5500 7000	5•8 6•5	27 5	46 46	5•0 5•0	6 5	7 3
16	8 107	4 26	7	7		8	8			11	5	•••	6.0	20	50	5.1	• • •	7
18	115 109	31 32	18 15	18 15		4 15	4 15	•••	•••	9	14 17	6500 6000	5•6 6•6	14 13	47 45	4.9 5.0	•••	7 2
20	251 30	85 13	50 6	48	2	26 5	20 5	6	:::	9	26 2	7000	6.2	56 8	58 50	4.5 3.5	• • • •	13 1
22	140 *135	47	17 8	17	•••	23 20	23 12	8	•	7 16	10	5000	5 · 8 5 · 9	35 27	43 49	4.7 4.7		6 7
24	106 252	45 145	104	8 5 84	20	36 41	27 12	9 29		4	14	7000	5.5	38 117	45 49	3.8 2.6		4 11
26	*152 57	69 19	21 13	15 13	6	48 6	18	30	• • •	***	8 6	7000	5•4 6•5	46 12	49 43	3•5 5•8	• • • •	6 1
28	108 127	56 75	15 42	14 22	1 20	32 33	10 10	22 23		9	9 4	8500	7•9	40 62	39 50	2.9 2.4	•••	6 10
30	164 124	87 117	62 34	33 19	29 15	25 83	15 11	10 72	***	•••	13 2	:::	5.8	67 87	47 43	2•1 1•8	• • •	10 5
32	**180 **22	44 4	3	3	•••	41	22	19		•••	2	• • • • • • • • • • • • • • • • • • • •		33	47	2.6	1	7
34	*172 *151	83 87	42 40	29 28	13 12	41 43	27 39	14 4	• • • •	•••	11 6	8500	5•5 4•2	51 65	51 54	3.5 3.0	• • •	10 9
36	100 **67	50 25	49 15	45 9	4	10	***	3	•	1	6 3	:::	7.8	31 17	52 50	3.9 3.8	•••	•••
38	**112 **224	39 7	:::	•••		37 7	28 5	9 2	:::	2	3	•••	• • •	29 4	48	4.3	•••	6 1
41	6 51	1 17	15	11	4	2	2	• • •	***	:::	3	•••	•••	12	47	4.6	9	2
49	5	3				***			•••	***	***	7500	6.2	1064	54	4.2	3	184
30	*5458 109 110	1918 45 32	768 44 30	724 35	44 9	1098 1 2	893 1 2	204		52	665 26 22	7000 7500	6+4 5+9	17	52 54	2.5	•••	4
6	129	45	35	28° 35		10	10	***		• • •	20	7000	5.8	20	41	3.9	• • •	2
7	43	17	14	14	•••	3	2	1	***	•••	8	5000	5.3 5.6	7	34 38	4.6 4.5	1	1
12	95 98	31	13	12 10		16 20	15 20	1	•••		18 14	4500 7000	5.4	11	49	4.4	• • •	4 8
13	110 139	25 44	8 16	8 16	***	17 28	16 28		***	***	13	4500 7000	6.5	18 28	48	5.0	:::	2
15	170 154	48 45	27 18	27 18	•••	21 27	18 27		***	***	22 21 24	7000 7000 8000	6.9 7.3 6.1	23 23 27	51 51 52	4.7 5.2 4.2	1	4 2 8
17	165 218	52 73	20 14	20 14	•••	29 59	23 56	. 6 3	***		32	7500	6.0	38	52 54	4.8 5.2	•••	6 2
20	*145 137	49 45	20 45	20 45	•••	28	28	• • •	:::		22 25	7500 6500	5.8 5.6	25 18	55	5.2	***	2
21	123 128	41 42	36 28	36 28	•••	5 14	5 12	2	• • • •	***	20 20	7000 8000	6.3	21 21	58 48	5•1 4•9	***	2
23	160 180	57 72	53 14	53 14	•••	4 58	4 54		:::	:::	23 21	8500 7000	6.2 5.6	30 42	57 54	4.6 3.7	* * * * *	- 6
25	184 118	69 44	24 8	24 6	2	43 30	42 20	1 10	•••	2 6	31 16	7000 8000	5.9 5.4	32 25	56 50	4.9 3.6	***	5 8
27	153 227	58 67	24 13	19	5	26 46	26 38	***	•••	8 8	17 24	6500 8500	6.5	30 37	59 56	4.4 4.4	***	5 14
29	*155	51 49	9	13	•••	42	37 33	5	***	***	12	8500 10500	6.3 5.9	32 36	57 65	4.2	• • •	7
31	127 158	64	12	12 7	1	37 56	. 38	17	i	•••	13	8500	6.6	41 53	54 60	3.7 4.2		8
32 33	*259 173 73	86 52 26	17 16 22	17 15	1	69 36 4	54 36 4	15	•••	•••	25 20 10	10000 8500 7500	6.1 6.6 6.0	32 15	55 59	4.3	***	5 1
35	48	15	15	22 15	• • • •	•••		•••	•••		9	9000	6.3	4 7	49	6.4	1	
36	49 75	12 35	4 17	4 17	•••	8 18	8 18	***	:::	:::	5 8	11500	7.0 5.8	24	50	4.6 5.7	•	1
39 40	**97 **186	21 59	10 22	10 20	2	11 34	11 23	11	:::	"3	13 16	9000	6.8	36 36	59 52	4-1 3-9		8 12
41	253 34	104 12	21	21 10	•••	78 2	57 2	21	•••	5	26 4	8500	6.3	58 8	52 75	5.5	• • • •	
44	**85	25	10	5	2	12		6	•••	. ,6 ,	4	•••		14	66	3.4	•••	2

#### Table 2.—CHARACTERISTICS OF HOUSING UNITS, BY BLOCKS: 1960—Con.

			- 10 <sub>0</sub> - 10 <sub>0</sub> - 1	All housi	ng units	by condit	ion and p	lumbing					Occ	upied hou	sing units			=
				Sound			Deteri	orating		-	Ov	vner occupi	ed	Ret	ter occup	ied		1.01
Blocks within census tracts	Total popu- lation	Total	Total	With all plumb- ing facil- ities	Lack- ing some or all facil- ities	Total	With all plumb- ing facil- ities	Lac some facil With flush toilet	or all	Dilap- idated	Total	Average value (dollars)	Average number of rooms	Total	Average con- tract rent (dollars)	Average number of rooms	Occu- pied by non- white	or more per- sons per room
45 46 47 48 49	113 184 28 *178 84	60 83 7 83 39	17 6 4 20 15	11 6 4 20 2	13	43 69 3 63 24	24 42 3 33 15	19 27 30 9	***	8	11 9 4 11 8	8500 8000	5.8 6.1 6.0 6.6	39 57 3 61 24	52 53 57 57	3.4 3.1 3.3 3.3	•••	3 11 1 7 4
31 3 4 5 6 7 8 9	*2528 1 98 180 138 130 123 116 123 61	846 40 59 46 46 43 49 26	818 40 59 45 45 45 43 49 26	796 39 54 45 40 41 43 49 26	22 1 5	27	26	1		1	594 20 29 21 20 24 28 25	10500 8500 7500 9500 8500 9000 9500 9500 14000	5.7 5.8 6.3 6.0 6.1 5.8 5.9 6.1	227 18 30 25 23 21 10 20	56 41 55 59 49 49 65 67 68	4.5 4.9 4.3 4.43 4.0 4.2 4.9		32 1 3 2 4 2 1
11 12 13 14 15 16 19 20	46 127 113 89 136 107 11 80 95	14 37 35 33 43 35 35 25 29 28	14 37 35 33 37 33  25 22 28	14 37 35 33 32 32 25 22 28	5	6 2	6 2				14 31 33 27 29 29 29 18 24 27	19000 10500 10000 8000 9500 8000 9500 8500 11000	4.9 5.8 5.7 5.9 5.9 5.8 5.9 5.8 5.9	5 1 5 13 4 7 4	57 53 57	5.2 4.2 3.9		3 1 1 1 1 1 1 1 1
22 23 24 25 26 27 28 29	64 108 68 111 69 81 **61 89	22 30 21 32 26 23 15 32 5	22 30 19 29 26 23 13 31	22 30 19 29 25 23 13 31	1	2 3	2 3			•••	19 29 19 26 23 19 13 26 5	10000 11000 11000 11500 10500 12000 13000 13500 18500	5.9 5.6 5.7 5.2 5.2 5.8 5.6 5.2	31263425	47  62	5.3		3 2 1
32 1 2 3 4 6 7 9 10	*3715 30 1 57 133 **59 113 236 65 60	1276 8 1 20 51 19 49 78 27 22	706 5 1 2 10 30 4	678 1 1 2 10 30 4	4	533 3 12 42 14 39 46 23	501 3 11 42 14 29 45 23	10 1		37 5 8 3	852 1 13 12 10 19 56 12	9000 10500 10000 8000 8000 9500 8500	6.2 6.9 7.3 6.7 6.0 6.2 6.2 5.8	340 6 7 37 9 27 18 10 8	53 38 49 51 52 74 38 58 133	4.3 5.0 2.3 3.6 3.8 3.6 3.9 4.6	110 1 10 11 6 2 2 3	62
12 13 14 15 16 17 18 20	**133 97 59 88 89 2 213 318 194 97	34 26 31 29 1 76 115 63	7 16 10 14 67 101 23	16 9 14 67 99 23	1	30 22 10 21 14  8 14 38 23	30 20 10 21 13 *** 8 14 36 21	2 2 2		1 1	24 20 20 24 20 59 81 32	8000 8000 7500 7500 9500  8500 8000 10000 7500	6.5 5.9 6.3 6.4 6.7 5.9 6.2 5.8	7 12 2 4 5 15 26 26	53 55 49 48 45 55 56	5.6 4.2 5.0 5.5 4.4 5.1	9 14 4 5 3 1	5 4 2 1 3 4 5 2
22 24 25 27 28 29 30 31	87 20 37 96 126 154 279 315 221	31 5 10 30 49 53 90 108 67 56	18 1 7 29 33 44 84 82 44 28	18 1 7 29 23 41 82 79 44 28	10 3 2 3	13 4 3 1 16 9 6 24 22 28	12 4 3 1 16 6 4 20 21 27	1		2	27 4 8 26 26 38 80 79 48	8000 9000 8500 8500 8500 8500 8500 9000 7000	6.7 6.3 6.3 6.1 6.4 6.6 6.0 6.5	3 1 2 2 19 11 4 25 16	29 42 48 44 43	2.9 4.5 4.4 4.9	3	1 2 2 3 5 3
33 34 35	109 13 37	39 4 10	14 •••	14 ••• 7	***	25 3	24 ••• 3	1	•••	:::	22 ••• 5	7500 9000	6•1 5•6	14 ••• 5	45 35	4.4 4.2	2	
33 2 3 4 5 6 9	*6279 *260 *25 311 116 153 174 143 *384	1818 77 120 89 44 40 56 52 108 112	1065 9 40 26 38 11 16 39 89 109	1016 8 38 24 37 8 16 39 87	49 1 2 2 1 3	530 19 41 43 6 28 35 13 18	489 17 41 37 6 23 28 12 16 3	41 2  6  5 7 1		223 49 39 .20	1018 21 48 41 32 29 39 35 58 72	7500 4500 5500 8000 8500 7000 6500 9000 8000 8500	6.5 6.3 6.5 5.9 6.6 6.3 6.1 7.0	719 46 64 43 11 9 15 14 46	57 53 55 58 63 62 63 66 56	4.8 4.8 4.8 4.9 4.4 3.6 4.8	1540 64 103 78 37 27 45 46 102	16 1 4 2 2 11
10 11 12 13 14	194 133 333 161 *181 151	57 37 92 52 53 45	11 17 83 38 33 30	11 16 83 38 33 30	1	17 12 9 13 10 15	17 12 9 13 10	• • •	•••	29 8 1 10	22 23 54 30 26 36	6500 6500 6500 6500 10000	6.5 7.1 6.4 6.7 7.2 6.6	31 13 33 18 23	53 43 78 59 51 60	4.6 4.4 5.5 4.9 5.0	53 35 85 47 45	13 5 4

Toledo, Ohio

# Table 2.—CHARACTERISTICS OF HOUSING UNITS, BY BLOCKS: 1960—Con.

			<u></u>	All housi	ng units	by condit	ion and p	lumbing					Occ	upied hou	sing units	- <del></del>		
Blocks				Sound			Deteri	orating			Ov	ner occupi	ed	Rer	iter occup	ied		1.01
within census tracts	Total popu- lation	Total	Total	With all plumb- ing	Lack- ing some or all	Total	With all plumb- ing	Lac some facil	or all	Dilap- idated	Total	Average value (dollars)	Aver- age num- ber	Total	Average con- tract rent	Aver- age num- ber	Occu- pied by non-	or more per- sons
				facil- ities	facil- ities		facil- ities	flush toilet	flush toilet			(dollars)	of rooms		(dollars)	of rooms	white	per room
16 17 18 19 20 21 22 23 24	173 148 166 219 159 109 *181 173 *255 285	49 49 40 55 55 56 61 8	27 39 17 16 34 28 28 20 49	27 39 17 16 28 24 23 16 49 58	6 4 5 4	14 9 20 17 7 18 32 12 20	14 9 20 17 7 16 22 12 20	2		3 1 18 14 2	33 40 25 26 30 23 19 15 38 32	9000 8500 8000 7500 7500 6500 8000 9000 9000 6500	6.5 6.3 6.7 6.1 6.2 6.5 6.1	97 18 24 22 12 23 37 21 49	62 61 44 54 54 49 51 43 68 56	5.1 5.1 5.8 5.8 5.8 5.8 5.9 5.9 5.9 5.9 5.9 5.9 5.9 5.9 5.9 5.9	30 22 22 41 50 33 41 52 57	51 67 54 55 14 12
26 27 28 29 30	161 *243 *219 152 157	52 69 57 43 45	44 50 29 15 19	38 46 29 15 19	6	7 18 25 26 14	6 13 25 26 14	1 5	•••	1 3 2 12	29 47 40 28 27	7500 7000 7500 8000 7500	6.0 6.2 6.6 6.3 6.2	17 22 15 14 14	56 48 59 55 49	4.4 3.9 5.0 5.9 5.2	46 63 46 26 16	7 11 6 6 8
34 2 3 5 6 7	*5797 22 119 80 120 82 *132 143 153	1939 10 60 43 51 31 41 63 69	1398 10 58 36 46 21 39 63 67 20	1186 10 50 33 32 16 36 63 66	212 8 3 14 5 3	439 2 7 5 10 2	373 2 15 7	65	1	102	362 ••• 3 7 8 5 4 13	10000	6.4 6.7 6.6 5.2	1411 10 47 35 37 19 33 56 53	50 52 59 55 53 58 63 71 66	3.8 4.8 3.6 3.2 3.1 3.4 3.3 5.5 3.7	1480 23 25 40 24 33 53 50 24	318 6 2 7 4 11 4 2
10 11 12 13 14 15 16 17 18	**233 52 225 40 *108 87 *109 315 49 203	103 19 67 15 39 30 35 81 23	98 18 65 13 26 19 26 60 21	62 16 62 13 14 18 26 58 15	36 2 3 12 1 2 6	5 1 2 2 13 9 6 21 2	4 12 2 13 7 4 21 15	2 2		2	21 25 6 11 5 15 39	9500 9500 9500 7500 8500 5500	6.4 6.6 5.8 6.3 5.2 6.1 6.9	73 17 41 8 25 19 17 39 19	543 643 845 845 845 844 853	3.5 3.5 3.5 5.0 3.5 4.1 4.6 5.2 4.4	38 16 64 14 35 24 32 78 19	6 2 15 2 4 7 2 13 3
22 23 24 25 26 27 28 29 30	112 18 **33 9 **57 49 81 329 *163 *172	67 6 12 4 45 31 28 100 54	67 2 2 2 31 28 84 31	63 2 2 2 10 26 67 31 21	21 2 17	10 10 11 16 22 32	4 4 1 1 8 14 26	8 8 5		42	4 4 3 1 5 37 8	5500 7000 6000	7.4 6.5 6.4 5.9	5 5 6 • 8 9 9 2 4 1 6 5 4 7 6	67 38 37 51 53 46 43	4.1 5.0 2.0 1.5 1.9 5.1 4.0 4.6	30 26 26 91 49	1 1 3 3 1 18 3 8
32 33 34 35 36 37 40 41	**378 *260 513 298 28 39 20 **75 4 631 *155	77 81 128 115 16 30 20  1	52 22 128 104 15 14	48 22 128 79 3	25 12 14	24 53  6  114	22 45  3 	2 8		11 16 15	32 39 2 3 1 2	6500 7000	6.4	40 35 123 108 12 25 19	59 44 40 35 34 38 29 42	5.2 4.3 3.9 3.0 2.6 2.0 1.5 4.3	69 74 125 87 13 12 5	20 8 51 26 2
35 2 3 4 5 6 7 8 9	*3273 133 205 245 17 157 37 161 113 165	1092 42 67 77 7 62 11 50 45	954 41 67 73 6 56 11 48 32	935 41 67 73 6 55 11 48 29	19	134 1 4 1 6 2 13	111 1 1 4 1 6	23		***	828 28 54 57 55 42 41 34 46	8000 9000 9000 9000 7500 9000 8000 8000 7500	6.2 5.7 6.4 6.5 5.4 5.9 6.8 5.9	229 14 10 19 2 17 4 8 8	46 44 54 59 51 43	4.6 4.9 5.3 5.3 4.3 5.3 4.4 4.4	24 5	56 2 1 4 4 2 2 3
11 16 17 18 19 20 21 23 24	172 140 *98 181 220 88 113 146 128	53 40 26 67 75 30 38 43 43	51 33 23 57 65 21 26 30 40	51 33 22 55 62 21 24 30 40 29	1 2 3	2 5 3 10 9 12 12 3 8	2 5 2 4 10 8 9 10 3 5	1 3 2		2	47 30 20 52 57 20 27 29 32	9000 8500 9000 8500 8500 7500 8000 7500 8500 7000	6.7 6.5 6.5 6.2 5.1 5.7 5.9 6.1	6 10 6 9 15 7 8 11 9	53 40 49 39 51 42 44 53	5.5 4.7 4.2 3.9 4.1 5.1 4.5 4.7 4.7	2 2 2	1 3 1 7 1 4 6
25 26 27 28 29 30	162 24 150 39 159 64 32	53 6 55 16 56 17	53 6 48 12 52 15 8	53 6 48 11 52 14 8	1	7 4 2 4	7 2 4 2	2		•••	41 5 43 9 43 11	9000 8500 8000 7000 8000 6500	6.7 6.8 6.5 6.0 6.5 5.8 6.0	11 7 6 12 6 2	39 45 43 46 41	3.8 4.7 4.3 5.0 4.3	1 3 1	4 1 1 2 3

# Table 2.—CHARACTERISTICS OF HOUSING UNITS, BY BLOCKS: 1960—Con.

				All housi	ng units	by condi	ion and p	lumbing				/ <u></u>	Осс	upied hou	sing units			
				Sound			Deteri	orating			Ov	vner occupi	ed	Rer	iter occup	ied		1.01
Blocks within census tracts	Total popu- lation	Total	Total	With all plumb- ing	Lack- ing some or all	Total	With all plumb- ing	some faci	king or all lities	Dilap- idated	Total	Average value	Aver- age num- ber	Total	Average con- tract	Aver- age num- ber	Occu- pied by non-	or more per- sons
				facil- ities	facil- ities		facil- ities	With flush toilet	No flush toilet			(dollars)	of rooms		rent (dollars)	of rooms	white	per room
36 9 10 11 12 13 14	*5905 **160 122 160 58 135 108 83 90 *135	1688 32 43 39 17 46 34 21 30 33	1209 14 42 39 17 44 33 21 23	1180 14 37 35 17 41 33 21 22	29 *5 4	215 18 1  2 1	184 15 1  2 1	31		264	1137 20 28 26 11 31 24 10 20	7500 7000 7500 7500 7500 8500 7500 6500 7500	6.1 6.0 5.7 6.1 5.4 5.9 5.9 5.9	497 12 14 10 6 12 8 10 9	56 52 54 50 54 56 65 57	4.79 4.99 5.39 4.64 5.49	977 31 20 16 6 20 27 20 29	200 9 5 7 1 7 2 3
17 18 19 20 21 22 24 25 26	137 *170 105 138 **57 213 123 185 150 *181	52 51 35 38 17 71 46 42 47	39 45 35 37 17 70 46 34	39 45 35 37 16 67 45 34	1 3 1	13 6  1  1  8 14	11  1  8 11 12	1	•••	33 28	28 31 21 34 12 59 22 35 27 16	7000 8000 7500 8000 9500 9000 8500 7500 6500 7500	6.0 5.9 6.7 6.1 5.2 6.1 6.8	23 19 14 4 5 9 20 7 18 31	57 55 51 ••• 56 46 126 70 48 52	4.0 4.8 4.8 3.7 3.8 6.7 4.4 4.5	39 35 14 16 8 13 26 31 32 45	3 10 4 3 2 1 7 4 5
27 28 29 30 31 32 33 35	191 183 143 89 266 259 124 14 9	49 44 41 26 72 77 32 7 3	29 25 72 70 26 6	29 25 68 70 26 6	4	5 10 9 1	5 10 7 1  5 5	2		44 34 3 1 1 1 26	26 29 30 22 46 61 24 7	6000 7000 8500 10500 8500 7000 8500	5.7 6.1 5.7 5.9 6.7 6.0 5.8 6.3	23 15 7 2 24 13 7	51 47 49 53 53	4.7 5.1 4.4 4.8 4.8 5.3	48 37 25 19 29 16 17 5	10 8 7 3 11 8 4
38 40 41 42 43 45 47 48 49	186 11 68 118 209 265 100 47 43	50 18 39 64 74 26 15 15	13 39 61 70 21 15	13 38 59 70 21 15	1 2	10 2 3 4 2	7 2 3 4 2	3	**** *** *** *** *** *** ***	40 3 3	29 15 32 40 60 20 10	7000 8000 8500 7500 6500 5500 6000 8000	6.3 5.7 6.3 6.3 6.0 5.5 4.8 5.1 6.8	21 7 18 10 6 5 3	49 66 43 53 47 46	4.0 3.7 4.8 4.8 5.5 6.0	43 8 9 12 10	9 3 2 4 6 4 1
50 51 52 54 56 57 58	41 53 45 66 237 283 199	12 13 9 19 71 66 62	18 33 60 58	18 33 59 55	1 3	1 36 6 3	 1 31 5	5 1	•••	12 13 9 2	9 7 15 43 46 38	6500 5500 5000 7500 7000 8000 7500	6.1 6.3 7.9 6.0 6.7 5.3 6.1	3 4 2 26 20 21	51 51 76	4.8 6.0 5.1	11 10 8 3 65 58 42	1 1 2 6 10
37 2 4 5 7 11 14 20 21	*3672 5 20 6 **111 25 2	1097 1 1 11 3 65 1 1	829 4 36	756	73	193	135	57  7  29	1	75	291	7000	6.6	757	43 43 38	3.8	950	198
30 31 32 35 36 37 38	16 36 1225 56 122 99 179 142 183 158	1 9 376 20 27 23 52 46 55 47	376 20 27 23 52 46 52 47	1 376 12 23 21 41 44 52	8 4 2 11 2	3	6			2	6 1 8 13 16 34 26 24	6000 10500 8000 7500 6500 7000 7500	6.5 7.3 7.9 6.7 6.1 6.4 6.5	373 12 12 12 7 17 20 31 27	39 47 49 51 54 54 52	3.6 3.4 4.8 5.3 4.6 3.4 4.9	8 373 20 25 22 46 42 55	1 94 2 6 6 6 9 7
40 41 45 48 50 51 52 53	175 3 25 107 198 135 149 *169 180	48 1 8 29 54 55 42 59 32	42 3 1 11 33 17 12	37 3 1 11 51 17 12 17	2	5 10 40 25 11 17 16	5 7 30 22 10 17 14	1 3 9 3 1	1	18 14 8 11 8	18 5 18 15 20 25 22	7500 5500 5500 7000 5500 6000 7500	6.5 6.2 6.0 7.0 6.6 6.6 6.0	26 20 32 22 26 15 17	46 45 40 44 48 48 51 49	5.0 5.2 4.3 4.0 4.5 4.7 5.3 5.0	43 5 25 49 34 41 36 37	1 7 11 5 2 6
55 59	12 4	. j	•••	•••	:::	• • •	:::	:::	•••	:::	:::	:::	:::	:::	•	:::	:::	•••
38 4 5 10	*2383 3 9 24 17	837 1 3 9		257 ••• 4	45	255 5	213	42	•••	280	296	7000	5.8	466  5	48 49	4.1	-7 -1	100

# Table 2.—CHARACTERISTICS OF HOUSING UNITS, BY BLOCKS: 1960—Con.

				All housin	g units	by condit	ion and p	lumbing					Осси	ipied hou	sing units	· · · · · · · · · · · · · · · · · · ·		
				Sound				orating			Ow	ner occupie	ed b	Ren	ter occup	ied		1.01
Blocks within census tracts	Total popu- lation	Total	Total	With all plumb- ing facil- ities	Lack- ing some or all facil- ities	Total	With all plumb- ing facil- ities	Lack some facil With flush toilet	or all	Dilap- idated	Total	Average value (dollars)	Average num- ber of rooms	Total	Average con- tract rent (dollars)	Average number of rooms	Occu- pied by non- white	or more per- sons per room
12 13 16 17 20 21 22 24	6 **38 80 108 114 93 90 54 104	2 8 51 39 37 31 40 41 33	11 11 9 7 8 35 2	2 11 9 7 4 11 2 3	9 4 24	39 8 15 6 19 3 7	20 6 15 6 19 1 6	2 19 2  2		10 13 18 13 3 24 15	3 3 6 9 14 8 1 10 8	8500 9000	5.2 6.8 6.7 6.3	39 31 26 14 27 28 21	52 53 51 55 50 50 44 43	3.6 2.4 3.6 4.5 4.1 3.6 2.5 4.3		23 6 5 3 3 3 1
26 30 31 32 33 34 36 37 38	*127 171 85 37 121 29 89 138 64	36 57 27 15 24 26 32 38 15	1 2 14 21	4 2 14 21	•••	16 27 7 5 26 16 15	13 26 7 5 15 16 15	11		20 26 20 10 23 12 21	13 14 11 7 9 ••• 7 24 5	7000 7500 8000 8000 7500 5500 5500 6000	6.8 5.4 7.2 7.0 5.9 6.7 6.5 5.4	23 38 13 4 13 26 22 14 9	44 44 53 52 48 50 51 54 47	4.1 4.6 4.9 5.2 1.1 4.9 4.9 6.7 5.9	3	5751913543
40 41 42 43 48 49	113 96 24 48 217 16 118	44 31 13 16 80 5 28	44 9 13 16 79	44 9 13 16 71	8	16  1 3 2	16  3 2	1	•••	6  2 26	21 14 6 8 70 2 5	6000 6000 8500 6500 7500	6.3 5.6 6.0 7.0 3.8	17 16 5 6 10 2 21	35 45	5.1 4.9 5.6 5.2 5.3	1	2 3 1 9 1
39 3 4 6 7 8 10	*7383 56 150 84 261 80 75 89 103	2331 17 53 26 88 30 24 37 34 72	2215 13 45 26 69 30 22 32 34 63	2197 13 45 26 63 29 22 22 34 63	18	104 3 8 10 2 5	96 3 8 7 •••2 5	3	•••	12	1802 12 32 16 36 18 13 23 27 43	11500 7000 8500 8500 7500 12000 6000 8500 10500	5.5 6.0 6.5 6.4 6.7 6.5 5.9	444 5 18 9 46 11 8 13 5	56 62 51 56 57 63	4.7 5.6 4.2 3.8 3.8 4.5 4.5 4.6 5.0		135 4 2 5 1 2
13 15 16 17 18 19 20 21 22	110 69 104 66 116 81 90 122 101	32 19 29 25 41 25 28 39 34	31 19 29 24 40 24 28 36 34	34 34	1 2 2	1 1 1 1	1 1 1 3				29 16 20 21 27 12 18 27 29	8500 7000 6500 8000 7500 8500 9000 9000 12500 10500	6.47 5.55 6.36 6.40 6.00	3 3 9 3 11 9 9 12 4	140 56 52 61 56	5.9 5.3 4.6 5.9 5.2		2 1 1 2 2 3 2 1
24 25 26 27 28 29 30 31 32	17 56 31 89 *80 64 120 41 101	7 22 13 30 26 20 43 16 27	40 16 27	9 27 24 20 40 16 27	1	3	3		•••		5 15 4 29 20 13 22 10 20	11000 10000 10500	6.0 6.0 5.8 6.3 6.3 6.3 6.2 5.6	4 6 19 4	51 41 65 61	5.5 4.9		1 1 2  4
34 35 36 37 38 40 41 42 43	68 43 52 127 116 88 141 59 *64	25 14 19 41 35 33 40 18 18	19 38 35 33 40 18 18	14 19 38 35 33 39 18 18	1	3	3				21 11 16 34 33 29 37 16 18	11500 11500 12000 11000 13000 11500 14000	5.6 5.2 5.8 5.9 5.8 4.8	2 4 2 3 3		• • •		4 2 3 13
44 48 49 50 51 52 53 54	102 70 103 73 119 84 97 130 109	31 31 24 22 38 30 31 36 41	21 37 29 31 35 40	21 37 29 31 34 40		1 1 1 1 1 1 4	1 1 1 4				27 26 23 16 35 28 26 33 27 45	13000 11000 11500 12000 14000 13500	5.6 5.8 6.0 5.4	1 6 3 2 4 5 4 5 4 5 5 6 5 6 6 6 6 6 6 6 6 6 6 6	73	5.2		1 1
56 57 58 59 60 61 62 63	156 43 45 116 153 53 95 103 64		14 29 46 16 25 27	10 14 29 46 16 25 27		2 1 2 1 1	2 1 2 1 1 1	:::		1	32 2 11 30 45 15 23 27	15500 15000 12000 12500 13000 11500	5.2 5.6 5.4 5.2 5.7 6.1	11 3 1 2 3 3	67	4.7		2 4  2 2 1 2 1

# Table 2.—CHARACTERISTICS OF HOUSING UNITS, BY BLOCKS: 1960—Con.

Ĭ				All housin	g units l	oy condit	ion and pl	lumbing					Осси	pied hou	sing units			
ļ				Sound			Deterio	orating			Ov	ner occupie	ed ed	Ren	ter occup	ied		1.01
Blocks within census tracts	Total popu- lation	Total	Total	With all plumb- ing	Lack- ing some or all	Total	With all plumb- ing	Lack some facil	or all ities	Dilap- idated	Total	Average value (dollars)	Average number	Total	Average con- tract rent	Aver- age num- ber	Occu- pied by non- white	or more per- sons per
				facil- ities	facil- ities		facil- ities	With flush toilet	No flush toilet			(dollars)	of rooms		(dollars)	rooms	Wille	toon
65 66 67 68 69 70	68 102 94 101 93 82 42	22 34 35 30 27 19 18	22 34 35 30 27 19	22 34 35 30 27 19	•••	1	1	•••			20 29 33 30 27 18 12 7	12000 14000 13500 14000 15000 17000 13000	5.55 5.55 5.55 5.55 5.57 5.54	2 5 2  1 5	81	4.8 5.0	  	
72••• 73••• 74•••	32 29 76	11 10 24	10 10 24	10 10 24	•••	1		:::	:::	:::	9 22	12000 13500	5•9 5•8	1	•••	•••	***	
75 76 78 79 80 81 82 84 85	64 61 *170 6 117 90 6 103 15	22 15 50 1 48 31 3 37 6 29	22 15 44 33 31 37 6 29	22 15 44 31 31 37 6 29	2	6	5	1	•••	1	19 12 24 27 17 31 5	14000 14500 7000 9000 13000	5.0 5.5 5.9 6.9 5.9 5.8 5.6	3 23 16 12 ••• 4	56 53 53	4.8 3.6 4.6	400	
1 2 3 4 5 6 7	*3862 25 167 146 54 74 74 115	1256 11 45 44 15 17 20 32 30	1115 11 41 44 15 12 17 29 22 35	1107 11 41 44 15 11 16 29 22	1 1	138 4  5 3 2 7	124 ••• 4 ••• 2 2 2 2 5	13  3 1	1	3 	868 37 25 13 14 17 26 16	8500 7500 8500 7500 5500 6000 5000 6000	6.0 5.9 6.8 6.4 6.4 5.6 5.5	330 8 8 17 1 3 2 6 14	51 43	4.9 3.4 5.5 5.0  5.3 5.3 4.8	168 16 16 14 14 18 32 28 22	1
9 10 11 13 16 17 18 20 21	*182 232 133 71 20 44 77 114 163 66	75 45 25 8 16 26 44 49 28	63 38 25 5 13 22 40 44	35 63 38 25 5 13 22 40 43 26 40	1	12 7 3 3 3 4 5 1	12 7  2 3 3 4 5		1	1	40 28 18 6 13 15 27 28 20 23	7000 8000 10000	6.2 6.3 5.5 5.0 5.2 5.8 6.3 5.9 6.5	32 14 5 3 9 14 20 4	48 54 54	3.6 4.4 5.1 4.7	13	
23 24 25 26 27 28 33 34	106 52 76 72	6 38 45 36 23 20 19	6 33 37 35 19 20 19 45	11 6 33 34 35 19 20 19 45	3	5 8 1 4	5 4 1 4	4			9 4 23 30 27 19 17 19 39	9000 7500 10000 17500 13000	6.3 5.8 5.6 6.0 5.7 6.1 6.0 5.9	2 2 11 9 4 3	48 53 52	3.9 5.0		
37 38 39 40 41 43 45 46	123 56 114 111 143 143 143	44 20 42 36 36 36 42 43	37 20 42 29 36 34	37 20 42 29 35 34	1	10 7  7  8	7  6  7	1			19 30 14 31 25 22 34	9500 9500 9500 9500 9500 8500	6.0 6.8 5.5	10 12 7	66 51 52 63 58 63	5.4 6.1 5.0 5.2 4.6	4	
48 49						7			:::	:::	24 20					1		
41	6: 11: 16: 9: 6: 11: 11: 5	2 19 6 26 5 58 5 23 10 8 3	5 145 6 45 6 2 7 34	5 14 42 4 9 2 2 32	3	12 11 13 19 7	10 11 10 19 7 3 3	3		1	10 17 8 7 4 2 12	6000 7000 6000 6500 5000 7500	7•1 6•5 5•9 6•3 ••• 6•4 5•8	14	5 50 62 51 62 51 63 46 64 62	4.0 6.9 3.7 4.7 5.9 5.6 5.6 5.6		
15 16 17 18 21 22 23 25 26	20 14 22 1 4 * *10	4 6 8 5 8 8 8 1 2 3 8 4	8 61 2 50 3 24 5	61 50 50 50 50 16 50 16		58	7 7 2 5 6 2 2 1 1 2 2 2 2 2				32 26 3.	7500 7000 5500 1 5500 1 10000 9500	6.2 6.0 7.0 6.1 6.9	20 42 43 10 20	2 44 4 6 7 7 7 5 7 5	4 4 6 7 4 6 2 4 6 2 5 6 1 4 6 2 5 6	3	
27	. 9	0 3	0 2		,	1.	5 5	1			12	8500	6.8	1:				

# Table 2.—CHARACTERISTICS OF HOUSING UNITS, BY BLOCKS: 1960—Con.

				All housi	ng units	by condit	ion and p	lumbing					Occ	upied hou	sing units	<del>=0 =00                                </del>		<del></del>
DI. 1.				Sound			Deteri	orating			Ov	vner occupi	ed	Rer	ter occup	ied		1.01
Blocks within census tracts	Total popu- lation	Total	Total	With all plumb- ing facil- ities	Lack- ing some or all facil- ities	Total	With all plumb- ing facil- ities	Lac some facil With flush toilet		Dilap- idated	Total	Average value (dollars)	Average number of rooms	Total	Average con- tract rent (dollars)	Average number of rooms	Occu- pied by non- white	or more per- sons per room
29 30 31 32 34 38 42	*134 132 120 105 64 215 9 220 262 129	351 54 36 28 8 45 995	31 45 34 15 19 61 30 86 38	30 45 34 14 19 61 30 83	1	3 6 17 14 9 16 ••• 31 1 7	12 12 12 9 14 29	52.2.2.		1 3 7 11 •••	15 28 19 11 21 43 37 35	8000 9000 6500 6500 7000 6500 7500 8000	6.3 6.3 6.4 5.6 6.6 7.0	19 14 17 18 2 31 24 44 22	53 62 48 36 43 44 60 42	55.66 · 8 · 5 · 5 · 9 · 8 · 4 · 8 · 5 · 9 · 8 · 4 · 8 · 5 · 9 · 8 · 4 · 8 · 5 · 9 · 8 · 4 · 8 · 5 · 9 · 8 · 4 · 8 · 5 · 9 · 8 · 9 · 9 · 9 · 9 · 9 · 9 · 9 · 9	1	23 55 25 .0 88
44 45 46	55 61 25	24 21 6	24 21 3	24 20 3	1	3	3	• • •	• • •	:::	8 12	7000 8500	6.1	13 9 5	48 57 39	5•2 4•8 4•8	•••	1 2
42 2 3 4 5 6 7 8	3856 117 138 140 85 97 72 82 74 160	1391 38 43 47 36 46 31 30 31 58	1240 27 40 34 24 41 31 30 31	1204 27 40 31 18 41 31 30 31 55	36	127 11 3 13 12 5	121 11 3 13 8 5	4		24	702 17 22 21 10 14 17 17 17	8500 8000 10000 10000 9500 6500 8500 8000 9000	6.3 6.0 6.0 7.0 6.3 7.1 6.5 6.2 5.4 6.8	594 17 21 21 24 29 8 13 11 26	55 50 49 54 50 59 55 49 57	4.7 5.2 5.0 4.2 3.9 4.8 5.7 4.8	21	62 2 6 1 1 1 2
10 11 12 13 14 15 16 17	170 125 291 124 142 63 161 182 175 87	61 40 46 43 25 53 61 65	54 37 100 34 30 24 48 57 63	54 37 98 34 30 24 48 57 63 23	2	5 1 12 13 1 4 4 2	5 1 10 13 1 4 4 2	2		2 3	35 30 49 14 16 10 34 50 48	7000 6500 10000 9000 8500 9500 9000 9500 7500	6.8 6.0 6.1 6.9 6.4 6.7 6.1 6.1 5.8	20 9 46 31 25 12 18 8 11	57 53 62 62 61 59 44 60 54	5.0 4.7 4.6 4.4 5.5 5.3 5.2 5.8 7 5.3	2	3 5 1 1 2 2
20 21 22 23 24 25 26 27 28	118 118 121 137 124 90 75 112 146 187	33 48 48 54 37 50 28 42 48 68	26 42 36 54 36 50 28 42 48 65	26 42 36 53 29 39 27 42 47 63	1 7 11 1 1 2	1	7 6 12 1				20 24 25 24 10 14 16 25 23	7500 8000 8000 8500 7500 11000 8500 9000 9500 8500	5.9 6.7 6.3 6.2 6.4 6.1 6.8 5.9 6.1	13 20 22 24 23 32 12 12 21	56 55 55 52 65 48 56 58 47 53	5.4 4.8 4.5 5.25 5.05 5.05 4.9	1	4 2 1 2 1 3 2 3
30	143	51	28	28	•••	5	5	•••	•••	18	23	4000	5.9	19	46	4.1	18	5
43-A 2 3	**3554 **696 **2858	55 30 25	55 30 25	50 29 21	5 1 4	:::	:::	•••	• • • •	•••	30 29 1	12500 12500	5.2 5.1	25 1 24	59 60	4.0	• • •	2
43-B 2 3 4 5 6 7	3508 40 161 30 47 61 60 71 77	1165 15 55 12 13 21 21 27 29	1122 15 49 11 13 19 21 27 29	1122 15 49 11 13 19 21 27 29		41	41			2	1053 15 49 10 12 18 21 25 29	13500 12000 11500 9500 16500 11500 14000 15500 16500	5.15 5.55 5.85 5.85 5.95 5.95 5.95 5.95 5.9	94	76	5.2		40 3
10 11 12 13 15 16 17 18	79 142 65 103 94 79 199 151 61	28 43 27 40 31 28 67 58 21 29	28 37 25 39 31 24 64 56 20	28 37 25 39 31 24 64 56 20		521	5 2 1 3 2			1	24 35 22 29 27 24 62 51 20	9500 10500 11500 11500 12500 11500 11000 12000 13500 13000	5.501645422 5.50555555555555555555555555555555555	46594456	58 79	4.8 5.4 5.4 5.4 5.4	1	4 1  3 1  2
20 21 22 23 24 25 26 27 28	102 82 29 65 100 80 38 4 129	34 29 7 22 32 30 11 1 35 25	29 29 7 22 30 11	29 29 7 22 32 30 11		4	4			1	32 28 7 22 30 22 11	10000 16500 15500 16000 16000 14500 15500	5.5 5.9 5.6 5.6 5.6 5.4 5.1 5.0	2 6	86	5.3		
30 31 32 33	18 15 45 67 79	4 13 21 22	13 21 18	13 21 18	• • • •	4	4	***	•••		12 20 21	13500 12000 11000	5.1 4.9 5.1	1 1 1	***			1 2 2

# Table 2.—CHARACTERISTICS OF HOUSING UNITS, BY BLOCKS: 1960—Con.

				All housir	a unite	hy condit	ion and n	lumbing					Occi	pied hou	sing units	<del></del>		
				Sound	, amic			orating			Ow	ner occupi			ter occup	ied		,
Blocks within census tracts	Total popu- lation	Total	Total	With all plumb-	Lack- ing some	Total	With all plumb-	Lack some facil	or all	Dilap- idated	Total	Average value	Aver- age num-	Total	Average con- tract	Aver- age num-	Occu- pied by non-	i.01 or more per- sons
			Total	ing facil- ities	or all facil- ities	Total	ing facil- ities	With flush toilet	No flush toilet		Total	(dollars)	of rooms		rent (dollars)	ber of rooms	white	per room
35 36 37 38	46 35 37 63	17 14 14 22	16 13 11 22	16 13 11 22	•••	1 1 3	1 1 3	•••	•••	•••	13 13 14 19	12000 10500 11000 15000	4.6 4.9 5.2 5.2	4 1 •••	•••	•••	•••	1
39 40 41 42	234 61 120 22 66	75 22 43 10 22	75 22 43 10 22	75 22 43 10 22		•••	•••	•••	***	•••	72 22 39 10 21	15000 14500 17500 17000 18500	5.4 5.7 5.5 5.9 6.2	3 3 	***	•••		1 2
44 45 46	76 42 91	22 13 25	22 13 25	22 13 25	•••	•••	•••	•••	•••	•••	22 12 18	17500 15000 22000	6•1 6•5 6•6	1 6	•••	5.8	***	:::
2000 3000 4000 5000 7000 8000 9000	4386 47 112 122 77 77 10 23 186 140	1489 16 40 46 25 29 4 11 60 48	1425 10 33 43 24 29 ••• 11 50 43	1422 10 33 43 24 29 ••• 11 49	3	62 6 6 3 1	62 6 6 3 1			1	1221 11 28 37 17 15 6 40 35	11500 8500 9000 8000 7500 7000 9500 9500	5.9 6.4 6.3 5.7 5.7 6.2  6.3 6.0 5.9	235 4 8 7 7 14 ••• 5 17	76 56 56 183 59 	4.7 5.8 4.3 5.6 4.8 4.8 4.9		41 1 4 1 2 1
11 12 13 14 15 16 17 18	99 78 83 98 76 107 96 82 104 138	32 27 26 28 27 32 29 27 33 41	31 27 26 28 27 30 28 24 29	31 27 26 28 27 30 28 24 29		1  2 1 3 4	1  2 1 3 4				28 25 26 26 26 26 27 28 23 29	10500 12000 13500 13500 14500 11500 11500 11500 11500	6.1 6.2 6.0 5.7 6.2 5.8 5.8 5.7 5.5	3 2 2 2 1 2 4	•••			2
21 22 23 24 25 26 27 28 29	50. 74 78 85 98 123 105 120 134	19 25 29 27 30 32 47 33 58	18 24 28 27 29 31 43 33 56	18 22 28 27 29 31 43 33 56		1 1 1 1 1 1 1 1 1 1 1 1 1 1 1 1 1 1 1 1	1 1 1 1 1 1 1 1 1 1 1 1 1 1 1 1 1 1 1 1		•••		17 24 24 23 25 27 33 29 26 33	12000 12000 13500 13000 11500 10000 9500 11000 9000	5.8 6.2 5.9 6.1 6.3 6.0 5.9 5.5 5.8	2 1 4 5 4 10 4 30	59 138	5.2 5.4 2.9		1
31 32 33 34 35 36 38 40	89 83 84 82 78 112 135 141 130	28 28 27 26 30 34 48 55 44	54 44	27 27 26 25 30 32 47 54 44		1 1 1 2 2 1 1 1	1 1 1 2 1 1				24 23 24 26 28 38 38 40 39	13000 12000 13000 13000 12000 13500 11000 11500 13000	5.9 6.0 6.4 6.2 5.8 6.0 5.8 5.7 6.0	4 4 2 6 10 15 3	63 60 65	5.2 4.2 4.5		
42 43 46 47 48 49 51	102 43 84 100 65 39	17 24 38 22 16	31 17 24 38 22 16	44 31 17 24 38 22 16		•••			•••		36 27 9 20 36 22 16	14000 11500 12500 13000 12500 12000 15000	6.1 5.9 5.4 6.0 5.5 5.6 5.4	7 3 8 4 2	70	5.3		
45-A 2 3 4 5 6 7 8 9	204 273 192 102 51 130 116 72	66 121 66 40 22 53 41	52 118 62 34 12 31 41 21	112 62 34	6	6	54 9 3 4 6 22			7 3	877 30 51 53 15 8 22 34 17	16500 9500 14000 9000 11500 11000 12000 12500	6.5 6.3 6.5 5.9 6.1 6.3 6.5 6.0 5.9	358 36 66 13 22 10 21 6 4	45 51 78	4.3 4.4 5.0 4.7 3.7		
12 13 15 16 17 20 21 22	116 150 167 109 80 167 120	36 57 63 37 35 56 43	36 57 63 37 35 56 56 43	36 57 63 37 35 56 43	•••	•••			***		44 22 39 40 31 21 33 29 19	13500 15000 13500 16000 14000 17000 17500 15000 16000	7.0 7.2 6.4 6.1	5 12 16 22 5 10 21 12 13	76 78 84 81 79 74	5.7 5.4 5.0 4.4 5.9 5.2 5.2		
25 30 31	. 44	14	14	14	2	•••			:::	***	36 13 19	20000 18500 16000		17	•••			•

# Table 2.—CHARACTERISTICS OF HOUSING UNITS, BY BLOCKS: 1960—Con.

				All housi	ng units	by condit	ion and p	lumbing	<del>"</del>				Оссі	upied hou	sing units			
				Sound			Deteri	orating			Ov	mer occupi	ed	Ren	ter occup	ied		1.01
Blocks within census tracts	Total popu- lation	Total	Total	With all plumb- ing facil- ities	Lack- ing some or all facil- ities	Total	With all plumb- ing facil- ities	Lac some facil With flush toilet	or all	Dilap- idated	Total	Average value (dollars)	Average number of rooms	Total	Average con- tract rent (dollars)	Average number of rooms	Occu- pied by non- white	or more per- sons per room
32 33 34 35 36 37 38 40	9 70 106 94 81 20 104 64 36	3 26 29 30 24 5 30 24 13	26 28 30 24 5 30 24 13	26 28 30 24 5 30 24 13		1	1				25 24 25 21 5 25 20 12	22000 24000 19500 19500 19000 22000 22000 18500 19000	6.6 7.7 7.3 6.1 7.4 7.5 6.6 6.0	1 3 4 3  5 2	75	6.0		1 2  1
44 45 46	174 74 74	50 24 30	50 22 30	50 22 30	:::	2	1	•••	1	:::	34 19 27	19000 21000 35000	6•3 7•1 6•7	10 2 3	85	5.3	•••	***
45-B 2 3 4 6 7 8 9	*7136 26 21 20 74 33 38 61 84 77	2319 8 7 7 22 9 12 24 24 24	2309 8 7 7 22 9 12 24 24 24	2306 8 7 7 22 9 12 24 23 24	3	10	8	1	1		2059 8 4 6 22 9 11 24 24 23	21000 19000 24000 22000 30000 21000 20000 19000	5.7 7.5 6.7 5.7 6.0 5.8 5.8	213	94	4.0		90
11 13 14 15 16 17 18 19 20	31 101 68 62 23 126 83 66 43	10 37 23 22 8 40 45 21 17	10 37 23 22 8 40 45 21 17 38	10 37 23 22 8 40 45 21 17							9 27 22 22 8 38 9 20 16 38	19000 22000 19500 20000 19000 20000 39000 21000 27000 19000	5.8 5.6 6.6 6.3 6.1 6.2 5.7 6.0 5.9	1 9 2 34 1	109	5.1		1
22 23 24 25 26 27 28 29 30	35 299 119 7 73 112 68 71 **60	13 93 62 26 31 21 22 13 23	13 93 62 ••• 26 31 21 22 13 23	13 93 62 26 31 21 22 13 23		0 0					12 91 13 25 31 19 19	18500 13000 14500 21000 17500 23000 20000 27000 34000	6.0 4.2 5.5 6.2 6.0 6.2 5.9 6.2 7.0	2 48 1 2 2 2	70	3.1		1 19 1 
32 33 34 35 36 37 40 41	96 95 55 96 45 45 14 46	44 28 17 30 23 14 18 20 4	44 28 17 30 23 14 18 20	44 28 17 30 23 14 18 20					•••		42 26 15 30 23 13 18 20	40000 38000 27000 24000 21000 26000 24000 20000	7.9 7.6 6.3 6.1 5.7 6.9 6.6 5.9	2 1 2	•••	•••		•••
43 45 45 47 48 49 50 51	111 112 86 72 96 41 73 123 148	31 30 27 21 23 11 26 37 41 33	31 30 27 21 23 11 26 36 41	31 30 27 21 23 11 26 36 41		1	1				29 28 25 19 23 10 24 34 34	14000 14000 14000 14000 17500 14000 16500 17500 19000	4.7 5.0 4.8 5.1 5.3 4.9 5.7 5.7	2 2 1 2  1 1 3 7	··· ··· ··· 127	5.3		1 6 3 5 2 1 2 4
54 55 56 57 58 60 61 63	40 17 59 49 96 40 57 22 27	12 6 19 16 22 1 9 16 6	12 6 19 16 22 ••• 9 16 6	12 6 19 16 22  9 16 6					•••		12 6 18 16 22 ••• 8 16 6	18500 17000 26000 24000 24000 24000 24000 42000 38000	6.1 5.7 5.8 5.6 6.1  5.8 6.2 7.8	1				2
65 66 67 68 70 71 72 73	33 40 18 60 105 356 104 58 145	12 12 6 21 33 135 30 18 62 14	12 12 6 21 32 134 30 18 59	12 12 6 21 32 134 30 18 59		1 1 3	1		1		12 10 5 20 33 97 27 15 59	40000 36000 27000 25000 23000 18000 19000 18500 24000	7.0 8.6 6.2 6.1 6.2 5.3 6.0 5.7 4.1	29 3 3 2	91	2.6		11 4 2
75 76	36 25	10	10	10	•••		•••		:::	•••	9	28000 40000	6•0 7•8	1	***	•••	•••	•••

#### Table 2.—CHARACTERISTICS OF HOUSING UNITS, BY BLOCKS: 1960—Con.

				All housir	ng units	by condit	ion and p	lumbing					Оссі	pied hou	sing units			
DI 1				Sound			Deteri	orating			Ow	ner occupi	ed	Ren	ter occup	ied		1.01
Blocks within census tracts	Total popu- lation	Total	Total	With all plumb- ing facil- ities	Lack- ing some or all facil- ities	Total	With all plumb- ing facil- ities	Lack some facil With flush toilet	or all	Dilap- idated	Total	Average value (dollars)	Average number of rooms	Total	Average con- tract rent (dollars)	Average number of rooms	Occu- pied by non- white	or more per- sons per room
78 79 80 81 82 83 84 86	44 23 40 53 53 47 60 23 23	19 65 15 18 17 44 79	19 6 15 15 18 17 14 79	19 6 15 15 18 17 14 79		0 0 0 0 0 0 0 0 0 0 0 0 0 0 0 0 0 0		0 0	0 0 0 0 0 0 0 0 0 0 0 0 0 0 0 0 0 0 0	•••	19 5 15 16 15 14 72	30000 34000 25000 24000 15000 23000 22000 26000	5.05 6.52 6.15 6.15 5.7 5.49	1		0 0	   	1 2 2
88 89 90 91 93 94 95 96	48 276 105 102 66 115 89 80 134 96	16 83 29 26 21 29 30 31 41 30	16 82 29 26 21 29 30 31 41 30	16 81 29 26 21 29 30 31 41 30			1		000		16 77 27 26 19 27 28 28 36 29	23000 20000 15000 15500 13500 14500 21000 15000 37000 33000	5.1 5.4 4.9 4.9 4.9 5.1 5.7 7.1 6.5	1 1 2 2 1		3.8		2 1 5
99 100 101 102 104 105	91 66 55 28 64 15	35 21 19 8 16 6 4	33 21 19 8 15 6	33 21 19 8 15 5	  <u>1</u>	1	1		0 0 0 0 0 0 0 0 0 0 0 0 0 0 0	•••	28 21 18 8 11 4	18000 22000 19500 19500 12500	4.9 6.0 6.2 5.4 5.9	3		100		3
46 7 8 9 10 12 16	*4996 115 53 59 50 47 119 21 76 68	1509 28 12 17 21 10 33 5 21	1314 28 11 17 19 8 33 4 20	1286 25 10 17 18 6 33 4 20	28 3 1 2	172	152	18	2	23	1034 26 10 14 13 4 17 4 10	9000 6500 8500 8000 8000 7500	5.9 5.7 6.2 5.6 6.1  6.1	410 2 2 3 5 5 14 1 10 2	48 40 26 47	4.9  5.4 6.4 4.3 	42	129 3 1 1 2 6 1 2 2
18 · · · 27 · · · · 32 · · · · 33 · · · · 34 · · · · 35 · · · · 36 · · · · 37 · · · · 38 · · · · 40 · · · ·	112 78 52 94 151 53 75 99 58	28 26 12 28 39 18 26 26 18	27 16 12 15 22 11 22 18 14 25	26 16 12 15 22 11 22 18 14 24	1	19 12 9 6 4 6 4 5	12 9 12 9 6 4 6 4 5			1 8 1	18 22 12 14 30 9 22 20 9	7500 9000 6000 5500 6000 6500 7000 6500 7500	6.2 5.0 6.6 5.9 6.3 6.3 5.9 5.9	9 3 13 6 7 4 6 9	48 45 44 52 43 55	6.1 5.3 5.8 7.4 6.0 4.8	1 3	5 4 1 ••• 7 ••• 1 4 1 6
41 42 47 48 49 50 51 52 53	65 45 124	85 21 39 26 23 31 24 15 40	20 13 36	82 20 37 24 23 30 20 13 34	1	1 4 2 4	1 4	2	•••	2 1	61 18 35 19 23 28 17 12 25 29	9000 8000 13000 9500 15500 10500 12000 8500	5.7 5.8 4.8 5.0 4.9 5.6 6.0 6.0	19 3 4  3 4 2 15	61	4.7  4.3 4.6	10	7 1 6 4 2 2 1 1 1
55 56 58 59 61 63 65	153 **48 **120 95 40 114 122 58	26 27 10 32 42 21	40 6 22 20 9 31 42 7	24 37 6 22 20 9 31 40 7	1 3 2 2	7 5 4 6 1 1	4 5 4 6 1	3	•••	1	15 29 6 13 22 4 24 32 8 32	8500 6500 7000 8000 7500 8000 7000	6.22 6.25 6.18 6.14	8 17 5 12 5 6 8 8 10 7	48 44 47 45 52 66 57 42 58 45	4.3 4.8 5.2 5.2 5.2 5.2 5.1 3.9	1	
67 68 70 71 72 74 75	117 134 69 99 97 186 46	40 40 23 30 33 62 17	38 35 15 15 33 58 16 25	24	2 1 2	2 5 8 15 4 1 6		1	2	2	30 29 24 9 10 26 34 11 20	8000 12500 14500 4500 13500 10000 9500 11500	6.1 6.4 6.9 6.2 6.0 5.8 5.7	6 11 15 14 16 5 26 5 10	51 53 47 54 48 44 45 •••	4.3 4.5 5.5 4.5 4.5 4.2 5.0 3.8	7	
77 78 80 81 83 84 85	45 118 16 17 1 27 37	16 27 3 1 1 8	15 27 3  8 12	15 27  8 12		7		2		2	16 9 19  8 9	13000 16500 9000  7500 10000 12000	6.4 6.3 5.9  6.0 5.9	12 5 8 	51	4.3 5.0 5.3		1

# Table 2.—CHARACTERISTICS OF HOUSING UNITS, BY BLOCKS: 1960—Con.

Т	i	···········		All bousin	g units	by conditi	ion and p	lumbing	,				Осец	pied hou	sing units			
				Sound	g units			orating			Ow	ner occupie	ed	Ren	ter occup	ied		1.01
Blocks within census tracts	Total popu- lation	Total	Total	With all plumb- ing	Lack- ing some or all	Total	With all plumb- ing	Lack some facil	or all	Dilap- idated	Total	Average value (dollars)	Aver- age num- ber of	Total	Average con- tract rent	Aver- age num- ber of	Occu- pied by non- white	or more per- sons per
				facil- ities	facil- ities		facil- ities	flush toilet	flush toilet				rooms		(dollars)	rooms		room
47-A 1 2 3 4 5	*4523 57 3 115 301 *935	1484 17 1 31 90 271	1303 13 ••• 29 89 271	1280 13 27 87 269	23 2. 2. 2. 2. 2.	175 4 1 1	150 4 1 1	25		6	817 12 26 67 99	9000 8000 9500 10000 8500	5.8 5.3 5.4 5.7	601 4  5 23 159	52  36 38 43	4.4 ••• 4.2 4.7 4.4	10	129 1  4 9 56
12	6 19 45	10 23	9	8	1	1 20	1 16	4	•••	• • • •	2 8 1	7500	5.0	13 10	61 51 66	3.3 3.4 5.2	• • • •	"; 2 3
14 15 16 19 20 21 23	49 60 22 178 155 158 116 113 126 114 92	12 22 74 48 52 40 41 38 37 29	12 7 54 48 52 40 34 38 37	12 7 54 47 52 40 33 38 36 29	1	10	12	2		1	13 34 35 25 29 27 30 27 20	14500 8000 8000 8000 7000 7500 7500 9000	6.4 6.7 6.3 6.1 5.9 5.5 6.2 5.7	8 4 17 13 24 10 12 8 9	56 49 53 56 48 58 55 55	5.4 5.5 4.3 5.1 4.9 5.0 7		1 *** 5 2 1 3 2 1 3
25 27 29 31 32 33 34 35	7 67 85 88 140 141 120 164 80	2 1 16 28 25 43 42 43 53	23 17 35 37 35 50 23	14 23 17 35 37 35 50 23		14 8 8 5 8	1 4 6 8 5 8 3	2		1 1	8 21 21 30 34 36	8500 7500 7500 9500 10000	5 • 5 6 • 2 5 • 8 6 • 0	12	52 75 75 75 75	5.2 5.6 5.1 5.4 4.4		2 1 1 3 3 1 5 2
38 39 40 41 42 43 44 46	99 37 88 66 130 *109 95 173 77	38 18 47 31 51 30 49 68 24	29 18 19 25 33 23 47 65 17	28 18 18 25 33 23 37 65 16	10	28 6 18 7 2 2 7	6 2 2		0 0 0		21 7 28 19 28	9500 8500 12000 8500 8500 8500	5.1 5.8 6.2 6.7 6.4	21 22 33 36	71 71 71 71 71 71 71 71 71 71 71 71 71 7	4.4 3.2 4.8 4.0 5.7 3.8 4.6 4.3		1 1 2 1 3 3
54 56	5 70	2 20	20	20	•••	• • • • • • • • • • • • • • • • • • • •		***	:::	•••	19		5.2			l l		3
47-B 2 7 8 10 11 12	*4645 58 39 31 19 **196 97 52 860	29 13 217	4 4 3 30 26 12 212	212	15	1	2 2 2 2 1 5	1	1	1 2 2 2 3 3 3 3 3 3 3 3 3 3 3 3 3 3 3 3	10	9000 7 7000 6 6000 9500 4 12500 5 11000	5.4 5.6 5.6 6.2 5.5 6.0 4.5	2:	2 2 2 2 2 2 2 2 2 2 2 2 2 2 2 2 2 2 2 2	2.5	5	4 2 1 1 1 2 1 76 2
17 18 19 20 22 23 25 26	18 34 24 240 47 86 48 69 137	13 65 11 24 17 20 48	13 6 55 11 24 17 14	13 6 55 11 24 17 14		4	10				56 10 24 11	14000 11000 13500 13500 13500 1 10500	6-2 6-2 5-3 4-9 5-3 5-3 5-3 5-3 5-3		1 · · · · · · · · · · · · · · · · · · ·	3 4.3 4.3 5 4.8 5 5.2	3	11 1 3
30 31 32 33 35 36 37 38	192 146 108 84 91 129 138 129	48 44 38 31 32 54 55 50	46 36 38 29 21 45 48 46	46 36 38 29 21 45 46 46		11 9 7 4					3: 2: 1: 2: 3: 3: 3:	7 11500 7 11500 2 9500 7 10500 5 8500 1 10000 1 11000	6.0 6.0 6.0 6.0 6.0 6.0 6.0 6.0 6.0 6.0	1 1 7 2 1 1 1 1 7 1 1 1 1 1 1 1 1 1 1 1	9 5 3 4 2 5 9 6 1 6	4 4 5 5 5 5 5 5 5 5 5 5 5 5 5 5 5 5 5 5	7	2 1 1 1 5 5
40 41 42 43 45 46 47 48	144 168 48 54 70 131 113 105 99	45 54 16 17 18 18 18 18 18 18 18 18 18 18 18 18 18	45 53 16 19 23 40 36 36 36 37 38	43 53 16 19 23 40 35 35 35	3 2						4 1 1 1 3 3 2 2	4 8500 9500 1 9000 3 10000 4 11000 4 11000 9 9000	5.0 5.0 5.0 5.0 5.0 5.0 5.0 5.0 5.0 5.0	0 B B 7 5 1 4 3 0 6 7	9 6 5 5 7 0 7 5 5 6 3 2 · · · · · · · · · · · · · · · · · ·	5. 5. 5. 5. 6. 4. 6. 4. 9. 4. 9. 4. 9. 5. 6. 4. 9. 4. 9. 4. 9. 4. 9. 9. 9. 9. 9. 9. 9. 9. 9. 9	1	2 4 1 2 2 2 1 1 1

### Table 2.—CHARACTERISTICS OF HOUSING UNITS, BY BLOCKS: 1960—Con.

			<del></del>	All housi	ng units	by condit	ion and p	lumbing				<del>,</del>	Оссі	ipied hou	sing units			
				Sound			Deteri	orating			Ov	vner occupi	ed	Ren	ter occup	ied		1.01
Blocks within census tracts	Total popu- lation	Total	Total	With all plumb- ing facil- ities	Lack- ing some or all facil- ities	Total	With all plumb- ing facil- ities	Lac some facil With flush toilet		Dilap- idated	Total	Average value (dollars)	Average number of rooms	Total	Average con- tract rent (dollars)	Average number of rooms	Occu- pied by non- white	or more per- sons per room
51 52 53 54	43 32 40 3	10 6 11 2	10 6 9	10 6 9	:::	2	2	•••	•••	•••	8 6 10	10500 12000 10500	5.4 6.0 5.2	2	•••	***	***	2 2 1
48 4 5 6 7 8 9 10	*5730 76 **87 20 *132 22 *151 94 41 202	2041 42 14 11 41 5 43 39 22 77	1844 26 14 3 23 2 39 24 18 65	1772 13 7 3 20 1 38 18 15 65	72 13 7  3 1 1 6	174 16 8 13 3 4 12 4	141 3 6 12 3 4 7	33 13 2 1		23  5	1005 4 5 1 8 4 33 7 7 31	9000 8500 7500	6.2 4.4 6.8 6.0 6.1 5.6	912 38 8 9 27 1 8 30 11	57 41 54 42 50 ••• 49 50 54 53	4.4 1.8 3.3 3.9 4.1  6.1 3.3 3.5 4.6	2	115 4 2 ••• 11 1 5 3 2 4
12 13 15 16 17 18 19 20 21	32 130 59 181 91 44 48 92 152 65	11 32 21 59 40 16 27 34 54	6 29 19 47 35 11 20 25 47	5 29 17 47 35 11 20 23 44 28	2 2 3	4 2 2 10 5 5 7 9 5 2	2 12 10 5 5 5 5 2	2		1 1 2  2	6 20 10 27 20 4 5 14 22	7000 10500 8000 7500  10000 10500 10500	5.7 6.0 6.4 6.9 6.0 6.7 6.5	4 10 9 31 17 12 20 18 27 18	56 47 58 54 59 52 59 52 60	4.53 4.39 4.69 4.05 4.05 4.05 4.05		1 8 2 2 1
23 24 25 27 28 29 31 34	70 156 130 91 124 120 252 198 221	21 51 60 42 45 53 83 60 68 33	17 49 53 39 44 46 76 59 64 33	17 49 51 39 44 41 74 58 63 33	2 5 2 1	4 2 5 3 1 7 6 1 3	4 2 5 3 1 7 6 1 3			2  1	12 26 19 18 18 19 34 40 56	10000 9500 10500 9500 10500 10000 9000 7500 8000 9500	8.3 6.0 6.4 6.0 7.0 6.8 6.1 5.7 5.5	6 22 33 18 21 28 44 19 12 3	63 62 63 62 54 64 59 49 52	5.83 4.93 4.93 4.93 4.91	3	1 3 1 ••• 3 7 5 4 3
35 36 37 38 40 41 42 43	71 34 46 28 110 161 128 108 170	22 11 20 16 43 53 42 37 65	19 11 20 16 39 52 42 37 65 37	19 11 16 16 39 52 42 37 65	4	2	4	1		1	18 8 6 11 12 32 27 23 31	9000 8500 6500 9500 10500 9000 8500 10500 11000 9500	6.1 6.4 6.0 6.3 6.4 5.9 6.0 6.7 6.1	1 3 13 3 28 20 14 12 30 18	44 68 67 63 104 58	3.6 3.9 5.0 4.9 4.6 5.1 5.2		2 1 1 1 2 1 2 1
45 46 47 48 50 51 53	133 128 100 190 203 129 119 109 111	55 59 33 67 59 51 45 47 28	55 59 33 64 58 47 42 46 24	55 55 31 64 58 47 42 46 24	2	1 4 3 1 4	1 4 3 1 4			3	25 23 21 40 44 36 21 15 20 21	12500 11000 8000 9000 8500 8500 9500 8500 13000	6.3 6.0 6.4 6.4 6.4 6.1 6.2 6.6	28 30 11 25 15 11 23 30 8	46 60 61 54 57 66 55 59 59	4.0 4.2 5.4 4.9 5.1 4.7 5.3 5.4	1	1 2 3 3 1 2 1 4
57••• 58••• 59•••	21 199 20	6 74 8	6 74 8	6 66 7	8 1	•••		•••	•••	•••	4 37 2	9000	6.0	2 31 6	52 53	3.9 3.3	•••	3
49 2 3 5 6 7	*4637 60 **186 149 182 150 184 49 30	1547 19 24 52 86 64 74 14	41 80 55 61 14 11	1302 18 14 41 80 50 61 14 11	20	210 1 10 11 6 9 13		2 2 2	***	15	963 13 8 34 42 16 40 10 7	9000 9000 8000 8500 10500 8500 8500 9500	5.9 5.5 6.3 6.0 6.3 5.9 5.9 5.7	518 6 14 15 37 44 29 4	58 50 75 54 61 60 60	4.6 4.0 4.6 4.5 3.8 3.9 4.4	1	70 1 3 3 3 3 2 1
10 12 13 14 15 16 17	160 108 67 143 216 191 104 145 137	43 34 23 47 71 66 45 43	34 23 47 68 66 37 42 28	43 34 23 43 68 66 33 42 28	4	3 8 1 18	3		•••		35 32 15 29 40 32 26 34 30 26	9500 10500 8500 8500 8500 8500 9500 10500 7500	6.5 5.9 6.2 6.1 6.0 5.8 6.5 6.2 5.8	8 2 7 14 27 30 17 9 16	58 51 58 64 53 61 69 47	5.5 4.6 4.2 5.1 4.8 4.6 5.6	1	3 3 1
20 · · · · 22 · · · · 23 · · · · 25 · · · · 26 · · · · 27 · · · · 29 · · · ·	*143 63 52 8 109 61	36 20	15 15 29 19		1	16 7 1	16 7 1 6 1		•••	1	24 16 14 28 13 26	9500 8000 10000 ••• 9500 12000 9500	5.7 5.8 6.4 5.8 5.7 6.0	19 6 2 ••• 6 6	51 48	5.1 4.0 4.8 5.3 5.1		2 1 4

#### Toledo, Ohio

# Table 2.—CHARACTERISTICS OF HOUSING UNITS, BY BLOCKS: 1960—Con.

*****				All housi	ng units	by condi	ion and p	olumbing					Occ	upied hou	sing units	i		
n				Sound			Deteri	orating			Ov	vner occupi	ed	Rer	iter occup	ied		
Blocks within census tracts	Total popu- lation	Total	Total	With all plumb- ing facil- ities	Lack- ing some or all facil- ities	Total	With all plumb- ing facil- ities	some	king or all ities No flush toilet	Dilap- idated	Total	Average value (dollars)	Average number of rooms	Total	Average con- tract rent (dollars)	Average number of rooms	Occu- pied by non- white	i.01 or more per- sons per room
30 31 33 34 35 36 37	62 110 144 129 138 110 84 78 124	26 41 50 39 42 40 28 26 48 8	24 35 42 31 34 30 24 19 47 6	24 35 41 31 34 30 23 18 45	1 1 2	268834712	2578834612	1 1		7	18 25 26 22 27 23 18 15 32	12000 8000 8500 9500 10000 7500 9500 10000 9500	65.5 6.27.69.59 65.55.55.55.55	7 15 20 16 14 10 10 13	64 61 65 56 50 562 62	4.4 5.1 4.8 4.1 4.5 4.9 5.0 5.5 4.5		1 2 4 1 2 1 2
40 41 42 43 45 46	80 121 121 37 130 45	28 40 43 7 42 16 12	26 36 36 2 35 15 6	25 36 36 2 35 15 6	1	2 3 7 4 7 1	2 7 4 7 1 3		•••	1	21 36 31 2 31 14 11	9000 8500 8000 9000 8000 6000	5.8 5.7 5.7 5.8 5.6 6.3	7 3 11 5 10 2 1	50 71 50	4.3 5.4 6.2 5.0	•••	1 1 1 1
50 2 3 4 5 7 8 9	2437 52 81 76 62 100 49 107 125 78	796 19 25 26 21 33 16 37 37	648 9 17 22 16 26 12 33 34	647 9 17 22 16 26 12 33 34	1	121 10 7 4 3 6 4 4 3	117 10 7 4 3 6 4 4 3	•••		27 1 2 1	627 11 19 18 14 23 11 32 34	9500 9000 10500 9500 9000 8000 9500 9500 11000	5.6 5.1 5.3 6.3 5.8 5.9 5.8 6.1 5.8	140 7 5 7 6 8 5 4 3 9	59 57 59 58 64 63	4.7 3.9 4.6 4.7 5.3 4.8 5.6	1	42 2 3 1 3 1 1 2 2
10 11 12 13 14 15 16 17 18	117 113 10 30 83 159 135 158 91	43 36 3 11 30 49 43 54 30	40 27 9 25 46 43 49 27 8	40 27 9 24 46 43 49 27 8	1	3 9 1 5 3 5 5 2	39 12 3 5 3	3		1	35 31 8 18 42 36 43 28	10500 9500  9000 10500 9500 12000 10000 8500 10000	5.8 5.8 6.1 5.2 5.7 5.2 5.6 5.9	65 29 66 11 2	62 69 55 55 53 58	5.0 5.6 4.8 3.8 3.7 4.8		1  2  2 1 1
20 21 22 24 25 26 27 28 29	31 59 66 105 144 89 73 68 31 80	10 25 23 30 43 32 22 18 8 23	10 25 14 30 39 18 19 9 4	10 25 14 30 39 18 19 9 4		4 12 3 6 4	3 12 3 6 4	1		3	10 17 28 40 29 20 15 7 20	7500 12000 10500 8500 9500 6500 7000 8000	5.2 5.6 5.3 5.3 5.3 5.3 5.3	18 3 2 3 1 2 3 1 3	60	4.0	1	231321223
51	*7102 22 **49 72 159 141 119 136 79	2310 11 8 21 43 44 39 39 26 43	2082 11 8 21 40 44 39 39 26 43	2061 11 8 20 40 44 39 39 24 43	21	199	192	7		29	11 1297 8 5 18 36 39 28 32 19 28	8500 10000  9500 8500 8500 8000 9000 9500	5.5 6.0 6.0 6.6 6.7 6.2 5.7 6.1 6.3 5.5	939 1 3 5 4 11 7 7	52  55 49 64 69	4.4 6.4 4.4 5.1 5.7	83	194 1 1 4 2 1 3
11 12 13 14 15 17 18 19 20	250 87 59 26 72 130 93 33 150 155	83 31 15 9 20 45 31 9 49	82 31 15 9 20 45 31 9 34 29	81 29 15 9 20 45 31 9 34 29	1 2	15	15				39 22 11 7 14 29 15 5 29 37	8500 9000 8500 8500 8500 7000 8500	6.3 6.1 6.2 6.3 6.1 5.6 6.1 6.3	42 7 4 1 6 16 15 4 19	57 60 57 59 60 57	4.5 4.6  6.5 5.2 4.3  4.8		6 2 1 2 2 1
21 22 23 24 25 27 28 30	139 154 88 111 88 180 317 193 270 251	39 36 28 32 32 59 96 67 105	27 10 19 10 20 58 72 59 104 89	27 10 19 10 20 58 70 57 104 89	2 2	11 23 8 12 10 1 24 8 1	11 21 8 12 10 1 22 8 1	2		1 3 1 10 2	32 17 18 24 25 43 53 38 74	7500 7500 7500 5500 6500 7000 7500 9500 9000	6.0 6.5 5.7 6.2 6.2 6.1 5.8	7 18 7 8 7 12 36 24 29	64 54 64 48 49 52 66 61 60	4.0 5.4 4.4 6.1 5.4 6.1 4.7 4.3 4.4	9 18 4 29 11	4 8 1 3 1 10 1
32 33 34 35 36	299 235 250 156 93 1300	89 84 88 53 32 429	84 79 79 48 30 427	83 79 79 48 30 427	1	4 5 5 5 2 2	4 5 5 5 2 2	•••		1	66 71 58 35 22 57	8500 9000 9000 9000 9000 8500	6.1 5.8 5.9 6.3 5.8 5.5	20 13 23 16 10 366	63 62 58 54 56 43	5.5 4.8 5.1 5.6 5.1 3.8		6 3 6 2 1 85

#### Table 2.—CHARACTERISTICS OF HOUSING UNITS, BY BLOCKS: 1960—Con.

				All housi	ng units	by condit	ion and p	lumbing					Оссі	ipied hou	sing units			
Blocks				Sound			Deteri	orating			Ov	ner occupi	ed	Ren	iter occup	ied		1.01
within census tracts	Total popu- lation	Total	Total	With all plumb- ing facil- ities	Lack- ing some or all facil- ities	Total	With all plumb- ing facil- ities	some	king or all ities No flush toilet	Dilap- idated	Total	Average value (dollars)	Average number of rooms	Total	Average con- tract rent (dollars)	Average number of rooms	Oceu- pied by non- white	or more per- sons per room
41 43 44 46 47 50	70 188 106 157 62 136 316	21 89 36 39 18 33 102	12 89 36 36 6 14 98	12 82 33 36 6 14 98	7 3	6 3 11 13 4	3 11 13 4	3  	0 0 0 0 0 0 0 0 0 0 0 0 0 0 0	1 6	15 12 19 25 7 16 80	6000 7500 8000 8000 6000 7500 9500	5.7 6.0 7.0 6.7 5.0 6.6 5.9	6 73 12 13 9 17	53 44 96 49 49 44 57	5.39 4.90 4.88 4.3	5 1  5	2513458
52 3 4 5 6 7 10	5021 61 79 65 120 21 12 238 176	1599 21 30 20 47 12 5 82 48 61	1396 20 30 19 43 12 4 54 47 60	1349 19 29 18 33 12 4 44 47 60	47 1 1 10 10	162  1 4  1 25 1	150 1 4 1 22 1	10	2	41	1201 16 17 11 20 6 3 55 29 23	10000 6500 6000 8000 8000 7000 8000 7000	5.1886.8 6.8 6.8 6.4 6.4	339 5 13 8 23 4 2 26 18 34	54 46 58 59 49 59 57 55	4.6 4.0 5.0 5.0 3.7  3.9 5.2 4.6	7	125 1 1 1 4 1 10 4 5
14 17 18 19 20 21 23 26 27 28	89 188 92 78 83 62 72 87 34	29 61 23 22 21 13 24 45 13 22	27 59 23 22 21 13 17 41 12	27 57 23 22 20 13 17 38 12	1 3	2 2	226311			1	23 49 22 19 18 13 21 26 13	7000 9000 12000 9500 10500 14000 8500 8000 10000	5.04.62.9 5.04.62.9 5.05.5 5.05.5 5.05.5 5.05.5 5.05.5	5 6 1 3 3 16	52	5.2		1 3 1  7 4 1
29 30 31 32 33 37 39 40	66 120 33 33 71 38 64 76 142 36	25 39 11 28 22 9 22 26 46	20 37 11 23 22 7 22 26 45 13	20 37 11 23 22 7 22 26 45		4	4 2 2		000	1	20 36 9 24 17 9 20 26 42 13	10500 10500 9500 11000 12000 13500 14500 14000 10000	5.5 5.5 4.9 5.5 4.8 5.0 5.7 5.3 5.0	2 3 2 3 5 2		4.8		1 1 1 3 3 3
42 43 44 45 46 48 49 50	90 88 69 52 94 103 86 103 98	27 26 25 18 27 27 29 34 29	25 26 24 18 27 26 27 32 28 29	25 26 24 18 27 26 27 32 28 21	8	2 1  1 2 2 1	2 1  1 2 2 1			***	24 26 23 18 27 26 24 29 24	13000 11500 11500 11500 16000 12500 10000 9000 9500 8000	45.02.69.468.89 55.55.55.55.55.55	3  1 5 5 5 8	66 61	5.8 4.6 5.8 3.0		51 23 22 1
52 53 54 56 57 58 59 60 61	127 49 297 106 68 120 3 71 64	50 15 77 29 19 39 1 20 15	44 9 36 21 15 10 ••• 19 13	40 9 36 21 14 10 19 13 13	1	64 27 5 4 16	25 4 3 13 13 2 2	2 1 1 3	1 0	2 14 3	29 10 58 27 11 28 18 11 8	5000 5500 6000 7500 7500 5000 9000 10000	6.4 6.1 6.0 6.5 5.4 5.5 7.1	20 5 17 2 8 8 ***	55 46 45 44	4.2 4.0 5.3 5.8 5.0	1 2 2	2 1 8 3 2 3 3 4 4
66 68 69 73 74 75 76 78	171 59 34 80 14 67 39 55 66 70	58 16 9 19 4 19 10 21 23	55 16 9 19 16 3 15 23	52 16 9 19 16 3 15 23	3	3  2 7 6	2 6 6	1		1	29 14 7 13 15 6 14 23	7500 10500 11500 10500 9500 8500 12000 12500	65566 5555 66557 9	23 2 1 4	50	4.9		2 2 4 1 1 2
79	25	9	7	5	2	2	2	•••	•••	•••	3	•••	•••	6	50	4.2		
53 2 3 5 6 7 8 9	3006 92 157 224 58 53 20 74 59	922 33 52 69 18 12 7 24 21 27	768 32 51 69 16 10 6 18 21 26	737 32 51 69 16 10 6 18 21	31	121 1 1  2 2 1 6	107	14	0 1 7 0 0 0 1 0 0 0 0 0 0 0 0 0 0 0 0 0 0	33	667 21 38 48 9 2 20 17 21	8000 9500 9000 9500 7000 5500 5500 8000 9500	5.2 6.2 6.2 5.4 5.1 5.9 5.4	216 12 13 21 8 3 5 3	52 64 57 63 46 70	4.7 4.5 4.8 4.3 6.0 4.8	129	3
11 12 13 14 16	79 49 81 20 136	28 15 27 8 37	28 15 24 4 33	28 15 24 4	•••	3 4 4	 3 4	•••	•••	•••	21 10 26 4 30	7500 9000 7500 9000	5.5 5.5 5.7	6 4 ••• 3 7	58	5.8	1	 5

## Toledo, Ohio

#### Table 2.—CHARACTERISTICS OF HOUSING UNITS, BY BLOCKS: 1960—Con.

<del>12.00.00.00.00.00.00.00.00.00.00.00.00.00</del>		· · · · · · · · · · · · · · · · · · ·		All housin	g units	by condit	ion and p	lumbing					Оссі	pied hou	sing units		,	
				Sound			Deteri				Ow	ner occupi	ed	Ren	ter occup	ed		1.01
Blocks within census tracts	Total popu- lation	Total	Total	With all plumb- ing	Lack- ing some or all	Total	With all plumb- ing	Lack some facili	or all ties	Dilap- idated	Total	Average value	Aver- age num- ber	Total	Average con- tract rent	Aver- age num- ber	Occu- pied by non-	or more per- sons
		<u>.</u>		facil- ities	facil- ities		facil- ities	With flush toilet	No flush toilet			(dollars)	of rooms		(dollars)	of rooms	white	room
17**** 18*** 21*** 22*** 23*** 24*** 25*** 26*** 27***	120 158 53 83 77 26 150 85 44 48	39 38 19 36 17 8 40 26 15	36 35 18 33 3 2 19 10 7	36 35 18 33 3 2 19 8 6	2	32 1 3 9 3 18 8 6	32 1 2 8 3 15 7 4 1	1 1 3 1 2		1 5 3 8 2	38 33 18 25 12 3 23 17 9	8500 9000 7000 7500 4000 4500 4500 6500	6.0 5.8 5.5 6.3 5.7 5.1 5.6	5 19 5 14 8 5 4	66 42 52 46 43	6.0 4.3 5.8 6.0 4.3 3.8	11 2 36 19 9	26 12 51 42 23
29 30 31 32 36 37 38 41	69 24 36 101 86 25 33 40 99	17 9 8 23 24 6 11 8 27 37	13 9 8 22 24 4 4 26 25	13 9 8 22 24 4 3 26 24	1	4 1 2 3 4 1·	4  1 2 3 4 1	•••		4	14 9 6 17 23 5 8 5 22 27	7000 8000 10000 9500 11500 8500 7500 6000	5.6 5.9 6.5 5.6 5.3 6.0 6.1 6.1	3 5 1 3 5 7	60  56 50	5.6  5.6 4.7	6 1 15	1 1 2 3 2 2 3 1 7 2
43 44 45 46	107 104 44 44	53 37 16 18	40 31 16 15	20 31 16 9	20.	7 6 •••	5 6 	2	***	:::	26 14 10	7500 8500 8500	5.5 5.3 5.6	11 2 5	45 42	4.9 3.8	•••	1
54 5 6 7 9 10 12	*5776 118 85 100 125 232 150 27 85 *224	1985 40 29 33 48 79 59 27	1607 25 23 27 34 74 58 7 19	1583 25 23 27 32 72 58 7 19	24	344 11 3 6 14 5 1 2 8 11	319 11 3 6 14 3 1 2 8	25	•••	34 4 3	1124 25 18 22 26 38 22 4 10	8000 8000 7000 6500 8000 7000 10000	6.0 6.2 5.8 6.4 6.2 6.4 5.6	752 8 6 8 19 35 37 5 17	65 53 57 55 53 53 55 56	5.0 5.3 5.6 5.0 4.7 4.5 4.4 6.2 5.0		103 4 4 1 2 4 3 1 2 3
14 15 16 17 19 20 21 22	138 111 130 139 182 *197 120 211 62 294	47 36 49 41 62 74 44 68 19	35 20 34 39 61 71 33 60 17 88	35 20 33 39 58 71 30 58 17 88	3 2	12 15 12 2 1 3 11 7	12 14 10 2 1 3 8 7 1 20	1 2		1 3	25 26 27 29 37 36 24 47 16	7000 8000 8000 7000 9500 8000 8500 8500 7000 7500	5.8 6.1 6.0 6.3 6.5 5.8 5.7 6.3 5.9	21 8 15 11 23 34 19 17 3	59 49 50 47 60 59 44 55	5.3 6.0 5.3 6.3 4.9 4.6 4.6 5.4		2 3 3 2 1 1 2 2 1 3
24 25 26 27 28 29 31 32 33	221 18 *102 150 140 155 213 97 28 133	61 46 47 47 49 76 38 9	51 46 29 37 20 72 36 6	51 46 29 37 20 71 35 6	1	10 22 10 29 4 2 3	19 25 4 2 3	3 1 4	•••		33 16 28 29 34 44 21 2	7500 7500 7500 7500 7500 7500 7000	6.7 6.1 6.3 5.7 6.1 5.9 6.1	25 21 16 12 29 16 7	44	4.8 5.0 6.1 4.8 4.8 5.3 4.1		5 1 4 3 3 4 3
34 35 36 37 38 40 41 42	136 121 170 122 87 109 87 97 50	47 44 58 45 27 38 32 31 20 26	47 36 48 33 21 31 32 29 17	47 36 46 32 21 30 30 29 17 22	1 2	8 9 8 2 7  2 3	89 82 7 23 2			1 4 4 	29 31 37 27 22 24 16 17 9	9000	6.0 5.7 5.3 5.9 5.6 6.2 5.8	11 16 12 9	57 57 52 48 61 57	5.1 4.7 5.7 4.1	•••	3 1 3 2 2 2
44 45 46 47 48 50	87 99 213 218 65 **33	31 31 72 71 28	25 21 30 61 28 6	24 21 30 59 28 6	2	5 10 42 5	5 10 39 5	3	***	5	21 20 35 40 11 4	8000 7000 7000 8000 9500	6•2 5•9 6•2	32 27	53 51 53 62	5.4 4.7 5.2 5.0	•••	2 1 7 5
55 2 3 4 5 6 8	*10352 207 63 11 69 20 200 106 81 103	3228 74 17 4 27 7 61 26 22 23	7 61 26 22	3000 67 15 23 7 61 26 . 22 23	14	194	184 5 1	•••	1	20	2773 54 17 22 3 53 24 18	11500 12000 13000	5.6 5.6 5.5 5.2 5.1 5.6	12 1 2 2 3 4	57	4.7	•••	216
10 11 12 13	111 86 66 25	27 22 15 11	15	27 22 15 11	:::	•••	•••	•••	•••		25 17 15 11	13500 13500	5.1	3	:::		•••	5 4 4

# Table 2.—CHARACTERISTICS OF HOUSING UNITS, BY BLOCKS: 1960—Con.

				All housi	ng units	by condit	ion and p	lumbing					Occi	ipied hou	sing units			
_				Sound			Deteri	orating			Ow	ner occupi	ed	Ren	iter occup	ied	,	122
Blocks within census tracts	Total popu- lation	Total	Total	With all plumb-	Lack- ing some	Total	With all plumb-	Lac some facil		Dilap- idated	Total	Average value	Aver- age num-	Total	Average con- tract	Aver- age num-	Occu- pied by non-	or more per- sons
				ing facil- ities	or all facil- ities		ing facil- ities	With flush toilet	No flush toilet			(dollars)	of rooms	10.0.	rent (dollars)	ber of rooms	white	per room
14 15 16 17 18 20	77 84 11 16 12 30 18 22	22 29 6 7 5 10 4	22 24 5 6 5 10 6	22 24 5 6 5 10		5	5	1		1	18 21 4 6 3 9	11500 10000 6500 7000 8000	4.6 5.9 4.8 5.1 5.8	3 4 1 1	•••	*** *** *** ***	0 4 T	2 2
23	11 20	5 10	5 9	5 8	1	1		1	•••	:::	4 8	6500	4.9	1	•••	• • • •	***	***
24 25 26 27 29 30 31 32	18 63 28 29 17 90 24 59 46 41	7 24 8 10 7 30 7 19 16 17	7 23 7 10 7 29 7 16 16 16	7 23 7 9 7 29 7 16 16	1	1 1 2 2	1	1		1	5 15 8 7 20 6 14 11	17500 7500 7500 7000 8000 14500 9500 9000	5.10.60.62.50.4 5.55.55.55.55.55	7 4 5 3	53	4.9		2 2 1 1
34 35 36 37 38 39 40 42 44	117 93 13 **56 88 197 27 78 124	43 32 60 30 60 7 21 39	41 17 4 15 26 56 7 21 38 16	40 17 4 15 26 56 7 21 38 16	1	14 22 5 4 ••••	1 13 1 5 4 4	1 1	0 0 0 0 0 0 0 0 0 0 0 0 0 0 0 0 0 0 0	1	25 21 4 12 22 44 6 21 38 16	9000 10000 8000 12000 13000 22000 14500 17000 15500	5.45 5.5 5.1 5.1 5.3 5.3 5.3 7	15 9 2 7 7 13 1	61 54 53 50 48	4.6 4.4 4.6 4.1 3.8	1	3 1 1 4 5 1 3
45 47 49 50 51 52 53	49 7 22 15 16 19 13 8 58 78	17 3 7 7 9 10 7 4 21	14  7 7 9 10 7  21 21	14 7 6 9 10 6	1	3		000	6 6 6 6 6 6 6 6 6 6 6 6 6 6 6 6 6 6 6		11 6 6 9 10 6	14500 12500 15000 27000 16000 13000 19500	5.3 5.3 4.6 4.7 5.5 5.3	5	63	4.4		***
56 58 59 60 61 62 63 65	32 4 138 50 43 28 61 34 35	12 49 19 13 9 18 14 14	12 44 19 8 7 16 9	12 44 19 8 7 16 9			5 4 2 2 5 2 4	0 0 0 0 0 0 0 0 0 0 0 0 0 0 0 0 0		1	9 47 16 9 17 9 11 4	10000 12500 11000 6500 9500 7500 9000 9000	7 · 0 9 3 2 6 8 0 · · 5 5 5 4 5 · · · · · · · · · · · · ·	2 4 1 4 1 1	•••			4
67 68 69 70 71 72 73 74	41 14 28 54 47 218 53 48 35	16 4 14 15 16 66 12 13 9	10 6 9 6 53 6 6 3	10 6 9 6 53 6 6 3		5 8 5 10 12 6 5 5	8 5 10 12 6 6			1	11 6 15 11 53 10 8 8	7000 8000 11500 6500 6500 15000	5 - 5 5 5 5 5 5 5 5 5 5 5 5 5 5 5 5 5 5	5 4 11 2 5	56 69 48	5.4  5.1  4.6		
77 78 79 80 81 83 84 85	42 7 66 11 72 2 60 73 16	16 2 23 4 21 17 20 4 5	• • • •	16 23 20 17 20	1						16 17 21 15 20	15000 19500 13500 14500 15500	4.6 5.5 5.7 5.3 5.2	2	•••	5.0		3
87 88 90 91 93 95 96	86 125 74 114 67 65 89 113 34	32 38 21 36 24 23 23 32 11	38 21 35 24 23 23 32	32 38 21 35 24 23 22 31 11	1	1	1				30 38 19 30 22 19 23 31 9	17000 15000 14500 12500 12000 15000 15000 12000	55555555555555555555555555555555555555	1 2 6 2 3 1 2 2	57	5.0		1 2 1
97 98 99 100 101 102	**159 36 71 23 74 98	41 11 19 12 20 30	41 11 19 11 18 30	41 11 19 11 18 30	***	1 2	1 2	•••	* * * * * * * * * * * * * * * * * * *	•••	38 11 18 10 19 27 13	13000 14500 16500 22000 16500 15000	5•4 5•8 5•7 5•6 5•4	1 1 3 7	***	3.6	0 0 0 0 0 0 0 0 0 0 0 0 0 0 0	3

#### Toledo, Ohio

#### Table 2.—CHARACTERISTICS OF HOUSING UNITS, BY BLOCKS: 1960—Con.

				All housir	g units	by condit	ion and p	lumbing	····				Occu	pied hou	sing units			
				Sound			Deteri	orating			Ow	ner occupie	ed	Ren	ter occup	ied		1.01
Blocks within census tracts	Total popu- lation	Total	Total	With all plumb- ing facil- ities	Lack- ing some or all facil- ities	Total	With all plumb- ing facil- ities	Lacl some facil With flush toilet	orall	Dilap- idated	Total	Average value (dollars)	Average number of rooms	Total	Average con- tract rent (dollars)	Average number of rooms	Occu- pied by non- white	or more per- sons per room
104 105 106 107 108 110 111	98 19 45 53 51 197 96 102 22	32 6 16 18 16 61 31 34 8	32 6 16 18 16 60 31 34 8	32 6 16 18 16 60 30 34 8	1	1	1		0 0 0 0 0 0 0 0 0 0 0 0 0 0 0 0 0 0 0	•••	29 6 15 18 15 55 28 32 7	15500 18500 17000 14500 15000 13000 12500 16500 13500	5.7 5.5 4.9 5.5 5.1 5.0 4.0 5.4	2  1 5 2 1	75	5.0		1 1 4 3 2
114 115 116 117 118 120 121 122	51 387 152 133 131 28 130 7 8 109	16 131 45 41 52 10 38 43 34	16 127 42 38 47 10 37	16 127 42 38 47 10 37		3 3 5	4 3 3 5		0 0 0 0 0 0 0 0 0 0 0 0 0 0 0 0 0 0 0		12 113 39 35 43 10 38	14000 14000 15000 12000 10500 16000 15000	5.7 5.1 5.5 5.4 5.2 5.2 5.2	3 15 6 4 6	74 72	4.6 4.8 4.2		1 3 1 2 4 4
124 125 126 127 128 130 131 132	103 191 41 49 90 96 122 86 109 108	31 56 14 20 28 28 32 23 28 28	31 52 14 20 28 28 32 23 28 27	30 52 14 20 28 28 32 22 28 27	1	1	4	•••	000		27 54 13 19 28 28 32 20 26 28	15500 19500 17000 14000 14000 13500 13500 14000	5.4 5.5 4.6 5.1 4.8 4.8 4.9	2 2				22 1 4 2 2 2 4 3
134 135 136 137 138 140 141 142	45 76 82 78 40 13 98 88 73	12 23 25 22 25 13 8 27 23	12 23 25 22 25 11 5 26 23 23	12 22 25 22 25 11 4 26 23 23	1	2 2 1	2 2 1		***	1	12 22 24 22 22 21 11 6 25 20 22	15000	4.9 4.7 5.5 5.6 5.2 5.1 4.8 5.0	3 2 1 2 3			1	2 3 1 2 1
144 145 146 147 148 150 151	86 90 132 7 8 20 121 134 248 **13	25 25 33 2 3 4 35 34 80	24 25 30 35 35 34 76	24 25 30  35 34 76		1 3 	3				25 27 27 35 34 72	19000	4.7 4.5 5.3 5.1 5.1 5.3	6	•••			2 4 3
155 156	4 88	30	15	15			7	2	***		3	•	***	17	48		:::	4
56 2 6	6 3 3	2 1 1	•••			•••		•••		•••			:::	•••			•••	***
57 2 6 8 9 10 11 12	5161 13 14 98 114 97 79 85 322 164	1560 7 4 27 26 25 24 23 88 41	27		15	20	17	2	1	1		12500 12000 12000 11500 12000 15500	5.4 5.3 5.3 5.3 5.0	3				2 3 1 3 1 6 7
14 15 16 17 18 20 21 22	99 151 71 88 109 84 70 77 102	28 41 20 23 28 27 20 22 25 25	23 28 27 20 22 25	22 25				4 0 2 0 0 0 0 0 0 0 0 0 0 0 0 0 0 0 0 0 0	000		28 41 15 26 26 18 19 25	17500 15000 16000 16500 15000 15000 16000 16500	5.0 5.8 5.7 5.7 5.3 5.2 5.9	22 22 22 22 22 22 22 22 22 22 22 22 22	83	4.0		1 2 1 2
24 25 26 27 28 30 31	69 77 101 96 85 262 184	21 22 29 28 25 100 50	21 22 29 28 25 91 47	29 28 25 84 47 45	7	6	3 3 7	2	.,.	:::	17 29 26 24 89 47	15000 14000 15000 14500 14000 14000	5.5 5.4 5.5 5.3 4.2 5.4	10	53	3.5		1 .4

# Table 2.—CHARACTERISTICS OF HOUSING UNITS, BY BLOCKS: 1960—Con.

				All housin	g units l	oy conditi	ion and n	lumbing					Occu	pied hou	sing units	-		
			<u>`</u>	Sound			Deterio				Ow	ner occupio	ed	Ren	ter occupi	ed .		1.01
Blocks within census tracts	Total popu- lation	Total	Total	With all plumb- ing	Lack- ing some or all	Total	With all plumb- ing	Lack some facili	or all	Dilap- idated	Total	Average value (dollars)	Aver- age num- ber	Total	Average con- tract rent	Aver- age num- ber of	Occu- pied by non- white	or more per- sons per
				facil- ities	facil- ities		facil- ities	flush toilet	flush toilet	_		(donars)	of rooms		(dollars)	rooms		room
33 34 35 36 37 38 41 42	97 90 84 92 92 79 76 84	30 28 28 27 28 27 22 29 26 32	30 28 28 26 28 27 21 29 26 32	30 28 28 26 28 27 21 29 26 32		1	1	000			30 28 27 25 28 27 20 25 25	13500 13000 13500 14000 13500 14500 14500 14500 13000	4.9 4.7 5.3 5.7 5.1 5.1 5.4 5.2 5.1	2 3 1				2 1 4 2 3
43 44 45 47 48 49 50 51	76 79 79 85 82 115 90 111 110	28 27 27 28 31 32 34 35 38 45	28 27 27 28 31 32 33 35 38 45	28 27 27 28 31 32 31 35 38 45	2	1	1				25 25 25 25 20 29 24 33 33	14500 13500 14000 13000 13500 13500 12000 13000 14000	5.1 4.7 5.7 5.7 5.3 5.5 5.3 5.0	2 1 3 11 2 9 1 4	73	4.3 4.1 		
50 2 3 4 7 8 10	2109 282 20 47 228 45 52 160	588 70 5 13 68 14 16 41 37	68 5 13 67 14 16 41 37	582 68 5 13 67 14 16	1	1	1			•••	551 70 5 12 63 5 16 39 34	22000 19500 17500 20000 26000 22000 18500 17500 19000	5.9 5.2 6.0 6.4 5.8 6.1 5.9 5.9	28 1 2 9	197	5.3  4.2		1
12.,. 13 14 15 17 18 20	183 145 160	43 18 11 50 43 47	14 42 43 18 11 50 43	25 14 41 43 18 11 50 43 47	1	1 1	1 1	•••	•••		23 15 39 41 18 10 47 43 45 6	19000 18000 22000 22000 27000 19000 21000 26000 26000	5.9 5.8 5.7 6.0 5.7 5.4 5.9 5.7 5.7	3 1 1 3 3	•••			
23	15	5	5	5	•••		•••	•••		•••	5	•••	5•6	•••	•	•••	•••	·  •
61 2 3 4 5 6 8	68 81 75 92 84 75	18 26 23 26 20 19	18 26 23 26 20 20 19 14	18 26 23 26 20 19 14	2	2	2			3	860 18 24 23 24 19 19 13	18000 14000 13500 15000 16000 11000		2 1				
10 11 12 13 14 15 16 17 18	82 44 77 84 46 100 9	2 26 3 27 8 27 6 2 6 3 1 3	5 26 7 17 2 22 4 18 1 18 1 31 1 30 2 32	25 17 22 24 18 18 21 31 30	1	1	1		0 0 0		19 23 17 21 31 31 27	17000 19000 22000 23000 20000 18500 20000	5.5 5.8 5.5 5.2 5.7 5.7 5.7					
20 21 22 23 24 25 26 27	. 6 . 5 . 10 . 4 . 2 . 3	1 2 7 1 6 1 5 5 5 5 5 9 1	1 2: 5 1: 8 1: 4 3: 3 1:	1 21 5 15 8 18 4 33 5 13 9 9 2 12 4 54							16 31 12 12 12 52	14000 12500 13000 20000 25000 18000 17500	6.1 5.2 5.2 5.7 5.7 5.3 5.8 5.3		2			1
30 31 32 34 35 36 37 38	18	5 1 14 3 14 3 12 2 14 3 15 2 16 1	1 5 1 8 1 1 8 8 4 1 1 8 2 1 3 3 2 1 2 8 1 3 3 3 3 1 1 8 3 3 3 3 3 3 3 3 3 3 3	B 16 B 46 O 30 B 26 3 33 O 20 B 6	3						10 46 28 27 31 19	16000 19000 15000 15000 15000 16000 16500	5.8 5.8 5.3 5.3 5.4 5.2 6.3 5.7		1	3.	6	
62	*232			6 67: 4 3	5	1		3							5 8	i i		

#### Toledo, Ohio

# Table 2.—CHARACTERISTICS OF HOUSING UNITS, BY BLOCKS: 1960—Con.

				All housin	g units l	y conditi	on and p	umbing						<u> </u>	sing units			
Blocks within	Total			Sound With all	Lack-		Deterio With all	Lack	orall [	Dilap-	Ow	ner occupie	Aver- age	Ren	Average	Aver-	Occu- pied by	1.01 or more per-
census tracts	lation	Total	Total	plumb- ing facil- ities	some or all facil- ities	Total	plumb- ing facil- ities	Facili With flush toilet	No flush toilet	idated	Total	Average value (dollars)	num- ber of rooms	Total	tract rent (dollars)	num- ber of rooms	non- white	sons per room
2 3 4 5 6 7 8 10	399 113 129 168 161 6 189 **100	127 38 37 46 44 3 47 18 36 48	126 38 37 46 44 *** 47 18 36 48	126 37 37 46 44 47 18 36 48	1	1					105 35 36 45 35 45 15 32 39	17000 16000 16000 18500 17000 17500 17500 17500	5.9 5.6 6.1 6.6 6.1 6.2 6.7 6.4 5.9	19 3 1 1 8  2 2 3	92  95  79	4.9		7 4 4 3 3
13 14 15 16	145 179 69 147 137	36 41 27 57 39	36 41 26 57 39	36 41 26 57 39	•••	1	1	•••	0 0 0 0 0 0 0 0 0 0 0 0	•••	30 34 22 32 25	18000 17500 16500 15500 16000	6•2 6•2 5•8 5•5 5•9	6 6 3 25 13		5.8 6.0 3.9 4.9	***	
2 3 4 5 6 7 8	4508 140 103 82 97 87 102 100 98	1528 41 32 27 31 30 34 30	1527 41 32 27 31 30 34 30 32	1527 41 32 27 31 30 34 30 32	•••	1	1		*** *** *** *** ***		1213 36 29 22 24 23 31 29 25	16000 15000 15000	5.8 6.1 5.9 5.7 5.8 5.7 6.0 6.1 5.9	281 4 2 5 7 6 1 1 6	227 98	5.7		25
11 12 13 14 15 16 17 18	77 124 82 94 125 64 108 106 69	31 34 21 33 32 29	29	21 39 29 31 34 21 33 32 29 26					•••		177 34 25 25 32 20 28 28 22 22	16000 16000 16000 16000 19000 16500 17000 16500	5.7 5.8 6.1 6.0 5.8 6.3 6.0 5.9	5 4 4	93	5.4		• •
21 23 24 25 26 27 28 29	250 47 86 76 145 129 121 130 152	17 30 24 46 45 42 59	17 30 24 46 45 42 59	76 17 30 24 46 45 42 59 64		1				•••	72 16 20 24 37 40 38 39	16500 16000 17000 17500 17500 18500 22000 17000	6.0 5.8 5.9 6.1 6.1 6.2 5.3	16 16 22 28	214	5.4 5.4 4.5 4.5		
31 32 33 34 35 36 37 38		39 15 22 18 31 47 59	39 15 22 18 31 47 59	22 18 31 47 59								16000 15500 16500 16500 16500 17500 18500 7 17500	5.6 4.8 5.9 5.7 5.8 5.6 5.6	2 <sup>-</sup> 2- 3	1 111	4-1 4-3 1 3-9		
41 42 43	105	7 32 5 36	32 36	32 36	:::		:::			:  :::	3	19500	5 • 6	5 1 1	3 1 9 4	6 5.	2	:  '
1 2 3 4 5 6 7	7: 7: 7: 7: 8: 5: 6:	24 25 25 25 27 11 12 14	24 22 25 25 25 25 24 24 24 24 24 24	24 25 25 24 18 22							2 2 2 2 2 1 2	1 19000 19000 1 18500 5 18500 4 18500 7 23000 0 18500 3 14500	6 · 6 · 6 · 6 · 6 · 6 · 6 · 6 · 6 · 6 ·	1 0 0 0 0 0 0 0 0 0 0 0 0 0 0 0 0 0 0 0	3			
10 11 12 13 14 15 16 18	66 9 11 8 7 9	0 16 6 1 2 2 6 2 7 2 6 2 2 2 2 2 2 2 2 2	8 18 8 17 5 25 9 26 6 26 5 25 3 27 2 22	1 15 2 2 2 2 2 2 2 2 2 2 2 2 2 2 2 2 2 2 2	5						2 2 2 2 2 2 2	5 14500 4 15500 7 15500 5 16500	5. 5. 5. 5. 5. 6. 6. 5.	3 4 6 8 9 4 2 9				
20*** 21*** 22*** 23***	8 7 7	6 2 5 2 9 2	4 24 1 2:	1 2: 1 2: 5 2: 7 2:	4 1 5 7						2 2 2	2000 1 1950 3 2000 5 1900 5 1900	0 6. 0 6.	3	2 2 2			:  :

#### Table 2.—CHARACTERISTICS OF HOUSING UNITS, BY BLOCKS: 1960—Con.

				All housi	ng units	by condi	tion and p	lumbing					Осе	upied hou	sing units			
		,		Sound			Deteri	orating			Ov	vner occupi	ed .	Rer	iter occup	ied	<u> </u>	1.01
Blocks within census tracts	Total popu- lation	Total	Total	With all plumb- ing	Lack- ing some or all	Total	With all plumb- ing	some facil	king or all lities	Dilap- idated	Total	Average value	Aver- age num- ber	Total	Average con- tract	Aver- age num- ber	Occu- pied by non-	or mare per- sons
				facil- ities	facil- ities		facil- ities	With flush toilet	No flush toilet			(dollars)	of rooms	,	rent (dollars)	of rooms	white	roon
25 26 27 28 29	83 113 75 84 90	22 30 24 27 26	22 30 24 27 26	22 30 24 27 26	•••	•••		•••	•••	•••	20 30 23 25 25	19500 19500 20000 19500 16500	6.3 6.1 6.1 5.7	1 1 2	***		***	•
30 31 32 33	17 77 41 33 44	9 32 12 7 14	9 31 12 7 14	8 25 12 7 14	1 6	***	•••	***		1	5 26 9 7 14	15000 15000 14000 19000	5•2 4•4 5•8 4•9 5•7	2 5 3	•••	4.6	***	•
35 36 37 38 39 40	84 34 92 77 85 80 266	26 18 27 24 28 28 138	26 18 27 24 28 28 138	26 18 27 24 28 28 138	•••	• • • • • • • • • • • • • • • • • • • •	•••	•••	0 0 0 0 0 0 0 0 0 0 0 0	•••	26 1 23 22 24 23 32	19500 20000 21000 20000 19500 23000	6.0 6.0 5.9 6.3	17 3 1 3 3	114	4.0		
42 43	105 125	29 43	29 43	29 43	•••	• • •	:::		•••		27 26	19500 20000	6•1 5•8	2 16	106	4.5	,* * *	,
5 2 3 4 5 6 7 8	*616 34 47 45 53 53 53	224 12 16 18 1 12 16 13 58	224 12 16 18 12 16 13 58	224 12 16 18 12 16 13 58	•••		•••				155 9 11 10 11 13 12 41	20000 19000 21000 19000 20000 22000 22000 22000	6.0 6.2 6.3 6.3 6.3 6.3	60 3 5 7	87 93 119	3.4 4.3		
10	91 43 44	34 30 14	34 30 14	34 30 14	:::	***		•••	• • • •	***	26 9 12	19000 12000 23000	5•3 4•1 7•2	21	74 74	3.8 2.2	•••	:
7	1278	424	424	423	····		•••	•••	• • • •	•••	413	14000	4.4	в.	110	4.0	•••	•
1 2 3 4 6 7 8 9	175 42 60 92 74 37 9 52 151	51 11 18 27 26 10 2 14 45	51 11 18 27 26 10 •••	51 11 18 27 26 10	1						49 11 18 25 24 10 •••	16500 18500 15000 14500 8500 17000 15000 14500	4.5 5.2 5.3 5.2 5.4 5.4 5.4 4.5 4.5 4.5	1 2				•
11 12 13 14 15 16	61 29 45 82 47 50 272	19 8 12 22 17 17 125	19 8 12 22 17 17 125	19 8 12 22 17 17 125	•••		•••				19 8 12 21 15 17 123	15500 15500 15000 14000 11000 14500 11500	4.2 4.8 4.5 4.9 4.7 4.3 3.6	1 1 2	•••	•••		
1 · · · · 2 · · · · 4 · · · · 5 · · · · 6 · · · · 7 · · · · 8 · · · · 9 · · ·	1747 77 74 66 118 87 79 75 53 253	552 21 21 23 30 19 22 21 17	546 21 21 23 30 19 22 21 17	539 21 21 23 30 19 22 21 17 116	7	6	5		1		477 21 18 21 30 19 20 18 16 80	15500 14000 15000 13500 14500 14500 14500 14500 17500	4.9 5.2 5.1 5.5 5.3 5.3 5.8	56  2 2  1 1 1 36	65	3.6	1	•
10 11 12 13 16 17 18	271 51 66 41 139 83 59 52 103	77 22 19 10 39 26 19 16 27	76 22 19 10 39 26 19 16 27	76 17 19 10 39 26 19 16 27	5	1	1				75 16 18 10 33 24 18 14	19500 13500 14000 14500 15000 15500 14000	4.9 4.6 4.8 5.2 5.1 5.4 5.4 5.6	5 2 1		4 • 4 • • •		
1 2 3 4 5 6 8	*3567 30 230 61 105 9 49 58 83	976 12 61 16 37 5 12 19 21	966 12 59 16 37 52 19 21	966 12 59 16 37 5 12 19 21		10	1	1			933 11 58 15 35 4 11 18 21	17000 13500 13000 13000 14000 17000 15000 16500 14500	5.4 5.5 5.0 5.1 4.9 6.1 5.5 5.5	26 3 1 1 1	98	5.2	1	
10 11 12	56 117 162 75	17 31 39 17	17 30 39 17	17 30 39	•••	1	•••	1	• • •		15 29 39 17	16000 15000 14500 21000	5.3 5.6 4.9 5.3	2 2	•••		***	,

# Toledo, Ohio

# Table 2.—CHARACTERISTICS OF HOUSING UNITS, BY BLOCKS: 1960—Con.

-		T		All housi	ng units	by condi	tion and 1	olumbing			Ī	·	Occ	upied hou	sing unit	<del></del> -		
D1 1				Sound			Deter	iorating		Ţ	0.	wner occup			nter occup		Τ	T
Blocks within census tracts	Total popu- lation	Total	Total	With all plumb- ing	Lack- ing some or all	Total	With all plumb- ing	some faci	king or all lities	Dilap- idated	Total	Average value	Aver- age num-	Total	Average con-	Aver- age num-	Occu- pied by non-	1.01 or more per- sons
				facil- ities	facil- ities		facil- ities	With flush toilet	No flush toilet			(dollars)	of rooms	l otal	rent (dollars)	of rooms	white	per room
14 15 16 17 18 20 21 22	50. 62 57 88 34 21 37 18 28	16 18 17 25 12 6 10 5	16 18 17 25 12 6 10 5	16 18 17 25 12 6 10 5 10	•••	0 0 0 0 0 0					14 17 17 24 11 6 10 5 9	19500 23000 24000 21000 25000 24000 25000 19000 26000 22000	4.90 6.1 5.5 6.2 5.7 6.4 5.5 6.8	1	•••	***	   	2
24 25 27 28 30 31 32 34	38 140 71 104 119 49 91 59 96	11 36 20 27 29 14 25 17 24	11 36 20 27 29 14 25 17 24	11 36 20 27 29 14 25 17 24				0 0 0 0 0 0			11 35 20 26 29 12 23 17 24 33	20000 16000 17000 15500 14000 15000 16000 17000 18000 16500	5.15.55.55.55.55.55.55.55.55.55.55.55.55	1		***		2 2 3
35 36 37 38 40 41 42 43	30 31 36 48 50 17 38 35 62 37	9 12 10 15 15 7 13 7 16	9 12 10 15 15 7 12 7 16	9 12 10 15 15 7 12 7 16	•••	1	1		0 0 0 0 0 0 0 0 0 0 0 0 0 0 0 0 0 0 0		9 11 10 15 15 6 9 6	21000 20000 21000 21000 20000 25000 23000 22000 21000 19000	5.7 5.55 5.4 5.8 5.8 5.8 5.8 5.8 7	1 3 1	4 4 4 4 4 4 4 4 4 4 4 4 4 4 4 4 4 4 4			1
45 46 478 49 50 51 53	42 25 113 97 95 84 11 59 86	12 7 27 26 26 20 2 17 20 18	12 7 27 26 25 18 ••• 17 20	12 7 27 26 25 18 17 20		1 2	1 2				12 7 27 26 24 18 16 20	25000 21000 16000 15000 13500 14000 16000 13500 15500	6.2 5.5 5.3 5.2 5.5 4.9 5.1	1				1 4 1 1 1 1 1 1 1 1 1 1 1 1 1 1 1 1 1 1
55 56	38 **70	11		11			:::		•••	:::	10	14000	4 • 4	•••	:		:::	***
72 2 3 4 5 7 8 9	2586 143 90 62 64 46 422 53 36	782 58 26 17 21 14 123 16 9	763 58 26 17 21 14 118 16 9	762 58 26 17 21 14 118 16 9	1	16	15	1		3	659 40 26 16 20 14 109 14	27000 30000 36000 30000 29000 32000 27000 21000 18000 35000	6.3 6.6 6.4 6.6 6.5 6.8 6.2 5.6 5.3 7.4	47 3	99	5.0	1	24
11 12 13 14 15 16 17 18 19 20	28 38 23 27 26 71 39 15	6 12 9 11 7 19 13 8 25	6 12 9 11 7 19 13 8 25 30	6 12 9 11 7 19 13 8 25							6 10 6 9 7 19 12 5 25	36000 30000 30000 28000 28000 29000 29000 30000 21000 18500	6.8 6.1 6.4 6.4 6.8 7.1 6.4 5.8	1 1 1 1 1 1 1 1 1 1 1 1 1 1 1 1 1 1 1 1	***			4
21 22 23 24 25 26 27 28 29	157 412 44 32 22 29 54 60 67 37	46 123 12 9 5 7 15 15	43 123 12 9 5 7 15 14 19	43 123 12 9 5 7 15 13 19	1	1	1				22 109 12 9 5 7 15 12 19 8	21000 28000 32000 28000 32000 36000 39000 28000 24000 30000	6.0 6.4 6.6 6.3 7.0 7.1 7.1 6.3 5.6	19 5	91	5.1		1
31	231	83	73	73	•••	, 7	6	1	•••	3	58	21000	5.7	5	•••	3.4	•••	5
73	•••	•••	•••	•••	•••	•••		•••	•••	•••	•••	•••	•••	***	***	•••	•••	
77 1 2 3 4 5	173 30 58 40 22 11	68 12 21 17 9 4	68 12 21 . 17 . 9	68 12 21 17 9	•••	•••	•••	• • •			66 12 20 16 9	40000 40000 42000 42000 42000 32000	7.2 7.0 7.2 7.9 7.4	1	• • •			

U.S. CENSUS OF HOUSING: 1960

Series HC(3)-321

CITY BLOCKS

# Warren, Ohio


Prepared under the supervision of WAYNE F. DAUGHERTY, Chief Housing Division



U.S. DEPARTMENT OF COMMERCE Luther H. Hodges, Secretary

BUREAU OF THE CENSUS

Richard M. Scammon, Director (From May 1, 1961) Robert W. Burgess, Director (To March 3, 1961)





# BUREAU OF THE CENSUS

RICHARD M. SCAMMON, Director (From May 1, 1961)
ROBERT W. BURGESS, Director (To March 3, 1961)

A. Ross Eckler, Deputy Director
HOWARD C. GRIEVES, Assistant Director
Conrad Taeuber, Assistant Director
Morris H. Hansen, Assistant Director for Statistical Standards
Charles B. Lawrence, Jr., Assistant Director for Operations
Walter L. Kehres, Assistant Director for Administration
Calvert L. Dedrick, Chief, International Statistical Programs Office
A. W. von Struve, Acting Public Information Officer

#### Housing Division-

WAYNE F. DAUGHERTY, Chief
DANIEL B. RATHBUN, Assistant Chief
BBULAH WASHABAUGH, Special Assistant
MILTON D. LIBBERMAN, Chief, Coordination and Research

Decennial Operations Division—GLEN S. TAYLOR, Chief Electronic Systems Division—Robert F. Drury, Chief Field Division—Jefferson D. McPike, Chief Geography Division—William T. Fay, Chief Population Division—Howard G. Brunsman, Chief Statistical Methods Division—Joseph Steinberg, Chief

Library of Congress Card Number: A61-9347

#### SUGGESTED CITATION

U.S. Bureau of the Census. U.S. Census of Housing: 1960. Vol. III, City Blocks.
 Series HC(3), No. 321.
 U.S. Government Printing Office, Washington, D.C., 1961.

For sale by the Superintendent of Documents, U.S. Government Printing Office, Washington 25, D.C. or any of the Field Offices of the Department of Commerce - Price 25 cents.

Warren, Ohio

Table 1.—CHARACTERISTICS OF HOUSING UNITS, FOR THE CITY: 1960

Subject	Number	Percent	Subject	Number	Percent
All housing units	19,161	1.00.0	Occupied housing units—Con.		
CONDITION AND PLUMBING		•	COLOR		
Sound With all plumbing facilities Lacking some or all facilities Deteriorating With all plumbing facilities Lacking some or all facilities With flush toilet Dispidated	15,653 514 2,493 2,177 316 306	84.4 81.7 2.7 13.0 11.4 1.6 0.1 2.6	White	16,533 1,732 16,637 1,628	90.5 9.5 91.1 8.9
Occupied housing units	18,265	100.0	Owner occupied	5.7 4.0	•••
TENURE			VALUE AND RENT	-	
Owner occupied	11,967 6,298	65.5 <b>34.</b> 5	Average contract rentdollarsdollars	14,800 61	•••

NOTE .-- On the map for Warren approximately 620 blocks are identified.

Table 2.—CHARACTERISTICS OF HOUSING UNITS, BY BLOCKS: 1960

				All housi	ng units	by condit	ion and p	lumbing					Оссі	pied hou	sing units			
Blocks				Sound			Deteri	orating			Ov	ner occupi	ed	Ren	ter occup	ied		1.01
within block number- ing areas	Total popu- lation	Total	Total	With all plumb- ing facil- ities	Lack- ing some or all facil- ities	Total	With all plumb- ing facil- ities		king or all lities No flush toilet	Dilap- idated	Total	Average value (dollars)	Average number of rooms	Total	Average con- tract rent (dollars)	Average number of rooms	Occu- pied by non- white	or more per- sons per room
1 2 3 4 5 6 7	*33556 292 193 101 78 212 177 70 12 44	10811 105 56 33 22 67 51 21 4	9247 104 55 33 25 44 14 12	8971 104 56 33 21 56 44 14	276	1238 1 1 1 1 11 4 7	1036	197	5	326	6879 96 49 29 18 47 43 21	15500 11000 11500 11000 11500 11000 8000 8	5.0 4.9 4.9 4.7 5.45 5.45 5.0	3495 5 5 4 4 17 6	61 78 78 64 55	4.0 4.4 4.0 4.0 4.2	975	880 14 7 1 2 7 10 2
10 11 12 13 14 15 16 17 18	23 30 36 84 65 60 132 126 118	7 8 16 21 17 17 38 38 39	7 8 15 10 17 36 38 39 42	7 8 15 18 10 17 36 38 39	•••	12 6 2	1 2 4	2	000	1 1 	7 8 13 16 9 11 33 35 36 30	9000 9500 10500 9000 9500 12500 13000 11500	54.68.220.904.5 54.565.455.5 55.55		53 68	3.9	14 9	241
20 21 23 24 25 26 27 28,	19 265 130 129 180 117 111 164 184	639 739 44 58 54 60 5	6 71 38 42 50 30 27 45 55 1	6 71 38 42 50 30 45 45 1	1	1 1 1 4 8 1 1 7	*** 1 1 *** 8 1 1 7	400		1 	4 66 36 37 45 30 25 38 41	16000 10500 12000 12500 9500 9000 7500	5.17 5.44 5.45 5.47 5.47	1324763892	60 77 65 51	4.7 4.5 5.8 3.3	1 6 2 6	7 4 3 1 3 6 6
30 31 32 34 36 40 41 42	78 77 109 26 57 201 46 46 103 39	24 28 32 8 17 54 15 13 12	24 28 26 17 54 15 15 15 12	24 28 27 6 17 54 15 13 30	1	2	2				15 23 21 6 13 54 13 12 28	11500 10500 12000 9000 12000 17000 25000 23000 24000 25000	5.45 5.45 5.40 5.60 5.50 5.50 5.50 5.50 5.50 5.50 5.5	8 4 0 2 4	69	4.B		1 5 1 3
44 45 46 48 49 51 52	30 53 84 87 90 208 193 *197 74 75	10 29 34 25 66 65 66 24 27	10 20 34 25 65 47 27	10 20 29 34 25 66 55 47 24 27	1	9	8 16	1 2		1	10 20 28 32 25 61 53 44 19 23	29000 28000 19000 17500 17000 15000 12000 13500 13500	5.728865555566 5.555555555555555555555555555	1 1 1 18 5 4	61 63 86	4.8 4.8 5.2	4	1 2 4 5
54 55	82 105	19 34	19 33	19 33	•••	··i	"i	•••	• • •	:::	23	13000	6.2	é	64	4.6	•••	1

#### Table 2.—CHARACTERISTICS OF HOUSING UNITS, BY BLOCKS: 1960—Con.

				All housin	ng units	by condit	tion and p	lumbing					Occ	upied hou	sing units	<del></del>	******	
Blocks				Sound			Deteri	orating			Ov	ner occupi	ed	Rer	ter occup	ied		1.01
within block number- ing areas	Total popu- lation	Total	Total	With all plumb- ing facil- ities	Lack- ing some or all facil- ities	Total	With all plumb- ing facil- ities		king or all ities No flush toilet	Dilap- idated	Total	Average value (dollars)	Average number of rooms	Total	Average con- tract rent (dollars)	Average number of rooms	Occu- pied by non- white	or more per- sons per room
56 57 58 59 61 62 63 64	108 166 109 108 3 71 38 51 98 72	37 51 37 32 2 23 15 19 41 24	37 51 37 32  18 14 8 41	34 51 37 31 18 14 8 38	3	5 1 11	5 1 9	2			24 30 32 18 12 11 5	11000 10500 9000 12000 12500 11000	5.7 5.9 6.0 6.1 6.3 6.2 6.6 6.2	13 19 3 13 13 13 28	56 98 59 70 70 69	3.4 4.7 5.0 4.3 4.0 4.1 3.8		44 12
66 68 69 70 72 73 74	5 105 59 62 89 112 100 139 130	2 34 17 23 37 43 34 41 50	31 17 23 36 43 34 41 43	29 17 21 34 39 33 40 40	2 2 4 1 1 5	1	1		1	2	18 11 13 10 20 20 30 27 54	11500 10000 13000 14500 13000 12500 12000 10000	6.0 5.5 6.2 5.1 6.1 6.1 5.8	14 5 10 26 19 14 10 22 3	139 66 74 76 74 67 56	5.28 4.30 4.00 5.07 5.07	*** *** *** *** *** *** *** *** ***	1 2 1 2 1 2 6
76 77 78 80 81 82 83	91 84 96 85 79 220 65 90 78	26 26 32 27 23 63 22 25 28 20	26 26 32 27 23 63 22 25 28 20	26 26 32 27 23 63 22 25 28 20						•••	26 28 26 23 57 25 25 18	17500 18000 19000 22000 28000 28000 26000 27000 28000	5.3 5.5 6.1 5.7 6.3 6.7 6.1 5.6	5	112	4.8 	4 0 0 6 4 4 6 1 8 6 1 8 6 1 8 6 1 8 7 4 9 8 4 9 8 4 9	2 1 1 1 1 1 1 1 2
86 87 89 90 91 92 93	64 56 73 194 70 46 65 98 68 70	20 14 22 52 18 14 21 25 21	20 14 22 52 18 14 25 21 21	20 14 22 52 18 14 21 25 21					0 0 0 0 0 0 0 0 0 0 0 0 0 0 0 0 0 0		20 14 22 50 18 13 21 25 17	24000 34000 42000 33000 38000 34000 29000 24000 24000	5.9 7.3 8.8 7.1 6.6 6.3 6.2 6.1	1			*** *** *** *** ***	****  ****  ****  ****  ****  ****  ****
96 98 98 100 101 103 104	52 59 51 144 109 140 176 109 179 54	19 20 19 52 49 60 61 57 88 24	19 20 15 46 46 60 56 88 24	19 20 12 41 44 43 58 47 76	4 2 6 2 9 2 4	7 7 7 3 11 1	3 3 5 1 1	3 4	0 0		16 19 5 21 27 23 27 20 27 5	26000 20000 10500 14000 15000 15000 14000	6.2 6.1 5.8 5.8 5.8 6.4 6.8 4.8	2 11 27 17 35 32 31 53	50 70 68 65 62 60 74	4.5 4.6 4.9 3.8 4.2 3.3 3.8		1 3 9 15 1 2 2
106 107 108 109 110 111 112 113 114	*223 134 122 99 87 80 57 216 33 81	126 49 55 41 34 26 26 87 13 23	124 49 54 35 28 19 23 76 12	110 49 53 32 26 19 23 66 10	14 13 2 10 2	2 16667 3914	2 14473914	2 2		2	18 24 26 10 14 11 6 34 8	16500 14500 16000 15500 14500 12500 9500 11000 6500 9500	5.8 6.7 6.5 6.1 6.5 6.1 6.5 6.4 5.4	102 21 28 29 17 14 17 42 5	61 66 59 67 60 62 78 59 42	2.9 4.8 3.2 3.8 5.6 4.0 5.0	1	5 3
116 117 118 120 121 122 123 124	36 70 63 62 146 105 233 109 129 91	13 25 21 23 46 41 75 37 41 32	12 25 21 23 46 41 74 37 40 32	12 23 21 23 44 37 74 37 40 32	2 4	1	1				11 13 15 19 31 27 52 28 30 26	10000 13500 15500 14000 13500 12000 12500 17000 18000 20000	5 6 6 6 6 6 6 6 6 6 6 6 6 6 6 6 6 6 6 6	2 11 6 3 15 12 22 9	73 71 75 77 60 92	3.9 4.7 4.0 3.3 4.9 5.2 3.9		1 1 2 6 2 2 2 2
126 127 128 130 131 132 133 134	62 55 73 72 87 72 96 92 58	17 19 26 23 27 24 26 29 19	17 19 26 23 27 24 26 28 19 27	17 19 26 23 27 24 26 28 19 27		1	1			•••	16 19 21 22 26 21 23 22 14	29000 26000 22000 21000 17500 18000 21000 23000 35000	7.8 7.3 6.0 5.4 5.4 6.5 6.5 6.6	1 2 1 1 5 2 5 5 5	95 115	5.2 5.0		1 1 2 1 1
136 137 138 139 140 141	119 7 10 28 95 64 83	33 2 9 28 18 20	33 ••• 9 28 18 20	33 ••• 9 28 18 20	***	• • •			***	•••	32  8 28 18 20	42000 32000 30000 34000	7.9  9.5 7.0 7.7 8.8			• • •	0 4 4 0 4 4 0 9 4 0 9 8 0 9 8 0 9 8	101

#### Warren, Ohio

#### Table 2.—CHARACTERISTICS OF HOUSING UNITS, BY BLOCKS: 1960—Con.

				All housi	ng units	by condit	ion and p	lumbing					Оссі	upied hou	sing units		· · · · · · · · · · · · · · · · · · ·	
Blocks				Sound			Deteri	orating			Ov	ner occupi	ed	Rer	ter occup	ied		1.01
within block number- ing arcas	Total popu- lation	Total	Total	With all plumb- ing facil- ities	Lack- ing some or all facil- ities	Total	With all plumbing facilities	Lack some facil With flush toilet	or all	Dilap- idated	Total	Average value (dollars)	Average number of rooms	Total	Average con- tract rent (dollars)	Average number of rooms	Occu- pied by non- white	or more per- sons per
143, 144, 145, 146, 147, 148, 150, 151,	76 66 2 58 10 132 61 65 46	25 19 11 24 41 16 23 17 25	25 19 21 41 16 23 17 25	25 19 21 41 16 23 17 25						***	21 19 21 34 16 15 14 20	29000 27000 25000 18000 21000 22000 24000 18000	7.5 6.8 6.0 5.9 5.6 7.0 7.3	4 7 8 2 5	95 95	5.0		2
153 154 155 156 157 158 159 160 161	10 87 62 59 63 55 88 14 40	5 30 25 18 16 23 23 16	5 30 25 17 14 21 18	5 30 25 17 14 20 16	1 2	1 2 2 5	1 2 2 5				1 19 23 9 12 13 9	17000 22000 19500 14500 14500 11000	6.4 6.47 8.7 6.8 6.2 6.2	4 11 7 4 8 14 •••	70 61 64 69 52 60	4.2 6.4 5.1 5.1 5.1		1 4
163 164 165 166 168 169 170 171	38 33 40 *83 53 41 **114 *58 65	14 12 13 28 23 22 35 33 70	14 10 7 11 6 18 26 32 5	14 10 7 11 6 18 26 20 35	12 2 11	25 17 10 4 9 1 33 4	25 17 7 4 9 1 16	3	**** *** *** *** *** *** *** *** ***	7	73233488217	13000	6.3	6 8 10 24 20 15 21 31 29 56	739 65 664 669 593 51	5554254522	•••	1 1 1 2 2 5 5
173 174 175 176 177 178 180 181	45 4 **46 59 70 81 82 166 *141	38 13 26 41 32 38 67 41 46	22 7 24 27 11 58 39 45	20 7 7 15 8 52 37 44	2 17 12 3 6 2	16 13 19 17 5 27 8	2 5 9 7 5 15 6 2 1	14 8 10 10 12 2			2 2 3 9 24 12 21	8000 10500 12000 11000	4.4 6.1 6.3	34 13 24 39 27 27 40 27 23	74 40 59 42 50 60 63	2.10645 3.0645 3.085 3.085 3.085 4.494	1 1 1 1 1 1 1 1 1 1 1 1 1 1 1 1 1 1 1 1	32 4 3 5 3 3
183 184 185 186 187 189 190 191	128 102 77 101 **332 53 52 **108 78 82	45 32 25 33 36 23 18 26 28	44 31 25 33 33 21 18 26 28	42 30 22 29 21 17 26 28 34	2 1 3 4 4 4	1 1 3 2	3 2		0 0 0 0 0 0		22 17 15 19 17 17 21 21 23	10500 11500 12000 12000 25000 25000 17500 18500 17500	6.1 6.2 5.7 6.0 6.9 7.3 6.7 5.7	20 15 10 13 19 4 9 14 6	63 66 60 60 51 116 82 78 85	4.7 4.5 3.6 3.9 6.2 5.6 4.9	4	1 2 1 2 5 5
193 194 195 196 197 198 200 201	73 81 *74 143 53 41 75 67	22 25 20 63 18 21 21 19 6	22 25 20 63 18 21 21 19 6	22 25 20 63 18 21 21 19 6						***	20 22 17 7 15 17 18 18	17500 19000 18500 24000 22000 22000 22000 28000	5.8 6.0 5.8 5.9 6.3 6.5 6.1 6.4	2 2 3 50 2 3 1	98	4-1		1 1
203 204 205 206 207 209 210 211	46 24 35 34 55 115 103 88 92	11 7 11 12 19 35 33 28 24 48	11 7 11 12 19 35 32 28 24 48	11 7 11 12 19 35 32 28 24		· · · · · · · · · · · · · · · · · · ·	1				11 7 11 12 18 35 30 25 21 30	39000 42000 42000 42000 25000 18000 15500 20000 19500 18500	5428428480 6666555666	2 2 2 3	96	3.8		4 1 2
213 214 215 216 217 218 219 220 221	74 69 69 63 70 73 96	20 22 23 22 19 25 20 23 21 32	20 22 22 22 19 24 20 23 21 32	20 22 22 22 19 24 20 23 21	1	1	1				20 20 21 17 19 23 19 15 15	17500 16000 14500 18000 17000 14500 17000 15500	0555665655	2 2 4 2 1 7 4	68	4.4		1 1 1 1 1 1 1 1 1 1 1 1 1 1 1 1 1 1 1 1
223 224 225 226 227 228	284 67 340 165 187 42 106	87 21 120 58 53 10 39	72 21 120 56 51 5	70 21 116 56 49 5	2	15 ••• 2 2 5 3	13 ••• 2 2 5 3	2	• • •	***	68 16 74 41 44 9 24	15000 17000 16000 14000 12500 10000 14000	6.3 6.7 6.4 6.2 6.9	19 5 40 14 7 1	72 71	4.6 4.0 4.3 5.1 4.7		3 1 5 2

#### Table 2.—CHARACTERISTICS OF HOUSING UNITS, BY BLOCKS: 1960—Con.

				All housi	ng units	by condit	ion and p	lumbing					Оссі	ipied hou	sing units			
Blocks within block number-	Total			Sound With all	Lack- ing		Deteri With all	Lac some	or all	Dilap-	Ov	ner occupi	Aver- age	Ren	Average	Aver-	Occu- pied	1.0 or more
ing areas	lation	Total	Total	plumb- ing facil- ities	some or all facil- ities	Total	plumb- ing facil- ities	With flush toilet	No flush toilet	idated	Total	Average value (dollars)	num- ber of rooms	Total	con- tract rent (dollars)	num- ber of rooms	by non- white	per- sons per room
230 231 232 233 234 235 237 238 240	133 123 101 150 103 *828 2 *157 52 61	50 42 33 49 37 239 2 41 15 27	50 42 33 47 35 65	47 38 33 44 32 36  4 11	3 3 3 29	1 2 90 33 4	2 64 19 4 6	1 25 14	1	1 84	30 30 22 29 14 58	11500 11500 10500 9500 10000 7500	55.16.9.1 5.06.1 5.06.1	19 12 8 17 21 156  28 12	62 68 71 58 52 43  52 38 58	4.68 4.68 4.3.2 4.00 4.00 4.09	1 176  39 15	21 15 25 55 ** 7 4 6
241 242 243 244 245 246 247 248 249	44 69 *172 80 83 81 127 169 176 85	14 25 61 29 22 28 43 55 58 27	11 26 13 21 35 53 36 24	11 26 13 21 33 53 56 24	2	10 18 3 9 7 8 22 3	9 3 16 3 9 7 6 2 22 3	2	•••	21 32 	8 5 6 14 16 21 24 40 49 24	5000 7500 7500 12500 12500 10000 12500 12000 13500	5.325 5.83 5.47 5.88 5.7	5 16 45 13 4 6 17 13 9	46 51 39 67 64 59 74 76	4.0 3.3 3.5 4.3 4.8 3.8 4.1 4.7	13 20 42	3 57 22 3 11 2 1 2 2
251 252 253 254 256 256 257 258 259	62 42 71 53 70 75 53 117 63 51	23 17 24 20 24 26 19 41 26	23 17 24 16 23 20 19 34 19	22 17 24 16 23 20 19 34 19	1	3 1 6  7	3 1 6  7			1	19 16 22 15 20 20 19 37 23	13000 14000 12500 13500 14000 13000 13000 13500 12500	5.1 5.7 5.6 5.5 5.5 5.5 5.9 5.4 5.4 5.1	41 23 45 	69	4.0		2 111 111 2
261 262 263 264 265 267 268 269	55 134 134 135 109 *74 42 11 135	17 47 41 46 34 21 13 44 44	43 33 20 11	14 39 34 43 33 20 11 ••• 41 26		3 8 7 3 1	3 8 7 3 1			1	15 38 36 43 29 16 10	14000 14000 14500 15500 14500 16500 13000 14500	5.15.44 5.5.5.45 5.6.15 5.5.5	1953553.32	74 105 220	3.9 6.0 6.0 5.4	**** *** *** *** *** *** *** ***	1 1 3 1 
271 272 273 274 275 276 277 278 281	85 94 48 106 71 144 176 132 *154	15 33 25 41 55 38 42	27 15 33 25 41 55 38 41	32 27 15 33 25 41 55 38 41			1			***	24 24 11 30 21 38 53 35 40 38	17500 17000 17000 14500 13500 15500 15500 17000 15000	5.5 5.6 5.7 5.7 5.6 5.6 5.3 5.1	7 2 2 2 4 3 1 1 2 19	73	4.9	1 1 0 1 2 0 1 0 0 1 0 0 1 0 0 1 0 0 1 0 0 1 0 0 1 0 0 1 0 0	
283 284 285 286 287 288 289 290 291	76 31 30 19 12 77 37 59 67 83	11 12 3 4 26 14 21	26 14 21 22	26 9 12  26 14 21 22 22	•••	2	2		•••		25 10 11  23 10 18 18	15000 12500 20000 14000 11500 12500 12000 10500	5.0 4.8 5.3 5.2 4.9 4.4 5.9	1 1 3 2 3 3 7		4.7	, , , , , , , , , , , , , , , , , , ,	1 1 1
293 294 295 296 297 298 300 301	64 30 55 57 71 82 84 47	22 13 15 20 24 25 26	4 7 5 15 15 16 6	63 4 75 5 15 16 6	1	1 16 4 9 12 9 9 7 10	11 9 9 9 9		•••	1 2 2 1 3 3 1 1	33 15 12 14 12 15 23 19 12	10500 9500 7000 9000 8500 9500 10500 11000	5.3 4.9 5.2 5.2 5.0 5.1 5.3 5.3	32 7 1 8 9 2 6 1 5	80	4.4 5.3 4.3 4.1 4.3 5.4	1 1  5	7 2 1 2 1 1 2
303 304 305 306 307 308 310 311	112 60 111 91 199 152 81 213	37 25 31 26 63 51 23 64	31 21 29 26 60 51	18 31 19 27 26 60 50	2 2 1 1 1 6	21 4 2 2 3  11 25	2 2 3  11 25	• • • •		2 2 2 10 39 4	29 26 20 25 21 44 34 7 28 28	10500 11000 11000 12500 11000 11000 11500 11000 5000	5.2 5.4 5.6 6.5 6.2 6.2 7.1 5.2	9 11 4 5 5 16 14 13 21 32	66 49 41	5.1 4.3 6.0 3.8 4.2 5.1 4.2 3.9	11 48	3 2  3 5 17 13
314 315 316 317 318 319	48 36 165 123	12 8 43 38	6 2 43 38	42 38	1	7 2 4 5	2 4 5	•••		3 2 1	3 10 5 7 1	7500 15000 9500	4.9 6.4 5.9	38 1 2 3 36 36 15	36 32		***	1 1 12 8

#### Warren, Ohio

#### Table 2.—CHARACTERISTICS OF HOUSING UNITS, BY BLOCKS: 1960—Con.

			-	All housir	ng units	by condit	ion and p	lumbing				<del></del>	Occi	ipied hou	sing units		<del></del>	
Blocks				Sound				orating			Ov	ner occupi			ter occup			1.01
within block number- ing areas	Total popu- lation	Total	Total	With all plumb- ing facil- ities	Lack- ing some or all facil- ities	Total	With all plumb- ing facil- ities	Lacl some facil With flush toilet	or all	Dilap- idated	Total	Average value (dollars)	Average number of rooms	Total	Average con- tract rent (dollars)	Average number of rooms	Occu- pied by non- white	or more per- sons per room
321 322 323 324 325 326 327 328 329	197 114 66 4 76 88 50 132 12	601022154254359	60 31 20 21 21 21 14 2	60 31 20 21 21 12 13 2	1	 408 19	42816			10 2	11 19 19 19 11 17 3	9500 9000 10000 7500	.05 .05 .5 .5 .5 .5 .5 .5 .5 .5 .5 .5 .5 .5	59 20 1  2 5 3 12	32 33 62 54	3.7 4.1 6.0 4.1	2  4 1 25 3 22	14 6 2  1 1 11 13
331 332 333 334 335 336 337 338 339	*151 41 127 38 127 87 64 93 81 129	35 19 13 27 18 23 23 23 32	6 34 13 35 25 17 24 17	6 5 34 13 35 25 17 24 17		8 9 5 1 1 10	8655			21 2 1 3 5	21 7 34 12 32 22 17 17 18 21	6000 7000 9500 11500 12500 12500 10500 8500 8000 7000	469894 N N N N N N N N N N N N N N N N N N N	13 4 5 1 4 1 8 5 10	49 ••• ••• 51 48 54	3.8 5.4  4.1 3.2 5.0	26 11  1  6 19 29	11 3  6 3 2 4 4
341 342 343 3445 346 347 348 349	39 53 94 35 118 925 179 22 **104	6 17 27 8 33 267 52 6 22	1 7 7 8 33 250 52 6 21	1 7 7 8 33 243 52 6 21	7	19 20 16	12	2	2	1	3 10 7 8 138 2 16	7500 9000 10000 14500	5.5 5.7 4.5 5.1	3 7 15 7 21 111 49 3 6	46 44 44 46 42 44	4.1 4.0 4.1 4.1 4.0 3.8	6 14 4  1 18 6	3 1 8 6 6 5 1 4 4 4
351 352 353 354 355	186 353 462 77 28 4	52 87 114 22 7 1	1 9 42 20 6	1 9 37 20 6	5	51 76 66 2 1	51 76 65 2 1	1	***	2 6	12 20 19 5	8000 8500 8500 9000	5.3 4.1 5.2 6.0	51 75 89 3 2	43 42 51	3.7 3.7 4.0	51 82 92	17 35 41 2 2
8 9 10 10 11	*26092 44 52 42 93 24 19 18 25	8350 12 14 12 23 7 5 6 10 18	6920 6 10 11 18 7 5 6 10	6682 6 10 7 18 5 5 6 8	238	1255 4 4 1 5	1141	109	5	175	5088 11 12 9 15 5 5 7	13000 9000 11000 10500 12000 17000 11000 17500 20000	5.22 5.23 5.3 5.4 5.6 6.6 7.4	2803 1 2 2 8 2 2 1 2 7	71 71	3.8	757 5	748 2 2 2 6 1
14 15 16 17 18 20 21 22	301 103 80 105 100 115 234 552 16 15	79 25 20 24 25 28 62 182 7	77 25 20 24 25 28 61 170	77 25 20 24 25 28 61 170		12	12	1	1	1	67 25 20 24 24 27 57 153 3	18000 14500 14500 15500 16000 17000 19500	5.56.85.55.55.55.55.55.55.55.55.55.55.55.55.	10  2 17 2	60	4.7	1	6 2 4 3 2 4 12
28 29 30 31 32 35 35 36	83 33 54 18 61 15 32 61 210	23 12 15 7 18 4 9 20 56 28	23 12 15 7 18 ••• 9 20 56 28	23 11 15 7 18 ••• 9 20 56 28	1						21 12 14 6 16 ••• 9 20 54 27	22000 18000 17500 20000 ••• 23000 17000 17500 19500	6.0 5.1 4.5 5.3 5.3 5.3 5.3	1	•••			1
38 39 40 41 42 43 45 46 47	30 60 33 72 36 53 52 40 72 65	9 16 9 22 14 13 20 11 24 19	9 16 9 22 14 13 20 11 24 18	9 16 9 22 14 13 20 11 21							9 16 7 22 13 13 18 10 15	19000 16000 15500 16500 16000 19000 19500 18000 14000 13500	5.2 4.7 5.2 5.2 5.5 6.0 5.8 4.8	2  1 1 8 3	73	4.4		1 2 3
48 49 50 52 53 55 56 57 58	245 79 18 106 91 42 61 84 51 65	79 22 5 33 29 12 18 24 18	75 15 5 32 25 12 18 24 18	75 15 5 32 25 12 18 24 18		4 6	4 6			1	66 18 4 25 23 11 18 24 16	12500 12500 10500 10500 14500 17000 15500 19500	6.0	9 2 1 7 5 5	67 57 	4.2 4.6 3.8	6 2 4 8	9 3 2 2 2 1 2

## Table 2.—CHARACTERISTICS OF HOUSING UNITS, BY BLOCKS: 1960—Con.

		<u> </u>		All housin	g units	by condit	ion and p	lumbing					Occi	ipied hou	sing units	<del></del>		
Blocks				Sound				orating			Ow	ner occupi	ed	Ren	ter occup	ied		1.01
within block number- ing	Total popu- lation	Total	Total	With all plumb-	Lack- ing some	Total	With all plumb-	Laci some facil	or all	Dilap- idated	Total	Average value	Aver- age num-	Total	Average con- tract	Aver- age num- ber	Occu- pied by non-	or more per- sons
areas				ing facil- ities	or all facil- ities		facil- ities	With flush toilet	No flush toilet			(dollars)	ber of rooms		rent (dollars)	of rooms	white	per room
59 61 62 63 64 65 67	57 49 42 86 53 131 223 222 167	23 17 14 25 20 18 38 67 50	23 17 14 25 20 18 38 62 67	23 17 14 25 20 18 38 62 67	1	10	10				11 16 12 24 17 17 38 58 63	13500 22000 29000 21000 20000 19500 16500 15500	45.60.41.28.23 45.60.65.45.5	9 1 1 1 1 1 1 1 1 3 4 2	92	3.0		111 111 113 3
69 70 71 72 73 74 75 76 77	10 173 245 125 48 105 46 102 68 159	4 66 67 33 17 34 13 36 22 59	65 66 33 16 31 13 35 22 59	65 66 33 16 31 13 34 22 57	1	1 3 1 1 1 1 1 1 1 1 1 1 1 1 1 1 1 1 1 1	1 3			1	44 63 33 15 29 12 27 19	16500 15000 14500 13500 15000 14500 10000 18500	5.32 5.0 5.3 5.3 5.3 5.9 5.9	2 4 1 7 3	53	4.6		2 4 2
79 80 81 83 84 85 86 87	51 45 10 20 110 *108 211 90 56	14 16 2 7 38 38 58 22 17	6 14 6 32 36 39 13 15 27	6 14 6 30 36 37 11 15 24	2 2 2	15 27 6 2 2	3 2 1 5 2 17 6 2 2			1 2 3	6 11 7 27 30 32 15 10 20	7500 14000 15000 9500 8500 8000 11000	5.8.7.5.9.9.7.6.9 5.5.5.5.5.5.5.5.5.5.5.5.5.5.5.5.5.5.5	10 7 25 6 7 8	54 66 65 70 62 57 64 66	4.8 4.6  3.7 5.0 5.2 4.8 3.9	1 2 1 5 5	3 1 2 2 2 7 6 2 5
89 90 91 92 93 94 96 98	11 84 *406 87 3 67 27 *58 40	3 24 121 29 1 22 7 15 12 6	7 15 12	21 107 26  21 7 15 12	1	2 13 2	12 2	1		1	14 86 23 19 5 13	12000 11500 13000 12000 15000 13500 13500 12500	5.6 5.0 5.4 6.4 5.2 6.3	9 34 5 3 2 2	61 64 67	4.6 4.6		2 5 
99 100 101 102 103 105 106 107 1109	121 369 105 126 168 **129 251 69 50 218	35 95 27 35 49 32 73 24 19	49 24 60 22 14	35 95 27 35 49 24 58 22 14	2	6 9 2 4	6 9 2 4 27		•••	2 4	34 88 26 32 43 22 60 17 10	16000 16500 17500 18000 18000 15000 8500 9000	5.1 5.0 5.0 5.1 5.0 4.9 5.6 6.3 5.4	1 4 1 1 10 10 6 9	62 54 49	4.6 4.6 4.7 4.3 3.7		41165525125
111 112 113 114 116 117 119 120	*182 211 114 90 12 60 82 59 3	33 7 19 26 15	56 31 16 1 19 8 6	1 19 8 6	8 10 2	19 20 9 16 5 13 1	19 18 7 14 5 13 1	• • • •		7 4 2 1 1 5 8	24 22 8 10 2 9 16 5	11000 10500 10500 10000 10000 13500 9500 8500	6.3 5.7 6.1 5.5 5.9 5.2 5.4	32 55 33 19 4 10 10	60 64 64 135 57 56	4.6 4.1 3.6 4.2 4.4 4.5 3.4		3 2 5 3 2 1 6
124 · · · · 125 · · · · 126 · · · · 127 · · · · 128 · · · · 129 · · · · · 130 · · · · 131 · · · · · · 131 · · · · · ·	95 134 93 59 61 108 111	30 40 33 16 17 36 36 27	29 39 33 33 14 31 31 20	33 3 14 28 31 20	3	1 1 1 •••• 9 3 5 5 6	1 1 1 9 3 5 6		•••	4	14 23 30 23 8 15 25 25 20	10000 10500 9000 9000 8000 10500 9000 10500 9000	5.4 5.3 5.8 5.5 5.6 5.5 5.6 5.8 5.8		68 56 57 45 59 64	5.0 4.6 3.4 4.3 4.4 4.6 3.7		1 1 2 1 5 3 1
134 135 136 137 138 140 141	86 132 47 56 137 151 163	29 37 19 18 50 51	28 34 19 18 18 48 48 48 35	28 34 16 18 48 46 48 35	3	10	2 2 10 10	***		1	19 19 27 16 13 26 29 39 22		6.0	10 3 4 21 21 14 21	69 69 65 65 57 61	3.8 4.2 4.1 4.5		2   3  2 4
144 145 146 147 148 149	112 109 57 133 *219	41 42 26 54 54	41 2 40 5 20 4 53	39 38 20 52 43	1	2 6 1 29	6 1 29		•••		26 29 21 12 36 31	10500 10500 11500 12000 12500	6.3	11 20 8 12 49	65 64 81 68 57	3.7		2 1 1 2 , 7

#### Warren, Ohio

## Table 2.—CHARACTERISTICS OF HOUSING UNITS, BY BLOCKS: 1960—Con.

=======	<sub>1</sub>			All housir	ng units	by condit	ion and p	lumbing	· · · · · · · · · · · · · · · · · · ·				Оссь	pied hou	sing units			
Blocks				Sound			Deteri	orating			Ow	ner occupi	ed _	Ren	ter occup	ied		1.01
within block number- ing areas	Total popu- lation	Total	Total	With all plumb- ing facil- ities	Lack- ing some or all facil- ities	Total	With all plumb- ing facil- ities	Lack some facili With flush toilet	or all	Dilap- idated	Total	Average value (dollars)	Average number of rooms	Total	Average con- tract rent (dollars)	Average number of rooms	Occu- pied by non- white	or more per- sons per room
151 152 153 154 156 156 157 159 160	61 94 239 *181 *169 **231 100 189 78	253 453 798 1372 146 243	23 33 61 70 96 121 47 52 25	15 5563 61 61 52 25 29	8 25 7 15 60	120 30 10 • 4 16	220 82 1 • 4 16	10		1 6	8 14 26 30 7 12 5 5 19 25	13500 15000 16000 16500 17500 25000 25000 9500 9000	6.9 6.9 7.3 7.7 7.3 8.6 5.0 5.9	100521 641 89 100 100 100 100 100 100 100 100 100 10	58 79 641 60 63 98 63 61	3.6 3.6 3.6 3.0 2.6 5.1 4.5 3.7	1	1 12 12 1 3
161 162 163 164 165 167 168 169	204 19 98 138 27 19 58 21 64	67 5 28 51 16 8 22 11 25 92	63 3 27 47 14 8 22 10 23 78	63 1 23 43 14 8 22 7 20 75	244	32142	3 4 2  1 2	1			40 26 26 33 4 50 10	11000 10000 10500	6.2 6.5 5.8 7.2 6.2 3.9	27 3 12 21 10 3 17 4 13 76	55 58 60 51 56 56 55 65	4.3 4.0 3.6 4.8 4.4 4.5 2.8		3 2 2 6 2 6
171 173 174 175 176 177 178 180	*97 19 14 *91 39 31 *103 **115	34 11 8 46 24 9 29 33 15 23	16 1 21 20 5 18 17 7	15 18 20 5 16 14 7	1 3  2 3	12 7 7 21 4 11 15 8 14	10 76 4 4 8 8 6	2 1 16 3 7 2	1	4	5 1 5 2 2 3 10 5 9	9000 6500 4500	8.0 6.6  5.1 5.2 4.9	27 10 7 37 19 6 23 21 8	585 44 489 468 4886	2.9 3.7 4.7 2.7 3.6 4.0 3.8 4.2	5 8 5 25 30 12 22	5  4 2 1 8 4 5 2
182 185 186 187 189 190 191	93 100 15 111 60 67 77 465 463	25 31 14 28 21 24 25 143 124	9 29 4 23 11 21 25 127 94 74	29 4 23 11 19 25 127 94 74	2	14 29 57  16 30 46	4 2 9 3 7  16 30 46	10		3 3	3 12 2 13 10 14 20 37 23	9500 11000 10500 10000 9000 10000 7000	5.3 6.5 6.4 5.8 4.9 4.7	21 18 5 15 9 8 5 95 96 102	46 65 57 59 63 68 59 59 61 57	4.0 4.8 4.5 4.3 3.8 4.1	22	7 2 1 4 1 2 4 23 27 32
194 195 196 198 200 201 203 204	111 105 114 72 118 26 76 84 94	29 36 34 21 43 9 22 21 30	28 35 29 16 41 9 21 20 26	28 35 29 16 39 21 20 26	2	1 3 5 1 1 1 3	1135111223	1	•••	1	28 30 26 12 26 6 7 13 17	10500 11500 10000 12500 9000 7000 10500 8000 9000	4.6 4.3 5.3 5.7 5.2 6.5 7.3 6.2 5.7	1 6 7 8 15 3 14 8 12	78 61 55 56 62 54 60 56	4.7 5.1 3.9 4.1 5.9 4.5 3.3	2	1444
205 206 207 208 210 211 212 213	23 96 65 110 106 130 124 106 201	11 35 19 38 34 41 40 31 54	11 34 14 37 30 37 38 31 54	11 34 14 37 30 37 38 31 54		1 5 1 3 2 2	1 5 1 3 2 2		•••	1 2	6 26 13 36 28 36 35 26 46	10500 11000 12000 12000 11500 11500 9500		57 62 44 43 4•••	54 70 66	4.8		1 2 4
215 216 217 218 219 220 221 223 224	75 33 34 33 96 131 100 140 83	18 10 8 9 26 33 28 42 28 38	33 28 41 28	18 10 8 9 26 33 28 41 28 38		1	1				16 8 9 25 30 25 38 25 27	12500 12000 10500 9500 11500 11000 10500	5.2 4.8 5.0 4.7 4.9	2		3.8		1 2 1 5 3 2 4
225 226 227 228 230 231 232 233	102 77 128 137 106 57 52 31 187	33 36 45 34 16 22 13 70	35 39 30 13 18 11 51	32 21 35 37 28 13 16 11 36	1 2 2 2 15	5 5 3 4 2 19	2 5 3 3 4 2 16 23			1 1 1 	29 18 31 23 25 9 10 87 27	10000 10000 11500 10000 9000 8000 8000	5.4 5.8 6.3 6.0 5.3 6.1	4 5 17 8 7 9 3	62 47 55 68 61	4.2 3.1 5.7 3.6 3.6 3.3	1 42 19	2254121155
235 236 237 238 240 241	230 169 184 242 331 31 181	95 11	31 39 58 86	33 30 39 57 84 11 96	1 2 2	17 13 11 9	16 12 10 3 6	1 1 6	3	15 2 3 4	33 44 37	9000 9500 10000 12500	5.7 5.8 6.0 5.5	12 8 31 26	50 58 56 64	4.6 4.9 4.2 4.9	22 32 16 5	1

# Table 2.—CHARACTERISTICS OF HOUSING UNITS, BY BLOCKS: 1960—Con.

				All housin	g units	by condit	ion and p	lumbing					Осси	pied hou	sing units			
Blocks				Sound			Deterio	orating			Ov	ner occupi	ed	Ren	ter occup	ied		1.01
within block number- ing	Total popu- lation	Total	T-1-1	With all plumb-	Lack- ing some	Total	With all plumb-	Lack some facil	or all	Dilap- idated	Total	Average value	Aver- age num-	Total	Average con- tract	Aver- age num- ber	Occu- pied by non-	or more per-
arcas			Total	ing facil- ities	or all facil- ities	Total	ing facil- ities	With flush toilet	No flush toilet		Total	(dollars)	ber of rooms		rent (dollars)	of rooms	white	per room
242 243 244 245 246 247 248 250	56 42 14 55 8 90 111 156 *144	13 11 6 17 2 30 36 41 42 35	12 11 6 15 25 27 27 25	10 11 6 15 25 27 33 37 25	2	1259658 5	12.59638 5	2			13 11 2 15 20 30 35 29 22	15000 13500 10500 12500 9500 9500 10500 9000	5.4 5.4 5.5 5.5 5.5 5.5 6 6	4 2 8 5 5 12	57 60 61 62 69	4.0 6.0 4.0 6.5	12 23 22 32 24	3 2 1 1 1 1 8 4 5
252 253 254 255 256 258 259 260	70 100 112 58 78 57 263 147 906	25 29 31 18 26 16 69 43 237 32	20 28 23 18 22 8 13 18 10 29	20 28 23 18 22 8 13 16 10 29		1 8 4 7 56 25 227 3	1 8 4 5	2	•••	1	22 27 16 22 12 13 17 23	12500 11000 12500 12000 10500 10500 10500	5.4 5.9 5.1 5.0 5.8 5.4	3 3 2 3 4 54 26 229	44 44 43	3.9 3.7 3.8 4.9	13 19 12 19 12 26 26 121	4 3 1 16 9 80
262··· 263···	167 213	43 55		43 55	:::	:::			:::	***	41 55	14000 14500	5•3 5•2	• • • •	•••	***	:::	3

<sup>☆</sup> U.S. GOVERNMENT PRINTING OFFICE: 1961—612766/15

U.S. CENSUS OF HOUSING: 1960

Series HC(3)-322

CITY BLOCKS

# Wooster, Ohio


Prepared under the supervision of WAYNE F. DAUGHERTY, Chief Housing Division



U.S. DEPARTMENT OF COMMERCE Luther H. Hodges, Secretary

BUREAU OF THE CENSUS

Richard M. Scammon, Director (From May 1, 1961 Robert W. Burgess, Director (To March 3, 1961)





# BUREAU OF THE CENSUS

RICHARD M. SCAMMON, Director (From May 1, 1961)
ROBERT W. BURGESS, Director (To March 3, 1961)

A. Ross Eckler, Deputy Director
HOWARD C. GRIEVES, Assistant Director
Conrad Tabuber, Assistant Director
Morris H. Hansen, Assistant Director for Statistical Standards
Charles B. Lawrence, Jr., Assistant Director for Operations
Walter L. Kehres, Assistant Director for Administration
Calvert L. Dedrick, Chief, International Statistical Programs Office
A. W. von Struve, Acting Public Information Officer

#### Housing Division-

WAYNE F. DAUGHERTY, Chief
DANIEL B. RATHBUN, Assistant Chief
BEULAH WASHABAUGH, Special Assistant
MILTON D. LIEBERMAN, Chief, Coordination and Research

Decennial Operations Division—GLBN S. TAYLOR, Chief Electronic Systems Division—Robert F. Drury, Chief Field Division—Jefferson D. McPike, Chief Geography Division—William T. Fay, Chief Population Division—Howard G. Brunsman, Chief Statistical Methods Division—Joseph Steinberg, Chief

Library of Congress Card Number: A61-9347

#### SUGGESTED CITATION

U.S. Bureau of the Census. U.S. Consus of Housing: 1960. Vol. III, City Blocks:

Series HC(3), No. 322.

U.S. Government Printing Office, Washington, D.C., 1961.

For sale by the Superintendent of Documents, U.S. Government Printing Office, Washington 25, D.C. or any of the Field Offices of the Department of Commerce - Price 20 cents.

Wooster, Ohio

Table 1.—CHARACTERISTICS OF HOUSING UNITS, FOR THE CITY: 1960

Subject	Number	Percent	Subject	Number	Percent
All housing units	5,504	100.0	Occupied housing units—Con.		
CONDITION AND PLUMBING			COLOR		
Sound With all plumbing facilities Lacking some or all facilities Deteriorating With all plumbing facilities Lacking some or all facilities With flush toilet No flush toilet Dilapidated	4,645 107 644 587 57 54 3	86.3 84.4 1.9 11.7 10.7 1.0 0.1	White	5,212 72 5,026 258	98.6 1.4 95.1 4.9
Occupied housing units	5,284	1.00•0	Owner occupied	6.1 4.4	
Owner occupied		61.5 38.5	Average value dollars dollars dollars.	17,200 65	***

NOTE .-- On the map for Wooster approximately 230 blocks are identified.

Table 2.—CHARACTERISTICS OF HOUSING UNITS, BY BLOCKS: 1960

	1			All housi	ng units	by condi	tion and 1	plumbing					Occi	upied hou	sing units			
				Sound			Deter	iorating			Ov	vner occupi	ed	Ren	ter occup	ied	[	1.0
Blocks	Total popu- lation	Total	Total	With all plumb- ing	Lack- ing some or all	Total	With all plumb- ing	some faci	king or all lities	Dilap- idated	Total	Average yalue	Aver- age num- ber	Total	Average con- tract	Aver- age num- ber	Occu- pied by non-	moi per son
				facil- ities	facil- ities		facil- ities	With flush toilet	No flush toilet			(dollars)	of rooms		rent (dollars)	of rooms	white	roo
TAL.,	*17046	5504	4752	4645	107	644	587	54	3	108	3251	17000	6.1	2033	65	4,4	72	2
1	106	24	24	24	•••	***		•••	•••	•••	22 5	19500 17000	5.6 5.2	2	***	***	•••	١.
2 3	18 63	17	17	6 17	• • • •				• • • •		17	20000	5.0			***		1
4	2	2		1						44.	• • •		•••		•••		• • •	١.
5	58	21	20	20	•••			•••	•••	1	18	29000	6.7	3	•••	•••		
7	111 97	31 26	31 26	31	•••	• • • •		***	***		25 25	21000 20000	5•4 5•5	3 1	•••	***		ļ
8	73	22	22	26 22	***			:::			21	18000	5.6					
9	102	25	25	25	•••	•••	•••	•••	•••	• • • •	21	19000	5•6	2	•••	•••	•••	
10	26	11	11	11		•••	•••	•••	•••	•••	8	16500	5.4	• • •	•••	•••	•••	
13	48	13	12	12		i	1		***	***	13	23000	5.7				.,.	
15	73	21	21	21		,				• • •	19	24000	6.1	2	•••		•••	
15	80	24	24	24		• • • •	•••	•••		***	22	18000	5 • 4	1	••••	•••	•••	ļ
17	66 41	21 12	21	21	• • •		•••	• • •	* * *	***	20 11	21000 33000	5.3 7.0	1	• • • •		• • • •	
19	20	6	12	12	• • •				• • •		6	27000	6.8			,		l
20	22	5	5	5							5	27000	7.0	•••	•••			ĺ
21	45	14	14	14	•••	• • •	•••	•••	••••	•••	14	24000	6.6	•••	•••	* ***	***	
22	24	9	9	9	•••	• • •	•••			•••	9 59	20000 20000	6•0 5•7	13	100	5.2	• • •	
23 24	235 65	76 19	76 19	76 19	• • • •			• • • • • • • • • • • • • • • • • • • •	4	:::	18	30000	6.4	1	•••		- :::	
25	95	26	26	26					110	• • •	24	24000	5.3	2	• • • •	• • •	•••	
26.,.	32	10	10	10	• • • •	• • •	•••			•••	10	26000	5.6	•••	• • •	•••	- 1 1	ı
27	70 42	25 13	25 13	25	•••	• • •	• • •	• • • •	***	• • • • •	25 11	25000 26000	7•1 6•3		• • • •		***	1
29	29	10	10	13			• • • • • • • • • • • • • • • • • • • •	• • •			å	33000	6.4	2	• • • •			ł
30	27	9	9	9					111		7	17000	5.7	2				
31	45	14	14	14	•••	•••	•••	•••	•••	••••	11	18500	5•4	3	•••	•••	•••	
32	23	9	9	9		• • • •	•••	• • • •	•••	•••	9 19	19000	5.0 5.5	3		• • • •		
33	66   12	23	23	23					• • • •	:::	17	111	3.5			•••		ł
35	48	18	18	18						•••	17	25000	5+9	***		•••		ŀ
36	66	19	19	19	•••	• • • •		•••	• • •	••••	18	33000	6+2	1	• • •	• • • •	***	
37 38	54 **212	15 57	15 57	15 56	••••	• • •	• • •				14 36	27000 1 30000	5.9 7.6	17	86	4.4		
39.,.	141	41	41	41	1					:::	39	30000	6.8	i		• • •		
40	108	35	34	34		i)	1			• • • •	26	22000	6.4	8	94	5.1	• • •	
41	99	27	27	27	••••	•••	•••	•••	•••	•••	22	17500	6.7	4	•••	***	***	
2	31	. 10	10	10	•••	• • • •		· •••	•••	•••	7	18500	5.1	3		•••		
43	162	51	44	44	•	•••	5	• • •		2	40	25000	5.9	9	67	5.8	1	
15	30	اؤ	9	9				• • •			9	23000	6.0		***		• • •	
46	59	18	18	18	•••		• • •			• ,• •	18	19000	5.6	20	***	4 4	•••	1
47	98	41	41	39	2	•••	•••	•••	• • •	***	20	20000	5.5	20 35	83 89	4.1	***	
48	151	64   8	61	61	•••	2	2 5	• • • •		1	28	20000		7	77	3.3		
50 · · ·	151	48	48	48	• • •			:::			31	23000	7.5	15	101	4.7	•••	
51	8	2	• • •			• • • •		• • • •		•••	• • •	• •••	•••	• • •		• • • •	• • •	
53	50	17	17	1							7	25000	8.0	10	80	5.4	• • •	
54	50	21	16	17	• • •	• • • •	•••	• • • •			15	19500	5.7	-6	74	4.2		

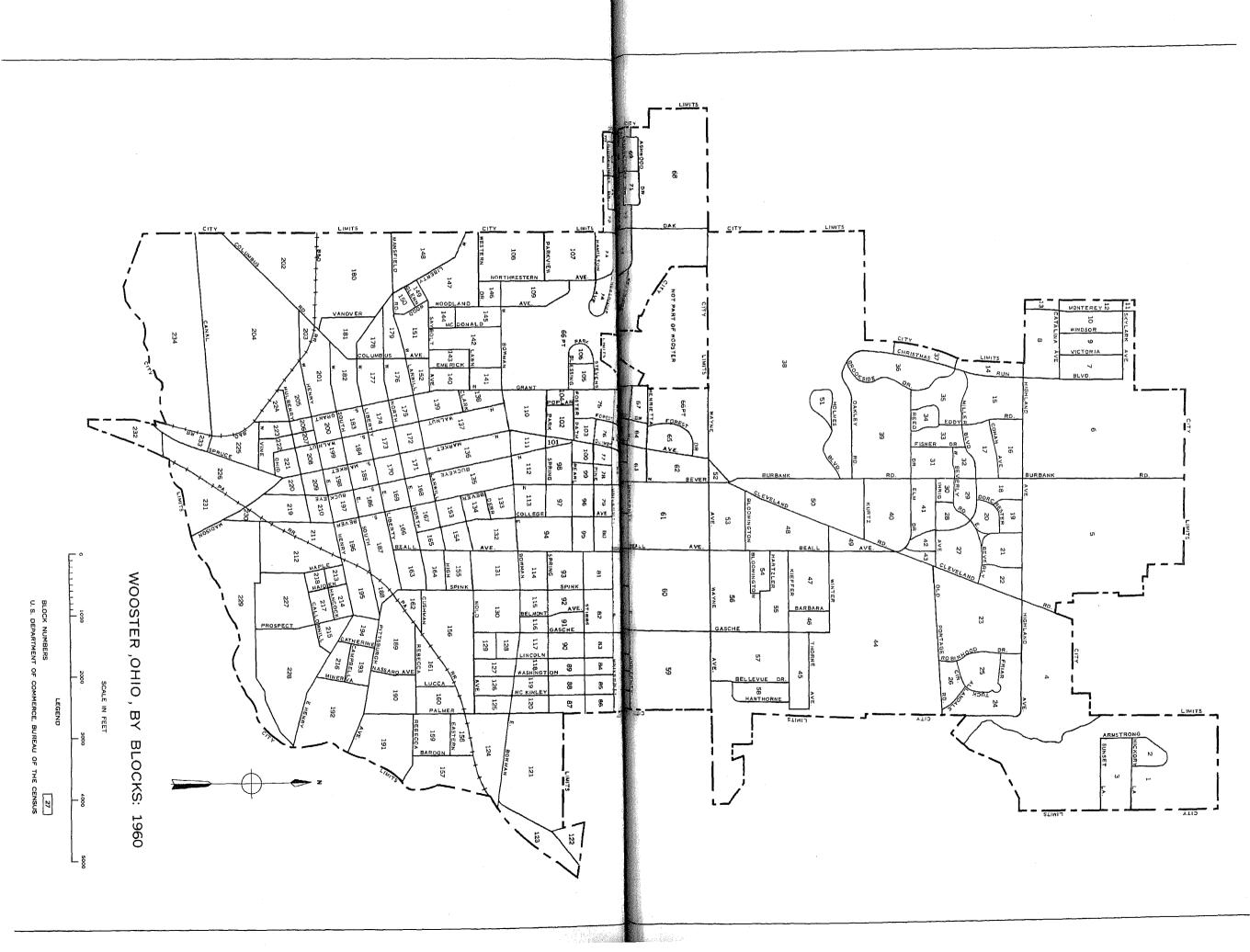
#### Table 2.—CHARACTERISTICS OF HOUSING UNITS, BY BLOCKS: 1960—Con.

				All housi	ng units	by condi	ion and p	lumbing					Оссі	upied hou	sing units			anamonana
i				Sound			Deteri	orating			Ov	vner occupi	ed	Rer	iter occup	ied		1.01
Blocks	Total popu- lation	Total	Total	With all plumb- ing facil- ities	Lack- ing some or all facil- ities	Total	With all plumb- ing facil- ities	some	king or all ities No flush toilet	Dilap- idated	Total	Average value (dollars)	Average number of rooms	Total	Average con- tract rent (dollars)	Aver- age num- ber of rooms	Occu- pied by non- white	or more per- sons per Toom
55 56 57 58 59 60 61 62 64	95 *161 74 34 165 **575 **443 83 76 48	32 537 117 57 137 25 24	30 50 27 11 57 29 13 37 25 24	30 50 27 11 57 25 13 37 25 24	4	2 3	2 3			8	19 37 24 11 47 1 5 22 16	22000 23000 29000 27000 23000 23000 26000 20000 24000	6.3 6.1 6.2 6.3  6.2 7.5 7.5	13 13 1 10 35 7 14 9	95 93 78 44 71 75 90	4.6 5.7 5.1 3.3 4.7 4.2 4.3	1	111111111111111111111111111111111111111
65 66 67 68 71 72 73 74 75	26 151 44 44 34 65 42 63 96	8 57 15 10 11 16 12 16 30	8 55 15 10 11 16 12 16 30	8 55 15 10 11 16 12 16 30		2	2	0 0 0 0 0 0 0 0 0 0 0 0 0 0 0 0 0 0 0		•••	8 40 10 9 11 16 12 16 26	38000 20000 33000 19000 22000 19500 21000 35000 23000 25000	8.9 7.1 8.4 5.4 5.5 5.6 5.6 7.2 7.8	16 5 1	92 96	4.6	000 000 000 000 000 000 000	111
77 78 79 81 83 84 85 86	**50 **70 **2 131 68 54 62 77 64 83	15 12 41 26 19 20 22 21 23	15 12  39 26 19 20 22 21 21	15 12 39 26 19 20 22 21 21		2	2		000		11 20 20 13 15 16 20 22	18500 18500 13000 12500 13500 14000 12000	6.8 8.5 6.0 4.8 5.1 4.9 5.2	4 1 20 6 5 4 5 1	74 60 81	5.4 5.7 4.6		111
88 90 91 92 93 94 95 96	63 70 86 61 77 **96 *111 **100 **93	21 22 28 21 25 31 29 29 20	19 19 25 19 22 24 26 20 29 22	19 19 25 19 21 23 24 20 24 22	1 1 2	23 33 23 7 10 4	25505694	1	000	7	18 23 18 20 17 18 10 10	11500 12500 12500 11500 11000 14000 17500 21000 26000 16000	5.2 5.0 5.3 5.4 6.1 6.5 7.8 7.2 6.9	3 5 3 5 12 19 13 15	75 54 72 70 58 60	5.0 4.2 5.5 4.6 3.3	34 2	111 2 1 2 111 1 2 3
98 99 100 101 103 104 105 106	120 57 59 20 73 37 38 75 21	38 18 20 7 31 15 16 26 8 16	34 18 20 5 29 15 15 26 . 8	34 18 20 5 15 15 26 8		22 2	2 2				24 16 14 19 12 16 8	14000 16500 20000 17500 23000 16000 22000 20000 21000	7.0 7.4 7.2 6.9 7.6 5.3 6.8 6.4 5.7	12 16 2 11 3 4 10	63 83 82  88	4.7 4.8 4.1 5.4	2	519 554 654 664 666 666 666 666 666 666 666
108 109 111 112 113 114 115 116	202 42 90 117 127 71 63 53 28 66	58 11 40 43 52 27 24 16 8 23	48 11 25 41 31 19 20 16 7	48 11 23 39 31 19 20 16 7	2 2	15 2 21 5 4	10 2 18 3 4	5 3 2		3	43 11 16 20 17 14 11 13 8	14500 27000 14000 13500 14000 14500 13500 15000 9000	5.5 7.1 6.6 6.7 6.1 5.9 6.0 5.5 7.4	11 19 21 34 12 11 3	79 63 65 90 68 62	4.7 5.3 4.5 3.7 4.4	1	2 111 2
119 120 124 125 126 127 128 129 130	68 44 2 55 56 66 64 227 *144	20 15 1 21 18 22 23 17 68 41	20 15 21 16 15 20 15 44 35	20 15 21 16 15 20 14 44 35	1	27 73 22 24 6	2 7 3 2 22 5	2			13 6 13 14 20 10 12 34 16	12000 11500 9500 10500 11000 12000 11500	5.0 4.8 4.62 5.25 5.52 5.4 7.4	7 7 8 4 2 12 5 32 24	62 59 57  48 57 56	4.4 4.4 3.4 4.8 5.2 4.5	1	3 2 11 1 1 1 2 7 2
132 133 134 135 136 137 138 140	138 114 42 230 213 *195 96 145 110 73	50 36 17 97 93 73 35 59 37 27	38 36 17 71 87 64 33 52 21	37 34 17 64 82 63 33 51 21	1 2 7 5 1	8 24 6 9 1 7	8 15 6 9 1 7 15 5	9		2	16 18 10 38 26 32 26 23 18	13500 16500 16000 13500 14500 17000 12500 15000 11500	6.4 7.0 6.9 6.2 7.4 6.9 6.1 5.6	32 17 5 55 66 36 9 34 18 8	71 58 75 62 64 73 62 60 62 53	4.4 4.4 5.0 4.2 4.0 4.4 5.9 4.6 4.7 5.1		3
142 143 144 145 146 147	114 48 69 90 52 173 74	38 16 22 29 18 61 25	33 13 15 29 17 53 13	32 13 15 29 17 53	1	5 2 5 1 8 6	5 2 5 1 8 6	   		1 2	28 12 14 23 13 41 15	9500 21000 11000 16500 16500 15000 12000	6.0 5.9 5.6 5.8 6.5 5.6	10 4 8 6 4 16	80 67 88 88 65	5.4 5.1 5.2 4.8 4.5	.,.	2 2

#### Wooster, Ohio

# Table 2.—CHARACTERISTICS OF HOUSING UNITS, BY BLOCKS: 1960—Con.

	Ī			All housin	g units l	oy conditi	on and pl	umbing		1			Occu	pied hou	sing units			
	ŀ			Sound			Deterio				Ow	ner occupi	ed	Ren	ter occup	ied		1.01
Blocks	Total popu- lation	Total	Total	With all plumb- ing	Lack- ing some or all	Total	With all plumb- ing	Lack some of facili	or all ties	Dilap- idated	Total	Average value	Aver- age num- ber	Total	Average con- tract rent	Aver- age num- ber	Occu- pied by non- white	or more per- sons per
				facil- ities	facil- ities		facil- ities	With flush toilet	No flush toilet			(dollars)	of rooms		(dollars)	of rooms	white	room
149 150	23 20 180	10 8 74	10 5 45	10 5 45		2 25	2 23 19	2	***	· 1 4 3	7 5 54 11	11500 11000 11000	5.9 4.8 4.0 6.5	2 3 20 23	66 71	3.9 4.9		4
153	101 96 133	34 42 47	12 37 34	12 33 34	4	19 5 9	4 9	1		•••	12 16	13500 13000	6.0	28 30	61 70	4.0	•••	2
154 155 156	77 208	20 76	18 58	18 58	• • •	2 18	18	• • • •	***	3	14 35 13	15500 10000 6500	7 · 4 6 · 0 4 · 1	34 4		4.4	1	1 5 4
157 158	51 10	17 3	12	11		•••				•••	•••	•••	•••	•••	•••	•••	•••	3
159	112 73	34 23	27 18	27 18	:::	2	2 3 3	•••		5 2 1	22 20 13	9000 9500	5.7 5.6 5.9	10 2 3	• • • •	4.6		1
161 162 163	45 25 83	16 11 36	12 11 24	12 11 24	• • •	3 10	10		• • • •	2	6 9	8000	6.2	3 24	59	3.7	- :::	3 4
164 165	93 77	29 28	21 19	21 19	:::	8 9	8 9	• • •	•••	2	13 11 5	12000	7.3 6.2 7.4	16 13 30	57	4.9 5.2 3.9		2 3
166 167 168	*93 108 40	35 42 17	23 36 14	23 34 14	2	10 5 1	10 5 1	•••	•••	1 2	20		6.5	21 7	60	5.1		***
169 170	15 11	7 8	6 8	5 8	1	:::	:::	• • • •	• • •	1	1			6 7 19	60			1
171 172 173	38 **82 17	23 25 16	23 19 1	22 15 1	4	6 15	2 8	4 7			7	16500	6.4	16 12	55 59	3.6	:::	1
174	70 50	34 23	27 23	25 23	2	7	6				10 19	13000		25 13 28	77	5.1		1 4
176 177 178	138 127 128	49 55 40	37 43 33	41	5 2 2	12 12 7	12 11 6	1 1			17	10500	6.2	34	l∳ 52	3.6		3
179	98 70	32 24		29 16	•••	3 3	3 2	··:			20 15	9500	7-1	9	40	3.0		2
182 183	102 58	43 26 15	42 23	37 22	5 1 1	1 3 14	1 3 9				13	• • • •	5.0		3 50 3 37	3.1	3	3
184 185 186	16 37 **89	16	16	15 16		1	1	:::	:::		14			13 12 48	2   51	. 4 • 1		1
187 189 190	201 *150 134	62 35 41	34	34 27		27 4 5	27 4 5		***	1 4 3	. 21	9000	5.9	1.	5 63	5 5 1	L  •••	5
191	167 126	51 38	36 25		···	11	11			. 1	27	7000	5 • 3	10	5 50	4 • 2	2	3
193 194	54 64	14	10 18	10 18	:::	1 15	1 15			7	11	9000	6.7	•	7 83	5 - 6	7	•••
195 196 197	97 119 93		20	20		14	14			7	22	9000	7.0	20	0 46	4	7	2
198	**53 83 23	26 45	26 35	26 15	20	10	10	• • •			1 5	5	6.0	) 3		2.0	9 :	. 1
201	48 82	19	17	17		2 4					20	10000	5 • 5	5   :	8 6: 5 7:	5 . 5 . 3	2	. 2
206	38 31	16	15 12	14	1	1	1	4	•••	• • • •		5 950	6.7	?	7 38		3	
208 · · · 209 · · · 210 · · ·	86 90 69	32	32	31	1		•••			•••	12	950	6.5	5 1 7 1	5 4	6 4	6	2 2
211 213	106 37	35 7	32	30		3 4	3			• • • •	.   -	3	•   •••	•	4	•   ••	•   ••	
215	76	21	21	21							. 1	7 1050	0 5.	1 3	4 ::	• • • •	• .	1 7
216 217 218		22	22	22			2			•••	19	5 750 4 ••	0 5.0	• .	6 6			
219	82 73	27	2.5	25		2	2		• • •	• • • •	: 1	700	0 6.0	7 1	7 4	4 4. 1 5.	5	. 2
221 222 223		31	31	31							2		0 5.	6	5 4 8 5 2 ••	3 4.	4	
224	79	34	34	34							. 1	2 850	0 6.	6 1	.6 5	2 4.	7	
226 227	75	) 5	5 4	<b>↓</b>			.∥ 1		• • •	•   ••	•	9 1050 4 900		•	4	: ::	: ::	:  '';
228 · · · 229 · · · 231 · · ·	.   3	3 2	2	·   · · ·			.   •••		: ::	:  ::	:  ::	: ::	:  ::	• •		•   ••	• •	
233								•••	•	•	• • • • • • • • • • • • • • • • • • • •	• • • • • • • • • • • • • • • • • • • •	• • • • • • • • • • • • • • • • • • • •	•				



U.S. CENSUS OF HOUSING: 1960

Series HC(3)-323

CITY BLOCKS

Wyoming, Ohio


Prepared under the supervision of WAYNE F. DAUGHERTY, Chief Housing Division



U.S. DEPARTMENT OF COMMERCE Luther H. Hodges, Secretary

BUREAU OF THE CENSUS

Richard M. Scammon, Director (From May 1, 1961) Robert W. Burgess, Director (To March 3, 1961)





# BUREAU OF THE CENSUS

RICHARD M. SCAMMON, Director (From May 1, 1961) ROBERT W. BURGESS, Director (To March 3, 1961)

A. Ross Eckler, Deputy Director
Howard C. Grieves, Assistant Director
Conrad Taeuber, Assistant Director
Morris H. Hansen, Assistant Director for Statistical Standards
Charles B. Lawrence, Jr., Assistant Director for Operations
Walter L. Kehres, Assistant Director for Administration
Calvert L. Dedrick, Chief, International Statistical Programs Office
A. W. von Struve, Acting Public Information Officer

#### Housing Division-

WAYNE F. DAUGHERTY, Chief
DANIEL B. RATHBUN, Assistant Chief
BEULAH WASHABAUGH, Special Assistant
MILTON D. LIEBERMAN, Chief, Coordination and Research

Decennial Operations Division—GLEN S. TAYLOR, Chief Electronic Systems Division—Robert F. Drury, Chief Field Division—Jefferson D. McPike, Chief Geography Division—William T. Fay, Chief Population Division—Howard G. Brunsman, Chief Statistical Methods Division—Joseph Steinberg, Chief

Library of Congress Card Number: A61-9347

#### SUGGESTED CITATION

U.S. Bureau of the Census. U.S. Census of Housing: 1960. Vol. III, City Blocks.
 Series HC(3), No. 323.
 U.S. Government Printing Office, Washington, D.C., 1961.

For sale by the Superintendent of Documents, U.S. Government Printing Office, Washington 25, D.C. or any of the Field Offices of the Department of Commerce - Price 20 cents.

#### Wyoming, Ohio

Table 1.—CHARACTERISTICS OF HOUSING UNITS, FOR THE CITY: 1960

Subject	Number	Percent	Subject	Number	Percent
All housing units	2,426	100.0	Occupied housing units—Con.		
CONDITION AND PLUMBING			COLOR		
Sound With all plumbing facilities Lacking some or all facilities.	2,209	91.7 91.1 0.6	White	2,048 305	87.0 13.0
Lacking some or all facilities.  Deteriorating.  With all plumbing facilities.	136 127	5.6 5.2	PERSONS PER ROOM		
Lacking some or all facilities	9 9	0.4	1.00 or less	2,269 84	96.4 3.6
No flush toilet	 66	2.7	AVERAGE NUMBER OF ROOMS		
Occupied housing units	2,353	100.0	Owner occupied	6.7 4.3	
TENURE			VALUE AND RENT		
Owner occupied	1,843 510	78.3 21.7	Average valuedollarsdollarsdollars	26,900 83	

NUTE. -- On the map for Wyoming approximately 70 blocks are identified.

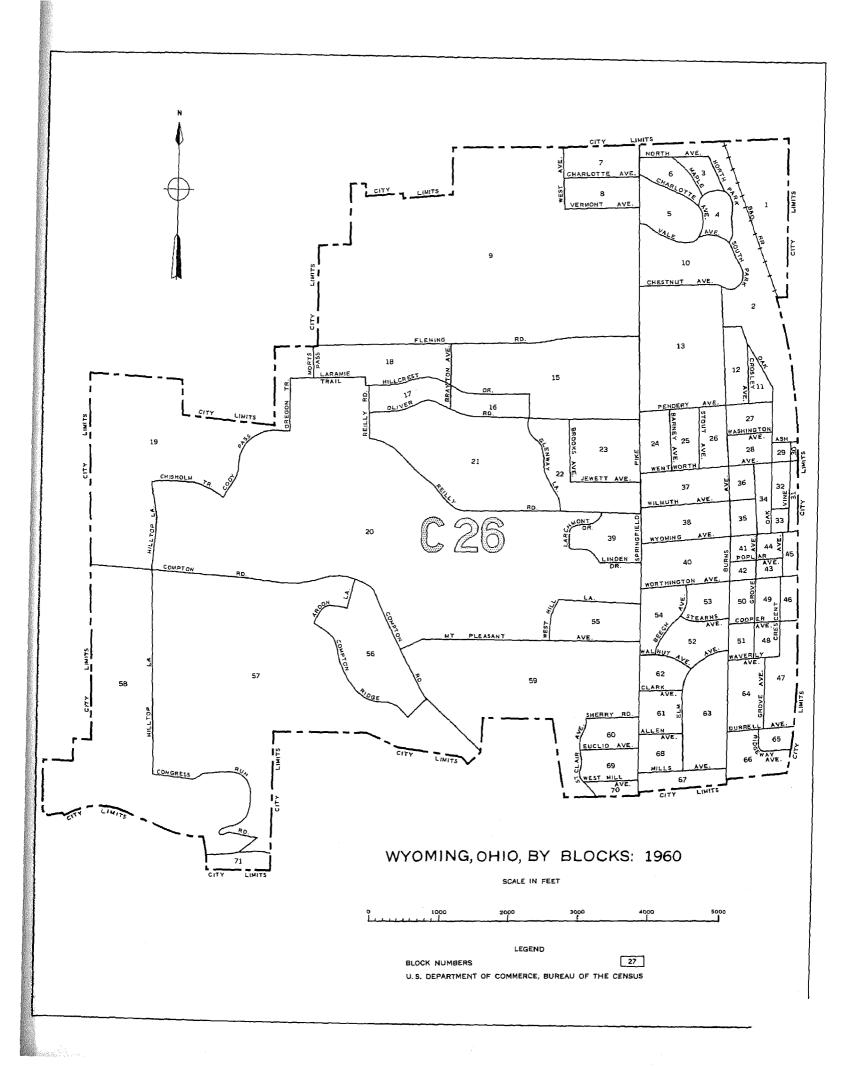
Table 2.—CHARACTERISTICS OF HOUSING UNITS, BY BLOCKS: 1960

	T			All housi	ng units	by condi	tion and p	lumbing					Occi	upied hou	sing units			
		Total		Sound			Deteri	iorating			Ov	vner occupi	ed	Ren	ter occup	ied		
Blocks within census tracts	Total popu- lation		Total	With all plumb- ing facil- ities	Lack- ing some or all facil- ities	Total	With all plumb- ing facil- ities	Lac	king or all ities No flush toilet	Dilap- idated	Total	Average value (dollars)	Average num- ber of rooms	Total	Average con- tract rent (dollars)	Average number of rooms	Occu- pied by non- white	I.0I or more per- sons per room
C-26 2 3 4 5 6 7 8 9 10	*7736 136 63 76 76 79 102 83 863 122	2426 444 19 19 30 27 34 32 265 42	2224 29 19 17 30 26 33 31 264	2209 27 19 17 30 26 33 31 264	15 2	136	127 3 2 1 1 1 1 8	9		66 12	1843 23 17 17 18 19 22 14 245 28	26000 15000 15000 17000 19500 16000 13500 17500 26000 14000	65.1 65.1 5.4 65.1 5.6 6.1 5.6 6.1 5.6	510 19 10 7 12 18 14 13	83 50  80 102 66 113 103	4.8 3.8  3.4 4.7 4.0 3.1 4.5 5.6	305 30	84 7 1 1 1 2 2 6 3
11 12 13 15 17 18 19 20	67 134 263 334 96 84 174 94 *783	21 42 87 99 27 22 47 28 215 24	21 40 80 95 26 22 47 28 214 23	21 38 78 95 26 22 47 28 214 23	2 2	2 6 4 1	2 6 4 1			1	21 32 51 27 27 22 44 24 195 23	12500 13500 16000 31000 31000 38000 35000 39000 40000	6.1 6.2 5.7 7.3 7.4 6.1 6.9 7.9 8.6	10 32 8  3	59 78 133 	3.8 4.8 5.8	21 39 48	3 2
22 23 24 25 26 27 28 29 30	138 116 72 62 99 71 51 46 8	42 35 24 21 34 22 23 16 6	42 33 24 21 33 19 23 3	42 33 24 21 33 19 23 3		2	1 3 2	0 0	0 0	11 6 4	33 34 20 17 15 16 14 4	37000 32000 21000 19500 18000 14000	8.1 7.9 6.2 6.9 6.6 6.2 5.6	8 14 16 8 12 7	200 76 65 56 36	5.0 4.4 4.5 4.4 3.7	22 15 16 4	1 1 3 1 2
32 33 34 35 36 37 38 40	117 48 61 22 54 67 89 67 76 23	42 17 27 11 18 22 26 21 24	12 57 9 21 21 21 18 8	9 5 6 21 21 21 17 8	3 1 2 	19 8 8 2 10 1 5	17 65 28 1 55	2 2 3		11 4 12	22 5 8 8 20 20 17 11 6	7000 11000 8500 17000 15000 27000 31000 40000 30000 23000	5.1 5.4 5.0 6.4 7.9 7.9 8.5 9.0 8.5	20 12 18 2 8 2 6 4 12 2	38 39 45 68 143	3.4 3.7 3.3 3.5 5.3	39 3 25 2	7 3 2
42 44 45 47 48 49 50	22 42 36 51 34 111 50 60 46	7 16 13 21 14 38 16 18	5 12 9 21 14 36 16 12 9	5 12 8 21 14 35 16 12 9	1	2 34 2 64	2 3 4			1	6 7 5 6 33 14 11 7	22000 15500 14000 14500 16500 17600 20000	7.3 5.4 5.8 5.0 4.9 5.8 7.3 8.1 7.5	97 19 75 16 66 3	55 75 51 69 63  88 88	3.4 4.0 3.9 3.9 3.4 4.8 4.7	1	22 1 1 2 1 1
52 53	51 43	12 10	11	11 9	:::	1	1 1		:::	•••	11	28000 28000	8 • 8	1	• • • •		• • •	• • •

# Table 2.—CHARACTERISTICS OF HOUSING UNITS, BY BLOCKS: 1960—Con.

				All housi	ng units	by condit	ion and p	lumbing			Occupied housing units									
	ŀ			Sound		Deteriorating					Owner occupied			Ren	ter occup		1.01			
Blocks within census tracts	Total popu- lation	Total	Total	With all plumb-	Lack- ing some	Total	With all plumb-	Lacl some facil	or all	Dilap- idated	Total	Average value	Aver- age num-	Total	Average con- tract	Aver- age num-	Occu- pied by non-	or more per- sons		
			lotal	facil- ities	or all facil- ities	lotal	ing facil- ities	With flush toilet	No flush toilet		lotai	(dollars)	ber of rooms	7 Otal	rent (dollars)	ber of rooms	white	room bet		
54 55 56	84 122 121	23 44 34	20 42 34	20 42 34		3	3 2	•••			15 27 34	22000 30000 36000	7.2 6.9 7.1	8 17	121 128	5.3 4.1	***	1		
57 58 59	516 96 124	147 34 49	146 34 49	146 34 49	•••	1	1			•••	137 28 37	36000 36000 21000	6.8 7.1 6.3	3 1 9	125 79	4.7	• • • •	111		
61	111 69 67	38 19 19	38 19 19	38 19 19		• • • •		:::	•••		23 17 13	17500 24000 24000	5.9 6.7 6.8	14 2 6 8	135	5.9 6.2 4.9	:::	1		
64	131	37 49	36 49	36 49		1		•••	•••		28 32	17000	5.6 5.1	13	82	3.5		2		
65 66 67	61 123 76	19 37 24	19 36 24	19 36 24	• • • •	1	1		• • • •	• • • •	16 25 18	15000 16500 19500	6•1 6•7	11	72 92	4.5 4.5 5.0		2		
68 69 70	77 95 47	30 34 16	28 34 16	28 34 16	***	2				• • • • • • • • • • • • • • • • • • • •	21 21 9	18500 18500 19000	5+8 6+0 6+1	13 7	65 82 71	3•6 4•4	***	33		
71	17	6	6	6		• • • •	• • • • • • • • • • • • • • • • • • • •	•••	• • • •	•••	4	•••	•••	1	•••	***		1		

<sup>☆</sup> U.S. GOVERNMENT PRINTING OFFICE: 1961-612766/16



U.S. CENSUS OF HOUSING: 1960

Series HC(3)-324

CITY BLOCKS

Youngstown, Ohio

Prepared under the supervision of WAYNE F. DAUGHERTY, Chief Housing Division



U.S. DEPARTMENT OF COMMERCE Luther H. Hodges, Secretary

BUREAU OF THE CENSUS
Richard M. Scammon, Director (From May 1, 1961)
Robert W. Burgess, Director (To March 3, 1961)





# BUREAU OF THE CENSUS

RICHARD M. SCAMMON, Director (From May 1, 1961) ROBERT W. BURGESS, Director (To March 3, 1961)

A. Ross Eckler, Deputy Director
HOWARD C. GRIEVES, Assistant Director
Conrad Taeuber, Assistant Director
Morris H. Hansen, Assistant Director for Statistical Standards
Charles B. Lawrence, Jr., Assistant Director for Operations
Walter L. Kehres, Assistant Director for Administration
Calvert L. Dedrick, Chief, International Statistical Programs Office
A. W. von Struve, Acting Public Information Officer

#### Housing Division-

WAYNE F. DAUGHERTY, Chief
DANIEL B. RATHBUN, Assistant Chief
BEULAH WASHABAUGH, Special Assistant
MILTON D. LIEBERMAN, Chief, Coordination and Research

Decennial Operations Division—GLEN S. TAYLOR, Chief Electronic Systems Division—Robert F. Drury, Chief Field Division—Jepperson D. McPike, Chief Geography Division—William T. Fay, Chief Population Division—Howard G. Brunsman, Chief Statistical Methods Division—Joseph Steinberg, Chief

Library of Congress Card Number: A61-9347

#### SUGGESTED CITATION

U.S. Bureau of the Census. U.S. Census of Housing. 1960. Vol. III, City Blocks.
Series HC(3), No. 324.
U.S. Government Printing Office, Washington, D.C., 1961.

For sale by the Superintendent of Documents, U.S. Government Printing Office, Washington 25, D.C. or any of the Field Offices of the Department of Commerce - Price 30 cents.

Table 1.—CHARACTERISTICS OF HOUSING UNITS, FOR THE CITY: 1960

Subject	Number	Percent	Subject	Number	Percent
All housing units	50,975	100.0	Occupied housing units—Con.		
CONDITION AND PLUMBING Sound With all plumbing facilities Lacking some or all facilities Deteriorating With all plumbing facilities	2,348	81.7 77.1 4.6 14.6	COLOR White	40,596 8,002	83.5 16.5
Lacking some or all facilities.  With flush toilet.  No flush toilet.  Dilapidated.	1,154 987	2.3 1.9 0.3 3.6	1.00 or less	43,970 4,628	90.5 9.5
Occupied housing units	48,598	100.0	Owner occupied	5.8 4.3	•••
Owner occupied	32,462 16,136	66.8 33.2	Average value	12,400 59	

NOTE .-- On the map for Youngstown approximately 1,800 blocks are identified.

Table 2.—CHARACTERISTICS OF HOUSING UNITS, BY BLOCKS: 1960

				All housi	ng units	by condi	tion and p	lumbing			Occupied housing units								
				Sound			Deteri	orating			Ov	vner occupi	ed	Ren	iter occup	ied		1.01	
Blocks within census tracts	Total popu- lation	1-	Total	With all plumb- ing facil- ities	Lack- ing some or all facil- ities	Total	With all plumb- ing facil- ities	some	king or all ities No flush toilet	Dilap- idated	Total	Average value (dollars)	Average number of rooms	Total	Average con- tract rent (dollars)	Average number of rooms	Occu- pied by non- white	or more per- sons per room	
E-1	1637	447	438	425	13	6	1		5	3	365	13500	5•3	23 4	59	5.4		61	
1 2 3 5	78 36 3	25 7 2 1	24 7	24 6	1	1		•••	1	• • • •	21 5	10500 20000	5.0 8.2	2	• • • •	•••		2	
8 9 10	60 217 150	24 52 35	24 52 35	24 52 35	• • • •			• • • •	•••		16 50 35	16000 13000 12500	5+1 5+4 5+1	***	•••	•••		6	
11	114 687	26 205	26 203	26 - 200	3	2	:::	•••	2	•••	25 156	12500 14000	5+4 5+3	1 5	•••	4.6	:::	26	
15 15 16	12 146 127	37 30	36 26	27 26	9	2	1	•••	1	1 2	27 26	11000 13500	5•4 5•8	7 3	54	4.7		6	
E-2	2189	710	598 30	455 18	143 12	49	30		17	63	414 28	7500 6000 7500	5.3 5.2 4.9	161 2	71	4.1	488 29 9	130 10	
2 3 4 5.,.	25 33 53 33	9 12 14 7	12 12 6	8 10 7 3	1 2 5	2	1	•••	1	1	8 10 3 6	7500	5.3	10	114	3.7	11 12 6	1 4	
6 7 8	35 13 16	9 3 4	8	2	6	1	•••	•••	1	•••	7	5000	6.6	1	• • • •	•••	8	3	
9 10	15 22 81	3 6 21	6 21	5 14	1 7	• • • •		•••	•••	•••	4 5	6000	5+4	2 16	41	4.6	6 21	;	
12 13 14	31 22 27	. 10 6 8	10 5 6	7 3 3	3 2 3	1 1	• • •	•••	i 1	1	8 4 5	5500 5000	4+5 5+4	2 1 3	• • •	•••	10 5 7		
15 16 18 19	12 4 10 62	3 2 2 18	16	•••	7	1			1	1	12	8000	4.8	5	• • • •	4.2	17		
21	50 50 34	15 14 10	15 14 10	12 12 9	3 2 1	• • •	•••	•••	•••	•••	11 10 7	6500 6500 8000	4•7 5•1 4•9	4 4 2	•••	•••	15 14 9	3	
23	59 72 337	15 18 95	15 17 93	12 12 56	3 5 37	1 1		•••	1	:::	11 13 75	8000 7000 7000	4.8 5.8 5.2	4 3 15	43	5.0	15 15 64	1.5	
30 31 32	47 93 50	14 26 13	14 26 12	10 18 9	4 8 3	:::	•••	• • • •	1	•••	12 18 5	7500 10000	4.8 6.5 5.6	1 6 5	36 49	3.2 4.6	13 20 5	3	
33 34	5 39 3	1 7	7	1	6		•••	• • • •	• • • •		6	6500	5.3	• • • •	• • • • • • • • • • • • • • • • • • • •	•••	5	3	
36 38 39	10 22 26	3 5 7	• • •	• • •		1	1	• • • •	•••	4 7	*** 4 6	4000	4.8	1	• • • • • • • • • • • • • • • • • • • •	***	4 5	2	
40 41 42 43	24 29 16 34	7 10 3 6	1. 2	2	1	1	:::	•	• • •	7 9 •••	6 8	3500 3500	4.3 5.3 5.0	1 1 	• • • •	***	6 9 	2	

## Table 2.—CHARACTERISTICS OF HOUSING UNITS, BY BLOCKS: 1960—Con.

		<del></del>		All housin	ng units	by condi	tion and p	lumbing					Оссі	pied hou	sing units			
				Sound			Deteri	orating			Ov	vner occupi	ed	Ren	ter occup	ied		
Blocks within census tracts	Total popu- lation	Total	Total	With all plumb- ing facil- ities	Lack- ing some or all facil- ities	Total	With all plumb- ing facil- ities	Lac some facil With flush toilet		Dilap- idated	Total	Average value (dollars)	Average number of rooms	Total	Average con- tract rent (dollars)	Average number of	Occu- pied by non- white	or more per- sons per room
44 45 46 49 50 51 52	31 31 12 17 71 28 7 363	10 10 3 3 13 1 10 4 219	3 2  1  205	3 2  1	1	7 3 8	7 2  8  2	1	3	5  4  3	10 7  8  10	8500 7000 ••• 9500 5000	5.3 4.6 5.3 4.9	5 5 54	41	4.6	10 9 10 5 75	2 3 **1 5 **1 1
E-3 2 2 4 5 6 7 8	2743 54 107 7 15 88 29 53 24	780 16 28 1 3 24 7 15 9	638 10 17 11 6 14 9	625 10 16  11 6 14 9	13	119 6 11  13 1	106	12	1	23	637 13 24  15 6 12 7	10000 8000 11000  8500 10000 9500 9000	5.7 5.4 6.3 5.3 5.3 5.4 4.6	102 2 4	51  54	4.7	119 6 12  4 1	81 3 3 1 1 1 1
10 12 13 14 15 16 17 18	40 46 38 45 17 63 49 35 37 78	13 15 9 15 4 17 17 10 10	12 11 8 11 ••• 14 17 10 9 22	12 11 8 11 ••• 14 17 10 9	•••	1 4 1 4 2	1 4 4 2		0 0 0 0 0 0 0 0 0 0 0 0 0 0 0 0 0 0 0 0	1	11 13 9 12 15 12 10 9	8500 10500 11500 9500 9500 9000 16000 11000 9500	5.4 5.8 6.1 5.8 6.4 5.4 5.7 5.7	1 2 2 3		•••	2  1 3 4	2 11 1 1 11 11 11 12
20 21 22 23 24 26 27 28	51 24 22 10 33 71 48 35 91 89	16 8 8 3 9 19 13 11 20 25	11 6 5 8 17 13 5 18 17	11 65 8 16 13 5 18	1	4 2 3 1 2  4 1 8	3 1 3  1 1 1	1 1	0 0	1	15 8 8 17 12 11 20 21	8000 8500 8500 11000 13500 6500 8000	6.3 5.8 5.8 5.8 5.8 5.9 5.4 5.4	1 1	•••	000 000 000 000 000 000 000 000 000 00	24 8	1 1 2 1 1 ***
30 31 32 33 34 35 36 37	82 64 2 110 278 37 33 106 44 43	22 18 1 38 79 10 7 28 15	18 12 35 72 9 7 27 7	15 12 34 72 9 7 27 7	1	4 3 2 7 7	4 3 1 7	1 3		1	17 15 26 61 9 7 23 10	8000 5000 14500 13500 11000 14000 8500 11500	5.3 5.2 5.7 6.1 5.8 6.4 5.7 6.5	5 1 14 1 1 4	45	3.8 4.4	3 1 21 11 2 3 1 7	3 3 4 5 1
40 41 43 45 46 48 50	61 30 152 119 45 15 73 57 78	14 10 43 32 14 5 21 24 16	7 40 24 12 4 19 21	7 40 23 10 4 19 21 15	1 2	6 1 3 6 1 1 2 2 1	6 1 3 6 1 1 2 2 1		0 0 0 0 0 0 0 0 0 0 0 0 0 0 0 0 0 0	1 5 2 1	7 6 34 29 12 4 18 16	9500 10500 11000 10000 8000 11000 10000	5.4 4.7 6.0 5.2 5.0 5.6 5.1	7 37 32 2 1 7 4	45   55	4.7 4.1  4.3	3	3 2 6 4 1 1 2 2 3
E-4 2 3 4 5 6 7 8	*3078 28 66 15 30 62 202 6 2	821 7 18 4 7 16 60 2	595 7 4 3 4 48	531 5 2  1 1 38	64 2 2 3 10	185 13 4 12 10	74	16	95 11 4 12 6	41	624 5 14 3 13 35	8500 8000 5000 4500 8000	5.5 5.2 4.1 4.5 5.7	157 2 4 3 3 18	50	4.7	439 6 18 10 5	131 6 6 10 2 3 10
10 11 12 13 14 16 17 18	5 12 6 11 16 25 13 20 49 *94	3004470585 15	5 4 8 13	2 6 10	3 1 2 3	2			2	1	6 7	5000	4.2 6.3 5.6	1 2 2 8	• • •	4.8	7  5 8	*** *** *** *** 2 *** 3
20 21 22 23 24 25	26 14 16 31 69 8 20	7 5 8 11 3 4	5 5 3 6 7	5 4 3 4	2 3	2 2 2 4	1	1 1	1 4	***	4 4 7 10	5500 4500	5.1 5.7	2 1 1 1	• • • •	**** *** *** ***	5 2 5 8 11	6

#### Youngstown, Ohio

#### Table 2.—CHARACTERISTICS OF HOUSING UNITS, BY BLOCKS: 1960—Con.

				All housi	ng units	by condi	tion and p	olumbing					Осс	upied hou	sing units	<del> </del>		
		<b></b>		Sound				iorating		J	Ov	vner occupi		т	ter occup		]	Γ
Blocks within census tracts	Total popu- lation	Total	Total	With all plumb- ing	Lack- ing some or all	Total	With all plumb- ing	some facil	king or all ities	Dilap- idated	Total	Average value	Aver- age num- ber	Total	Average con- tract	Aver- age num- ber	Occu- pied by non-	0r more per- sons
				facil- ities	facil- ities		facil- ities	With flush toilet	No flush toilet			(dollars)	of rooms		rent (dollars)	of rooms	white	per room
27 28 29 31 32 34 35	13 11 18 40 *150 *110 65 39 53 15	3 5 12 35 30 16 13 9	10 30 22 15 9 7	3 6 25 22 15 9 5	4 5		1 1 7 1 1 1 1	1	1 3 1 1 1 1	1 1	4 10 27 23 14 12 9	6500 7000 8000 6000 5500 7000	5.4 5.1 6.1 5.5 5.1	1 8 4 2	46 ••• ••• •••	4.5	11 33 23 9 7 6	1 1 7 2 2 1 2
37 38 45 48 49 50 51 53	8 13 205 18 18 27 35 13	3 4 57 2 7 8 6 8 4 28	48 1 2 4 7	47 1 2 3 7	1	5 4 22 1	1		4 2 2	24	45 46 64 60 NO	11000 6000 8000 5500	5.2 5.8	10	58	5.2	6 1 6 6 8	6 2 2 8
56 64 65 67 68 70 74	5 72 42 7 24 3 4 2 7 6	1 19 14 4 5 2 1 2	13 9	13 9		6 5 2	65			2	18 12 4	7500 8500	6.1	1 2	*** *** *** *** *** *** ***	***	14 9	1
78 79 80 81 83 84 86 87	19 124 16 3 4 18 25 15	4 24 6 1 4 3 1 2 3	17 4	17 3 	1	5 1	3 1	2		2	21 5	8500 6000  6500	6.3	3 1			16 6	6 1
89 90 92 93 96 99 100 101	6 2 13 8 8 19 87 4 264 57	2 1 4 2 2 5 24 1 74 21	3 20 65 16	3 20 63	2	2 3	1 3	1	1	1	4 19 53	14000 8500 7500	6.6 5.6	1 5	45 47 45	4.6 5.0	2 12	1 1 12 1
104 105 106 107 110 111 112 113	31 62 31 30 41 21 60 45 53	11 16 1 6 7 9 8 14 12 17	11 15 5 6 9 8 10 12	11 15 5 6 9 8 10 12		1	1 2	2		1	7 15 ••• 4 7 9 8 11 10	15000 16500  15500 11000 11000 9500 11500	5.4 5.4 5.0 5.1 5.5 6.5 5.9	2 1 2 1 3	•••		6 9 4 3 9 1 6 11 5	2 2
E-5 2 3 4 5 6 7 8	*5995 71 18 89 288 681 14 12 45	1525 20 4 23 81 151 3 10 18	1331 17 20 69 142  9 8	1323 17 20 67 142 9 8	2	169 3 11 7	158 3	10	1	25	945 15 15 60 52	9000 11000 9500 11000 9500 000 9000	5.3 5.4 5.4 5.4 5.4 5.7	534 5 7 21 94  6 3	50 61 58 45 48	4.5 4.6 5.3 4.4 4.6	71	311 2 7 3 9 50  2 3
10 11 12 13 14 15 16 17 18	28 1132 78 117 111 137 213 129 154 61	8 215 19 28 31 34 49 34 49	7 214 19 28 31 34 49 34 41	7 214 19 28 31 34 48 34 44	1	1	1			•••	7 18 24 25 25 42 31 41	10000 8500 9500 9500 9000 9000 9000 10000	5.76930459 4.9554.9	1 211 1 4 3 7 5 2	67	4.6	1171 2	1 102 1 8 4 3 10 8 8 3
20 21 22 23 24 25	154 85 296 40 53 50	40 30 85 14 15	40 30 73 9 14 8	40 30 73 9 14 8	•••	8 5 1	6 5 1	2	•••	4	33 18 65 7 12	9500 9500 9500 10000 9500 5500	4.6 5.1 5.7 5.1 5.2 4.7	6 9 16 7 3	192 71 50 36	4.3 4.4 4.1 4.6 4.2	3 1	7 13 1 1

## Table 2.—CHARACTERISTICS OF HOUSING UNITS, BY BLOCKS: 1960—Con.

				All housir	ng units	by condit	ion and p	lumbing					Оссі		sing units			
Blocks within	Total			Sound With all	Lack-		Deteri With all	some	king or all	Dilap-	Ow	ner occupi	Aver-	Ren	Average	Aver- age	Occu- pied	1.01 or more
census tracts	lation	Total	Total	plumb- ing facil- ities	some or all facil- ities	Total	plumb- ing facil- ities	facil With flush toilet	No flush toilet	idated	Total	Average value (dollars)	num- ber of rooms	Total	tract rent (dollars)	num- ber of rooms	by non- white	per- sons per room
26 27 28 30 31 32 34 35	53 106 28 28 15 7 2 10 32 13	13 34 8 8 3 1 5 6 4	11 19 8 7	11 19 8 6	2 0 0 0 0 0 0 0 0 0 0 0 0 0 0 0 0 0 0 0	2 15	2 14	1		1	9 23 8 8	8000 7000 10000 10500	5.7 5.5 5.1  4.8	39	•••	4.0	1	3 4 1 1
37 38 39 41 42 43 44 45 46	25 52 105 41 16 32 93 152 *124 147	10 12 36 10 6 12 27 35 28 28	10 10 34 10 6 9 11 19 14	10 10 32 10 6 9 11 19 14	2	22 22 15 7 14 9	22 22 13 63 7	2		1 1 9	8 10 31 10 6 9 25 19 15 17	9500 10000 10500 8500 7500 6500 5500 5000	5.789 5.55.90 5.55.90 5.90 5.90 5.90 5.90 5.	2 1 4  1 1 16 13	44	4.3	34 5 14 30 19	1 3 ••• 1 ••• 2 6 12 8 7
48 49 50 51 53 54 55 56	173 106 105 51 33 32 46 51 83 122	56 29 31 12 8 12 14 13 26 37	41 25 14 12 8 12 14 13 24 28	41 25 14 12 8 12 14 13 24 28	000	14 3 16 	14 3 16 	0 0 0 0 0 0 0 0 0 0 0 0 0 0 0 0 0 0 0	0 0	11	40 15 28 11 7 8 12 13 20	9000 9000 9000 9000 10000 11000 11000 10500 8500	4.9 6.1 5.2 5.7 6.5 6.5 6.5 5.5	14 14 3 1 1 3 2	*** *** *** 62	4.6 4.9  3.8 5.0	19 2 15 1	4 4 3 3 1
E-6 2 3 4 5 6 7	*4919 41 28 21 45 54 279 76 **118	1390 11 7 10 13 19 85 23 27	990 11 6 9 12 17 80 19	971 11 6 9 12 17 78 19 10	19	252 1 1 1 2 5 4 12	1 1 2 5	25	2	148	1004 11 7 9 10 13 70 16 13	8500 110000 10000 11500 11500 11500 10000 8500 7000 6000	5.3.1.90 6.3.9 6.5.5 5.5.5	354 ••• 1 2 5 14 7 14	54 49	4.5  5.0 4.7 4.3 4.4 3.6	275  1 1 2  11 20	172  1  3 1 2 6
10 11 12 13 14 15 16 17	125 51 139 105 77 52 77 69 5	38 16 41 28 27 15 21 19	5 22 24 11 6 10 19 17	5 2 22 21 4 10 19 17	2	19 35 15 8 10 5 1	13 8 8 3 1	2 2	•••	14 11 2 9 11	28 7 22 20 9 7 17 16	5500 5500 6500 6000 6000 7500 8000	5.2 5.4 5.2 5.1 5.4 5.3 5.6 5.4	10 8 16 8 17 7 2 2	34 42 38 35 50	3.9 3.1 3.9 4.6 4.2 5.3	24 13 13 17 20	6 5 7 6 3 3 2 2
22 23 24 25 26 27 28 29 30	3 63 87 75 49 20 51 70 61 54	1 23 24 22 12 4 10 19 20	22 22 22 8  3 8			1 2 3 5 7 10 8	4 5 10	1 2		1 5 9 2 3	21 23 21 9 8 11 12		5.0 5.2 5.8 6.0 5.6 5.5	2 1 2 2 8 6	39	4.5 4.2		5 1 2  3 3 3
32 33 34 35 36 37 38 40	34 36 30 156 29 39 28 44 56	9 10 9 41 8 12 7 13 16 22	7 7 9 32 6 12 6 13 13	6 12 6 13		1 2 9 2 1	2 9 2 1	1	•••	1 1	3 9 31 8 12 4 11 14 16	5500 8500 8500 9500 9500 8500	4.4 4.4 5.2 5.3 5.3 5.5 4.0	31 22 6	51	5.1	5 1 2	1 1 25 4
42 43 44 45 47 48 49 50	75 138 9 91 60 39 64 145 62	20 40 3 22 20 10 17 41 15	14 33 21 17 6 11 9		1	5 5 1 1 3 2 19 13	1 1 1 3 2 19	1	***	1 2 2 1 4 13 2	12 30 21 16 6 8 21	6500 6500 6500 7500 6500	5.5 5.1 5.3	7 10 1 4 4 9 18	52 44 60	3.7  5.4 4.1	5 6 17 7	3 1 1 8 3
52 53 54 55 56	69 62 109 68 37 87	19 18 25 20 11 24	1 15 16 11 22	1 14 16 10	1	7 10 6 4	9 6 4	:::	•••	8 7 4	9 14 17 12 9	6500 6500 9000 8000	6+1 5+9 5+9	10 8 8 2 15	45 40	4.4 5.1	12 6 2	3 6 1

## Table 2.—CHARACTERISTICS OF HOUSING UNITS, BY BLOCKS: 1960—Con.

***************************************	T			All housi	ng units	by condi	tion and p	olumbing		·· <del>········</del>			Оссі	upied hou	sing units		<del>,</del>	
				Sound			Deteri	orating			Ov	vner occupi	ed	Rer	ter occup	ied		1.01
Blocks within census tracts	Total popu- lation	Total	Total	With all plumb- ing facil- ities	Lack- ing some or all facil- ities	Total	With all plumb- ing facil- ities	some	king or all ities No flush toilet	Dilap- idated	Total	Average value (dollars)	Average number of rooms	Total	Average con- tract rent (dollars)	Average number of rooms	Occu- pied by non- white	or more per- sons per room
58 59 60 61 62 63 64 65 67	128 90 158 114 45 158 19	29 27 43 33 15 46 46	27 25 43 33 34 41	25 25 43 33 14 40	2	1 2	1 2	0 0 0 0 0 0	0 0 0 0 0 0 0 0 0 0 0 0 0 0 0 0 0 0	2	20 20 33 29 13 34	6500 8500 8500 8500 8500 6500 8000	5.6 5.8 5.6 5.2 5.1	9 6 10 4 2 11	58 58 56  52	5.4	2 4	3 1 3 5
68 69 70 71 72 73	44 32 108 142 75 79	12 7 28 43 25 23	8 5 28 41 25 23	8 5 28 38 25 23	3	1	3 2  1	1	6 6 6 0 0 0 0 0 0 0 0 0 0 0 0	1	10 7 21 31 20 22	8500 11000 7000 8000 8000 11500	5.3 5.0 5.0 5.3 5.1 5.4	1 7 11 4	59	4.3 4.6	2	3 2 6 2 1
E-7 2 3 4 5 6 7 8	*5004 100 115 110 121 *251 191 182 81 283	1389 28 35 36 34 51 50 46 25 82	1280 27 33 25 33 45 30 42 21	1223 27 33 25 33 45 30 40 21	57	9 1 2 1 1 1 6 0 4 4 3	96 12 8 16 20 4 4	4 0 0 0 0 0 4 0	3	10	946 21 25 19 21 34 31 18 52	8000 7500 8500 7500 7500 7500 6500 9000 9000 8000	6.1 6.2 5.5 5.8 6.8 5.6 6.9 6.0	404 5 8 14 8 16 19 12 6 30	53 54 39 63 52 52 53 57	4.7 5.4 5.4 5.9 5.1 5.1 5.1 5.1 5.1 5.1 5.1 5.1 5.1 5.1	92 1 6 3 25 8	129 5 3 13 8 3 4
10 11 12 13 15 16 17	158 84 50 64 116 55 106 93 101	44 25 15 23 33 16 31 26 30 26	41 24 14 22 33 14 31 20 28 25	41 24 13 16 33 14 31 20 28 25	1 6	2 1 2 2 6 2 1	2 1 2 2 2 2 2 2 2 2 2 2 2 2 2 2 2 2 2 2	4 4 8 4 0 8 4 0 9 6 0 0 6 0 0 6 0 0 6 0 0 6 0 0	4 0 0 0 0 0 0 0 0 0 0 0 0 0 0 0 0 0 0 0	1	28 14 12 14 22 13 25 15 23	8500 9000 10000 10000 9500 8500 8000 7000 9000 8500	5824650148 555556666	16 11 8 11 2 6 10 7	46 60 50 58 57 57 48 46	4.7 5.0 4.1 4.5 5.7 5.2 3.9 5.4	1	6 2 1 1 1 1 1 1
20 21 22 23 25 26 27 28	95 145 *262 227 308 262 301 335 223 84	28 35 62 84 81 80 90 57	25 33 52 58 80 73 79 90 55 26	25 33 52 56 73 60 73 84 55 26	2 7 13 6	2 11 4 4 3 1	3 2 1 4 4 3 1 · · · 2 1	4 0	4 0 0 0 0 0 0 0 0 0 0 0 0 0 0 0 0 0 0 0	5	20 21 457 553 683 25	8000 9000 6500 7000 7500 7500 7500 7500 9500	6.4 7.2 6.4 5.8 6.5 6.0 6.1 6.0	8 13 22 17 24 22 25 21 13	41 59 55 45 46 55 53 57	5.1 4.4 5.4 4.9 4.5 4.1 5.0 4.7	11 21 5 6	1 5 7 2 9 5 10
30 31 32 33 34	79 66 71 44 93 42	29 24 20 14 26 13	29 23 19 14 26 13	27 19 17 14 26 13	2 2	1	1	•••	•••	1	25 18 14 ••• 16 13	9500 9500 9500 9500 10500 9000	5.7 6.2 6.0 4.9 4.8	4 3 6 13 10	62 65	4.8 5.0 4.9	•••	1 2 3 1 1
E-8 1 2 3 4 5 6 7 8	*3727 129 233 183 218 *218 **59 90 *142 *164	950 27 56 50 61 72 14 23 40	493 23 35 34 22 20 ••• 7 8	478 23 35 32 22 20 ••• 7 8	15	424 4 21 15 29 52 11 14 32	386 4 20 13 28 46 7 11 32	35 1 2 1 6 4 3	3	33 1 10 3 2	469 20 31 27 32 27 3 5 17 24	6500 6500 7000 6500 6500 6000  6000 5500	6.2 6.1 6.1 6.0 5.3 4.2 6.1	443 7 23 20 25 42 10 17 21	52 613 52 417 35 49 58 46	4.9 5.7 4.6 4.4 4.5 5.1 5.9	663 11 33 23 55 13 22 36 32	163 5 11 9 15 3 4 3
10 11 12 13 14 15 16 17 18	173 188 243 172 *188 *222 *282 237 **128 293	43 57 62 45 51 51 63 57 30 73	9 28 44 38 24 41 28 30 8 55	9 28 41 36 24 38 26 30 8 52	3 2 3 2 3 3	22 29 17 7 27 9 35 27 22 18	22 27 16 5 27 6 35 26 21	2 2	1	12	29 24 37 33 17 27 24 21 10 39	4500 8000 6500 7000 7500 6500 7500 7000	6.6 5.9 6.8 6.8 6.6 6.8 7.4 6.8	13 31 23 11 33 21 38 31 18 33	59 50 50 50 51 56 51 50 50 50 50 50 50 50 50 50 50 50 50 50	5.2 4.5 5.0 4.1 5.0 4.8 7 5.0	36 436 330 45 43 43 40 50	6 10 9 7 8 10 14 10 7
20 1 4 5 6 7 8 10 11	*3394 18 *127 54 *121 117 70 110 190	867 55 34 11 26 26 17 33 48 24	24 547 5 34 11 26 5 9 27 28 21	521 5 5 33 11 25 5 9 25 26 21	26	7 248  21 8 6 18	207	39	2	72	457 5 26 6 15 10 5 24 29	6500 8500 6500 7000 6500 5000 7500 8500	6.1 6.2 5.8 5.7 5.3 5.6 6.1 6.4	7 370 8 5 10 15 12 6 17	50 48 46 43 46 45 55 58	7.1 4.6 5.00 4.3 5.3 5.2 4.8 5.2	330  3 6  3 14	171 2 3 7 8 1 2 9 5

#### Table 2.—CHARACTERISTICS OF HOUSING UNITS, BY BLOCKS: 1960—Con.

				All housir	ng units	by condit	tion and p	lumbing					Occi	pied hou	sing units			
Blocks				Sound			Deteri	orating			Ov	ner occupi	ed	Ren	ter occup	ied		1.01
within census tracts	Total popu- lation	Total	Total	With all plumb- ing facil- ities	Lack- ing some or all facil- ities	Total	With all plumb- ing facil- ities	Lact some facil With flush toilet	or all	Dilap- idated	Total	Average value (dollars)	Average number of rooms	Total	Average con- tract rent (dollars)	Average number of rooms	Occu- pied by non- white	or more per- sons per room
12 13 14 17 18 19 20 21 22	59 *453 35 104 152 76 115 122 88 69	16 119 10 31 47 18 24 27 21	9 54 3 22 15 9 12 14 17	6 51 3 20 11 9 12 14 17	3 3 4 4	7 45 5 7 19 9 14 14 7	5 415 7 137 11 137	24		20 2 2 13	7 65 19 17 9 11 19 13	7000 6500 7500 9000 7000 5500 5000 5000 6500	7.0 6.4 5.6 5.3 6.4 7.5 6.1 5.5 5.0	8 47 5 10 24 9 13 7 8	57 52 55 53 49 50 41 56	555.4.662994.5.4.5.4.5.4.5.4.5.4.5.4.5.4.5.4.5.4.	9 67 6 13 32 10 14 6	2 19 2 4 9 4 6 6 5 5
24 25 26 29 30 31 34	2 79 52 89 72 5 **3 107	1 2 20 17 20 19 1 1 28 16	20 17 18 18	20 15 18 18	2	1 1 1 5 10	1 1 5 10			1	11 9 16 14	6000 5500 6000 5500	5.3 4.6 5.6 6.4	8 7 3 3	51 124  48 56	4-1 3-7 	11 11 9	3 6 6 3 
36 37 38 39 40 41	54 215 **139 114 53 93 45	12 61 32 27 16 27 13	10 47 32 27 15 3	10 41 32 27 15 3	6	2 11  1 22 12	1 10  1 10 5	1 1 12 6	1	3  2	21 25 22 14 4	5500 7000 7500 6500	5.9 6.8 6.9 6.4	12 38 7 5 1 22 13	43 44 41 42 36 42	3.8 3.5 4.3 5.8 4.5 4.0	1 36 11 1 19	6 15 5 3
N-33 2 3 5 6 7 8	*1338 137 18 136 65 18 34 62 103 190	456 34 33 43 25 6 18 38 51	86 17 11 10 2 2 5 8	71 14 10 10 2 1 4 5	15 3  1  1 1 3	185 15 8 7 2 1 8 14	101 13  8 4 2 1 6	84 2 3 3 2 8 6		185 2 24 4 1 3 5 16 34	120 15 12 7 2 2 7 10	6000 8000 6500 8000  5500 4500	5.6 6.6 5.3 5.6 4.5 4.7	271 16 ••• 27 12 3 4 9 23	41 47 33 36  35 39 40	3.8 4.9 4.5 4.5 4.0 3.7 4.1	245 3 28 10 4 5 11 30 40	80 5 8 4 3 3 7
10 11 12 13 14 15 16	55 71 31 56 51 *220 **37 15	15 23 7 18 19 71 16 6	4 9 ••• 5 3 4	3 6  5 2 4	1 3	7 2 2 4 28 10 1 62	32 22 4 16 2 1	12 8		11 7 5 16 15 38 3	2 8 2 6 10 19 1 3	5500 5500 4500 4500	5.5 5.8 5.3 5.0	12 13 5 11 5 47 12 3	79 38 42 45 38 38 30	3.9 4.4 4.8 4.9 4.8 3.9 3.7	14 16 5 14 10 43 6 5	3 4 1 2 3 14 1
N-34 2 3 5 6 9	*3353 249 13 78 13 111 15 93 19	960 70 41 33 34 4 25 4	478 30 5 15	466 30 5 15	12	409 25 15 19	398 25 15 19	11		73	686 49 17 19	8500 8500 7500 7000	5.7 5.5 5.6 5.6	20B 18 3 15	50 48  48 	4.9 5.1 4.7 4.7	130	102 10
10 11 12 13 14 15 16 17	127 40 103 64 63 20 6 5 **11 **19	28 12 24 16 19 8 1 1 4 5	15 6 4 7 8 1	15 6 8 1	1	13 6 10 8 10 7	13 6 7 8 8 7	2		10	20 12 7 11 11 7	7500 7500 8000 6000 6500	5.8 5.6 5.9 5.7 5.6 5.3	16 5 4 1	45 39 39	4.6 5.2 4.4 	8	9 1 5 3 4
20 21 23 24 25 26 27 28 29	14 73 14 11 66 76 58 7 14 34	5 23 5 3 19 22 16 3 7	4 19 5 13 13 16	19 5 13 13 16		1 4 6 9	1 4  6 9  1 5			***	19 4 19 4 18 19 14	13000 13500 10500 13500 10000 5500	4.7  6.1 5.8 5.3  6.0	2 1  3 2	***	•••	1 2 2 5 2	1 2
31 32 33 34 35 36 37 38	31 125 148 72 32 70 39 42 68	8 35 37 21 11 19 15 15 20	7 3 4  7 9 15 13	7 3 2 7 9 14 13	2	1 30 31 18 4 10	1 28 30 18 3 9	2 1 1 1 1	**************************************	2 2 3	8 25 23 12 8 17 12 14	9500 6500 6500 5500 7000 11000 9500	5.9 6.1 5.8 6.5 5.5 5.5 7.0	77 133 6 1 2 2 1	36	5.0	5 7 1 2 8 4 1 6	, 1

## Table 2.—CHARACTERISTICS OF HOUSING UNITS, BY BLOCKS: 1960—Con.

				All housir	ng units	by condit	ion and p	lumbing					Оссі	pied hou	sing units			
				Sound			Deteri	orating			Ои	ner occupi	∍d	Ren	iter occup	ied		1.01
Blocks within census tracts	Total popu- lation	Total	Total	With all plumb- ing	Lack- ing some or all	Total	With all plumb- ing	Lack some facil	or all	Dilap- idated	Total	Average value (dollars)	Aver- age num- ber	Total	Average con- tract rent	Aver- age num- ber of	Occu- pied by non- white	or more per- sons per
				facil- ities	facil- ities		facil- ities	flush toilet	flush toilet			(donars)	of rooms		(dollars)	rooms		room
40 42 43 44 45 46 47 48	64 82 81 99 82 137 78 69 *97	17 27 26 25 34 20 18 24 33	10 16 9 14 12 29 8 14 13	10 16 9 14 12 29 8 14 13		7 11 17 12 13 15 12 4	7 11 17 12 13 5 12 4	0.00		2 32	14 22 20 21 29 16 12 20 2	12500 11000 10500 8500 8500 5500 7500 7000	6.17 6.17 5.46 5.45 5.55 5.55	3 11 35 4 4 4 6 4 9	55 34	4.7 6.0 4.7 5.1	3 25 6 14 2 3 5	1326413
50 51 52 53	123 85 55 94 116	33 22 15 27 31	24 17 7 20 16	20 15 7 18 16	2	9 5 8 7 14	9 5 7 7 14	1	• • •	1	24 21 11 19 18	7000 6500 7000 8000 6500	5.5 5.7 5.4 6.4 6.0	9 1 3 6 10	50 50 51	4.1 4.5 5.5	2 3 2 5 10	5 1 4 4 4
N-35 2 3 4 5 6 7	*5402 91 73 135 76 45 107 83 61 68	1537 29 21 29 16 14 26 21 20	866 8 12 12 7 14 20 20 16	855 8 12 12 7 14 20 20 16	11	559 21 9 17 9 17 6 1 4	516 20 9 16 9 16 1	41	2	112	749 18 20 20 11 9 17 17 18 14	8500 11000 10500 10500 7500 9000 7000 8500 8000 11000	6.1 6.4 6.2 5.5 6.9 6.6 5.6	752 9 1 9 4 4 9 3 2 3		4.3 4.3 4.9	829 • • • 25 • 5 • 4 • 8	220
10 11 12 13 14 15 16 17	74 65 104 79 80 2 36 65 101	20 22 25 23 26 11 15 39 21	18 8 14 8 4	18 8 14 8 4		2 14 11 15 22 ••• 11 11 36 21	2 14 7 15 21 11 11 34 20	4 1  2	•••		19 20 22 18 16 7 13 15	11000 9500 9500 9000 10000 10000 9000	6.3 6.1 6.2 6.4 6.1 6.4 6.5 5.7 6.6	1 1 3 5 9 ••• 4 2 19	51 65  58	4.8 5.8  4.5	1 8 2  1 7 6	1 1 2 2 2 2 2
20 21 22 25 26 27 28 29	116 69 72 128 111 104 128 97 76 89	26 18 23 37 32 25 25 25 23 21	3 2 26 28 20 23 10 9	3 2 26 28 20 23 10 8	1	23 15 21 10 4 5 8 11 13	18 15 21 10 4 5 8 11	5	•••	1 4	17 16 20 28 29 18 24 5 15	11000 9500 8000 7000 8000 7500 7500 7500 7000	7.32 7.5.9 5.88 6.44 5.66	9 1 3 7 2 7 7 20 8	57 48 55 76	5.3 6.4 4.6 4.9 5.4 5.0	9 8 14 12 8 14 17 8 14	5 1 1 3 3 4 6 6 1 5
31 32 33 34 35 37 38 39	189 34 1310 74 62 119 **86 100 112 65	48 8 395 22 22 39 8 34 34	25 394 19 8 26 6 15 19	25 392 17 7 23 6 15 19	2 2 1 3	23 5 1 1 6 6 1 6 6	20 5 1 1 5 6 1 6 6	1	2	2 8 7 1 13 9	31 7 19 7 13 4 24 19	8000 11500 8000 7500	5.4 4.7 6.4 5.7 6.1 6.3 6.4 6.1	17 1 393 2 14 24 4 10 14	58 59 57 50	5.7 3.8 4.9 4.9 4.3 4.8 5.6	16 8 264 18 14 22 5 33 31	9 3 90 2 3  4 4
41 42 43 44 46 47 48	73 67 85 49 92 71 124 125 *148	20 19 24 17 29 26 42 34	9 5 5 3 4 4 1 2	955 533 421 2	2	8 12 13 10 17 19 21 22 29	8 12 11 7 15 19 19 20 22	2 3 2 2 2 7		3 2 6 4 9 3 17 11 8	11 14 19 9 19 14 19 23	6500 6500 6500 6500 6500 7000 7500	5.7 5.8 6.2 5.7 6.3	12 21 10	51 50 47	7.0 6.0 4.8 4.8 4.7 5.2	20 15 27 24 40 31	1 4 5 2
N-36 2 3 4 5 6 7	2313 145 131 155 77 87 146 615 138	736 47 32 40 21 27 46 265 38 28	487 33 10 29 3 2 17 265 20 20	425 33 10 27 3 2 16 215 20	62	179 11 14 9 14 12 17	147 8 14 5 12 11 17 	32 3 4 2 1		70 3 8 2 4 13 12	4	10500 6500 8000 6500 6000 7500	6.3 6.6 5.5 5.3 6.0	24 11 21 12 12 24 24 15	51 49 45 48 49 49 55 55	3.9 5.4 4.8 4.7 3.4 4.6 3.2 4.6	27 38 21 26 43 238 35	3 33 6
10 11 12 13 14 15 16	158 185 37 115 84 48 13 29	44 44 10 36 17 11 4	21 12 5 18 17 2	17 12 5 17 14 1	4  1 3 1	21 27 5 15 6	5 11  4		4 4 4	3	12 9	8500 8500	6.8 6.6 6.2 5.8	23	60 55 51 51 63 7 41	5.1 5.2 4.3 5.5 5.6	43 10 35 15	10 1 6 4 3

# Table 2.—CHARACTERISTICS OF HOUSING UNITS, BY BLOCKS: 1960—Con.

					ng units	by condit									sing units			
Blocks	Total			Sound				orating			Ow	ner occupi	ed	Ren	ter occup	ied		1.01
within census tracts	popu- lation	Total	Total	With all plumb- ing facil- ities	Lack- ing some or all facil- ities	Total	With all plumb- ing facil- ities	Lacl some facil With flush toilet	or all	Dilap- idated	Total	Average value (dollars)	Average number of rooms	Total	Average con- tract rent (dollars)	Average number of rooms	Occu- pied by non- white	or mor per son per
1 2 3 4 5 6 8	**2640 3 175 *288 *178 87 **42 **74 6	1622 294 125 79 47 33 86 4	1148  84 107 29 41 20 	332 29 47 16 30 20	816 55 60 13 11	327 10 18 48 5 1	128  7 24 5 1	190 6 11 24	9	147 2 1 12 86	115 17 23 11 3	7500 9500 7000 7500	6.0 6.1 6.0 6.0	1158 75 96 63 36 27 51	48 • 45 44 4 5 5 5 5 5 5 5 5 6 5 6 6 6 6 6 6	2.0 2.1 2.5 2.7 3.3 2.3 1.2	254 30 26	1
10 12 12 14 15 16 17 18	107 155 63 14 107 23 2 44 **72	28 50 16 5 38 13 1 81 62 46	14 13 10 3 24 11  81 52 39	14 13 10 1 9 5  1 23 39	2 15 6 80 29	6 22 6 1 10 2	55 15 61 82  4	2	1 3	8 15 1 4	13 14 5 1 8 1	7000	5.5 4.7 7.2 6.9	14 33 11 3 19 11 42 47 40	42 44 58 41 43 36 37 52	4.3 4.0 5.7 4.3 2.9 1.0 2.5 2.6	8 21 5 1 4	
20 · · · 21 · · · · 23 · · · · 25 · · · · 31 · · · · 34 · · · · 35 · · · · 36 · · · · 37 · · · ·	35 111 14 148 3 3 **149	17 53 3 1 173 1 4 30 10 4	8 36 172	8 11	25 172	9 17 1	5 9  1 11	4 8		4	3 7	6500	6.7	13 40 141  26	47 45 51 58 42	3.6 2.7  1.0  2.8 2.2	6 14   13 10	
38 39 40 41 45 46 47 48	**105 79 53 68 5 49 10 37 **133	60 61 68 63 17 103 18 39 5	22 24 44 63 17 103 18 39 5	16 16 13 14	18 24 43 47 17 102 15 25 4 35	38 37 24	4 2	32 32 24	2 3	•••	1			49 61 44 60 4 42 8 34 2	38 40 40 67 51 112 55 46	1.7 1.3 1.0 1.2 1.1 1.6 1.1	39 26 11  2	
51 52 54	8 14 1	10 21 1	18	5	13	10 3	2	10 1	• • • •	•••	* * * *	•••	:::	8 11	42 47	1.0 2.5	. 9 	
-38 2 3 4 5 6 7 8	*2740 *338 106 *140 223 149 388 *342 107	857 117 34 39 58 33 103 105 36 42	443 38 16 16 26 9 12 99 26	334 31 16 11 24 9 11 80 23	109 7 5 2	363 79 14 22 24 12 86 6 10 21	241 56 12 11 17 12 56 1 5	122 23 2 11 7 30 5 6		51 4 1 8 12 5	278 37 19 8 18 20 43 28 18	8500 9500 9000 ••• 9500 8500 7500 8000 6500	6.4 7.2 6.8 5.3 6.2 6.6 7.0 6.1 5.8 5.9	517 68 15 27 39 12 54 73 11	55 56 55 58 59 54 60 52 103 48	3.9 3.5 4.7 4.6 4.0 4.1 4.4 4.3 3.8	379 15 12 23 50 24 55 50 22 30	
10 11 12 13 14	102 **76 156 *182 137 **164	28 37 44 79 45 57	4 20 33 74 31 33	2 6 29 36 18 32	2 14 4 38 13	18 17 11 5 14 24	18 8 10 5 8 7	9 1 6 17	•••	6	13 8 15 17 8 11	9500 8500 7500 6500 9500 8500	6.1 5.5 5.8 7.0 6.9	15 20 27 58 35 38	51 67 56 45 57 50	5.1 2.3 4.5 2.6 3.9 3.5	21 12 35 12 13	
-39 2 3 4 5 7 8 9	*3790 **118 208 4 **113 *269 *291 70 14 **168	1144 28 57 2 37 95 160 23 3 68	850 12 30 35 79 159 23	707 12 30 35 66 63 21	143  13 96 2	151 6 20  2 16 1	138 4 20 2 14	12 2  2 1	1	143	464 15 32 7 21 23 12	7500 9500 8500  10000 8500 12000	5.8 6.3 6.2 5.9 6.3 6.6 5.7	638 10 22 30 66 130 11	52 54 55 79 61 43 58	3.8 4.4 4.2 4.4 4.0 3.9 3.3	240 13 9  2 15 3	
10 11 12 14 15 16 18 19	*448 *312 214 167 78 *238 205 **72 151 52	123 78 61 40 24 60 63 12 46	104 58 55 38 16 17 24 3 8	97 58 55 38 15 15 24 3	7  1 2  2	15 15 5 7 24 7 3	15 15 5 7 24 6 3			4 5 1 2 1 19 32 6 31	55 50 39 24 16 30 24 7	7500 5500 6500 6500 4500 7000 6500 7000	6.1 4.8 5.1 5.7 4.9 5.7 5.9 5.5 6.1	64 26 22 16 8 30 33 5 22	53 49 74 50 51 50 39 36 34	4.1 4.0 4.1 4.1 4.4 4.3 4.7	24 3 12 17 32 10 29	
21 22 23	250 299 49	65 66 17	62 45	52 39	10	3 11 8	3 8 4	••• 2 4	1	10	31 25 5	7000 5500	6•2 5•5 5•6	33 41 12	48 45 37	5.0 4.3 3.4	12 39 14	

## Table 2.—CHARACTERISTICS OF HOUSING UNITS, BY BLOCKS: 1960—Con.

			,	All housi	ng units	by condit									sing units			ı
Blocks	TP. L. I			Sound			· ·	orating	eim v		Ow	mer occupi		Ren	iter occup		0	1.01 or
within census tracts	Total popu- lation	Total	Total	With all plumb- ing	Lack- ing some or all	Total	With all plumb- ing	Laci some facil With	or all	Dilap- idated	Total	Average value (dollars)	Aver- age num- ber	Total	Average con- tract rent	Aver- age num- ber	Occu- pied by non- white	more per- sons per
				facil- ities	facil- ities		facil- ities	flush toilet	flush toilet			(donars)	of rooms		(dollars)	of rooms	white	room
N-40 1 2	*5755 70 13	1974 17	1855 17	1806 17	49	115	110	5		4	891 10	13000 14500	6.9 7.2	971 6	73 69	4.4 6.0	24	7
3••• 4•••	68 155	22 47	22 47	22 47	:::	1	1	:::	•••	•••	22 33 36	24000 18500 16500	8 • 6 7 • 4 7 • 8	12 15	83 83	4.3 4.7	:::	''
5 6 7	192 197 212	52 88 62	51 85 51	51 82 45	3	3 11	3	2	• • • • • • • • • • • • • • • • • • • •	• • • •	21 37	12500 11500	6.6	64 25	89 65	3.9 4.6		
8 9	213 173	65 54	46 48	45 48		19 5	18 5	1	***	1	31 32	10000	6•2 6•6	31 20	62 64	4.6 5.2		:
10	101 47	31 15	31 15	31 15	•••	•••	•••	•••	•••	•••	18 10	11000 9500	6.7	11 5	63 58	5.2 6.2	:::	
12	156 79	48 31	48 31	47 31	1	•••	•••	***	• • •	• • •	35 17 2	9000 11500	6.2	11 13 15	61 55 57	3.8 3.8 4.9	• • • • • • • • • • • • • • • • • • • •	
14 16 17	60 122 74	18 39 26	18 39 26	18 39 24	2	• • • •	• • •	•••	• • • •	•••	19 14	9000 8500	6.0 5.3	18 12	109 71	5.6 4.2		
18	119 75 106	35 46 30	35 46 29	34 46 29	ī	1	••• ••• 1	•••	• • •	• • • •	21 9 18	9500 8500 9500	6.1 6.2 6.4	13 34 10	67 64 64	4.9 3.4 6.1	i	
21	123 *203	38 60	37 59	37 58	•••	1	1	•••	•••	•••	19 19	10500	7•2 7•2	16 41	67 72	5•1 5•1	:::	••
24	192 189	64 63	63 61	63 61	•••	1 2	1 2	:::	***	***	38 32 25	17000 15500 18000	7 • 8 7 • 4 8 • 8	24 30 19	82 74 76	5.0 5.1 4.9	• • • •	•
25 26 27	161 **206 162	48 69 60	47 69 47	44 69 47	3	1 ••• 13	13	•••	• • •	•••	22 12	22000 17500	7.6	44 42	92 69	4.2 5.2		
28	140 86	52 38	52 35 31	47 33	5 2 1	3	3	:::	• • •	• • • •	13 15 21	11000 10000 9500	7•5 6•9 6•5	37 16 16	59 61 63	4.6 3.9 4.7	1	
31	122	40 30	30	30 30	•••	•••	•••	•••		•••	20 15	9500 9000	6.2	10	73 76	5.9 5.0		
32 33 35	61 69 16	21 19 6	21 19 6	21 17 6	2	• • •	•••	***	• • •	• • • •	15 2	9000	6.3	4	• • •			
36	59 66	19 23	19 20	17 17	2 3	3	3		•••	• • • •	11 15 15	9500 13500	7 • 1 6 • 9 6 • 7	8 7 10	79 61 132	7.0 4.4 3.3		•
38 39 41	84 48 *41	25 23 12	24 23 12	24 23 12	• • • • • • • • • • • • • • • • • • • •	1			•••	•••	6 4	12500	6.5	15 7 13	70 63 66	3.5 3.7 4.0		
43	**144 75	26 33	33 33	22 29	4	•••			• • • •	•••	11 8 21	22000 13500	6.8	23 42	72 65	3.4		
44 45	164 6	67	65	62	3	2	2	•••	•••	• • • •	***	:::	•••	:::	:::		***	:
47	41 5	14 3	14	14	• • • •	• • •	• • • • • • • • • • • • • • • • • • • •	•••	***	•••	9	13000	6.6	5		4.6	11	
50 51 52	6 73 35	1 21 14	16 14	14 14	2	5	5	• • • • • • • • • • • • • • • • • • • •		•••	10 7	9000 8000	6 • 4 5 • 7	9 5	55 88	3.3	3	
53	**90 *96	29 34	29 28	29 28	•••	4	4		• • •	2	15 10	12000	7.4	19	75 56	4.3	2	
55 56	80 86	28 33	25 31 40	25 31	• • • •	2	3 2 8	•••		•••	12 14 17	9500 8500 12000	6.3 8.1 7.2	12 17 23	55	4.3 4.6 4.7	2	
58	102 *104 **102	42 47	37 43	40 37 42	1	5	5 4	:::	• • • •	•••	16 12	14000	7.0	22 32	89	4.1 3.8 3.4		•
60	157	89	88	82	6	1	1	•••	•••	•••	18	14500	7.5	61	85		1	
N-41	+3382 30	1019	969 8	949 8	20	47 •••	47	•••	***		639 7. 15	17500 38000 27000	7 • 1 7 • 1 7 • 3	339 1 5	123	4.6 6.8	58	
2 3 4	59 144 141	20 59 40	19 55 40	19 55 40	• • • •	1 4	4	•	•••		35 33	18000 17000	5•8 6•5	22 7	111 71	4.5 4.4	:::	:
5	54 10	16 4	16	16	•	• • •	:::		•••	•••	16	26000	7•1 6•5		•••	***		
7••• 8••• 9•••	47 68 26	16 16 8	16 16 8	16 16 8	• • •	• • •			•••	• • • • • • • • • • • • • • • • • • • •	15 15 8	21000 19000	6.1 5.8		•••	***		`
10	160 94	52 28	52 28	52 28	•••	• • •	:::	•••	•••	•••	48 28	19500 24000	7•2 8•7	1	•••	•••	1	.
12	42 24	12 7	12	12 7	• • •	• • •	:::	•••	•••	•••	12 7	21000 28000 17000	8 • 8 9 • 1 7 • 9	•••		***		
14	40 170 43	12 51 12	12 51 12	12 51	• • • •	• • •		•••	• • •	•••	12 47 9	17000	7.3	2				
17	131 72	34 25	34 25	12 34 25	• • •	• • •	:::	***	• • •	:::	28 13	15500 17500	6.5 6.8 7.9	6 9 13	68	4.8 5.9 4.4		
20	102	37 39	37 39	35 37	2	•••	•••	***	• • • •	•••	24 31	15500	7.2	8	84	4.0	1	
21	**94 48	15 16	15 16	15 14	•••	• • •	• • •		***	•••	13 13 23	14500 13500 16000	7.4 6.8 6.7	2 3 21	• • • •	5.5		:
23 24 25	140 77 124	46 24 44	46 24 27	44 24 27	2	16	16	• • •	•••	1	8 26	26000 13500	9•1 7•0	15 16	64	4.9		
26	50 77	17 31 46	10 19	10	2 3	6 12	6 12		•••	1	14 15 23		5.8	14 23	53			

## Table 2.—CHARACTERISTICS OF HOUSING UNITS, BY BLOCKS: 1960—Con.

			<del></del>	All housin	ng units	by condit	ion and p	lumbing					Осси	pied hou	sing units			
				Sound			Deterio				Ow	ner occupi	ed	Ren	ter occup	ied		1.01
Blocks within census tracts	Total popu- lation	Total	Total	With all plumb- ing facil- ities	Lack- ing some or all facil- ities	Total	With all plumb- ing facil- ities	Lack some facil With flush toilet	or all	Dilap- idated	Total	Average value (dollars)	Average number of rooms	Total	Average con- tract rent (dollars)	Average number of rooms	Occu- pied by non- white	or more per- sons per room
29 30 31 32 33 34	88 **303 94 52 182 186 112	33 35 27 15 76 65 33	33 35 27 14 73 63 30	30 32 26 14 73 63 30	3 1	1 2 2 3	1 2 2 3	* * * * * * * * * * * * * * * * *		1	18 10 9 5 17 23 16	14500 10000 10500 12000 9000 18500	7.3 7.4 6.9 6.2 6.9 6.7 8.6	13 23 17 9 48 38 16	64 58 65 67 76 66 59	3.2 4.9 5.4 6.1 4.6 3.2 5.5	3 4 9 13 24	1 2 1 7
N-42 2 3 4 5 6 8	*2997 62 118 172 150 73 102 99 73 52	966 24 36 45 47 23 26 28 32 20	959 24 35 45 47 23 26 28 29 20	953 24 35 44 47 23 26 28 29	1	5	5	1		1	744 12 36 43 44 23 24 27 18	25000 29000 30000 23000 22000 34000 30000 25000 21000 32000	7.3 6.7 7.8 7.4 6.7 8.4 7.0 5.9	205 12 2 2 2 1 12	101 104   134 121	5.3	3	9
10 11 12 14 15 16 17	34 69 80 95 104 65 87 92 120 179	10 24 35 29 32 16 28 31 26	10 24 35 39 32 16 28 31 26	10 24 35 29 32 16 28 31 26	1	*** *** *** *** ***		0 0			9 16 24 29 32 16 26 30 25	25000 33000 32000 24000 29000 25000 25000 31000 30000	6.4 6.1 5.9 7.4 7.2 6.5 7.4 9.0	1 8 11  2 1 1 23	134 128 	5.0		1
20 21 22 23 25 26 27 28	98 119 97 61 130 61 88 93 82 85	32 37 42 24 45 24 25 27 27	25 27 27	32 37 42 24 41 24 25 27 27	3	1	1				23 28 18 14 29 14 23 25 26 24	18000 20000 17500 14500 15000 27000 27000 26000 28000	6.6 6.9 6.6 5.9 9.0 9.5 7.8	8 7 22 10 16 10 1 2	104 128 75 72 67	5.8	1	
30 31 32	**104 132 21	19 46 12	45	45		1	1	•••	•••	•••	18 20 2			23 10		5.3 3.5	•••	1 1
N-43 2 3 4 5 7	*3181 342 50 65 92 62 68 131 272	1052 107 18 20 38 22 23 58 92	97 18 20 37 22 22 58 84	91 18 20 36 22 22 58 84	13 6	134	131	1	•••	6 4	619 51 16 18 28 16 20 34 37 21	29000 22000 19000 15500	5.6 6.4 7.3 6.4 5.9 5.6 5.4	403 54 1 1 9 5 3 21 52	52 89 89 72	5.4 3.6 5.0 5.0		10
10 11 12 13 14 15 16	162 145 133 192 213 207 156 160 *202	47 43 58 67 70 51 51	47 38 34 66 68 36 33	47 38 34 66 66 34 33	2 2	1 5 24 1 2 14 18	5 24 1 2 14 18	•••		1	29 35 29 28 31 38 35 32 38	14000 11000 10000 11500 10500 10500 11000	6.2 6.2 6.2 6.2 6.3 6.3	30 34 31 14 16	75 71 66 72 64 66 64	4.8 5.4 4.5 5.3 5.2 5.2 5.0 4.8	1	2 2 3 2
20 · · · 21 · · · 22 · · ·	32 45 163	18	12	12		6 31	.]] 6	2	***	:::		11000	6.2	) 9	69	4.4		
N-44 2 3	**58 **17 *41	'   8		8 B			• • • •	•••	***					46 8 36	3 30	1.0	7	• • •
S-10 3 5 6 11 12 13 14	*5445 9 168 413 *161 124 123 52	56 118 44 38 45	42 39 31 32	41 38 38 39 31 31 31	1 1 8 2	40 34 5 2	14 19 5 2	26 15		15 42	242 26 15 18	6000 6500 8000 6500	5.2 5.7 5.2 5.8 5.8 5.1	52 67 14 19	21 44	3.8 4.4.3 4.6 4.6 5.4.2	67	13 25 8 3
16 17 18 19 20	79	29	1	2 12 3 2		10		4			1 10	6500	5.7	16	5 4:	3 4 • 8 7 4 • 8 4 4 • 9	1	5 3

## Table 2.—CHARACTERISTICS OF HOUSING UNITS, BY BLOCKS: 1960—Con.

				All housi	ng units	by condi	tion and p	lumbing					Occi	pied hou	sing units	······		,
				Sound				orating			Ow	ner occupi	ed	Ren	ter occup	ied		1.01
Blocks within census tracts	Total popu- lation	Total	Total	With all plumb- ing facil- ities	Lack- ing some or all facil- ities	Total	With all plumb- ing facil- ities	Lac some facil With flush toilet	or all	Dilap- idated	Total	Average value (dollars)	Average number of rooms	Total	Average con- tract rent (dollars)	Average number of rooms	Occu- pied by non- white	or more per- sons per room
21 23 24 25 26 27 28 29	105 120 117 138 *213 10 26 85 125 43	33 38 38 38 67 3 8 20 41	33 37 37 37 45 11 38	33 37 36 36 41  1 11 36	11 44 22 55	11 19 19 19 7 2 5	11199	10		3 3 2 1	29 35 34 32 19 15 27 8	9500 9000 7500 7000 5000 5500 6500 4500	5.7 5.3 4.9 5.1 5.0  5.9 5.5	4 55 4 65 A 0	48 48 48 44 42 48 46	4.8 4.4 4.3 4.2 4.3 3.9	13 2 7 1	1 2 1 10 10 1 3 2
31 33 34 35 36 37 38 40	88 50 22 47 23 146 127 126 157	22 14 6 16 8 45 37 43 40	16 14 6 14 6 38 32 36 33	16 14 6 11 5 38 30 33 30	3 1 2 3	6 1 1 7 5 7 7	1 1 7 5 7			1	13 8 5 11 6 33 34 37 32 12	5500 5000 5000 6000 6000 8500 9000 8500 9000	5.8 4.6 5.8 5.9 5.9 5.9 5.9	8 5 1 3 10 3 6 8 1	45 54 59 38 59	4.5 4.2 4.8 5.0	2 2 1 1 1	7 4 2 1 4 2 1 7
41 42 43 44 46 47 49 50	72 66 49 31 145 62 100 72 57	22 16 16 11 52 18 27 21 14 29	12 16 15 11 52 15 27 21 14 25	12 16 15 10 52 13 26 19 14 25	1 2 1 2	10	10		0 0 0 0 0 0 0 0 0 0 0 0 0 0 0 0 0 0	•••	16 13 13 11 47 17 26 18 13	8500 8000 6500 7500 9500 14500 14000 16500	5.0 5.8 5.9 4.7 5.6 5.4 5.1 5.3	4 2 1 4  2			2	2 1 2 2 2 2 1 2
51 52 53 54 57 58 59 60	123 99 75 94 47 213 68 **268 51 76	34 26 23 23 11 60 24 9 14	33 26 23 23 11 60 24 9 14	27 26 21 23 10 59 24 9 14	2 1 1	1			0 T 0 0 C 0		26 24 19 23 9 53 21 5 12	14000 16000 15000 15000 15500 7500 15500 16500	5.7 5.7 5.3 5.4 5.2 5.1 4.5 5.2 4.7 5.1	8 2 2 4 4 3 4 4 1	46	3.9		3 3 1 1 3 6 1 1 1 5 5
62	105 99	29 29	29 26	29 26	•••	***	***	•••	•••	:::	28 23	13500 12500	5•3 5•5	1 6	66	4.0	•••	2
S-11 2 3 4 5 6 7 8	*3838 104 85 37 41 65 135 138 **65	1142 36 21 13 13 17 36 36 20 27	1125 36 21 13 10 17 36 36 20	1120 36 20 13 10 17 36 36 20	1	16	15	1	0 0	1	1001 36 20 12 10 15 35 35 18 27	13000 10000 11500 11000 8000 13000 12500 12500 11500	5.2 5.4 4.6 4.0 5.5 6.0 4.6 4.3 4.6 5.4	124	74	4.1		79 8 2 ••• 2 5 6
10 11 12 13 14 15 16 17 18	125 89 120 135 73 130 96 85 113 104	37 28 36 38 21 39 28 27 32 30	37 27 34 36 20 39 28 27 32 30	37 27 34 36 20 39 28 27 32 30		1 2 1 1	1 2 1 1 1		4 4 4 4 4 4 6 7 7 6 8 8 6 8 7 8 8 8 8 8 8 8 8 8 8 8 8 8 8 8 8 8 8	1	32 24 30 33 20 34 23 26 30 24	12000 12500 13500 12500 14000 13500 13500 13500 13500	4.8 5.0 5.3 5.8 5.7 5.1 5.1 5.1 5.3	5 5 5 5 5 5 1 2 6	77 69 238 63	4.0 3.8 4.8 3.0		5 2 1 2 2 3 3 *** 2 1
21 22 24 25 26 27 28 29	128 89 138 155 83 63 127 86 101	49 28 35 43 24 23 38 24 27 6	49 27 35 43 24 23 33 24 27 6	49 27 35 43 24 23 33 24 27 6	•••	1	1	1	4 0 4 0		34 25 33 40 21 21 27 24 27	13000 13000 13500 13500 12000 13000 14000 14000	5.5.5.2.6.9.6.4.6.6.6.6.6.6.6.6.6.6.6.6.6.6.6.6	12 3 2 3 2 1 11	59 64	4.0		11631.351
31 32 33 34 35 36 37 38	119 96 112 53 79 128 90 124 194	34 29 37 20 25 43 26 35 61	34 29 37 20 25 43 26 35 61	34 29 33 20 25 43 26 35	4	1 0 0 1 0 0 1 0 0 0 0 0 0 0 0 0 0					32 25 28 16 18 33 22 32 55	12500 13500 13500 14500 13500 14500 13000 13500	4.5 5.1 6.2 5.6 5.7 5.4 5.2 5.1	1 49 3 6 10 4 3 6	59 91 72	3.2 4.2 4.4		1 1 3 3
S=12	*3596 *57 43	1089 19 16	789 4 5	711 2 5	78 2	250 6 7	233 6 7	17	•••	50 9 4	873 13 13	11000 6000 7000	5•2 4•9 5•1	183 4 1	46	3.5 	5 1	106

## Table 2.—CHARACTERISTICS OF HOUSING UNITS, BY BLOCKS: 1960—Con.

				All housi	ng units	by condit	ion and p	lumbing	<del></del>				Осс	upied hou	sing units			
Blocks	<b>.</b>			Sound			Deteri	orating			Ov	vner occupi	ed	Ren	ter occup	ied		1.01
within census tracts	Total popu- lation	Total	Total	With all plumb- ing facil- ities	Lack- ing some or all facil- ities	Total	With all plumb- ing facil- ities	some	king or all ities No flush toilet	Dilap- idated	Total	Average value (dollars)	Average number of rooms	Total	Average con- tract rent (dollars)	Average number of rooms	Occu- pied by non- white	or more per- sons per
3 4 5 6 7 8 9 10 11	68 74 100 79 49 25 55 132 56	17 24 31 24 12 25 7 16 42	6 22 28 17 4 12 5 10 11	6 16 23 16 4 12 5 10 11	65	6 2 3 7 8 13 2 5 30 13	6 3 7 6 13 2 5 28 13	2 2 2		5	12 17 22 22 9 16 4 14 33	7000 8000 9000 8000 10000 7500 7000 8000 8000	5 4 5 2 2 3 3 5 • 2 4 5 5 5 5 5 5 5 5 5 6 • 5 6 6 • 5 6 6 • 5 6 6 6 6	5 7 9 2 3 9 2 2 7 2	42 47 44 ••• 48 •••	3.0 2.4 2.9  4.4		5 4 4 4 1 6 2 1 7
13 14 15 16 17 18 20 21	46 76 79 56 34 65 97 143 55	15 22 26 18 13 19 30 49 19	6 5 3 13 9 8 4 12 17 31	55 33 9 8 4 12 17 27	1	7 12 15 5 2 11 20 34 2 17	7 11 13 3 2 11 19 32 2 17	1 2 2		2 5 8 2 6 3	10 14 17 13 11 15 26 30 16	6500 10500 7500 9000 8000 8000 7500 8500 11500 8000	6.5.5.5.5.5.5.5.5.5.5.5.5.5.5.5.5.5.5.5	4 6 9 5 2 2 2 2 1 6 3 1 1	51 57  49	3.8 4.6 2.6  3.9		7 1 3 1 4 6
23 24 25 27 28 29 30 31	210 141 32 104 126 100 77 115 55 80	68 48 9 34 35 33 29 28 16	66 40 9 32 33 29 24 16 27	52 30 9 26 30 20 24 22 14 27	14 10 6 2 13 5 2	2 8 1 3	2 6	2		1	53 27 8 28 32 24 22 26 15	10000 9000 11500 10500 10500 12500 11500 15500 13500	5.09 5.09 5.33 5.33 5.33 5.33 5.33 5.33 5.33	13 20 14 39 52 13	44 45 26	2.7 3.2  2.9 1.4	1	8 6 1 2 2 3
33 34 35 37 38 40 41	91 33 88 43 118 75 45 100 93 44	25 10 24 13 29 23 11 27 25	24 10 23 13 29 22 10 27 25	22 8 23 13 29 22 10 27 25	2	1	1				24 7 24 13 28 19 11 26 22	12500 11000 14000 14000 15000 17000 16000 16500 17500	4.6 5.1 5.0 5.1 5.0 5.1 5.0 5.1	1 3  1 1	* * * * * * * * * * * * * * * * * * *		• • • • • • • • • • • • • • • • • • • •	3 1 1 1 2 1 3 1
43 44 45	69 57 64	18 16 19	18 16 17	18 16 16	1	2	1	1	•••	:::	18 16 17	17000 17000 17000	4.9 4.6 5.4	1	•••	:::	•••	1 1 1
5-13 5 6 7 8 10 11 12 13	4144 51 362 51 52 86 46 12 87 34	1161 16 101 17 12 22 11 3 19	1090 8 94 17 12 22 9	1073 8 92 17 12 22 9	17	67 5 6  2	63 4 4 2 2 4 3	2	2	4 3 1	958 10 81 9 11 20 10	12000 8500 13000 9000 12500 10500 10000 9000 9500	5.7 5.9 5.9 5.4 6.0 6.0 5.8 5.8	172 6 15 8 1 2 1	66 63 63 67	4.4 5.2 3.9 3.6	1	97 12 1 2 2 1
15 16 17 18 20 21 23 24	118 97 60 85 91 125 25 32 62 80	36 30 18 22 20 29 6 8 21 24	35 25 15 20 19 28 2 8 16 23	33 21 15 20 19 28 2 8 16 22	2 4	1 5 3 2 1 4 •••	1 5 3 2 1 1 4				20 17 15 20 19 29 5 5	11000 10500 9000 10000 14000 14500 11000 8500	5.65.2 5.55.4 4.60 5.55.8	16 13 3 1 1 2 3	62 65	4.6 3.7   4.0		3 1 ••4 5 3 2 1 1 2
26 27 28 29 30 31 32 33 34	17 106 124 115 107 112 2 32 108 182	5 32 30 26 23 27 1 11 25 41	2 28 30 26 23 27 11 25 41	2 28 30 26 23 27 11 25 41		3 4	3 4				5 27 30 24 23 27 10 23 38	10000 15000 15000 15000 14500 14500 13500 14000	8 9 6 5 4 5 5 5 5 5 5 5 5 5 5 5 5 5 5 5 5 5	2				1 3 4 7 2
36 37 38 40 41 42 43 44	74 119 83 49 82 106 128 63 15 28	18 32 26 13 22 34 34 21 6	18 32 26 13 21 31 30 21 6	18 32 26 13 21 31 30 20 6	1	1 3 4	1 3 4		•••		15 30 24 13 18 28 28 15 3	15500 13000 12500 11500 10500 10500 12000 11000	5.3 6.0 6.0 5.8 5.8 5.9 5.3 6.1	21245543	•••	4.4		2 1 2 3 2 1
46 47	105 91	34 30	34 30	34 28		•••	:::	* * * *	***	:::	21 27	12000 9500	6•0 5•7	10	56	5.6	• • • •	3 2

## Table 2.—CHARACTERISTICS OF HOUSING UNITS, BY BLOCKS: 1960—Con.

				All housi	ng units	by condi	tion and	plumbing					Осс	upied hou	sing unite			
Blocks				Sound			Deter	iorating			0	wner occup	ed	Rei	ter occup	ied		1.01
within census tracts	Total popu- lation	Total	Total	With all plumb- ing facil- ities	Lack- ing some or all facil- ities	Total	With all plumb- ing facil- ities	some	king or all lities No flush toilet	Dilap- idated	Total	Average value (dollars)	Average number of rooms	Total	Average con- tract rent (dollars)	Average number of rooms	Occu- pied by non- white	or more per- sons per room
48 49 50 51 52 53 54 55 56	68 69 106 72 50 40 110 117 108	21 23 35 21 14 13 35 38 37	21 19 31 21 14 13 35 38 37	21 17 29 21 14 13 34 38	2 2	4	4		•••		14 16 28 20 11 12 29 31	11000 11500 9500 12000 12000 13000 11000 11000	00000000000000000000000000000000000000	655131565	76 54  60 60	4.5 3.0 4.2  3.6 3.7 4.8		1
S-14 2 3 4 5 6 7 8	4012 73 42 144 84 91 116 93 45	1146 22 12 49 24 23 43 26 14 25	1113 22 12 49 23 23 43 26 13	1100 22 12 49 23 23 43 26 13	13	1 2	1		1	3	1040 16 10 38 22 23 40 23 12	14000 13500 16000 13500 15000 15000 13000 13500 12500	5.9 5.8 5.0 5.0 5.2 6.1 5.0	836291.3323	64	4.2 3.3 4.3		96 2 4 5
10	70 124 103 82 132 78 52 59 77	25 42 29 23 41 23 15 16 25	25 37 28 21 38 23 15 15 25	25 35 28 21 36 23 15 15 40	2	5 1 1 5 5 1 1 1 1 1 1 1 1 1 1 1 1 1 1 1	5 1 3 3			1	23 35 27 22 39 20 13 13 23	14000 14000 14500 12500 12500 14000 13000 15000 13500	5.7 5.4 4.6 4.8 5.4 4.5 5.7	1621232213	70	4.3		2 2 5 2 1
20 · · · 21 · · · · 22 · · · · 23 · · · · 24 · · · · 26 · · · · 27 · · · · 28 · · · · 29 · · · ·	88 98 110 91 79 84 94 152 118	26 29 34 28 22 20 27 41 29 28	24 23 34 27 22 20 27 41 29 28	24 23 34 25 22 20 27 41 29	2	1 5	1			1	25 26 30 24 21 18 25 38 28	13000 13500 13500 15500 15000 14000 14000 14000 14000	5.0 5.2 6.0 5.1 4.7 5.4 5.2 5.4	1 2 3 4	• • • • • • • • • • • • • • • • • • • •			2 2 1 4 1 4 3 3
30 · · · 31 · · · · 32 · · · · 33 · · · · 35 · · · · 35 · · · ·	146 89 161 106 116 76 45 74 75	40 24 42 29 30 41 20 17 18	40 24 42 29 30 41 17 14 17	40 22 42 29 30 40 17 12 17	2	3 3 1	3 2 1		1		39 21 39 27 29 39 17 13 18	14000 18000 15000 13500 13500 14500 16000 12000 15500 16000	5.8 5.7 5.0 5.3 4.9 5.2 4.8 9 5.1 4.8	3 2 2 2				3 1 4 2 5 6 3
40	161 104	39 25	39 25	39 25		:::	• • • • • • • • • • • • • • • • • • • •		:::	:::	37 24	14500 14000	5.4	•••	:::	:::	:::	6 4
5-15 2 3 4 5 6 7 8	*2820 44 94 98 122 145 144 *280 303 46	1005 15 36 35 45 57 58 91 95 22	998 14 36 35 45 57 89 95	991 14 36 35 45 57 54 87 95 22	7	6 1	1 2	0 0 0 0 0 0 0 0 0 0 0 0 0 0 0 0 0 0 0		1	776 13 30 27 30 42 32 68 73	18000 21000 19500 18500 15500 14000 15000 13500 16500	6.1 6.6 6.4 6.1 5.6 5.7 6.5 6.0 6.4	208 2 4 8 14 14 22 21 8	73  79 58 70 72 67 70 86	4.8 5.6 4.2 4.4 4.1 4.2 5.4		17
10	77 48 139 182 103 84 102 53 48 65	26 19 60 66 32 37 33 16 13	26 19 60 66 31 37 32 16 13	26 19 58 66 31 37 32 16 13	2	1	1				18 18 41 31 29 28 14 12 22	23000 21000 13000 13000 18500 17000 24000 21000 22000 23000	6.3 5.7 5.7 6.8 6.8 6.5	8 17 21 18 5 2	92 66 64 69 114	6.0 4.4 4.7 4.5 5.2		2
20 · · · · 21 · · · · 22 · · · · 23 · · · · 24 · · · · 25 · · · · 25 · · · · 26 · · · · 27 · · · · 28 · · · · 29 · · · · 29 · · · · 29 · · · ·	81 86 89 91 41 83 37 31 39	29 30 30 35 18 24 12 10 15	29 30 29 35 18 24 12 10	29 30 29 35 18 24 12 10 15						1	28 28 22 23 14 24 12 10 13	20000 19500 15500 14500 24000 24000 25000 18500 16000 21000	6.1 5.8 5.2 6.7 7.0 7.3 6.1 6.2 6.8	1 1 7 12 3	63 79	5.4		2
30	20	6 2	6	6				•••		:::	5	22000	5.8		:::	:::	:::	:::

#### Table 2.—CHARACTERISTICS OF HOUSING UNITS, BY BLOCKS: 1960—Con.

1			·	All housir	ng units	by condit	ion and p	lumbing					Оссі	pied hou	sing units			
p11	_		-	Sound			Deterio				Ои	ner occupi	ed	Ren	ter occup	ied		1.01
Blocks within census tracts	Total popu- lation	Total	Total	With all plumb- ing facil-	Lack- ing some or all facil-	Total	With all plumb- ing facil-	Lack some facil	or all	Dilap- idated	Total	Average value (dollars)	Aver- age num- ber of	Total	Average con- tract rent (dollars)	Aver- age num- ber of	Occu- pied by non- white	or more per- sons per
S-16	*6393 47	2047 13	2025 13	ities 1997 11	íties 28 2	22	ities	flush toilet	toilet		1482	13500 11000	5.9 5.5	519	75	4.6	111	70
2 3 4 5 7 8	26 127 157 138 111 31 107 63	7 39 43 41 40 15 38 25	7 35 42 35 39 15 38 25	7 35 42 35 39 15 35 25	3	4	1 6 1				5 37 34 32 25 3 25 17	12000 12000 12000 11000 12500 13000 12500	5.6 5.8 6.1 6.2 5.9	2 1 7 12 12 13 7	78 54 113 67 71 68	5.2 4.6 4.8 3.4 5.0		2 2 2
10 11 12 13 14 15 16 17 18	144 151 146 108 87 71 77 100 110	43 48 37 31 24 26 32 29 28	42 43 48 37 31 24 26 32 29 28	42 43 48 37 31 24 26 31 29 28	1						36 31 37 27 19 17 14 22 28	12000 13500 12500 12500 14500 13000 13500 13000 13000	5.28 1.39 9 8 3 8 6 5 5 5 6 5 5 6 5 5 6 5 5 6 5 6 5 6 5	6 12 10 8 11 7 10 8	61 147 75 66 83 74	4.7 4.5 4.0 4.5 5.1 5.0 4.7 5.3 4.1		2 2 1 2 3
21 22 23 24 25 26 27 28 29	86 94 133 186 158 139 157 17 179 **205	28 34 44 58 47 40 38 58 50	28 34 55 47 40 36 58 50	28 34 41 55 47 38 36 8 57	2	2	3				25 28 31 40 37 35 32 6 45 32	13000 13000 13000 12500 14500 13500 14500 13500 14500	6.0 5.7 5.5 5.5 5.7 5.9 6.1 6.0 6.3	3 5 13 18 9 5 6 2 12	105 62 71 69	4.1 4.7 3.6 5.0	•••	2 1 2 3 3 2 3
31 32 33 34 35 36 37 38 39	3 120 148 152 138 126 101 123 153	1 43 45 45 46 42 33 50 49	41 45 45 46 42 33 50 49	40 45 47 40 33 50 49 59	1 4	2	1	1			32 32 30 35 32 29 36 37 39	16000 12500 13000 13000 14500 15000 12500 13500	5.9 6.2 5.7 5.9 6.0 5.9 6.3 6.4	10 12 18 11 10 4 10 11	61 74 69 61 76	4.8 4.6 4.1 4.0 4.8 4.8		2 2
41 42 43 44 45 47 48 49	142 139 167 115 60 166 193 122 145	43 43 49 36 26 48 67 45 48	43 43 49 36 26 48 67 45 48	42 40 49 36 26 48 67 43 48	1 3			•••			31 35 37 24 20 33 47 34 37	13500 13500 13500 13500 14500 14000 15000 12500	5.9 5.9 6.2 5.6 5.6	11	79 71 64 79 136 75 69	4.9 4.8 5.1 4.0 5.1 4.7 3.9	• • • •	1 3 2 1 3 1 2 2
51 52 53 54 55	98 39 126 133 118 7		46 41	24 13 42 46 41	2	1	1	•••	•••	•••	23 8 29 23 25	14500 18500 17000	5.6 6.2 5.7 6.4	12 23 15	73	4.3 5.3 4.5		1
S-17 2 3 4 5 6 9	219 138 93 118	53 72 64 36 24 28	21 5 43 39 63 36 19	1266 21 5 43 36 59 36 19 14	***	179 13 6 100 200 1	19 1  5	20 1 1		13	925 23 7 35 16 35 27 12	6500 6500 8000 9000 10500 10000 11500	6.1 4.9 6.5 6.1 6.8 6.9	17 48 28 12	59 58 58 58 59 47 60 60 60	5.3 4.9 4.8 4.7 5.0 6.2 5.5	3	2 3 4 11 7 3 2 4 5
10 11 12 13 14 15 16 17	206 242 133 95 106 131 204	38 78 78 34 33 32 40	37 47 66 33 33 32 40	37 38 57 30 31 31 36	9 3 2 1 4 2		1 23 12 1	7		1	42 40 24 25 21 23	10500 10500 10500 10500 11000 12500 11000	7.6 6.2 7.2 6.9 6.2 6.6 6.1 7.4	1 28 33 10 10	55 55 55 57 56 66 77 66	5.3 3.9 4.3 4.6 4.1 4.9 4.4 4.9		3 5 1 2 1 1 1
20 21 23 24 25 26 27 28	137 172 99 67 52 40 145	45 58 30 17 16 22 45	45 57 29 17 13 11 43	43 52 29 17 13 10 43	2 5	1 1 3 11 2	1 1 3 8	3			35 27	11000 10000 12000 11500 11500 11000 12500	6.2 6.3 5.9 6.2 6.3 6.4 6.3 6.3 6.3 6.3 6.3 6.3 6.3 6.3 6.3 6.3		70 2 50 3 · · · · · · · · · · · · · · · · · · ·	3 4.7 3 3.3 3 3.8	3	1 3 2

Youngstown, Ohio

## Table 2.—CHARACTERISTICS OF HOUSING UNITS, BY BLOCKS: 1960—Con.

		· · · · · · · · · · · · · · · · · · ·		All housin	ng units	by condi	tion and p	lumbing		<u> </u>	<del></del>		Occ	upied hou	sing units	<del></del>	·	
	] .			Sound			Deter	orating			Ov	vner occupi	ed	Ren	iter occup	ied		1.0
Blocks within census tracts	Total popu- lation	Total	Total	With all plumb- ing facil- ities	Lack- ing some or all facil- ities	Total	With all plumb- ing facil- ities	some	king or all lities No flush toilet	Dilap- idated	Total	Average value (dollars)	Average number of rooms	Total	Average con- tract rent (dollars)	Average number of rooms	Occu- pied by non- white	1.01 or more per- sons per room
30 31 32 33	58 119 96 137	15 35 31 47	15 35 30 43	15 33 30 43	2	*** 1 4	 1 3	1	* * * * * * * * * * * * * * * * * * *		10 25 27 33	13000 12000 13000 14000	5.6 6.1 5.6 5.6	4 8 4 13	63	3.9 4.0	***	2
S-18 2 3 4 5 6 8 9	*2496 *144 *157 172 110 167 302 137 54	807 49 84 508 543 785 15	514 81 33 33 40 40 14	455 9 61 33 14 30 42 36 14	55 20 • 6 5 4	241 19 37 217 262 9	196 5 2 17 21 8 18 2 9	45 14 1 8		56 16  17 1 5 3	300 8 13 16 7 22 40 24 10	7500 7000 9000 8000 10500 8000 8500 7500 9000	5.8 6.9 6.0 5.0 6.1 5.9 5.1	395 32 50 18 220 20 36 15	54 36 91 58 44 52 46 51 49	4.8 3.7 5.1 5.1 5.2 5.2 5.2	184 24 5 28 16 36 43 7	97 6 10 6 6 14 4 2
10 11 12 13 14 15 16 17 18	165 118 110 264 126 15 88 60 124	564 280 364 21373	43 28 7 26 19 13 12 31	39 28 7 26 19 13 12 31	4	13 5 21 46 15 •••	6 5 21 36 13 10 8 6 1	10 2		1  8 2 	17 15 35 24 18 21 8	7000 7000 6500 6500 7000  6500 8500 7000 6500	5.5 5.4 4.8 5.6 5.6 5.6 5.7 6.5 7	37 26 13 34 11  6 10 16	446 49 440 50 1542 761	4.5 5.2 4.7 4.6 4.2 4.0 5.0 5.0	6  4  5 1	5 5 4 16 3  3 2 5
20	67	26	19	7.9	•••	7	7	•••	•••	•••	5	,	5.4	17	37	3.7	1	4
S-19 2 3 4 5 6 7 8	*4653 43 36 80 106 49 66 88 5	1315 11 13 23 35 2 22 22 21 30	679 5 11 19 29 21 14 21	635 5 10 15 25 19 14 21	44	530 5 2 3 5  1 7	470 22 32 2 3 2 1 7 5 5	60 3	0 0 0 0 0 0	106	693 4 14 15 5 5	7000 6500 8000 7500	5:9  5:6 6:1  6:2 5:5	550 7 9 14 15 15	51 40 36 55 55 51 48	4.6 4.6 5.4 5.3 4.9 5.5 5.7	744 8 10 18 13 14	203
12 15 17 18 19 20 21 23	41 8 50 66 **111 10 59 64 4	10 21 15 25 4 27 12 44	1 10 9 11	1 9 8 9	1 2	11 13 6	7 8 6	5	100 100 100 100 100 100 100 100 100 100	10	6 8 15 7 6	6000 5000 8500 8000 11000	5.8 6.1 5.5 5.9 6.3	9 5 7 10 11 6	33 46 36 46 46 59	4.1 3.8 4.6 3.6 5.0 5.8	9 10 13 23 16 11	5 3 5 5 6
25 26 27 29 30 31 32	86 *120 93 88 130 168 79 107 *251 67	27 26 29 20 39 44 29 56	19 25 24 19 19 11 6	19 25 22 19 19 11 6	2	8 14 *** 15 9 15 22 51	8 1 15 15 14 20 51 17	1 2		1 1 5 24 1 5 2	17 18 18 17 26 24 12 21 30	8000 9000 8500 7500 6500 6000 7000 5000	6.1 6.2 6.5 5.4 5.2 6.0 5.2	8 7 9 3 11 18 10 8 26	54 59 46 , 48 44 54 139 53	4.4 4.7 5.1 5.1 5.3 5.3 5.1	14 17 23 12 32 42 22 25 43	4 5 3 3 12 3 5 10 3
35 36 37 38 40 41 42 43	**190 154 *507 164 219 145 5 176 133 129	62 42 123 52 56 40 2 48 57 38	31 26 1 41 53 37 39 25	21 20 1 41 53 37 39 25	10	31 16 120 9 2 3	27 9 119 9 2 3	1		2 2 1	10 21 82 35 45 28 ••• 27 22 18	13000 7000 6000 6000 9500 9000  8000 6500 6000	6.4 5.8 5.5 6.6 6.6 6.6 6.7 6.6 6.7 6.7 6.7	47 20 40 15 11 8  21 14	48 51 53 47 56 55 54 49	25 25 45 · · · · · 4 445 + 44 · · · · · · · · · · · · · · · · ·	8 22 742 25 425 21 22 22	6 23 6 5 7  5 4 6
45 46 47 48	107 134 157 +223	38 34 43 76	21 18 20 34	21 16 17 30	2 3 4	12 16 23 42	12 12 18 26	4 5 16	•••	5	26 20 16 31	6500 6500 6500 9500	5.5 5.9 5.8 6.3	8 11 22 37	52 50 53 43	4.0 4.5 4.0 3.5	20 19 26 8	3 9 11 12
S-20 3 4 5 6 7	*5550 41 149 163 100 124 102 154 125	1688 11 34 52 29 44 37 45	1221 11 32 6 13 25 16 33	1181 11 32 6 13 25 16 33 22	40	419 • • • 2 42 15 19 21 125	379 2 36 13 19 21 12 15	40 6 2	•••	48	814 ••• 12 16 8 25 17 20 24 20	8500 7500 6500 8000 7000 6000 9500 7500 8500	6.25 5.51 5.75 5.90 5.00 5.00 5.00 5.00 5.00 5.00 5.0	791 11 21 31 18 18 20 23 12	54757 55755 575 55712 55712 55712	4.62 5.1 5.3 4.6 4.6 4.6 4.6 5.4	430 8 25 7 33 19 15 5	182 8 7 6 5 5 5 5 5 5 5 5 5 5 5 5 5 5 5 5 5 5
11 12 13	138 127 142 *134	39 50 40	12 23 18	12 20 13	3 5	26 27 19	26 27 13	6			26 14 19	7500 7500 9500	5.4 5.7 5.9	11 34 18	56 50 50	4.6 4.5 4.7	13	5 5 4

## Table 2.—CHARACTERISTICS OF HOUSING UNITS, BY BLOCKS: 1960—Con.

				All housin	ng units	by condit	ion and p	lumbing					Оссі	ıpied hou	sing units			
F: .				Sound			Deteri	orating			Ov	ner occupi	ed	Ren	ter occup	ied		1.01
Blocks within census tracts	Total popu- lation	Total	Total	With all plumb- ing	Lack- ing some or all	Total	With all plumb- ing	Lack some facil	or all ities	Dilap- idated	Total	Average value	Aver- age num- ber	Total	Average con- tract	Aver- age num- ber	Occu- pied by non-	or more per- sons
				facil- ities	facil- ities		facil- ities	With flush toilet	No flush toilet			(dollars)	of rooms		rent (dollars)	of rooms	white	per ,room
14 15 16	119 67 115 199	28 20 34 76	28 19 30 59	28 19 30	•••	1 4	 1 4		***		15 4 13	9000 7000 9500	6.5 5.9 6.8	13 14 21 40	108 56 127 52	6.3 4.4 4.4 4.6	8 4 9 5	4 4 7
17 18 19	*140 97	38 39	12 36	58 10 32	1 2 4	16 25 3 4	21 3	4	• • • •	1	23 21 16	7000 8500	6.2 7.2	15 21	58 53	4.1 4.2	13	3
20 21 22	66 99 91	23 29 35	18 23 28	18 23 28	•••	4 6 7	4 6 7	• • •	•••	1	17 15 18	8500 8000 8000	5.5 5.7	14 15	55 53	5.1 4.6	8 5 1	1 2
23	180	50	47	46	1	3	3	•••	•••	•••	30	9500	6.5	18	65	5•6 4•9	10	4
24 · · · 25 · · · 26 · · ·	91 104 214	26 37 71	24 36 48	24 36 42	6	2 1 22	2 1 17	5	•••		18 10 30	10000 11500 11000	6.8 7.3 6.9	24 36	63 58 74	4.7 4.2	11 9 6	3
27••• 28••• 29•••	133 88 281	49 35 83	47 29 38	43 29 29	4	2 6 32	2 6 32	•••	• • •	13	14 14 32	9500 7500 10000	6.9 4.9 6.4	31 21 45	63 50 58	4.1 4.4 4.5	1 1 12	2 10
30	143 81	46 26	46 26	46 26		:::	:::	***	•••	***	26 20	9500 11500	6.2 6.8	18 2 15	54	4.8	12	2 2 6
32	*169 119	43 38	43 38	43 38	:::	:::	•••	***	***	•••	26 33	9000 8500	5.6	5	58 48	3.6	8	2
34 35 36	113 *140 *248	26 41 73	26 41 36	26 39 34	2 2	26	22	•••	• • •	11	22 25 30	9000 9000	6 • 1 6 • 1 6 • 3	4 15 42	54 52	3.3 3.7	15 11 22	7 4 8
37	157 146	48 43 54	39 35	39 34	1	9 8	9	2	***	• • • •	15 21	6500 7500 8000	5 · 8 4 · 9 5 · 4	32 18 33		4.6 4.3 4.8	2 20	3 9 12
39 40 41	213 177 97	48 27	10 48 27	10 48 27		33	30			11	21 28 25	8000 8000	6.0 5.9	16	59	5.1	26 18	8
42	164	49	49	49	•••	•••	•••	•••	•••	***	31	7000	5•7	18	50	4.2	18	4
5-21	*5732 117	1907 48	1568 30	1455 23	113 7	325 18	283 12	40 6	2	14	876 20	9500 7000	6.4 5.5 5.9	934 24 20	63 47 86	4.5 4.7 5.0	80 2 15	120 1 6
2 3 4	238 *249 156	64 59 44	41 17 25	38 17 23	 2	20 42 17	19 38 13	3 4	1	2	42 21 23	7500 7500 8000	5•5 5•8	37 19	52 53	4.9 5.1	18	13
5••• 6••• 7•••	156 197 *224	47 59 79	32 35 70	28 31 53	4 4 17	15 24 9	9 22 4	6 2 5	•••		24 34 45	7500 7500 9000	6.7 6.0 7.2	18 23 29	47 57 52	3.2 4.4 3.0	3	6 3 4
8••• 9•••	116 152	44 60	38 50	33 48	5 2	6 9	6 5	•••	:::	";	19 14	9000 8000	6.1	20 45	51	4.6 3.9	2	3
10	254 123	76 37	73 37	65 33	8 4	3		.1	:::	:::	45 17	9000	6 • 6 5 • 7	29 20		4.5 4.5	2	5
12 13 14	194 *229 141	59 75 56	58 74 45	56 74 45	2	10	1 1 10		• • • •	1	29 22 15	10500 10500 12000	6.2	30 52 38	67	4.3 4.7 4.6	.2	5
15	150 298	53 77	46 64	46 58		13	7 12	1	•••	• • • •	24 39	10000	6.6	26 32 30	56 55	4.6 4.2 5.0	21 21	14
17••• 18••• 19•••	201 *143 *102	68 54 38	57 36 37	51 34 36	6 2 1	11 14 1	13 1	1 1		4	31 14 18	10000 11500 12000	6•9 5•8 6•8	36 20	58	4.3		5
20	203 228	94 69	91 49	82 46	9	3 17	3 17				31 36	·9000	6.0	56 29		4.4 5.1		1 5
22	147 232	53 77	53 54	48 51	5 3	23	23	:::		***	20 35	11500 8500	5•6 5•9	29 36	57 83	4.2 5.1	1	5 4
24 25 26	229 130 128	68 58 49	53 52 44	51 48 40	2 4 4	6	2	4			40 20 17	12500	5.7 5.9 6.2	28 36 27	59 54	3.9 4.3	1	3
27 28 29	253 148 103	70 58 43	42 52 42	42 50 37	2 5	28 6 1		1	•••		33 34 19	10500	5.5 6.4 6.0	20 22	60		1	1 ***
30	123	52	52	51	1				• • • • •		19	13500	6.2	32	70	4.0	•••	1
31··· 32··· 33···	184 123 61	57 38 24	57 38 24	57 38 22	2	•••					22	14500	7.2 7.5 6.1	12 15	73	5.6		2
S-22	*3185	968	732	717	15		163	8	<b> </b>	65	ļ		5.9	277	56	445	277	86
1 · · · · 2 · · ·	144 *110	43 31	21 10	21 10	:::	14	14 16	3	:::	8 2	24 23	9000 7000	6•3 5•7	16 8	47 47	4.4	35 31	5
3 4 5	105 202 136	30 54 37	44	19 44 15		9	9			1 4	45	7500	5.6	9 9	58	5 · 1		9 8
6*** 7***	117 77 109	32 22 37	15 16	15 16		3 4	3 4	:::	:::	14 2 6	25 17	7000 7500	5.7 5.6	7 3 14	41		26 8 11	. 3
9	108	32	11	16 11	2	10	10		:::	11	26	7500	5.4	6	50	4.2	13	3
10 11 12	92 **6 324	23	97	97		• • • •	• • • •			10	•••	• • • •	• • • •		55		13	12
13	201 226	66 63	57 59	52 59	5	8 3	8 3	:::	• • • •	1	41 50	7500 8000	5.6	21	49 66	4.1	11	5
15 16 17	56 105 98	22 40 30	40	40				• • • • • • • • • • • • • • • • • • • •	• • • • • • • • • • • • • • • • • • • •		32	11500	6.0	7	66	5.0 5.2		1
18 19 20	82 113 *257	29 36 77	29 36	29 36						1	30	11000	5.7	5	78	4+8		1

## Table 2.—CHARACTERISTICS OF HOUSING UNITS, BY BLOCKS: 1960—Con.

				All housi	ng units	by condi	tion and p	olumbing					Осс	upied hou	ising units			
Blocks				Sound			Deteri	orating			Ov	vner occupi	ed	Rer	ter occup	ied		1.01
within census tracts	Total popu- lation	Total	Total	With all plumb- ing facil- ities	Lack- ing some or all facil- ities	Total	With all plumb- ing facil- ities	some	king or all lities No flush toilet	Dilap- idated	Total	Average value (dollars)	Average number of rooms	Total	Average con- tract rent (dollars)	Average number of rooms	Occu- pied by non- white	or more per- sons per room
21 22 23 24	*252 46 148 71	86 15 44 22	69 15 43 22	66 13 41 22	3 2 2	17  1	17	•••	***	****	40 8 31 18	10000 10500 11500 12000	6.5 6.5 6.0 6.4	39 7 13 4	60 61 63	4.8 4.1 4.5	1	4 1 2
5-23 2 3 4 5 6 8	4116 360 123 77 60 111 300 279 114 66	1342 125 40 28 24 45 95 94 36	1172 110 40 25 24 44 88 73 36 24	1120 106 40 25 24 43 75 65 36	52 4  1 13 8	155 15  2  1 7 21	150 15 2 1 6 19	3	2	15	867 63 31 24 14 29 56 56 33	9500 10000 11500 11500 11500 11000 9500 8500 12500	5.9.05.18.3.8.3.6.5.6.5.6.5.6.5.6.5.6.5.6.5.6.5.6.5.6	436 60 7 3 16 36 36 2	61 60 71 71 65 59 58	4.4 4.7 4.9 4.9 4.1 4.1 4.5	323 3 2 5 8 1  29	79 7 2  1  5
10 11 12 13 14 15 16 17 18	43 394 225 104 345 192 167 86 121	13 118 60 27 97 77 48 25 35	12 88 35 19 71 73 43 20 32 46	12 84 35 19 71 61 43 20 32 46	12	1 23 24 7 24 5 5 1	1 22 24 7 24 3 5 5 1 8		1	7 1 1 2 2 2 1	10 78 43 19 75 38 35 17 23	9500 8500 7000 8500 10000 9000 10000 8500 9500	5.3 5.8 6.3 5.8 5.7 5.8 6.0 5.9 6.0	2 36 16 20 36 12 8 12	59 56 54 57 57 51 57 49 54	4.5 5.0 5.2 4.9 4.1 4.2 5.1 4.4	69 54 12 33 22 20 13 10	1 13 8 3 11 1 6 1 5
20 21 22 23 24 25 26 27	186 185 131 27 127 84 50	52 62 57 7 45 30 20	52 61 57 4 43 30 20	50 61 51 41 30 20	2	1 3 2	3 2			***	38 47 31 1 17 25 12	10500 11000 11000 10500 10500 12500	5.6 6.0 6.1 5.6 5.6	13 12 23 6 26 5 6	119 62 61 65 63 53 59	4.8 4.7 3.0 4.8 4.0 4.0	12	1 2 2
S-24 2 3 4 5 6 7 8	5839 107 74 39 65 73 63 81 45	2152 40 30 15 20 24 24 29 16 28	2118 35 24 15 17 23 22 29 15 28	2102 34 24 15 17 22 22 29 15 28	16	32 4 6 3 1 2	30 2 6 3 1 2	2 2	•••	2	1423 15 11 9 15 14 11 22 13	16000 14500 13000 13000 12000 14500 11000 11000 8000 12000	0059658624	683 23 19 6 5 10 12 7 2	76 64 64 69 63 69 123 69	4.6 4.6 4.6 4.8 4.6 4.8 3.6		54 1  3 1 1
10 11 12 13 14 15 17 18 19	113 67 151 160 24 73 93 83 101	31 27 54 65 26 34 38 35	31 26 54 65 9 26 30 38 35	31 26 54 63 26 38 35 59	2	1 4	1			***	29 19 44 37 9 17 15 14 15	15500 14500 15500 16000 12500 12500 14500 20000 19500	5.82 5.44 5.44 5.45 6.71 74	2 6 9 26  8 18 21 20	71 63 73  67 110 77 72	4.54 4.0 5.4 4.1 5.6		2 1
20 21 22 23 24 25 26 27 28	151 97 91 171 156 106 17 138 55	55 31 32 57 61 39 8 53 18	55 31 32 57 56 39 8 53 18	55 31 32 57 56 38 53 17 24	1 2	5	5				39 24 23 43 35 14 2 21 11	12500 19500 25000 12500 13500 18500 17000 17500 13500	5.7 6.2 6.9 5.7 6.3 6.3 6.5	15 6 7 14 25 24 6 29 7	57 55 70 70 69 85 94 76 69	7.57 4.4 4.65 4.8 5.5 4.1		3 2 1 1 
30., 31 32 34 35 36 37 38 39	163 160 51 20 152 141 74 116 79	67 59 16 9 52 50 22 40 32 21	66 58 16 9 52 50 22 39 32 21	66 58 16 9 52 50 22 37 32 21	2	1	1				44 37 12 8 39 33 17 26 16	14000 14500 21000 26000 14500 16000 15500 14000 16500	6.0 5.8 6.3 7.4 5.5 5.5 5.9 5.9 5.9	23 20 4 1 13 17 5 14 16	71 77 ••• 78 75 77 75 73 81	4.1 4.8 4.9 4.9 5.3 4.9 5.3 4.9		1 1 2 3 1 3
41 42 43 44 45 46 47 48 49	64 190 154 89 162 182 102 61 104 152	21 64 58 29 69 63 39 20 33 64	21 64 58 29 69 63 39 20 33 63	21 64 58 29 63 37 20 33 63	2		•••		•••	1	12 47 45 20 48 49 24 12 26 44	15500 14500 16000 30000 14500 14000 15000 15000 15000	6.2 6.3 5.7 6.9 5.9 6.1 6.0 6.1 6.3	9 17 11 9 18 12 15 8 7	79 78 66 87 76 68 76 59 74	5.0 4.3 5.8 4.4 4.1 4.5 5.0 4.9		1 2 4 1 3 1 1 1
51 52	152	64 5	64 5	64	:::	• • •			•••	:::	42 5	16000 36000	6 • 0 8 • 2	20	75	4.7		•••

## Table 2.—CHARACTERISTICS OF HOUSING UNITS, BY BLOCKS: 1960—Con.

<del></del>				All housir	g units	by condit	ion and p	lumbing					Оссі	ipied hou	ing unita			
p				Sound			Deteri	orating			Ow	ner occupi	ed	Ren	ter occup	ied		1.01
Blocks within census tracts	Total popu- lation	Total	Total	With all plumb- ing	Lack- ing some or all	Total	With all plumb- ing	Laci some facil	or all ities	Dilap- idated	Total	Average value	Aver- age num- ber	Total	Average con- tract	Aver- age num- ber	Occu- pied by non-	more per-
				facil- ities	facil- ities		facil- ities	With flush toilet	No flush toilet			(dollars)	of rooms		rent (dollars)	of rooms	white	room
53 54 55 56 57 59	126 68 130 144 97 76 43	57 27 46 57 34 31	57 27 46 57 34 31	57 27 46 57 30 31	4	• • •		•••	0 0 0 0 0 0 0 0 0 0 0 0 0 0 0	***	38 25 40 40 26 18	20000 21000 21000 19000 16000 22000 16500	5.2205 6.05 6.05 6.9	17 15 15 8 13	79 82 69 83	4.4 6.0 4.7 4.4 4.0	0 0 0 0 0 0 0 0 0 0 0 0 0 0 0 0 0 0	*** *** 1
S-25 2 5 6 7 8 9 11	*3132 194 **144 233 **55 62 **25 62 58	1077 66 44 9 13 13 16 6 17 25	909 44 39 9 11 13 12 6 16	902 44 39 11 13 12 6 16	7	151 16 3 2	148 15 3  2	3	0 0 0 0 0 0	17 6 2	794 45 19 6 10 12 11 5 17	16500 11500 16000 25000 25000 22000 22000 13500	6.24 6.47 8.76 6.69 8.98	260 19 24 23 14 1	69 58 63 	4.5 5.1 4.8 	21 12 3	20
13 14 15 16 17 18 20 21	47 94 56 65 62 193 124 140 105	19 24 15 17 18 63 38 48 41 47	15 24 15 17 17 59 36 47 36	15 24 15 17 17 56 47 36 42		4  1 4 2 1 5	4  1 4 2 1 5	* * * * * * * * * * * * * * * * * * *			15 19 10 15 17 46 34 43 34	18500 22000 17000 21000 22000 29000 16500 15000 13500	5.83 6.47 6.79 7.54 6.09 6.1	4 5 5 2 1 17 3 5 7 9	63 72 70	5.6 6.6 4.8 3.8 4.0 4.7	   	3
23 24 25 26 27 28 30 31	109 127 135 95 36 50 139 106 23 42	418 558 111 214 57 15	39 44 18 32 4 18 53 11	36 44 18 30 18 51 11	2	2 3 37 6 2 2 1 26 6 10	2 37 6 2 2 1 26 4	2		5 1	31 28 30 8 18 35 23 4	12000 12500 12500 11500 8000 11000 11500 11000	5.9 5.8 6.0 5.3 5.8 5.6 5.3	9 15 28 5 3 19 13 3 7	68 68 60 56  62 65	4.6 4.4 3.9 4.0  3.9 4.8		2
33 34 35 36 37	43 131 103 117 214	15 42 43 44 66	15 42 43 44 66	15 42 43 44 66	•••	•••	•••	•••	• • •	***	12 39 35 29 55	13000 13000 15500 15500 15000	6.2 5.6 6.1 5.8 5.7	2 3 7 14 8	72 73	4.0		1
W-26 2 3 5 6 7 8 10	*2946 147 *199 134 66 49 167 34	886 49 63 49 21 14 14 14 25	790 43 43 19 18 14 46 9	778 ••• 43 38 19 17 146 9	12	79 ••• 4 14 29 3 ••• 5	68 4 14 21 3	8		17 2 6 1 1 3	713 31 31 36 15 14 39	15000 12000 11000 15000 1500 16500 11000 11000	5.9 6.4 6.2 6.1 5.9 5.5 5.8	145 18 29 12 2 8 2	63 52 40	4.1	***	38  2 1 3 1
11 12 13 14 15 16 18 20	107 102 218 324 177 95 76 85 227	34 36 66 100 52 27 24 23 60 42	30 33 60 100 51 24 23 59	28 33 60 98 51 24 23 57	2	1 2	1 2	2		1	20 19 55 94 43 24 23 22 52	11000 13000 12000 12500 11500 25000 20000 17000		14 15 10 4 8 2 1	58 37 396	5.4	0 0 0 0 0 0 0 0 0 0 0 0 0 0 0	1 1 1 1 1 1 1 1 1 1 1 1 1 1 1 1 1 1 1 1
22 23 24 25 26 30	114 94 127 41 28 88	31 21 36 13 8 28 2	31 21 36 13 8 28	31 21 36 13 8 28						•••	30 21 35 13 8 22	18500 20000 19000 20000	5.0 5.4 5.2 5.4		***	0 0 0	***	2
W-27 1 2 3 5 6 9	*8072 1 4 4 2 4 16 8 22 352	1 2 4 2 6	5	2107	4			2	2	***		17500	5.0	65	000		000	
10 11 12 14	180 61 48	45 17 12	44 17 11	43 17 11	1	1	1				43 14 12	15500 14500 17500	5.0 5.1 5.5	3	• • • • • • • • • • • • • • • • • • • •	:::	•	

## Table 2.—CHARACTERISTICS OF HOUSING UNITS, BY BLOCKS: 1960—Con.

				All housi	ng units	by condit	ion and p	lumbing			<del></del>		Осси	pied hou	sing units			
				Sound	rg unito	D) 00/10/1		orating			Ow	mer occupi	. 1	<u> </u>	ter occup	ed		1.01
Blocks within census tracts	Total popu- lation	Total	Total	With all plumb- ing facil- ities	Lack- ing some or all facil- ities	Total	With all plumbing facilities	Lack some facil With flush toilet	or all	Dilap- idated	Total	Average value (dollars)	Average number of nooms	Total	Average con- tract rent (dollars)	Average number of rooms	Occu- pied by non- white	or more per- sons per room
17 18 19 20 21 23 24 25 26	223 40 44 25 184 165 79 476 94	58 9 11 47 39 133 133	56 8 11 11 45 39 13 23 133	54 8 11 15 45 23 132 23	2	11 2	2			1	55 9 11 10 44 38 12 20 119 23	29000 27000 28000 27000 20000 26000 22000 22000 24000	1276559668 66555555555	1 1 1 1 2				512431
27 28 29 30 31 32 34 35	90 96 91 138 208 165 122 147 69 166	2264 2240 37 41 3305 43 305	264 249 2711 250 435 435 435	226 247 29 47 411 35 20 45		1 000 1 000 100 100 100 100 100 100 100	* * * * * * * * * * * * * * * * * * *	0 0	   	***	22 26 24 28 47 39 29 34 19	22000 23000 23000 22000 22000 21000 20000 21000 21000	5.8 5.5 5.7 5.7 5.4 5.4 5.4 5.4	2				1115475424
37 38 40 41 42 42 44 45	209 163 56 132 89 54 162 75 118 322	54179020951 220951	58 417 20 20 20 40 40 25 81	58 41 17 29 20 12 40 19 25 81		0 0 0 0 0 0	4 0		0 0 0 0 0 0 0 0 0 0 0 0 0 0 0 0 0 0 0		56 41 15 28 20 12 40 19 20	20000 20000 19000 19000 23000 21000 18500 19000 18500 20000	5.405342057	1 1 1 1 1 1 1 1 1 1 1 1 1 1 1 1 1 1 1 1	•••	***		43132.4355
47 48 49 50 52 53 54 56	109 104 89 111 80 111 213 153 *193	2333744 2233744 244723	223744 223744 244 2472 244 2472 2472 247	22 23 27 27 24 24 54 47 42					* * * * * * * * * * * * * * * * * * *		22 22 23 27 24 24 52 38 40	18000 19500 21000 21000 21000 19000 19500 19500 19500	5.35.14 5.55.55 5.55.24 7	1 6 2	72	4.0		5314.75232
57 58 59 60 61 63 64 65	114 29 7 10 24 5 55 52 135	3492482 14572 552	34 9 8 14 15 37	34 9  8  14 15 37 52							29 9 8 14 15 36 52	25000 26000 31000 25000 23000 16500	6.3 7.1 6.8 6.9 5.9 6.3 5.4	3				
67 68 69 70 71 72 73 75 76	162 152 141 71 72 82 40 83 274	45 44 42 20 22 18 27 43 31	45 44 42 20 21 18 27 89	45 44 42 20 21 18 27 89		1 1	1 1 1 	•••			43 39 42 19 19 22 17 23 64	14500 15500 15000 15000 15000 15500 16500 20000 21000	5.5 5.7 6.0 5.4 5.6	1 2 3 1 3 6	• • • •	5.6		1 3 2 4 1 1
77 78 79 80	134 23 65 12	31 6 17 3	31 6 17	31 6 17	•••		• • • •	:::	***		28 6 16	19500 23000 16500	5.0		***	***		1 2
Y-28, 1 2 3 4 5 6 7 9	4518 80 80 205 104 43 92 81 177 108	1344 24 27 71 33 16 30 26 54	1290 24 20 59 26 13 30 25 51	1284 24 20 59 26 13 30 24 49	6 	50 7 11 5 3	49 7 11 5 3			1 2	1180 21 18 55 26 10 25 16 42 32	11500 13000 12000 11000	5.4 5.4 5.7 5.7 5.5 5.5	12	80 52 69 61	5.8 4.9 4.8 4.2		1 1 4
10 11 12 13 14 15 16 17 18 19	82 95 554 84 71 85 232 100 78	26 29 160 27 28 24 26 66 20 37	33	26 29 160 27 28 23 26 20 32 23		1	1				21 148 24 26 21 22 54 17 34	16000 12500 13500 10000 12000 12500 13500	5.1 5.3 4.7 5.0 5.0 5.4 5.5 4.8		77	4 - 8		1 1 2 1 7 7 3

#### Table 2.—CHARACTERISTICS OF HOUSING UNITS, BY BLOCKS: 1960—Con.

		,		All housir	ng units	by condit	ion and p	lumbing					Осси	pied hou	sing units			TO SHOULD SHOW
DI -1 -				Sound			Deteri	orating			Ow	ner occupi	ed	Ren	ter occup	ied		1.01
Blocks within census tracts	Total popu- lation	Total	Total	With all plumb- ing facil- ities	Lack- ing some or all facil- ities	Total	With all plumb- ing facil- ities	Lack some facil With flush toilet	or all	Dilap- idated	Total	Average value (dollars)	Average number of rooms	Total	Average con- tract rent (dollars)	Average number of rooms	Occu- pied by non- white	or neote per per per
21 22 23 24 25 26 27 28 29	64 207 372 127 160 86 78 24 158	23 107 31 42 27 19 7 43	23 564 31 42 27 19 43 22	23 544 104 31 42 27 19 43 22	2	33	33		0 0 0 0 0 0 0 0 0 0 0 0 0 0 0 0 0		21 100 29 41 26 18 4 42 20	13500 15000 15500 16000 13500 13500 16000 17500 20000	8457944.5554.555	1774111	•••	4.6	* * * * * * * * * * * * * * * * * * *	** 65 6 5 1 1 1 3 1 1 1 1 1 1 1 1 1 1 1 1 1 1 1
31 35 36 37 38	94 3 118 79 259 121	24 30 20 66 37	30 19 66 37	24 30 19 66 37	•••	1	1	***	•••	•••	24 30 19 62 36	19500 19500 17500 19500 16500	5.4 5.3 5.3 4.9	1 4	•••	•••	***	2
W-29 2 3 4 5 6 7	*4409 87 28 61 83 144 58 128 121	1379 28 8 19 26 38 18 36 44 40	1273 17 6 18 24 38 18 33 43 33	1234 17 6 18 22 38 18 33 42 31	2	95 11 2 1  3 1 7	90 11 2 1	5	•••	2	1055 19 8 17 23 33 16 30 39	11500 9500 8000 10000 11500 12500 10000 10500 9500	5.41 5.05 5.75 5.60 5.60	295 9 ••• 1 2 5 1 6 4	71	4.6 3.7  4.4 5.2		62 12 12 12 22 22 22 22 22 22 22 22 22 22
10 12 13 14 15 16 17	138 134 76 **13 145 117 144 134 117	43 42 22 1 44 44 40 40 36		36 39 16 ••• 41 41 33 37 33 18	2 2 2	5 6 1 1 6 3 1 4	2  6  1 1 6 3 1 4	3	•••	1 3	35 37 14 36 34 34 36 34	11000 12000 11500 12500 12500 12000 13000 13000	5.7 5.6 6.0 5.5 5.6 5.8 5.2 5.4	8 3 7 10 6 3	65 79 62 87	4.3 6.0 4.3 3.7 5.3		3
21 · · · · 22 · · · · 23 · · · · 24 · · · · 25 · · · · 26 · · · · 27 · · · · 28 · · · · 29 · · · · 30 · · · ·	29 43 58 166 91 85 92 94 81 89	9 14 19 55 28 26 31 28 28 24	13 15 51 28 26 31 28 25	9 13 15 51 28 26 30 28 21	1	33	33			1 1 1	7 5 16 40 23 23 25 21 16	13500 12000 12500 12500 12000 13500	6.0 6.0 5.3 5.6 5.9 5.9 5.8 5.6 5.6	2 9 3 13 5 3 6 7	169 66 64 62 72	4.8 3.2 4.1		1 1 2 2 4 4 4 4 4 4 4 4 4 4 4 4 4 4 4 4
31 32 33 34 35 37 38 39	118 118 100 120 125 151 89 101 124	40 32 42 44 50 28 33	38 28 34 36 45 27 33	28 33 36 45 27 29	4	2 3 8 8 5 1	8 8 5 1			1	23 24 23 23 23 34 20 28 28	12000 11000 11000 11500 13000 10500	5.9 5.7 5.9 6.2 5.8 5.9 6.2	16 8 17 19 14 8 5	67 54 67 67 68 68 68 68	4.6 4.8 4.8 5.1 5.0 4.0		2
41 42 43	119 159 157	54	54	48	( 6	• • • •				:::	28 38 34	11000	6.3	11 14 12	<b>↓</b> 55	4.6		1
W-30 2 3 4 5 6 7	308 9 31 5 19 12	97	73	71	2	20	3			15	75	9500	5.0	118	49	3.8	0 0 0	15
10 11 12 13 15 16 17 18	48 79 115 110 91 95 102	3 12 3 32 3 29 4 30	3 11 2 22 3 29 5 24 6 26 7 26 7 30	2 29 2 29 2 29 2 29 2 29 2 29 3 30			1				27 30 26	18500 15500 14000 14000 15500 12500 14000	5.4 5.4 5.3 5.4 5.3 4.9 4.6		2			225 . 2232
20 · · · 21 · · · · 22 · · · · 24 · · · · 24 · · · ·	108 71	3 20 1 1	5 26 9 19 3 8	26							19 19	13500 17500 17500	5.2 5.5		,			

# Table 2.—CHARACTERISTICS OF HOUSING UNITS, BY BLOCKS: 1960—Con.

	i i			All barrai	a unita	by conditi	on and ~	lumbina		T			Осен	pied hou	sing units			
				Sound	a units	oy conditi	Deterio		7		Ow	ner occupie			ter occupi	ed		1.61
Blocks within census tracts	Total popu- lation	Total	Total	With all plumb	Lack- ing some	Total	With all plumb-	Lack some facili	or all	Dilap- idated	Total	Average value	Aver- age num- ber	Total	Average con- tract	Aver- age num- ber	Occu- pied by non-	1.01 or more per- sons
			Total	ing facil- ities	or all facil- ities		ing facil- ities	With flush toilet	No flush toilet			(dollars)	of rooms		rent (dollars)	of rooms	white	per room
25 26 27 28 29 30 31 32 33	104 112 137 11 5 73 87 80 107	34 33 41 42 22 22 27 33	33 27 36  19 25 23 29	33 27 36  19 25 17 29	6	1 4 4 3 1 4 3	1444	1		2 1	33 28 37  19 25 11 25	10500 9000 11500  9000 9000 7500 9000	5.1 5.2 5.2 4.8 5.4 4.7 5.6	15 4  2 16 7	45 47 50	5.2  4.3 4.7 3.9		14 4 3 1 1 5 2
W-31, 2 3 4 5 6 7 8	1605 105 50 51 8 15 43 63 34	452 31 14 14 2 3 14 16 9	365 17 8 12  10 13 9	357 15 7 12  10 13	8 2 1	70 8 5 2	54		16 7 2	17 6 1	362 23 10 11  12 13 5	9500 10500 10000 11500  9500 10000 8500 11000	5.477 5.00 5.00 5.00 5.00 5.00 5.00 5.00 5.	81 7 3 3  2 3 4	47	4.6	9	58 6 2 1 4 2
10 11 12 13 14 15 17 19	13 5 1 10 3 11 3 97 11	4 1 2 1 2 1 27 4 3	19	19			6			2	24	8500	5.0	3	:::	***	0 0 0 0 0 0 0 0 0 0 0 0 0 0 0 0 0 0 0	•••
21 24 24 25 27 28 29 30	100 33 12 31 18 5 18 11 97	29 9 4 7 5 1 4 3 27 29	24	8 8 7 3	3	14	2 2 5	•••	1		17 8 7 5	9000 8500 13500 9500  8500 7500	5.4 5.1 4.6 5.8  5.4 5.4	12	47	4.3	1	23 1
32 34 35 36 37 38 40	66 1 42 128 96 32 79 45 41	20 1 9 39 25 8 27 15	8 35 23 8 25 14	18 8 35 23 8 24 14 11	1	2 1 2 1	2 1 2 1	•••	1		18 33 31 22 8 22 13	7500 8000 9500 13000 11000 8500 10500	5.0 5.8 5.5 5.1 4.8 5.1	2 6 6 3 4 2	50	6.2		5521213
42 43	48 44	11 12		8 12				:::	:::	:::	12	7000 7000	5•2 4•9		:::		i	1
W-32 2 3 4 5 6 7 8 10	*2307 51 24 61 149 104 158 155 *178	37 23 27 40 48	5 1 9 24 18 18 16 32	5 1 9 24 18 18 16 31	15	239 7 3 7 9 4 8 12 13	7 9 2 7 12	2		66 3 1 5 4 1 1 12 3	31 19 20	7000 9500 6500 6000 7000 8000 7000	5.1 5.6 4.5 5.1 6.0 5.45 5.2 5.2	2 5 5 4 7 8	41 45 52	4.1 4.6 4.6 3.7 4.9 4.6	2 4 21 20 6 8 .7	2 8 3 5 10 3
12 13 14 15 18 20 21 22	212 99 89 15 2 26 *62 80 72	32 27 6 1 11 22 31	31 25 4 2 2 21 31	31 25 4  1 19 29		1 2 2 5 1	1 2 2 4 1	1		4		6000 6000 6000 6000 6000	5 · 8 4 · 4 4 · 7 4 · 9	13 13 14 15 16 16 16	56 50 50 35 49 41 61	4.1 4.1 3.5 3.4 4.6	1	1 3 2 4
24 25 26 27 28	33 63 99 87 *306	23 34 29	1 13	1 1 13		6 13 22 15 52	12 22 15	1	:::	9 11 1 9	21 21	5000 8000 8500	4.3 5.3 6.0	9	44 41 50	3.2		5 4 1

U.S. CENSUS OF HOUSING: 1960

Series HC(3)-325

CITY BLOCKS

Zanesville, Ohio

Prepared under the supervision of WAYNE F. DAUGHERTY, Chief Housing Division



U.S. DEPARTMENT OF COMMERCE Luther H. Hodges, Secretary

BUREAU OF THE CENSUS

Richard M. Scammon, Director (From May 1, 1961) Robert W. Burgess, Director (To March 3, 1961)





## BUREAU OF THE CENSUS

RICHARD M. SCAMMON, Director (From May 1, 1961)
ROBERT W. BURGESS, Director (To March 3, 1961)

A. Ross Eckler, Deputy Director
Howard C. Grieves, Assistant Director
Conrad Taeuber, Assistant Director
Morris H. Hansen, Assistant Director for Statistical Standards
Charles B. Lawrence, Jr., Assistant Director for Operations
Walter L. Kehres, Assistant Director for Administration
Calvert L. Dedrick, Chief, International Statistical Programs Office
A. W. von Struve, Acting Public Information Officer

#### Housing Division-

WAYNE F. DAUGHERTY, Chief
DANIEL B. RATHBUN, Assistant Chief
BBULAH WASHABAUGH, Special Assistant
MILTON D. LIEBERMAN, Chief, Coordination and Research

Decennial Operations Division—GLEN S. TAYLOR, Chief Electronic Systems Division—Robert F. Drury, Chief Field Division—Jefferson D. McPike, Chief Geography Division—William T. Fay, Chief Population Division—Howard G. Brunsman, Chief Statistical Methods Division—Joseph Steinberg, Chief

Library of Congress Card Number: A61-9347

#### SUGGESTED CITATION

U.S. Bureau of the Census. U.S. Census of Housing: 1960. Vol. III, City Blocks.
 Series HC(3), No. 325.
 U.S. Government Printing Office, Washington, D.C., 1961.

For sale by the Superintendent of Documents, U.S. Government Printing Office, Washington 25, D.C. or any of the Field Offices of the Department of Commerce - Price 25 cents.

Zanesville, Ohio

Table 1.—CHARACTERISTICS OF HOUSING UNITS, FOR THE CITY: 1960

Subject	Number	Percent	Subject	Number	Percent
All housing units	13,232	100.0	Occupied housing units—Con.		
CONDITION AND PLUMBING			COLOR		
Sound With all plumbing facilities Lacking some or all facilities	9,344	75.1 70.6 4.5	WhiteNonwhite	11,744 752	94.0 6.0
Deteriorating With all plumbing facilities	2,564	19.4 14.0	PERSONS PER ROOM		
Lacking some or all facilities With flush toilet No flush toilet	717 412 305	5.4 3.1 2.3	1.00 or less	11,7295 1,201	90.4 9.6
Dilapidated	729	5.5	AVERAGE NUMBER OF ROOMS	į	
Occupied housing units	12,496	100.0	Owner occupied	5.5 4.1	,
TENURE			VALUE AND RENT		
Owner occupied	7,930 4,566	63.5 36.5	Average valuedollarsdollarsdollars	9,400 48	•••

NCTE .-- On the map for Zanesville approximately 560 blocks are identified.

Table 2.—CHARACTERISTICS OF HOUSING UNITS, BY BLOCKS: 1960

	]			All housin	ng units	by condit	ion and p	lumbing					Occi	pied hou	sing units			
Blocks				Sound			Deteri	orating			O٧	ner occupi	ed	Ren	iter occup	ied		1.0
within block number- ing areas	Total popu- lation	Total	Total	With all plumb- ing facil- ities	Lack- ing some or all facil- ities	Total	With all plumb- ing facil- ities	Lack some facil With flush	or all ities No flush	Dilap- idated	Total	Average value (dollars)	Average number of	Total	Average con- tract rent (dollars)	Average number of rooms	Occu- pied by non- white	or mo per sor pe
				Tites	1000		Titles	toilet	toilet									$\vdash$
1.,.	*12667 77	4135 27	3316 27	3248 27	68	586	449	44	93	233	2939 21	12000 18500	5•7 5•2	1021	56	4.6	385	2
2	49	15	15	15							14	23000	5.6			•••	•••	
3	36	8	8	8	•••	• • •		• • •	• • •	• • •	7 5	18000	5.1	1 3		***	• • • •	
5	24 23	8 8	8	8		2	2			• • • •	7	9000	5.9	1		• • •		
6	126	40	25	25		14	12		2	1	35	12000	4+8	4	***	•••		
7••• 8•••	74 40	25 14	21 14	21	•••	4	3	1	• • • •	• • • •	22 14	14500 36000	5.2 6.1	2		***		
9	52	16	16	14 16	:::	• • • •	• • • •	• • • • •	• • • • • • • • • • • • • • • • • • • •		16	39000	6.9	***	•••	***	•••	
10	150	45	45	45						•••	44	27000	5.9	•••	•••	• • • •		
11	27	7	4	3	1	. 3	3	•••		***	7	9500	5.1			***		
13	4	3	:::	:::		• • • •							• • •	***	•••	• • •		
14	12	4	•••					• • • •		•••	•::	11500	5.5	5	•••	5.6		
15	68 28	21	13	13	• • • •	6	4	* * * *		2	16 9	11500 7500	4.8	•••		***		
17	62	18	6 14 1	14	• • • •	3 4	3	• • • •	· i		16	8500	4.9	2	••••			ĺ
18 19	31 38	10	4	4	•••	5 4	4 2		1 2	1 2	7 8	6500 6000	4.4 5.5	2	:::	•••		ĺ
21	8	3	•••		•••									•••		•••		
22	8	2									• • •	•••	•••	•••	•••	•••	• • •	1
24	23 46	5 12	•••	•••		2	•••	• •••	2 2	3 2	8	7000	4.4	***	:::	***		ı
25	40	13	5	4 9	• • • •	6 2			2	2	11	8000	4.8	1		•••	•••	1
26	54	17	16	16	•••	1	1	• • •	•••	•••	16	12000 7500	4.7	1			• • • •	ı
27***	49 76	15 27	12	12	1	2 8	2 8	• • • •	• • • •		14 14	10000	4.3	10	51	4.3	• • •	ı
29	58	16	10	10	•••	6	5		1		12 22	11500	5•4 5•6	4 2	***	:::	• • • •	1
30	75	24	24	24	•••	•••	•••	•••	•••	' I	8	40000	8.3	1				ŀ
31	30 32	12	12	9 12	***				•••		12	19500	5.9	•••	•••	• • •	•••	
33	14	7	7	. 7					•••	•••	6	11500 21000	5.0	1				ı
34	27	10 45	10	10	•••	•••	•••	• • • • •	• • • •		9 35	13000	5.5	9	61	4.0		l
36	146 120	37	43 37	42 36	1	2		:::		• • • •	31	12500	5.5	. 6	102	5.0	•••	ĺ
37	22	5	5	5	••••	• • •	•••	•••	•••	***	5	24000 17000	5.8	6	24	4.3	• • • •	
38	45 61	13 16	12	13	3	1 2	1 2		• • • •	• • •	10	7000	5.8	5	•••	4.4	***	į
40	19	-,4	•••			•••	•••	•••	•••	•••	•••	•••	•••	•••	•••	• * •	•••	i
41	65	22	22	22					•••	•••	19	12500	5.5	3	• • • •		* * *	
42	121	42	41	41		1	1	•••	• • • •		39 31	10000	5.0	5	68	4.2	.,,	
43 44	98 56	37 23	36 22	36 22		1 1	1		•••	- : : :	18	10000	5 • 1	5	***	4.4	•••	
45	47	14	14	14	• • •			•••	•••	•••	19	9000 10500	5.3 4.5	8 3	48	4.0		
46	65	22	22	22		•••	2	:::			9	6000	5 • 1	1	• • • •	***	•••	,
48	102	11 35	8 31	27	•••	2				4	25	12000	4.9	5	***	4.2		
49	17	6	6	6	•••	••••	• • •	:::				15500	4.8	• • • •	•			
50	4	. 1	***		•••	•••	•••	í	ľ							•••		,
51 52	14	4 3	:::	:::	• • • •									•••	•••	***		1

#### Table 2.—CHARACTERISTICS OF HOUSING UNITS, BY BLOCKS: 1960—Con.

				All housi	ng units	by condit	ion and p	lumbing		<del></del>			Осс	upied hou	sing units		<del></del>	
Blocks				Sound			Deteri	orating			Ow	ner occupi	ed	Rer	ter occup	ied		1.01
within block number- ing arcas	Total popu- lation	Total	Total	With all plumb- ing	Lack- ing some or all	Total	With all plumb- ing	Lac some facil	or all	Dilap- idated	Total	Average value (dollars)	Aver- age num- ber	Total	Average con- tract rent	Aver- age num- ber	Occu- pied by non-	or more per- sons per
	<del></del>			facil- ities	facil- ities		facil- ities	flush toilet	flush toilet			(donara)	of rooms		(dollars)	of rooms	white	room
53 54 55 57 58 60 61	25 22 25 9 47 24 48 103 201 128	10 8 8 27 8 21 39 63	10 5 7 17 8 19 38 63 40	10 5 7 17 8 19 38 63 40		2	1 1 2 2 1	1			966 166 152 533	11000 9500 12000 15000 9500 10500 13500 14500	4.82.9705 5.59705 5.59705 5.59705	1 1 1 2 4 14 10 6	64 70 71	4.4 5.4 5.5		1
63 64 65 66 67 69 70 71	131 35 52 82 **132 74 138 **48 52	48 13 20 27 34 26 46 15 63	47 11 20 26 31 26 46 9 15	46 120 25 126 15 15 15 15 15	1  1  1	2		2		1 1 1 1 1 1 1 1 1 1 1 1 1 1 1 1 1 1 1 1	10 15 17 16 20 35 8 15	15000 8000 6500 6500 5500 8000 19000 15000	5.6712165992 5.435.992	2 2 4 8 14 10 10	39 47 65	4.5 4.1 3.4 4.3		2 2 8 7 9
73 74 75 76 78 79 80 81	**122 34 39 28 35 31 41 23 24	35 12 11 13 12 11 12 7	34 12 11 13 12 11 12 7	34 12 11 13 12 11 12 7 11 7	***	1 000 000 000 000 000 000			0 0 0 0 0 0 0 0 0 0 0 0 0 0 0 0 0 0 0	•••	24 10 13 12 11 10 7 11 6	11500 10500 13000 13000 11500 12000 12500 12000 13000	6.2 6.2 6.1 6.1 5.4 5.4 5.4 4.8	10 2 2 2 2	58	5.2		1
83 84 85 86 89 90 91	16 19 30 36 42 10 9 31 93	7 8 9 0 1 1 1 1 4 4 9 2 3 2	7 8 9 10 13  9	7 8 9 10 13	2	0 0					6 9 9 12  7 29	14000 13500 14000 16000 14000 11500	5.3 5.1 4.8 5.3 4.4 5.7	1 2 2	* * * * * * * * * * * * * * * * * * *	•••		1
94 95 96 97 98 100 101 102	90 96 136 78 **36 97 43 61 16	34 41 53 26 4 29 11 16 6	34 41 53 26 28 11 16 4	34 41 53 26 28 11 16 4		1	1				32 38 41 23 ••• 22 11 14 2	11500 13000 15000 14000 9000 8500 14000	5.5 5.2 6.0 5.7 5.7 6.0 6.0	2 3 11 2  7	77 77 45	6.5	1	1  3 1 2
104 105 106 107 108 110 112 113	12 39 5 62 123 72 60 78 103 30	17 126 39 23 19 24 38 12	14 25 39 23 19 24 36	12 25 39 21 19 24 36	2	3 1  2 5	2 5				15 26 21 15 21 23 7	9500 11500 13500 10500 17000 15000	6.4 5.3 6.4 5.7 5.1 6.8 6.9	10 13 2 3 3 11 5	59 58  66	4.9 5.5 4.6 4.6		1
115 116 117 118 120 121 122 123	52 57 43 41 27 157 54 64 36	22 20 17 13 12 54 18 20 13	13 17 12 13 10 31 17 6 10	13 17 12 13 10 31 15 6 10	2	9 3 4 2 21 14 3	9 3 4  2 21 10 3	2	2	1  2	17 16 11 10 36 15 8	9500 9500 10500 9000 9500 6500 9500 7000 7500 8500	5.8 5.7 5.3 5.1 5.1 5.5 6.3 5.5	2 3 2 2 14 3 12 4	47 48	4.2	1	5
125 126 127 128 130 131 132 133	40 30 27 114 51 45 80 98 149 8	15 10 8 40 18 19 37 30 45	13 10 4 37 17 17 36 28 45	13 10 2 37 17 17 36 28 45	2	2 4 3 1 2 1 2	2 1 2 1 2		000	•••	12 7 4 28 14 10 26 25 33	9000 8500 10000 13000 13000 12500 17500 18500	5.5 5.7  5.7 6.8 6.2 6.8	2 3 3 12 3 6 9 5 11	60 52 72 68 77	4.4 4.3 4.2 5.6	1	1 6 1 2 2 2 2
135 138 139 140 141 142	15 4 13 72 62 70 24		5 21 19 24		1	1	1			***	5 17 15 14	36000 17000 15500 13500	8.4 7.4 7.1 6.6 7.3	5 3 8 4	81	5.2		i i i

Zanesville, Ohio

## Table 2.—CHARACTERISTICS OF HOUSING UNITS, BY BLOCKS: 1960—Con.

			<del></del>						, 10 perce	ent or mo	orej .							·
D			l	All housin	ng units	by condit		orating .			Cu	vner occupi		<del></del>	sing units		1	
Blocks within block number- ing areas	Total popu- lation	Total	Total	With all plumb- ing	Lack- ing some or all	Total	With all plumb- ing	Lac some facil	king or all ities	Dilap- idated	Total	Average value	Aver- age num- ber	Total	Average con-	Aver- age num- ber	Occu- pied by non-	1.01 or more per- sons
				facil- ities	facil- ities		facil- ities	With flush toilet	No flush toilet			(dollars)	of rooms		rent (dollars)	of rooms	white	per room
144 145 146 147 149 150 151	55 62 20 58 50 101 57 10 68 86	27 20 7 17 18 34 15 4 19 29	19 12 7 15 3 25 11	19 12 7 15 3 18 11 	7	88 15 84 4	6 5 13 6 4	23		1	15 14 6 10 9 20 12	11500 8000 10500 8000 5500 9000 5500 9000	6.1 5.2 5.8 6.1 5.3 6.3 4.9	11 7 8 12 2	56 48 44 44 56	5.2 5.4 4.4 3.1 4.6		1 2 1
154 155 157 157 159 160 161 162	54 35 48 57 64 **142 **84 41 35	16 8 19 25 28 30 1 7	14 8 19 7 22 24 ••• 7 12	14 8 19 7 22 24 3 12	4	18 4 6	18 4 6	0 0		2	15 3 11 14 16 16 16	6500 8500 10500 10500 16000 15500	5.3 4.9 5.8 7.0 6.7	1 5 6 8 7 14  6 3	52 46 56 48 74	5.0 4.0 5.5 5.0 4.9 2.3		1 1 3 1
164 165 166 167 169 170 171 172	75 63 **44 13 8 15 4 47 86	24 22 11 5 3 17 29	24 20 11 5  9 15 17	24 20 11 5  9 15		7 13 24	7 13 22	0.0		1 1 8	15 18 10 3  9 23 29	15500 16000 26000  11500 13000 10500	7.5 7.3 6.8  5.7 6.1 5.9	8 2 2 8 6	88  61 65 55	5.9  4.1 5.5 4.9		1 1
174 175 176 177 178 180 181 182	157 98 59 84 193 86 135 31 73	55 40 24 34 69 27 45 25	55 40 24 34 61 14 34 4 16	55 44 44 59 15 15 15 15	2	3 10 8 5 7 2	30 10 64 62	1	1	5 3 3	30 15 12 20 42 12 34 6 9 8	15500 17000 22000 17500 14000 6500 7500 7500 6500	6.3 6.8 8.3 7.6 6.6 5.3 4.6 6.2 6.3 5.4	24 23 10 13 23 12 8 2 14	72 67 78 62 57 48 39 •••	4.8 4.3 5.4 4.5 4.5 5.0 4.5		4 1  6 4 6
184 185 186 187 189 190 191 192	14 1 22 158 87 **52 81 56 59 47	6 1 13 62 37 8 23 15 21	6 13 46 34 8 21 13 13	6 13 48 34 7 21 13	1	12 3 2 2 2 3	12 3		2	2	1 2 24 21 3 13 7 19	11500 17500 17500 9500 8500 6000 7000	6.0 7.1 5.9 5.9 5.5 5.5	8 38 14 5 10 8	65 51 62 63 52	4.6 4.4 5.0 4.9 4.5	254	2 2 1 3 2 1 2
194 195 197 200 201 202 203 204 205	83 **134 18 7 56 49 63 46 23	22 35 8 4 14 12 17 14 6 32	20 30 6 4 6 2 3	20 30 6  6 2 6 2	2	2 5 1 ••• 2 4 4 10 2 11	2 1 2 7 1 6	1 1 3	31 2	1 6 4 7 2 1	12 28 5  7 6 11 5 4 23	12500 8500 9500 5000 5000	6.8 6.8 6.6 6.3 5.5 5.8	9 7 1 7 6 5 7 2 7	70 65  26 27 25 27 27	5.0 4.3 5.0 4.2 4.8 4.6 5.0	1 2 13 9 13 8 5	2 4 3 3 1 7
206 207 208 211 212 213 214 215 216	39 18 59 46 33 47 54 60	11 4 11 13 16 16 12 19	5 ***6 6 6 5 5 4 14 7	55354365	1 3 1 1 1 8 2	6 5 6 8 5 8 3 9	3  4 1 6 2 3 2 7	1  1 1  3 1	4 2	1 3 6	3  9 10 9 13 9 6	6000 5500 4500 4500 3500 3500	5.0 4.4 5.0 4.8 5.7 4.5	8  2 3 5 5 2 13 6	31	4.9 4.0 3.4 4.7	7 10 9 10 11 7 17	3 4 1 2 4 5 4 7
218 219 220 221 222 223 224 225 227	55 **45 27 110 40 14 59 14 64	14 10 8 29 14 8 16 8	10 22 3 2 1 4	9 1 2 2 2 1 3 1	1	3 4 19 2 5 3 11 8	3 16 1 1 2 8 7	1 2  3	1 1 1 2 1 1 1	1 6 2 7 10 5 7 4 8	3 6 7 15 9 2 11 5 8	3500 3500 3500 3500 3500	5.0 5.1 5.6 4.8 5.7 5.2 5.3	10 4 1 12 3 4 4 2 6	28 24 36 34	5.4 4.1  4.2 3.6	11 10 8 26 10 4 10 7 13	4 2 1 5 1 • 4 1 5 2
229 230 231 234 236 240 242	50 57 41 15 65 32 18 61	13 16 15 4 19 7 7 7 14	2 3	1 3 3 4 1 3 4 4 4	1	10	3 1 1 2 1 1 1 1 1 1 1 1 1 1 1 1 1 1 1 1		5 5 2 8 1	3 7 12  8 5	6 14 10 ••• 14 5 5 12 6	3500 4000 3500 4000 4000 3500 3500	5.2 5.2 4.7 5.0 5.6 4.7 4.2	7 2 4 2 2 2 5 5	28	4.6    3.6	10 15 11 ••• 14 6 1 10	2 1 1 2 2 2 1 4 3

# Table 2.—CHARACTERISTICS OF HOUSING UNITS, BY BLOCKS: 1960—Con.

				All housi	ng units	by condi	tion and r	lumbino	····	·		======	Oco	unied hav	sing units			
Blocks				Sound				orating		Г	Ov	vner occupi			nter occup		r	r
within block number- ing areas	Total popu- lation	Total	Total	With all plumb- ing	Lack- ing some or all	Total	With all plumb-	Lac	king or all lities	Dilap- idated	Total	Average value	Aver- age num-	Total	Average con- tract	Aver- age num-	Occu- pied by	1.01 or more per-
				facil- ities	facil- ities		ing facil- ities	With flush toilet	No flush toilet			(dollars)	of rooms	Total	rent (dollars)	ber of rooms	non- white	sons per room
246 247 248	11 67 80	4 21 26	*** 5 21	5 21	•••	* • • • 8 5	••• 6 5	i 	1	8	11 13	3500 5500	5.6 4.8	7 13	30 37	5.3 4.1	15 6	••• 3 5
1 2 3 4	*9879 *189 69 20 13	3637 49 16 4	2155 33 5	1827 28 4	328 5 1	1111 13 8	709 10 4	251 1 1	151 2 3	371 3 3	1593 40 12	6500 6500 5000	5.5 5.1 5.2	1726 7 4	43	3.8	75	364 9 3
5	17	4 [	•••		•••	• • • •	***	•••	• • • •		• • •	• • •	• • • •		***	• • • •		***
7	15 10	4			• • • •	• • •	•••	• • • •	***		• • •	• • • •	• • • •	• • •		***	***	•••
9	9 29	4 7	2	1	1	•••		• • •	3	***	•••	3500	5.3	***	•••	•••	• • • •	2
10	54	13	3	2	1	10	4	•••	6		9	5500	5+3	4				5
13	137	37	27	20		10	5	1	4	• • • •	31	5000	5.4	2	***	• • • • •	***	7
14	9 92	24	3	2	1	20	10	***	10	1	10	3500	6.0	12	58	4.5		5
16	145 19	31	3	3 1	:::	14	7	•••	7	14	20 6	3500 3500	5.5	9	31	5.2	1	10 1
18	65 47	. 17 . 15	***	***		11	9 11	1 2	1	6	12	4500 5000	5•8 5•9	4	36	4.2		4
20	62	21	9	9	•••	11	6	3	2	1	13	4000	5•5	8	41	4.5	•••	3
22	29	10	8					• • • •	:::	:::	5	***	5.8	5		4.8	:::	1
24	180 101	50 27	15	12	3	21 12	15	3	3	14	22 16	4000 3500	5.0 5.7	22 11	33 25	4.8	2	9 5
25	113 49	38 14		3		16 10	13 8	3	***	19	18 10	4000 3500	5•7 6•4	16	31	4.3	- : : :	4
28	104	34 6	8	8 1		23	17		5 2	3	24	5000 3500	5 • 5 4 • 8	7	39	4.6		5 1
30	18 11	4 3	***	***	• • • •	• • • •	:::	• • •	***	***		• • • •				• • •		***
33 34	49	17	13	9	4	2			2	2	14	5500	5.1	2	•••	•••]		1
37	2 67 77	20 26	19	19		:::				1	15	9000	5.3	4			:::	3
39	48 50	15	26 15	25 15				•••		:::	21	8500 10500	5.3	5 7	65 44	5•4 5•1		2
41	24	13	11	9	2 3	2 1		• • • •	1		8 7	5000   4500	5.6 4.7	5	42	5.4		1
43	102	19 36	18 32	15 32		***	3	:::	:::	1	15 28	5000 5000	5•3 5•1	5	:::	4.0	:::	1 5 6
45	21 19	8	8	5	3		***	•••	***	***	3	•••		4	•••	•••	•••	1
46	42 97	10 25	6 7 3	7 3	2	3	3	• • •	3	2	8	3500 5500	5.0	2	• • • •			1 1 5
48	42 122	21 57	2 25	•••	2	10	2	8		16	15 8	5500 4000	5 • 5 5 • 5	11	34 30	2.7		2 4
50	137	47 41	4	8 4	17	18 19	17	5		24	13	5500 3500	4.3	37	29 28	3.1 4.5	5	4
52	94	27	1 <u>2</u>	11	1	11 11 3	11	2	***	25	21	4500 6000	5.8	17 18	29 31	4+8 5+3	7	8
54	25	6				2	2	:::	•••	**4	3	:::	***	7 3	35	5.7	"i	2
58	39 10	43	:::	•••	-:::	43		38		:::	:::	•••	***	36	28	1.3	:::	1
61	9 18	12	***	3		8	8	* * * *	•••	••••	•••	:::		•••	42	3.8		•••
63	*276 26	122 18	41	36		58 12	43 12	15	:::	23 5	30	7000	5.6	82 13	41 35	3.6 4.4	• • • •	10
65	35	12	2	2		2	2	***		8	6	9000	6.0	3			1	1
67	**93 33	14 13	5 12	5 10	***2	6	5	• • • •	1	3	8 9	5500 5500	5.4	5		3.2		2
68	155	48	41	34	7	7	5	1	1		30	6500	4.9	17	39	4.0		9
71	61 77 105	26 23	26 23	26 23	:::				•••		20 12	7500	5.2	11	132	4.8	• • • •	5
72	98	35 32	33 29	33 27	2	2 3	3	• • • •	* * * *	• • •	15 17	9500 5500	6.0 5.1	17	88 42	5.0 4.4	:::	3
74	167	51 41	47 37	42 33	5 4	3	1 4	1	1		26 24	6500 8000	5.7	21 14	40 46	4.6	• • • •	9
76	77 105	26 38	15 20	15 17	***	11 12	11	2	• • •	6	10	6000 5500	5.3	14	51 40	4.9 3.7		3 2
78	95	42 53	25	25	•••	14	14	•••	•••	3	18	6500	5.9	19	46	4.1	i	2
80	*79 39	39 21	34 33 17	32 33	2	18 5	5	10	:::	1	12	13000	7.0	38 28	41 53	3.4 4.5	. 1	
82	**44 45	21 42	17 18 18	11 14 17	4	3	3	***	:::	:::		•••	7.0	15 19	47 60	3.6	***	1
86	**41	5	5	5		24	12	12	• • • •			***	:::	31	37	2.3	4	•••
88	**64	29 25	14	13 14		15	15		:::		1 2	***		11	38 51	3.3 4.2	1 1	•••
90	*98	53	46	7 43	***	13	5		:::	5	11	8500	7:1	19 40	35 48	4.0	• • • •	:::
			1		1	ll ll			- 1	1	- 1				- 1			
91 92 93	111 209 175	64 89 61	19 54 25	18 52	2	17 28	17 25	***	***	28	13 27	10000 7500	6.9	45 50	43 47	3.4	• • •	1 4

## Zanesville, Ohio

# Table 2.—CHARACTERISTICS OF HOUSING UNITS, BY BLOCKS: 1960—Con.

<del></del>		1		All hous	ing units	by condi	tion and	plumbing	<del></del>	-	T		0,	cupied ho	using uni	ts.	#	
Blocks				Sound		Ľ		iorating		T	0	wner occu			nter occu		T	T
within block number- ing areas	Total popu- lation	Total	Total	With all plumb-	Lack- ing some	Total	With all plumb-	some	king or all lities	Dilap- idated	Total	Average value	num-	-	Average con- tract	A	pied by	1.01 or more per-
Li Las				facil- ities	or all facil- ities		ing facil- ities	With flush toilet	No flush toilet		Total	(dollars	of rooms	1	rent (dollars)	ber of rooms	non- white	sons per room
95 96 97 98 100 101 102 103	112 127 76 *63 41 135 52 10	11 32 41 25 20 13 35 14 2	8 8 39 18 20 13 35 14	8 8 35 16 20 13 33 14	2	3 22 1 7	3 21 1 4	3		2 1	6 19 24 11 15 10 25 12	5500 9000 6000 12500	5.8 6.4 5.5 6.1 5.5 6.2 5.9	10 14 14 4 3 10 2	49 48 37 56	4.7		4 3 3 1 2 2
105 106 107 108 110 111 112 113	17 262 80 47 125 12 12	11 5 72 22 14 38 5 4 64 57	11 35 19 10 32 2 	11 3 62 17 8 31 1	3 2 2 1 1	27 3 4 6 2 28 37	27 22 5 1 28 32	1 1 1	1	1 26 8	8 52 17 11 27 3	10000 8500 6500 4500 5500	5.4 5.6 5.3 4.9 4.8	20 4 2	140 47 48 40	5.7 4.7 4.1 3.5	1	7 3 3 4 1
115 116 117 118 120 121 122 123	105 72 46 18	73 90 55 29 18 6 1	60 81 45 25 6	50 21 40 25 6	10 60 5	13 9 10 4 18  25 5	2414264	11 5 9 16  19 1		1	8 2 1 1	19000	5.8	54 81 51 24 13 6	45 38 46 21 34	3.1 1.6 1.7 4.3 1.5 4.7	2 1	3 1 1 1
125 126 127 128 130 131 132 133	55 30 7 *73 70 95 70 10 7	30 14 4 27 34 45 21 4 3	20 8 15 23 35 10	19 6 15 19 19 6	1 2 4 16 4	10 6 11 11 7 8	7 6 11 11 2 3	1	5 4	1	8 9 19 14	7500 4000 4000 3500	5.5 5.3 5.6 5.2	16 10 15 25 13 5	44 44 36 45 32 31	3.8 4.6 4.4 4.4 5.8 5.2	1 1 3	3
135 136 137 138 140 141 142 144	145 51 69 *90 77 43 4 1 43	44 14 39 32 28 14 2 1 18 42	22 8 18 20 2 3	15 4 5 14 2 3	7 4 13 6	19 30 11 25 10	1 1 1 4 20 10	18 3 5	18 2 1 4	3 1 1 1 1 1 1 1 1 1 1 1 1 1 1 1 1 1 1 1	32 6 5 12 8 6	3500 4000 3500 4000 4500 4000	4.7 4.2 5.2 4.9 5.3 6.2	9 8 27 16 18 8	25 25 30 31 29 39	5.2 3.0 2.0 3.6 3.8 4.1	1 1 2	8 4 4 3 3  8
146 147 148 150 151 153 155 156	445 63 19 19 19 15 16 10 37	134 15 3 4 5 4 5 7	106 12 4  17 7	103	1 6	20	5	3	12 2	8	88 12  3	6500 4500  4500 5000	5.8 4.7  4.6 5.3	2	35	4.7	10	20 5
157 158 159 160 161 163 164 166	18 63 80 61 21 16 18 24 25	91 21 25 21 84 77 64	7 21 25 21 8 	4 18 25 19 8	3 3 2 2 2 1	1	1	1	1	4	4 19 21 17 7  6 6 5	6500 7500 7500 7500 5500	4.5 4.9 5.1 4.4 4.7 4.5 3.8	3 2 4 3 1		***	•••	2   2 3
168 169 170 171	52 41 107 36	16 14 37 12	9 7 35 8	6 1 27 7	3 6 8	6 4 2 4		2 1 1	4 1 3	3	12 6 24 5	4500 3500 5500 11000	4.5 3.7 5.6 5.4	1 4 8 5	56 30	4.1	2	4 2 3 2
3 6 7 8 9 10 13 14	*16531 7 98 31 1 18 73 35 2 1	5460 4 31 12 1 3 16 9 1	4468 8 2 11 5	4269 8 2 10 5	199	867	689	117	61	125	3398 17 5 12 8	4500 4500 5500	5.4 5.1 6.8 5.4 5.4	1819	46	4.2 5.1 5.2	15 7	5 2

## Table 2.—CHARACTERISTICS OF HOUSING UNITS, BY BLOCKS: 1960—Con.

Blocks within								Occupied housing units										
within			<u></u>	Sound		Deteriorating					Ov	vner occupi	ed	Ren		1,0		
block number- ing areas	Total popu- lation	Total	Total	With all plumb- ing	Lack- ing some or all	Total	With all plumb- ing	Lac some facil With	or all	Dilap- idated	Total	Average value (dollars)	Aver- age num- ber	Total	Average con- tract rent	Aver- age num- ber	Occu- pied by non-	mo pe so
				facil- ities	facil- ities		facil- ities	flush toilet	flush toilet		-	(donara)	of rooms		(dollars)	of rooms	white	roc
16 17 19	1 30 **65	1 9 23	*** 4 15	1 15	3	• • • • • • • • • • • • • • • • • • •	3 4		• • •	2	*** 7 8	3500 4500	3.9 4.5	· · · 2 9	53	4.2	1 4	
20	47 77	16 27	12 23	12 22	•••i	3	2	1	• • •	1	11 12	3500 8000	5.0 7.1	11	56	5.8	.1	
22	91 19	41 6	27 1	27 1	***	9 5	8 5	1	• • • •	5	22 1	10000	6.8	14	49	4.5	***	
24	*102 42	37 22	37 12	35 12		10	4	***	• • • •	• • • •	8 8	12000 8000	6.0	27 9	44 29	2.9	.5	
27	135	43 29	24 15	22	2	15 14	15	***	1	4	13	5500 5500	5.0	29 17	47 40	4.8	7	١
28 29 30	87 45 42	15 8	13	15 13 7	•••	2	13 2 1	•••	•••	•••	9	8000 7500	6.4	5 2	***	4.2	•••	
31	47 52	18 21	11 14	11		4 7	2	2	• • •	3	6	6000	5.5 5.9	9 12	47 43	3.9 4.2	***	
33	194 122	79 42	61 23	57 23	4	17 14	15 11	2	• • • •	1 5	42 20	7500 7500	5.6 6.2	34 20	56 52	4.5 4.2	•••	
35 36	95 20	38 7	24 7	24 7		14	11	3	• • •	***	24 6	6500 6500	5 · 8 5 · 2	13	49	4.1	***	
37•••	33	11	11	11	•••	•••	•••	•••	•••	•••	8	7500 6000	5.6	3 1	•••	•••	•••	
38 39 40	30 58 6	9 16 3	7 16	7 16	•••	2			1	•••	14	8500	5.5	2	• • •		•••	
41	197 164	75 56	68 55	61 55	7	5 1	5 1	***	• • •	2	53 40	7000 8500	4.8	21 15	47 52	3.6 4.1	•••	
43 44	**136 108	45 39	45 39	45 37		• • • •	:::		• • • •	•••	34 28	8000 7500	5.2 5.6	10	53 57	4.4		
46	127 162	45 60	27 42	27 38	4	17 16 34	15 12 28	2 4 6	• • •	1 2 4	29 34 30	6000 6500 5500	5.4 5.8 5.3	12 25 32	45 52 47	4.3 3.6 4.6	• • •	
47••• 48•••	202 81	66 35	28 17	26 16	1	14	13	1	•••	4	22	6500	5.9	8	42	4.3	3	
49 50	66 221	24 66	13 29	11 28	2	11 37	11 33	***	***	• • • •	18 52	7000 7000	5.7 5.3	6 13	59 58	3.3 4.5	:::	
51 52	258 181	89 62	66 50	62 50	4	23 12	22 12		***	***	73 47	7500 7500	5.1 5.1	13 15	54 51	4.2	i	
54	17 27	9	6			3	2	• • • •	· · i		9	5500	4.4 5.4	:::	• • • • • • • • • • • • • • • • • • • •	3.9	• • • •	
55 56 57	56 90 50	20 26 17	10 20 15	10 20 15	• • • • • • • • • • • • • • • • • • • •	9 3 2	5 3 1			3	9 11 11	7000 6000 7000	5.8 5.4	8 15 6	53 49 50	4.3	• • • • • • • • • • • • • • • • • • • •	
58	86	31	30	30	•••	1	1	•••	•••	•••	14	8000	4.9	16	48	4.4		
60	153 97	50 30	24 15	24 15	:::	25 15	21 14 5	4		1	33 22	6500 8000 9000	5.2 5.6	15 6 3	50 43	3.8 4.7		
61 62	45 34 58	17 12 14	12 12 14	10 8 13	2 4 1	5		• • • •	•••		14 8 12	6500 4500	6.3	4 2				
64	45 18	18	18	14	4 2	• • •		• • •			117	6500 5500	5.0 6.1	7 3	40	3.6	1	1
66 67	93 24	31 7	19 6	19	•••	12 1	11		•••	:::	27 7	7000 9500	6 • 1 5 • 7		:::	• • • •		
68	28 109	10 40	7 31	7 29		3	3 6		•••	:::	4 19	9500	6.1	5 18	51 49	4.6 4.1		
70 71	201 90	50 27	31 16	29 16	2	18 11	15 11	1	2	1	40 19		5•7 6•7	10 8	53 57	4.6 5.0	10	
72••• 74•••	46 81	11 27	5 20	5 20	•••	2 6	5	···;		4	. 14		5.6	11	45 59	4.3 4.7	4	
75··· 76···	139 82	59 31	54 22	54	***	5 9	5 7	:::	•••		9	•••	5.7 5.7	45 18	54 49	4.5 3,7	1	1
77 78	8	4		20			•••		•••	•••	.::	***	•	• • • •		•••	•••	
79	30 50	11		4	2	5 4	''i		5 3	1	7	5500	5.3	3	:::	• • • •	5 2	:
82	17 105 75	30 26	4 14 25	13	1	14	5	7	2	2	5 24	8000 5500 7500	5.6 5.1 4.2	1 5 4	38	4.0	16	ıŀ
83 84 85	59 194	22 63	22 63	24 20 63	2	1		:::	•••		21 15 52		5.1	5 10	52 68	4.6 5.0	2	
86	109	36 56	36	34	2 7	4		"2		1	27 28	10000	6.7	23	52 49	4.1 4.5	2	! -
88	61	20	18	18	•••	2	2	•••	•••		13	8000	5.8	5	51	5.8	•••	1
89 90 91	93 77 51	32 28 19	32 28 19	32 28 19						• • • •	18 18 14	9000 11000 13000	5.6 6.4 7.1	13 8 5	51 66	4.6 4.3 6.4	***	1
92	69 66	29 24	29 24	29	1						18 20	10000	5.9 5.7	9	58	3.6	• • • •	
94	71 87	21 25	20 24	20 24	:::	i	1		:::	•	19 15	10000 8000	5.8 5.3	10	60	4.9	• • • •	
96	26 54 39	12	10 18	10 18	:::	:::	:::		:::	2	10 17	12500 10000	5.7 5.2	· i	•	•		١.
99	50	19	17	17		2	2	1	•••	•••	17	8500 7500	5.1	2	•••		5	,
101	165 141 103	51 34 29	36 22 10	21	1 2	13 10	9	1	7	2	39 27 23	7000 7000 5000	5.2 5.0	10 7 5	96 36	4.0 4.7 5.2	23 30 28	)
103	26 56	8			•••	5 7	1	1	3 5	3 6	5	3500	5.4	2			12	3

#### Zanesville, Ohio

#### Table 2.—CHARACTERISTICS OF HOUSING UNITS, BY BLOCKS: 1960—Con.

		····	All housing units by condition and plumbing										Occ	upied hou	ısing unit		·	1.01 or more per-sons per room  5 3 5 6 6 3 2 1 5 5 4 4 4 16 8 8 6 14 4 2 2 1 1 1 1 1 1 1 1 1 1 1 1 1 1 1						
Blocks within block	Total popu-	Total		Sound	Lack-		With	orating Lac	king		Ov	vner occup	ed Aver-	Ren	Average	ied Aver-	Occu-	or						
number- ing areas	lation		Total	all plumb- ing facil- ities	ing some or all facil- ities	Total	all plumb- ing facil- ities	some facil With flush toilet	or all ities No flush toilet	Dilap- idated	Total	Average value (dollars)	age num- ber of rooms	Total	con- tract rent (dollars)	age num- ber of rooms	pied by non- white	per- sons per						
107 108 109 110 112 113 114 115	107 68 130 108 71 7 5 37 49	34 30 44 38 26 2 2 14 23 17	30 28 28 35 21  4 18	30 28 27 25 21  4 17	100000000000000000000000000000000000000	4 26 25 3 5 10 5 1	1123	255		2	11 5 13 11 9	7500 6000 9500 	6.5 6.0 7.0 7.2 7.8	21 17 25 25 14  9	48 54 47 47 48 ••• 48 56	4.1 3.8 3.7 3.9  3.6 4.0	3	5 6 3  2						
118 119 120 121 122 123 124 125 126	44 139 129 93 109 214 108 198 118	17 40 44 35 40 64 38 60 32 46	15 22 44 17 22 64 38 60 32 46	15 22 38 17 22 64 37 60 32	6	18	17 9 15	2 7 1	2 2		8 23 19 11 20 3 2	6000 5000 6000 6500 6500	5.1 5.7 5.8 5.6 6.2	9 16 21 19 17 59 36 58 32	31 442 45 42 38 36 39 41 37	3.8 4.5 3.8 4.5 3.7 3.7 3.8 4.0 3.8	2 1 1 34 4	5544 168 169						
128 129 130 131 132 134 135 136	143 111 33 57 45 63 69 **98 51	47 35 12 20 20 20 23 32 18 28	45 32 11 18 19 20 22 32 18 27	44 32 11 18 19 20 22 28 18 23	1	1	2 2 1	1 1	4 0 0 4 0 0 9 0 0 9 0 0 9 0 0 9 0 0 9 0 0 9 0 0		37 24 8 13 20 15 13 21 14 22	8000 6500 5500 8500 10000 10000 9500 6500 7000	5.23.8 5.55.4 5.66.1 5.66.5 5.66.5 5.66.5	7 10 3 7 5 10 9 4 6	53 58 55 55 61 131	4.4 4.0 4.1 5.2 5.4 3.9	7	1 1  1						
138 139 140 142 143 144 145 146 147	27 11 2 37 89 82 45 51	9 1 3 1 9 28 28 18 18	9 28 26 18 18	9 26 26 18 18 25	2	2	2			2	2  1 22 19 14 17 30	10000 11500 12500 9000 8000	6.595.57	6  8 6 9 2 1 7	51 58 59 48	3.8 6.1 4.7 5.0		2 2 2						
149 150 151 152 153 154 155 158 159	56 86 123 137 120 107 73 190 118 132	20 30 48 40 37 34 21 61 51	20 22 48 37 12 19 6 27 36 24	20 22 48 37 11 19 6 25 32 23	1 2 4	20 13 11 29 14	3 19 12 11 20 8	1 4 6 4	1	5 2 4 5 1	15 19 1 5 20 15 9 41 22 25	9000 8500 6000 5000 7000 4500 6000 5000	45.55.0445 45.55.06555	45 35 16 15 10 16 25	43 38 38 40 43 50 35 36 42	3.5 3.5 3.9 4.9 4.9 4.9 4.9	3	3 1 7 12 7 4 3 7 2 9						
161 162 163 164 167 167 169 170	94 47 30 42 27 418 46 75 9	36 3 14 10 17 10 140 18 24	28 11 4 13 10 140 17 24 5	26 11 4 10 10 125 17 24 5	3	7 3 6 4	7			1	20 11 7 8 9 122 15 23	4500 4500 8000 12000 9000 7000 8000	5.4 5.9 6.4 5.5 5.0 4.4 5.1	14 ••• 2 3 8 1 15 2 1	53 47 48	4.3 4.5 3.5	1	3 1 2 1 14						
172 173 174 175 176 177 180 181	95 249 98 102 37 45 40 63 33	36 75 30 34 14 9 14 17 11	36 75 30 34 13 9 13 10 9	35 75 30 34 13 9 13 10 9	1	1 7 2	1 7	2		1	30 66 24 30 11 9 13 10 8	10000 12500 12500 12000 10500 12500 8500 7000 10000 8000	4.6 5.1 5.5 5.5 5.4 5.6 5.4 5.6 5.4	65642.1736	56 76 67  137 	3.7 4.8 5.0  5.0		3 3 1 3 1						
182 183 184 185 186 187 188 189 190	205 91 104 107 69 50 67 97 79	72 31 27 30 20 18 21 28 27	68 31 27 29 14 17 21 27 25	68 30 27 29 8 11 17 23 24	1 6 6 4 4	4 1 5 1	4 1 4 1		1	1	55 20 20 13 12 14 13 21 18	8500 7000 6000 5000 4000 5500 5500 7500 8000	5.9 5.9 6.1 5.6 5.8 4.8 5.5 5.3 6.7 6.0	16 10 7 14 5 4 7 6 7	54 50 63 45 34 35 40 52	4.1 3.8 4.3 5.4 4.7 3.7	2 2	3 2 5 6 4 1 3 6						
192 193 194 195 196 197	127 158 39 20 92 139 170	47 50 14 6 33 48 52	44 50 13 6 33 48 52	44 50 13 6 33 47 52	1	1	1		1		39 40 12	11000 11000	5•1	<b>8</b>	56	[								

## Table 2.—CHARACTERISTICS OF HOUSING UNITS, BY BLOCKS: 1960—Con.

	Total popu- lation			All housir	ng units	by condit	ion and p	lumbing	Occupied housing units																					
Blocks within block number- ing areas				Sound			Deteriorating				Owner occupied			Renter occupied				1.01												
		Total	Total	Takal	Total	T . I	T . I	Total	Total	т.,	T	T	<b>77</b> . 1	<b>T</b> . 1	T	With all plumb-	Lack- ing some	Total	With all plumb-	Lac some facil	king or all ities	Dilap- idated	Total	Average value	Aver- age num-	Total	Average con- tract	Aver- age num-	Occu- pied by	or more per- sons
				ing facil- ities	or all facil- ities	Jotai	ing facil- ities	With flush toilet	No flush toilet		Lotal	(dollars)	ber of rooms	Total	rent (dollars)	of rooms	non- white	per room												
199 201 202	47 47 56	19 14 16	19 11 14	18 11 12	1	***	•••	***	:::	:::	13 10	6000 8500 4500	5.2 6.6 4.9	6 3 6	52 ••• 41	3.7  4.5	***													
203	81 43	18 12	14	14	•••	2 2 2	• • • •	2	2 2	2	9 12 8	5500 5000	5.1 5.4	964	35	4.5	•••	5 7 1												
208 212 213	1 74 62	1 17 15	17 14	16	••• 1 5	:::	1	:::		•••	10	6000 4000	5.9 5.3	••• 7 4	102	4.3	:::	t t												
214	14	4	•••	•••	•••			• • •		•••		***	•••				•••	• • • •												
217	38 93	12 28	12 28	9 27	3 1		• • • •	•••		• • •	9 26	8500 11500	5.0 5.3	3 2	•••			1 3												
219	40 10	11	11	11	:::			• • • •			11	10500	5.0	• • • •	:::	:::	• • • •	***												
221 222 224	100 56 16	25 14 3	25 14	25 14	•••	:::		• • •		• • • • • • • • • • • • • • • • • • • •	20 13	9000 9500	4.2 4.6	1		***	• • • •	7 3												
225	83 61	23 16	23 16	23 16						•••	18 15	7500 8000	5•4 5•3	5 1	***	5.0	• • •	2												
227	40 30	12 6	12	-	3	•••		•••		•••	10 6	6500 6000	4.6	2	•••	•••	1	4												
229	40 89	10 29	10 29	8 22	2 7	• • • •	•••	• • • •	•••	:::	9 21	9500 5500	4.8 4.7	8	39	3.9	•••	2 2												
231 232 234	67 87 87	25 26 24	25 26 24	25 25 23	1	• • •	• • •	•••	•••	• • • •	19 20 20	9000 8000 7500	5•2 5•1 5•3	6 6 3	52 44	5.7 4.2	• • •	3 2												
235 236	84 128	26 33	26 33	26 32	···i			•••	:::	:::	23 30	7000 7500	5•1 4•7	2 3	***	• • • •	• • •	3												
237 238	22 10	4	:::	:::	***	:::	:::	• • • •		***	:::	:::	:::	•••	:::	***	•••													