U.S. CENSUS OF HOUSING: 1960

Series HC(3)-345

CITY BLOCKS


Pittsburgh, Pa.


Prepared under the supervision of WAYNE F. DAUGHERTY, Chief Housing Division



U.S. DEPARTMENT OF COMMERCE Luther H. Hodges, Secretary

BUREAU OF THE CENSUS
Richard M. Scammon, Director (From May 1, 1961)
Robert W. Burgess, Director (To March 3, 1961)







BUREAU OF THE CENSUS

RICHARD M. SCAMMON, Director (From May 1, 1961) ROBERT W. BURGESS, Director (To March 3, 1961)

A. Ross Eckler, Deputy Director
Howard C. Grieves, Assistant Director
Conrad Taeuber, Assistant Director
Morris H. Hansen, Assistant Director for Statistical Standards
Charles B. Lawrence, Jr., Assistant Director for Operations
Walter L. Kehres, Assistant Director for Administration
Calvert L. Dedrick, Chief, International Statistical Programs Office
A. W. von Struve, Acting Public Information Officer

Housing Division-

WAYNE F. DAUGHERTY, Chief
DANIEL B. RATHBUN, Assistant Chief
BEULAH WASHABAUGH, Special Assistant
MILTON D. LIEBERMAN, Chief, Coordination and Research

Decennial Operations Division—Glen S. Taylor, Chief Electronic Systems Division—Robert F. Drury, Chief Field Division—Jefferson D. McPike, Chief Geography Division—William T. Fay, Chief Population Division—Howard G. Brunsman, Chief Statistical Methods Division—Joseph Steinberg, Chief

Library of Congress Card Number: A61-9347

SUGGESTED CITATION

U.S. Bureau of the Census. U.S. Consus of Housing: 1960. Vol. III, City Blocks.
 Series HC(3), No. 195.
 U.S. Government Printing Office, Washington, D.C., 1961.

For sale by the Superintendent of Documents, U.S. Government Printing Office, Washington 25, D.C. or any of the Field Offices of the Department of Commerce - Price 25 cents.

Pittsburgh, Pa.

Table 1.—CHARACTERISTICS OF HOUSING UNITS, FOR THE CITY: 1960

| Subject | Number | Percent | Subject | Number | Percent |
|---|-----------------------------------|---------------------------|---|-------------------|--------------|
| All housing units | 196,168 | 100.0 | Occupied housing units—Con. | | |
| CONDITION AND PLUMBING | | | COLOR | | |
| CONDITION ASSOCIATION OF THE CONTROL OF T | 151,626 135,425 | 77.3 69.0 | White Nonwhite | 158,930 29,406 | 84.4 15.6 |
| With all plumbing facilities Lacking some or all facilities | 16,201 36,019 | 8.3 18.4 | PERSONS PER ROOM | | |
| Deteriorating | 25,685 10,334 10,035 299 | 13.1 5.3 5.1 0.2 | 1.00 or less 1.01 or more | 168,714 19,622 | 89.6 10.4 |
| With flush toilet | 8,523 | | AVERAGE NUMBER OF ROOMS | | |
| Occupied housing units | 188,336 | 100.0 | Owner occupied | 5.9 3.7 | |
| TENURE | | | VALUE AND RENT | | |
| Owner occupied. | 91,825 96,511 | 48.8 51.2 | Average valuedollarsdollarsdollarsdollars | 12,500 65 | |
| NOTE On the map for Pittsburgh approximatel | y 7,150 blocks s | re identified | 1. | | |

Table 2.—CHARACTERISTICS OF HOUSING UNITS, BY BLOCKS: 1960

| | | | | All housin | g units l | y conditi | on and pl | umbing | | | | | Occu | pied hou | sing units | | | |
|--|---|--|--|---|---|---|---|--|--------|------------------|-------|--|--|---|--|---|--------------------------------------|---|
| | } | | | Sound | | | Deterio | | | | Ow | ner occupi | ed | Ren | ter occupi | ed | | 1.01 |
| Blocks within census tracts | Total popu- lation | Total | Total | With all plumb- ing facil- ities | Lack- ing some or all facil- ities | Total | With all plumbing facilities | Lack some of facili With flush toilet | or all | Dilap- idated | Total | Average value (dollars) | Average number of rooms | Total | Average con- tract rent (dollars) | Average number of rooms | Occu- pied by non- white | or more per- sons per room |
| 1-A····· 3···· 21···· 23···· 25···· | **644 2 **15 **8 | 320 1 6 1 | 237 | 114 | 123 | 37 | 5 | 32 | | 46 | 10 | | 4.5 | 310 5 | 65 30 41 | 1.0 | 11 | 16 |
| 29 33 36 37 38 | 3 20 6 18 **12 | 18 6 16 3 | | ••• | ••• | 12 | 2 | 10 | ••• | 18 6 4 | 2 | | *** | 17 6 14 | 35 | 1.2 | | 15 |
| 44 45 56 58 61 | 216 7 10 **247 36 **27 | 7 10 36 | 36 | 71 1 36 3 | 123 | 10 | 2 | 10 | ••• | 6 | 5 | | 5.4 | 36 | 25 31 52 | 1.2 | 5 | ••• |
| 1-B 2 3 4 5 6 | **5555 **139 95 52 61 111 3 **94 | 54 67 28 31 48 | 27 57 12 31 45 | 23 53 10 30 45 | 1 | 565 23 10 3 | 348 8 8 3 | 212 15 2 | 5 | 153 | 6 3 | | 4.6 5.7 6.8 | 51 18 22 45 | 39 36 39 29 49 48 48 55 48 | 2.1 1.8 1.3 4.3 3.1 | 20 | 10 5 |
| 8 9 15 16 17 18 20 21 23 | **5 **33 42 15 140 140 140 | 40 20 20 20 20 20 20 20 20 20 20 20 20 20 | 21 33 8 22 19 77 57 57 57 | 2 3 5 5 7 5 7 5 7 5 7 7 5 7 7 7 7 7 7 7 7 | 19 | 1 | 12 | 14 | ••• | 5 | 133 | 6500 6500 8500 8000 | 7.2 7.2 0 5.8 0 5.0 5.3 | 2 4 2 | 2 1 1 5 5 5 7 4 1 4 2 | 1 1 5 7 5 7 3 6 7 3 6 7 3 6 7 3 6 7 7 3 6 7 7 3 6 7 7 7 3 6 7 7 7 7 | 2 | 5 |
| 25 26 27 28 29 31 31 33 35 | 21: 9: 15: 15: 14: 10: 14: 14: | 8 7 9 4 2 3 0 2 1 4 6 3 2 3 4 0 0 2 2 | 1 3 7 2 2 1 8 2 4 3 6 2 5 1 7 1 | 3 3: 1 10 7 1° 2 2: 8 3: 2 1: | 1 2 1 1 1 1 1 1 1 1 1 1 1 1 1 1 1 1 1 1 | 2 35 2 21 3 15 4 6 4 14 5 20 | 22 20 3 3 3 3 3 3 3 3 3 3 3 3 3 3 3 3 3 | 13 | | 1 | 1 2 1 | 8 800 1 700 1 700 7 800 8 1150 7 750 6 850 | 0 5. 0 4. 5. 0 5. 0 4. 4. 4. | 3 3 2 2 2 2 2 2 2 2 2 2 2 2 2 2 2 2 2 2 | 4 6: 7 3:5 5: 8 4: 17 4: 50 5: 17 4: 31 4: | 5 2. 2 4. 9 4. 4. 4. 4. 7 3. 8 2. | 9012452235 | 1 1 1 1 1 7 1 1 1 1 1 1 1 1 1 1 1 1 1 1 |
| 36 37 38 39 | **6 | 2 3 | 20 | 4 | 3 | 1 3 | 5 5 3 | B 2! | 2 | : 1 | 8 1 | 3 2 8 1150 | 5 | 9 1 | 17 4 | 7 1 4 2 4 4 4 4 4 4 4 4 4 4 4 4 4 4 4 4 4 | 5 5 | 1 2 |

Table 2.—CHARACTERISTICS OF HOUSING UNITS, BY BLOCKS: 1960—Con.

| | | <u></u> | | All ho | using ur | nits by | y conditi | on and pl | umbing | | | | | Осси | pied hou | sing units | | | |
|---|---|--|-------------------------------------|---|-----------------------------------|-------------------------|--|---|--|------|------------------|--|--------------------------------|---|--|--|--|--------------------------------------|---|
| | | | | Soun | d | \neg | | Deterio | rating | | | Ow | ner occupi | | | ter occup | | | |
| Blocks within census tracts | Total popu- lation | Total | Total | Wit all plum ing faci itie | in b- sor or l- fac | me all | Total | With all plumb- ing facil- ities | Lack some of facili With flush toilet | rall | Dilap- idated | Total | Average value (dollars) | Average number of rooms | Total | Average con- tract rent (dollars) | Average number of rooms | Occu- pied by non- white | I.01 or more per- sons per room |
| 40 44 46 47 48 50 51 | 12 **31 **8 **137 **68 **101 **317 *110 106 *127 | 39 14 39 34 32 56 | 3 | | 30 | 2 5 | 6 5 19 12 28 | 3 5 14 2 10 | 2 5 1 2 9 | 1 | 1 1 | 17 4 15 10 10 | 12500 10000 9500 8000 | 6.2 5.0 5.2 5.1 4.4 | 17 9 21 22 21 38 | 46 50 46 57 47 39 | 4.2 3.65 2.5 3.7 3.65 | 6 9 | 444.295 |
| 53 54 55 57 59 60 62 63 | 98 23 158 63 163 **257 *176 *111 **109 **126 | 50 51 24 50 8 63 41 | 1 2 3 1 | 333333333333333333333333333333333333333 | 13 4 21 6 30 17 | 1 2 8 2 | 11 30 11 24 23 16 7 6 | 11 20 8 19 | 10 3 5 | 1 | 894.2683 | 16 21 6 24 1 19 8 2 | 8500 8500 6500 | 4.8 5.2 4.7 4.7 7.1 5.5 8.8 | 13 9 27 16 21 6 41 22 8 3 | 46 60 54 43 57 63 46 47 46 | 3.6 4.4 3.3 3.2 4.0 5.2 4.0 5.1 | 1 1 6 11 19 12 2 | 6 10 6 8 1 5 5 2 |
| 2-A 13 15 19 47 50 67 68 | **256 2 1 10 36 10 2 4 **191 | 154 | 14 14 | 3 | 117 | 26 | | | | | 10 | | | | 149 10 35 10 | 136 67 95 44 | 1.3 | 1 | 11 |
| 2-B 13 15 20 22 | **110; 13; 54; **41; | 1 50 2 8 7 41 2 | 4 50 4 8 8 41 | 4 8 | 491 72 417 | 13 12 1 | ••• | | | | ••• | 4 | | | 473 83 388 | 160 | 2.8 | | 2 |
| 2-F 23 24 27 28 32 39 41 | **12 **12 | 1 2 9 3 1 3 | 1 4 2 4 1 1 15 | 5 3 | 56 | 13 | 153 | | 62 | 3 | | 2 | | | 185 | 3 36 | 3.9 | | 4 |
| 43 445 46 47 48 50 50 | *** | 52 | 3 8 3 11 22 22 6 | 3 15 10 | 3 5 10 | 10 | 3 4 8 7 12 6 | 4 3 1 | 1 4 11 6 | 3 | | 2 | | | 11.20 | 35 41 37 37 65 41 | 2 · 8 · | 3 | 1 2 1 |
| 61 62 66 73 74 81 88 89 | ** | 3 15 21 65 18 54 81 776 | 4 7 17 5 12 30 15 | 132272 | 13 2 2 4 2 | 3 | 1. | 3 1 1 1 2 3 4 1 1 2 8 | 1 11 | | | 2 1 5 1 2 | 550 550 450 550 | 5 5 5 5 5 5 5 5 5 5 5 5 5 5 5 5 5 5 5 | 1 | 5 5 5 7 5 5 | 5. 5. 5. 5. 7. 7. 7. 7. 7. 7. 7. 7. 7. 7. 7. 7. 7. | 1 1 0 1 5 2 | 1 2 |
| 7 . 8 . | *** | 362 222 313 277 249 301 | 51 85 85 82 79 | 154 12 42 23 29 48 | 114 11 26 22 24 31 | 40 1 16 1 5 | 2 4 4 5 4 | 1 15 1 15 2 3 1 2 | 5 28 1 11 5 16 | | 1 | | 800 850 7 700 8 600 | 0 6.3 0 5.4 0 5.4 | 2 3 9 6 9 5 9 5 | 5 5 9 4 | 2 4. 9 3. 3 4. 7 3. | 3 4 6 7 2 7 2 7 | 1 8: 6 1: 3 20 4 1: 5 1: 5 1: |
| . 4 5 6 | * | 246 3 49 31 *80 *83 | 69 1 24 18 1 25 | 5 2 | 5 | • • • | 2 | 6 | 7 1 16 | 7 | | | : :: | | 2 | 8 4 | 5 2. | 5 8 | 7 |

Pittsburgh, Pa.

| | | | | All housi | ng units | by condit | | | | | | | Occi | upied hou | sing units | | | |
|--|---|--|---|---|---|--|--|---|--|---|--|--|---|--|--|--|---|---|
| Blocks within census | Total popu- lation | Total | | Sound With | Lack- ing | | With all | some | king or all ities | Dilap- | Ov | ner occupi | Aver- age | Ren | Average | Aver- | Occu- pied | 1.01 or more |
| tracts | lation | lotai | Total | plumb- ing facil- ities | some or all facil- ities | Total | plumb- ing facil- ities | With flush toilet | No flush toilet | idated | Total | Average value (dollars) | num- ber of rooms | Total | con- tract rent (dollars) | num- ber of rooms | by non- white | per- sons per room |
| 3 | *4135 458 485 168 62 35 63 53 55 79 | 1568 179 209 61 24 16 27 24 19 | 289 19 17 14 6 2 | 159 7 10 14 3 2 | 130 | 705 76 102 32 14 7 25 22 8 | 349 300 48 23 5 5 8 14 24 | 356 46 54 9 2 17 8 6 2 | 0 4 5 0 4 0 0 4 0 0 4 0 0 0 0 0 0 0 0 0 0 0 0 | 574 84 90 15 4 7 2 1 10 29 | 202 31 26 4 5 1 | 7500 7000 6000 6500 | 5.0 4.7 4.7 4.6 | 1330 138 177 55 19 14 27 23 14 30 | 47764854444500 | 2.7 2.5 2.2 3.7 2.9 3.5 3.2 3.2 2.2 | 1515 169 203 57 22 15 27 24 18 | 319 34 48 11 4 3 3 |
| 10 11 12 13 14 15 16 17 18 | **34 84 80 87 228 124 100 106 *229 236 | 5 36 20 30 75 54 34 41 81 | 24 28 6 22 16 41 | 12 12 12 4 6 8 22 | 12 16 2 16 8 19 | 3 12 10 19 51 26 27 165 43 | 3 5 9 15 21 10 22 31 20 | 7 1 4 30 16 5 8 34 23 | *** *** *** *** *** *** *** *** | 2 21 9 11 1 3 | 32 4 4 16 9 6 25 14 | 9500 11000 7500 8500 8000 | 4.5 4.4 5.5 5.3 5.4 | 2 34 16 26 58 45 28 39 66 78 | 51 44 51 46 47 47 47 45 46 | 2.5 4.2 3.5 3.6 3.3 2.8 2.7 2.7 | 5 35 19 30 72 54 33 41 80 92 | 6 5 6 21 15 11 19 21 |
| 22 23 24 25 26 28 29 | 31 35 44 43 94 *216 **371 271 264 | 19 19 21 19 43 81 105 100 97 | 15 11 7 11 6 27 | 8 10 7 3 15 | 7 1 8 5 12 | 3 8 12 7 33 43 | 2 4 3 10 21 | 1 6 8 4 23 22 1 10 | 0 | 1 2 1 4 11 105 99 54 | 1 2 7 7 23 10 | 8000 8000 6000 5500 | 2.9 5.4 5.5 6.1 | 19 19 20 16 33 74 104 76 80 | 43 53 58 53 51 44 52 49 | 2.3 3.3 3.8 2.8 2.6 2.4 2.8 3.2 | 19 19 21 17 39 81 104 99 | 1 2 13 20 20 18 15 |
| 3-H····· 2··· 3··· 4··· 5··· 6··· 7··· 8··· | *4400 *217 \$5 \$6 23 *170 280 141 312 26 | 1734 79 34 21 19 77 111 98 171 | 500 19 2 20 14 | 258 17 10 7 | 242 2 2 10 7 | 961 37 27 21 19 52 75 97 | 380 21 20 10 5 17 26 13 57 | 581 16 7 11 14 35 49 84 110 | | 273 23 5 5 22 1 | 288 12 4 6 8 | 9000 9500 8000 8000 12000 | 5.3 5.3 6.0 5.5 4.5 | 1340 65 31 21 19 69 100 67 141 | 490 558 449 454 545 450 | 2.8 5.2 4.0 5.4 2.6 2.7 2.3 2.8 | 1468 75 31 17 19 73 106 74 156 | 295 15 4 5 12 20 13 21 |
| 10 11 12 13 14 16 17 18 | **65 *137 **154 62 49 206 84 154 71 | 25 46 43 32 20 76 33 77 20 36 | 1 7 1 18 23 49 2 30 | 16 1 12 14 8 | 1 6 9 41 2 25 | 23 29 32 32 39 8 27 56 | 935 7024 4756 | 14 16 7 25 10 15 4 20 | | 1 10 10 19 2 1 13 | 6 7 2 1 3 6 11 | 8000 | 5.3 5.0 5.5 3.5 4.3 | 16 39 40 30 20 69 27 63 18 | 69 49 50 53 44 48 50 40 77 46 | 2.8 3.6 2.8 2.8 3.4 2.7 2.7 2.8 | 21 46 42 30 19 66 27 55 14 | 2975443966 |
| 20 21 23 24 25 26 27 28 | *365 **18 363 102 65 268 250 13 4 | 109 122 38 16 82 90 4 78 | 100 | 52 | 1 22 | 75 16 2 32 19 | 28 7 18 13 | 47 9 2 14 6 | | 46 22 14 47 16 | 49 27 11 7 33 29 | 7500 6000 5500 9000 | 6.4 4.6 4.3 4.4 5.3 5.4 5.5 | 58 92 27 9 49 53 | 52 56 54 45 48 47 42 | 2.7 2.8 2.6 3.6 3.0 3.2 | 97 113 37 15 76 79 | 20 37 9 4 21 16 |
| 30 31 32 33 | 47 16 *139 162 | 21 4 39 95 | 5 25 69 | 5 21 24 | 45 | 9 14 19 | 3 14 3 | 16 | ••• | 7 | 5 3 15 | 15500 | 4.8 5.9 | 14 33 67 | 35 59 43 | 3.4 4.7 2.0 | 19 25 30 | 10 6 |
| 4-A 2 3 4 5 6 9 | *4333 131 **132 1581 426 1282 376 85 52 268 | 1426 39 35 482 142 432 139 38 19 | 1160 31 28 456 139 346 83 16 19 | 1095 29 28 449 139 325 72 13 13 | 65 2 7 21 111 3 6 15 | 209 8 7 24 3 73 25 22 | 149 8 6 21 3 62 9 16 | 58 1 3 11 16 6 | 2 | 57 2 13 31 | 217 33 28 12 70 31 4 10 29 | 9500 10500 11500 7500 11000 7000 11000 7000 | 5.6 6.0 5.9 6.4 5.5 5.3 5.7 | 1164 6 6 457 141 344 100 34 9 | 45 52 48 47 45 46 40 35 4 38 | 3.6 3.7 3.5 3.9 3.7 3.6 3.3 2.3 3.9 3.1 | 550 12 19 208 52 179 25 4 | 225 4 2 83 18 70 23 8 |
| 4-c 2 3 4 5 6 7 | **2639 **115 *302 339 **635 *254 **224 48 **18 **704 | 553 98 104 135 76 103 24 | 424 41 59 118 76 93 24 | 274 29 36 78 62 39 17 | 150 12 23 40 14 54 7 | 121 51 43 17 | 69 33 32 4 | 52 18 11 17 | | 8 2 | 233 45 56 60 47 23 2 | 12000 11500 9000 12000 11500 18500 | 6.3 6.5 6.3 6.1 6.3 | 287 45 43 65 24 80 19 | 62 56 67 51 69 68 72 | 2.8 3.3 3.6 2.3 4.4 1.9 3.0 | 58 17 25 8 1 7 | 52 13 19 6 8 |

Table 2.—CHARACTERISTICS OF HOUSING UNITS, BY BLOCKS: 1960—Con.

| | ********** | | | <u> </u> | All housii | ng units | by conditi | on and pl | umbing | | | | | Occu | pied hou | sing units | - | | - |
|---|--|--|---|--|---|---|---|---|---|---------|------------------|---|---|---|--|--|---|---|---|
| | | | | | Sound | | | Deterio | rating | | | Ow | ner occupi | ed | Ren | ter occupi | ed | | |
| Blocks within census tracts | Total popu- lation | Tot | al | Total | With all plumb- ing facil- ities | Lack- ing some or all facil- ities | Total | With all plumb- ing facil- ities | Lacki some o facilit With flush toilet | rall | Dilap- idated | Total | Average value (dollars) | Average number of rooms | Total | Average con- tract rent (dollars) | Average number of rooms | Occu- pied by non- white | i.0) or more per- sons per room |
| 4-D 2 3 4 5 8 10 | **5299 *5299 624 **280 **424 **256 68 78 | 1 1 | 57 34 24 08 77 46 23 22 23 | 2436 331 424 107 177 46 23 22 23 | 2152 318 391 84 151 18 23 22 21 | 284 13 33 23 26 28 | 15 2 | 10 2 | 5 | | 6 | 388 5 14 19 24 8 16 22 19 | 30000 13500 25000 25000 42000 37000 34000 34000 | 6.6 3.4 4.1 7.9 8.4 10.8 10.4 9.9 | 1891 314 398 82 110 31 5 | 142 105 123 76 98 | 3.1 2.65 2.9 3.8 1.4 5.6 | 111 3 2 3 | 39 |
| 12 14 17 18 19 20 22 23 | 38 17 195 **244 *4992 **828 **8234 | 1 1 2 2 5 | 76 19 174 157 280 530 33 | 76 19 174 157 280 519 27 | 44 16 174 81 251 502 26 29 | 32 3 76 29 17 | 6 | 1 6 | | | 5 | 1 5 3 224 | 30000 | 6.0 | 37 17 159 144 266 291 32 | 110 118 169 128 162 222 148 | 1.0 1.5 2.8 1.7 3.3 3.8 4.9 | 1 2 | |
| 4-E 4 5 6 7 10 | *1111 *337 **68 106 127 **54 *165 100 24 **8: | 5 | 628 272 20 41 52 29 87 69 11 | 623 272 20 41 52 29 86 69 7 | 13 33 28 16 77 40 | 7 8 24 13 9 29 | 1 2 | 2 | 1 | ••• | 2 | 82 3 2 20 15 2 13 10 7 | 11500 10000 11500 13000 11000 | 4.8 5.5 7.3 6.8 | 51 3 26 | 71 55 48 54 98 59 | 2.1 | 4444 | |
| 4-1 2 3 4 5 6 7 8 | 13 28 32 39 | 5 7 8 0 1 2 0 8 7 | 749 34 101 31 40 90 98 136 93 | 610 34 101 15 76 76 12: | 571 34 101 5 35 5 35 6 6 7 7 11 2 5 | 39 | 16 5 13 20 31 32 32 34 35 34 34 | 14 5 13 15 11 | 19 | 3 | 1 2 | 32 59 11 20 53 45 76 | 10000 13000 11000 13500 10500 6 10500 9000 10500 | 5.7 6.2 6.1 6.5 5.2 6.1 5.8 5.1 6.0 | 297 2 38 17 16 35 44 57 | 58 65 65 65 72 65 72 74 75 75 75 75 75 75 75 75 75 75 75 75 75 | 4.0 4.4 3.3 4.7 3.6 4.3 4.3 | 79 | 2 |
| 11 12 13 | 12 | 9 | 2 36 20 52 | 2. 1. 3 | 6 2 5 1 | 4 | 2 6 | 6 4 | 1 | 3 | | 1 15 | 8500 8500 | 9 4.8 | 3 10 | 0 60 5 57 | 7 4.4 | 1 | 7 1 8 |
| 4-J 2 4 5 6 7 8 | **2 | | 1323 28 32 15 30 31 48 28 8 | 1 | 6 1 2 3 | 7 2 2 1 6 7 | 2 1 2 1 6 1 1 | 7 3 7 5 9 11 | 2 4 9 6 | | 1: 20 | 10 10 | 1 10500 1 10500 1 10500 | 8 · 2 · · · · · · · · · · · · · · · · · | 2 1 2 2 2 4 4 5 1 | 7 69 9 44 5 5 4 0 4 | 5 3.5 5. 3.5 79 3. 4. 99 2. 2. 2. 2. 2. | 4 · · · · · · · · · · · · · · · · · · · | 9 6 6 6 3 7 |
| 12:: 14:: 16:: 17:: 18:: 20:: 21: 24: 27: | 3 | 6 32 33 04 37 245 34 **9 | 2 114 9 32 77 70 10 | 3 | 55 4 29 52 50 10 | 31 4 25 58 | 4 2 4 4 4 1 4 1 2 | 9 1 ⁴ 2 ⁴ | 15 | | 5 | 2 2 3 4 4 | 4 750 1 3 800 5 900 5 900 5 850 | 0 4.5 0 5.5 0 6.6 0 5.6 | 9 8 5 1 8 3 6 2 6 | 4 5 7 4 9 7 4 4 5 5 5 5 5 5 5 5 5 5 5 5 5 5 5 5 5 | 3 3. 6 4. 7 3. 8 4. 9 3. 3. | 5 3 8 0 6 6 . 5 . | 74 4 1 2 1 1 |
| 28: 29: 30: 31: 32: 33: 35: 36: 38: | | 58 301 364 95 91 61 73 42 10 | | 9 7 3 8 0 0 | 63 23 19 21 18 | 21 19 19 19 18 | 2 16 | 50 9 16 4 7 | 7 | | 1 | 2 2 5 2 • 2 • 1 2 1 6 1 | 6 1050 8 1000 750 5 700 9 8 600 1 500 5 600 | 5. 0 5. 0 5. 0 5. 0 5. 0 5. 0 5. | 0 E 17 8 17 8 18 8 18 8 14 | 2 4 1 6 1 1 1 1 1 1 1 1 1 1 1 1 1 1 1 1 1 | 5 3.0 3.0 4.0 4.0 4.0 | 7 1 | 3 13 4 |
| 43 46 48 | • • • | 112 124 179 106 150 191 54 | 3 5 2 3 5 | 58 51 13 | 8 | 12 18 | 6 | 32 2 25 2 30 2 45 3 | 4 6 3 3 0 0 | 6 2 5 5 | 2 | 3 | 11 1300 22 900 23 650 13 600 22 750 15 650 | 5. 00 5. 00 6. 00 5. | 3 1 2 9 3 | 15 13 15 15 31 | 17 3 50 4 53 3 55 4 | 7 4 2 7 | 1 27 11 19 28 7 |

Pittsburgh, Pa.

Table 2.—CHARACTERISTICS OF HOUSING UNITS, BY BLOCKS: 1960—Con.

| | | | | All housis | ng units | by condit | | | | , | | | | pied hou | sing units | | | |
|--|--|---|---|--|---|---|---|--|--------|-------------------------------|--|--|--|--|--|--|---|---|
| Blocks | Total | | | Sound | 1 - 1 | | | orating Lack | king. | | Ov | vner occupi | | Ren | ter occup | | | 1.01 |
| within census tracts | popu- lation | Total | Total | With all plumbing facilities | Lack- ing some or all facil- ities | Total | With all plumbing facilities | some facil With flush toilet | or all | Dilap- idated | Total | Average value (dollars) | Average number of rooms | Total | Average con- tract rent (dollars) | Aver- age num- ber of rooms | Occu- pied by non- white | or more per- sons per room |
| 4-FA 2 3 4 5 6 8 | *3844 26 8 36 15 80 *220 *151 60 158 | 1627 27 4 21 7 35 75 83 44 89 | 1401 26 35 61 64 44 57 | 1058 8 35 61 58 17 26 | 343 18 6 27 31 | 205 1 12 4 14 19 | 96 8 3 10 10 | 108 | 1 | 21 | 393 5 2 4 30 11 6 | 13000 14500 15500 | 5.8 2.4 6.5 5.8 3.3 | 1150 17 15 5 30 44 68 34 | 69 41 66 53 102 64 79 183 45 | 3.1 1.8 2.5 4.0 4.7 3.5 2.7 2.2 | 27 | 97 2 |
| 11 12 13 14 17 20 21 22 23 | 134 **37 30 **16 1 268 309 167 *457 391 | 77 9 16 2 1 66 154 62 243 | 65 9 16 45 119 37 227 134 | 18 6 16 42 76 33 142 | 47 3 43 43 45 32 | 2 21 35 25 16 | 18 12 18 | 3 23 7 16 | | 10 | 12 1 22 33 21 51 52 | 8500 13500 12500 11000 | 4.4 6.2 5.8 6.0 5.7 6.2 | 60 66 16 40 107 39 178 82 | 43 81 79 58 58 55 58 | 2.0 3.8 3.8 4.4 2.9 2.9 2.8 3.1 | 3 1 2 3 | 7 23 7 7 8 |
| 24 25 26 27 28 | *290 335 *460 152 43 | 120 128 174 43 12 | 92 127 174 43 12 | 74 103 174 41 12 | 18 24 | 23 | 5 | 18 | ••• | 5 | 35 19 35 28 11 | 11500 15000 13500 14500 9000 | 5.5 6.6 5.7 6.9 5.1 | 75 108 133 15 1 | 59 69 94 85 | 3.1 3.9 3.9 5.4 | 2 2 | 10 8 5 |
| 4-f8 2 3 4 5 7 8 | *2857 248 211 *279 167 160 151 183 311 222 | 1058 101 72 110 65 64 53 59 111 80 | 744 43 66 99 63 64 51 59 95 | 658 37 660 959 64 39 46 | 86 6 9 4 12 19 | 280 48 59 2 2 2 16 | 228 42 5 9 2 2 12 33 | 52 | | 34 10 1 2 | 286 6 26 29 17 7 24 28 30 8 | 11500 12500 10000 11000 8500 10000 12000 | 5.6 6.0 5.2 5.4 5.9 5.1 6.0 4.9 | 709 89 44 77 45 52 28 29 71 | 661 642 56 55 55 57 62 | 3.6 3.5 3.7 3.3 3.5 3.6 3.1 2.7 4.2 | 15 | 98 9 4 7 5 4 9 6 13 |
| 10 11 12 | 360 107 458 | 142 45 156 | 69 22 66 | 47 17 58 | 22 5 8 | 73 23 69 | 43 23 57 | 30 12 | ••• | 21 | 50 13 48 | 14500 | 5.9 4.8 5.4 | 86 31 95 | 58 66 99 | 3.0 3.1 4.1 | •••• 1 | 12 3 17 |
| 5-C 2 9 10 11 12 13 14 | *5787 372 195 30 70 **104 **111 245 *316 | 1937 134 74 12 31 26 32 74 96 75 | 605 71 2 1 8 4 7 25 7 | 481 46 1 7 2 4 21 5 | 124 25 2 1 2 3 4 2 | 1089 26 20 111 23 22 25 47 86 61 | 728 13 15 11 16 15 15 37 67 24 | 353 13 5 7 7 10 9 19 | 8 | 243 37 52 2 3 | 421 48 14 1 9 5 24 23 | 8500 9000 7000 9500 7000 7500 8000 | 5.4 4.6 4.9 4.8 5.2 5 | 1478 84 59 11 20 21 27 49 68 54 | 52 47 457 57 50 83 50 48 | 3.3 2.9 2.9 3.5 2.9 3.3 2.6 4.0 3.4 2.5 | 1860 130 73 12 29 26 32 73 91 73 | 332 33 14 1 4 8 7 12 16 |
| 16 17 18 19 20 21 25 27 28 29 | *206 *150 *161 *197 *101 61 **44 **42 32 **55 | 58 39 53 60 29 29 7 9 12 | 1 11 3 8 6 1 | 1 11 3 5 6 1 | 3 | 57 28 11 33 16 13 2 4 | 39 20 11 26 12 10 2 4 | 18 8 7 4 | 3 | 39 19 7 15 5 | 29 23 6 26 12 6 | 6000 8500 6000 8500 9000 7000 | 5.3 5.8 5.5 5.1 7.2 5.2 | 29 16 44 34 16 21 5 9 | 52 45 58 58 52 70 49 57 52 60 | 3.8 3.5 3.0 3.1 3.3 2.7 3.2 2.9 3.9 | 57 39 50 60 27 27 5 9 | 9 6 7 10 3 3 2 3 |
| 30 31 32 33 34 35 36 37 38 | 68 *239 **76 56 50 *77 157 195 21 *197 | 27 71 22 30 16 29 58 94 69 | 1 3 6 14 16 19 13 38 | 1 3 6 10 13 10 10 7 | 4 3 9 3 31 | 26 67 16 15 10 43 48 9 | 11 49 7 9 2 26 12 4 20 | 15 18 9 6 8 17 36 5 | | 1 2 8 | 2 6 4 3 1 2 1 2 7 | | 5.3 | 25 62 18 27 15 27 57 92 7 | 48 57 54 50 60 53 55 45 47 | 2.0 3.5 3.3 4.1 3.5 2.9 4.1 3.5 2.9 3.2 | 27 67 20 30 16 28 58 94 64 | 9 17 5 2 2 4 13 19 |
| 40 41 42 43 44 49 50 51 | 80 *92 **98 *149 **57 56 52 3 87 71 | 30 31 28 41 20 20 17 3 24 26 | 23 29 2 3 4 1 8 | 3 4 1 | 2 12 2 2 2 | 7 2 14 29 14 18 9 | 3 1 13 23 11 18 4 | 4 1 1 6 3 | 3 | 12 9 2 1 | 3 12 2 13 5 6 1 | 7500 9500 | 5.6 5.8 5.8 5.7 | 27 19 26 28 15 14 16 | 48 60 50 52 46 54 50 ••• 58 | 4.3 3.6 3.9 3.1 3.9 4.1 3.4 | 30 31 28 39 17 20 17 | 3 5 5 2 5 10 5 |
| 60 61 62 63 64 | 360 *330 *326 32 81 93 | 134 111 95 7 31 30 | 123 20 45 2 | | 2 | 9 91 47 5 30 | 9 69 40 5 16 | 22 7 14 3 | | 2 3 1 4 | 15 8 43 5 | 7000 | 5 · 2 5 · 9 5 · 3 5 · 2 5 · 6 | 119 97 52 2 30 25 | | 3.6 3.7 3.5 3.7 3.7 3.6 | 109 105 95 7 30 | 15 17 18 1 4 5 |

Table 2.—CHARACTERISTICS OF HOUSING UNITS, BY BLOCKS: 1960—Con.

| | | | | All housir | g units | by conditi | on and pl | umbing | | | | | Осси | pied hous | sing units | ~ | | |
|--|--|--|---|---|---|---|---|--|--------|--|--|--|---|--|---|--|---|---|
| Die | | | | Sound | | n | Deterio | rating | | | Ow | ner occupi | ecl | Ren | ter occupi | ed | | |
| Blocks within census tracts | Total popu- lation | Total | Total | With all plumb- ing facil- ities | Lack- ing some or all facil- ities | Total | With all plumbing facilities | Some facility With flush toilet | or all | Dilap- idated | Total | Average value (dollars) | Average number of rooms | Total | Average con- tract rent (dollars) | Average number of rooms | Occu- pied by non- white | i.01 or more per- sons per room |
| 5-D 2 3 5 6 7 8 10 | *3905 53 91 *115 56 90 13 123 *175 23 | 1457 16 37 24 15 23 7 45 68 | 537 6 7 4 6 3 | 31627461.265 | 221 4 | 770 10 28 20 7 18 7 36 53 | 424 8 11 16 3 14 4 12 31 2 | 343 27 17 4 34 24 24 22 | 1 | 150 2 2 2 2 2 6 6 | 297 3 4 5 2 6 7 | 5000 7000 5000 | 5.4 3.8 3.7 4.6 5.5 | 1090 13 30 19 12 16 75 51 | 51203 4405 474 550 553 51 | 3.77 3.57 3.59 4.11 3.69 4.11 3.64 3.64 | 1384 16 34 14 22 7 42 62 12 | 227 3 6 10 3 8 |
| 11 12 13 14 15 16 17 18 19 | 75 68 44 79 74 27 12 124 30 | 20 16 15 20 25 9 4 51 7 | 10 3 4 6 5 2 ••• 26 | 8 2 4 4 4 5 2 • • • • • • • • • • • • • • • • • • | 2 1 2 2 1 1 1 1 1 1 1 1 1 1 1 1 1 1 1 1 | 10 5 11 12 13 7 22 6 26 | 6 2 11 7 5 7 18 6 8 | 4 5 8 4 | | 8 2 7 3 | 9 3 2 4 1 5 15 5 3 | 5500 6500 | 5.0 5.2 6.1 4.8 | 11 13 13 16 24 4 36 2 | 49 45 55 48 ••• 55 48 | 3.5 3.3 4.2 3.1 3.8 3.3 | 20 16 15 20 25 9 ••• 51 7 | 57 71 111 33 11 |
| 21 22 23 24 26 27 28 30 | 70 141 39 42 106 52 27 83 111 *151 | 20 58 14 38 37 14 11 28 40 | 6 23 5 20 9 10 4 6 15 | 6 12 3 5 9 10 3 7 16 | 111 2 15 1 3 8 22 | 14 33 9 18 24 2 7 10 12 | 12 18 5 11 6 2 4 7 8 | 2 15 4 7 18 ••3 3 | | 2 4 2 12 13 6 | 5 11 4 3 3 3 1 10 11 | 9000 9000 9000 9000 | 5.6 5.6 4.7 5.0 5.2 | 15 45 10 17 32 11 10 18 29 | 53 48 45 48 54 52 57 | 4.7 3.1 3.5 2.8 3.6 4.6 3.7 4.1 3.5 2.7 | 20 56 14 20 35 13 11 28 40 | 3 |
| 32 33 34 35 36 37 38 41 | 106 *171 80 69 63 *369 21 33 145 | 125 125 10 67 | 69 2 4 31 | 2 12 3 3 5 5 2 4 22 8 | | 1 5 36 | 27 28 9 6 8 14 | 18 2 8 9 8 20 1 | ••• | 1 5 6 1 22 4 1 | 3 2 13 | | • • • • | 42 43 21 12 17 77 3 7 49 | 52 48 44 47 57 66 49 | 3.2 3.7 3.0 3.5 3.0 3.6 4.6 2.3 2.4 | 46 53 25 18 22 122 7 9 61 52 | 11 |
| 43 44 45 46 | 197 126 180 *44 | 59 71 | 28 29 | 17 | | 26 36 | 32 6 15 | 12 19 21 | 1 | 15 5 6 | 12 | | | 69 46 39 41 | 47 51 | 3.1 2.6 2.7 1.0 | 73 58 68 41 | 1 |
| 5-F····· 2··· 3··· | | 1 186 3 314 7 177 | 188 313 177 | 188 313 177 | | 1 | 5 | | ••• | 1 | 1 | | | 185 312 177 | 46 47 49 | 3.8 | 529 137 257 133 2 | 14 2 6 3 |
| 5-G 2 3 4 5 | *25 4 101 89 | 8 8' 5 1' 3 33' 2 26' 6 31 | 7 45 4 329 6 246 2 312 | 329 329 329 329 310 | 5 2 | 42 8 1 19 | 39 5 1 6 | 11 | 2 | 1 | 30 8 20 | 9500 | 5.2 3.8 6.5 | 56 11 319 242 310 | 59 56 48 2 48 0 49 | 4.2 3.9 3.7 3.9 4.0 | 11 327 125 112 | 5 5 |
| 5-H 2 3 4 7 | **89 | 5 4 4 1 5 6 2 | 6 3 | 3 | 3 2 | 2 8 | 7 6 | 1 | • • • | | | 17500 6000 | 8.0 5.7 6.5 | 41 | 73 | 4.0 | 10 | |
| 5~I 2 4 5 6 7 8 9 | 1 1 1 1 1 1 1 1 1 1 1 1 1 1 1 1 1 1 1 | 26 19 16 18 16 17 14 17 14 26 | 8 3 1 4 17 3 33 3 36 3 | 8 6 9 4 5 2 2 2 2 4 4 2 2 | 8 3 5 7 7 | 66683 | 1 6 | | | | 2 2 3 2 2 1 1 3 1 1 1 1 1 1 1 1 1 1 1 1 | 9000 6 9500 6 9500 8 8000 1 11000 12500 9500 | 5 · 3 · 4 · 7 · 5 · 1 · 5 · 6 · 6 · 6 · 6 · 6 · 6 · 6 · 6 · 6 | 25 10 25 17 3 3 4 | 55 57 58 59 59 59 59 | 3.6 3.6 3.6 3.2 3.2 4.0 | 28 16 33 36 31 | 1 |
| 11 12 13 14 15 16 17 | 1 | 7 72 13 58 | 15 4 22 4 20 33 | 22 2 | 0 | 1 | 5 | | | | 110 | 3 1550 7 950 | 5.2 | 3 4 16 | 2 5 | 7 4-3 | 20 | 3 |

Pittsburgh, Pa.

Table 2.—CHARACTERISTICS OF HOUSING UNITS, BY BLOCKS: 1960—Con.

| | | | | All | housing | units b | y condit | ion and p | umbing | | | | | | Occu | pied hou | sing units | | | | _ |
|--|--|---|--|---|--|---|---|---|---|---------|----------------------|-------------------------------------|---|---|---|--|---|--|---|--|---|
| | } | | | So | und | | | Deterio | | | | | Owne | r occupie | d | Ren | ter occup | ied | - | 1.0 | |
| Blocks within census tracts | Total popu- lation | Total | Tota | pl f | all lumb- | Lack- ing some or all facil- ities | Total | With all plumb- ing facil- ities | Lack some facili With flush toilet | or all | Dilap- idated | Tota | d | verage value dollars) | Average number of rooms | Total | Average con- tract rent (dollars) | Average number of rooms | Occu pied by non- whit | pe sor | re r- ns er |
| 19 20 23 24 25 26 28 | 225 105 47 126 185 143 224 170 168 *127 | 86 28 14 38 58 41 70 47 | 1 2 2 3 4 4 2 | 4 | 29 23 14 20 24 28 47 27 36 | 212 5 5 2 3 2 3 2 1 | 34 3 10 27 10 25 24 | 24 8 19 5 17 22 | 10 3 7 5 8 | 1 | 2 3 4 1 | | 28 15 8 16 12 31 39 33 21 20 | 7500 9000 11500 11000 1000 10500 10000 9000 10500 | 6.55 6.3 5.4 5.6 5.6 6.2 6.4 | 56 11 6 21 46 9 31 14 32 | 62 68 | 3.5 3.5 3.5 4.5 4.1 4.8 4.8 | 1 3 5 6 4 5 3 | 5 7 7 9 7 1 | 4534958323 |
| 30 31 32 33 35 36 37 38 | 164 81 72 172 163 80 *511 15 | 59 28 20 59 42 29 177 | 5 | 13 | 59 28 19 55 27 20 104 ••• | 34 | 12 5 35 11 17 | 10 5 26 | 2 9 | | 1 | • | 26 16 10 12 30 21 87 | 13500 9500 11000 10500 9000 12500 11000 15000 10000 | 6.4 6.2 6.2 6.0 6.0 6.0 6.0 6.0 6.0 6.0 6.0 6.0 6.0 | 29 11 9 43 13 48 84 | 55 59 62 60 55 59 | | 2 2 1 5 5 4 2 7 1 7 1 7 1 7 1 7 1 7 1 7 1 7 1 7 1 7 | 5 9 5 5 5 0 • 9 | 2 6 6 1 13 ••• 6 |
| 40 41 42 43 44 45 46 47 | 158 133 66 17 17 152 159 39 | 5 6 1 | 7 7 6 6 5 2 | 6 6 6 55 6 6 7 6 7 7 8 7 8 7 8 7 8 7 8 7 8 7 8 7 | 41 46 27 6 49 54 16 | 6 8 | 1 | 1 | | | | | 22 7 6 6 27 29 11 23 | 12000 12500 10500 21000 20000 17000 19500 23000 24000 | 7.3 5.9 6.3 7.3 6.0 6.9 7.1 7.6 | 19 24 16 27 33 | 57 5 73 7 67 5 71 | 3. | 7 2 | 7 5 2 6 6 6 6 7 \$5 9 | 1 5 1 |
| 5-J 2 3 4 5 10 11 17 | 57 1 13 18 208 | 1 | 1 8 7 1 • | 03 16 11 10 9 92 55 | 458 16 9 | 45 2 2 3 15 | 30 | 100 | ••• | | | | 59 11 2 7 5 | 6000 6500 | 4.7 4.7 3.8 8.2 | 9: | 8 6 3 | 5. 3. 3. 3. 3. 2. | 4 3 | 7 | 13 4 1 4 1 1 1 1 1 1 1 1 1 1 1 1 1 1 1 1 |
| 19 20 21 22 | **11 89 225 | 1 · · · · · · · · · · · · · · · · · · · | 15 | 37 44 51 81 | 26 37 150 81 | 7 | • | | 1 | | : :: | | 11 | 12000 | 5.3 | 14 | 1 7 6 20 | 5 3 | 6 | 1 1 | 1 |
| 5-K | *23° **11° *14° *17° 57° 4*23° | 9 9 2 9 0 1 3 8 9 | 95 4 72 38 43 62 54 13 69 13 | 00 61 27 34 8 9 32 8 | 311 59 17 21 8 7 8 28 8 | 1 1 | 5 9 | 9 7 6 2 4 4 8 3 | | | 1 | 2 4 3 2 2 1 5 5 | 236 38 16 21 29 35 1 | 9000 7000 9000 7500 7000 10000 | 4.6 5.2 4.6 5.5 5.6 5.6 5.6 | 3 1 2 2 3 1 1 1 1 1 1 3 5 5 1 | 3 5 8 5 8 6 8 2 6 5 7 | 6 3 3 5 5 5 5 7 7 7 7 7 7 7 7 7 7 7 7 7 7 | 3 3 1 1 1 1 1 1 1 1 1 1 1 1 1 1 1 1 1 1 | 84 70 35 43 60 52 13 68 13 86 | 117 11 6 7 4 44 4 10 11 18 |
| 10 11 12 13 | *23 | 8 3 2 | 37 2 74 13 | 37 74 13 | 23 55 9 | 19 | 9 | | : :: | | | | 13 30 4 7 | 1100 | 6. | | 9 | 66 3 | .8 .8 .4 | 74 13 18 | 7 |
| 5-L 1 2 3 4 8 9 10 11 12 | 41 140 50 31 *125 | 11 1 103 3 140 1 11 1 18 1 151 2 152 1 192 | 00 | 073 91 360 4 144 105 221 20 75 30 | 1045 90 360 142 105 221 1: 65 | 0 · · · · · · · · · · · · · · · · · · · | 2 | 8 | 9 8 2 5 | 1 2 | | | 123 13 9 2 9 6 11 37 22 | 600 | 0 5 4 3 4 5 5 5 4 4 5 5 6 4 6 6 6 6 6 6 6 6 6 6 | 4 3: 2 1: 7 7 2 5 7 0 | 35 59 3 41 96 14 10 75 | 550 48 47 56 55 58 | •6 | 109 94 358 10 143 105 212 21 112 30 24 | 362 27 113 37 21 120 4 26 |
| 6-A 18. 19. 20. 21. 23. 24. 25. 26. 27. | *7: | ļ | 17 17 10 4 10 39 35 20 4 | 21 | 2 | 7 | 1/ | 43 8 2 | 2 1 12 12 10 | 11 20 1 | 10 | 65 17 8 • 9 6 3 2 | 50 | 600 | 500 5 | • | 13 5 9 25 34 | 47 38 26 42 48 | 5.5 5.8 1.4 3.3 4.9 | 129 9 1 14 23 16 | 39 6 2 |

Table 2.—CHARACTERISTICS OF HOUSING UNITS, BY BLOCKS: 1960—Con.

| F, | | | A | | | | | | | | | | | | | | | | _ |
|--|---|---|---|--|---|---|--|--|--|-----------------------------|------------------|---|---|--|---|---|---|--------------------------------------|---|
| | | | | | | units b | y conditi | on and pl | <u>-</u> - | | | | | | | sing units | | | |
| Blocks within census tracts | Total popu- lation | Total | To | | With all plumbing facilities | Lack- ing some or all facil- ities | Total | With all plumbing facilities | Lack some of facili With flush toilet | r all | Dilap- idated | Total | Average value (dollars) | Average number of rooms | Total | Average con- tract rent (dollars) | Average number of rooms | Occu- pied by non- white | 1.01 or more per- sons per room |
| 30··· 31··· 32··· 33··· | **65 109 60 41 33 | 1 1 | 4 7 8 | 9 22 2 | 922 | | 9 15 9 9 | 9 10 9 5 9 | 5 4 5 | ••• | 67 2 | 3 10 8 5 | 4500 7000 | 5.2 6.3 4.8 | 6 14 9 11 13 | 55 58 41 44 41 | 4.7 4.2 4.1 4.4 3.8 | 9 24 16 9 | 6 9 3 |
| 6-B 12 13 14 15 17 18 | *2203 284 194 63 *267 112 119 32 | 6 1 2 3 | 1086666640004 | 259 20 10 1 2 54 18 11 2 | 171 11 10 1 2 38 11 10 2 5 | 88 9 16 7 | 421 70 48 13 4 32 16 29 4 7 | 207 29 19 11 2 10 8 13 4 | 178 24 28 2 19 3 16 | 36 17 1 3 5 | 31 10 2 | 5 38 13 14 6 | 7500 10500 5000 7500 7000 7000 7000 | 4.9 4.7 5.1 5.8 4.8 4.8 5.0 4.2 | 453 66 50 11 3 42 21 26 4 | 31 28 41 40 39 27 30 | 3.5 3.6 3.7 3.7 3.4 3.3 3.2 | 51 19 5 | 121 18 10 4 1 12 5 6 |
| 20 21 22 23 24 26 27 32 | | | 7 | 12 23 60 15 13 | 4 7 50 5 7 | 8 16 10 10 6 5 | 27 3 52 25 24 33 15 | 3 32 17 11 16 | 7 16 20 8 11 9 | 2 8 | | 6 7 15 29 17 14 | | 5 • 1 | 11 18 8 50 56 28 35 | 27 28 30 25 28 | 3.5 | 7 | 5 3 9 19 |
| 6~C 7 8 9 10 11 14 15 | 96 163 84 163 184 184 | 7034 | 33 8 26 46 22 8 47 6 11 | 411 14 2 2 1 8 28 | 298 10 2 2 2 1 6 | 113 | 433 8 23 29 20 6 43 4 | 12 3 26 4 2 | 115 1 4 3 2 3 15 | 6 | 2 | 7 11 31 13 5 26 | 3500 4500 5500 5500 4500 | 4.6 4.9 5.3 5.6 5.2 4.7 | 521 14 15 8 3 21 4 7 | 37 43 41 42 | 4.4 3.6 4.4 4.0 | 7 | 1! |
| 16 17 18 19 22 23 24 27 28 | 5 7 9 2 | 7 3 0 3 9 | 37 17 24 49 7 3 5 24 106 | 7 11 17 23 9 62 28 | 7 7 12 11 9 61 | 1 | 3 14 7 5 15 | 3 3 7 7 7 4 11 | 7 · · · · · · · · · · · · · · · · · · · | | 12 | 6 6 2 | 10000 | 5.2 5.5 5.6 6.3 | 47 | 3 40 3 36 3 32 5 37 5 48 | 2 4 · 0 3 · 7 4 · 0 5 3 · 1 4 · 0 5 3 · 1 4 · 0 | 5 5 5 | |
| 30 31 32 35 36 38 39 40 41 | 1 1 1 1 1 1 1 1 1 1 1 1 1 1 1 1 1 1 1 | 4 31 24 84 44 87 56 77 | 2 8 42 34 11 27 56 10 3 27 | 12 12 15 9 24 4 | | | 1 | 1 2 2 2 3 3 3 3 3 3 3 3 3 3 3 3 3 3 3 3 | 1 10 5 5 2 7 7 15 5 1 | | 1 | 2 8 6 9 9 9 9 9 9 9 9 9 9 9 9 9 9 9 9 9 9 | 500 7 500 1 750 2 650 7 900 | 5 · 1 6 · 0 4 · 6 0 4 · 8 0 5 · 1 5 · 0 | 1 2 | 5 44 1 37 4 3 1 | 4 4. 7 3. 6 3. 3 3. | 7 7 7 7 7 | 9 |
| 43. 44. 46. 47. | :: | 33 74 35 91 | 93 26 36 41 | 38 9 30 32 | | 3 30 | 5 1 | 7 1 | 4 3 | : :: | : ·· | 4 | 2 700 | 0 4.9 | 1 | 7 3 | 9 3. 6 2. | 3 1 | 9 1 6 2 |
| 3 • 4 • 5 • | | 150 155 77 50 69 183 129 98 60 105 | 727 62 26 14 17 61 42 29 20 | 542 37 1 40 40 29 | 3 4 3 3 2 | 0 1 4 6 3 1 1 8 | 7 • 2 • 1 6 7 8 | 6 1 9 1 7 2 1 2 1 1 2 1 1 1 1 1 1 1 1 1 1 1 1 | 8 9 1 5 1 | | | 1 7 3 2 | 2 700 6 5 3 800 3 750 | 4 · 6 · 4 · 7 · 5 · 4 · 7 · 5 · 5 · 5 · 5 · 5 · 5 · 5 · 5 · 5 | 2 2 2 1 1 | 8 4 9 3 9 5 4 3 1 4 4 4 | 7 2 4 1 2 3 1 2 3 1 3 1 3 1 3 1 3 1 3 1 3 1 3 | 3 2 9 6 8 6 6 6 9 | 5 |
| 20 22 23 24 25 26 27 28 | ::: | 130 21 145 164 42 56 40 38 138 94 | 57 8 50 50 14 21 14 11 46 | 5: 4 1 | 70 4 | 3 10 12 3 8 | 2 7 4 1 3 | 6 1 5 5 | 4 1 8 3 | 7 2 4 | | 2 | 5 6 600 7 850 6 900 7 500 9 750 8 550 8 700 8 800 9 950 | 00 4 5 00 5 5 00 4 6 00 4 6 00 4 6 00 4 6 00 5 6 00 4 6 | 3 2 8 2 9 1 4 6 3 | 22 34 44 66 6 36 6 33 6 6 33 | 39 34 13 3 12 4 18 3 16 3 | 3 | |
| 32 44 | | 43 39 *142 27 | 12 12 58 8 | 1 | 2 | 12 . | :: : | •• •• | | | : : | | | | • | | 46 3 | .2 . | |

Table 2.—CHARACTERISTICS OF HOUSING UNITS, BY BLOCKS: 1960—Con.

| - | | | | All housir | ng units | by condit | ion and p | lumbing | | | | | Оссі | upied hou | sing units | | | |
|--|---|--|---|--|---|---|---|--|--|--|--|---|--|--|---|---|--------------------------------------|--|
| | | | | Sound | | | Deteri | orating | | | Ow | ner occupi | ed | Ren | ter occup | ied | | |
| Blocks within census tracts | Total popu- lation | Total | Total | With all plumb- ing facil- ities | Lack- ing some or all facil- ities | Total | With all plumb- ing facil- ities | Lack some facil With flush toilet | or all | Dilap- idated | Total | Average value (dollars) | Average number of rooms | Total | Average con- tract rent (dollars) | Average number of rooms | Occu- pied by non- white | or more per- sons per room |
| 46 47 48 | 67 20 20 | 19 9 6 | 17 5 | 12 5 | 5 | 2 4 6 | 24 | ••• | *** | ••• | 12 5 | 7500 | 4.8 4.0 | 7 3 6 | 44 51 | 4.0 | ••• | 3 1 1 |
| 6-E: 4 5 6 7 8 9 12 | *1917 276 222 *83 148 41 24 127 77 | 570 81 9 21 47 12 8 42 22 40 | 370 30 4 3 41 12 7 42 40 | 306 20 2 2 34 10 5 36 19 24 | 64 102 17 22 63 16 | 158 49 4 16 6 | 94 24 6 1 | 10 5 | 1 7 0 7 7 0 1 0 | 42 2 1 2 1 2 1 1 1 1 1 1 1 1 1 1 1 1 1 1 | 268 26 4 3 29 10 | 6500 5000 6000 6000 5000 8000 | 5.2 4.9 4.7 4.6 5.0 5.1 | 289 52 4 18 18 2 6 11 13 21 | 37 36 45 33 21 39 33 25 | 3.7 3.5 3.7 3.5 3.7 3.7 4.2 3.8 | 137 53 8 19 3 | 105 22 15 6 13 24 7 |
| 14 15 16 17 18 19 20 21 22 | 84 57 76 86 38 96 38 91 95 | 30 18 27 27 28 8 18 27 11 26 | 18 3 7 27 27 8 18 5 | 14 3 7 27 24 8 18 5 | 3 | 3 15 20 1 1 12 11 7 | 17 | 2 6 3 | * * * * * * * * * * * * * * * * * * * | 10 | 12 5 12 13 20 5 9 10 7 | 7000 9500 6500 8000 7000 4000 7000 | 7.0 3.9 4.6 5.4 5.1 5.1 5.1 | 14 13 13 13 8 9 17 4 | 36 32 32 45 32 40 35 47 | 3.4 4.4 3.7 3.6 3.9 5.4 5.1 | 6 9 2 15 | 1 4 4 5 4 1 3 6 3 9 |
| 24 25 26 | 18 194 62 | 47 17 | 36 13 | 31 | 7 | 9 | 5 | 4 4 1 | ••• | ::: | 24 8 | 6000 | 5.6 4.6 | 23 9 | 41 43 | 4.1 4.3 | 8 5 | 10 |
| 7-A 2 3 4 5 6 7 8 | *2745 571 182 *379 **226 *96 30 **245 *469 **136 | 1294 332 86 205 53 39 1 12 62 306 | 1158 322 86 184 20 32 12 25 305 | 1135 315 84 182 20 20 12 25 305 | 23 7 2 2 2 12 | 124 5 21 32 2 | 93 5 10 24 2 37 | 10 8 | 1 | 12 5 | 227 21 6 26 26 20 12 31 6 | 34000 28000 32000 24000 32000 30000 40000 27000 42000 | 8.6 8.1 8.5 7.5 10.1 9.0 6.5 8.5 2.8 | 1029 303 79 177 26 17 29 289 | 135 126 114 113 117 88 190 127 | 3.1 3.5 2.3 3.0 2.1 3.3 3.1 | 10 | 21 4 10 2 2 |
| 12 | 97 119 192 | 30 38 74 | 30 38 74 | 30 38 74 | ••• | ••• | | *** | | | 23 31 17 | 40000 39000 42000 | 8.8 9.3 10.1 | 5 4 56 | 346 | 5.6 5.8 | 1 | ::: |
| 7-8 2 3 4 5 6 7 | **2025 223 *306 *146 **544 *60 105 552 | 889 98 193 98 125 30 50 265 | 844 76 184 98 125 30 50 21 260 | 785 76 179 98 105 16 47 21 243 | 59 5 20 14 3 | 40 22 9 | 40 22 9 7 2 | | | 5 | 190 32 11 25 65 7 11 21 41 | 16000 8500 10500 22000 18500 9000 16000 | 7.5 6.2 7.5 8.0 8.2 7.5 | 648 57 168 96 54 22 36 6 209 | 107 81 137 137 80 60 110 66 86 | 3.4 4.1 3.5 2.8 3.8 2.4 2.9 4.5 3.5 | 13 | 24 7 3 2 1 |
| 7-C 1 2 4 5 6 7 8 9 | *3233 164 170 *144 109 78 194 95 *146 | 1346 94 60 53 40 44 55 28 67 | 1089 86 34 11 26 27 55 28 52 | 1018 78 31 11 22 27 55 26 36 43 | 71 8 3 4 2 16 | 248 8 24 40 14 17 | 225 8 24 40 12 13 | 23 | | 2 2 | 385 16 17 7 13 16 51 20 11 | 23000 11000 10000 29000 39000 41000 32000 12000 | 7.5 6.9 7.2 6.1 5.3 8.8 9.8 7.5 7 | 878 74 38 39 23 21 4 6 53 | 94 81 66 69 84 85 73 65 | 3.9 3.5 3.7 4.9 4.5 3.3 3.0 3.1 | 65 3 2 3 3 3 | 49 |
| 11 12 13 14 15 16 17 18 20 | 83 50 141 131 215 126 169 83 *164 | 31 20 64 49 99 62 56 40 69 | 15 10 43 17 90 55 40 32 67 | 12 7 41 17 87 55 40 31 62 | 3 3 2 | 14 9 20 32 9 6 16 8 2 | 14 8 | 2 2 4 3 2 2 2 | | 1 | 11 7 8 24 17 14 11 20 23 | 7500 10000 16500 19500 15500 15500 | 6.548 5.504 5.048 5.048 5.048 5.048 5.048 | 16 11 51 18 75 45 42 25 46 37 | 71 73 68 65 104 87 65 63 104 106 | 3.9 4.1 3.7 4.3 4.0 3.3 3.6 | 9716 | 4 17 6 3 3 |
| 21 22 23 24 25 | 32 2 **141 *152 111 231 | 14 1 56 57 49 116 | 14 56 57 45 | 12 ••• 46 57 45 116 | 10 | 4 | 4 | | | | 9 12 6 18 21 | 17500 18000 26000 24000 30000 | 9.0 8.3 8.7 8.3 8.9 | 5 44 51 28 91 | 92 88 132 93 172 | 3.0 4.6 4.4 | 1 | 2 |
| 7-0 2 3 4 5 | *1709 346 159 194 87 | 783 153 67 70 37 | 746 150 60 65 23 | 688 142 56 64 18 | 58 8 4 1 5 | 36 3 6 5 14 | j 5 | 1 1 1 | | 1 | 185 49 17 26 5 | 11000 11500 10500 7000 | 5.8 6.0 6.2 5.7 5.0 | 566 100 48 43 26 | | 3.9 | 25 15 8 | 5 3 |

Table 2.—CHARACTERISTICS OF HOUSING UNITS, BY BLOCKS: 1960—Con.

| | | | · | All housi | ng units | by condit | on and pl | umbing | | | | | Осси | pied hou | sing units | | | |
|--|--|---|--|---|---|--|---|--|---|-------------------------------|---|---|--|--|---|---|---|---|
| | | | | Sound | | | Deterio | orating | | | Ow | ner occupi | | | ter occup | | Ι | |
| Blocks within census tracts | Total popu- lation | Total | Total | With all plumbing facilities | Lack- ing some or all facil- ities | Total | With all plumbing facilities | Lack some of facili With flush toilet | or all | Dilap- idated | Total | Average value (dollars) | Average number of rooms | Total | Average con- tract rent (dollars) | Average number of rooms | Occu- pied by non- white | or more per- sons per room |
| 6 7 8 10 11 12 | 11 *187 98 50 177 177 214 | 49 100 45 19 72 73 7 | 100 45 19 70 69 5 | 87 31 19 66 67 | 13 14 4 2 5 | 2 4 2 | 2 4 | 2 | * * * * * * * * * * * * * * * * * * * | ••• | 15 13 8 33 12 | 12000 12000 11500 14000 | 5.85 5.44 5.44 | 80 29 10 38 58 7 127 | 61 55 64 72 82 42 135 | 3.0 3.4 3.8 3.8 4.0 1.6 2.9 | 2 | 2 1 3 3 |
| 7-E 1 2 3 4 5 6 7 8 | *2920 67 317 50 72 98 49 190 146 | 1244 38 147 19 22 42 16 79 48 | 107 11 7 10 15 72 | 14 59 36 | 8 1 13 3 | 211 11 40 8 8 26 1 7 | 178 10 33 8 4 26 1 7 | 33 1 7 4 4 | | 48 14 7 6 | 283 1 16 2 5 3 12 21 27 28 | 14500 18500 14000 13500 18500 12000 | 6.6 6.1 6.4 5.3 6.5 7.4 | 931 32 130 16 16 39 4 55 21 | 93 102 92 69 72 74 ••• 66 65 | 3.8 3.9 4.4 3.8 4.1 3.5 4.0 3.4 | 2 | 39 3 2 1 3 1 4 3 |
| 10 11 12 13 14 15 16 17 18 | **295 167 *330 *241 188 152 58 88 95 | 88 63 29 39 44 49 | 72 144 116 88 62 18 26 18 26 18 | 59 125 116 88 61 16 22 | 19 | 11 6 9 5 1 8 10 3 31 | 11 67 5 1 5 7 31 | 3 3 | | 3 3 8 6 | 42 24 33 11 6 15 10 11 5 | 10000 11500 11000 12500 27000 | 7.0 6.5 7.7 6.0 6.9 5.1 5.8 | 29 53 113 107 82 45 18 28 39 47 | 59 57 91 132 156 127 62 68 73 67 | 4.7 3.0 3.5 4.0 4.4 4.3 2.8 3.8 4.3 | 1 | 5 4 4 2 2 2 2 2 |
| 7-F 2 3 4 6 7 | | 14! 2: 5: 5: 7: 8: 18: 4: | 5 132 3 23 4 53 8 36 6 44 3 176 | 117 16 16 17 17 17 17 17 17 | 7 4 6 10 4 | 96 13 | 46 1 1 2 1 | 50 12 | ••• | 15 | 252 37 ••• 4 16 16 14 5 | 19500 18000 18500 14000 15000 | 7.0 5.6 6.9 8.8 6.6 6.7 | 871 95 17 36 22 24 173 30 | 60 75 108 | 3.2 3.1 2.9 | 10 | 31 |
| 10 11 12 13 14 16 17 18 | 22' 11' 13' **8' 11' 12' 10' | 9 9 5 5 5 3 4 6 6 6 2 5 | 5 8: 4 1 4: 3 2: 4 2: 5 4 | 94 7 7 4 44 5 21 6 4 7 4 7 4 7 4 7 4 7 5 | 7 5 · · · · · · · · · · · · · · · · · · | 12 77 10 8 4 21 | 10 6 4 3 | 7 | | 13 | 20 27 15 10 15 17 9 6 | 12500 10500 21000 22000 29000 23000 21000 | 6.6 5.9 8.7 7.4 8.7 6.8 5.9 10.0 8.7 | 79 63 35 23 17 48 53 46 | 99 107 76 75 105 | 4.5 4.3 3.3 2.4 3.4 | 1 | |
| 20 21 | | | 3 2 8 2 | | | | | 5 | ::: | ::: | 5 9 | | 9•0 7•9 | 28 18 | | | | |
| 7-G 2 3 4 7 8 13 | 27 **27 **38 | 6 2 6 6 11 2 19 11 19 11 19 11 | 21 2 08 1 23 2 14 8 | 0 8 2 1 5 0 1 5 | 9 11 2 16 8 14 2 29 0 · · · | 50 12 1 14 | 1 9 1 8 | 49 3 6 | 0 | 89 1 1 21 11 3 | 1 1 2 30 3 7 | 9500 5500 | 5.5 | | 77 41 45 63 63 44 | 1.6 1.6 3.5 2.9 3.0 | 32 | |
| 15 16 17 18 19 | 1. | 12 33 86 07 | 3 · · · · · · · · · · · · · · · · · · · | 6 4 | 4 6 1 2:0 | 13 2 13 14 | 13 13 14 | | * * * | 2 | 13 9 | 6000 8500 9000 | 4.7 5.6 5.6 | 60 21 | 56 59 54 | 4.1 3.9 4.2 | 10 | · · · |
| 7-H···· 2· 3· 4. 5· 6· 7· | *2 5 1 | 41 47 80 65 70 38 69 | 96 01 2 58 19 25 53 33 | 30 2: 36 : 18 : 22 : 17 : | 1 2 2 5 6 1 1 1 1 1 1 1 1 1 1 1 1 1 1 1 1 1 1 | 21 21 22 23 | 20 15 12 13 | 1 6 5 | • • • | 5 | 21 19 14 14 14 11 | 14000 13000 9500 8000 9500 | 8.0 6.4 5.7 5.9 6.4 6.9 | 67 263 39 5 10 39 | 7 70 3 193 5 56 5 62 7 72 5 117 | 3.4 4.2 4.2 3.5 3.5 3.6 | 1 10 | 0 1 |
| 2. | •• 2 | 555 9 259 181 41 | | | 34 8 18 •• 7 •• | • •• | 5 63 | 12 | | | 26 | 12000 | 7.0 | 69 | 65 | 3.8 | B | |

Pittsburgh, Pa.

| | | | · · · · · · · · · · · · · · · · · · · | All housis | ng units | by condit | ion and p | lumbing | | = | | | Оссі | upied hou | sing units | | | |
|--|---|---|--|---|---|--|---|---|--|-------------------------------------|---|---|---|---|---|--|--------------------------------------|--|
| DI 1 | | | | Sound | | | Deteri | orating | | | Ov | vner occupi | ed | Ren | ter occup | ied | | 1,01 |
| Blocks within census tracts | Total popu- lation | Total | Total | With all plumb- ing facil- ities | Lack- ing some or all facil- ities | Total | With all plumb- ing facil- ities | Lac some facil With flush toilet | king or all ities No flush toilet | Dilap- idated | Total | Average value (dollars) | Average number of rooms | Total | Average con- tract rent (dollars) | Average number of rooms | Occu- pied by non- white | or more per- sons per room |
| 4 5 7 9 10 11 12 13 | 54 87 *242 335 358 302 66 40 132 37 | 17 24 87 155 147 107 23 12 40 | 10 19 85 153 147 107 23 12 40 | 10 17 83 132 132 85 16 10 34 | 2 2 21 15 22 7 2 6 | 7 5 2 2 | 7 3 2 1 | 1 | | | 6 2 13 37 43 53 7 8 25 7 | 25000 22000 14500 9500 9000 8500 8500 16500 | 6.2 8.2 6.7 6.0 5.6 5.3 5.1 7.9 | 11 22 70 112 103 54 16 4 15 | 69 61 108 71 60 57 52 52 82 | 4.7 4.5 4.1 3.8 3.4 3.8 3.8 4.1 3.4 | 3 | 1 4 5 4 3 8 3 1 3 |
| 27 | 421 | 178 | 173 | 170 | 3 | 3 | 3 | ••• | ••• | 2 | 39 | 16000 | 6.3 | 135 | 69 | 4.0 | 1 | 6 |
| 8-B 6 7 8 9 10 11 12 | *3763 104 331 64 71 107 93 154 140 | 1170 30 77 34 25 31 29 43 38 | 571 3 20 28 11 4 11 | 499 3 18 7 11 4 11 | 72 | 465 252 65 25 25 25 25 25 25 25 25 25 25 25 25 25 | 395 21 51 55 25 19 21 37 25 | 70 2 1 1 1 4 2 1 1 1 | | 134 | 573 21 55 5 7 21 22 18 21 10 | 7500 5500 7500 6500 6500 7000 7500 6500 | 5.23 5.60 5.64 5.1 5.9 5.1 | 550 8 22 21 17 9 7 23 16 8 | 43 323 45 45 44 50 48 55 41 | 3.8 4.0 4.6 2.7 3.8 4.0 4.0 4.5 4.4 | 37 3 | 163 44 14 4 5 4 1 7 5 3 |
| 14 15 16 17 18 20 21 22 23 | 38 73 123 109 51 65 126 72 106 313 | 11 22 42 32 16 24 38 21 30 93 | 1 31 7 8 9 22 1 6 | 1 30 7 6 9 19 1 6 68 | 2 | 9 18 11 25 8 9 9 9 18 0 | 5 16 8 21 7 9 7 19 17 | 4 2 3 4 1 2 | ••• | 6 | 6 12 22 16 1 10 19 14 14 49 | 7000 7000 6500 7500 7000 7000 6000 8000 | 5.0 5.3 4.9 5.7 5.7 4.8 5.5 5.4 5.0 | 5 18 16 14 19 7 15 | 33 43 36 45 41 41 44 44 42 | 3.2 4.3 3.5 4.1 3.5 4.1 3.5 4.0 4.3 5.5 | 2 | 4 2 5 6 3 3 7 2 4 14 |
| 24 25 26 27 29 30 32 34 | **127 157 154 122 147 184 67 60 118 78 | 350 46 49 53 54 20 40 28 | 19 21 35 15 27 31 13 20 21 22 | 13 18 31 13 23 29 12 19 | 63 4 2 4 2 1 1 2 3 | 107 15 15 15 4 | 4 9 7 10 2 12 4 | 1 5 1 3 | | 12 19 4 19 23 8 3 | 10 16 25 20 18 28 14 15 19 | 10000 9000 9000 8000 8500 7500 5500 7500 7500 | 5.4 5.0 5.2 5.1 5.0 4.9 5.1 4.9 | 24 32 20 23 32 24 6 4 16 | 40 42 40 38 37 39 38 44 | 4.1 4.0 4.4 2.2 3.4 3.6 4.2 2.8 3.9 | 9 | 7 9 7 4 6 11 2 1 7 |
| 36 37 38 39 40 | 92 87 64 67 40 | 28 29 25 20 19 | 28 28 20 19 12 | 25 26 17 18 11 | 3 2 3 1 | 1 1 5 | 1 1 1 3 | 2 | *** | 4 | 15 15 13 9 1 | 7500 8000 9000 8500 | 5.2 4.7 5.5 6.1 | 12 13 11 11 16 | 48 49 43 41 46 | 3.9 3.8 3.7 4.3 3.6 | ••• | 3 2 3 3 |
| 8-c 2 3 4 5 6 7 8 | 1231 185 53 80 57 123 104 83 146 | 564 69 20 25 28 59 32 30 61 77 | 326 39 16 17 6 37 16 24 3 | 304 39 16 15 5 27 16 21 3 62 | 22 | 231 26 28 22 22 16 57 | 192 13 2 8 18 14 16 54 | 39 13 4 8 2 3 3 | | 7 4 2 | 105 21 9 7 1 16 8 12 4 8 | 16500 14500 16000 12000 | 5.6 5.9 5.7 5.1 5.7 7.3 5.4 | 426 41 10 17 24 39 24 16 57 66 | 83 97 69 59 76 53 119 71 73 | 3.6 3.8 3.9 3.9 4.9 2.7 4.5 4.7 4.6 3.0 | 4 2 | 34 5 3 4 22 4 3 |
| 11 | 209 50 | 132 31 | 91 15 | 90 10 | 5 | 41 16 | 41 10 | ***6 | ::: | *** | 15 4 | 22000 | 4.6 | 113 | 94 65 | 3.7 | ••• | 2 |
| 8-D 2 3 4 5 7 8 | *1649 7(57 32 59 52 60 24 5 | 613 35 23 13 20 13 17 10 | 530 32 22 13 17 11 9 5 | 492 27 19 16 11 8 3 | 38 5 3 4 1 | 64 2 1 | 4221.2262.1 | 21 | 1 | 19 | 241 70 10 9 9 4 5 | 11000 8000 8000 | 5.8 4.9 5.2 5.7 5.7 4.6 4.3 | 358 27 12 4 11 4 13 5 | 68 71 47 52 42 | 3.5 3.6 3.3 4.2 3.8 4.0 | 6 | 48 2 1 1 3 3 |
| 10 11 12 13 14 15 16 20 21 | 52 32 81 65 63 36 *191 155 77 **55 | 17 9 25 25 22 21 62 50 26 18 | 14 8 13 20 14 7 59 50 26 18 | 13 8 11 15 14 4 59 48 26 | 1 2 5 3 2 | 1 1 4 3 8 3 3 | 1 1 2 3 4 1 3 | 2 4 2 | | 8 | 12 5 14 14 13 4 22 26 23 8 | 7000 7500 8500 8000 10500 10500 11000 | 4.7 5.1 5.1 5.4 5.4 6.5 7.1 8.2 | 5 4 11 9 9 4 37 24 2 9 | 40 65 47 86 60 65 | 3.6 4.0 4.3 3.1 4.1 4.2 3.7 | 1 | 2 2 2 8 1 1 3 |
| 23 | 173 *200 | 121 65 | 100 62 | 100 56 | 6 | 21 | 9 | 12 | 1 | *** | 11 2 26 | 9500 | 6.5 | 116 | 86 | 2.6 | ::: | 1 7 |

Table 2.—CHARACTERISTICS OF HOUSING UNITS, BY BLOCKS: 1960—Con.

| | | | | All housi | ng units | by condit | ion and p | lumbing | | | | | Occ | upied hou | sing units | | | |
|---|--|--|--|--|---|---|---|---------------------------------|--|---------------------------|--|---|---|---|--|---|--------------------------------------|---|
| | | | | Sound | | | Deteri | orating | | | Ov | vner occupi | ed | Ren | iter occup | ied | | 1.01 |
| Blocks within census tracts | Total popu- lation | Total | Total | With all plumb- ing facil- ities | Lack- ing some or all facil- ities | Total | With all plumb- ing facil- ities | some | king or all ities No flush toilet | Dilap- idated | Total | Average value (dollars) | Aver- age num- ber of rooms | Total | Average con- tract rent (dollars) | Average number of rooms | Occu- pied by non- white | or more per- sons per room |
| 8-E 2 3 4 5 6 7 8 | **1268 232 **373 **9 **129 178 42 60 62 | 409 40 57 28 52 13 24 38 | 398 99 40 ••• 57 28 48 13 24 38 | 364 84 39 57 28 47 13 24 22 | 34 15 1 | 4 | 3 | 1 | 0 | ••• | 113 43 16 2 11 31 2 | 14000 15500 20000 11500 11000 | 6.2 6.1 7.9 7.6 5.4 | 271 50 24 50 15 21 10 17 | 65 78 78 78 74 75 46 47 72 52 | 3.8 4.13 4.3 5.9 4.1 4.1 4.2 3.0 | 1 | 18 2 2 7 3 2 2 |
| 12 | 87 8 | 49 | 49 | 48 | | • • • • | ::: | ::: | ••• | ::: | *** | ::: | ••• | 48 | 60 | 3.4 | | *** |
| 8-F····· 1 · · · · 2 · · · · 3 · · · · 4 · · · · 5 · · · · 10 · · · · 11 · · · | *3136 149 93 88 82 108 102 81 261 | 1331 55 51 33 38 39 36 25 98 71 | 1224 55 51 32 38 30 31 18 94 57 | 948 48 28 29 28 30 27 17 84 | 276 7 23 3 10 4 1 10 10 | 101 1 9 5 7 4 14 | 68 1 9 5 6 4 | 33 | 0 4 0 0 0 0 0 4 0 0 4 0 0 4 0 0 4 0 0 0 0 | 6 | 475 22 14 13 12 24 21 14 46 | 16500 16000 18500 20000 13500 12500 20000 13000 16500 | 6.7 7.0 6.4 7.6 5.8 6.6 6.2 8.2 9.0 | 795 31 29 18 26 14 15 11 52 | 71 63 59 74 67 72 79 82 | 3.0 2.8 2.5 4.0 3.3 3.3 4.4 5.6 | 5 | 56 3 1 1 2 1 2 1 5 1 |
| 12 13 14 15 16 17 18 19 20 | 53 106 *237 108 103 *83 **123 237 259 148 | 17 49 93 52 67 41 75 112 108 | 17 42 91 52 67 41 75 104 73 | 14 23 70 31 36 29 25 79 70 38 | 3 19 21 21 31 12 50 25 15 | 7 2 8 35 2 | 1 2 24 2 | 7 1 | 001 | | 9 11 33 10 16 10 8 30 35 27 | 15000 15000 18500 23000 21000 17500 13500 | 6.3 7.3 7.3 5.3 7.3 7.5 6.4 6.1 7 | 8 37 55 38 47 25 60 79 66 24 | 67 61 73 62 60 67 61 66 74 | 3.4 3.0 3.1 2.6 2.6 2.6 3.1 3.9 | 2 | 3 6 6 1 |
| 22 23 24 26 27 | 107 53 45 **40 334 | 40 23 19 18 116 | 36 21 14 18 114 | 36 21 14 11 113 | 7 | 1 2 | 1 2 | *** | ••• | 2 4 | 21 5 6 3 75 | 17000 | 7.0 5.2 6.0 | 18 16 13 15 38 | 73 116 69 60 111 | 3.7 4.9 3.7 1.7 4.2 | 1 | 1 2 3 |
| 8-G 2 3 4 5 6 9 | *2362 133 178 152 63 54 157 51 69 *141 | 1272 103 101 66 52 31 56 30 47 66 | 1190 103 101 35 52 31 52 20 38 66 | 675 17 51 33 19 18 50 14 9 | 515 86 50 2 33 13 2 6 29 | 72 31 4 10 9 | 24 | 25 7 9 | | 10 | 224 49 53 6 36 55 9 | 16500 17500 15500 16000 | 6.2 7.2 4.0 7.2 6.3 7.8 4.4 5.0 | 983 97 78 52 38 21 18 19 36 | 67 48 59 80 65 75 61 56 | 2.4 1.7 2.4 3.9 1.9 2.8 3.5 1.8 2.9 | 1 | 69 4 5 7 3 ••• 4 1 |
| 11 12 13 14 15 16 17 18 19 | **167 201 194 50 58 132 89 **124 2 347 | 103 121 99 28 28 54 40 51 195 | 102 121 99 28 28 50 32 37 | 27 45 57 13 22 36 24 26 | 75 76 42 15 6 14 8 11 | 85 | 2 3 3 | *** *** 2 5 2 | | 9 | 9 22 26 4 14 17 9 8 | 16000 16000 21000 | 4.0 7.5 5.9 6.4 7.4 5.6 5.8 | 93 91 73 24 14 37 27 38 | 46 52 629 62 56 56 55 104 | 1.6 1.7 2.3 2.5 3.0 2.4 3.0 2.8 | 1 1 | 8 8 8 1 5 2 2 |
| 8-H 2 4 5 6 7 8 9 | | 95 4 46 4 7 | 622 78 86 31 | | 287 41 86 21 | 290 9 7 3 13 | 153 9 3 10 | 137 | | 46 8 3 4 | 120 | 14000 | 6.1 | 773 63 85 45 45 6 | 63 61 61 62 67 48 50 | 2.5 1.8 1.6 1.9 6.7 4.0 | 90 ••• 9 ••• 4 9 | 67 5 8 |
| 11 13 14 15 16 17 18 20 | 24 12 **28 *254 238 **128 *126 **125 | 25 9 15 114 98 22 80 70 | 9 4 35 35 11 59 | 9 3 7 21 11 42 38 | 11 28 14 17 13 12 | 10 2 11 70 62 10 21 19 | 5 2 36 34 8 4 6 | 10 34 28 2 17 13 | 4 8 8 4 8 8 9 8 9 9 8 9 9 8 9 9 8 9 9 9 9 9 9 9 | 9 1 | 6 1 1 2 19 29 8 8 11 | 13000 10500 14000 14000 23000 | 5.8 8.0 5.5 9.0 5.6 6.7 | 7 22 6 10 89 64 13 70 57 24 | 43 56 55 55 59 61 70 58 89 | 3.4 1.6 3.3 2.2 2.4 2.9 3.3 2.0 3.0 | 10 3 22 7 1 | 2 1 14 13 1 3 |
| 22 23 25 26 28 | 46 126 21 | 20 51 7 | 17 50 7 | 16 50 6 | 1 | 17 3 2 | 3 | 13 | ••• | 1 | 7 | • • • | 5.1 | 27 20 49 6 | 59 63 94 54 66 | 2.7 3.8 4.6 4.0 2.0 | 1 | 4 2 1 2 3 |

| | | | | All housi | ng units | by condi | tion and p | dumbing | | | | | Occ | upied hou | sing units | | | |
|--|---|--|--|---|---|---|---|---|-------------------------------|-----------------------|--|--|---|--|--|---|--------------------------------------|--|
| | | | | Sound | | | Deteri | orating | | | Ov | vner occupi | ed | Rer | iter occup | ied | | |
| locks ithin naus acts | Total popu- lation | Total | Total | With all plumb- ing facil- ities | Lack- ing some or all facil- ities | Total | With all plumb- ing facil- ities | Lac some facil With flush toilet | | Dilap- idated | Total | Average value (dollars) | Average number of rooms | Total | Average con- tract rent (dollars) | Average number of rooms | Occu- pied by non- white | or more per- sons per room |
| 9.,. 13 14 15 16 17 20 21 | *4524 251 133 168 185 158 115 136 189 43 | 1365 65 41 48 48 44 58 42 53 | 1124 62 40 19 38 28 18 21 | 959 48 36 16 9 37 23 14 19 | 165 14 4 3 ••• | 236 3 1 29 48 6 4 24 32 | 185 3 1 25 34 5 3 20 31 | 50 4 14 1 1 4 | 1 | 1 | 627 22 26 27 18 26 16 31 39 | 7000 5000 7000 7500 5500 7000 5500 7000 6000 | 5.2 5.7 5.3 5.3 4.8 5.4 5.0 5.1 | 694 40 15 21 40 16 14 9 | 40 33 39 40 45 39 59 38 52 44 | 3.9 3.6 3.7 4.2 4.7 4.8 3.4 4.9 | 3 | 194 17 2 5 9 6 6 2 9 |
| 23 24 25 26 27 28 29 30 31 | 95 87 104 121 142 229 161 *102 69 | 29 31 31 31 39 72 49 30 26 | 27 31 23 31 35 65 39 28 24 | 25 31 21 29 31 40 37 23 23 | 2 2 2 2 2 5 2 5 1 3 | 1 8 4 7 10 1 2 3 | 8 . 2 4 3 . 2 2 | 2 3 6 1 | 1 | 1 | 11 12 15 16 25 22 17 17 21 | 6500 6000 7000 7500 6500 6500 6500 5000 | 5.6 5.2 4.7 5.8 5.4 5.2 4.7 5.2 | 16 19 13 15 14 47 29 12 5 | 35 35 35 45 29 38 35 41 42 | 4.4 3.8 3.1 4.3 3.8 3.8 4.4 3.9 6.0 | 2 | 44 95 5 6 5 2 5 1 |
| 33 34 35 36 37 38 40 41 | 247 223 110 176 332 282 186 117 101 | 83 60 37 55 116 85 59 31 2 | 72 54 31 55 116 84 55 36 28 | 58 50 29 49 91 75 40 33 22 | 14 4 2 6 25 9 15 3 6 | 11 6 4 | 2 | 2 | **** **** **** **** **** **** | 2 | 19 32 19 21 44 43 27 22 8 | 6500 6500 7500 5500 7500 8000 8500 8500 | 4.7 4.6 5.2 5.0 5.2 5.0 5.9 6.1 5.3 | 58 28 18 34 67 39 31 13 23 | 41 44 38 37 39 41 36 42 59 | 3.8 4.4 3.8 3.6 3.6 3.8 4.0 3.5 | 1 | 11 13 5 10 12 11 7 2 5 |
| 46 | 153 | 46 | 22 | 21 | 1 | 24 | 21 | 3 | | ••• | 16 | 8500 | 5.5 | 29 | 37 | 4.0 | | 5 |
| 3 4 5 6 7 8 | **5727 5 **60 89 324 160 368 227 164 | 1609 2 30 106 46 123 82 54 | 1419 25 103 42 97 52 47 | 1291 21 95 42 97 50 46 | 128 ••• 4 8 ••• 2 1 | 149 5 2 4 26 7 4 | 124 ••• 5 2 4 18 5 7 | 25 | | 41 1 25 | 889 18 53 26 64 31 30 | 9500 13000 8000 9500 8000 10500 13500 8000 | 5.5 5.9 5.6 5.8 5.8 5.4 4.9 | 678 12 51 19 57 47 23 27 | 46 47 47 49 47 39 41 | 3.9 3.6 4.4 3.9 3.8 2.7 3.4 4.5 | 7 | 165 11 11 15 12 6 |
| 12 13 14 16 17 18 19 20 | 92 180 *171 243 193 109 427 401 **311 | 25 46 44 65 57 36 132 120 33 | 22 32 31 60 53 36 117 106 85 33 | 22 32 31 54 45 39 82 69 33 | 6 8 3 18 24 16 | 3 8 9 5 4 ••• 15 14 | 3 8 9 4 12 12 | 3 2 1 | | 6 4 | 15 29 25 36 39 27 81 58 51 27 | 8500 8500 8500 9000 11000 11000 14500 10500 | 5.7.2.5.8.2.6.5.5.5.5.6.5.1.4 | 9 17 19 29 17 8 47 58 34 | 45 47 48 40 46 49 41 47 43 | 5.4 4.65 4.65 4.67 4.67 4.67 4.67 4.67 4.67 4.67 4.67 | | 2 5 5 6 3 16 11 5 2 |
| 22 23 24 25 26 27 29 30 31 | 33 190 10 79 50 98 **502 88 117 27 | 143 634 149 25 304 8 | 14 63 22 17 22 29 34 8 | 14 60 19 22 28 34 8 | 3 8 | 2 2 3 3 | 2 2 3 | | | | 10 48 10 10 17 20 26 | 13000 8000 9000 8000 10000 9500 | 4.9 4.8 5.5 5.7 6.0 5.3 5.7 | 15 14 9 8 10 8 | 46 85 41 45 62 44 67 | 3.5 3.9 3.0 4.3 4.0 4.4 | | 16 4 2 5 5 |
| 33 34 35 36 37 38 40 | 48 253 110 88 70 12 71 38 | 16 78 46 32 21 4 29 | 16 61 44 28 20 21 | 13 59 41 26 20 17 | 3 2 3 2 4 | 16 2 4 1 | 7 2 4 1 | 9 | | 1 | 8 34 13 11 15 9 5 | 6000 8000 9500 10000 10500 ••• 9500 7000 | 5.5 5.5 5.5 5.9 4.8 4.4 | 8 43 27 18 6 | 42 44 51 48 49 42 53 | 3.3 3.8 4.1 4.0 4.2 3.6 4.6 | 2 | 1 7 1 3 1 |
| 1 2 3 5 6 7 8 | 3428 148 236 135 47 51 83 133 140 222 | 1111 53 84 50 21 21 26 43 42 71 | 758 39 77 36 13 21 25 43 34 | 693 34 66 34 12 21 23 43 32 | 65 5 11 2 1 | 319 8 7 13 6 1 | 268 7 6 7 6 | 51 1 6 4 | | 34 6 | 513 25 44 11 6 9 21 37 21 28 | 8500 7500 6500 14000 9000 9500 8000 9500 | 5.049275 5.55.101 5.56.1 | 561 25 37 38 14 11 5 6 19 | 50 46 51 57 55 67 60 55 | 3.9 3.8 3.5 4.4 3.8 4.7 4.2 4.5 3.9 | 30 8 1 | 136 5 7 3 2 1 3 4 8 7 |
| 10 11 12 13 | 221 141 186 69 118 | 58 48 62 23 39 | 42 43 57 21 | 36 39 50 19 | 6 4 7 2 | 15 5 5 2 7 | 12 3 4 1 | 3 2 1 1 | *** | 1 | 36 18 33 10 | 7000 6500 8500 6500 9500 | 5.4 4.9 5.0 4.9 5.0 | 20 29 27 12 27 | 54 46 48 45 57 | 4.7 4.0 3.5 3.8 3.9 | ••• | 9 5 7 4 4 |

Table 2.—CHARACTERISTICS OF HOUSING UNITS, BY BLOCKS: 1960—Con.

| | | | | | | ing units | by conc | | | | | | | | | | sing units | | | |
|---|--|--|--|---|---|---|------------|----------------------------|--|--|--------|----------------------|---|---|--|---|--|---|--------------------------------------|---|
| Blocks | m . 1 | | | | Sound | 1 | | 1 | Deterior | | | | Ow | ner occupi | ed | Ren | ter occupi | ied | | 1.01 |
| within census tracts | Total popu- lation | Т | otal | Total | With all plumb ing facil- ities | Lack- ing some or all facil- ities | Total | plu in fa | ies | Lack some of facili With flush toilet | or all | Dilap- idated | Total | Average value (dollars) | Aver- age num- ber of rooms | Total | Average con- tract rent (dollars) | Average number of rooms | Occu- pied by non- white | or more per- sons per room |
| 15 16 17 19 20 21 23 24 | 171 195 230 69 124 44 119 76 | 4 | 59 65 68 22 34 15 37 16 24 | 9 18 22 2 1 10 29 16 21 24 | 1 2 2 1 2 2 | | 3 | 33 | 33 33 44 17 30 2 4 | 10 9 2 3 3 1 | ••• | 7 5 2 4 | 20 31 38 6 2 5 20 14 16 | 7500 8000 7000 7000 9500 7000 8500 | 4.5.45 4.5.55 4.6.66 4.5.55 4.5.45 4.5.55 | 38 31 29 16 30 9 14 2 8 | 42 45 43 45 47 109 44 ••• 37 | 3.8 3.6 4.0 3.9 4.0 3.7 3.9 | | 10 3 4 1 2 |
| 26 27 28 29 30 31 32 | | 9 2 8 2 6 8 | 4 24 32 7 1 27 7 | 22 32 7 | | 1 | | 2 | 5 6 | 2 | ••• | ••• | 3 14 1 7 5 | 9500 5500 | 6.4 | 21 18 5 16 2 | 72 35 50 | 4.5 4.1 1.8 | | 5 6 |
| 10-A 4 6 7 8 9 10 | 5 4 1 19 15 7 | 55 8 17 14 18 52 | 2010 15 18 2 13 4 53 47 29 82 | 1541 15 12 12 18 44 22 | | 773 | 174 | 9 | 306 8 1 25 2 3 2 | 113 | 1 | 47 | 55 57 19 16 | 6500 6500 7000 | 4.6 5.4 6.3 5.4 4.6 7.3 | 782 10 11 6 32 27 20 56 | 32 37 37 39 39 38 | 4.5 | | 3 16 |
| 13 15 16 17 18 19 20 21 | *25 20 ***10 | 110 | 78 28 14 19 81 74 85 29 | 1 | 99966 | 33 29 8 35 7 4 | 1 | 2 5 30 38 1 | 23 24 21 1 | 8 2 6 17 | | | 113 | 7500 7500 9500 6500 5500 | 5.4 5.8 6.2 5.5 4.9 4.6 | 20 14 10 46 25 | 53 51 51 52 7 43 7 41 55 56 43 | 4 . 4 . 4 . 4 . 4 . 4 . 4 . 4 . 4 . 4 . | 2 | |
| 23 25 26 27 28 29 30 31 | . i *1 . *3 . *3 | 88 18 71 52 53 503 131 205 110 | 28 35 56 41 43 98 124 62 32 | 3 4 9 | 7 1 3 4 | 32 38 43 | 9 | 3 17 4 25 | 10 4 7 | 7 | | 2 | 2 30 | 650 650 650 850 850 650 650 750 | 4.90 5.20 5.20 5.60 5.10 5.70 5.70 | 1 1 1 1 1 1 1 1 1 1 1 1 1 1 1 1 1 1 1 | 8 32 1 46 5 4 6 4 8 4 3 4 | 3. 5. 1. 4. 4. 3. 4. | 7 0 7 0 7 0 9 | |
| 34 35 37 38 39 40 41 42 43 | | 130 52 134 94 25 17 16 33 115 102 | | 2 5 1 4 6 0 | 58 9 54 8 8 5 2 17 32 | 9 31 22 8 3 | 3 2 | 1 1 5 3 6 16 | 53.25 | | | | 2 • 1 • 1 • 1 • 1 2 1 2 | 750 1 600 5 1350 0 550 | 0 4 6 0 4 6 0 5 7 0 4 6 0 5 6 0 5 6 | 5 1 2 1 2 1 4 1 1 1 1 1 1 1 1 1 1 1 1 1 1 | 2 4 4 1 5 4 2 4 | 8 4.7 | 2 | |
| 45. 46. 47. 48. 49. 50. 51. 52. 53. | | 262 171 82 196 75 59 47 18 28 | 6 2 1 | 1 7 2 8 15 4 | 75 52 19 61 22 8 6 | 8 4 | 12 3 1 2 2 | 8 2 2 6 7 7 | 2 2 2 2 2 2 3 3 4 4 5 6 3 4 5 2 | | 1 | | 1 1 1 3 2 1 | 5 55 | 00 5. 00 5. 00 5. 00 5. 00 4. | 1 3 40 1 8 1 5 | 57 3 5 3 14 4 8 5 3 | 3 | 9 4 7 6 | |
| 57 58 59 60 61 62 63 | *** *** *** *** *** *** *** *** *** *** *** *** ** | 65 64 14 8 7 99 135 14 38 | 1 1 7 9 5 4 8 | 2 28 38 | 14 9 1 28 36 | 14 9 1 27 31 | 1 5 | 1 3 2 2 | 3 | | | | 3 2 | 9 70 7 75 | 00 4 00 4 00 5 00 5 | 8 6 | 19 | 52 3 | .9 | |
| 65 68 7 7 | 5 · · · · · · · · · · · · · · · · · · · | 8: 7 9 21 2 | 7 1 3 1 | 23 43 22 24 59 6 | 13 16 12 8 58 4 21 | 13 16 12 8 58 4 | | 10 26 9 14 | 1 | 2 | | | 1 2 1 | 22 110 39 100 19 110 20 80 58 180 4 22 145 | 00 5 00 4 00 5 00 5 | 8 4 | 3 4 . | | | |

Pittsburgh, Pa.

Table 2.—CHARACTERISTICS OF HOUSING UNITS, BY BLOCKS: 1960—Con.

| - | | | | | ng units | by condit | ion and p | | | | | | | pied hou | sing units | | | |
|---|---|--|--|---|---|--|---|---|-------|------------------|---|--|--|---|---|---|--------------------------------------|---|
| | | | | Sound | | | Deterio | | | | Ow | ner occupio | ed . | Ren | ter occup | ied | | 1.01 |
| Blocks within census tracts | Total popu- lation | Total | Total | With all plumb- ing facil- ities | Lack- ing some or all facil- ities | Total | With all plumb- ing facil- ities | Lack some facili With flush toilet | orall | Dilap- idated | Total | Average value (dollars) | Average number of rooms | Total | Average con- tract rent (dollars) | Average number of rooms | Occu- pied by non- white | or more per- sons per room |
| 10-B 3 4 5 6 7 8.,. | 2399 786 154 117 153 86 32 59 59 | 714 245 41 37 42 23 9 17 18 | 532 102 38 37 42 23 9 17 18 | 530 102 38 37 42 23 9 17 18 | 2 | 147 | 129 | 18 | | 35 27 1 | 576 159 40 37 42 20 9 16 17 | 16500 11500 24000 18500 17000 16500 20000 18000 19000 18000 | 55555555555555555555555555555555555555 | 1111 70 1 | 71 71 | 4.3 | 33 21 | 40 23 1 1 1 |
| 11 12 13 14 15 16 17 18 | 13 53 82 118 73 31 64 45 45 | 4 13 25 34 24 9 17 14 12 13 | 13 25 34 24 9 17 14 12 | 13 25 34 22 9 17 14 12 | 2 | | | | | | 13 25 33 21 3 16 13 11 | 18500 21000 18500 19000 19000 20000 14500 | 5.9 5.9 5.9 5.9 5.9 5.8 6.1 5.8 | 1 2 5 | 95 | 5.0 | 8 | 2 |
| 21 22 23 24 25 | 6 48 4 185 39 80 | 1 13 1 55 9 33 | 10 53 9 | 53 9 3 | ••• | 24 | 3 2 19 | | ••• | 6 | 48 8 11 | 5500 14500 18500 8500 | 5.1 5.4 6.3 5.0 | 7 1 15 | 65 | 4.4 | 4 | 2 4 2 3 |
| 10-C 2 3 4 5 6 7 8 | 1441 38 6 6 12 38 26 32 43 603 | 405 10 3 1 4 13 7 10 13 167 | 11 6 10 | 385 7 11 6 10 | 1 | 18 3 2 1 | 18 3 | ••• | ••• | 1 | 377 9 11 6 10 13 | 17500 10500 10500 13000 12000 12000 17000 | 6.0 5.6 5.3 5.5 5.4 5.7 6.2 | 26 | | 100 | | 12 |
| 10 11 12 13 15 16 17 18 | 26 30 43 40 36 26 25 8 52 | 8 7 11 10 9 8 7 3 | 5 9 10 9 7 7 | 7 7 | | 2 2 | 2 2 2 | | | 1 | 8 7 10 10 9 6 6 | | 5.8 6.7 5.6 6.3 5.9 5.7 6.3 | 1 | | | | |
| 20 21 22 23 24 | 37 102 69 24 104 | 20 | 25 20 7 | 25 20 7 | ::: | *** | | ••• | | | 11 25 20 7 25 | 26000 23000 19000 | 6.4 | | | 6.0 | | |
| 10-D 2 3 4 5 6 7 8 9 | 78 96 72 | 25 17 12 29 15 20 | 12 16 9 2 3 12 9 | 12 14 9 2 3 11 9 | 1 | 7 7 6 10 10 2 11 24 | 7 7 4 8 8 2 11 22 | 2 2 | | | 18 20 14 6 21 5 | 9000 7000 6500 5500 4500 10000 10500 | 5.3 5.6 5.8 5.0 5.3 5.2 5.4 5.6 | 2 | 2 | 3.4 3.4 5.6 4.9 | 1 15 | |
| 11.,, 13.,, 14.,, 15.,, 16.,, 17.,, 18.,, 20.,, 21.,, | 117 102 111 163 76 76 90 | 35 31 33 43 22 21 26 | 3 3 3 3 3 3 3 3 3 3 3 3 3 3 3 3 3 3 3 | 8 31 31 32 32 32 32 32 32 32 32 32 33 34 34 35 35 35 35 35 35 36 36 36 36 36 36 36 36 36 36 36 36 36 | 4 | 1 4 | 1 | | • • • | | 30 21 30 21 | 12000 12500 12500 12500 13500 13500 10000 9500 | 6.3 6.1 6.3 5.5 5.5 5.5 5.9 | 20 | 5 193 5 80 5 95 9 88 | 5 4.8 5 6.2 5 9 4.8 5 5.5 7 4.8 | 3 | |
| 22 23 24 25 26 27 28 29 30 31 | 119 102 213 129 102 39 36 | 2; 36 36 31 31 31 31 31 | 2 22 3 36 5 37 2 49 3 36 1 3 1 3 1 2 17 | 2 22 3 36 2 32 3 36 4 37 3 36 1 31 2 12 | 2 | 4 | 43 12 | 5 | | | 2: 2: 1: 1: 2: 2: 2: 2: 2: 2: 2: 2: 2: 2: 2: 2: 2: | 13500 15000 15000 13000 14000 14500 15000 | 6.2 5.9 6.2 6.0 6.7 6.6 6.6 6.6 | 11 | 7 56 6 66 5 79 4 7 | 4 5.4 8 4.6 9 5.6 7 4.6 2 5.6 | | |
| 32 33 34 | ا آنا | 3 | 6 3 | 3: | 3 | 5 | . | | | • ••• | 3 | 5 14500 | 6.4 | i | 2 | • •• | • •• | • •• |

Table 2.—CHARACTERISTICS OF HOUSING UNITS, BY BLOCKS: 1960—Con.

| | | | | All housi | ng units | by condit | ion and pl | umbing | | | | | Осси | pied hou | sing units | | | |
|---|--|--|--|---|---|--------------------------|---|--|--------|-------------------------------|--|---|--|--|---|---|--------------------------------------|--|
| Blocks | | | | Sound | | | Deterio | | | | Ow | ner occupi | ed | Ren | ter occup | ied | | 1.01 |
| within census tracts | Total popu- lation | Total | Total | With all plumb- ing facil- ities | Lack- ing some or all facil- ities | Total | With all plumb- ing facil- ities | Lack some of facili With flush toilet | or all | Dilap- idated | Total | Average value (dollars) | Aver- age num- ber of rooms | Total | Average con- tract rent (dollars) | Aver- age num- ber of rooms | Occu- pied by non- white | or more per- sons per room |
| 35 36 37 38 39 40 42 43 | 71 71 78 33 103 109 **88 73 77 | 24 22 21 12 33 27 22 24 20 | 24 20 | 24 22 19 10 31 23 16 22 20 | 2 | 2 | | 2 | | | 13 20 15 27 20 19 19 18 | 16500 14000 14000 15000 15000 17000 19000 22000 | 5.8 6.7 6.6 6.2 6.0 7.6 6.7 6.5 6.3 6.6 | 11 26 7 66 35 21 | 74 74 67 62 81 | 4.0 5.0 5.7 3.5 4.8 3.8 | | 2 2 2 1 |
| 45 46 47 48 50 51 52 53 | 43 56 57 62 88 96 89 103 45 | 10 | 17 22 11 5 11 22 10 | 11 21 10 | 2 | 2 19 23 19 5 | 2 17 23 19 | 2 | | | 9 10 9 5 11 17 8 12 5 | 14000 14000 17000 12500 13000 | 6.7 5.9 7.2 6.0 5.1 6.6 5.9 5.3 7.8 6.4 | 4 13 10 14 19 11 21 23 5 | 70 | 3.2 5.0 4.2 4.1 4.1 4.0 3.8 6.2 3.6 | | 1 1 1 2 4 |
| 55 56 58 | 43 19 480 | 8 | 3 7 | ' · | 7 | 1 6 | 1 5 | 1 | ••• | ••• | 105 | 13000 | 6.4 | 6 5 38 | 66 | | | *** |
| 10-E 2 3 4 7 8 11 12 13 | 302 73 88 *936 69 317 | 20 20 20 79 | 7 27 25 6 8 8 8 9 19 19 27 249 249 7 7 6 | 2 8 8 1 2 2 2 4 1 7 5 5 7 7 6 5 7 7 7 7 7 7 7 7 7 7 7 7 7 | 7 | 23 | 9 3 1 | | ••• | 1 | 678 25 11 66 70 19 17 213 19 77 | 19000 19000 15000 20000 14000 17000 25000 26000 21000 | 6.2 5.5 6.0 5.1 6.2 6.1 6.4 | 98 13 18 14 •••• 30 1 2 | 106 102 151 149 | 5.1 4.1 3.7 3.8 | 1 | |
| 16 17 18 | 238 | 3 60 5 1: | 0 60 5 1 | 5 6 | 5 | | | ••• | | | 58 14 13 | 18000 | 5.8 6.1 | 1 | | | | 5 |
| 10-FA 2 4 5 6 10 | 28 21 69 5 60 31 | 1 1 1 2 2 3 0 1 | 9 7 4 2 2 9 | 1 5 6 2 6 | 1 5 6 7 | | 1 3 7 3 7 | ::: | | 157 8 6 6 3 13 | 1 10 12 16 6 | 8000 6500 6000 7000 | 5.1 5.9 5.5 5.0 | 123 | 3 42 | 4.4 | 12 | 1 2 4 3 1 1 1 1 1 1 1 1 1 1 1 1 1 1 1 1 1 1 |
| 13 14 15 17 18 20 21 23 | 4 1 13 14 6 | 4 1 5 3 1 3 8 1 0 1 8 1 | 3 1 4 55 1 55 0 | 77 1 | 7 | | 2 2 5 5 5 2 2 1 | | • • • | 16 29 10 | 27 | 9000 6000 6500 6500 5000 | 5 · 1 5 · 1 5 · 5 6 · 3 6 · 0 4 · 9 | 13 | 5 46 5 65 | 5.4 4.3 5.3 5.6 5.6 | 24 3 34 4 14 5 1. | 1 1 1 7 10 10 14 7 4 4 2 4 4 |
| 25 27 28 29 30 31 33 | | 19 37 38 79 | 5 | 5 | 7 14 10 4 4 3 5 | | 4 | | | | 1 18 5 10 6 1 | 8500 13500 9500 5500 7500 | 5.9 5.9 5.5 5.3 | | 1 2 8 1 | 6 5. | 1 1 | 3 3 |
| 10-FB 2 3 4 5 6 7 8 9. | 3 | 25 49 74 | 89 15 22 25 19 | 39 6 6 8 11 7 33 45 | 39 6 6 8 11 | 2 2 | 0 3: 7 9 1 7 1 7 | 77 1 6 3 | 9 | | 50 22 10 65 11 11 11 12 66 44 | 65 6500 6500 6500 6500 6500 6500 6600 66 | 5.0 5.5 5.5 5.5 5.5 5.5 5.5 5.5 | 3 3 2 1 3 3 | 1 5 5 7 6 4 | 7 4. 9 4. 1 3. 0 3. 8 3. | 3 2 4 6 9 | 4 20 7 |
| 10. 11. 12. 13. 14. 15. | | 283 163 108 249 | 29 20 134 78 61 29 66 | 27 77 64 16 26 58 94 | 76 56 14 26 | 8 2 | 10 1 53 5 8 15 1 | 3 | 2 | 3 | | 2 500 3 700 2 850 2 700 1 650 | 0 5.6 0 5.6 0 5.6 0 5.6 | 2 1 3 3 3 5 1 5 2 | 6 2 4 5 7 4 7 4 9 4 | 7 4. | 0 1 1 6 1 9 2 | 2 2 29 8 19 8 2 19 19 19 19 19 19 19 19 19 19 19 19 19 |

Table 2.—CHARACTERISTICS OF HOUSING UNITS, BY BLOCKS: 1960—Con.

| - | | | | All housin | ng units | by condit | | The second was page from | | | | | Оссі | pied hou | sing units | | | - |
|--|--|--|---|---|---|--|---|---|--|---|---|---|---|--|---|--|--------------------------------------|---|
| | | | | Sound | NO HOUSE | | Deteri | orating | | | Ow | ner occupi | ed | Ren | ter occup | ied | | |
| Blocks within census tracts | Total popu- lation | Total | Total | With all plumb- ing facil- ities | Lack- ing some or all facil- ities | Total | With all plumb- ing facil- ities | Lac some facil With flush toilet | | Dilap- idated | Total | Average value (dollars) | Average number of rooms | Total | Average con- tract rent (dollars) | Average number of rooms | Occu- pied by non- white | 1.01 or more per- sons per room |
| 18 19 20 21 23 24 25 26 | 1182 182 229 194 136 *145 **115 | 37 6 48 81 39 30 48 32 38 48 | 36 4 37 61 59 30 6 28 | 35 49 59 30 6 26 | 1 12 2 | 1 2 10 4 17 4 31 31 | 129 4 15 19 | 12 13 | ••• | 1 16 25 6 | 24 32 36 26 14 19 20 17 | 8500 7000 8000 7500 9000 6500 8000 15000 7000 9000 | 55.77 55.55 55.55 56.77 56.55 56.55 | 12 16 40 32 16 28 10 18 31 | 51 60 52 60 46 44 66 44 53 | 3.7 4.9 4.2 4.2 4.4 3.4 3.4 3.8 | 7 5 28 | 3 1 4 5 7 9 1 7 3 |
| 28 29 30 | 174 263 94 | 59 108 29 | 59 67 21 | 59 51 18 | 16 | 28 6 | 19 | 9 | *** | 13 | 26 28 16 | 9500 9500 9500 | 5.9 4.9 5.4 | 28 73 12 | 60 65 49 | 4.0 3.9 4.3 | 1 | 6 11 3 |
| 1-B 1 2 5 6 7 8 9 10 | 2355 139 130 154 151 382 77 2 177 217 | 889 42 37 56 48 193 24 1 54 | 759 42 37 55 47 193 24 | 729 407 48 45 193 24 • 51 | 30 2 7 2 | 126 | 109 | 17 | | 4 | 375 30 37 29 27 12 23 | 20000 30000 19500 24000 23000 31000 17000 18500 | 6.8 6.9 7.4 7.7 8.1 7.2 6.7 7.6 7.1 | 483 10 25 20 180 1 | 93 90 66 111 126 81 66 | 3.7 5.2 3.1 4.2 3.7 4.7 3.5 | 2 | 22 2 |
| 12 13 14 15 16 17 18 19 20 | 126 154 123 54 27 104 223 13 102 | 40 58 43 18 7 41 108 4 | 27 27 33 13 7 26 81 | 27 23 33 13 7 22 79 | 2 | 10 31 10 5 15 26 | 10 23 10 5 | | * * * * * * * * * * * * * * * * * * * | 1 | 14 24 24 10 7 17 20 | 14000 13500 16000 19000 16500 16000 | 5.2 6.2 5.6 7.1 6.3 6.7 5.0 | 26 25 17 7 21 84 | 67 64 71, 70 55 71 | 3.9 3.4 3.9 3.4 3.4 4.4 | 1 | 6 2 4 |
| 1-C 1 3 4 5 6 7 8 9 | *4312 185 184 75 89 62 21 52 71 | 1570 56 60 23 28 24 7 16 33 | 1475 56 43 23 28 24 7 16 33 20 | 1374 56 43 23 28 24 7 16 27 20 | 101 | 91 | 17 | 8 | * * * * * * * * * * * * * * * * * * * | • | 641 48 21 12 8 15 3 6 | 19500 30000 13000 29000 18500 17500 | 6.6 7.6 5.8 6.4 6.8 6.5 8.0 5.3 | 857 8 32 11 20 9 4 10 20 | 78 111 84 118 87 101 82 66 84 | 3.9 5.6 5.8 5.9 4.6 2.9 4.7 | 12 | 83 |
| 11 12 14 15 16 17 18 19 20 22 | 121 85 20 33 43 28 59 182 188 80 | 47 33 8 15 12 7 22 66 80 25 | 47 33 8 15 12 4 9 65 79 | 47 31 8 15 12 4 6 63 75 | 3 2 4 | 3 | 3 10 1 1 5 | | 0 0 0 0 0 0 0 0 0 0 0 0 0 0 0 0 0 0 | 2 | 18 18 5 4 9 2 6 34 31 | 28000 20000 19500 14500 14000 | 6.9 7.2 9.2 6.6 5.3 7.0 6.7 | 27 14 2 9 3 5 15 27 47 25 | 105 93 86 78 69 69 67 | 4.9 3.4 4.2 4.0 4.3 3.7 3.5 | 1 2 4 | 1 |
| 23 24 25 26 27 28 29 30 31 | 251 114 101 118 123 129 111 **81 44 | 82 36 43 52 39 37 32 31 28 22 | 80 33 43 52 37 35 32 31 28 | 79 29 43 52 36 33 32 29 20 | 1 4 1 2 2 8 9 | N. N | 2 3 | | | | 34 15 12 18 22 22 13 11 7 | 25000 12500 13000 16500 13500 25000 | 7.2 6.7 4.8 6.8 7.2 7.5 8.1 7.4 6.0 | 42 20 25 31 16 12 19 18 17 | 88 63 65 69 73 76 77 80 59 | 4.5 3.8 3.7 2.7 4.3 4.5 4.2 3.3 2.1 2.3 | 2 | |
| 33 34 35 36 37 38 39 40 41 | 59 208 218 68 84 22 39 119 130 61 | 23 767 67 29 31 59 49 59 | 23 71 55 29 31 5 9 49 59 | 21 59 48 29 27 5 9 43 | 2 12 7 4 | 52 | 5 12 | | | | 6 28 33 11 19 5 25 26 12 | 11500 10000 15500 29000 29000 14500 | 5.8 5.4 6.1 6.5 6.2 9.1 6.3 6.2 | 17 44 30 18 11 24 30 | 79 68 64 82 66 86 67 69 | 3.9 4.4 4.1 3.8 3.7 3.0 3.6 | *** | 10 |
| 43 44 45 46 47 48 49 50 | 123 122 77 45 **34 63 43 | 49 51 31 21 8 24 13 | 41 47 28 21 8 24 9 | 39 43 21 15 3 24 9 | 2 4 7 6 5 | 8 4 3 | 6 1 1 4 5 | 2 3 2 | | | 11 16 6 3 | 11000 | 5.0 5.1 4.7 5.8 | 36 30 23 15 5 24 5 | 92 61 72 53 102 | 3.9 3.7 3.0 2.7 1.4 4.3 4.0 3.4 | 1 | |
| 1 2 | *1528 35 51 | 536 15 16 | 426 15 16 | 419 15 16 | 7 | 83 | 72 | 10 | 1 | 27 | 159 2 4 | 14000 | 5.6 | 358 12 10 | 90 | 3.5 4.2 5.6 | 1 | 73 |

Table 2.—CHARACTERISTICS OF HOUSING UNITS, BY BLOCKS: 1960—Con.

| | | | | | ng units | by condit | | | | | | | | upied hou | | | | |
|--|---|---|--|---|---|--|---|--|----------------------------------|--------------------------------------|---|--|--|---|--|---|---------------------------------------|---|
| Blocks within census tracts | Total popu- lation | Total | Total | With all plumbing facilities | Lack- ing some or all facil- ities | Total | With all plumb- ing facil- ities | Lack some facil With flush toilet | or all | Dilap- idated | Total | Average value (dollars) | Average number of rooms | Rer Total | Average con- tract rent (dollars) | Average number of rooms | Occu- pied by non- white | I.01 or more per- sons per room |
| 3 4 5 6 7 8 9 12 | 207 **338 *504 142 45 25 65 20 | 91 110 172 43 16 8 28 28 | 83 96 136 34 11 4 18 | 78 95 135 34 11 4 18 | 5 | 8 12 25 9 5 4 6 14 | 4 11 24 8 5 4 6 | 4 1 1 | 1 | 2 11 4 1 | 23 19 61 18 11 3 13 | 17000 11500 16000 11000 10500 8000 | 96562 56562 56545 545 545 | 68 91 101 25 5 5 15 18 | 84 52 68 49 60 55 60 | 3.3 2.9 4.0 3.0 2.6 4.0 3.3 3.8 3.3 | 2 4 5 | 8 28 16 11 |
| 11-H 2 3 4 5 6 7 8 | *4133 384 380 314 *340 378 203 121 58 | 1432 161 124 128 123 140 55 29 15 | 1315 153 114 106 120 139 37 14 8 15 | 1209 137 95 100 120 139 37 14 8 | 106 | 87 7 91 3 1 11 15 3 | 77 7 6 19 3 1 11 15 3 | 10 | | 30 1 1 1 7 4 3 | 572 41 52 35 31 50 28 10 | 12500 14000 16500 13500 11000 14000 9000 10000 | 6.5.5.7.8.0.5.6.5.4.6.5.4.4.6.5.4 | 790 109 69 79 88 84 23 18 4 | 72 63 66 64 65 65 59 65 | 3.7 3.2 3.7 3.6 3.6 3.5 4.9 | 42 3 1 1 16 4 2 | 113 13 9 11 13 8 6 7 |
| 10 12 14 15 16 17 18 19 | *556 70 81 261 214 141 94 198 109 27 | 197 24 28 73 72 41 49 79 30 | 196 24 28 71 70 41 35 71 30 | 175 20 22 63 70 39 35 48 30 | 21 4 6 8 2 | 2 2 4 6 | 2 2 4 2 | 4 | **** *** *** *** *** *** *** *** | 10 2 | 82 17 17 36 25 9 24 7 | 20000 9500 10500 10500 11500 14000 13500 12500 7500 | 6.4 6.4 6.5 6.5 6.5 6.5 9.3 4.5 | 106 5 111 26 28 15 40 50 22 | 126 53 57 64 55 59 57 93 | 3.9 4.0 3.7 3.8 3.9 4.2 3.2 3.5 4.4 | 6 | 11 2 8 4 7 2 4 4 1 |
| 21 | 143 | 35 | 34 | 34 | ••• | ••• | ••• | ••• | ••• | 1 | 27 | 9500 | 7•2 | 8 | 55 | 4.6 | | 1 |
| 11-J, 2 3 4 5 6 7 | *2035 *111 **46 142 309 14 366 43 84 | 752 32 9 38 86 4 142 18 27 64 | 551 10 3 31 62 111 14 21 32 | 412 9 2 27 62 80 10 21 | 139 1 4 31 4 | 167 18 6 7 19 ••• 22 3 6 31 | 99 4 3 3 14 11 1 6 20 | 68 14 3 4 5 11 2 | | 34 4 5 9 1 | 161 3 14 26 ••• 42 5 17 | 12000 15500 11500 11500 | 5.6 5.9 6.3 5.2 6.1 4.9 | 547 29 8 24 60 96 11 10 | 56 57 50 59 56 57 57 57 59 | 3.4 3.5 4.6 3.6 4.4 3.1 3.1 5.3 3.1 | 189 26 9 6 15 51 6 | 94 10 4 7 13 22 3 1 |
| 10 11 12 13 14 15 16 17 | 39 191 113 37 46 18 50 4 **38 | 12 72 48 18 12 26 23 1 7 | 8 69 39 18 4 15 21 | 41 27 18 4 15 19 | 2 28 12 | 4 5 9 2 | 4 3 7 4 3 2 | 2 | ••• | 2 | 2 10 14 2 1 5 2 | 10000 | 5.3 | 10 55 33 15 9 4 18 | 53 60 46 59 50 | 3.9 3.2 3.1 3.5 5.3 4.1 | 3 33 | 1 11 4 2 1 |
| 20 22 23 24 25 28 29 | **89 **20 9 32 47 4 1 21 | 19 6 3 16 40 6 1 15 5 | 10 4 11 37 6 | 10 4 11 11 6 | 26 | 5 3 | 5 | 3 | ••• | 3 | 2 | 15000 | 6.8 | 14 6 14 37 4 | 59 65 80 49 ••• | 5.5 4.2 3.3 1.4 2.4 4.6 | 18 6 | 3 |
| 11-K 2 3 4 5 6 9 | *3750 251 128 204 **71 56 45 57 75 | 76 36 68 19 20 14 17 24 | 17 24 | | 1 | | 3 | 18 | ••• | | 791 54 30 58 16 18 13 16 22 26 | 21000 16000 22000 25000 25000 27000 27000 19500 | 7.3 6.5 8.7 8.5 8.9 7.1 6.9 9.2 9.0 7.7 | 385 22 5 5 3 1 1 1 2 | 81 89 116 118 | 4.2 5.4 5.0 4.8 | 1 | 50 1 1 1 1 2 2 |
| 10 11 12 14 15 16 17 18 | 72 74 113 32 61 58 *112 68 69 | 20 30 8 19 14 32 20 | 20 30 8 19 14 32 20 | 20 30 8 19 14 30 20 | 2 | • | | | ••• | | 18 19 23 8 17 14 18 13 12 | 22000 18000 14000 20000 15500 29000 23000 17500 20000 28000 | 7.4 6.9 6.1 6.5 6.3 8.4 9.3 9.4 6.3 | 2 5 2 13 6 21 | 83 80 | 5.0 3.8 4.0 4.5 4.4 | | 1 1 2 2 1 1 |
| 21 22 23 24 | 48 82 | 16 | 15 27 | 15 26 | : · · · | 9 | 11 | | ••• | ••• | 7 13 14 11 | 18500 | 7 • 4 9 • 5 8 • 1 8 • 6 | 6 3 21 | 78 | 3.7 | | 1 |

Table 2.—CHARACTERISTICS OF HOUSING UNITS, BY BLOCKS: 1960—Con.

| | | | | All housir | g unita | by condit | ion and p | lumbing | | | | | Оссі | pied hou | sing units | | | |
|---|--|---|---|---|---|---|---|---|--------------------------|-------------------------|---|--|---|--|---|--|---------------------------------------|---|
| | | | | Sound | | | Deteri | orating | | | Ow | ner occupi | | | ter occup | | | |
| Blocks within census tracts | Total popu- lation | Total | Total | With all plumb- ing facil- ities | Lack- ing some or all facil- ities | Total | With all plumb- ing facil- ities | Lack some facili With flush toilet | or all | Dilap- idated | Total | Average value (dollars) | Average number of rooms | Total | Average con- tract rent (dollars) | Average number of rooms | Occu- pied by non- white | 1.01 or more per- sons per room |
| 25 26 29 30 31 32 33 | *211 507 180 243 161 47 49 175 | 60 154 54 75 63 15 20 71 | 58 146 52 73 55 15 13 44 38 | 58 142 59 59 43 15 8 44 36 | 14 12 5 | 28 22 8 7 16 33 | 28 22 6 · · · 7 13 20 | 2 | *** *** *** *** *** *** | ••• | 55 103 40 37 28 8 6 22 | 23000 18500 12000 16500 15500 20000 17500 | 7.8 6.6 6.0 6.5 5.9 6.3 5.0 5.8 6.9 | 47 13 37 32 7 14 35 47 | 92 63 72 61 62 62 78 67 | 5.5 4.5 4.5 3.4 3.6 4.3 2.8 | 1 | 1 3 8 7 3 1 6 3 |
| 11-L 2 3 4 5 6 7 8 | *2348 175 263 *150 146 41 375 197 226 263 | 902 61 89 52 59 16 153 84 77 94 | 742 47 81 51 33 8 142 77 62 72 | 654 41 73 43 31 7 130 74 60 67 | 88 6 8 8 12 3 2 5 | 158 14 8 1 26 7 11 6 15 22 | 122 9 4 1 25 7 8 6 15 19 | 36 5 4 | | 2 | 281 24 33 22 16 29 26 25 32 | 12000 14000 12000 12000 10000 14500 11000 8500 12000 | 5.9 7.02 6.66 5.02 5.02 5.02 6.0 | 570 37 47 29 43 13 119 49 48 56 | 67 60 76 109 58 62 63 67 85 62 | 3.5 3.2 3.5 3.9 4.0 3.6 3.6 3.5 3.5 | 12 2 1 3 2 | 57 37 34 18 53 8 |
| 11 | 82 266 | 60 104 | 60 70 | 26 68 | 34 | 34 | 17 | 17 | *** | ::: | 31 | 15000 | 5.5 6.2 | 44 66 | 48 61 | 1.7 3.5 | 3 | 11 |
| 11-H 2 3 4 5 6 7 | *2971 7 179 146 46 51 *90 252 404 *65 | 1239 3 93 55 18 19 36 124 210 29 | 818 30 36 7 18 34 114 158 | 667 23 34 7 15 28 104 131 | 151 7 2 3 6 10 27 | 365 59 19 11 2 9 51 | 164 18 7 9 1 | 201 | **** **** **** **** **** | 56 | 260 18 16 9 5 8 16 22 8 | 12000 6500 11500 14500 14500 16500 33000 14000 | 5.8 4.9 5.4 5.0 6.2 6.3 | 908 71 35 8 12 28 104 177 20 | 66 50 60 55 61 70 115 74 | 3.3 2.7 3.5 4.0 3.9 3.9 3.5 2.7 2.5 | 317 4 1 1 38 4 | 120 5 7 2 3 2 1 16 3 |
| 10 11 12 14 15 17 18 19 | 43 201 34 61 113 127 178 255 86 145 | 20 87 12 24 47 30 71 92 30 | 14 73 3 18 24 13 33 60 26 25 | 14 64 17 18 9 26 30 21 | 9 2 1 6 4 7 30 5 | 6 14 9 5 9 15 28 30 3 | 3 7 4 3 9 11 6 19 3 | 37 55 2 4 22 11 | | 1 14 2 10 2 | 10 19 2 4 18 12 16 20 10 | 11500 14000 10500 10000 9000 11000 8500 10000 | 6.7 6.1 7.2 5.1 5.6 4.7 5.9 6.3 | 8 62 8 19 26 16 48 61 20 26 | 59 60 57 59 55 55 54 47 51 | 3.8 3.5 2.6 4.1 2.7 4.0 3.6 3.7 4.1 3.2 | 1 25 17 43 53 27 | 1 6 4 2 4 9 9 13 2 5 |
| 21 22 25 26 27 28 29 30 | 64 34 2 12 150 **138 6 *62 20 | 24 22 1 49 68 3 13 | 15 9 34 44 44 | 6 9 34 38 | 6 | 7 1 14 24 | 5 1 5 9 | 9 15 | ••• | 2 12 1 | 15 | 13500 | 5.5 | 17 20 29 66 12 7 | 54 46 52 64 63 39 | 4.2 2.9 4.0 3.1 4.7 3.7 | 10 | 5 2 7 6 |
| 12-A 9 10 11 12 13 14 15 16 | **2690 **1411 55 1 58 **426 68 67 | 351 25 2 16 1 13 97 6 18 18 | | 311 18 16 9 85 3 | 2 | 31 7 4 10 3 | 1 7 3 | 12 4 | | | 252 6 15 9 81 4 15 | | 5.9 6.3 5.6 5.7 5.7 5.7 5.8 | 94 18 1 1 1 15 23 8 | • • • | 4.2 | 23 5 1 | 2 4 13 2 |
| 18 19 20 21 22 23 24 25 | 80 37 40 49 24 58 106 **173 | 25 12 16 12 6 12 29 43 | 12 15 12 6 10 29 | 12 15 12 6 8 28 | 2 | 1 | | 2 | | *** | 15 10 11 9 6 9 27 22 | 10500 12500 9500 10000 8000 14500 | 5.5 6.6 6.3 5.9 5.8 6.2 6.1 5.8 | 10 1 4 3 3 2 20 | • • • | *** | | 2 1 3 |
| 12-B 1, 2 4, 5 6 7 8 9 | *3464 17 53 89 72 11 23 8 **23 33 | 999 8 14 27 24 3 7 2 8 | 22 22 22 | 20 20 1 | | 8 5 5 1 ••• 4 | 5 1 2 | | 000 | 32 1 | 3 12 22 21 5 | 11000 10000 11500 10000 | 5.8 7.1 5.8 6.1 6.4 3.8 4.6 | 2 | | 3.2 | 9 12 14 4 | 2 1 2 2 2 2 2 2 2 2 2 2 2 2 2 2 2 2 2 2 |
| 11 12 13 | 130 98 99 | | 21 | 19 | 2 | . 8 | 6 | 2 | | | 21 | 9500 | 5 • 5 | 9 | | 3.6 | . Ε | 1 4 |

Table 2.—CHARACTERISTICS OF HOUSING UNITS, BY BLOCKS: 1960—Con.

| | | | | All housir | g units | by condit | ion and p | lumbing | | | | | Осец | ipied hou | sing units | | - | |
|--|---|---|--|--|---|--|---|---|---|---|---|---|---|---|---|---|--|---|
| Blocks | m . 1 | | | Sound | | | | orating | | | Ov | rner occupi | ed | Ren | ter occup | ied | | |
| within census tracts | Total popu- lation | Total | Total | With all plumb- ing facil- ities | Lack- ing some or all facil- ities | Total | With all plumb- ing facil- ities | Lack some facil: With flush toilet | or all | Dilap- idated | Total | Average value (dollars) | Average number of rooms | Total | Average con- tract rent (dollars) | Average number of rooms | Occu- pied by non- white | 1.01 or more per- sons per room |
| 14 15 16 18 20 21 22 26 27 | 87 140 *94 507 97 42 13 241 102 | 24 36 27 16 24 28 12 4 72 32 | 23 27 27 13 23 25 10 | 21 23 27 13 21 25 10 ••• | 2 4 | 1 9 1 3 2 13 6 | 199 3132 125 | 1 | | • | 21 19 20 13 22 22 12 | 10500 11000 11000 9500 10500 12500 11500 11500 9500 | 6.0 6.6 5.6 5.9 6.1 5.8 6.3 5.5 | 3 15 7 3 2 6 | 65 69 65 60 57 | 4.0 4.3 5.5 4.0 | 1 4 2 3 11 9 | 2 8 2 1 2 |
| 28 29 30 31 32 35 36 37 | *275 32 420 480 490 490 490 490 490 490 490 490 490 49 | 77 27 8 78 2 16 18 | 69 25 9 8 68 16 18 9 | 64 24 9 8 64 16 18 9 | 5 | 82 | 5 | 1 | 0 | 4 | 59 19 9 44 44 14 16 9 | 11000 10500 14000 10500 12000 13500 13000 | 5.56 5.9 5.9 5.9 5.9 5.6 | 18 7 4 32 2 1 1 | 59 52 52 | 4.3 | 37 22 8 5 45 15 17 9 | 8 |
| 40 42 43 45 46 47 48 49 | 25 33 52 71 41 51 88 42 87 336 | 7 7 15 22 1 15 24 12 23 92 | 7 6 15 20 12 22 9 23 83 | 7 6 15 20 10 22 9 20 79 | 2 | 2 3 2 3 8 | 3 1 3 7 | 1 | | 1 | 7 6 13 17 12 20 6 13 72 | 14000 15000 14500 13500 10500 11000 12500 10500 | 6.0 6.87 5.4 5.82 6.26 5.3 | 1 1 5 3 3 5 10 | 52 67 64 65 | 3.2 4.0 4.6 4.8 | 6 7 12 21 11 11 5 6 76 | 1 2 1 3 4 11 |
| 50 | 169 | 52 | 52 | 52 | ••• | ••• | ••• | ••• | ••• | ••• | 46 | 11000 | 5.0 | 6 | 87 | 5.2 | 52 | 4 |
| 12-C | *4321 38 9 61 77 125 113 123 179 | 1293 12 3 17 21 41 31 39 53 | 1045 11 17 21 35 13 28 36 | 976 11 17 21 33 13 28 33 7 | 2 | 200 6 15 9 17 | 175 6 11 9 | 25 | | 48 1 3 2 | 774 11 7 11 13 15 17 36 | 10000 15000 10500 8500 13000 9000 11000 11500 7000 | 5.6 5.4 5.4 5.4 5.4 5.4 5.4 5.4 5.4 5.4 5.4 | 492 1 10 9 28 15 20 17 | 62 64 60 78 53 65 55 | 4.3 4.8 4.5 4.5 4.1 3.4 | 317 2 13 22 13 | 129 2 5 3 5 3 7 |
| 23 24 25 26 27 28 30 31 | 63 *148 167 93 65 43 195 82 283 | 23 501 517 16 12 65 50 88 42 | 14 50 26 16 9 65 19 79 | 14 47 48 25 16 9 47 19 70 | 3 2 1 18 | 1 1 1 3 10 8 | 3 10 8 | | | 1 1 1 1 | 15 40 32 13 11 8 42 13 66 31 | 7500 12000 12500 13000 8500 10500 8000 9500 | 5.6 5.8 5.6 6.2 5.0 5.3 5.6 5.8 5.7 | 7 10 19 14 5 4 20 14 20 | 151 61 55 55 55 51 96 62 | 4.7 4.8 4.6 4.3 4.8 3.7 4.6 4.2 5.0 | 12 35 15 5 3 | 2 1 4 3 4 1 4 7 4 |
| 36 37 38 39 40 41 42 44 45 | 14 31 25 116 161 25 216 167 166 238 | 8 8 35 49 8 64 45 54 66 | 8 8 8 33 47 8 61 17 27 50 | 8 8 33 45 8 59 16 21 | 2 1 6 2 | 2 1 2 21 22 7 | 1 1 19 17 7 | 2 | ••• | 1 7 5 | 5 4 28 30 8 41 20 30 36 | 9000 8500 9000 10000 8500 8000 | 7.2 6.0 5.9 5.0 5.8 6.6 5.5 | 3 4 7 15 22 25 24 30 | 60 61 54 50 56 54 | 4.0 4.3 4.1 4.0 4.1 4.5 | 2 16 34 14 37 26 | 6 7 4 |
| 46 47 48 50 51 53 54 55 | 91 62 82 133 55 98 127 233 105 | | 15 4 25 27 14 23 36 48 33 | 45 31 | 2 3 2 | | 8 9 5 10 1 1 2 7 | 1 | ••• | 4 4 5 5 5 2 | 12 4 18 19 11 16 16 39 25 | 12500 14500 9500 11000 14500 8000 9500 6500 | 5.3 6.4 5.7 5.9 6.3 6.1 5.8 | 15 11 18 4 8 22 22 7 4 | 49 | 4.4 4.5 4.9 4.4 4.9 4.5 4.2 4.1 | 19 7 2 1 11 | 4 1 5 1 2 1 9 4 |
| 12-D 2 3 5 6 7 | *5148 282 118 79 140 173 114 301 200 | 84 35 29 39 53 35 91 | 34 14 13 4 13 11 | 32 14 12 4 12 10 19 | i i | 21 15 17 29 18 61 30 | 21 | 129 7 3 4 ••• 4 2 6 9 | 1 1 | 88 1 18 11 6 | 598 42 17 12 19 20 23 24 14 | 8500 7500 7500 7000 5500 7000 6500 8500 | 5.1 5.2 5.2 5.3 5.3 6.3 | 929 42 17 17 17 33 11 66 41 | 41 44 50 57 52 59 48 | 3.9 3.7 3.6 3.4 4.6 3.3 4.0 3.6 3.8 | 17 26 39 8 38 | 21 9 5 9 6 17 13 |
| 10 11 12 | *223 | 73 | 34 | 27 | 7 | 37 | 6 32 | 12 | ::: | 4 2 1 | 10 23 | 12500 | 5.0 5.0 5.4 | 37 49 67 | | 3.4 3.8 4.0 | 42 | 10 |

Table 2.—CHARACTERISTICS OF HOUSING UNITS, BY BLOCKS: 1960—Con.

| | | | | All housii | ng units | by condit | ion and p | lumbing | | | ~ | | Occi | ipied hou | sing units | | | |
|---|--|---|--|--|--|---|--|-------------------------------------|-----------------|--|--|--|---|--|--|--|---|---|
| | | 7 | | Sound | | | Deteri | orating | | | Ow | ner occupi | ed | Ren | iter occup | ied | | |
| Blocks within census tracts | Total popu- lation | Total | Total | With all plumb- ing facil- | Lack- ing some or all facil- | Total | With all plumb- ing facil- | Lac some facil With | or äll | Dilap- idated | Total | Average value (dollars) | Aver- age num- ber | Total | Average con- tract rent | Aver- age num- ber | Occu- pied by non- | or more per- sons |
| | | | | ities | ities | | ities | flush toilet | flush toilet | | | (40.1419) | of rooms | | (dollars) | of rooms | white | per room |
| 13 14 16 17 18 19 20 21 22 | 547 251 114 166 76 160 161 149 142 196 | 158 70 36 50 22 44 48 46 43 | 142 16 17 11 22 46 43 23 | 139 145 159 158 165 25 | 37 22 27 15 7 6 | 16 14 18 30 22 23 19 28 | 12 9 15 22 7 17 1 3 14 | 4538251.59 | | 4 2 5 N | 71 31 16 12 10 21 12 19 23 20 | 8500 8000 7000 7500 8500 9500 8000 8000 | 5.2 4.8 4.8 5.5 6.5 7.0 6.0 5.7 | 79 39 20 38 11 22 36 27 20 41 | 56 47 50 61 54 59 56 46 50 | 3.8 3.9 4.4 3.8 4.5 4.0 5.2 7 3.7 4.1 | 34 34 46 18 38 18 39 56 | 28 16 3 10 3 9 6 9 |
| 24 25 26 27 28 29 30 31 | 127 165 **86 108 93 75 59 180 | 41 47 19 37 33 22 18 70 38 | 17 33 19 34 31 15 18 37 | 15 18 16 30 26 15 18 25 14 | 2 15 3 4 5 | 18 12 3 2 7 | 14 4 3 1 7 26 | 1 | | 62 | 19 22 11 12 19 2 1 19 | 7500 9500 9500 8000 10000 | 5.3 6.6 7.4 5.3 6.1 5.3 6.0 | 21 24 8 21 14 19 17 47 24 | 50 44 70 63 50 65 71 53 60 | 4.2 3.1 4.0 5.8 5.7 3.5 | 32 27 15 18 5 •••• 41 | 4 7 2 4 2 3 |
| 12-E 5 6 7 8 9 10 11 12 | *3038 365 15 191 152 179 140 *135 89 *201 | 1016 112 56 56 56 43 49 37 63 | 735 65 32 50 44 35 28 21 | 531 54 28 38 37 23 19 18 | 204 11 12 7 12 9 | 234 31 24 6 12 6 21 10 24 | 161 22 17 4 9 6 14 8 | 72 9 7 2 3 | 1 | 47 16 | 359 46 ••• 14 21 23 22 18 9 | 9500 9500 10500 9000 10500 7500 12000 10000 | 5.7 5.6 6.5 6.0 6.1 4.9 5.4 5.6 | 623 62 40 30 33 18 27 24 | 52 47 45 51 57 53 88 51 | 3.5 3.8 3.6 3.6 3.3 4.4 3.6 3.5 | 547 43 17 10 26 11 24 21 36 | 140 24 15 9 5 8 |
| 14 15 16 17 18 20 21 22 | 111 187 160 190 *246 259 98 49 271 | 36 52 50 74 80 91 40 19 | 30 39 41 74 61 70 10 16 80 | 30 35 39 39 25 37 10 6 | 35 36 33 10 22 | 6 13 6 19 19 13 3 | 12 6 12 3 12 3 | 2 1 7 16 1 | | 2 17 | 15 23 24 20 26 24 5 5 5 | 9000 8500 10000 10500 10500 9500 9500 9000 | 5.3 5.9 6.0 5.4 6.1 5.6 7.2 4.4 | 20 29 25 51 66 34 14 | 82 54 80 510 545 41 43 | 3.8 3.9 4.3 2.9 3.7 3.0 3.4 | 17 22 26 50 61 64 37 19 | 3 10 3 11 10 9 6 2 |
| 12-F 2 3 4 5 6 7 | **1297 252 173 **171 270 23 *96 96 36 52 | 367 79 52 85 9 35 30 13 | 273 76 50 66 2 14 11 10 | 247 76 41 65 2 12 9 6 | 26 9 1 2 4 5 | 75 3 2 18 2 18 14 2 | 48 1 2 14 2 12 12 12 | 27 2 4 6 2 1 | ••• | 19 1 5 3 5 1 | 137 25 25 25 39 2 5 6 3 | 8500 10000 10000 8000 | 5.8 6.0 6.2 6.2 5.2 4.7 5.2 | 224 54 27 6 27 24 10 | 56 67 73 52 50 51 54 40 43 | 4.3 5.4 4.0 4.3 3.7 3.5 4.2 3.6 3.8 | 178 8 13 ••• 44 8 30 21 7 | 42 7 6 1 4 5 2 2 |
| 15 | *123 5 | 41 | | 23 | | 15 | | 11 | ::: | ::: | 21 | 7500 | 5.0 | 20 | 45 | 3.6 | 31 | ••• |
| 12-G 2 3 4 5 6 7 8 9 | 2167 98 75 98 161 55 19 52 114 175 | 653 28 26 34 46 21 6 16 45 | 355 20 13 12 12 5 15 16 22 | 308 1 15 19 9 8 5 14 15 | 47 ••• 1 4 4 ••• | 209 12 8 10 26 9 | 167 10 8 10 23 7 1 23 | 42 2 3 2 | | 89 15 3 4 7 | 296 9 10 14 17 11 2 4 20 27 | 9000 8000 11500 11000 9000 8500 8000 7500 | 5.9 6.1 6.2 5.9 5.3 4.7 5.7 | 330 17 15 20 25 10 4 12 22 27 | 61 54 54 57 60 85 56 | 4.0 3.8 3.6 3.6 4.4 3.1 3.7 3.5 3.0 | 394 21 13 17 34 11 19 37 | 96 63 5 11 3 1 2 2 |
| 12 13 14 15 16 17 18 19 | 130 66 61 56 72 130 423 163 219 | 37 22 14 17 24 43 122 40 55 | 23 12 7 12 15 34 69 27 37 | 18 10 7 11 6 33 59 27 36 | 5 2 1 9 1 10 | 14 10 5 5 2 6 22 8 7 | 10 6 4 4 2 6 22 8 6 | 1 | ••• | 7 3 31 5 | 24 7 8 9 7 27 56 13 | 9500 10000 9000 10500 8500 10500 8500 | 6.4 6.9 7.1 6.7 7.0 6.0 6.1 5.4 5.8 | 12 14 6 7 14 14 64 25 22 | 64 51 74 57 59 54 60 84 | 3.4 4.1 3.7 3.3 3.6 4.4 4.4 5.6 | 27 13 10 13 20 21 67 31 39 | 3 1 4 2 3 4 16 9 |
| 12=H, 1, 2, 3, 4, 5, 6, 7, 8, | 1642 143 159 118 260 148 65 3 97 | 565 42 53 46 89 55 24 25 54 | 212 13 30 33 41 33 4 ••• 6 | 162 12 27 20 29 18 2 | 50 1 3 13 12 15 2 | 211 27 23 13 22 20 14 11 | 155 21 22 5 12 14 8 | 56 6 1 8 10 6 6 | ••• | 142 2 26 2 6 18 | 183 8 11 188 26 16 4 | 9500 7500 14000 11000 10500 7500 | 5.8 5.9 5.0 4.5 6.2 5.6 4.8 6.3 | 353 34 41 28 53 36 18 | 88 57 97 85 130 | 1 | 25 32 53 32 21 19 28 | 6 17 4 4 5 |
| 10 11 12 | 148 50 49 | 45 19 19 | 7 2 4 | | ••• | 23 7 12 | 20 7 7 | | ::: | 15 10 3 | - 24 6 9 | 9000 8500 | 6.3 6.2 7.0 | | 93 | 3.4 3.1 3.3 | 7 | 1 |

Table 2.—CHARACTERISTICS OF HOUSING UNITS, BY BLOCKS: 1960—Con.

| | | | | All housin | g units | by conditi | ion and p | umbing | | | | | Оссі | ipied hou | sing units | | | |
|--|--|--|--|---|--|--|---|--------------------------------------|---------------------------------------|--|--|---|--|---|--|---|--|--|
| | | | | Sound | | | Deterio | orating | | | Ow | vner occupi | ed | Ren | ter occupi | ed | | |
| Blocks within census tracts | Total popu- lation | Total | Total | With all plumb- ing facil- ities | Lack- ing some or all facil- ities | Total | With all plumb- ing facil- ities | Some facility With flush toilet | or all | Dilap- idated | Total | Average value (dollars) | Average number of rooms | Total | Average con- tract rent (dollars) | Average number of rooms | Occu- pied by non- white | I.01 or more per- sons per room |
| 13 | 13 209 | 4 78 | 11 | 11 | | 20 | 16 | • • • 4 | | 47 | 26 | 7000 | 5,6 | 48 | 70 | 3.7 | 53 | 'ii |
| 13-A 3 4 5 7 8 9 | *4196 68 80 160 *178 76 2 65 39 | 1245 22 24 44 52 20 1 23 12 | 658 204 25 40 11 16 8 | 589 18 17 24 34 9 | 69 27 1 6 2 | 385 2 15 12 6 | 277 2 13 7 4 | 108 | *** | 202 | 625 13 16 20 19 7 18 6 | 8500 11000 9000 9000 10000 8000 11500 7500 8000 | 5.0 5.4 5.2 6.0 5.2 5.5 5.5 5.5 | 578 9 8 21 30 12 ••• 5 | 57 55 65 67 59 53 68 55 47 | 4.1 3.4 3.5 4.4 4.8 3.8 2.6 4.3 3.0 | 935 22 18 36 27 14 ••• 19 7 | 159 3 7 5 8 |
| 11 12 13 15 16 17 18 19 | 57 172 125 249 162 213 301 219 282 214 | 17 52 34 84 57 85 71 69 | 10 24 7 33 14 42 67 35 42 | 8 24 7 23 14 33 55 31 38 59 | 10 10 12 4 4 | 5 27 17 17 20 15 16 13 23 8 | 5 22 10 33 12 8 10 8 20 8 | 57 14 87 65 3 | | 2 1 10 9 10 2 7 6 | 12 31 19 45 21 36 54 24 41 | 8000 8500 8500 8500 9500 10000 9000 8500 7500 | 5.8 5.4 5.7 5.8 5.7 5.9 6.3 5.9 | 5 19 15 40 23 21 29 30 28 28 | 62 60 59 74 53 54 63 58 | 4.0 4.3 4.1 3.8 3.7 3.1 3.9 4.4 4.1 | 14 48 32 81 40 50 64 43 51 | 2 8 4 6 7 10 10 9 14 |
| 21 22 23 24 25 | *448 437 195 183 133 76 | 139 134 58 62 42 19 | 122 8 8 16 15 | 121 6 8 16 | 1 2 | 17 54 15 33 26 4 | 17 32 8 27 25 4 | 22 7 6 | ••• | 72 43 21 | 69 52 30 22 5 16 | 8500 8000 7500 10000 7500 8000 | 6.2 5.3 5.1 6.0 5.4 5.9 | 66 74 25 36 36 3 | 53 52 57 60 43 | 4.1 3.8 4.6 4.4 4.3 | 92 95 36 40 16 | 9 24 7 9 7 2 |
| 13-B 2 3 4 5 6 7 | *4751 278 286 *117 269 147 141 212 245 *225 | 1577 76 88 32 85 40 40 68 92 | 1393 70 88 32 80 36 34 57 89 70 | 893 44 62 21 47 32 17 35 38 43 | 500 26 26 11 33 4 17 22 51 27 | 144 6 5 4 6 11 | 90 4 | 53 2 3 2 5 6 3 | | 40 | 708 43 56 16 36 26 23 39 | 10500 10000 10000 11000 10000 9000 9500 11000 12000 | 6.6 6.2 6.1 6.8 6.4 6.9 6.8 6.9 | 828 32 31 15 49 13 16 28 59 | 57 58 57 60 52 55 50 58 55 62 | 3.6 3.8 3.2 3.7 3.4 4.9 3.2 3.9 3.3 | 1329 68 75 26 76 33 39 67 88 63 | 152 13 9 2 13 3 5 6 8 8 |
| 10 11 12 13 15 16 17 | 229 187 200 336 99 *152 222 220 180 | 62 80 71 | 53 70 88 31 47 62 57 | 43 30 43 | 9 19 27 27 | 14 5 2 12 | 3 6 2 1 | 2 1 | 1 | 11 | 39 35 39 47 18 31 32 25 28 | 11500 12500 11500 10500 | 7.0 6.7 8.1 8.2 6.4 6.2 | 53 39 | 56 55 53 57 57 57 55 53 72 56 | 3.2 3.0 3.2 4.0 4.3 4.4 3.9 3.5 2.9 | 71 64 62 75 22 40 56 75 50 26 | 11. |
| 20 21 22 24 25 26 27 | 160 102 *96 12 139 118 108 53 | 35 36 45 41 43 22 | 32 27 38 26 21 | 20 9 30 24 18 | 12 18 8 2 | 7 15 8 7 | 1 4 6 15 7 | 5 2 5 1 | | 14 | 24 14 17 3 7 | 9000 | 5.9 5.9 5.0 | 27 36 34 16 | 51 54 63 56 59 | 3.0 4.1 4.7 3.2 3.9 | 34 33 35 36 7 | 11 |
| 13-C 2 4, 5 6 7 8 10 | 135 153 143 88 109 200 | 5 52 5 52 5 52 5 52 5 52 5 52 5 52 5 52 | 33 39 42 25 25 25 37 37 | 24 35 30 25 30 47 | | 19 77 10 | 122 | 7 | * * * * * * * * * * * * * * * * * * * | 4 | 16 24 19 7 26 | 11500 10000 8000 11500 9500 | 5.9 7.0 4.8 5.6 5.2 5.5 | 33 26 32 27 27 30 24 | 58 65 60 146 54 82 | 3.4 3.9 3.6 4.3 4.5 4.5 | 43 34 26 21 18 43 | 1 |
| 12 13 14 15 17 18 20 21 | 144 100 154 355 133 164 165 | 4 45 5 5 6 5 4 14 9 | 5 25 7 1 3 3 4 9 5 4 6 2 7 | 25 1 1 1 1 1 1 1 1 1 1 1 1 1 1 1 1 1 1 1 | 3 3 20 3 1 | 20 10 20 6 7 5 31 | 18 9 20 5 5 5 5 5 7 7 8 | 2 | | 16 | 13 14 34 11 22 11 | 7500 1 7500 1 9000 1 12500 2 11000 | 6.8 | 31 35 36 36 33 33 33 33 | 58 91 57 85 60 58 61 | 4.0 3.1 4.0 4.1 4.4 3.7 4.2 | 27 10 14 79 42 44 7 | 2 |
| 22 23 24 25 26 27 | **2 8 *31 21 | 1 8 2 1 9: 0 7 | 4 · · · · · · · · · · · · · · · · · · · | 2 7 7 | 2 7 3 | . 22 | 2 22 5 15 | 3 | | | 21 | 9000 | 5.8 | 22 | 100 | 4.9 | 12 1 50 | 1 |

Pittsburgh, Pa.

Table 2.—CHARACTERISTICS OF HOUSING UNITS, BY BLOCKS: 1960—Con.

| - | | | | All housir | ng units l | by condit | ion and p | lumbing | | | | | Осси | pied hou | sing units | | | |
|--|---|---|---|---|--|--|---|---|---------|--------------------|---|---|---|---|---|--|---|--|
| | | | | Sound | | | Deterio | orating | | | Ow | ner occupie | ed | Ren | ter occup | ied | | 1.01 |
| Blocks within census tracts | Total popu- lation | Total | Total | With all plumb- ing facil- ities | l.ack- ing some or all facil- ities | Total | With all plumb- ing facil- ities | Lack some facili With flush toilet | or all | Dilap- idated | Total | Average value (dollars) | Average num- ber of rooms | Total | Average con- tract rent (dollars) | Average number of rooms | Occu- pied by non- white | or more per- sons per room |
| 28 29 30 31 32 33 35 36 | 71 23 54 25 **39 158 19 *251 169 | 29 8 21 9 45 7 59 40 51 | 4 16 9 8 31 6 21 3 | 4 15 8 8 8 6 21 3 18 | 3 | 17 4 5 14 14 22 27 | 17 4 4 1 10 1 28 22 27 | 4 | | 4 15 | 17 4 8 4 3 19 ••• 15 15 | 7500 10000 9000 7000 7500 7000 | 5.8 4.9 5.5 5.5 5.5 6.1 | 9 4 13 5 6 24 6 43 24 19 | 46 136 49 57 120 58 55 44 59 | 4.2 3.3 3.2 3.7 3.6 4.5 4.5 | 12 2 3 4 30 43 33 45 | 3 1 12 2 15 14 6 |
| 38 39 40 41 | 187 147 214 185 *184 | 59 48 59 54 45 | 17 9 3 5 | 17 9 1 2 13 | 2 3 | 37 30 27 22 31 | 24 30 20 20 28 | 13 7 2 3 | *** | 5 9 29 27 | 17 11 28 19 21 | 7500 5000 6500 7500 8000 | 5.2 4.7 5.3 5.0 5.7 | 39 36 30 34 24 | 52 52 52 45 118 | 3.8 4.1 4.3 4.0 4.6 | 37 15 56 49 28 | 11 4 14 14 9 |
| 13-D 4 6 9 10 12 13 | *5699 32 206 119 62 52 14 193 128 48 | 1769 8 79 39 20 21 5 62 40 | 1320 1 58 36 20 21 6 39 | 1125 50 35 17 19 6 37 | 195 8 1 3 2 | 412 61 3 3 5 56 1 | 311 6 21 3 3 5 46 1 | 101 | | 37 | 583 3 21 12 8 7 2 22 17 6 | 9000 9500 10000 10000 8000 9500 | 5.8 5.8 6.0 5.5 6.4 5.9 5.9 | 1141 4 56 26 11 12 3 39 23 | 54 64 62 54 61 65 | 4.2 4.0 4.4 4.2 4.2 4.4 4.4 3.7 | 1073 2 51 34 14 5 22 14 | 237 1 7 5 3 1 6 2 |
| 15 16 17 18 20 21 22 23 | **48 80 73 7 26 91 116 14 265 34 | 12 21 24 2 9 31 36 4 76 | 12 21 24 9 29 36 | 11 21 23 9 19 28 59 | 10 8 | 2 | 1 | 1 | | *** | 1 10 7 1 6 7 | 7000 9000 10000 | 5.5 5.6 5.7 6.9 | 11 11 16 8 22 28 52 | 50 46 47 67 49 | 3.6 4.0 4.6 4.5 | 42 | 2 3 12 1 |
| 25 26 27 28 30 31 32 33 | 109 95 26 **25 101 14 76 33 159 | 27 24 9 2 34 6 22 11 47 42 | 27 23 9 30 6 14 1 27 27 | 18 20 9 ••• 28 6 11 11 19 22 | 3 8 5 | 1 3 8 10 20 | 3 10 15 14 | 5 1 | ••• | 1 | 11 5 5 17 2 11 2 24 17 | 9000 11500 8500 | 4.9 5.4 4.8 6.2 5.6 6.3 6.1 | 15 19 4 16 4 11 9 23 | 50 69 60 55 60 | 4.9 4.3 4.3 4.3 | 7 5 18 1 17 5 | 5 |
| 35 36 37 38 40 41 42 43 | 246 590 | 105 79 177 | 42 95 28 26 29 | 20 115 | 10 3 5 7 9 57 | 22 67 45 46 | 32 25 5 | 20 | | 1 4 12 5 | 44 21 44 16 3 22 35 32 48 21 | 6500 8500 7000 10000 10500 9500 9500 | 5.4 5.4 5.7 5.9 5.9 5.4 6.4 | 29 90 30 62 44 126 | 56 55 56 56 56 57 66 57 61 53 57 | 4.4 3.8 4.4 4.3 3.3 3.4 3.9 | 17 59 14 92 27 93 66 126 | 10 4 17 4 13 14 33 |
| 45 47 48 49 50 | 240 188 60 | 47 78 58 25 | 46 39 57 23 | 38 33 53 23 | 8 6 4 | 27 | 22 | 5 | | | 25 | 7500 10000 9500 | 5 · 8 6 · 3 6 · 4 | 39 45 32 21 | 65 60 2 61 50 | 3.9 4.8 3.6 | 26 48 3 3 3 | 7 12 6 |
| 13-E 2 3 4 5 6 7 8 9 | 6 15 **37 59 90 10 | 1 7 8 19 21 4 | 18 | 17 16 | 1 | | 4 2 4 | | • • • • | 2 | 15 15 | 7500 7500 8500 7000 | 5.0 | | 5 56 | 3 4.7 7 5.0 | 7 15 | 1 2 4 |
| 11 12 13 14 15 16 17 18 20 | 109 32 *238 *489 170 104 103 | 25 11 16 149 149 149 26 28 | 22 27 27 28 28 28 28 28 28 28 28 28 28 28 28 28 | 12 16 18 18 18 18 18 18 18 18 18 18 18 18 18 | 9 9 9 1 1 1 2 1 1 | 120 | 3 36 3 88 | 3 32 3 32 7 2 | | 16 | 3 6 28 1 | 6500 7 6500 7 7500 8 8500 7 7500 8 8000 11000 | 5.6 5.6 5.6 5.6 5.6 5.6 5.6 5.6 5.6 | 7 1 1 2 2 3 3 4 1 1 1 1 1 1 1 1 1 1 1 1 1 1 1 1 1 | 3 2 5 | 2 4.6 11 4.4 5 3.6 4.6 4.6 9 3.6 | 2 4 4 7 10 2 2 1 10 1 1 | 1 1 2 2 3 3 3 3 3 3 3 3 3 3 3 3 3 3 3 3 |
| 21 22 23 | 1 19 |) [| 5 1 | 1 | 5 1 | | 3 3 | | | | . . | 4 | • • • • | .] | 7 5 1 •• 4 5 | . | • | 4 2 1 1 9 13 |

Table 2.—CHARACTERISTICS OF HOUSING UNITS, BY BLOCKS: 1960—Con.

| | | | | All housin | ng units | by condit | | | | | | | Оссі | ipied hou | sing units | | | |
|--|--|--|---|---|---|-----------------------------------|---|--|--|-----------------------------|---|---|---|---|--|---|---------------------------------------|---|
| Blocks | m1 | | | Sound | | | Deteri | orating | | | Ow | ner occupi | ed | Ren | ter occup | ied | | _ |
| within census tracts | Total popu- lation | Total | Total | With all plumb- ing facil- ities | Lack- ing some or all facil- ities | Total | With all plumb- ing facil- ities | Lack some facil With flush toilet | or all | Dilap- idated | Total | Average value (dollars) | Average number of rooms | Total | Average con- tract rent (dollars) | Aver- age num- ber of rooms | Occu- pied by non- white | I.0 or more per- sons per room |
| 24 25 26 | 148 *179 314 | 50 57 91 | 47 54 28 | 30 38 22 | 17 16 6 | 3 3 60 | 3 3 25 | 35 | ::: | 3 | 21 16 27 | 9000 10000 8000 | 5.6 5.2 6.1 | 27 41 57 | 54 56 60 | 3.6 3.3 3.1 | 43 52 78 | 1 3 |
| 3-H 3 4 5 6 7 9 10 | *3761 456 128 411 37 131 122 444 **91 | 1164 16 38 11 10 42 4 15 23 | 837 16 29 2 4 31 15 23 | 801 14 25 2 4 31 15 23 | 36 2 4 | 188 3 8 6 7 | 173 8 6 7 | 15 | | 139 | 763 11 30 8 6 27 15 23 | 11500 19500 11000 9000 9000 9500 16000 15000 14500 | 5.1455.4 5.455.4 5.455.4 6.15 | 345 5 7 2 4 10 | 55 71 52 59 | 4.2 4.6 3.9 4.3 | 474 | 1: |
| 12 14 15 16 17 18 20 21 | 333 *222 28 157 45 127 95 45 21 | 90 81 53 18 422 17 61 | 50 76 8 51 6 41 16 15 57 | 43 72 6 45 6 39 16 15 54 | 7 4 2 6 | 255.2115211 | 194.221122218 | 3 | | 17 | 36 41 4 20 2 34 15 10 5 | 9500 6000 6000 10500 8000 8000 6000 8500 | 5.8 4.5 9.86 4.5 5.66 5.4 | 52 36 4 32 15 6 7 4 1 28 | 51 55 46 47 57 54 | 4.1 3.8 3.9 3.5 4.2 5.1 | 56 39 23 11 35 17 3 | |
| 23 24 25 27 28 29 30 31 | 94 94 65 168 46 34 70 2 | 28 28 28 48 48 48 48 48 48 48 48 48 48 48 48 48 | 8 23 22 16 19 6 12 | 8 23 18 16 19 6 12 | 4 | 14 2 1 16 3 2 2 | 14 2 1 16 3 2 | 2 | 0 0 0 0 0 0 | 6 1 5 11 6 5 | 12 21 6 26 20 8 9 | 7500 7500 12000 12500 15500 7500 5500 | 5.8 5.13 5.9 5.9 5.7 6.1 5.6 | 16 4 21 14 4 3 1 | 51 73 52 | 4.0 3.4 4.4 | 19 8 17 33 18 5 9 | |
| 33 34 35 36 37 39 40 41 | 45 61 37 19 33 **18 10 42 32 122 | 13 15 8 6 7 4 3 8 7 39 | 2 13 2 2 7 | 2 11 2 2 7 | 2 | 5 2 4 3 | 5 2 4 3 | 0 | 0 0 0 0 0 0 0 0 0 0 0 0 0 0 0 0 0 0 | 6 2 1 8 7 | 11 10 7 5 7 | 8000 10500 9000 11000 14500 9000 | 5.3 5.2 6.4 6.4 6.0 7.4 7.0 5.8 | 1 5 1 1 1 | 54 | 3.8 | 4 11 1 2 6 7 7 | |
| 43 44 45 46 47 49 50 51 | 89 38 11 25 31 16 47 30 52 | 34 13 7 7 7 6 14 13 17 2 | 17 3 4 7 4 5 9 | 17 3 4 7 4 5 9 | | 17 3 2 1 2 4 4 | 17 3 2 1 2 4 4 | 4 0 P 0 0 0 0 0 0 | | 7 5 2 | 12 9 1 5 7 4 13 12 16 | 10500 9000 10500 13000 8000 8000 | 6.6 6.6 6.1 6.2 5.7 6.0 | 17 3 4 2 2 1 1 | 68 | 5.3 | 20 12 5 3 5 1 3 | |
| 53 56 57 58 59 60 61 62 | 16 6 33 77 41 14 24 32 69 85 | 8 3 9 21 15 5 6 8 21 28 | 8 9 21 15 5 6 8 21 28 | 8 9 21 15 5 6 8 21 28 | | | | 0 | | ••• | 5 8 20 14 5 6 8 19 28 | 18500 16500 16000 16000 17000 14000 17500 16000 | 5.4 6.1 5.8 5.8 6.5 6.5 5.9 | 1 1 | | *** | 1 | |
| 64 65 | 40 24 | 13 7 | 13 7 | 13 7 | | ::: | ••• | ::: | ::: | ::: | 11 7 | 15500 20000 | 6.0 | | ::: | ::: | | : |
| 1 2 3 4 5 8 | **5137 *179 **423 **820 185 15 369 663 75 208 | 1163 85 41 85 70 5 112 194 22 64 | 1132 84 41 67 69 5 104 194 22 | 1119 84 34 64 69 5 104 194 22 64 | 13 7 3 | 31 1 18 1 1 8 | 30 | 1 | ••• | | 788 18 14 20 17 5 84 146 21 | 27000 38000 41000 39000 39000 42000 26000 38000 27000 | 8.2 5.4 9.3 6.9 7.8 10.6 7.8 9.1 | 354 66 27 65 51 25 45 | 143 269 74 117 108 115 121 | 4.4 4.5 1.7 4.3 2.4 5.2 6.2 | 3 1 2 | |
| 10 11 12 14 15 16 17 | 209 21 37 22 21 63 13 141 *78 | | 69 5 13 7 6 22 | 69 5 13 7 6 22 | | ••• | | ••• | | ••• | 57 5 12 7 5 22 ••• 37 25 | 22000 42000 40000 42000 36000 40000 35000 32000 | 7.1 10.4 10.2 8.7 10.6 9.7 8.4 8.0 | 10 | 106 | 5.9 | | |

Pittsburgh, Pa.

Table 2.—CHARACTERISTICS OF HOUSING UNITS, BY BLOCKS: 1960—Con.

| | | | | All housin | g units | oy condit | ion and pl | umbing | | | | | Oceu | pied hou | sing units | · | ······································ | , |
|--|--|---|---|---|---|---------------------------------------|---|--|---|---|---|--|---|--|--|---|--|---|
| | ļ | | | Sound | | | Deterio | | | | Ow | ner occupi | 2d | Ren | ter occup | ied | | 1.01 |
| Blocks within census tracts | Total popu- lation | Total | Total | With all plumb- ing facil- ities | Lack- ing some or all facil- ities | Total | With all plumbing facilities | Lack some facili With flush toilet | or all | Dilap- idated | Total | Average value (dollars) | Average number of rooms | Total | Average con- tract rent (dollars) | Average number of rooms | Occu- pied by non- white | or more per- sons per room |
| 19 20 22 23 24 25 26 27 28 | **492 **348 59 55 57 36 64 93 | 64 15 30 22 17 14 16 20 23 27 | 64 13 30 22 17 14 16 20 23 27 | 64 10 30 22 17 14 16 20 23 27 | 3 | 2 | 1 | | | | 39 28 22 16 13 15 20 20 27 | 26000 35000 35000 42000 39000 39000 40000 34000 | 8.4 6.6 9.5 10.1 10.2 10.1 9.9 10.6 8.9 | 24 15 1 | 104 63 | 4.8 | | |
| 30 | *80 **97 | 22 24 | 23 | 23 | | i | i | • • • | | • | 17 | 31000 | 10.1 | 6 | 94 | 4.8 | ::: | i |
| 14-B | **3425 476 **943 345 957 120 109 153 86 130 | 1208 189 205 126 472 36 31 45 22 | 1184 189 205 108 467 36 31 452 49 | 1182 189 205 106 467 36 31 45 22 | 2 | 24 18 5 | 24 18 5 | 0 0 0 0 0 0 | | | 379 67 51 56 44 34 29 28 20 36 | 31000 39000 32000 29000 31000 30000 29000 27000 22000 | 8.4 10.0 7.9 8.8 7.9 7.9 8.2 9.0 8.8 6.5 | 808 117 151 69 417 2 16 2 | | 3.8 4.2 3.4 3.5 4.4 | 17 2 5 3 5 | 14 1 5 2 4 |
| 10 11 | 47 59 | 15 17 | 15 17 | 15 17 | ::: | ::: | ::: | ••• | *** | ::: | 10 | 28000 | 6.6 | 117 | 105 92 | 5.3 4.6 | ::: | 1 |
| 14-C 1 2 3 4 5 6 7 | *5009 94 143 189 *207 166 126 **172 67 | 1529 39 42 51 64 50 25 22 20 | 1350 33 39 51 30 37 16 7 20 | 1337 33 39 51 30 37 16 7 20 | 13 | 16B 3 3 34 13 9 11 | 164 3 3 34 13 9 | 4 | | 111 3 | 854 14 35 43 27 23 23 11 18 | 41000 | 8.0 6.9 7.5 8.8 6.3 7.5 7.5 7.5 7.9 | 614 21 6 6 36 27 2 8 | 79 92 106 101 105 | 4.1 5.0 6.2 5.3 5.8 | 1 | 13 2 1 1 1 |
| 10 11 12 13 14 15 16 17 18 | 65 134 161 142 129 167 211 179 194 | 24 41 51 47 44 53 68 58 61 | 23 36 42 47 44 53 65 57 59 | 23 36 42 47 43 53 65 57 58 28 | 1 1 | 1 5 9 3 1 2 | 1 5 9 3 1 2 | ••• | | | 15 20 22 26 23 26 28 37 33 | 21000 27000 22000 20000 32000 19500 21000 18000 | 6.3 8.0 8.4 7.2 7.5 9.1 6.6 6.8 8.2 | 79 25 18 17 26 38 18 25 | 76 96 86 101 101 89 160 | 4.1 4.5 3.9 4.5 5.3 6.0 6.1 | | 3 |
| 20 21 22 23 24 25 26 27 28 | *122 116 115 111 131 92 77 157 360 106 | 24 48 109 | 22 | 36 26 22 36 106 | ••• | 17 12 4 •••• 4 2 11 | 17 11 4 4 2 9 | 2 | | 1 3 | | 20000 24000 25000 34000 28000 31000 31000 | 8.5 8.7 9.0 7.3 8.9 8.8 | 5: | 79 91 91 133 64 114 81 | 3.7 5.0 5.9 4.3 5.2 6.0 | 1 | |
| 30 31 32 33 34 35 | 222 206 107 69 123 | 71 66 33 25 42 | 33 13 39 | 66 64 33 12 39 | 2 2 | | | 1 | • | | 25 27 17 | 18000 29000 19000 21000 18500 | 7 · 8 8 · 0 8 · 4 7 · 9 | 22 | 151 1 100 5 101 5 70 2 81 | 5 5.4 5 4.7 7 .2 5 5 .0 4 .3 | | 1 |
| 14-D. 1 2 3 4 6 7 8 9 | 143 111 *289 144 | 29 12 42 37 69 46 26 | 29 13 37 69 41 20 | 29 12 37 36 69 45 5 26 | | | 5 | | 0 0 0 0 0 0 0 0 0 0 0 0 0 0 0 0 0 0 0 | | 28 12 20 16 64 28 | 3 41000 2 36000 7 24000 5 25000 4 34000 6 11000 5 18000 | 7.3 7.0 7.1 7.0 7.6 7.6 5.8 6.3 7.4 | 1 1 1 2 | 1 3 9 8 9 5 7 6 0 7 | 7 6.: 9 4.: 3 4.: 11 4.: | 2 5 7 | 1 3 2 |
| 11 12 13 14 16 17 18 20 21 22 | 377 99 80 59 265 193 130 | 7 3: 2 2: 3 5: 5 5: 5 5: 5 5: 5 5: 5 5: 5 5: 5 5 | 3 12: 1 3 7 2: 2 2: 3 7: 5 5 5: | 3 123 1 31 1 32 1 20 20 20 3 53 5 33 | 3 | | 1 1 3 8 8 3 3 3 4 4 4 4 4 4 4 4 4 4 4 4 4 4 | | | | 1 2 1 1 4 4 4 3 2 2 | 1 3900 2 1850 6 1100 8 2300 9 1350 6 1900 2 2700 3100 2 2800 | 9.9 6.5 6.5 7.6 7.6 8.7 8.7 8.7 | 1 1 1 1 1 1 1 1 1 1 1 1 1 1 1 1 1 1 1 | 9 7 1 6 2 · · · 6 0 8 1 11 6 10 7 15 | 8 4. 4. 7 5. 5 5. 2 4. 5 4. | 22 | 5 1 3 1 |

Table 2.—CHARACTERISTICS OF HOUSING UNITS, BY BLOCKS: 1960—Con.

| | | | | All housin | g units l | oy condit | ion and pl | umbing | | | | | Occu | pied hou | sing units | | | |
|--|--|---|--|--|---|-----------------------------|---|--|---------|------------------|---|--|--|---|--|---|--------------------------------------|---|
| | Ì | | | Sound | | | Deterio | rating | | | Он | ner occupi | ed | Ren | ter occup | ied | | 1,01 |
| Blocks within census tracts | Total popu- lation | Total | Total | With all plumb- ing facil- ities | Lack- ing some or all facil- ities | Total | With all plumb- ing facil- ities | Lack some facili With flush toilet | or all | Dilap- idated | Total | Average value (dollars) | Average number of rooms | Total | Average con- tract rent (dollars) | Aver- age num- ber of rooms | Occu- pied by non- white | or more per- sons per room |
| 23 | 17 425 | 4 121 | 121 | 121 | ::: | ::: | ::: | ::: | ••• | ::: | 100 | 31000 | 8.3 | 20 | 134 | 5.9 | ••• | 1 |
| 14-E 3 4 8 9 10 11 12 | *3552 105 176 235 150 127 153 85 137 *172 | 1424 42 56 106 55 38 56 30 73 | 1312 39 54 77 50 38 52 30 73 35 | 1265 37 54 68 41 38 50 30 71 | 47 2 9 9 | 98 3 16 5 4 | 79 3 5 5 1 | 18 | 1 | 14 | 456 16 30 16 19 9 26 13 8 | 20000 10000 11500 12500 12500 14500 20000 17500 | 6.8 7.5 6.2 5.4 7.1 7.4 6.1 8.2 6.9 7.8 | 893 23 24 82 34 29 29 17 56 | 85 80 64 70 96 116 72 87 | 4.2 3.5 5.0 3.7 4.3 5.8 4.4 4.5 3.8 | 63 39 20 | 32 8 2 3 1 |
| 15 17 18 20 21 23 24 | 95 65 113 195 248 269 182 157 54 | 37 25 35 82 107 120 86 69 21 | 37 25 35 82 97 120 85 68 21 | 37 23 35 80 92 114 81 66 21 | 25642 | 10 | 10 | 0 0 0 0 0 0 0 0 0 0 0 0 0 0 0 0 0 0 | 1 | 100 | 18 10 13 27 25 21 14 23 8 | 28000 25000 16500 14500 11000 29000 17500 19500 32000 27000 | 7.8 7.2 6.5 7.0 5.9 8.1 6.3 7.7 7.4 | 17 13 21 49 75 93 69 42 11 | 106 101 98 80 85 85 106 115 | 4.8 5.6 4.4 4.2 3.8 4.4 6.5 5.5 | 1 | 1 2 1 2 2 1 +++ |
| 25 26 27 28 29 31 | 101 68 182 *173 234 14 | 35 25 70 81 88 6 | 35 25 49 66 88 6 | 35 25 49 64 88 6 | 2 | 21 15 | 19 | 2 | ••• | *** | 28 21 29 13 38 | 33000 36000 18500 16000 11500 | 6.7 7.6 6.8 6.7 5.4 | 6 4 39 58 50 4 | 152 76 82 80 | 5.7 3.5 3.8 4.0 | 1 | 1 3 1 |
| 14-F 2 3 4 5 6 9 | *4645 42 **63 128 *248 151 **49 64 273 *304 | 1532 11 15 58 78 47 15 23 86 | 1404 10 12 58 78 47 15 23 85 | 1380 10 12 58 78 47 15 23 85 | 24 | 121 | 111 3 | 10 | ••• | 7 | 952 8 8 19 70 41 11 15 66 | 22000 14000 17000 23000 26000 25000 33000 23000 29000 35000 | 7.3 7.3 7.5 7.2 7.5 6.5 8.2 | 515 3 7 35 6 5 3 7 16 | 125 | 4.7 4.6 3.3 5.3 4.2 4.6 4.9 5.0 | 1 | 38 |
| 11 12 13 14 15 16 17 18 | 50 73 *88 167 162 102 59 444 33 | | 16 22 25 40 26 21 20 92 92 | 16 22 25 38 24 17 20 88 9 | 2 2 4 | 1 14 8 25 | 25 | 1 | | | 15 21 15 29 26 21 19 77 7 | 14000 12500 16500 21000 12000 21000 | 7.4 7.6 6.7 6.6 7.5 7.4 | 1 9 12 14 6 1 37 2 | 78 81 86 ••• 68 | 4.6 4.6 4.2 4.7 | | 55 1 9 |
| 25 26 27 28 30 31 33 | 41 141 122 83 95 35 386 | 34 14 57 42 31 33 15 | 23 10 54 42 31 20 13 | 22 9 54 40 31 18 11 | 2 2 2 | 11 | 6 4 3 8 2 | 1 2 | | 2 | 19 16 16 17 7 | 11500 13000 10000 11000 11000 16500 | 8.1 8.2 6.6 6.8 5.4 6.5 6.6 | 20 12 6 31 21 12 14 7 86 | 69 72 98 75 68 70 68 88 | 3.9 4.0 5.2 4.7 3.9 4.6 4.7 5.1 | 1 | 2 |
| 37 38 41 42 43 45 46 47 | 86 82 70 146 54 220 | 24 29 28 58 58 73 | 24 29 28 58 26 71 10 | 24 29 28 58 28 71 10 | ••• | 1 | 1 | | | 1 | 18 18 30 57 9 | 22000 15500 14500 13000 5 30000 25000 19500 | 7.4 6.3 5.9 5.9 8.6 7.7 6.3 7.5 | 36 10 9 27 19 14 1 | 89 82 76 85 102 | 6.3 5.1 5.0 4.9 4.2 4.9 | | 1 |
| 14-G 2 3 7 8 9 10 | 364 *206 133 135 235 236 266 | 159 66 78 78 78 78 78 78 | 132 5 52 4 44 4 44 5 64 6 65 5 5 | 127 52 34 42 76 65 83 55 | 2 2 2 2 3 3 3 3 3 3 3 3 3 3 3 3 3 3 3 3 | 25 | 25 | 7 | • • • • | 2 | 35 34 35 35 36 36 36 | 21000 4 24000 5 31000 7 23000 3 27000 6 39000 4 18500 | 7.1 7.8 7.8 7.2 7.8 8.2 8.0 7.0 | 115 32 10 41 30 55 | 96 90 101 101 108 108 108 | 4 4 4 4 5 4 5 5 6 5 4 5 5 6 5 6 6 6 6 6 | | 1 1 2 2 3 |
| 13 14 15 16 | . 11 | 9 34 | 6 2 | 6 26 | 5 | | • ••• | | | : ::: | 3: | 30000 31000 | 7.5 | | 2 112 | | : :: | : ::: |

Pittsburgh, Pa.

| | | | 7 | All housi | ng units | by condit | ion and p | lumbing | | | | | Оссі | ipied hou | sing units | | | |
|--|---|--|---|---|---|---------------------|---|---|--------|------------------|---|---|---|---|---|--|--------------------------------------|---|
| Blocks | | | | Sound | | | Deteri | orating | | | Ov | vn er occupi | ed | Ren | ter occup | ied | | 1,01 |
| within census tracts | Total popu- lation | Total | Total | With all plumb- ing facil- ities | Lack- ing some or all facil- ities | Total | With all plumb- ing facil- ities | Lack some facil With flush toilet | or all | Dilap- idated | Total | Average value (dollars) | Average number of rooms | Total | Average con- tract rent (dollars) | Average number of rooms | Occu- pied by non- white | or more per- sons per room |
| 17 18 19 20 21 23 24 25 30 | 123 331 850 784 432 420 278 427 251 88 | 32 112 424 347 204 169 81 147 104 | 32 110 424 341 204 169 81 147 104 | 32 110 420 334 204 167 81 147 104 | 4 7 2 | 5 | 2 4 | 1 | | 1 | 13 47 35 21 21 68 61 83 37 | 21000 17000 21000 18500 25000 25000 18500 16000 17000 7500 | 7.7 5.2 5.5 5.8 6.4 6.3 6.1 4.7 | 19 64 335 321 182 94 19 62 65 | 113 99 98 107 135 98 101 97 105 36 | 4.6 4.6 4.8 4.3 5.3 5.5 4.5 3.5 3.5 3.5 | 10 3 1 2 | 1 2 7 2 |
| 31 32 34 37 43 | 8 74 111 208 94 41 | 2 20 28 67 23 11 | 6 8 61 9 | 6 8 59 9 | 2 | 12 16 6 10 | 12 14 6 10 | 2 | ••• | 2 4 7 | 12 18 49 18 | 8500 6500 23000 5000 | 5.7 5.7 6.7 4.8 5.2 | 8 10 12 5 | 43 53 103 | 4.6 4.8 4.5 3.8 3.4 | | 2 6 2 7 3 |
| 14-H 2 3 4 5 6 7 8 | *5869 4 35 102 50 140 32 270 *251 156 | 1875 10 35 14 43 13 114 87 | 1846 10 35 14 41 13 108 87 | 1822 10 35 14 37 12 108 82 51 | 24 | 24 | 24 | | | 5 | 1089 27 9 33 7 27 42 34 | 23000 38000 30000 28000 30000 29000 13500 19000 19500 | 7.2 8.0 7.6 10.6 10.2 9.9 6.6 6.6 8.1 | 735 4 4 6 6 87 45 | 95 100 90 80 129 | 4.4 4.2 3.3 3.5 3.7 4.2 | 10 | 28 |
| 10 11 12 13 14 15 16 18 | 138 81 121 233 *320 365 172 135 136 | 49 22 37 89 102 119 52 39 33 | 49 21 37 80 101 119 52 39 | 49 21 37 76 100 119 52 39 | 4 | 8 | 8 | 0 | | 1 | 33 20 21 22 45 64 35 39 | 23000 28000 28000 26000 19500 32000 29000 36000 37000 | 7.7 8.8 9.2 6.5 6.9 8.3 7.5 8.1 8.3 | 13 14 64 63 52 16 | 88 87 76 97 100 128 | 3.8 4.7 3.9 4.6 3.8 6.2 | 2 | 2 1 2 1 |
| 20 21 22 24 25 26 27 28 | 46 46 151 355 *321 197 204 21 180 167 | 129 45 106 97 64 55 57 56 | 12 19 42 105 97 62 55 56 56 | 12 19 404 97 65 55 54 53 | 2 1 | 3 1 2 | 3 1 2 2 | | | | 8 33 63 21 34 33 43 | 18000 18500 19000 18500 19000 23000 17500 16500 | 5.9 7.2 7.1 6.8 6.5 6.3 6.7 6.4 | 45 45 32 39 21 22 12 8 | 84 89 112 76 79 97 128 77 | 4.7 5.1 4.6 3.7 4.2 5.4 3.2 3.5 | 1 | 1 4 1 3 3 1 2 |
| 30 31 32 34 35 36 37 | 158 114 110 161 287 133 49 266 155 | 51 316 52 52 41 18 42 | 51 30 52 52 92 41 18 84 | 51 30 36 52 92 41 18 83 40 | 1 | 1 | 1 | 0 1 0 0 0 0 0 0 0 0 0 0 0 0 0 0 0 0 | | 2 | 39 24 25 30 33 20 15 50 36 | 16000 20000 18000 16500 13500 15500 15500 20000 36000 | 6.1 6.6 6.8 6.5 6.6 6.5 5.7 6.2 7.1 | 12 79 20 55 21 2 32 6 | 92 84 84 132 90 131 | 4.8 5.1 5.0 5.0 5.4 6.0 6.0 | | 1 |
| 14-1 | *5887 713 91 **127 281 214 177 494 129 | 1900 239 26 27 95 66 60 259 72 48 | 1839 228 26 27 95 66 60 257 71 | 1818 228 26 27 93 66 251 71 47 | 21 | 58 8 | 55 8 | 3 | | 3 3 | 1082 104 26 16 47 51 14 4 | 21000 21000 29000 25000 18000 19500 38000 | 6.5 6.1 7.6 7.1 5.6 6.6 | 773 125 10 47 13 55 240 66 43 | 102 114 122 100 100 103 106 92 | 4.19 7.07 4.16 5.19 | 2 | 49 10 2 8 2 2 |
| 12 13 14 15 17 18 19 20 | 76 23 193 93 54 296 155 118 72 | 25 53 23 149 50 25 25 45 | 25 8 53 23 14 89 50 25 12 28 | 25 8 53 23 14 89 50 25 12 | | 11 17 | 11 | | | | 16 6 39 19 11 75 28 20 17 16 | 18000 18000 22000 35000 24000 24000 19000 22000 21000 | 6.6 7.5 7.6 8.7 8.1 6.6 6.0 7.7 7.4 | 9 2 13 4 3 13 20 5 6 25 | 94 112 97 82 116 99 | 5.6 5.8 5.7 4.3 5.0 5.8 4.6 | | 1 4 4 |
| 22 23 24 26 27 28 29 31 32 | 149 201 186 40 40 221 168 232 644 233 | 44 548 12 67 59 188 62 | 41 58 48 12 97 36 59 182 | 41 58 48 10 9 65 36 59 181 | 2 | 3 | 9 | 1 | | ••• | 40 54 41 10 8 59 33 54 163 | 19000 19000 21000 20000 18500 18500 26000 22000 21000 | 6.4 6.4 6.6 7.1 7.0 6.4 6.3 6.7 6.0 | 4272 32524 6 | 107 107 86 122 105 | 6.0 6.0 6.0 4.6 5.0 | 1 | 1 3 2 |

Table 2.—CHARACTERISTICS OF HOUSING UNITS, BY BLOCKS: 1960—Con.

| | | | | All housir | g units | by condit | ion and pl | umbing | | | | name () | Оссі | ipied hou | sing units | | - | |
|--|--|--|--|--|---|-----------|---|---|--------|------------------|---|---|--|---|---|--|---|---|
| | ļ | | | Sound | | | Deterio | rating | | | Ow | ner occupi | ed | Ren | ter occup | ied | | 1.01 |
| Blocks within census tracts | Total popu- lation | Total | Total | With all plumb- ing facil- ities | Lack- ing some or all facil- ities | Total | With all plumb- ing facil- ities | Lack some of facili With flush toilet | or all | Dilap- idated | Total | Average value (dollars) | Average number of rooms | Total | Average con- tract rent (dollars) | Aver- age num- ber of rooms | Occu- pied by non- white | or more per- sons per room |
| 34··· 35··· | 41 168 | 12 49 | 11 49 | 8 47 | 3 2 | | ::: | | *** | ::: | 9 42 | 18000 19500 | 7•6 6•5 | 3 6 | 72 | 4.7 | ::: | 1 2 |
| 14-J 2 3 4 5 8 9 | 1339 82 127 86 121 65 93 17 83 | 459 28 45 243 243 30 18 | 459 28 45 243 23 43 9 30 18 | 457 28 45 24 43 23 43 7 30 | 2 | | | ••• | | ••• | 329 21 23 15 29 15 7 3 29 | 17000 15500 14000 15000 15000 13000 19500 17500 | 6.7 6.2 6.8 7.4 7.0 7.9 5.9 | 121 7 22 8 14 7 32 6 | 82 71 66 83 83 86 84 66 | 4.5.80 4.4.4 4.1.5 | | 7 1 3 1 **** 2 |
| 11 12 13 14 15 16 17 18 | 71 10 21 28 49 40 38 54 38 | 20 3 8 10 16 12 10 18 9 | 20 8 10 16 12 10 18 9 | 20 8 10 16 12 10 18 9 | | *** | | | | *** | 18 5 10 11 10 9 18 8 | 17500 22000 18000 18000 20000 31000 14500 19500 | 7.0 6.2 6.6 5.9 7.1 7.4 6.3 6.6 | 2 5 2 1 | | 4.4 | | |
| 21 22 24 25 26 27 28 29 | 31 14 13 32 30 60 33 | 11 5 4 7 14 23 12 3 | 11 5 7 14 23 12 | 11 5 7 14 23 12 | | ••• | ••• | 0 0 0 0 0 0 0 0 0 0 0 0 0 0 0 0 0 0 | ••• | *** | 11 4 5 12 19 12 | 17500 21000 13500 16000 14000 | 7.2 7.6 6.1 6.1 6.0 | 2 4 | | ••• | *** | *** |
| 14-K 7 9 10 11 15 16 18 | 2128 103 108 37 11 140 76 35 136 | 23 8 35 | 40 23 8 35 | 8 40 23 8 | 1 | 21 | 21 | 0 | | 1 | 509 29 24 8 29 15 8 29 | 16000 15500 13000 16000 12000 13000 14000 12500 | 5.8 5.6 5.7 5.9 6.2 5.8 6.3 5.7 | 82 3 12 12 12 8 | 46 64 46 | 4.6 3.8 4.3 3.3 4.5 5.3 | | 41 1 1 1 4 4 4 6 |
| 20 · · · 21 · · · · 22 · · · · 23 · · · · 24 · · · · 25 · · · · 26 · · · · 27 · · · · 28 · · · · 30 · · · · · 30 · · · · | 133 72 51 61 78 73 57 35 55 | 20 16 17 22 20 16 8 | 20 16 17 22 20 16 8 | 20 16 17 22 20 16 8 | | ••• | | | | | 29 20 16 17 21 19 15 8 11 | 15000 14500 14500 14500 13500 13000 12000 23000 17500 | 5.8 5.5 5.4 5.4 6.6 5.5 | 1 1 1 1 5 | ••• | 4.6 | | 2 1 1 1 1 2 |
| 33 35 38 39 40 | 54 84 196 | 1 14 24 56 | 13 24 55 | 8 13 24 55 | | | | ••• | | ••• | 8 8 12 24 49 67 | 13500 27000 27000 21000 | 5.6 6.6 6.3 | | 89 | 6.0 | *** | |
| 15-C 2 3 4 5 6 7 9 | 133 45 113 104 58 43 22 | 3 12 3 13 3 13 3 13 3 13 | 2 | 9 4 5 25 21 21 9 4 4 22 | 5 | 15 | 15 5 7 4 4 5 12 4 12 2 | 45 6 1 | 3 | 1 2 | 14 8 29 17 12 9 | 8000 6000 7000 10000 5000 9000 16000 | 6.0 4.9 5.2 5.2 4.7 5.6 5.6 | 2235 | 35 3 41 41 48 5 | 3-6 4-4 4-6 | 25 | 7 3 5 5 1 |
| 12 15 17 18 20 21 24 25 | *216 *216 *185 *125 | 21 25 25 25 35 45 35 35 35 36 | 8 2: 3 1: 0 1 1 1 1 2: 7 1: 6 1: 9 2: | 2 22 2 10 9 1 1 1 1 15 2 12 8 11 | | 2 3 | 1 26 5 19 5 3 8 18 5 5 | 16 2 | ••• | 122 | 12 22 30 6 | 12000 8000 6500 7000 6500 9500 | 5.6 5.9 5.9 5.2 5.5 5.3 5.3 | 28 | 64 1 3 3 3 3 3 3 5 5 5 7 . | 3.6 3.2 3.4 3.4 | 7 + • • • • • • • • • • • • • • • • • • | 1 1 1 1 1 1 1 1 1 1 1 1 1 1 1 1 1 1 1 |
| 27 28 31 32 33 | **8 *8 32 | 3 2 8 2 5 8 | 3 1 9 1 7 8 6 2 | 3 1: 3 1: 5 8: | 5 | 1 | ס (ס | 6 | • • • | | 7 | 18000 | 6.1 6.0 5.8 6.0 | 22 | 9 60 2 48 5 60 | 3 3 6 5 5 1 1 4 2 | 5 | |

Pittsburgh, Pa.

Table 2.—CHARACTERISTICS OF HOUSING UNITS, BY BLOCKS: 1960—Con.

| | | | | All housin | ng units | by condit | ion and p | umbing | | | | | Occu | ipied hou | sing units | H. (ALM 1997) Part | | |
|--|--|---|---|---|---|--|---|--|--------|-------------------------------|---|---|---|--|---|---|--------------------------------------|---|
| Di 1 | | | | Sound | | | Deterio | orating | | | Úw | ner occupie | ed | Ren | ter occup | ied | | 1.01 |
| Blocks within census tracts | Total popu- lation | Total | Total | With all plumb- ing facil- ities | Lack- ing some or all facil- ities | Total | With all plumb- ing facil- ities | Lack some facil With flush toilet | or all | Dilap- idated | Total | Average value (dollars) | Aver- age num- ber of rooms | Total | Average con- tract rent (dollars) | Average number of rooms | Occu- pied by non- white | or more per- sons per room |
| 15-D 7 9 10 11 12 14 16 17 | 2117 88 24 32 37 68 238 337 157 229 | 650 26 12 8 13 23 75 102 53 66 | 437 1 1 4 5 19 47 79 51 62 | 426 1 1 4 5 19 47 79 50 62 | 11 | 163 25 11 4 8 4 28 23 24 | 150 20 11 4 6 4 28 23 4 | 12 | 1 | 50 | 415 11 8 4 5 11 44 78 44 | 6500 9500 9000 7000 7500 5500 6500 6000 | 55.1 5.60 5.4 5.6 5.7 5.6 5.7 5.7 | 218 14 3 4 8 11 30 22 85 | 68 34 40 40 45 51 56 132 | 4.6 4.6 3.6 3.1 4.4 4.5 4.6 | 9 | 105 6 1 2 6 11 18 5 |
| 18 19 20 21 22 23 | 178 154 173 78 88 96 140 | 60 48 50 27 20 28 39 | 60 32 24 6 17 18 | 60 29 23 5 17 18 6 | 3 1 1 | 7 13 11 2 7 14 | 13 8 2 7 14 | 3 | *** | 9 13 10 1 3 14 | 42 30 27 11 16 22 21 | 7000 7000 5500 5000 6500 6500 5500 | 4.9 5.4 4.9 5.2 | 17 17 20 11 4 6 | 128 45 47 36 ••• 41 44 | 4.6 3.5 4.3 3.5 4.7 4.3 | | 6 8 9 4 7 7 7 |
| 15-F 2 3 4 5 8 9 10 11 | *4498 106 142 53 67 82 68 97 99 | 1300 30 46 15 22 38 19 29 32 | 1205 29 45 14 20 22 16 23 23 | 1127 29 35 13 14 19 15 19 20 | 78 10 16 3 14 3 | 91 1 2 16 3 6 9 | 78 1 1 2 11 3 5 6 | 12 | 1 | 4 | 893 22 26 7 8 10 9 19 22 | 10500 13500 6500 12000 9500 8000 6500 | 5.7 6.0 4.8 5.7 6.0 4.4 6.0 5.2 4.0 | 373 8 19 8 11 27 9 10 9 | 51 52 46 51 35 30 41 29 | 4.1 5.0 3.1 4.6 4.1 2.8 4.1 4.2 4.8 3.7 | 24 7 | 142 12 14 15 14 14 14 14 14 14 14 14 14 14 14 14 14 |
| 14 15 16 17 18 19 20 21 22 | **18 42 23 68 45 57 39 91 34 73 | 11 5 20 16 14 12 24 8 24 | 11 5 20 16 14 12 24 8 24 | 10 5 20 14 12 12 24 8 | 2 2 | | | | ••• | | 7 4 20 8 5 11 18 6 | 6000 9500 8500 14000 13000 12000 | 5.7 6.3 5.1 5.8 6.3 7.2 | 4 1 8 9 1 6 2 | 65 55 51 62 | 4.9 5.1 4.3 | | 1 1 1 1 2 |
| 24 25 26 27 28 29 30 31 32 | 35 69 **42 87 116 94 253 316 232 | 11 20 8 25 33 33 70 89 73 | 25 33 33 70 88 65 | 25 25 31 24 69 80 65 | 2 9 1 8 | 1 6 5 | 1 6 5 | | | 2 | 5 12 7 23 21 23 46 66 40 | 10000 8500 11500 8000 9000 8500 11500 9000 6000 | 6.238225 5.8225 6.15 6.15 | 6 8 1 2 12 7 23 23 32 9 | 61 38 62 78 | | | 1 1 2 4 1 8 9 7 5 |
| 34 35 36 37 38 40 41 42 | 200 102 52 60 51 84 115 33 90 | 55 24 15 16 16 22 35 7 26 | 22 35 7 25 | 33 20 14 16 16 22 35 7 21 | 10 | 11 | 9 3 1 | 2 | | 1 | 41 21 13 14 9 20 21 6 21 | 13500 12000 11500 14000 10500 | 5.1 5.5 5.9 5.7 6.5 5.5 5.5 5.6 | 14 2 1 6 2 . 11 5 | 53 67 | 3.7 | | 10 5 2 2 1 2 2 3 3 |
| 44 46 47 48 50 51 52 | 100 182 140 101 67 126 89 63 19 | 28 41 41 26 20 29 25 19 6 | 41 41 26 20 29 25 19 | 18 | 1 | | ••• | | | *** | 19 32 31 25 18 22 22 15 6 | 11000 11500 12000 13000 10000 11500 14500 | 5.7 5.3 | 10 10 1 2 | 60 | 5.3 4.3 4.5 | | 25 23 73 1 |
| 54 • • • 55 • • • | 24 62 | 8 20 | | | | | H | ::: | *** | | 19 | | 6 • 4 5 • 9 | ••• | | 1 | | 1 |
| 15-G 5 6 7 8 9 10 11 | 8140 126 92 94 151 52 83 130 80 | 44 30 31 46 15 23 37 | 44 30 31 42 14 23 37 | 44 30 29 39 14 20 37 | 2 3 | 44 | 4 | | • • • | | 34 23 9 29 7 13 19 | 17000 17000 15000 8000 12500 7500 12500 | 5.7 6.0 7.4 5.8 5.9 6.2 6.5 | 15 15 16 | 103 131 60 95 41 47 65 | 5 - 1 6 - 2 7 - 3 - 3 7 - 5 - 1 7 - 5 - 1 8 - 4 - 3 8 - 4 - 3 | | 1 3 3 2 |
| 14 15 16 17 | 471 191 113 | 144 69 42 | 144 61 35 | 144 57 35 | 4 | 77 | 7 7 | | | 1 | 118 | 18500 18000 16000 | 6.0 6.6 5.8 | 26 34 | 92 | 5 · 1 2 · 5 · 0 4 · 5 | 3 | 2 |

| | | | | All housin | g units | by condit | ion and p | lumbing | | | | | Oceu | ipied hou | sing units | | | |
|--|---|--|---|---|---|---------------------------------------|---|---|---|------------------|---|---|---|--|---|---|---------------------------------------|---|
| . | | | | Sound | | | Deteri | orating | | | Ov | ner occupi | ed | Ren | ter occup | ied | | |
| Blocks within census tracts | Total popu- lation | Total | Total | With all plumb- ing facil- ities | Lack- ing some or all facil- ities | Total | With all plumb- ing facil- ities | Lack some facili With flush toilet | or all | Dilap- idated | Total | Average value (dollars) | Aver- age num- ber of rooms | Total | Average con- tract rent (dollars) | Aver- age num- ber of rooms | Occu- pied by non- white | 1.01 or more per- sons per room |
| 19 20 21 23 24 25 27 28 | 222 169 147 2036 206 156 158 57 | 66 63 39 55 68 61 59 51 16 26 | 65 639 55 644 39 49 11 26 | 619 619 55 647 99 26 | 2 2 | 13 20 2 5 | 1 13 20 2 5 | | | 4 | 47 423 45 49 31 29 43 10 | 14500 14500 16000 14000 12000 15000 14000 16500 16500 | 5.0 6.1 5.8 5.8 5.2 6.0 6.0 | 18 19 16 10 19 27 29 7 | 80 73 99 131 81 79 77 91 54 | 4.24.65 4.4.65 4.4.65 4.5.65 4.5.65 4.65 4. | 1 | 2 2 2 1 1 1 1 1 1 1 1 1 1 1 1 1 1 1 1 1 |
| 29 30 31 32 34 35 36 37 | 133 41 102 115 111 21 52 39 | 41 20 12 36 31 35 7 15 11 22 | 40 20 12 36 30 35 7 15 11 22 | 40 20 12 36 29 35 7 15 11 | 1 | 1 | 1 | | 0 | | 35 12 10 25 25 23 4 12 10 22 | 11500 13000 12500 9500 14000 10500 14000 17500 | 5.9 7.2 6.2 5.2 6.9 6.0 5.9 | 6 8 2 10 6 11 5 3 | 68 163 71 131 167 | 4.5 3.6 4.4 4.2 4.4 | 1 | • • |
| 40 41 42 43 45 46 47 48 | 36 260 114 103 55 12 59 64 19 | 8 72 33 31 16 5 17 18 8 18 | 8 72 33 31 16 5 17 18 8 | 8 72 33 29 15 5 17 17 8 | 2 1 | ••• | 0.0 | | | *** | 8 56 31 27 15 4 15 7 18 | 12500 19500 16500 18500 14000 15500 14000 11000 | 6.5 5.9 5.6 6.0 6.1 5.7 5.6 6.1 | 15 | 129 | 545 | | • • |
| 49 50 51 52 53 55 56 57 | 32 72 68 93 37 24 250 222 97 243 | 10 23 22 28 10 11 79 64 26 | 10 22 20 28 4 11 67 56 26 | 10 18 18 26 4 11 57 47 25 48 | 10 9 10 | 1 1 1 6 12 8 | 1 1 1 6 10 8 | | | 1 | 8 20 14 22 8 3 53 49 25 43 | 11000 12500 12000 11500 12000 12000 15000 11000 | 6.0 6.3 5.7 5.9 6.6 5.9 5.7 6.3 | 2 8 5 2 8 25 14 1 20 | 65 67 82 86 68 | 5.4 5.8 5.5 3.5 5.0 | * * * * * * * * * * * * * * * * * * * | |
| 59 61 62 63 65 65 66 | 26 17 41 59 98 223 22 233 63 | 6 5 12 13 28 62 8 77 20 23 | 6 5 12 13 23 53 8 72 19 | 6 5 12 13 19 51 8 67 19 22 | 4 2 | 5 9 | 3 9 5 | 2 | **** *** *** *** *** *** | ••• | 5 5 11 11 17 39 4 28 13 | 16500 20000 21000 16500 13000 11000 13500 20000 14000 | 6.0 5.6 6.1 5.9 5.4 6.2 6.3 5.7 6.4 | 1 1 2 9 22 4 46 7 | 76 75 105 | 4.1 4.1 4.4 4.4 5.7 | | ••• |
| 69 70 71 72 73 74 | 79 70 181 86 26 139 168 | 26 24 53 28 8 36 42 | 26 19 51 26 8 36 42 | 24 8 36 | 3 2 | 5 2 2 | | ••• | ••• | *** | 11 8 17 24 7 36 39 | 18500 11500 11500 14500 18000 18000 17500 | 7.1 6.5 6.4 5.6 5.6 6.1 6.2 | 15 13 35 1 | 76 53 55 | 4.1 | * * * * * * * * * * * * * * * * * * * | |
| 15-EA 2 3 4 6 7 8 9 | **2078 5 107 92 238 38 44 55 247 | 66 11 14 15 61 | 25 66 11 14 | 30 25 66 11 13 12 | 23 | 13 | 3 | ••• | ••• | 2 | 351 17 12 54 2 13 13 46 | 10500 4500 7000 9500 11000 6500 | 5.8 4.1 4.0 5.8 5.4 5.9 | 116 15 17 11 8 1 2 12 | 49 | 4.3 4.2 3.8 4.3 4.0 4.6 3.8 | | ** |
| 11 12 13 14 15 16 17 18 20 | 194 78 38 88 96 17 65 29 | 25 12 27 27 27 4 21 9 | 25 12 27 27 27 21 | 21 12 27 21 21 | 6 | 0 0 0 0 0 0 0 0 0 0 0 0 0 0 0 0 0 0 0 | | ••• | | | 47 17 10 23 21 13 8 | 14000 11500 14000 11000 10000 10500 14000 | 6.1 6.5 6.6 5.5 5.1 6.0 | 11 8 2 2 6 5 | 67 59 | 4.3 3.9 4.0 5.2 | | ••• |
| 22 15-EB 1 2 | **420 4135 2463 1672 | 985 581 | 908 504 | 907 | | 76 76 | 76 76 | | *** | 1 1 | 9 6 3 | | 3.8 | 966 571 395 | 56 | 4.2 | | 1.9 |

Pittsburgh, Pa.

| | | | | All housin | g units | by condit | ion and p | lumbing | | <u> </u> | | | Осси | pied hou | sing units | | | |
|--|---|---|--|--|-------------------------------------|---|---|---|------------------------------|--------------------------|--|---|--|---|--|---|-----------------------------|--------------------|
| | | | | Sound | | | Deterio | orating | | | Ow | ner occupi | ed | Ren | ter occup | ied | | 1.01 |
| Blocks within census tracts | Total popu- lation | Total | Total | With all plumb- ing | Lack- ing some or all | Total | With all plumb- ing | Lack some facil | or all | Dilap- idated | Total | Average value | Aver- age num- ber | Total | Average con- tract | Aver- age num- ber | Occu- pied by non- | or more per- |
| | | | | facil- ities | facil- ities | | facil- ities | With flush toilet | No flush toilet | | | (dollars) | of rooms | | rent (dollars) | of rooms | white | per room |
| 15-EC 2 3 4 5 6 9 13 | *6186 180 45 97 9 6 4 139 24 88 | 1911 49 13 23 2 2 2 3 37 6 22 | 1386 322 10 20 33 4 | 1265 32 10 20 31 4 | 121 | 427 17 3 3 | 345 17 3 3 | 82 | | 98 | 1045 32 13 21 30 5 | 8500 12000 11000 11000 7500 6500 5000 | 8256 · · · 825 5655 · · · · · · · · · · · · · · · · · · | 806 17 2 | 48 60 51 | 3.9 | 147 | 212 |
| 14 15 16 17 18 20 21 23 | 30 88 49 244 502 18 88 82 *102 | 9 27 16 145 145 28 24 32 59 | 7 26 14 64 94 2 19 22 28 | 7 26 14 57 87 2 18 19 17 | 7 7 7 1 3 | 2 1 2 6 36 3 7 2 41 | 2 1 2 5 5 5 5 2 2 9 | 1 3 4 2 12 | *** *** *** *** *** *** *** | 1 15 2 | 8 24 14 43 85 1 15 16 | 7000 8000 6000 8000 7500 6500 8000 13000 | 5.1 6.0 5.7 4.9 5.5 5.5 6.7 | 1 2 2 2 5 4 1 2 9 15 45 | 51 54 60 51 51 | 4.1 3.7 4.5 4.1 | 15 | 26 |
| 24 25 26 27 28 29 33 34 | *116 **70 73 108 11 8 6 3 12 | 43 38 20 33 6 3 2 | 23 4 10 33 4 | 17 4 10 33 4 | 6 | 15 34 10 | 10 18 10 | 5 16 | **** *** *** *** *** *** *** | 5 | 4 5 20 24 3 | 7000 8500 | 4.0 5.0 5.0 | 36 28 9 1 | 52 44 71 | 3.8 | 1 | |
| 36 39 41 42 43 45 46 | 7 20 6 257 147 180 70 110 105 **73 | 2 5 2 77 48 60 23 32 46 16 | 63 7 26 23 31 46 16 | 59 7 22 19 25 46 | 1 4 4 4 6 | 23 23 34 | 2 13 23 30 | # * * * * * * * * * * * * * * * * * * * | | 1 18 | 56 10 6 12 19 19 | 12500 | 5.8 6.0 7.0 6.2 7.2 6.1 6.3 | 20 36 53 11 12 24 | 51 55 45 68 53 32 | 5.3 3.7 4.4 4.5 3.5 3.3 | 2 | ••• |
| 49 51 52 53 54 55 56 59 | 365 20 64 82 152 *117 74 188 351 200 | 111 4 21 28 47 38 28 57 87 | 104 19 25 47 37 24 57 81 | 89 14 22 47 33 13 54 76 | 15 5 3 ••4 11 3 5 | 7 2 3 1 4 5 29 | 7 2 3 3 1 4 | | | 1 15 | 71 15 17 40 25 14 43 | 11000 11500 12500 10000 10500 8500 | 5.8 5.6 5.9 6.9 6.2 6.1 6.1 6.2 | 38 9 7 13 13 12 32 | 36 54 53 | 4.3 | | 1 1 |
| 60 61 63 64 65 65 | 307 84 87 77 42 227 217 176 | 81 | 24 53 | 53 32 24 20 14 21 53 | 7 | 39 6 34 6 | 25 6 | 14 | | 23 | 41 7 15 19 12 15 48 29 | 6500 6500 7000 9000 8500 6500 | 5.4 5.3 5.4 5.9 5.2 5.1 4.7 6.8 | 63 222 9 1 2 64 12 | 38 43 39 58 | 3.9 4.9 3.2 4.2 | 51 51 | |
| 16-A 10 12 13 14 16 17 18 | *4349 124 *168 20 90 **255 28 *150 160 **215 | 47 8 33 50 8 47 57 | 14 26 5 12 | 22 5 10 7 | 133 5 4 4 2 3 | 24 3 32 33 | 19 8 7 13 2 28 27 | 7 11 1 4 | | 7 5 3 14 | 526 14 24 10 21 5 24 21 | 10500 7000 7000 7000 6500 7000 | 5.3 5.4 6.0 5.5 4.8 5.1 | 19 20 4 22 27 3 21 | 55 51 52 42 46 32 | 4-2 4-8 4-0 3-0 4-0 2-9 | 1 | ••• |
| 20 · · · · 21 · · · · 22 · · · · 23 · · · · 24 · · · · 25 · · · · 26 · · · · 27 · · · · 28 · · · · 29 · · · · · 29 · · · · | *238 253 273 *134 258 *306 *126 271 *204 | 112 111 40 95 110 38 88 | 21 53 29 42 88 18 28 | 42 23 28 66 18 25 | 11 6 14 22 | 76 42 10 52 22 20 49 | 38 17 6 33 15 15 40 | 39 25 4 19 7 5 | | 16 1 1 11 37 | 18 21 34 57 9 | 7500 7500 7500 7500 7500 7000 6500 6500 | 5.60 5.1 4.6 4.8 5.0 4.7 | 74 83 18 59 45 27 31 | 37 38 39 40 37 40 37 40 37 | 2.4 3.6 4.2 3.3 7 3.7 3.7 3.7 3.7 | | |
| 30 31 32 33 40 42 | 173 4 126 85 79 38 | 64 1 41 27 29 14 25 | 36 9 11 17 6 | 29 5 9 13 6 | 7 4 2 4 | 23 | 16 7 7 7 6 | 695 | | 1 6 | 20 | 10000 | 4.9 4.1 4.9 5.7 6.2 | 20 18 1. | 31 31 44 31 41 | 3 3.4 3 3.4 4 3.6 1 3.8 | 3 | |

| | | | | All housir | ng units | by condit | ion and p | lumbing | in and the systems of the system of the syste | ·//• | | | Осел | upied hou | sing units | | | |
|--|--|---|---|---|---|---|--|---|--|-----------------------|--|---|---|--|--|--|---------------------------------------|---|
| | | | | Sound | | ····· | Deterio | orating | | | Ov | ner occupi | | · | ter occup | ied | | |
| Blocks within census tracts | Total popu- lation | Total | Total | With all plumb- ing facil- ities | Lack- ing some or all facil- ities | Total | With all plumbing facilities | Lack some facili With flush toilet | or all | Dilap- idated | Total | Average value (dollars) | Average number of rooms | Total | Average con- tract rent (dollars) | Average number of rooms | Occupied by non- white | 1.01 or more per- sons per room |
| 44 45 46 47 57 | 61 **30 66 59 4 | 20 7 19 16 2 | 17 7 9 12 | 14 7 9 11 | 1 | 3 | 3 | ••• | ••• | 2 7 4 | 3 3 2 4 | *** *** *** | ••• | 17 4 16 12 | 35 36 28 | 4.4 3.6 3.8 | 3 ••• 4 | *** 7 4 |
| 16-B 2 3 4 10 11 12 13 | *5184 28 428 231 68 197 74 88 72 | 1481 8 140 64 1 19 55 23 26 | 1070 4 62 36 12 32 7 9 | 927 43 29 27 66 7 | 143 19 7 3 5 1 | 361 48 68 22 7 21 16 15 6 | 268 43 18 • • • 4 9 13 12 6 | 86 24 4 11 3 | 7 1 1 1 | 50 10 6 | 926 46 26 10 36 13 16 | 7000 5500 5500 6000 5500 6000 7500 | 5.1 4.30 5.5 4.5 4.9 4.9 | 500 4 85 35 9 17 9 | 38 31 42 33 25 41 20 | 3.7 3.5 4.0 3.6 3.4 3.6 3.8 4.3 | * * * * * * * * * * * * * * * * * * * | 270 26 11 ••• 2 10 5 6 |
| 17 19 20 21 23 24 25 26 | 23 39 14 63 80 52 150 *104 151 62 | 7 12 17 26 14 48 28 42 18 | 48 5 18 8 43 23 30 | 4 8 15 6 32 19 19 | 2 3 2 11 4 11 | 88 55 12 1 | 23.5665349 | 3 2 2 1 3 1 | | 1 | 7 10 8 17 8 35 15 25 | 6500 6000 5500 5500 7000 5500 6500 6500 | 5.0 5.2 5.0 4.7 5.3 4.8 4.9 5.8 | 5 7 4 11 12 16 | 29 43 28 | 3.8 3.4 3.1 3.9 3.3 | | 3 3 4 3 5 4 11 2 |
| 30 31 32 34 36 37 38 39 | 275 6 71 30 74 21 38 57 166 33 | 72 16 9 17 4 11 17 41 | 50 12 7 12 8 9 30 | 40 10 7 8 7 30 | 10 | 22 2 2 5 7 | 16 2 2 4 3 7 | 1 | | 2 | 47 10 8 13 10 11 26 | 5500 7500 7500 7000 7000 7000 7000 10000 | 5.3 4.8 5.3 5.4 5.4 9.5 5.4 | 22 5 1 4 14 14 | 33 40 | 3.7 | | 17 ••• 6 2 4 ••• 2 5 10 |
| 41 42 43 44 45 46 47 48 49 | 87 18 59 56 80 67 83 55 102 87 | 23 5 18 16 20 22 20 17 30 29 | 18 2 16 10 16 22 17 13 29 27 | | 1 1 6 2 4 1 1 5 | 43234 | 3 3 1 2 3 3 1 2 1 | 1 1 1 1 2 2 2 2 | 1 | 3 | 18 4 12 9 11 17 13 10 26 21 | 6500 5500 7000 9500 6000 7500 7500 6000 | 5.2 5.0 5.0 5.1 5.8 5.0 5.0 | 5 · · · · · · · · · · · · · · · · · · · | 38 29 39 44 54 42 | 4.8 3.0 4.8 4.9 3.4 5.0 4.0 | | 3 2 3 8 1 4 3 3 |
| 51 52 53 54 55 60 61 | 68 13 41 81 *127 62 58 12 43 | 18 5 12 23 40 16 16 3 14 34 | 13 5 12 23 40 13 15 ••• | 5 12 23 38 11 | 2 2 2 | 5 3 1 | 5 · · · · · · · · · · · · · · · · · · · | | | | 15 5 11 20 23 23 14 | 6500 6500 7000 8500 7500 6500 8500 16000 | 5.3 5.0 5.3 5.5 5.1 5.0 5.7 | 2 1 3 16 6 2 | 45 47 45 55 | 3.5 4.0 3.8 4.6 | | 3 1 3 2 5 1 |
| 63 64 65 67 68 70 71 | 77 1 55 81 102 75 63 64 110 | 24 24 23 17 20 | 18 ••• 17 19 20 22 15 20 21 | 13 19 | 4 2 1 7 | 7 | 5 2 | 2 | | 1 2 | 16 ••• 16 12 16 11 13 24 | 10500 7500 8000 7000 7000 7000 9500 | 4.9 5.6 5.4 5.4 6.1 6.4 5.4 5.4 5.4 | 9 8 8 12 7 4 5 | 35 | 4.0 3.6 4.0 3.8 3.1 3.6 3.0 | | 2 11 4 6 4 2 |
| 73 74 75 76 | 60 128 155 94 48 | 13 37 41 26 12 | 13 | 27 28 13 | 1 6 | 3 8 7 7 4 | 6 6 6 | 1 2 | 1 | 3 1 6 | 9 25 31 15 9 | 6000 7500 6000 5000 5500 | 5.8 5.3 4.8 5.0 4.9 | 11 10 10 2 | 42 33 | 3.8 4.0 3.6 | *** | 4 7 10 3 5 |
| 16-CA 2 3 4 6 7 | 2 19 264 36 131 59 154 | 76 11 47 20 42 57 | 23 3 35 13 23 | 21 3 28 10 18 28 | 7 3 5 | 8 10 2 18 | 38 5 6 | 85 ••• 15 2 4 2 8 4 | 1 | 26 2 5 1 | 1017 27 3 21 10 21 35 123 | 7000 6500 6500 | 5.4 5.4 4.8 4.8 4.9 4.9 | 525 48 7 21 10 18 17 86 | 43 40 32 34 27 47 32 33 | 3.8 4.1 3.4 3.6 3.5 3.7 3.9 3.7 | 14 | 202 12 2 8 3 11 13 28 |
| 10 11 12 13 | 145 111 | 40 32 | 31 31 | 31 30 | 1 | 8 1 6 | 1 | 2 | ••• | 1 | 29 23 34 | | 5.6 5.7 5.2 | 10 9 15 | 55 | 4.5 3.3 3.8 | ••• | 2 1 10 |

Pittsburgh, Pa.

Table 2.—CHARACTERISTICS OF HOUSING UNITS, BY BLOCKS: 1960—Con.

| | | | | All housi | ng units | by condi | tion and p | lumbing | Alexanderia | | 74:04:77000.000 | | Оссі | pied hou | sing units | | -7017-b., ub. 10 | |
|--|---|--|--|--|---|--|--|--|-------------|------------------|--|---|---|--|---|--|--------------------------------------|---|
| | | | | Sound | | | Deteri | orating | | | Ov | ner occupi | ed | Ren | iter occup | ied | | |
| Blocks within census tracts | Total popu- lation | Total | Total | With all plumbing facilities | Lack- ing some or all facil- ities | Total | With all plumb- ing facil- ities | Lac some facil With flush toilet | or all | Dilnp- idated | Total | Average value (dollars) | Average number of rooms | Total | Average con- tract rent (dollars) | Aver- age num- ber of rooms | Occu- pied by non- white | 1,01 or more per- sons per room |
| 14 15 16 17 18 20 21 22 | 87 29 34 **62 89 50 149 176 53 | 22 8 13 13 13 18 18 59 15 7 | 22 3 10 12 35 18 35 46 11 | 22 30 9 34 18 31 43 11 7 | 3 1 4 3 | 10 13 4 | 3 1 1 1 6 10 2 | 22 432 | | ••• | 16 2 10 9 16 8 27 36 12 5 | 9500 7500 14500 10000 9000 7500 13000 | 8 • 4 8 8 1 2 N N 8 8 • 5 • 5 5 5 5 5 5 5 5 5 5 5 5 5 5 5 | 66 34 17 10 17 22 32 | 57 50 43 38 46 51 | 3.7 4.0 3.2 3.4 3.5 3.8 | | 21 2 2 4 5 2 1 |
| 24 25 26 27 29 30 31 32 | 26 36 48 91 62 64 29 30 63 33 | 7 14 17 20 20 24 8 11 20 | 7 14 17 20 18 19 6 9 | 7 13 17 20 17 17 6 9 | 1 2 2 | 1 5 1 2 6 | 3 1 2 4 1 | 2 | | 1 | 5 10 8 19 16 18 5 13 4 | 7000 6500 8000 9000 | 4.0455555555555555555555555555555555555 | 249155564 | 45 43 63 57 | 3.3 3.0 3.8 3.8 | | 2125 |
| 34 35 36 37 38 40 41 42 | 92 11 52 45 88 80 62 165 172 | 28 16 12 26 21 15 44 47 | 24 13 12 26 20 14 42 46 | 17 13 12 26 19 14 38 43 | 1 4 3 | 1 1 2 1 | 1 1 2 1 1 2 1 1 1 1 2 1 1 1 1 1 1 1 1 1 | 3 | | ••• | 18 11 11 11 13 15 37 34 | 11000 10000 7000 13500 9000 7500 | 5.1 6.0 6.6 4.8 5.1 5.5 5.0 | 9 5 1 15 8 7 | 41 60 50 53 83 47 | 3.4 3.0 3.7 3.9 3.7 4.1 | *** | 1 7 4 2 7 10 |
| 44 45 47 48 49 50 51 52 | 151 82 48 37 49 21 24 56 136 | 45 27 12 11 8 8 16 36 36 | 42 27 12 10 10 5 6 15 30 29 | 42 26 12 7 7 5 15 28 29 | 1 3 3 6 | 3 2 1 2 2 1 6 7 | 3 2 2 2 1 5 7 | 1 | | 1 | 32 21 11 5 7 7 4 9 30 26 | 8500 9000 10000 7500 9000 6000 8000 | 5.7 5.8 5.8 6.4 6.7 4.4 5.9 4.8 | 126 174 •••4 767 | 44 45 39 53 48 | 3.9 3.7 3.0 4.0 4.3 3.3 | 2 | 21212242 |
| 54 55 56 57 61 62 63 66 | 98 16 77 36 2 7 100 78 3 | 28 4 22 10 1 2 32 23 1 | 27 22 9 31 22 | 23 22 9 29 20 | 2 2 | 1 1 1 1 1 | 1 | 4 4 4 9 4 9 9 5 9 9 6 9 9 7 9 9 8 9 9 7 9 9 9 9 9 9 9 9 9 9 9 9 | | 1 | 21 18 7 24 22 | 8500 9000 8500 9000 7000 | 4.9 5.3 5.4 5.2 5.3 | 7 4 4 4 5 5 1 5 1 5 3 | 59 46 | 3.4 | | 5 |
| 71 72 | 13 159 | 4 45 | 30 | 30 | ::: | 14 | ·ii | | ••• | ··· | 30 | 7500 | 5.0 | 13 | 31 | 4.7 | ::: | |
| 16-CB 1 2 3 | 2272 842 374 1056 | 659 238 68 353 | 658 237 68 353 | 658 237 68 353 | ••• | i i | 1 1 | *** | *** | ••• | 16 4 ••• | 9500 8000 | 4.6 4.8 | 574 219 66 289 | 57 49 64 62 | 4.1 4.1 5.0 3.9 | 174 121 15 38 | 147 54 37 56 |
| 16-CC 2 3 4 5 7 8 | *6158 2769 92 68 177 50 40 **118 73 | 1548 848 27 16 45 13 18 26 | 1445 810 25 15 43 8 7 24 12 | 1405 808 22 11 39 8 7 24 10 | 40 23 4 4 | 89 28 2 1 2 1 6 8 6 2 | 77 25 1 1 2 1 5 8 4 2 | 11 2 1 1 1 2 | 1 1 | 14 | 349 61 23 13 33 8 9 21 14 | 9500 9000 10500 11500 11000 9500 8500 10000 11000 | 5.608 5.608 5.914 5.271 5.1 | 1152 749 3 3 12 1 4 10 4 | 51 47 52 52 38 | 4.2 3.9 3.3 3.5 | 353 265 | 425 155 45 5 1 5 1 |
| 10 11 12 13 14 15 16 17 18 | 50 90 36 97 27 80 47 69 1120 | 12 28 127 8 19 15 184 76 | 12 25 10 24 6 13 12 13 184 72 | 12 23 10 20 6 13 10 11 184 71 | 2 4 2 2 | 5 2 3 1 5 3 2 | 3 2 2 3 3 2 4 | 1 1 2 | | 1 1 | 11 18 10 24 6 12 8 12 6 | 10500 10000 9000 8000 11000 9500 11000 11500 8500 | 6.7 5.1 4.9 4.7 5.3 5.4 4.8 5.9 5.8 | 1 10 2 3 2 5 7 2 176 60 | 53 52 59 72 | 3.9 4.8 4.0 5.2 5.1 | 51 | 1 2 6 1 4 1 5 116 38 |
| 21 22 26 | 43 90 548 | 14 21 83 | 7 16 83 | 4 11 83 | 3 5 | 7 3 | 6 3 | ::: | ••• | 2 | 11 17 | 7000 9500 | 4.6 5.4 | 2 4 83 | 60 | 5.3 | 25 | 2 5 61 |
| 17-A i 2 | *772 16 45 | 229 4 12 | 139 ••• 8 | 114 | 25 ••• 2 | 84 | 32 2 | 45 • • • | 7 | 6 | 84 ••• 5 | 6500 | 5.5 6.2 | 125 ••• 7 | 35 47 | 3.7 4.7 | 18 | 44 |

Table 2.—CHARACTERISTICS OF HOUSING UNITS, BY BLOCKS: 1960—Con.

| | | | | All housir | ng units | by condit | ion and p | lumbing | | | ~ | | Оссі | pied hou | sing units | | | |
|--|--|--|--|---|---|--|--|---|---------------|---|--|---|--|---|--|--|--------------------------------------|--|
| DI 1 | | | | Sound | | | Deteri | orating | | | Ow | ner occupi | ed | Ren | ter occup | ied | | 1.01 |
| Blocks within census tracts | Total popu- lation | Total | Total | With all plumb- ing facil- ities | Lack- ing some or all facil- ities | Total | With all plumbing facilities | Lack some facili With flush toilet | or all | Dilap- idated | Total | Average value (dollars) | Average number of rooms | Total | Average con- tract rent (dollars) | Aver- age num- ber of rooms | Occu- pied by non- white | or more per- sons per room |
| 3 4 7 9 10 12 13 | **110 23 26 16 14 49 14 29 226 | 16 10 9 8 4 14 10 5 7 | 11983 | 8 7 8 2 12 12 4 36 | 3 2 1 1 | 5 1 15 10 3 1 26 | 2 - 14 - 15 - 18 | 2 1 1 5 3 | 1 | | 55 73 9 1 5 29 | 7000 6000 5500 6500 | 5.6 5.4 6.1 5.0 5.4 5.9 | 9524 ••5931 55 | 39 46 41 42 | 3.4 4.2 3.6 3.7 | 6 | 2 1 3 3 4 6 1 2 13 |
| 25 28 29 30 | 13 30 34 69 | 6 13 20 24 | 5 3 9 20 | 5 2 7 13 | 1 2 7 | 10 8 4 | 1 1 3 | 7 7 1 | 1 2 ••• | 3 | 3 2 2 6 | ••• | 4.5 | 2 10 12 18 | 24 24 27 | 2.7 3.3 3.2 | | 2 1 |
| 17-B 5 6 7 12 13 14 15 16 | *7733 44 82 29 17 52 78 111 92 158 | 2716 16 25 12 23 26 40 32 | 1181 | 888 6 2 1 1 5 | 293 | 1173 2 7 6 ••• 21 16 20 31 52 | 756 1 7 4 13 12 15 15 | 396 1 ••• 2 ••• 8 4 5 15 | 21 | 362 4 18 6 2 6 19 | 1129 11 10 5 6 10 9 13 20 | 7500 6500 7000 4500 8500 8000 8000 7000 7500 | 5.0 5.7 5.0 5.8 5.7 4.9 6.3 3.8 4.6 | 1449 4 15 6 17 14 27 19 | 39 38 29 30 33 28 32 32 | 3.4 4.5 3.2 3.0 3.6 3.1 2.8 | 1 | 357 1 4 1 2 7 5 |
| 18 19 20 21 22 26 27 28 29 | 38 121 98 123 105 127 89 175 141 | 16 43 36 39 34 42 32 64 56 | 1 5 3 12 9 22 15 50 27 27 | 1 5 3 10 9 12 15 36 17 | 10 14 10 8 | 15 38 24 15 19 10 12 11 29 27 | 11 27 23 10 17 10 5 8 16 22 | 4 11 5 2 7 3 13 5 | | 9 12 6 10 5 3 | 5 25 20 25 17 22 7 28 22 15 | 7000 8000 6500 6500 8000 7500 10000 | 3.2 5.0 5.8 5.4 4.6 5.1 5.3 4.9 5.2 5.5 | 9 17 12 14 15 19 23 23 29 | 41 33 40 37 35 34 41 43 39 | 3.8 3.1 3.7 3.3 3.7 3.2 3.9 3.7 3.5 3.5 | | 7.4 |
| 30 31 32 34 36 37 39 | 61 27 56 42 79 105 92 85 162 | 19 12 20 14 39 41 44 33 63 | 1 9 1 1 1 6 5 | 1 9 1 1 | 3 2 | 12 3 6 7 12 18 31 16 51 | 10 3 4 7 4 11 19 15 39 | 2 2 8 7 11 1 12 | 1 | 6 9 5 6 26 23 13 11 7 | 6 3 7 4 3 6 12 9 18 | 5500 5500 6500 | 5.2 5.7 6.2 5.0 5.1 5.6 | 13 9 13 10 33 32 27 23 42 | 43 39 30 47 30 40 41 33 40 | 3.5 3.6 3.1 6.1 2.6 2.7 3.0 3.2 | 1 2 2 | |
| 41 42 43 44 45 46 47 48 | *78 143 86 10 15 165 180 168 75 | 29 44 32 7 7 59 65 64 30 | | 1 | 1006 | 11 22 20 20 43 26 39 16 26 | 12 | 6 1 8 ••• 2 19 7 18 4 | ••• | 16 20 5 7 5 9 | 20 20 27 26 23 6 | 8000 11000 7000 7500 6500 | 4.5 5.3 4.8 5.1 4.7 5.5 5.1 | 25 22 12 7 30 35 41 20 | 49 | 3.6 3.9 3.6 1.3 3.4 3.8 3.3 3.7 2.4 | 1 | 1 |
| 51 52 53 54 55 56 57 58 59 | *238 **46 227 242 *228 *193 108 259 *540 | 76 85 81 67 36 87 | 41 150 | 53 64 64 18 10 30 | 1 4 1 4 4 11 43 7 | 48 19 16 10 45 18 46 9 | 16 13 8 20 11 27 | 12 3 3 2 24 7 18 4 | 1 | 3 1 6 4 | 35 39 47 35 34 16 42 87 | 6000 7500 7500 8500 7000 10000 7500 7500 8500 | 5.1 5.6 5.1 4.9 5.1 4.7 5.0 5.2 | 41 33 35 37 29 42 72 | 36 | 3.7 3.4 3.4 3.9 3.4 3.8 3.3 3.2 4.5 | | 1 1 3 |
| 61 62 63 64 65 66 67 68 | 399 *308 152 69 79 84 77 42 10 | 102 49 22 24 34 28 13 | 81 38 6 9 27 18 | 61 26 6 9 18 14 8 | 67 20 12 9 4 5 | 11 13 3 8 | 2 3 7 13 1 4 | 1 19 3 4 2 4 | *** | 4 5 2 4 2 | 5 | 7500 6500 9500 7000 7500 6000 | 4.7 4.6 4.4 5.4 5.4 4.7 4.6 4.0 | 70 57 26 7 7 16 9 8 | 35 71 42 39 40 35 42 | 3.2 3.8 3.7 3.9 3.3 3.1 4.0 | | 2 1 1 |
| 71 72 75 | *145 124 21 | 40 | ī | 15 | 3 | 22 | 13 | 16 9 5 | ::: | 1 | 25 | 6000 | 4.5 4.7 | 23 15 5 | 29 | 3.3 3.1 3.2 | | |
| 17-C | 132 30 **1134 32 | 39 38 38 30 4 304 2 | 152 | 10 14 113 7 | 7 1 39 2 | 21 20 6 96 | 11 13 5 64 2 | 9 7 1 31 | 1 | 1 3 2 56 | 21 23 8 196 7 | 5000 6000 | 4.8 4.0 5.0 4.1 | | 35 38 32 | 3.9 | | 5 |

Table 2.—CHARACTERISTICS OF HOUSING UNITS, BY BLOCKS: 1960—Con.

| | | | | All housis | ng units | by condit | ion and p | lumbing | | | | | Occi | ipied hou | sing units | oras disconsisson | | |
|--|--|--|--|---|---|--|---|--|--------|------------------|--|--|--|--|--|--|--------------------------------------|--|
| 1 | | | | Sound | * | | Deteri | orating | | | Ov | ner occupi | ed | Ren | ter occup | ied | | |
| Blocks within census tracts | Total popu- lation | Total | Total | With all plumb- ing facil- ities | Lack- ing some or all facil- ities | Total | With all plumb- ing facil- ities | Lack some facil With flush toilet | or all | Dilap- idated | Total | Average value (dollars) | Average number of rooms | Total | Average con- tract rent (dollars) | Average number of rooms | Occu- pied by non- white | or more per- sons per room |
| 7 12 13 14 15 17 18 19 | 108 52 133 73 260 211 60 291 40 | 28 17 42 20 78 68 17 92 14 | 13 27 37 14 67 48 14 77 13 | 11 2 27 14 57 33 14 75 | 2 10 10 15 2 3 | 9 11 3 4 10 15 3 15 | 673.983911 | 3 4 1 7 6 | | 642215 | 18 14 31 15 45 32 14 51 | 4500 4000 6000 7000 5500 6500 7000 10000 | 5440 10 29 68 5555555 | 10 3 10 5 29 31 2 41 41 | 38 29 39 32 47 | 3.4 2.9 4.6 3.5 3.6 3.9 | 2 | 468318933121 |
| 21 22 23 25 26 27 28 29 | 128 88 68 15 58 29 118 157 72 | 28 24 6 19 12 37 50 27 6 | 41 22 20 6 19 10 32 44 19 6 | 30 21 15 4 15 6 25 40 18 | 11 15 24 47 41 2 | 3 6 4 2 3 6 8 | 26 3 3 6 8 8 | 1 | | 2 | 23 16 11 2 15 6 8 26 16 4 | 7000 5500 6500 9500 8000 6500 | 5.24 4.7 5.7 5.7 5.9 5.4 4.4 | 20994 4628 28292 | 34 50 46 46 49 35 38 | 3.3 4.2 3.3 3.0 3.6 3.3 4.1 | | 543 |
| 31 32 33 34 35 | 219 54 75 301 251 | 72 14 23 91 70 | 65 14 17 53 49 | 56 14 11 39 35 | 9 6 14 14 | 7 6 32 20 | 6 2 16 12 | 1 4 16 7 | 1 | 6 | 26 14 11 49 50 | 7000 6000 9000 5000 4500 | 4.9 5.4 5.5 4.6 5.0 | 12 40 18 | 41 67 27 31 | 3.8 3.7 3.4 3.8 | 2 | 10 2 5 22 15 |
| 18-A 1 4 7 8 9 10 11 12 | *4244 1262 377 775 117 763 | 1393 35 42 14 28 28 42 33 29 20 | 1231 33 41 14 27 28 33 13 21 | 1055 25 20 9 23 28 31 13 15 | 176 8 21 5 4 | 156 | 127 4 16 7 | 24 | 5 | 1 | 805 17 15 10 13 19 12 14 15 | 11000 5500 5500 5000 14500 13000 11500 9500 9500 8000 | 6.03 4.77 5.99 6.07 6.34 | 533 12 19 4 13 8 29 15 | 60 41 48 70 75 58 56 45 | 4.5 2.6 4.6 4.8 4.2 4.8 4.8 5.4 | 41 5 20 4 5 | 104 8 9 |
| 14 15 17 19 20 21 | 35 219 95 94 103 115 204 156 91 | 14 33 70 35 27 36 42 60 42 24 | 10 31 69 32 25 36 37 60 38 20 | 9 22 62 30 23 29 35 57 38 20 | 1 9 7 2 7 2 7 2 3 | 4 2 1 3 2 5 | 2 2 1 3 2 2 2 2 4 4 | 3 | | | 5 12 28 15 17 18 19 46 32 | 11000 14500 10000 12000 10500 13000 11500 11000 | 5.49 5.45 6.45 6.45 6.65 6.9 | 9 20 40 20 9 18 23 13 10 4 | 53 57 84 60 61 56 89 63 58 | 4.4 3.9 4.6 3.9 3.3 4.5 3.7 | 1 | 1 2 1 4 1 1 6 4 |
| 24 25 26 27 29 30 32 | 136 186 65 95 174 165 128 101 155 | 49 604 309 48 46 352 59 | 37 42 24 26 48 47 46 31 55 | 34 35 18 26 46 44 40 27 43 | 3 7 6 2 3 6 4 12 16 | 12 18 4 1 1 | 12 15 4 1 1 | 3 | | | 30 42 18 21 38 27 31 17 32 37 | 11000 10500 10000 9500 11500 11000 12000 12000 12500 | 5.5 5.7 5.6 5.3 6.3 6.0 5.9 6.0 6.1 6.2 | 15 18 3 9 10 21 15 15 30 20 | 57 56 59 57 62 50 61 61 | 4.3 3.6 3.8 4.3 4.4 3.9 3.8 3.9 | | 2 3 1 5 3 4 5 4 2 3 |
| 34 35 36 37 39 40 42 | 183 180 233 *179 22 10 38 45 | 55 54 79 55 6 2 9 | 55 39 63 49 6 | 51 39 48 41 6 | 15 8 | 15 14 6 | 15 10 6 | 4 | 3 | 2 | 38 36 50 32 1 | 11000 11000 10000 11000 | 6.5 | 16 16 24 23 5 ••• | 54 66 58 51 44 | 3.6 4.6 4.3 3.7 4.6 | 2 4 | 6 3 3 1 2 |
| 18-8 2 3 4 5 7 8 | *2294 140 84 135 33 89 26 84 70 | 709 38 25 35 10 24 11 24 21 | 459 20 24 33 9 22 6 23 21 | 395 12 22 27 9 18 6 20 17 | 64 8 2 6 4 4 3 4 4 | 234 14 1 2 1 2 5 1 | 175 9 1 1 2 3 1 | 58 5 | 1 | 16 4 | 434 24 17 26 10 17 6 17 | 9000 7500 4000 7000 | 5.3 6.6 4.6 5.4 5.1 5.3 | 254 14 8 8 7 5 6 | 41 53 39 36 43 | 3.3 3.7 4.8 4.5 | 4 | 110 |
| 10 11 12 13 14 15 16 17 18 19 | 39 129 140 49 146 236 226 181 84 *158 | 10 47 48 17 47 72 70 58 30 50 | 32 25 31 24 39 | 25 34 2 14 30 22 25 20 34 | 5 | 14 32 38 45 22 6 | 6 | 1 7 7 7 5 12 5 | 1 | 1 1 2 5 5 | 5 236 26 7 30 48 44 29 12 32 | 6500 6000 6500 8500 9000 8000 | 4.8 4.4 5.0 5.2 5.3 5.3 | 17 | 34 44 39 42 42 57 41 79 | 3.3 3.7 3.3 3.7 3.8 3.8 3.4 3.8 | | 1 3 7 3 10 13 13 6 2 6 5 |

Table 2.—CHARACTERISTICS OF HOUSING UNITS, BY BLOCKS: 1960—Con.

| T | | | | All housin | g units | by condit | ion and p | lumbing | | | | | Occi | apied hou | sing units | | | |
|--|---|---|--|--|---------------------------|---|---------------------------------------|---------------------------------------|-----------------------|------------------|--|--|--|--|--|--|---------------------|---------------------------------|
| | | | | Sound | | | | orating | | | Ow | ner occupi | | | ter occup | | | |
| Blocks within census tracts | Total popu- lation | Total | Total | With all plumb | Lack- ing some | Total | With all plumb- | Lack some facil | or all | Dilap- idated | Total | Average | Aver- age num- | T . 1 | Average con- | Aver- age num- | Occu- pied by | I.01 or more per- |
| | | | 10141 | ing facil- ities | or all facil- ities | 10141 | ing facil- ities | With flush toilet | No flush toilet | | lotai | value (dollars) | ber of rooms | Total | tract rent (dollars) | ber of rooms | non- white | sons per room |
| 21 | 67 86 | 26 25 | 23 24 | 14 22 | 9 | | | 2 | ••• | 1 | 14 16 | 8500 7000 | 5•2 5•4 | 7 7 | 42 51 | 4.0 3.9 | ••• | 2 3 |
| 18-C 2 3 4 5 | *3763 110 101 38 29 18 35 | 1228 32 29 6 7 5 | 826 26 7 2 | 689 24 7 2 | 137 | 378 4 22 4 7 | 290 4 19 4 7 | 3 | 2 | 24 | 689 22 20 6 5 | 8000 8000 8000 8000 6500 7000 | 5.3 5.4 7.2 5.6 | 478 8 7 | 48 58 57 ••• 46 | 3.5 4.4 4.9 | 2 | 131 4 3 2 1 |
| 7••• 8••• 9••• | 27 22 152 | 9 7 44 | 3 3 9 | 3 3 9 | *** | 6 4 34 | 6 4 28 | 6 | ••• | 1 | 5 4 26 | 6500 7500 | 5.2 5.5 | 4 2 17 | 49 | 3.5 | *** | 1 4 |
| 10 11 12 13 15 16 17 18 | 87 104 119 23 36 53 205 187 198 | 30 32 36 13 14 72 65 77 23 | 24 21 5 2 7 6 54 34 29 | 22 18 5 2 5 6 0 9 2 9 | ND::N:4554 | 6 9 28 4 6 8 18 31 37 | 5724658888 216 | 1 2 6 3 10 3 19 | | 3 | 23 22 25 8 6 41 36 1 | 8500 7000 8500 7000 9500 8000 6500 | 5.2 5.0 5.4 6.0 5.3 5.9 5.7 4.8 | 7 9 11 3 8 29 28 46 | 54 46 46 48 53 53 40 | 4.1 3.3 3.5 3.8 3.2 3.5 3.4 3.6 | 2 | 5 5 5 3 3 6 |
| 20 21 22 23 24 25 26 27 28 | 44 39 57 38 63 20 26 30 | 14 16 18 23 12 22 5 12 7 5 | 13 9 7 18 4 8 4 7 | 867 11484474 | 7 | 1 11 5 8 14 1 8 | 1 6 9 4 8 12 1 5 | 2 | 1 | 1 | 6555304652 | 10000 | 3.3 4.6 5.2 4.8 5.5 4.5 6.2 | 8 8 11 14 8 10 1 6 2 | 68 52 48 52 52 54 | 4.5 4.1 3.9 4.4 3.0 4.3 | | 2 2 5 3 1 2 1 |
| 30 31 32 33 35 36 37 38 | 14 41 **181 62 34 43 106 62 44 | 48 12 17 18 18 31 23 | 14 43 7 13 18 11 18 8 | 10 27 5 12 15 11 18 8 | 16 2 1 3 | 5 5 4 5 13 | 5 2 13 5 | 1 1 2 5 | | 2 | 8 26 8 13 7 8 14 5 | 6500 8000 9000 9000 9000 9000 9000 | 54.885 4.65 4.66 4.66 4.66 | 20 4 4 11 8 17 17 | 43 38 45 41 65 89 | 3.4 3.0 2.7 3.1 4.2 3.1 | *** | 1 7 1 4 |
| 40 41 42 43 44 46 47 48 | 116 **23 49 48 33 39 265 125 35 | 33 9 14 10 16 12 101 35 6 | 14 12 76 35 | 29 4 10 10 10 12 56 30 6 | 3 4 4 20 5 | 25 | 23 | 2 | ••• | 2 | 19 3 10 8 8 9 62 28 5 | 9000 10000 9000 6500 8000 | 5.2656956 74.6956 | 11 4 4 2 7 3 34 6 | 45 50 38 35 | 4.0 3.6 3.3 | *** | 2755 |
| 50 51 52 53 54 55 | 24 17 33 50 21 119 159 | 7 5 11 18 6 31 56 | 11 16 6 31 | 7 5 9 13 6 23 45 | 2 3 8 11 | 2 | 2 | ••• | ••• | ••• | 5 2 5 14 4 23 39 | 9500 7500 8500 | 5.4 5.0 5.0 5.5 5.1 | 1 2 5 3 2 7 13 | 41 45 38 | 3.2 1.0 4.0 3.0 | | 2 1 1 5 6 |
| 18-E 3 4 5 6 7 8 | 1500 33 89 52 103 29 35 1 | 8 11 1 11 | 23 17 32 8 11 | 21 17 30 8 9 | 2 2 2 | 18 | 18 | | | 1 | 365 7 14 15 27 8 10 | 13000 15000 10500 13000 14000 14500 | 5.65.9885 5.55.55 | 666 288 24 4 | 53 51 48 | 4.1 | 2 | 39 |
| 11 17 20 21 23 24 25 26 | 29 49 43 67 16 14 87 106 102 | 12 11 20 7 4 27 33 29 | 12 11 20 7 27 32 29 | 12 11 20 6 27 32 27 | 1 | 1 | • • • • | | | | 5 12 11 20 6 24 30 25 | 15500 14500 15000 10000 11000 13000 12000 11500 | 5.4 5.6 5.5 4.7 5.4 5.4 5.4 | 4 2 3 4 4 | | *** | 1 | |
| 28 29 30 31 32 | 36 | 42 25 10 | 40 25 10 | 36 25 10 | 4 | 2 | 2 | *** | ••• | ••• | 14 38 25 10 6 | 9000 13000 15000 13500 | 4.8 5.3 5.7 5.9 5.2 | 5 3 6 | | 3.8 | • • • | • • • • |

Pittsburgh, Pa.

| | | | | All housi | ng units | by condi | ion and p | lumbing | | · · · · · · · · · · · · · · · · · · · | -a | | Оссі | apied hou | sing units | | | |
|--|--|--|---|---|--|----------------------------------|--|-------------------------------|-----------------|---|--|---|---|--|--|--|---|---|
| g 1 | | | | Sound | | | Deteri | orating | | | Ow | ner occupi | ±d | Ren | ter occup | ied | | 1.01 |
| Blocks within census tracts | Total popu- lation | Total | Total | With all plumb- ing facil- | Lack- ing some or all facil- | Total | With all plumb- ing facil- | Lacl some facil With | or all | Dilap- idated | Total | Average value (dollars) | Aver- age num- ber of | Total | Average con- tract rent | Aver- age num- ber of | Occu- pied by non- white | or more per- sons per |
| | | | | ities | ities | | ities | flush toilet | flush toilet | | | | rooms | | (dollars) | rooms | | room |
| 36 37 41 42 | 1 8 56 19 82 | 2 4 15 4 21 | 15 | 15 | | ::: | ••• | ••• | ••• | ::: | 13 | 11000 | 5.4 5.5 | 2 | *** | *** | *** | 2 |
| 18-DA 2 3 4 5 6 | 4193 136 29 86 32 110 96 36 | 1313 39 30 7 33 35 16 | 1187 39 6 26 7 32 31 14 | 1092 39 6 25 7 29 31 13 | 95 | 84 | 72 | 11 | 1 | 42 3 1 | 788 22 23 3 19 21 | 8500 8000 11000 7500 13000 11500 | 5.5 5.7 6.4 5.9 6.3 5.6 | 485 17 7 6 4 13 10 7 | 57 50 44 58 44 43 121 | 3.8 3.5 3.9 4.2 3.5 2.6 3.3 | 281 | 160 7 2 5 3 |
| 10 11 12 | 58 54 82 93 | 18 18 22 27 | 18 17 21 20 | 17 13 21 18 | 4 2 | 1 2 | | 1 | *** | 1 5 | 16 8 10 16 | 7500 9500 9500 10000 | 4.9 6.6 5.3 5.4 | 10 | 45 61 48 | 3.8 4.5 3.5 | *** | 2 2 5 4 |
| 13 14 15 16 17 18 | 227 160 173 105 102 125 142 | 63 52 67 35 41 42 41 | 52 52 60 35 41 42 | 44 47 44 31 39 42 | 8 5 16 4 2 | 7 | 5 | 2 | *** | | 34 26 34 15 27 30 22 | 8000 8000 7000 9500 7000 7000 8000 | 5.3 5.5 5.4 5.7 5.7 | 28 25 33 20 12 10 | 50 44 47 49 87 46 55 | 4.2 3.7 3.5 3.6 3.3 4.1 | 2 | 8 5 3 1 2 3 |
| 20 21 22 23 24 25 26 27 28 | 182 161 84 22 13 106 113 113 59 | 62 48 23 10 29 24 33 17 20 | 50 36 18 10 26 19 30 16 | 47 36 17 6 18 19 28 14 | 3 4 8 2 2 2 2 | 12 12 5 1 4 1 | 11 10 5 1 4 1 | 1 2 | | 2 1 2 | 38 34 13 6 17 15 17 13 | 7500 6500 8500 *** 8000 7500 9000 6000 8000 | 5.2 5.15 5.4 5.4 5.4 5.4 5.4 5.4 5.4 | 21 13 10 4 11 7 14 14 5 | 45 51 40 52 62 50 45 | 4.0 4.1 5.1 3.6 3.8 3.9 | 2 6 5 3 · · · 26 9 6 8 13 | 10 73 78 62 2 |
| 30 31 32 33 35 35 36 37 | 29 13 19 42 51 62 145 783 | 12 7 12 39 18 28 38 19 | 12 7 7 12 23 11 28 37 17 | 12 7 7 10 20 11 22 35 17 | 2 3 6 2 5 | 5 | 5 | | | 16 2 | 6 5 6 19 10 16 16 16 | 13000 10500 9500 8000 7500 9000 7000 7500 | 5.8 6.0 5.8 5.5 5.8 5.8 5.1 6.1 5.8 | 5 1 6 14 7 12 19 3 | 55 57 41 47 45 60 | 4.4 5.0 2.7 4.6 3.3 4.9 | 3 4 2 11 32 15 15 25 25 | 24 1 3 8 3 2 |
| 40 41 42 43 45 | 55 113 90 142 24 146 143 | 20 31 27 39 7 39 44 | 17 27 26 38 7 37 | 13 24 26 38 7 37 44 | 3 | 3 3 | 3 | 2 | 1 | 1 | 14 20 19 31 5 17 31 | 9500 9000 8000 8000 13500 8500 9000 | 5.6 5.7 5.7 5.5 5.1 | 6 10 7 8 2 21 13 | 54 56 47 59 ••• 53 | 3.2 4.3 4.1 4.0 3.9 3.5 | 13 15 2 12 | 1 5 4 1 9 6 |
| 18-DB 2 3 4 5 6 7 8 | *2913 129 134 176 104 35 28 67 171 | 843 41 43 44 30 8 6 21 39 | 617 38 30 28 19 8 6 13 34 | 544 36 26 24 19 8 4 12 30 | 73 2 4 4 4 2 1 4 3 | 198 3 10 14 9 | 146 3 6 7 7 5 4 | 51 7 2 | | 28 | 527 24 25 31 19 5 36 22 22 | 9000 7500 7500 8000 9000 7500 9500 8500 | 6.1 4.9 5.7 6.1 6.8 7.4 6.1 6.6 5.7 | 282 16 17 13 10 3 3 4 17 | 57 | 4.1 4.0 4.2 4.2 3.9 | 542 18 35 28 8 5 16 35 22 | 95 35 8 1 2 •••2 8 4 |
| 10 11 12 13 14 15 16 17 18 | 9 68 80 80 109 117 99 33 92 35 | 3 26 23 33 34 42 11 23 | 7 18 14 17 25 25 8 12 | 7 13 14 8 25 23 6 12 | 5 2 2 | 85 9 16 9 16 3 | 33 37 66 15 38 | 5 2 2 10 3 | 1 | 11 | 11 15 14 23 24 19 8 | 9000 8500 9500 9500 9500 9500 8000 7500 | 984 600 55666 55694 5669 | 11 7 9 8 10 21 33 | 59 57 47 40 | 3.5 3.9 4.0 3.4 4.0 4.0 4.7 3.6 | 28 20 24 6 2 | 42 36 1 7 2 |
| 20 21 22 23 24 25 26 27 28 | 108 169 38 110 239 161 103 68 30 *137 | 28 51 8 28 68 47 30 17 8 44 | 28 46 8 27 63 29 17 13 8 | 23 38 8 27 50 29 15 13 8 | 5 8 13 2 | 5 1 5 17 13 3 | | 1 4 | ••• | 1 2 | 18 34 7 24 48 32 16 14 5 | 8000 9000 11500 10500 9000 11500 8500 8500 | 6.59 6.19 6.19 6.19 6.19 6.19 6.19 6.19 6.1 | 10 13 17 17 14 11 2 3 | 105 56 55 52 | 3.8 4.6 3.6 4.5 5.4 | 26 8 23 36 41 17 13 | |
| 30 | 73 | 23 | 21 | 21 | ••• | 2 | 1 | 1 | | | 9 | 13000 | 5.3 | 14 | 74 | 4.3 | • • • | 1 |

| | | | | All housi | ng units | by condit | ion and p | lumbing | | | ~~~~ | - | Оссі | ipied hou | sing units | | | |
|--|---|--|--|---|---|---|---|---|--------|------------------|--|--|--|--|---|--|--------------------------------------|---|
| Blocks | | | | Sound | | | Deterio | orating | | | Ow | ner occupi | ed | Ren | ter occup | ied | | 1.01 |
| within census tracts | Total popu- lation | Total | Total | With all plumb- ing facil- ities | Lack- ing some or all facil- ities | Total | With all plumb- ing facil- ities | Lack some facili With flush toilet | or all | Dilap- idated | Total | Average value (dollars) | Average number of rooms | Total | Average con- tract rent (dollars) | Average number of rooms | Occu- pied by non- white | or more per- sons per room |
| 19-A 7 8 9 11 12 13 14 | *4298 21 105 435 39 45 140 36 128 | 1260 40 136 9 15 35 10 38 32 | 1087 2 38 117 3 14 31 6 32 26 | 1045 37 110 2 14 31 6 32 26 | 42 1 1 7 1 | 149 52 124 144 64 | 140 3 2 12 1 1 4 4 6 | 8 2 | 1 | 24 | 889 1 25 85 6 12 25 5 30 20 | 10000 9000 5000 9500 9500 9500 9000 | 5 • • • • • • • • • • • • • • • • • • • | 316 52 42 3 1 8 5 6 | 52 39 49 48 ••• 49 43 60 | 4.3 4.8 3.8 4.3 4.3 3.6 4.0 | 22 | 116 2 1 11 2 6 2 4 |
| 16 17 18 29 21 22 24 25 | 58 99 129 93 24 40 33 23 35 56 | 20 29 38 26 5 10 7 6 11 | 19 21 33 22 4 10 4 6 10 | 19 19 33 22 4 10 4 6 10 | 2 | 1 8 5 4 1 1 | 1 8 5 4 1 | | | 2 | 12 25 34 19 5 10 4 5 | 12000 11500 10000 7500 7000 11500 9500 8000 8500 | 5.4 5.7 5.1 5.6 5.0 6.0 5.8 5.1 5.4 | 8 3 6 3 1 1 2 | 50 | 4.9 3.7 | | 1 2 3 4 1 1 2 |
| 27 28 29 30 31 32 35 36 | 73 29 147 95 272 107 38 34 *242 | 22 11 46 24 75 31 13 10 74 | 20 9 42 24 57 30 9 89 42 | 20 42 20 52 30 9 66 42 | 4 5 2 3 | 2 2 2 2 18 1 3 2 5 3 | 2 2 2 18 1 3 1 5 3 | 1 | | 2 | 20 9 35 22 47 22 8 5 53 22 | 8500 12500 8500 11500 11500 8500 4500 7500 | 5.39 5.97 5.66 5.66 5.66 5.66 6.48 6.48 | 1 8 2 23 4 3 5 18 23 | 53 53 47 47 | 3.4 4.9 3.2 3.9 | 2 | 3 1 5 2 10 4 2 2 5 6 |
| 38 39 40 41 42 44 45 46 | 6 9 31 13 20 130 98 121 145 102 | 1 3 9 5 6 37 22 34 43 32 | 6 1 4 30 22 33 38 15 | 28 22 31 34 15 | 2 2 4 | 3 4 2 7 | 3 2 2 7 7 | 2 | 000 | | 6 4 6 27 17 22 33 18 | 7000 7000 11500 8500 12500 8000 10000 | 6.3 5.5 6.0 6.5 6.1 5.7 5.6 | 2 1 8 4 10 9 | 50 63 52 60 | 4.6 5.7 3.9 | 3 | 1 1 3 4 2 3 3 |
| 48.,. 49 51 52 54 55 56 | 20 203 37 38 80 74 36 108 177 | 61 12 10 27 22 12 30 51 | 10 27 22 12 30 | 5 48 12 10 23 21 11 30 49 | 1 1 1 | 100000000000000000000000000000000000000 | 1 8 | 2 | ••• | 3 | 33 9 10 17 20 11 23 42 | 13000 14000 14500 11000 15000 15000 15000 | 6.8 6.23 5.5 6.5 5.7 5.7 | 6 27 2 9 2 1 6 | 50 57 54 70 66 | 3.8 4.0 4.9 4.7 4.6 | | 3 |
| 19-B 4 5 6 7 8 9 | *2364 54 183 126 11 93 136 198 170 213 | 714 22 52 36 8 24 37 49 50 | 52 36 8 24 36 35 38 | 36 8 24 33 35 | 34 4 1 1 | 109 1 1 12 10 19 | 97 1 1 12 10 18 | 12 | | 13 | 452 13 31 27 6 19 30 28 34 38 | 11500 13500 10500 9500 13500 11000 9500 11000 8500 8500 | 6.2 6.1 5.7 6.8 5.8 6.4 5.7 | 238 8 21 8 2 5 7 19 15 28 | | 4.0 3.0 4.4 4.4 5.2 4.6 5.1 3.2 | 1 | 60 3 3 1 1 1 |
| 12 13 14 15 16 17 18 20 | 263 *117 75 45 107 60 57 125 93 | 14 31 20 21 39 27 20 | 24 15 9 18 15 11 39 27 20 | 24 8 9 18 14 9 39 27 20 | 2 7 1 2 | 15 4 12 4 13 4 10 | 10 4 8 4 11 4 10 | 2 | ••• | 1 1 | 48 22 8 11 7 14 12 38 25 18 | 11000 10000 7000 13000 10500 14000 15000 | 5.6 6.9 5.6 5.1 5.1 6.1 5.9 | 31 9 17 3 24 5 9 1 2 | 35 69 | 3.7 4.8 3.2 4.4 4.0 3.6 | | 11 |
| 24 | **162 | 55 | 50 | 49 | 1 | 4 | 4 | ••• | ••• | 1 | 23 | 15000 | 6+3 | 23 | 73 | 4.2 | 2 | 4 |
| 19-C 2 3 4 5 6 7 | 1571 181 123 106 113 56 98 210 | 28 17 27 80 48 | 25 17 27 25 13 27 80 45 | 23 17 27 25 9 26 80 45 | 4 | 11 10 3 4 | 11 8 3 4 | 2 | ••• | 5 | 173 18 19 19 24 9 23 1 6 | 9500 9500 8000 8500 9000 14000 10500 | 55.34 55.36 55.36 55.00 | 317 25 9 18 4 8 4 78 40 | 71 54 51 | 5.0 5.0 4.7 3.9 4.0 5.5 5.3 | | 43 |
| 10 11 12 | 126 112 49 | 33 34 14 | 20 27 14 | 20 27 13 | 1 | 10 | 10 7 | | ••• | 3 | 22 17 8 | 9500 12000 | 6.0 5.3 5.1 | 10 17 6 68 | 52 56 43 | 3.7 4.3 4.3 | | |

Table 2.—CHARACTERISTICS OF HOUSING UNITS, BY BLOCKS: 1960—Con.

| | | | | All housi | ng units | by condit | ion and p | lumbing | | | | | Occi | upied hou | sing units | | ······································ | and the Contract of the Contra |
|--|--|--|--|--|--|---|--|---------------------------------------|--|------------------|---|--|--|--|--|--|--|--|
| p) - t | | | | Sound | | | Deteri | orating | | | Ow | ner occupi | ed | Ren | ter occup | ied | | 1.01 |
| Blocks within census tracts | Total popu- lation | Total | Total | With all plumb- ing facil- | Lack- ing some or all facil- | Total | With all plumb- ing facil- | Lac some facil With flush | or all | Dilap- idated | Total | Average value (dollars) | Aver- age num- ber of | Total | Average con- tract rent (dollars) | Aver- age num- ber of | Occu- pied by non- white | or more per- sons per |
| 19-D | 5782 | 1782 | 1309 | ities | ities | 426 | ities | toilet 32 | toilet 2 | 47 | 882 | 8500 | rooms 5 • 6 | 833 | 72 | 4.2 | 43 | 189 |
| 1 2 3 5 6 7 8 | 127 211 170 69 150 163 94 73 | 33 70 51 27 58 61 24 22 | 19 56 22 13 53 60 24 20 46 | 17 47 18 9 46 58 24 20 43 | 294472 | 8 6 26 11 5 1 | 8 6 25 11 5 1 | 1 | 0 0 0 0 0 0 | 3 | 17 30 28 6 6 30 14 10 | 6500 8500 6000 12500 11000 8500 | 5.4.9.20 B 9 5.4.6 | 15 39 23 17 49 29 10 12 37 | 47 51 41 52 53 67 54 56 74 | 4.60 7.60 4.00 7.50 4.40 4.4 | 5 | 9965 |
| 10 11 12 13 16 17 18 19 20 | 132 83 10 146 168 102 114 181 65 | 34 40 39 50 33 52 55 54 | 24 9 34 42 26 26 41 11 32 | 24 7 29 42 23 26 41 11 | 2 5 5 2 | 8 31 10 8 5 7 11 4 21 | 8 8 8 5 6 10 4 | 2 | 000 | 2 | 17 9 19 23 28 20 40 9 | 4500 4500 7500 11500 9500 7500 9000 8000 6500 | 5.4 4.9 5.4 6.7 6.8 5.5 5.4 5.4 | 17 27 27 27 5 13 12 6 | 48 46 52 64 46 50 111 53 | 4.4 4.5 4.1 4.1 3.0 4.6 4.6 4.5 | 1 1 2 3 | 5 1 4 4 1 3 3 2 4 |
| 22 23 24 25 26 27 28 29 30 | 46 181 108 181 124 216 211 69 50 | 162 54 54 67 69 202 14 | 14 25 27 40 37 65 63 12 | 14 25 27 37 49 55 12 | 5 3 3 16 8 | 25 7 14 5 2 6 6 | 23483266 | 3 6 2 | | 2 | 11 41 23 25 20 37 38 7 | 9500 8000 9500 8000 10000 9500 7500 8500 9500 | 4.6 5.6 5.6 5.9 5.9 4.4 | 5 11 9 28 17 27 24 11 5 | 69 48 61 48 49 47 51 48 | 4.16 4.16 3.9 4.9 3.9 4.9 5.2 | | 1 4 2 6 5 6 5 4 1 |
| 32: 33: 35: 35: 37: 38: 40: 41: | 99 61 103 112 41 118 107 49 76 128 | 28 17 25 32 10 38 31 12 42 | 24 15 24 29 38 24 11 19 | 22 15 23 27 34 24 11 19 | 2 | 42138 .7159 | 4 2 1 3 8 ••• 7 1 4 8 | | | 2 | 12 13 17 18 3 21 25 10 14 27 | 10000 10000 9500 7500 10000 9500 7500 9500 | 6.3 5.9 5.0 5.0 5.4 6.0 5.4 6.1 | 16 4 8 11 7 16 4 2 9 | 50 66 110 31 58 65 45 | 4.0 5.6 4.6 4.3 4.6 4.2 3.7 | 1 | 4 . 1555 2225 |
| 43 45 46 47 48 49 51 53 | 165 50 144 44 132 30 8 21 75 | 57 18 44 13 33 7 5 24 12 | 39 13 36 8 21 7 | 34 11 32 8 21 7 | 5 2 4 | 18 5 8 5 12 | 13 5 8 3 12 | 2 | | 1 | 25 12 20 7 6 6 13 7 | 8500 8500 9000 8500 11000 7500 12000 6500 | 5.3 5.7 4.5 5.4 5.2 5.0 6.1 7 | 25 4 24 6 26 1 4 10 | 43 53 56 55 55 55 | 3.1 4.0 4.2 5.2 | 2 2 3 | 14 28 25 2 3 |
| 54 55 59 | 198 31 205 192 | 55 62 54 | 11 4 49 5 | 11 4 43 4 | 6 | 43 6 13 42 | 43 6 13 40 | • • • | 2 | ::: | 9 33 15 | 9000 8500 4500 | 5.7 5.7 4.8 | 45 10 26 36 | 58 53 55 45 | 4.7 5.1 4.5 4.2 | 1 1 16 | 9 6 13 |
| 19-E 2 3 4 5 6 7 8 | *3833 591 222 195 591 107 **94 248 279 | 1198 185 66 55 179 38 19 78 | 1082 136 59 55 158 35 19 63 76 | 1011 130 58 48 148 31 19 59 75 | 71 6 1 7 10 4 | 93 33 7 18 3 | 79 24 6 17 3 | 14 9 1 | ••• | 23 16 3 | 729 97 45 31 137 26 16 37 55 | 9000 8000 9000 9500 11000 9500 9000 11500 7500 8500 | 5.6 5.1 5.5 6.1 5.5 6.0 5.7 4.8 | 430 80 18 24 36 12 3 39 21 | 58 45 53 51 59 51 58 60 | 4.0 3.8 4.4 4.1 3.9 3.7 4.4 | | 109 24 6 6 15 1 7 |
| 12 13 14 15 17 18 19 20 | 148 58 57 53 47 79 165 158 115 | 49 16 19 18 14 21 52 37 28 | 49 16 19 18 14 21 41 82 38 | 49 16 16 18 14 21 36 82 25 28 | 3 5 | 11 3 | 11 3 3 | 1 | | | 26 14 14 14 17 23 15 21 | 10000 8500 10000 9000 8500 9000 8000 9500 9000 8500 | 6.3 5.6 6.1 5.2 5.6 5.7 6.1 5.3 | 22 24 2 27 65 13 | 59 49 80 59 | 4.4 3.7 3.1 4.2 4.5 | | 23 28 3 2 5 |
| 22 23 24 26 | 189 69 147 29 *68 | 62 19 48 8 19 | 61 19 48 8 19 | 57 19 29 8 19 | 19 | 1 | 1 | ••• | ••• | ••• | 41 9 28 7 15 | 9000 10000 9500 10000 7500 | 6.1 6.0 5.4 6.6 5.3 | 18 8 20 1 4 | 54 64 48 | 4.4 5.5 4.0 | ••• | 2 3 4 ••• |
| 19-F 1 2 | *7078 631 30 | 2000 172 7 | 1687 168 7 | 1619 168 7 | 68 | 308 4 | 277 3 | 28 | 3 | 5 | 1370 152 7 | 12500 16000 13000 | 5.9 5.7 5.7 | 565 13 | 73 | 4.5 4.5 | 14 | 161 7 1 |

Table 2.—CHARACTERISTICS OF HOUSING UNITS, BY BLOCKS: 1960—Con.

| | ļ | | | All housir | ng units | by condit | ion and p | umbing | | | | 151-711/2-121 | Occi | pied hou | sing units | | | |
|--------------------------------------|--------------------------|----------------|----------------|------------------------------|---|----------------|------------------------------|---|---|------------------|----------------|-------------------------------|-----------------------------|---------------------------------------|----------------------------------|-----------------------------|-----------------------------|-------------------------|
| 011 | | | | Sound | | | Deterio | orating | | | Ow | ner occupi | ed | Ren | ter occup | ied | | 1.0 |
| Blocks within census tracts | Total popu- lation | Total | Total | With all plumb- ing | Lack- ing some or all | Total | With all plumb- ing | Lack some facil | or all | Dilap- idated | Total | Average value (dollars) | Aver- age num- ber | Total | Average con- tract rent | Aver- age num- ber | Occu- pied by non- | or mor per son |
| | | | | lacil- ities | facil- ities | | facil- ities | flush toilet | flush toilet | | | (donara) | rooms | · · · · · · · · · · · · · · · · · · · | (dollars) | of rooms | white | roo |
| 3 4 5 | 78 58 43 | 20 16 12 | 20 16 12 | 20 16 12 | ••• | • • • | • • • | • • • | ••• | • • • | 20 15 11 | 13500 13000 15500 | 5.9 5.6 6.1 | ··· | ••• | ••• | *** | |
| 7 | 71 155 | 24 49 | 24 35 | 24 35 | *** | 14 | 14 | • • • | • • • | • • • | 23 31 | 15500 | 5•8 5•5 | ī 13 | 75 | 4.5 | | : |
| 9 | 71 37 | 17 9 | 17 8 | 17 8 | • • • • | ••• <u>•</u> | ···i | ••• | • • • | • • • | 7 | 15000 14000 | 6•3 5•5 | 10 | 166 | 4.1 | *** | |
| 11 | 29 10 | 7 2 | 6 | 6 | ••• | • • • | | • • • | • • • | ••• | 4 | ••• | • • • | | ••• | ••• | *** | |
| 13 | 29 79 | 11 21 | 11 | 11 | | 2 | 2 | • • • | ••• | ••• | 8 19 | 9000 | 5.9 5.6 | 2 | ••• | ••• | ••• | |
| 14 | 132 170 | 39 49 | 37 41 | 37 41 | ::: | 2 7 | 2 7 | • • • | • • • | ••• | 31 37 | 11500 13000 | 5.5 6.1 | 7 | 70 77 | 4.1 4.6 | | |
| 17 | 150 359 | 103 | 38 51 | 33 50 | 5 1 | 4 52 | 2 48 | 2 | ••• | • • • | 27 70 | 11500 12000 | 5•7 5•6 | 13 30 | 76 51 | 4.8 | ••• | |
| 18 | 39 49 | 12 15 | 10 | 8 10 | ••• | 4 5 | 4 5 | • • • | • • • • | • • • | 12 12 | 12000 | 5.6 5.7 | ••• | ::: | ::: | ••• | |
| 21 | 59 78 | 16 23 | 14 | 14 | 3 | 2 7 | 2 7 | • • • • | ••• | ::: | 16 12 | 14500 11000 | 5.7 6.7 | 9 | 67 | 4.4 | ::: | |
| 23 | 70 67 | 22 20 | 18 | 11 | 7 | 4 | 7 | 2 | ••• | ••• | 16 16 | 13000 | 5.6 | 5 3 | ••• | 3.2 | ••• | |
| 25 | 80 118 | 21 31 | 16 31 | 16 31 | ••• | 5 | 5 | • • • | • • • | • • • | 17 25 | 12000 12000 | 5.8 6.1 | 4 | 80 | 4.8 | ••• | |
| 27 | 136 125 | 37 40 | 37 40 | 35 31 | 2 | | *** | • • • | • • • | *** | 20 26 | 13000 | 6.5 5.1 | 17 12 | 65 | 4.5 3.3 | *** | |
| 29 | 146 104 | 36 35 | 36 35 | 34 35 | 2 | • • • • | | • • • • | ••• | • • • • | 26 24 | 12000 11000 | 6.7 5.7 | 10 8 | 62 63 | 3.8 4.0 | ::: | |
| 30 | 78 20 26 | 18 4 7 | 17 | 17 | | ••• | ••• | *** | • • • • | ::: | 15 | 10500 | 6.0 | | *** | *** | *** | |
| 34 | 97 | 29 | 27 | 6 25 | 2 | 2 | 2 | ••• | ••• | • • • • | 5 21 | 9000 | 5•6 5•6 | 2 6 | 61 | 4.0 | | |
| 36 | 94 78 | 24 19 | 24 19 | 22 17 | 2 | *** | ::: | ••• | ••• | ••• | 21 14 | 10500 11000 | 5.7 5.3 | 3 | ::: | *** | 2 | |
| 37 | 121 80 | 35 28 | 31 | 28 20 | 3 | 8 | 4 5 | ***3 | • • • | *** | 23 6 | 11000 | 5.8 5.7 | 9 17 | 56 71 | 4.4 | *** | |
| 39 40 | 228 188 | 74 48 | 66 32 | 64 30 | 2 | 8 16 | 8 15 | • • • | ••• <u>•</u> | ::: | 30 36 | 14000 12500 | 6.5 | 39 11 | 63 | 4.0 | **; | |
| 42 | 120 189 242 | 29 57 68 | 27 52 57 | 27 52 53 | 4 | 2 5 11 | 2 5 11 | ••• | • • • | ••• | 28 35 39 | 13000 11000 11000 | 5.8 6.0 6.1 | 1 18 29 | 68 178 | 4.2 | | |
| 44 | 184 | 48 | 45 | 44 | 1 | 3 | 3 | ••• | ••• | ••• | 39 | 12500 | 6.4 | 9 | 73 | 4.7 | | |
| 45 46 | *217 113 35 | 60 31 11 | 57 28 11 | 53 28 11 | 4 | 3 2 | 2 2 | | • | ''i | 42 21 | 14000 | 6.6 | 18 | 61 | 4.5 | "i | |
| 49 | 23 8 | 6 | | ::: | ::: | 6 | 6 | ••• | ••• | | 1 1 | 12500 | 6.2 | 5 5 | 73 46 | 4.2 3.8 | *** | 1 |
| 51 | 15 62 | 16 | ••• | 2 | | 14 | 11 | | | | 12 | 10000 | 5.5 | 4 | | | | |
| 53 54 | 69 21 | 16 7 | 9 | 9 | ::: | 9 | 9 | 2 | ::: | ::: | 17 5 | 11500 11500 | 5.4 5.4 | 1 | *** | *** | | |
| 55 59 | 5 16 | 3 6 | | | ••• | | | ••• | • • • | | ••• | | ••• | | ::: | ••• | | |
| 62 | 134 | 12 38 | 32 | 32 | ::: | 9 | 7 6 | 2 | ••• | 3 | 5 16 | 10500 | 5.8 6.6 | 6 21 | 51 61 | 3.8 4.9 | | |
| 65 | 63 50 | 21 15 | 20 13 | 20 13 | ::: | 1 2 | 1 2 | • | ••• | • • • | 13 | 13500 12000 | 5.7 6.0 | 14 | 71 | 4.9 | *** | |
| 66 67 | 106 23 16 | 30 7 6 | 6 | 26 | | 3 | 1 | • • • • | | | 22 | 10000 12000 | 5.5 6.0 | 8 | 74 | 5.6 | | |
| 70 | 151 | 41 | | 37 | *** | **4 | 4 | *** | ::: | *** | 22 | 12500 | 6.3 | 19 | 93 88 | 4.4 | *** | |
| 71 73 | 85 20 | 21 | 12 | | • • • | 9 | 7 | | ••• | ::: | 14 | 10500 | 6.5 | | 47 | 4.7 | ::: | |
| 74 | 20 96 | 5 24 | 22 | 22 | ::: | 1 2 | | ••• | | ::: | 4 23 | 9500 | 5.9 | 1 | | ••• | ::: | 1 |
| 76 77 | 85 136 | 28 36 | 25 | 20 | 5 | 11 | 11 | | ::: | • • • • | 19 21 | 11000 | 6.4 | 8 14 | 56 53 | 4.0 | ::: | |
| 78 79 80 | 177 162 66 | 55 16 | 52 | | | 3 | 3 | ::: | | | 28 12 | 11000 11500 | 5.7 | 16 42 | | 4.9 | ::: | ŀ |
| 81 | 79 | 23 | | | 4 | 2 | | ::: | ::: | | 11 9 | 9500 11000 | 5.8 | 11 | 67 60 | 5•2 4•0 | ::: | |
| 82 83 | 43 | 10 | | 6 | | 3 | 3 | *** | ::: | ::: | 6 | 7000 | 5.8 | **4 | *** | *** | ::: | |
| -G | *5550 68 | 1604 25 | | 1505 | 5 ₁ | 45 2 | | 2 | | 3 | 1166 | 12500 10500 | 5.9 | 404 12 | 78 56 | 4.4 | 1 | |
| 2 3 | 96 83 | 26 21 | 26 21 | 26 19 | | | ••• | | | | 21 19 | 11500 | 5.3 | 5 2 | 73 | 4.6 | | |
| 4 5 | 155 161 | 38 48 | 38 44 | 30 40 | 8 4 | 4 | ••• | | | | 29 23 | 11500 | 5.8 5.5 | 9 24 | 56 63 | 3.7 | | |
| 7 | 82 50 | 14 | 14 | 24 14 | • | | ••• | | | | 18 14 | 11500 | 6.3 5.6 | 5 | 68 | 4 • 4 | | |
| 9 | 56 69 | 16 | | | 4 | ::: | | ::: | ::: | ::: | 14 15 | 13000 10500 | 5.4 5.3 | 3 | | ::: | ::: | |
| 10 | 19 47 | | | | | | 1 | | | | 5 9 | 12500 13000 | 7.0 | ••• | | | ::: | |

Table 2.—CHARACTERISTICS OF HOUSING UNITS, BY BLOCKS: 1960—Con.

| Tolerate - T. Travella | | | | All housi | ng units | by condit | ion and p | lumbing | | | | | Осеі | ipied hou | sing units | | | |
|--|---|---|---|---|---|----------------------------|---|--|------------------|---|--|---|---|--|---|---|--------------------------------------|---|
| nı ı | | | | Sound | · · · · · · · · · · · · · · · · · · · | | Deteri | orating | | | O۷ | ner occupi | ed | Ren | ter occup | ied | | 1.01 |
| Blocks within census tracts | Total popu- lation | Total | Total | With all plumbing facil-ities | Lack- ing some or all facil- ities | Total | With all plumb- ing facil- ities | Lack some facil With flush toilet | | Dilap- idated | Total | Average value (dollars) | Average number of rooms | Total | Average con- tract rent (dollars) | Average number of rooms | Occu- pied by non- white | or more per- sons per room |
| 13 14 15 17 19 20 21 23 | 52 102 113 42 45 68 47 150 | 1299011814460 11814460 | 14 29 28 10 11 18 11 44 6 | 14 27 27 10 10 18 11 38 6 | 1 6 | 1 | 1 | | | | 12 25 27 4 8 18 11 22 60 | 11500 12500 12500 12500 12500 12500 12000 13500 12500 | 55.6 5.9 6.0 5.4 5.5 5.5 5.7 | 3 4 2 6 3 | 106 | 5.7 | 1 | 2 1 1 5 |
| 24 25 29 31 32 34 35 36 | 145 209 9 **85 139 64 73 157 42 68 | 37 6 4 39 20 20 55 13 28 | 36 60 39 19 20 46 11 21 | 35 53 39 17 20 46 11 21 | 2 | 1 7 | 2 1 9 1 7 | | **** *** *** *** | 1 | 29 38 28 18 13 32 6 | 11500 11000 15000 12500 12500 11500 11500 12500 | 6.2 5.9 6.4 6.1 7.1 6.1 5.2 | 7 20 10 2 7 21 6 | 60 57 76 76 112 59 | 5.3 3.9 4.0 5.0 4.3 4.7 3.8 | | 3 6 |
| 38 39 40 41 42 43 45 46 | 59 60 56 25 18 81 92 91 77 56 | 20 159 8 62 22 22 22 20 | 20 14 19 8 6 21 28 25 22 | 20 14 19 8 6 21 26 25 22 | 2 | 1 | 1 | | | 1 | 15 13 13 6 6 20 21 21 17 | 13500 13000 13000 9500 11500 12000 13000 13000 | 6.9 6.2 5.8 5.8 6.7 6.3 5.7 6.0 6.3 | 5 2 6 1 2 7 4 5 8 | 74 | 4.6 3.8 4.3 4.4 4.0 | | 1 1 1 1 1 2 2 |
| 48 49 50 51 52 53 55 56 57 | 122 61 40 111 32 146 169 206 *125 | 57 19 13 32 9 42 49 55 40 50 | 57 16 12 31 9 42 49 54 37 | 57 16 12 31 9 42 49 54 37 | | 1 1 3 | 3 1 1 1 1 3 | | 100 | *** | 16 14 7 12 9 34 44 42 31 | 12500 11000 12500 16000 12000 12000 12500 11000 | 6.7 6.1 5.8 6.1 6.2 6.1 6.3 5.3 | 40 3 20 7 5 13 | 113 64 75 65 70 65 | 5.0 5.6 4.4 4.8 4.1 3.4 | | 1 1 3 2 1 3 3 6 |
| 58 59 60 61 63 67 68 69 | 90 145 115 98 66 26 88 **55 76 | 26 36 34 30 14 7 26 16 24 | 26 35 33 28 14 7 26 16 24 | 24 35 33 26 14 7 23 16 24 | 2 | 1 1 2 | 1 1 | 2 | ••• | • | 21 31 17 24 13 7 17 4 20 | 11500 13000 11000 11500 14000 11500 18000 11000 14500 | 5.16 6.0 5.84 5.9 5.7 5.2 | 3 5 17 5 ••• 9 8 4 | 63 65 49 212 81 | 3.8 4.7 3.8 4.0 3.3 | | 2 2 2 1 1 |
| 71 72 73 | 77 195 114 | 23 60 33 | 23 60 33 | 23 60 33 | ••• | ••• | ::: | | ••• | ::: | 21 47 27 | 19000 10500 10500 | 5.9 5.1 5.0 | 12 6 | 85 89 | 5.2 4.7 | *** | 3 |
| 19-J 2 3 4 5 6 7 8 | *5419 99 8 900 147 236 8 59 **111 | 1541 33 4 272 51 75 2 16 25 | 1422 29 253 51 75 10 25 | 1405 29 253 51 75 10 24 | 17 | 109 | 101 | | ••• | 10 | 1205 30 188 23 38 9 21 | 14000 12500 14000 18000 20000 8000 13500 | 5.6 5.6 5.7 6.7 6.2 5.9 5.9 | 289 3 65 28 33 7 4 | 95 104 104 114 53 | 4.4 4.8 4.8 4.8 4.4 | 2 | 90 16 4 3 |
| 10 11 12 13 14 15 16 17 | 203 183 43 57 160 196 25 4 55 | 55 57 13 13 43 56 7 17 21 | 48 39 9 13 43 55 5 16 20 | 44 39 9 13 43 55 5 15 20 | 1 | 7 14 4 1 2 | 5 9 4 1 2 | 2 5 | ••• | 4 | 44 25 9 7 35 46 5 | 10500 10500 11000 10000 12500 12500 17500 14000 | 6.5 6.1 6.1 6.3 5.9 6.2 | 9 31 2 6 6 10 2 | ::: | 3.9 3.6 3.8 4.2 4.6 | 1 | 2 |
| 20 21 22 23 24 25 26 27 28 | 16 15 35 134 142 8 24 30 91 | 4 4 9 34 36 3 6 8 22 26 | 30 30 30 30 22 25 | 32 30 36 22 25 | ••• | 1 2 6 3 2 | 1 2 6 3 2 | | ••• | | 8 29 32 4 7 22 25 | 10000 15000 14000 15000 15000 13500 | 5.3 5.8 5.7 5.7 5.8 5.7 5.8 | 1 5 4 | ::: | 5.2 | | 4 |
| 30 31 | 163 114 | 45 41 | 45 40 | 43 | 2 | | | | ::: | | 40 19 | 14000 15500 | 5 • 8 5 • 5 | | | 4.0 | | |

Table 2.—CHARACTERISTICS OF HOUSING UNITS, BY BLOCKS: 1960—Con.

| | | | | All housin | g units | by condit | ion and pl | umbing | | | | | Occu | pied hou | sing units | | | |
|---|--|--|---|---|---|------------------------------|---|--|---|------------------|--|---|--|--|---|---|--------------------------------------|---|
| Blocks | | | | Sound | | | Deterio | | | | Ow | ner occupi | ed | Ren | ter occup | ied | | 1.01 |
| within census tracts | Total popu- lation | Total | Total | With all plumb- ing facil- ities | Lack- ing some or all facil- ities | Total | With all plumb- ing facil- ities | Lack some of facili With flush toilet | or all | Dilap- idated | Total | Average value (dollars) | Average number of rooms | Total | Average con- tract rent (dollars) | Average number of rooms | Occu- pied by non- white | or more per- sons per room |
| 32 33 35 36 37 39 40 | 101 110 104 179 204 55 165 601 | 28 35 33 41 56 17 46 156 4 | 28 34 30 40 56 16 41 | 28 34 30 40 56 14 41 | 2 | 1 3 1 5 8 | 1 3 1 | | | ••• | 23 31 30 39 47 14 44 | 15000 17000 13000 13500 14500 12000 13000 | 6.2 6.1 5.7 6.2 5.8 5.1 5.8 | 5432822.66. | 58 75 | 3.0 4.1 4.0 | | 10 |
| 42 43 44 | 239 47 88 | 67 16 23 | 61 16 17 | 60 16 17 | ::: | 5 6 | 5 6 | ••• | ••• | 1 | 58 12 23 | 15500 18500 11000 | 5.7 6.0 5.8 | | 88 | 4.3 | ::: | 1 |
| 19-K 2 3 4 5 7 8 | *3850 81 93 36 47 130 30 39 63 **35 | 1241 23 25 12 14 10 13 17 | 1076 20 17 8 13 38 10 12 16 | 1040 20 13 8 10 36 10 12 16 | 36 | 150 1 6 4 1 3 | 121 4 4 1 3 | 29 | | 15 2 2 | 838 12 16 12 8 29 10 2 14 5 | 13500 12500 11500 12500 15000 13000 13500 12500 18000 | 5.8 5.5 5.8 6.3 5.7 6.2 5.8 4.8 | 382 11 8 6 12 11 3 | 75 70 56 83 74 | 4.2 5.1 3.1 3.0 3.8 5.0 | 1 | 58 2 3 2 2 |
| 10 11 12 13 14 15 16 17 | 13 50 26 28 66 97 80 144 76 | 4 14 8 10 20 25 24 41 26 28 | 12 7 9 20 23 22 40 26 27 | 12 7 9 18 23 22 40 26 27 | 2 | 1 2 1 | 1 | 2 | | 1 | 18 22 21 31 18 | 12500 13500 11000 11500 15500 14500 13500 | 5.5 6.0 5.5 5.5 5.4 5.6 5.4 | 13 2 1 1 2 2 2 9 8 | 88 | 4.8 5.2 4.6 | | 2 2 1 |
| 20 21 22 23 24 25 27 28 29 | 56 11 45 73 122 69 122 148 97 | 21 16 19 36 27 55 42 36 | 21 16 14 30 25 52 42 36 | 18 16 14 30 21 50 42 36 | 3 | 5 5 2 3 | 5 5 2 3 | | ••• | 1 | 14 6 4 18 15 13 32 30 | 14500 25000 13500 14000 | 5.6 5.5 5.9 6.4 6.0 | 5 10 15 18 12 40 9 4 | 61 58 88 109 66 | 3.5 4.1 | | 5 1 |
| 31 32 33 34 36 37 38 | 107 207 208 171 160 178 51 78 84 | 66 63 50 60 16 22 28 | | 60 62 61 40 38 8 | 2 2 | 7 19 8 | 13 | 2 6 2 4 | | 3 | | 13000 12500 15500 18500 13500 14000 12000 | 5.9 6.2 6.3 6.3 6.0 6.3 5.7 5.4 | 8 13 20 20 16 13 2 6 2 | 61 70 77 65 62 | 4.5 4.4 4.8 3.0 3.2 | | 1 |
| 41 42 43 | 222 126 108 | 42 | 56 23 21 | 23 | • • • • | 19 | 15 | 4 | | *** | 19 | 13500 | 5.9 | 5 20 14 | 84 | 4 • 3 | | 1 1 |
| 19~L | 198 76 | 7 44 7 46 9 20 1 33 3 59 | 38 44 46 49 20 33 58 | 32 44 46 39 19 33 35 57 | 2 2 1 | | 1 | ••• | 0 | | 16 26 35 22 15 19 43 | 15000 14000 15000 14000 14000 16000 16000 17500 | 6.5 6.9 6.5 6.0 6.0 5.9 5.9 | 462 21 16 11 18 3 14 14 | 68 86 87 60 75 | 3 3 8 5 0 5 0 4 0 5 1 5 0 5 0 5 0 6 6 6 6 6 6 6 6 6 6 6 6 6 6 | | 3 3 2 1 1 2 |
| 10 11 12 13 15 16 17 | 10. 12: 11. 5: 22: 21: | 1 27 3 37 9 42 8 17 6 62 8 63 | 24 35 4 1 5 5 5 4 | 24 5 35 1 39 7 17 1 52 9 57 8 54 | 7 | 2 16 | 3 1 1 1 1 1 2 12 3 3 | 6 | | | 24 27 38 16 46 54 | 13500 14000 12500 12500 13000 13500 14000 14000 | 5.7 5.7 5.8 5.6 6.4 6.4 6.2 6.0 | 1 24 6 10 37 | 80 80 1 1 1 1 1 1 1 1 1 1 1 1 1 1 1 1 1 | 4 · 1 4 · 1 4 · 1 4 · 0 4 | | 3 1 1 1 1 3 |
| 20 · · · · 21 · · · · 22 · · · · 23 · · · · 24 · · · 25 · · · 26 · · · 27 · · · | 15 17 17 13 6 | 9 49 1 5 7 41 3 3 3 19 | 4 1 4 3 4 7 3 9 1 4 2 | 7 47 | 7 | 1 | | | | | 40 42 43 18 18 | 13000 13000 11500 11500 12000 12500 | 6 · 1 6 · 0 5 · 9 5 · 7 0 6 · 1 0 5 · 8 | | | 3.9 3.4.6 | 5 | |

Table 2.—CHARACTERISTICS OF HOUSING UNITS, BY BLOCKS: 1960—Con.

| | | | | All housir | ng units | by condit | ion and p | lumbing | | | | | Оссі | pied hou | sing units | | | |
|--|--|--|--|---|---|--------------------------------|---|--|---|------------------|---|---|---|---|--|---|--------------------------------------|---|
| , | Ì | | | Sound | | | Deteri | orating | | | Ow | ner occupi | ed | Ren | ter occup | ied | | 1.01 |
| Blocks within census tracts | Total popu- lation | Total | Total | With all plumb- ing facil- ities | Lack- ing some or all facil- ities | Total | With all plumb- ing facil- ities | Lack some facil With flush toilet | or all | Dilap- idated | Total | Average value (dollars) | Aver- age num- ber of rooms | Total | Average con- tract rent (dollars) | Average number of rooms | Occu- pied by non- white | or more per- sons per room |
| 28 29 30 32 33 34 35 36 | 85 85 213 90 71 28 **76 90 110 | 30 33 60 32 24 8 17 33 15 | 25 18 51 26 18 8 17 24 31 | 25 18 51 25 18 15 24 31 | 1 | 55 9 6 • • • • 8 2 | 559682 | ••• | * * * * * * * * * * * * * * * * * * * | 6 | 29 22 53 22 6 5 14 23 29 | 12500 14500 13500 15000 17500 14500 13000 13500 | 5.63 6.2 5.7 5.7 5.4 6.4 6.4 6.4 | 7 9 14 3 3 8 4 5 | 76 69 81 | 3.7 4.3 3.9 4.3 | **** **** **** **** **** **** **** | 5242 |
| 39 40 41 42 43 44 46 47 | 143 173 183 190 191 180 168 164 56 | 9994 55 55 45 45 45 40 20 | 30 47 47 57 52 49 45 41 19 20 | 30 47 45 48 42 41 19 20 | 2 5 4 7 3 | 8 2 7 | 6 2 7 | 2 | 0 0 0 0 0 0 | 1 | 37 46 46 42 31 38 42 17 | 12000 15000 12500 12500 13500 14000 13500 14500 15000 | 5.7 5.0 6.0 6.5 6.1 6.2 6.2 5.8 | 2 6 7 9 8 17 5 1 2 | 80 66 54 69 68 67 | 4.8 4.0 3.1 4.1 4.2 4.0 | 1 | 3 1 2 6 5 4 2 |
| 50 51 52 53 54 55 57 58 | 42 25 69 71 80 174 204 76 69 | 16 8 19 21 21 45 61 20 12 | 16 8 19 21 21 44 59 19 20 | 16 6 19 19 21 42 57 19 20 | 2 2 2 | 1 2 | 1 2 | | | ••• | 13 7 18 17 18 36 50 13 20 | 12000 14500 13500 13500 13000 13000 12500 12500 14500 | 5.41529 5.505 5.505 5.505 5.506 | 3 1 1 3 1 9 9 6 • • • • • • • • • • • • • • • • • | 74 77 79 | 5.0 5.0 4.2 | 1 | 1 3 2 3 1 1 1 1 |
| 60 61 63 63 64 65 67 67 | 43 78 162 13 40 99 29 39 | 13 26 43 43 12 29 13 12 24 | 13 26 43 12 29 13 12 23 | 11 26 41 12 29 13 12 22 | 2 | | | | 0 0 0 0 1 0 0 1 0 0 0 0 0 0 0 0 0 0 0 0 | ••• | 12 25 39 11 22 11 12 20 | 15000 13500 14000 14500 14500 15500 12000 | 4 4 4 8 • 4 5 5 5 5 6 6 5 5 • 5 5 5 5 5 5 5 5 5 5 5 | 1 4 7 7 3 | 68 | 3.3 | | 2 |
| 20-A, 1 4 5 6 7 8 9 10 | *1232 890 850 850 850 850 850 | 386 39 13 19 29 8 10 22 | 247 17 7 14 26 7 9 | 222 15 5 13 20 7 9 13 | 25 2 2 1 6 | 131 20 6 5 3 | 118 15 4 5 2 | 12 5 2 | 1 | 2 | 182 13 4 8 12 6 7 8 | 7000 6000 7500 8500 8500 8500 8500 | 5.3 4.3 4.8 4.8 5.8 5.4 | 184 21 7 11 16 2 3 | 41 38 38 36 33 | 4.1 3.6 3.6 3.4 3.8 | 10 | 1 2 2 |
| 12 13 14 15 16 17 18 20 | 25 532 64 47 58 69 103 269 | 11 15 26 16 10 16 19 31 5 | 7 9 21 8 5 8 9 13 2 | 7 9 19 8 5 7 8 11 2 52 | 1 1 2 8 | 365 857 818 322 | 3 6 3 8 5 7 8 17 30 | 2 | | 1 2 | 3 4 16 75 9 10 10 2 48 | 6500 6000 6000 6000 6000 5500 | 5.02 5.02 5.02 5.02 5.02 5.02 | 5 11 10 9 5 7 20 3 33 | 42 41 43 49 49 47 47 41 43 | 4.6 4.0 3.0 4.2 4.2 4.4 4.2 | 3 2 | 1254512419 |
| 20-B 2 3 4 5 8 9 10 | 1701 18 85 14 3 11 5 6 21 | 520 4 24 3 1 2 1 1 6 | 264 | 263 | 1 | 241 | 230 | 11 | | 15 | 353 | 11000 | 5.5 | 151 | 72 | 4.5 | 21 | 34 |
| 12 13 14 18 20 21 23 24 | 18 8 6 28 2 68 56 8 19 | 5 2 2 9 2 9 2 9 1 5 5 2 5 2 | 5 8 17 3 | 5 8 17 3 | | 1 2 12 | 1 2 12 | | 0 0 0 0 0 0 0 0 0 0 0 0 0 0 0 0 0 0 0 | | 3 9 18 14 | 12500 11000 7000 | 6.4 | 2 i 1 | ••• | | 5 | 3 |
| 26 27 28 29 30 | 33 16 118 37 38 16 | 8 7 43 8 13 4 | 8 6 43 7 4 | 8 6 42 7 4 | 1 | 1 1 9 | 1 9 | ••• | ••• | ••• | 6 6 32 6 5 | 13500 10500 13000 11000 11000 | 6.0 6.2 6.4 6.7 6.4 | 2 1 10 2 8 | 62 | 4.3 | | 2 |

Table 2.—CHARACTERISTICS OF HOUSING UNITS, BY BLOCKS: 1960—Con.

| | | | | All housi | ng units | by condi | tion and p | lumbing | | | | | Осс | upied hou | sing units | | | |
|--|--|---|---|---|--------------------------------|---|--|--|---|------------------|--|---|--|----------------------------|--------------------------|-----------------------------|---|--------------------------------------|
| D 1 1 | | | | Sound | | | Deteri | orating | | | Ov | vner occupi | ed | Ren | ter occup | ied | | |
| Blocks within census tracts | Total popu- lation | Total | Total | With all plumb- ing | Lack- ing some or all | Total | With all plumb- ing | some | king or all ities | Dilap- idated | Total | Average value | Aver- age num- ber | Total | Average con- tract | Aver- age num- ber | Occu- pied by non- | 1.01 or more per- sons |
| | | | | facil- ities | facil- ities | | facil- ities | flush toilet | No flush toilet | | | (dollars) | of rooms | | rent (dollars) | of rooms | white | per room |
| 32 33 35 36 37 38 | 17 19 7 20 68 63 52 45 | 6 5 2 6 18 19 17 14 20 | 6 3 5 12 1 8 12 13 | 6 3 12 1 8 12 | | 2 1 6 16 9 2 | 1 6 16 9 2 | 1 ••• ••• ••• ••• | | 2 | 5 4 5 13 12 14 12 | 13500 14000 11000 8500 11000 13000 12500 | 4.8 7.2 6.8 5.3 6.3 7.3 | 1 1 5 7 2 2 | 81 60 | 3.8 4.1 | **** *** *** *** *** | 1 |
| 42 43 44 45 47 48 49 51 | 55 429 48 11 78 14 34 34 30 | 16 115 16 3 24 5 11 9 | 9 4 3 5 1 | 9 | ••• | 8 11 11 16 4 9 8 8 | 7 6 11 11 16 4 7 6 8 | 2 | *** *** *** *** *** *** | 3 . 2 . 3 . 2 1 | 9 10 11 11 4 5 4 8 | 9500 13000 9000 12000 8000 | 6.1 5.7 6.3 5.9 6.4 4.8 | 6 245 | 175 69 70 61 | 5+0 4+8 5+7 4+6 | 1 | 1 1 3 1 1 |
| 53 55 56 57 60 62 | 25 28 25 35 34 18 70 46 17 | 7 8 8 11 12 5 26 13 7 | 1 1 2 2 2 5 1 | 1 1 2 2 2 | *** | 7 7 7 9 9 4 21 12 7 | 6 7 6 8 8 4 21 12 7 | 1 | | 1 1 | 4 3 5 8 4 3 7 10 | 10000 10000 12000 7500 | 6.4 5.6 5.3 5.3 | 353362 1625 | 57 54 65 38 | 5.2 4.7 4.8 4.0 | 4 + + 4 + + | 1 2 |
| 20-C 3 4 5 7 8 10 11 | *2483 85 85 30 16 50 57 94 19 6 | 771 23 23 9 6 13 8 29 5 | 658 22 23 9 4 10 3 29 5 | 641 22 23 9 2 10 3 29 | 17 | 109 | 92 | 17 | 0 0 0 0 1 0 0 0 0 0 0 0 0 0 0 0 0 0 0 0 0 | 1 | 530 19 17 7 4 11 8 26 | 11500 7500 11000 12000 6500 8500 11000 | 5.9 5.7 5.2 5.1 5.6 7.5 4.9 7.2 | 211 4 6 2 2 1 | 75 | 4.2 | 25 3 6 11 3 | 47 1 2 2 1 2 3 |
| 16 17 19 20 21 22 24 25 | 2 20 84 47 52 68 35 12 38 46 | 1 5 29 13 16 19 10 4 14 | 29 13 16 19 10 | 29 13 16 19 10 | 1 2 | 1 | 1 | 0 0 0 0 0 0 | 0 | ••• | 24 12 13 16 8 | 15500 16500 14000 14000 14000 14500 | 6.12920 6.66.55 5.55 | . 121322 . 23 | 4 | *** | *** | 1 |
| 27 28 29 30 31 32 34 35 | 79 **76 77 72 21 18 14 28 81 | 21 14 31 20 7 5 5 10 21 37 | 21 14 31 19 7 2 6 21 35 | 21 12 31 19 7 2 4 21 35 | 2 | 1 5 3 4 | 1 4 2 3 | 1 1 | * * * * * * * * * * * * * * * * * * * | | 18 10 12 13 5 3 7 16 28 | 11500 16000 12500 10000 6500 9000 10500 | 5.6 7.5 6.0 5.6 5.8 5.6 6.3 | 2497222347 | 111 65 | 2.9 5.1 | 1 | 1 |
| 37 38 39 40 41 42 43 45 | 68 55 24 40 45 23 21 23 33 | 22 15 8 13 16 11 8 8 9 | 21 14 6 11 14 8 3 7 | 17 14 6 11 14 8 3 7 | 4 | 1 1 2 2 2 2 3 4 1 | 1 1 2 2 2 3 3 1 | 1 | | 1 | 15 13 5 8 12 3 5 5 5 5 7 | 10000 14500 14500 14500 | 6.1685 6.55 6.55 6.55 6.55 6.55 6.55 | 6135363346 | 195 63 75 | 4.2 4.0 4.3 | *** | 1 1 1 1 1 1 1 2 |
| 47 48 50 51 52 53 55 56 | 6 2 26 11 11 3 21 48 10 37 | 2 10 3 5 1 7 11 3 | 5 7 11 | 9 5 7 11 | | 10 | 10 | | * * * * * * * * * * * * * * * * * * * | | 4 3 10 | 10000 | 7.0 | 5 4 1 | 69 | 4.2 | | 2 |
| 58 59 60 61 62 63 | 39 53 43 202 47 39 5 | 9 24 23 64 15 16 | | 9 14 23 38 13 | 2 | 10 24 2 3 | 10 19 2 3 | 5 | ••• | ••• | 1 8 47 14 11 | 10500 10500 13000 | 8 · 1 5 · 7 5 · 9 5 · 2 | 8 15 18 14 | 84 79 64 50 | 6.1 3.9 4.2 3.7 | 1 | 1 4 |

Pittsburgh, Pa.

| | | | | All housi | ng units | by condi | ion and p | lumbing | | | | | Occ | upied hou | sing units | - | | |
|--|---|---|--|--|---|------------------------------|---|--|--|---------------------|--|--|---|--|---|--|--|---|
| 51.1 | | | | Sound | | | Deteri | orating | | | Ov | ner occupi | ed | Ren | iter occup | ied | | 1.01 |
| Blocks within census tracts | Total popu- lation | Total | Total | With all plumb- ing facil- ities | Lack- ing some or all facil- ities | Total | With all plumb- ing facil- ities | Lac some facil With flush toilet | or all | Dilap- idated | Total | Average value (dollars) | Average number of rooms | Total | Average con- tract rent (dollars) | Average number of rooms | Occu- pied by non- white | or more per- sons per room |
| 66 68 69 73 | 18 17 28 16 | 6 7 9 4 | 6 6 5 | 6 6 5 | ••• | 1 4 | 1 3 | 1 | *** | *** | 5 5 7 | 10500 | 6.6 5.0 5.3 | 2 2 | ••• | ••• | | 1 |
| 20-9 1 2 3 4 5 6 7 9 | *2024 142 22 89 62 36 76 44 | 610 43 9 29 18 18 11 21 14 | 571 29 8 21 13 14 11 18 14 | 543 27 8 18 13 12 11 18 13 | 28 2 | 36 13 1 7 5 4 | 31 10 15 5 4 | 2 | ************************************** | 3 1 1 | 386 29 5 14 14 14 9 18 | 10500 8500 5500 8000 9500 10500 | 6.3 5.4 4.7 5.6 5.3 6.4 6.8 | 201 11 3 13 3 4 2 2 4 | 64 45 46 | 4.6 | 1 0 0 1 0 0 | 43 6 22 1 1 1 |
| 17 18 19 20 21 23 24 25 26 | 99 72 *111 242 93 82 839 **47 | 33 24 34 60 76 34 23 10 44 | 33 24 34 60 76 34 23 9 5 | 29 208 56 76 34 29 54 | 4 | 1 | 1 | | 0 0 0 0 0 0 | | 22 17 23 37 45 24 14 7 3 | 9000 9500 9000 10000 11000 13500 13500 | 5.7 6.0 6.6 6.8 6.9 8.0 6.9 | 11 69 22 29 7 3 2 | 50 60 68 60 65 77 | 4.4 4.0 4.1 4.5 4.7 4.6 4.5 | | 3124 |
| 27 28 29 33 34 36 37 | 92 38 14 9 46 82 44 | 29 11 4 3 11 23 16 | 29 11 10 23 16 | 28 11 9 23 | 1 | 1 | 1 | 4 4 0 4 0 4 0 4 0 4 0 4 0 4 0 4 0 | 4 0 0 0 0 0 0 0 0 0 0 0 0 0 0 0 0 | | 20 1 4 13 4 | 14500 | 6.5 | 7 9 7 9 12 | 74 78 69 82 | 4.4 4.8 5.0 5.7 4.0 | *** | 4 |
| 20-E 1 4 5 6 7 9 10 11 | 3114 154 46 602 145 8 135 29 | 918 4 17 16 16 38 20 2 36 12 | 735 11 6 8 26 19 | 678 678 67 7 20 17 18 11 | 57 2 1 6 2 | 168 10 8 12 1 | 152 9 8 12 15 | 14 | 2 | 15 | 592 13 5 8 28 15 | 9000 6500 7500 6500 6500 6500 7500 | 6.0 5.3 6.8 3.8 5.7 5.9 | 289 4 8 7 7 5 | 53 44 44 39 49 | 4.3 4.1 4.0 4.6 4.2 | 19 | 91 5 6 3 4 |
| 14 15 20 21 22 24 25 26 | 29 554 454 454 59 | 7 9 8 13 12 11 9 16 25 | 6 8 8 5 12 7 6 16 24 | 6 8 8 5 9 9 7 6 15 23 | 3 3 | 1 1 4 1 1 3 | 1 4 1 | | | | 5 6 8 3 8 6 5 12 19 | 8500 6500 8500 8500 10500 11500 | 0 6 5 5 5 5 6 6 6 6 6 6 6 6 6 6 6 6 6 6 | 23.2545446 | 60 | 4.2 | | 1 1 2 1 2 2 |
| 28 29 30 31 32 35 36 37 | 77 101 89 109 116 66 113 77 28 142 | 24 328 29 30 30 40 40 40 44 | 243 289 29 30 30 30 94 | 20 28 22 27 34 20 30 30 | 2 | 1 | 8 | | | | 18 24 18 17 25 13 19 9 5 | 10500 10500 10000 10000 10000 12000 12500 9500 10500 | 6.10 6.5 6.5 6.5 6.5 6.5 7.0 6.2 | 6 9 10 12 10 7 21 19 4 | 55 57 53 57 55 78 65 53 | 3.5 3.6 4.4 4.1 4.4 4.9 4.1 3.8 | | 2225212114 |
| 38 39 41 41 45 46 47 | 115 18 21 22 25 16 106 86 | 32 12 5 6 6 4 34 29 | 32 12 4 3 1 2 ••• | 31 11 4 3 1 2 | 1 | 1255 | 1155.95 | 1 | 0 | 1 | 17 10 4 4 4 18 | 9000 11500 6500 8000 | 6.6 6.3 5.7 6.3 | 15 2 1 1 2 1 11 17 | 37 | 4.3 5.4 4.0 | 1 | 1 2 1 2 5 |
| 51 52 53 55 57 58 61 62 | 25 33 44 97 87 48 24 59 52 | 9 12 23 25 15 10 18 | 6 2 14 22 15 10 16 | 4 2 3 14 19 15 10 16 14 3 | 3 | 3 7 9 3 3 | 36 87 3 | 1 1 2 | 0 0 0 0 0 0 | 2 | 8 6 8 19 19 13 8 12 13 | 7000 7500 7500 8000 9000 11000 12500 7000 8000 | 5.8 6.0 6.1 5.9 5.7 6.0 5.2 6.1 | 1 3 4 5 1 2 3 | *** | 4.2 | 4 | 1 1 4 3 1 3 |
| 66 67 | 6 18 | 3 5 | 2 | | ••• | | | ••• | *** | ::: | 5 | 10000 | 6.2 | ::: | ••• | ::: | ••• | ••• |

Table 2.—CHARACTERISTICS OF HOUSING UNITS, BY BLOCKS: 1960—Con.

| | | | | All housi | ng units | by condi | tion and p | lumbing | | | | | Occ | upied hou | sing units | | | *************************************** |
|--|---|---|--|---|---|---------------|------------------------------|---------|---|------------------|--|--|--|-------------------------|---|--------------------------|--------------------------------------|---|
| Blocks | Total | | | Sound | | | II | orating | | | Ov | vner occupi | ed | Rer | ter occup | ied | | 1.01 |
| within census tracts | popu- lation | Total | Total | With all plumb- ing facil- ities | Lack- ing some or all facil- ities | Total | With all plumbing facilities | some | king or all ities No flush toilet | Dilap- idated | Total | Average value (dollars) | Average number of rooms | Total | Average con- tract rent (dollars) | Average number of rooms | Occu- pied by non- white | or more per- sons per room |
| 68 69 70 74 76 80 | 7 13 61 11 29 27 30 4 63 | 2 425 8 0 8 1 9 | 568 | 5 5 6 4 | 1 2 | 1 4 | 1 4 | 3 | 0 | 2 | 5 7 4 | 6500 7000 6000 | 5.8 5.0 | 3 3 4 | | *** | 3 | 1 1 |
| 20-F 4 6 7 8 9 10 11 | 649 25 43 43 49 19 20 52 5 | 188 7 11 7 16 6 7 12 1 | 177 7 10 7 12 6 7 12 | 177 7 10 7 12 6 7 12 | *** | 7 | 7 1 | | | 3 | 131 5 9 6 8 4 1 11 | 9500 8500 9500 7500 9000 | 5.9 6.2 6.2 5.8 6.0 | 45 12 7 15 | 29 | 4.4 2.7 3.6 | 2 | 18 |
| 13 14 15 18 20 | 14 252 47 18 51 | 4 81 10 4 13 | 77 10 | 77 10 | ••• | 3 | 3 | ••• | ••• | 1 | 55 10 10 | 10500 8500 9000 | 5.6 6.3 | 20 | 50 | 4.7 | *** | 10 |
| 20-G 2 3 4 6 7 8 9 12 | 2993 76 26 15 12 7 3 11 16 21 | 895 24 10 4 1 1 4 2 5 | 556 | 528 | 28 | 294 | 274 21 6 | 18 | 2 | 45 2 3 | 596 15 7 | 8500 6000 6500 | 5.6 5.8 5.6 | 281 | 56 43 | 4.2 | 34 8 9 | 98 1 1 |
| 14 15 16 17 22 23 24 25 | 14 10 5 6 16 25 179 131 2 | 4 4 1 1 4 8 59 35 3 | 1 33 6 | 1 33 6 | | 6 23 27 | 6 23 27 | | | 1 3 2 | *** *** *** *** *** *** *** | 9000 12500 10500 | 6.4 | 3 15 12 | 108 56 | 4.2 4.1 | ••• ••• ••• 5 1 | 6 |
| 28 30 31 39 40 41 42 44 | 8 3 4 8 14 66 43 39 65 17 | 4 1 3 4 20 13 10 | 20 13 10 13 4 | 19 13 10 13 4 | 1 | | | | | | 14 12 8 | 9000 8500 9000 7500 | 5.9 6.3 6.0 6.1 | 6 1 2 1 1 | 39 | 3.3 | | 1 1 2 |
| 45 46 47 48 50 51 53 54 | 175 40 8 14 29 60 42 43 55 | 52 11 3 7 8 22 11 11 20 | 51 11 7 8 21 10 11 20 | 48 11 7 8 21 10 11 19 | 3 | 1 1 1 2 | 1 1 1 1 | | | | 46 10 ••• 4 4 1 5 6 16 | 9000 10000 9000 9500 8000 10000 | 5.7 5.6 6.0 6.3 5.4 5.6 | 61 341 2643 | 46 55 57 | 4.2 3.7 4.5 | *** | 2 2 2 2 3 |
| 55 56 57 58 59 60 61 63 64 | 12 17 10 11 16 28 27 20 33 85 | 4 4 4 4 7 8 6 12 28 | 4 8 6 | 4 6 4 10 22 | | 3 | 3 | | | | 4 6 4 10 | 8500 10000 9500 | 5.5 5.4 5.3 | 3 2 2 2 14 | 51 | | | 2 1 1 |
| 65 66 67 68 70 71 72 73 | 51 46 46 41 130 13 13 20 28 26 | 17 15 15 13 39 4 4 5 7 | 14 13 15 13 34 ••• | 14 13 15 13 30 | 4 | 5 | 5 | 1 1 | | | 999829 | 9500 9500 8500 8500 9000 | 5.4 4.9 6.2 6.3 5.4 | 6 6 6 5 9 2 4 1 | 60 60 63 63 50 | 4.0 4.2 4.2 4.1 | 1 | 2 2 1 4 1 2 |

Pittsburgh, Pa.

| | | | | All housin | ng units | by condit | ion and p | lumbing | | | | | Осс | upied hou | sing units | | | |
|--|--|--|--|--|--------------------------------|--|---|--|---|---|--|---|--|--|----------------------------------|---|-----------------------------|----------------------------|
| | | | | Sound | | | Deteri | orating | | | Ow | ner occupi | ed | Ren | ter occup | ied | | 1.01 |
| Blocks within census tracts | Total popu- lation | Total | Total | With all plumb- | Lack- ing some or all | Total | With all plumb- | Laci some facil | or all | Dilap- idated | Total | Average value | Aver- age num- ber | Total | Average con- tract | Aver- age num- ber | Occu- pied by non- | or more per- sons |
| | | | | ing facil- ities | facil- ities | | facil- ities | With flush toilet | No flush toilet | | | (dollars) | of | | rent (dollars) | of rooms | white | per room |
| 75 76 77 78 79 80 81 | 12 31 26 11 19 13 4 | 488444 | 8 6 | 8 6 | | 2 | 2 | 0 0 0 0 0 0 0 0 0 0 1 0 0 1 0 0 1 0 | • | • | 5 | 6000 | 5.2 | 3 | ••• | *** | | 1 |
| 83 84 | 6 18 | 2 5 5 | 5 | 5 | | • • • | • • • • | ••• | ::: | | 3 | | ••• | 2 | | | ••• | 1 |
| 86 87 89 90 91 93 96 97 | 15 18 7 8 7 12 16 10 | 152222343 | 5 | 5 | | 9 | | | | | 3 | 8000 | 5.6 | 2 | | ••• | | 2 |
| 102 103 104 105 107 109 114 118 | 37 44 10 64 18 35 44 42 56 | 10 14 4 18 4 13 12 10 13 | 5 11 6 5 2 3 | 4 8 6 4 2 3 | 1 3 | 5 2 16 7 7 8 9 | 5 2 16 6 7 7 | 1 | ••• | 1 | 7 10 13 4 9 7 | 6500 8000 5500 6500 7000 7000 | 5.3 5.4 5.0 4.9 6.1 5.5 | 2 4 5 8 3 3 | 43 | 3.8 | 1 | 2 3 3 |
| 119 120 122 123 125 | 11 14 137 62 7 | 5 5 45 20 4 | 4 | 4 | ••• | 3 5 41 17 | 34 32 15 | 1 8 2 | 1 | 3 | 5 5 28 17 | 4500 4500 6000 7000 | 4.4 4.8 5.1 5.6 | 15 3 | 37 | 4.3 | ••• | 5 |
| 20-H 2 3 4 5 6 7 8 9 | 2686 85 26 13 63 27 16 55 13 | 799 20 8 6 23 7 5 21 4 | 506 | 478 5 12 10 | 28 | 253 18 3 6 10 7 4 9 | 237 18 3 3 9 7 4 7 | 3 1 2 | | 40 2 1 2 2 | 463 14 3 ••• 9 1 3 11 | 9000 7000 9500 11000 | 5.8 5.6 5.6 5.7 | 305 5 4 6 11 6 2 10 | 50 56 35 51 61 53 | 4.4 4.0 3.2 4.2 3.7 4.0 4.8 | 7 | 957 |
| 11 12 13 14 15 16 17 18 20 | 17 29 104 23 46 70 49 32 56 | 4 11 29 6 11 22 17 8 20 | 6 3 1 2 5 12 7 20 | 6 3 1 2 5 10 7 20 | 2 | 5 24 4 7 17 5 1 | | 2 | *** | 2 1 2 | 9 16 4 6 12 15 7 | 7500 10000 7500 11000 7500 7000 11000 | 5.0 5.7 6.0 5.8 5.2 6.1 | 13 2 5 9 2 1 7 | 52 | 4.2 4.4 4.1 | | 2 |
| 22 23 24 25 26 27 28 29 30 | 26 66 34 18 31 40 29 61 2 | 6 17 10 4 7 12 5 17 1 | 7 5 10 3 14 | 4 4 5 5 10 3 12 | 2 2 | 1 13 2 2 2 2 3 | 2 2 2 2 3 | | *** | 3 | 3 13 6 5 10 4 11 | 9500 7500 7500 12000 9500 7500 | 6.0 5.7 7.6 5.8 5.2 | 3 4 4 2 1 1 6 | 54 | 3.8 | 4 | |
| 35 36 37 38 40 41 42 43 | 25 92 15 63 26 4 60 14 50 | 8 20 6 22 7 1 16 4 16 | 17 6 20 3 14 | 8 17 6 20 3 | | 1 2 2 | 1 1 2 2 | 1 | | 1 2 | 5 16 4 18 3 3 | 8500 8500 12000 | 7.2 6.7 5.8 5.8 | 2 4 1 2 3 | 37 | 4.0 | | 2 |
| 45 46 48 49 50 51 53 54 | 31 52 11 30 33 203 29 30 16 208 | 13 9 3 7 7 59 7 9 6 | 7 7 6 44 6 9 | 111 7 7 5 42 4 9 | 1 2 2 | 1 9 | 9 | | | | 111 6 3 5 38 4 8 5 | | 5.8 5.4 5.5 5.3 | | 40 | 4.5 | | 1 |

Table 2.—CHARACTERISTICS OF HOUSING UNITS, BY BLOCKS: 1960—Con.

| Description Total Total Population Total Population Total Population Total Population Total Population Total Population | | | | | All housi | ng units | by condi | tion and p | lumbing | | | | | Occ | upied hou | ising units | | | |
|---|------------------|----------|----------|---------|----------------------|-----------------------|---|----------------------|---------------|------------------|---------|----------|--------------|-------------|-----------|--------------------------|----------------------|------------|----|
| with the proper | n | | | | Sound | | | Deter | orating | | | O۱ | vner occupi | | r | | | <u> </u> | Γ |
| | within census | popu- | Total | Total | all plumb- ing | ing some or all | Total | all plumb- ing | some facil | or all lities | | Total | value | age num- | | Average con- tract | Aver- age num- | pied by | i. |
| 58. | | , — | | | | | | | flush | flush | | | (dollars) | of | | | of | white | to |
| 1 | 58 59 | 64 61 | 20 17 | 17 | 17 13 | 1 | 1 3 | 1 3 | • • • • | *** | 2 | 13 11 | 8500 7500 | 5•7 5•2 | 5 5 | 58 44 | 4.6 | ::: | |
| *** *** *** *** *** *** *** *** *** ** | | 57 | 16 | 12 | 12 | • • • | 1 | 1 | • • • • | | 3 | 9 | | | | | | | |
| 1 | 4 | | 4 | | | | • | | | | | | | | | | 3.6 | 24 | |
| 7 | | | | | | | | | ••• | ••• | • • • | • • • | ••• | ••• | ••• | ••• | • • • | • • • | |
| 0. | 7 | 116 | 40 | 23 | 22 | 1 | 14 | 9 | 5 | ••• | 3 | 6 | • • • | 5.2 | 30 | 48 | 4.0 | 4 | |
| 11 | 9 | 5 | 6 | 3 | 1 | | | | t | ı | | | 1 | | | | | | |
| 12 | | | | ••• | ···· | ••• | • | • • • • | ••• | ••• | ••• | ••• | • • • | | ••• | | | | l |
| 2 | | | | | | | *** | | | | | | | | | | | | |
| 6 . 27 7 2 2 | 2 | | | | | | | | | | | | | | | | | | |
| 0 | | | 7 | | 2 | *** | • • • • | | ••• | • • • • | 5 | 2 | • • • • | | 5 | | 3.8 | 1 | |
| 1 | 9 | 51 | 13 | 13 | 11 | 2 | • • • • | | | | • • • • | | | | | ľ | | 1 | |
| 14 | 12 | 9 | 3 | ••• | | | ı | 1 | | | | | | | | | | • • • | |
| 17. 37 | | | | | | | | 11 | | | • • • • | 12 | | 6.6 | 3 | ••• | ••• | ••• | |
| 22. | 17 | 37 | 14 | | | | | | | | | | | | | | 4 | | |
| 22. 20 6 6 6 | 21 | 284 | | | | | | | | 1 | | | | | | | | | |
| 25. 92 25 25 25 23 2 24 1000 5.0 5.9 2 25 25 25 25 25 25 25 25 25 25 25 25 25 | | | | 6 | 6 | ••• | ••• | ••• | • • • • | • • • | • • • • | 6 | 15500 | 5.3 | | ••• | | | |
| 576 | 25 | 92 | 25 | 25 | 23 | | | | | 1 | | | | | | | | | |
| 28. 6 1 1 1 1 2 2 2 1 13 18000 5.8 2 1 1 2 3 1 3 18000 5.8 2 1 1 3 18000 5.8 2 2 1 1 1 1 1 1 1 1 1 1 1 1 1 1 1 1 1 | 27 | | | | | | 3 | II | | | | | 12000 | | 2 | | | *** | |
| 32 11 3 | 28 | | 1 | • • • • | ••• | ••• | • • • • | | • • • | ••• | ••• | • • • | | ••• | | • • • | ••• | | |
| 34. 214 60 58 27 1 2 2 | | | | | | l . | | II | | | | | | | | | | | |
| 356. \$3 16. 8 8 6. 6 6 6 | 33 | | | | | | | | | | | | | | | | | ••• | |
| 378. | 35 | 84 | 28 | 28 | 28 | , | • • • • | ••• | | | | | | | | | | | |
| 38. | 37 | 20 | 10 | 4 | | t | _ | R | | | | | | | 3 | ••• | *** | • • • | |
| 40. 94 | 38 | 22 95 | 6 28 | | | ſ | | | • • • | • • • | 1 | 4 | • • • | | 2 | ••• | ••• | | |
| 44 146 | 40 | 94 | 24 | 24 | 24 | ••• | • • • • | | • • • | • • • • | • • • • | 24 | 15500 | 5.2 | | | | | |
| ## 146 | | | | | | | | | | | | | | | | | 1 | 1 | |
| 46 43 | | | | | | | | | ••• | | | 35 | 17000 | 5.7 | 1 | ,., | | | |
| 48 42 12 12 12 12 12 12 12 12 12 12 12 12 12 | 46 | 43 | 9 | 9 | | | | 11 | | | | | | | | | | | |
| 49 95 30 30 30 30 | 48 | | | | | | | 1 | | | ••• | 62 | 16500 | 5.4 | 9 | 81 | 4.8 | • • • | |
| 51 77 24 24 24 24 1 | 49 | 95 | 30 | 30 | 30 | ••• | • • • • | | • • • | • • • | ••• | 27 | 16500 | 5.6 | 3 | 4 1 | | | |
| 53 72 23 23 23 | 51 | 77 | 24 | 24 | 24 | | | | | | | | | | | | | | |
| 2 224 62 48 45 3 14 10 4 36 7500 5.1 29 41 4.5 8 8 14 10 4 1 1 1 1 1 1 1 1 1 1 1 1 1 1 1 1 | 53 | | | | | | | | | | | | | | | | | | |
| 2 224 62 48 45 3 14 10 4 27 7500 6.1 33 42 4.5 8 3 143 49 41 35 6 4 3 1 4 36 7500 5.1 9 70 4.7 8 4 168 51 51 45 6 24 6500 5.7 25 45 4.3 5 147 42 34 34 7 6 1 1 11 8000 5.1 29 41 4.5 15 6 22 8 8 8 8 8 9 10500 5.6 7 84 4.9 7 56 16 16 16 9 10500 5.6 7 84 4.9 9 55 16 16 16 16 9 10500 5.2 2 11 12 8000 5.1 29 41 4.5 15 9 52 16 16 16 9 10500 5.6 7 84 4.9 11 28 7 7 7 7 | -M | | | | | | | | | | | | | | | | | | |
| 4 168 51 51 45 6 7 6 1 111 8000 5.7 25 45 4.3 6 22 8 8 8 8 8 22 8 7 7 7 7 7 11 28 7 7 7 7 7 11 28 7 7 7 7 7 7 7 7 7 7 7 7 7 7 7 7 7 7 | 2 | 224 | 62 | 48 | 45 | 3 | 14 | 10 | | • • • | • • • • | 27 | 7500 | | | | | | l |
| 6 22 8 8 8 8 8 7 6 1 1 11 8000 5.1 29 41 4.5 15 7 56 16 16 16 16 | 4 | 168 | 51 | 51 | 45 | | | | | | | | | | | | | | l |
| 7 56 17 18 18 18 12 10 < | | | | | | | | ll . | 1 | • • • | 1 | 11 | 8000 | 5.1 | 29 | 41 | 4.5 | 15 | |
| 9 52 16 16 16 | | | | | 16 | ••• | ••• | | • • • | • • • | • • • | 9 | | 5.6 | 7 | 84 | 4.9 | | |
| 11. | | | | | | | | ll . | | | | | | | | | | | |
| 12 | 11 | 28 | 7 | | | | | | | | | | | | | | | | |
| 14 8 2 | | | 8 | 8 | 8 | ••• | | ••• | • • • | | • • • | 8 | 12000 | 5.9 | | | ••• | | |
| 16 91 27 27 27 20 9000 5.4 3 7 17 24 8 1 1 7 6 1 20 9000 5.4 3 7 20 127 33 3 3 3 3 3 3 3 3 3 3 3 3 3 3 3 3 3 | 14 | 8 | 2 | • • • | ••• | ••• | • • • • | | • • • | • • • | | | | | | | | | 1 |
| 17 24 8 1 1 7 6 1 4 4 7 18 18 5 2 3 7 20 127 33 3 30 28 1 1 17 8500 6.3 16 44 4+1 1 21 53 18 18 18 <t< td=""><td>16</td><td>91</td><td>27</td><td></td><td></td><td>1</td><td></td><td>11</td><td></td><td></td><td></td><td>•••</td><td>• • •</td><td></td><td>***</td><td>•••</td><td>•••</td><td>• • •</td><td>1</td></t<> | 16 | 91 | 27 | | | 1 | | 11 | | | | ••• | • • • | | *** | ••• | ••• | • • • | 1 |
| 20 127 33 3 3 30 28 1 1 1 17 8500 6.3 16 44 4.1 1 21 53 18 18 18 18 1 1 1 6 6 6 5 8500 4.6 12 45 3.8 5 28 12 6 1 1 1 6 6 6 5 14000 6.0 2 1 28 101 28 1 1 1 18 10 8 9 15 7000 5.3 10 28 3.7 10 37 207 51 43 43 43 6 5 5 1 2 47 12500 5.6 3 | | | | | • • • • | 1 | 7 | 6 | 1 | • • • | ••• | 4 | • • • | ••• | 4 | • • • • | ••• | 7 | |
| 25 28 7 1 1 1 ··· 6 6 6 ··· ··· 5 8500 4.0 12 45 348 5 28 12 6 1 1 1 ··· 5 6 6 ··· ··· 5 14000 6.0 2 ··· ·· ·· 1300 101 28 1 1 1 ··· 18 10 ··· 8 9 15 7000 5.3 10 28 3.7 10 37 207 51 43 43 ··· 6 5 ··· 1 2 47 12500 5.6 3 ··· ·· ·· ·· ·· ·· ·· ·· ·· ·· ·· ·· | 20 | 127 | | | | 1 | | | | | | | | | | | | | |
| 28 12 6 1 1 1 18 10 8 9 15 7000 5.3 10 28 3.7 10 40 17 4 17 4 18 10 8 9 15 7000 5.6 3 10 40 17 4 17 4 18 10 8 9 15 1 2 47 12500 5.6 3 10 28 3.7 10 40 17 4 4 4 4 1 | 25 | 28 | 7 | | | | | | | | | | | | | | | | |
| 37 207 51 43 43 6 5 1 2 47 12500 5.6 3 | 28 | 12 | 6 | 1 | 1 | • • • | • • • • | | • • • • | • • • | 5 | 2 | • • • | | 4 | •••• | ••• | 1 | |
| 4 1 | 37 | 207 | 51 | 43 | 43 | • • • | 6 | 5 | • • • | 1 | 2 | 47 | | | | | | | |
| | | | | | | | | li . | | | | | • • • | | ••• | • • • • | ••• | | İ |

Table 2.—CHARACTERISTICS OF HOUSING UNITS, BY BLOCKS: 1960—Con.

| | | | | All housi | ng units | by condit | ion and p | lumbing | | | | | Occi | ipied hou | sing units | | | |
|--|--|--|---|--|---|---|--|---|---|--|---|--|--|---|--|--|--|---|
| Blocks | | | | Sound | | | Deteri | orating | | | Ov | ner occupi | ed | Ren | iter occup | ied | | 1.01 |
| within census tracts | Total popu- lation | Total | Total | With all plumb- ing facil- ities | Lack- ing some or all facil- ities | Total | With all plumb- ing facil- ities | Lack some facil With flush toilet | | Dilap- idated | Total | Average value (dollars) | Average number of rooms | Total | Average con- tract rent (dollars) | Average number of rooms | Occu- pied by non- white | or more per- sons per room |
| 42 43 45 46 48 49 50 | 76 19 305 26 12 8 168 5 | 2556 n 20 n 2 | 20 2 74 1 | 20 2 74 1 | | 3 1 3 | 3 1 3 | 0 | | 2 | 20 5 74 4 | 15000 10000 12500 | 5.1 5.2 5.4 | 1 2 | | ••• | 1 | 1 10 2 |
| 53 55 56 | 239 23 | 3 82 8 | 78 1 | 77 | | 4 7 | 4 6 | ··· | ••• | | 76 5 | 15000 11000 | 4.7 4.4 | 5 3 | 65 | 3.6 | | 3 |
| 20-N···· 3··· 4··· 6··· 8··· 12··· 14··· 23··· 24··· | 752 15 10 3 13 61 21 38 57 | 205 14 20 72 12 139 | 183 10 5 7 13 | 181 8 5 7 13 | 2 | 15 | 13 | | 1 | 3 | 126 10 4 9 10 86 | 10000 7000 8500 10500 10000 | 5 · 2 · · · · · · · · · · · · · · · · · | 76 9 2 3 5 52 | 73 42 81 | 4.9 4.1 5.2 5.1 | 2 | 18 |
| 21-B 5 6 7 8 9 10 | *3187 37 38 60 *180 69 31 35 *161 | 913 9 11 18 51 13 7 10 35 52 | 528 4 4 6 2 6 7 18 23 | 465 2 4 4 4 2 6 7 18 23 | 63 | 270 ••• 4 5 23 4 1 2 15 22 | 207 4 5 11 3 1 2 15 22 | 12 | | 115 5 3 9 22 7 | 417 6 7 21 10 2 3 27 20 | 6500 7000 8000 6000 4500 4500 5000 | 5.5 5.7 6.0 4.5 5.5 5.5 5.8 | 464 8 5 11 27 3 5 6 7 30 | 49 44 42 41 41 41 41 46 38 | 4.1 3.8 4.6 4.0 3.8 4.2 4.7 4.6 3.8 | 351 5 12 24 1 2 16 | 169 2 2 3 8 5 3 1 6 |
| 13 14 15 16 17 18 19 27 28 | 149 101 49 88 135 142 98 162 *168 | 47484 184 2484 440 445 445 457 | 13 12 3 4 26 42 30 38 18 35 | 13 12 3 2 25 32 21 33 18 | 2 3 10 9 5 | 29 9 10 10 2 6 17 18 | 24 7 6 4 8 2 | 52362619 | | 5 6 10 8 | 17 8 10 7 19 26 14 22 19 | 5500 9500 7000 6000 7000 6500 8000 6000 6500 6500 | 5.39 4.99 5.62 5.14 5.64 | 28 16 8 14 19 18 14 21 22 33 | 41 40 25 46 51 38 44 44 50 | 4.6 3.8 4.6 3.6 4.0 3.6 3.9 4.1 4.3 3.7 | 5 22 6 12 11 2 19 25 12 | 662 697 4214 8 |
| 29 30 31 32 34 35 36 | 119 148 *264 110 33 90 153 112 | 42 43 69 28 7 245 39 | 31 27 49 18 7 20 35 24 20 | 24 24 46 18 7 16 33 20 | 7 3 3 4 2 4 3 | 11 9 20 10 5 10 | 7 7 18 9 4 10 | 4 2 2 1 · · · 2 · · · 1 4 | | 7 | 24 21 33 9 6 11 22 19 | 8000 7000 5000 5500 7500 5000 5000 6000 8500 | 5.8 5.9 4.7 6.2 6.1 5.3 5.8 | 15 22 34 19 1 15 23 18 22 | 57 80 46 49 51 47 79 | 3.5 3.8 4.5 4.2 5.1 4.8 3.7 | 5 16 27 12 7 16 25 18 20 | 4 8 18 9 2 2 6 3 5 |
| 21-C 2 3 4 5 6 7 | *1674 83 126 98 53 *116 70 48 110 | 558 32 40 36 19 37 22 16 40 30 | 298 21 27 27 16 9 5 | 272 21 27 25 16 8 4 10 | 26 2 1 1 | 143 10 13 7 3 13 6 4 26 | 110 7 13 4 1 13 6 3 22 | 33 3 3 2 1 4 | 0 | 117 1 2 15 11 2 14 | 306 12 29 20 10 24 11 10 20 | 7000 8500 8000 8000 11000 8000 5500 7000 6500 7500 | 5.1252 5.5252 5. | 214 17 9 13 9 12 8 5 19 | 45 45 39 51 48 35 37 40 | 3.9 3.6 3.9 3.8 3.9 3.8 4.2 3.6 | 20 | 70552245153 |
| 11 12 13 14 15 16 17 18 19 22 | 133 106 25 104 75 84 184 128 47 | 40 361 40 20 27 55 40 15 2 | 3 2 17 20 27 55 40 15 | 3 2 17 20 19 50 36 12 | 8543 | 20 3 2 18 | 10 | 2 | | 17 31 9 5 | 17 17 4 19 15 13 38 27 8 | 7000 6000 7000 6500 7500 6000 7000 8500 | 5.9 4.9 2.3 5.4 6.2 5.3 5.4 6.4 | 23 16 4 19 4 10 13 11 3 | 43 39 45 48 50 56 | 3.6 3.9 4.1 3.9 4.2 4.5 | 8 | 9 4 2 2 1 3 9 4 |
| 21-D 2 3 4 5 6 7 8 9 | *4504 82 110 160 *107 201 113 *128 93 103 | 1573 27 30 50 33 71 50 27 20 34 27 | 1063 15 15 35 31 64 50 12 7 23 | 722 11 14 29 15 47 35 10 5 | 341 4 16 16 17 15 2 4 | 432 9 15 12 2 7 15 13 11 | 236 3 11 7 1 2 | 194 6 4 5 1 5 • 4 11 3 | 2 | 78 3 | 460 13 19 19 15 29 14 13 4 | 8000 7500 6500 7500 6500 8000 10500 11500 7000 7500 | 5.6 6.4 6.2 5.8 5.7 5.7 4.6 5.7 | 990 11 9 29 16 36 29 13 13 | 55 40 39 45 66 47 55 | 3.2 3.4 4.3 3.7 4.4 3.3 4.5 3.8 3.9 | 20 22 38 5 9 5 19 | 285 4 6 10 4 11 2 6 12 6 |

Table 2.—CHARACTERISTICS OF HOUSING UNITS, BY BLOCKS: 1960—Con.

| | | | | All housin | g units l | oy condit | ion and pl | umbing | 7 - 1 - 1 - 1 - 1 - 1 - 1 - 1 - 1 - 1 - | | inches de la constitución de la | | Оссь | pied hou | sing units | | | |
|--|---|--|--|---|--|--|---|------------------------------------|--|---|---|--|--|---|--|--|--|---------------------------------------|
| | | | | Sound | | | Deterio | orating | | | Ow | ner occupi | ed | Ren | ter occup | ied | | 1.01 |
| Blocks within census tracts | Total popu- lation | Total | Total | With all plumb- | Lack- ing some | Total | With all plumb- | Lack some facili | lla rc | Dilap- idated | Total | Average value | Aver- age num- | Total | Average con- tract | Aver- age num- | Occu- pied by non- | or more per- sons |
| | | | | facil- ities | or all facil- ities | 10111 | ing facil- ities | With flush toilet | No flush toilet | | rotui | (dollars) | ber of rooms | 10 | rent (dollars) | ber of rooms | white | per room |
| 12 13 14 15 16 17 18 19 20 21 | 97 195 112 **178 75 89 90 116 176 | 29 67 55 26 53 26 53 24 63 | 21263 4263 4363 2228 120 19 | 17 32 22 36 20 18 11 10 21 | 4 10 34 7 6 4 7 2 39 | 89.55.869.20 | 5 9 5 4 6 8 1 30 | 3 10 4 1 1 | | 5 | 11 20 13 20 5 11 9 8 | 6000 8000 9500 11000 9500 5500 10500 8000 | 55548850684 5555655554 | 18 40 37 31 19 17 17 15 47 | 48 45 46 74 48 47 47 49 42 51 | 4.1 3.8 3.5 3.1 4.4 3.8 3.7 | 24 39 20 4 9 13 22 21 27 | 548873463 17 |
| 22 23 24 25 26 27 28 29 30 | 114 57 157 124 127 170 120 122 234 128 | 40 19 64 40 39 87 47 39 79 | 25 14 48 37 25 61 38 12 30 32 | 22 13 48 36 24 19 7 9 10 26 | 3 1 1 42 31 3 20 6 | 15 16 3 10 26 9 27 39 | 9 14 3 8 12 1 7 15 | 6 2 14 8 19 24 3 | 1 | 4 | 12 13 22 24 8 7 9 10 12 | 7000 7000 6500 7000 7000 11500 10500 6000 6500 7500 | 5.4 5.4 6.0 6.1 4.0 5.2 6.0 5.1 | 23 6 37 16 23 72 38 28 64 27 | 43 54 47 48 43 48 53 48 62 | 4.1 4.3 3.9 3.6 4.0 2.1 2.2 3.3 2.7 3.5 | 12 1 2 1 16 9 5 21 23 7 | 52 44 27 19 16 8 21 |
| 32 33 34 35 36 37 | 161 75 130 153 114 100 7 | 52 18 46 50 57 37 | 43 15 39 18 14 22 6 | 43 15 29 9 5 15 | 10 9 9 7 6 | 9 3 7 14 32 15 | 12 | 1 2 2 9 20 13 | • • • | 18 | 31 4 15 10 3 8 1 | 9000 9500 | 5.2 4.7 5.3 6.0 | 20 13 28 39 46 26 | 52 54 50 51 47 50 42 | 4.3 5.2 3.1 2.4 2.3 2.6 2.0 | 1 3 9 15 | 4 5 10 15 11 6 |
| 21-G 2 3 6 7 8 9 10 | *3196 10 **48 4 41 40 99 11 *92 | 985 2 8 1 13 12 26 5 35 | 1 1 1 3 1 3 | | 73 | 341 3 8 8 20 4 20 20 | 2 15 2 12 | 99 3 8 5 2 7 | 3 | 125 4 4 3 3 | 311 2 5 2 13 1 7 17 | 8500 8500 7500 7500 | 5.4 6.0 4.7 7.6 5.1 | 594 5 7 9 12 3 26 | 42 48 41 26 46 46 | 4.1 4.6 4.3 4.1 3.8 | 21 | 167 3 2 2 2 9 |
| 13 14 15 16 17 18 22 25 | 71 **50 69 33 88 77 **44 50 20 | 26 10 1 | 14 14 3 2 16 6 | 11 6 | 5 | 8 2 6 7 16 5 2 | 2 5 5 12 4 2 | 1 2 4 1 | ••• | 5 2 14 5 2 | 6 4 9 1 4 8 5 •••• | | ::: | 10 5 10 10 26 15 4 | 51 41 38 39 | 3.9 3.7 3.5 4.5 | 3 5 14 3 2 | 3 2 2 7 3 2 |
| 27 28 29 30 32 34 35 38 | 105 37 65 46 63 71 105 | 11 21 17 16 25 27 | 10 4 16 5 5 14 14 | 7 4 11 5 4 11 11 | 3 3 5 | 4 11 6 5 8 11 9 | 8 3 4 7 7 5 9 | 1 1 4 4 1 | | 2 9 1 ••• 4 ••• 2 3 3 | 5 10 2 1 7 9 | 4500 8000 7500 9500 | 4.9 5.1 | 18 | 41 31 38 48 53 38 42 | 3.3 3.7 3.1 4.4 3.9 4.4 4.1 2.6 | 9 ••• 5 5 4 | 1 |
| 40 41 42 43 45 46 47 48 | 41 34 **77 71 58 83 | 14 22 3: 3: 3: 3: 3: 3: 3: 3: 3: 3: 3: | 7 6 1 20 5 1 1 1 1 1 1 1 1 1 1 1 1 1 1 1 1 1 1 | 5 6 1 18 12 13 13 15 17 17 17 17 17 17 17 17 17 17 17 17 17 | 2 | 3 17 8 3 15 | 7 1 9 8 3 15 3 5 | 28 | *** | 5 4 3 1 3 2 | 7 3 5 7 10 | 7000 | 4 • 1 • • • • • • • 6 • • 6 • 5 • 7 • • • • • • • • • • • • • • • • • • | 7 11 17 19 8 14 8 | 40 34 40 49 48 41 31 32 47 | 5.3 3.9 3.5 5.0 6.0 4.5 4.5 | 5 5 6 7 8 8 | |
| 50 54 55 56 57 58 60 61 | 35 1 4 37 125 6 4 | 1 1 1 7 7 1 1 3 3 3 1 1 1 1 1 1 1 1 1 1 | 9 10 7 2 8 1 3 1 | 2 12 7 27 5 13 | 4 | 13 | 6 6 4 6 4 5 2 | 9 2 | | ••• | £ 11 | 7500 8 8000 | 6.4 | 10 | 35 42 43 44 45 46 46 47 47 | 3 3 4 5 4 5 5 4 5 4 5 5 4 5 5 4 5 5 5 5 | 2 | |
| 63 64 65 66 72 | 17: 4: 1: *9 | 6 4 5 1 0 2 | | 6 32 | 2 4 | 5 | 1 | 1 | • • • | | 18 | 6500 | 5.2 | 2 2 1 | 2 4 ⁷ 5 3! | 7 5.6 5 4.3 7 3.6 | 1 | |

Table 2.—CHARACTERISTICS OF HOUSING UNITS, BY BLOCKS: 1960—Con.

| | | | | All housin | ng units | by condit | ion and p | lumbing | | | | | Occi | pied hou | sing units | | | |
|--|--|---|---|---|---|--|---|---|--------|-------------------------------------|---|--|---|---|--|---|---------------------------------------|--|
| Di 3 | | | | Sound | | | Deteri | orating | | | Ov | ner occupio | ed | Ren | ter occup | ied | | 1.01 |
| Blocks within census tracts | Total popu- lation | Total | Total | With all plumb- ing facil- ities | Lack- ing some or all facil- ities | Total | With all plumb- ing facil- ities | Lack some facil: With flush toilet | or all | Dilap- idated | Total | Average value (dollars) | Average number of rooms | Total | Average con- tract rent (dollars) | Average number of rooms | Occu- pied by non- white | or more per- sons per room |
| 21-H 3 4 7 8 10 11 | *2897 59 107 141 123 170 197 118 73 *98 | 96119965322166554216 | 532 21 18 59 24 51 58 30 18 | 411 16 14 39 20 46 48 27 15 25 | 121 5 4 20 4 5 10 3 | 282 13 10 12 1 4 10 3 | 142 | 138 8 10 7 2 7 | 2 | 149 | 282 12 1 8 12 32 31 14 9 5 | 7000 8000 7500 7000 6500 6500 6000 8000 | 5.7 6.0 6.8 7.5 5.7 5.5 6.7 6.8 | 594 7 24 55 24 19 31 25 11 | 50 51 58 52 49 44 49 43 47 | 3.4 4.15 3.7 4.4 4.9 3.6 4.9 | 217 | 177 2 11 10 7 3 64 25 |
| 13 14 15 16 17 18 20 21 | 510 518 413 413 206 444 156 45 | 156 159 128 100 465 17 | 7 16 5 19 12 74 1 | 77 72 9 2 51 1 | 9 3 10 10 23 | 14 3 | 3 | 11 2 | | 1 6 46 | 7 6 2 3 20 2 17 | 11000 4500 | 8.1 6.5 7.2 5.4 | 59 4 13 9 57 8 27 | 57 52 60 44 53 51 49 | 5.4 2.8 2.8 2.1 2.4 7.3 3.7 | 18 2 24 | 3 3 6 13 11 |
| 24 25 26 27 28 31 33 34 | 700 84 155 166 149 | 10 30 25 19 5 8 47 19 60 57 | 8 32 1 25 | 8 26 | 6 | 14 5 4 1 13 17 59 27 | 1 9 5 4 1 11 7 17 | 3 5 2 10 41 | | 6 16 20 15 4 2 | 1 16 9 2 ••• 4 19 4 5 | 6000 8500 | 5.5 4.8 5.2 4.0 4.4 | 8 12 12 16 4 25 10 46 39 | 45 50 37 43 48 51 45 68 | 4.6 4.8 3.8 4.1 4.4 5.6 2.7 | 59 14 14 2 19 12 12 | 25691295 1295 126 |
| 36 37 38 39 40 | 107 **20 63 110 51 | 34 20 22 16 | 7 | 6 | 1 | 20 13 14 | 20 9 7 | 4 ••• 4 7 | *** | 12 9 2 | 19 *** 4 6 2 | 4500 | 5.5 5.7 | 13 14 15 11 | 48 36 45 39 | 3.0 4.4 4.3 2.6 | 17 2 13 8 | 8 3 9 7 |
| 22-A, 1 2 3 4 5 6 7 8 | *2237 91 205 149 **147 *256 *144 78 | 1102 60 126 72 128 65 35 147 70 43 | 859 59 117 61 107 65 35 30 70 40 | 418 12 39 47 51 48 21 15 50 | 441 47 78 14 56 17 14 15 20 | 135 1 9 11 20 | 84 1 7 6 12 | 50 2 5 8 | 1 | 108 | 100 8 23 5 14 6 5 13 | 13500 11500 11000 10000 29000 | 5.2 4.5 7.0 4.8 6.5 6.8 4.8 | 889 47 83 66 100 56 25 104 55 | 55 42 51 61 51 64 54 55 60 52 | 2.5 1.9 2.4 3.1 2.9 2.9 2.6 2.6 | 43 1 4 1 | 125 4 9 8 13 65 22 7 6 |
| 10 11 12 13 15 16 19 | **335 32 15 **65 159 **45 59 | 169 19 11 24 71 11 11 30 | 135 19 11 24 71 9 | 66 6 4 7 28 6 | 69 13 7 17 43 3 | 14 ••• 2 7 4 | 7 2 1 4 | 7 | | 20 | 6 1 2 3 3 | | 4.2 5.8 | 147 18 10 22 65 11 7 7 7 | 34 | 2.3 2.3 2.1 1.9 2.5 2.6 1.3 2.6 4.4 | 24 | 15 1 2 13 7 |
| 22-B 2 3 4 5 6 7 | *3764 213 162 89 383 176 236 68 203 144 | 1822 111 63 46 176 91 84 27 132 | 1209 26 16 1 60 71 65 8 104 | 567 14 7 1 45 39 41 7 24 29 | 642 12 9 15 32 24 1 80 16 | 558 75 46 45 113 17 17 12 25 | 12 | 304 52 20 28 68 9 8 13 | | 55 10 1 *** 3 2 7 | 330 22 12 5 37 17 30 5 22 | 7000 5500 6000 8000 6500 7000 | 5.5.6.4.7.9.3.0.8.5.5.6.5.5.5.5.5.5.5.5.5.5.5.5.5.5.5.5 | 1319 82 49 40 130 63 50 21 84 | 46 41 43 45 40 35 | 2.6 2.2 3.4 2.5 2.6 3.2 3.0 2.1 2.6 | 1 2 1 11 | 2 |
| 10 11 12 13 14 15 16 21 23 | 185 157 131 136 *272 73 54 **232 26 | 87 82 87 60 126 32 11 94 4 | 25 52 79 55 80 26 11 92 | 15 19 42 32 32 18 5 44 | 10 33 37 23 48 8 6 48 | 57 24 8 4 38 5 | 1 17 4 ••• | 33 9 6 2 21 1 | 1 | 5 6 1 8 1 | 17 14 11 22 19 10 3 | 11500 6500 8500 11500 | 4.5 4.6 5.1 5.8 5.8 5.8 | 64 63 57 34 93 18 8 68 | 46 49 48 48 51 59 | 3.1 2.4 2.5 3.1 2.5 3.1 5.6 | 3 1 5 8 4 | 10 6 21 |
| 24 25 26 27 28 29 30 31 32 | 166 5 *134 **64 52 104 51 137 28 77 | 78 2 53 73 30 73 43 89 15 | 64 43 87 10 | 14 20 4 15 15 14 26 10 | 61 | 3 6 6 6 2 5 | 1 1 2 2 5 | 35 5 4 | | ••• | 9 5 2 7 2 25 | 24000 9500 | 4.0 4.8 4.6 5.8 | 62 45 7 25 58 28 62 13 | 51 45 48 56 76 61 | 2.6 1.9 2.8 1.5 3.2 | | 14 15 17 7 |

Table 2.—CHARACTERISTICS OF HOUSING UNITS, BY BLOCKS: 1960—Con.

| | | | | All housir | g units | by condit | ion and p | lumbing | - | | | | Occu | pied hou | sing units | | | ,,,,,,,,,,,,, |
|--|--|--|---|---|---|---|---|--|--------|------------------------------|---|---|---|--|--|---|--------------------------------------|--|
| | | | | Sound | | | Deterio | orating | | | O٧ | vner occupi | ed | Ren | ter occup | ied | | 1.01 |
| Blocks within census tracts | Total popu- lation | Total | Total | With all plumb- ing facil- ities | Lack- ing some or all facil- ities | Total | With all plumb- ing facil- itics | Lack some facil With flush toilet | or all | Dilap- idated | Total | Average value (dollars) | Average number of rooms | Total | Average con- tract rent (dollars) | Average number of rooms | Occu- pied by non- white | or more per- sons per room |
| 22-C | **1468 1506 **299 68 121 *131 **171 | 484 89 50 105 36 18 46 48 46 | 416 771 41 91 24 114 44 44 | 304002 4002 815 9446 9469 939 | 112 37 21 9 2 20 20 27 | 61 7 8 14 11 7 12 | 47 55 61 14 7 4 9 | 14 20 4 D D | | 7 5 1 | 125 22 10 23 13 8 10 9 | 8000 8500 10500 9500 6500 7500 6000 8500 | 5.0 5.5 4.5 4.5 5.0 6.5 4.5 6.0 6.0 | 340 62 35 79 22 36 37 35 25 | 47 38 40 43 42 49 46 53 53 | 3.1 2.6 3.1 3.4 3.9 2.5 3.6 3.2 | 71 12 12 8 7 14 19 | 53 1 7 5 5 11 6 11 7 |
| 22-H 6 7 8 9 10 11 12 13 | **2421 **51 **63 3 165 **66 25 **105 **169 **66 | 1345 28 2 66 30 45 112 | 638 13 22 41 14 9 112 | 288 5 6 38 10 6 30 5 | 350 8 16 3 4 3 82 36 | 657 2 8 13 3 28 | 130 1 5 13 3 13 | 527 | | 50 4 17 3 6 8 | 9924 51 583 | 17000 12000 19000 | 4.9 6.8 4.4 4.3 | 1170 7 23 61 25 8 40 99 | 47 92 49 55 51 44 59 51 | 2.2 4.6 2.1 3.3 3.7 2.9 2.4 2.0 | 5 | 131 9 3 3 10 5 |
| 15 16 17 18 20 21 24 25 | **105 84 **75 **86 24 *88 76 92 42 **61 | 3159 515 125 125 125 125 125 125 125 125 125 | 32 18 20 1 26 27 52 20 22 | 3 6 18 8 9 25 30 20 | 1 26 12 1 17 2 22 | 26 17 5 13 37 15 11 | 9 16 5 7 7 | 17 1 13 37 8 4 | | 1 | 2 1 1 3 3 6 9 | 10000 | 5.7 3.4 | 30 41 16 23 10 53 35 44 17 22 | 54 50 59 56 45 50 74 53 58 60 | 2.1 2.4 3.8 3.1 2.5 3.7 2.5 3.7 4.3 | 1 1 | 12 63 1 8 2 5 |
| 28 29 32 34 36 37 38 40 | 41 55 144 152 173 37 36 23 **53 | 28 28 119 111 116 34 28 14 | 28 9 19 18 15 4 3 14 | 15 6 4 2 4 | 13 3 15 16 11 4 3 4 | 19 100 93 101 30 25 | 13 3 14 13 1 | 6 97 79 88 29 25 | ••• | | 3 4 2 6 17 2 | 24000 21000 | 2.8 | 24 22 115 103 99 32 27 13 | 47 49 37 46 44 35 44 44 | 2.7 3.1 1.3 1.4 1.9 1.1 1.9 2.1 | 1 | 1 3 7 12 12 13 1 |
| 44 44 46 47 48 | **61 **30 7 **4 40 *119 | 4 5 27 | 13 13 4 | 1 | 11 11 3 | 1 27 79 | | 1 27 73 | *** | ••• | 2 2 2 7 | 16000 | 7-1 | 10 13 3 25 74 | 70 44 33 37 | 3.1 2.2 1.2 1.7 | *** | 6 |
| 22-I | *1184 22 23 33 66 25 8 23 7 | 2 12 9 21 10 4 12 22 | 22 | 4 1 ••• | 144 | 273 8 2 16 6 | 14 5 | 73 2 1 | ••• | 228 4 3 4 3 | 48 6 8 1 | 6000 | 4.9 | 490 8 3 10 8 11 7 | 35 | 2.5 3.0 4.1 5.3 2.5 1.6 | | 60 |
| 16 17 18 20 23 24 26 | 19 | 75 149 7 5 19 1 1 2 | 104 | 5 13 2 | | 38 5 1 2 | 7 17 2 1 2 | 4 17 21 3 | | 29 7 4 15 | *** | ••• | 3.8 | 3 57 118 7 3 17 | 28 30 45 46 | 3.6 | 1 | 5 |
| 28 29 31 35 37 42 43 | 77 136 11 40 20 44 87 **40 | 2 60 50 23 8 1 1 5 7 37 24 | 1 1 2 2 2 2 2 2 2 2 2 2 2 2 2 2 2 2 2 2 | 1 1 | | 600 22 100 100 100 100 100 100 100 100 10 | 60 2 10 | | 6.0 | 2 12 8 8 | 1 1 1 3 | 3500 | 4.2 | 43 2 11 5 2 24 | 39 31 49 | 3.7 4.2 3.8 2.6 | 10 | 2 2 1 |
| 23-A 1 2 3 4 5 | *4493 184 120 66 | 3 1807 4 66 5 25 7 41 | 1398 2 2: | 3 967 7 4 1 14 3 9 | 431 3 7 14 16 | 333 46 30 | 187 28 17 2 | 119 18 13 | 27 | 13 | 539 23 29 9 | 7000 6000 5000 6000 5000 | 4.6 4.4 3.7 5.0 | 1149 36 19 13 | 39 36 30 36 | 3.2 3.7 3.1 3.5 2.6 | 26 | 193 6 6 5 |

Table 2.—CHARACTERISTICS OF HOUSING UNITS, BY BLOCKS: 1960—Con.

| | | | | All housin | ng units | by condit | ion and p | lumbing | - | | | | Occi | ipied hou | sing units | · · · · · · · · · · · · · · · · · · · | | |
|--|---|---|--|---|---|---|---|--|--------------------------|---|---|--|--|---|--|--|--------------------------------------|---|
| | | | | Sound | | | Deteri | orating | | | Ov | vner occupi | ed | Ren | ter occup | ied | | 1.01 |
| Blocks within census tracts | Total popu- lation | Total | Total | With all plumb- ing facil- ities | Lack- ing some or all facil- ities | Total | With all plumb- ing facil- ities | Lack some facil With flush toilet | or all | Dilap- idated | Total | Average value (dollars) | Aver- age num- ber of rooms | Total | Average con- tract rent (dollars) | Aver- age num- ber of rooms | Occu- pied by non- white | or more per- sons per room |
| 6 7 8 9 10 11 12 13 14 | 7 *248 126 59 47 65 116 *82 79 | 294 57 21 16 17 41 25 31 | 88 26 16 2 8 30 23 29 25 | 67 23 15 2 8 19 23 29 25 | 21 3 1 | 22 22 13 7 2 2 1 | 3 15 3 12 7 7 2 | 3 6 2 1 2 | 1 | 9 | 13 14 9 6 12 9 | 11500 6500 6500 4000 4500 8500 9000 9500 12500 | 5.1 4.6 5.1 5.0 4.7 5.6 6.6 6.3 | 74 33 11 6 11 28 16 18 | 45 36 51 30 48 39 53 53 | 3.5 3.7 3.5 5.6 4.15 | 4 5 4 20 | 10 4 2 3 4 8 2 2 |
| 16 17 18 20 21 22 23 24 | 83 40 158 170 92 81 113 72 *298 | 36 17 68 54 36 32 52 25 116 | 32 9 62 42 26 23 36 23 115 40 | 21 7 37 22 18 16 24 19 77 31 | 11 2 25 20 8 7 12 4 38 | 4 5 6 3 8 7 16 | 2 3 2 5 5 3 2 | 2 5 3 1 3 2 10 | 3 | 3 9 2 2 | 11 4 12 17 14 13 10 4 32 | 7500 8000 7000 7000 7500 6500 | 5.4.8206.24 | 25 12 50 36 19 17 35 20 78 | 36 36 35 35 32 32 30 36 35 42 | 2.5 2.9 3.1 3.5 3.2 3.1 3.4 3.3 | 1 | 2 3 6 11 3 5 5 11 4 |
| 26 28 29 30 31 32 34 35 | 36 84 61 95 107 132 77 64 125 | 16 27 36 45 45 57 35 43 36 | 15 23 32 51 37 35 36 23 22 36 | 12 15 6 25 33 20 32 19 18 | 3 8 26 26 4 15 4 4 4 6 | 1 4 11 8 24 1 12 21 | 1 3 1 5 8 13 1 3 | 10 | 1 2 1 5 | | 4 6 3 5 8 15 9 13 11 | 8500 7500 9000 6500 | .2 .4 O B 2 B 5 5 5 5 5 5 5 5 5 5 5 5 5 5 5 5 5 | 9 21 30 51 35 42 27 18 32 | 45 59 46 58 55 42 33 36 40 | 3.48145 2.45 2.55 2.56 2.56 2.56 2.56 2.56 2.56 2.5 | | 2 4 2 1 3 7 1 8 3 |
| 37 38 39 41 42 43 46 | 95 73 61 92 87 36 33 51 45 36 | 43 32 24 37 33 15 13 21 18 | 43 32 15 32 33 13 9 11 13 | 24 17 9 19 22 9 7 9 | 19 15 6 13 11 4 2 2 | 7 4 2 1 2 4 | 1 2 4 | 7 1 | 1 | 2 1 3 8 1 | 10 12 7 15 13 5 6 11 8 | 5000 7000 5000 6500 6500 6500 | 5.0 4.3 4.7 5.8 5.7 4.0 4.0 4.3 | 32 17 15 18 19 10 7 9 | 36 34 28 38 29 31 37 35 35 | 2.67953190113 | 2 | 7744372 |
| 48 49 50 51 | 29 114 79 35 | 15 39 25 12 | 2 37 24 12 | 2 26 21 7 | 11 3 5 | 13 2 1 | 1 2 1 | 12 | ••• | ::: | 14 9 2 | 6000 | 4.5 4.3 | 14 24 16 10 | 32 41 49 38 | 2.4 3.5 3.8 3.9 | 1 | 2 2 3 1 |
| 23-8 | *4455 *204 78 62 22 25 96 253 306 | 1967 94 30 18 5 13 34 105 127 | 30 65 77 | 660 27 14 10 2 9 21 39 62 | 441 32 6 2 1 26 15 | 674 24 7 1 4 20 41 | 278 7 1 1 3 13 21 | 383 13 6 1 7 13 | 13 4 | 192 11 3 5 2 4 20 9 | 332 16 7 5 3 14 23 17 4 | 9000 | 5.4 4.3 5.1 4.8 4.9 5.0 4.7 | 1483 67 21 12 5 10 20 73 96 | 36 41 | 4.4 3.2 3.7 | 18 | 237 10 4 4 2 12 12 2 |
| 10 11 12 13 14 15 16 17 | 166 47 58 81 98 54 81 125 68 74 | 79 28 20 35 51 19 61 63 43 | 19 1 18 13 61 2 | 1 | | 32 12 21 24 5 47 18 | | 11 1 3 9 3 3 22 13 | | 11 9 1 13 9 1 14 10 4 | 15 2 8 11 7 3 5 7 | 9000 8500 9000 10500 8000 | | 62 26 17 20 36 12 51 49 33 | 37 39 37 45 40 48 51 | 3.3 2.4 2.7 2.0 | ••• | 8255452955 |
| 20 21 22 23 24 25 28 29 30 | *84 67 84 57 44 154 261 *332 88 78 | 48 28 29 26 25 66 121 154 39 | 23 14 17 14 36 33 73 28 | 11 4 12 28 28 37 | 13 2 8 5 36 14 | 32 57 8 7 30 88 81 6 | 5 4 2 15 21 16 | 5 15 65 65 2 | 2 | *** | 2 | 10500 12000 11000 | 5.3 5.0 6.6 | 97 121 25 | 47 43 32 35 43 44 39 | 3.2 3.4 2.9 3.2 2.8 3.0 2.3 | ••• | 3 |
| 32 33 34 35 36 37 | *426 *154 246 *309 36 35 66 | 190 76 94 118 16 12 26 | 37 80 109 13 | 12 59 65 11 | 25 21 44 2 | 48 38 11 7 3 5 | 5 5 | 33 6 7 3 3 | | 1 3 2 | 24 1 | 9000 10500 | ::: | 70 82 15 | 43 45 40 36 34 | 2.0 3.3 3.7 3.9 3.8 | 6 | 13 |
| 23-C 6 7 | *1090 144 85 | 380 50 21 | 7 | 7 | • • • • | 160 27 2 | 20 | 7 | 2 | 16 | 21 | 5000 | 5.4 | 19 | 37 | 4.0 | 2 | 8 |

Table 2.—CHARACTERISTICS OF HOUSING UNITS, BY BLOCKS: 1960—Con.

| | | | | All housin | g units | oy condit | ion and pl | umbing | | | | | Occu | pied hou | sing units | | | |
|--|---|--|--|---|---|----------------------------------|---|--|--------|-------------------------|--|--|--|-----------------------------------|--|--|--------------------------------------|---|
| Blocks | " . | | | Sound | | | Deterio | | | | Ov | ner occupio | :d | Ren | ter occup | ied | | 1.01 |
| within census tracts | Total popu- lation | Total | Total | With all plumb- ing facil- ities | Lack- ing some or all facil- ities | Total | With all plumb- ing facil- ities | Lack some of facili With flush toilet | or all | Dilap- idated | Total | Average value (dollars) | Average number of rooms | Total | Average con- tract rent (dollars) | Average number of rooms | Occu- pied by non- white | or more per- sons per room |
| 8 9 10 12 13 14 21 22 23 | 113 56 85 69 1 23 19 6 15 *122 | 42 20 34 1 8 9 3 5 5 5 | 16 9 25 15 | 66 55 16 11 | 10 | 10 5 2 15 4 2 | 3 5 2 2 4 2 | 6 | 1 | 16 6 3 4 7 | 7 8 11 4 | 5500 5500 | 4.3 4.0 4.5 | 29 9 18 24 8 9 | 33 32 29 26 27 27 | 2.9 3.7 3.2 2.7 3.9 4.0 4.2 | 13 | 10 4 7 4 1 1 |
| 25 26 27 28 29 30 31 33 34 | 10 9 47 34 13 16 53 30 16 3 | 5 12 17 7 4 16 12 1 1 | 2 | 2 | | 4 5 4 7 12 4 6 | 5 4 6 .2 4 4 | 1 | | 1 11 11 6 6 | 1 2 2 | | ••• | 11 12 4 15 6 8 | 37 30 32 34 22 | 3.2 4.8 3.2 4.1 4.8 2.4 | | 3 2 2 3 1 |
| 36 38 39 41 42 | 15 66 **10 1 2 | 21 4 1 | ••• | | ••• | 14 | 10 | 4 | ••• | 7 | 1 | ••• | *** | 17 | 29 | 4.0 | | 5 |
| 24-A 5 6 7 8 9 10 11 14 | *5162 6 8 13 6 22 39 56 91 | 1667 3 2 3 3 6 16 19 23 43 | 6 16 14 18 | 785 6 11 14 16 21 | 139 | 670 4 5 | 500 | 154 | 16 | 73 | 903 3 5 17 13 | 7500 6500 6500 5500 | 5.2 5.0 4.9 5.5 | 683 3 10 1 | 39 40 | 3.7 3.0 4.3 4.6 | 26 | 221 |
| 16 17 18 20 21 23 24 26 | 149 25 85 206 272 64 24 17 | 101 15 8 4 | 11 13 27 13 8 | 50 11 11 26 13 8 | 2 1 | 19 56 58 2 | 18 43 46 2 | 5 1 11 12 | 2 | 4 16 | 14 20 40 37 13 8 | 8500 5500 5000 7000 5000 10500 | 5.0 4.6 4.8 5.6 4.7 5.1 | 43 9 28 54 2 | 49 31 32 36 | 3.9 3.7 3.6 3.3 | 2 4 | 5 13 10 7 |
| 28 29 30 31 33 34 36 | 23 16 14 33 89 55 | 74 4 12 31 18 | 7 12 30 15 5 | 5 8 27 15 5 | 4 3 | 1 1 2 | 2 | 1 | | 2 | 7 6 10 17 13 5 22 8 | 9000 8000 12500 14500 | 4.7 5.8 4.8 5.2 5.7 6.4 5.4 5.1 | 5 | 39 | 3.5 | | 1 1 1 4 2 1 2 |
| 39 40 41 42 43 45 46 47 | 53 60 66 29 86 72 67 | 14 15 16 17 17 18 18 18 18 18 18 18 18 18 18 18 18 18 | 11 18 19 19 11 12 11 11 13 | 11 12 6 7 11 3 | 6 13 2 1 4 2 | 16 9 8 21 | 1 1 15 8 2 | 4 | 7 | | 12 9 7 | 5500 6000 7000 5500 6500 6500 | | 5 10 11 7 18 | 53 34 26 47 39 34 32 | 5.0 3.4 3.6 3.7 3.8 3.4 3.7 | | 2 3 3 1 5 5 2 2 |
| 50 51 52 54 55 56 57 | *150 29 60 136 100 54 209 | 5 5 5 5 5 5 5 5 5 5 5 5 5 5 5 5 5 5 5 | 2 2 16 11 12 12 13 14 15 15 15 15 15 15 15 15 15 15 15 15 15 | 2 16 9 9 3 21 12 5 11 6 26 | 6 2 1 2 2 6 2 10 | 27 3 20 14 8 29 | 23 22 17 9 7 23 32 | 3 3 1 6 | 2 | 1 | 38 8 26 12 12 40 | 11000 10500 10500 6500 7000 7000 10000 9500 | 5.6 5.0 6.3 5.4 | 1 1 3 3 8 1 6 1 6 1 8 2 4 2 8 | 52 52 53 54 53 54 53 54 54 54 54 54 54 54 54 54 54 54 54 54 | 3.5 3.9 3.8 3.7 3.3 | | 2 ••• 5 4 2 9 |
| 59 60 61 62 64 65 67 68 | 114 66 66 67 7 | 3 3 1 2 2 3 3 1 5 5 1 5 2 | 8 2: 9 1: 4 1: 9 | 2 20 | 2 5 | 16 | 5 11 8 7 4 4 4 5 12 7 4 | 5 3 4 3 5 5 | • • • | 5 | 16 | 7000 5000 5000 75000 7500 7500 | 4.5 4.8 5.5 4.4 | 26 | 42 3 37 5 40 7 34 2 7 36 | 3 · 6 3 · 6 3 · 6 3 · 6 3 · 6 3 · 6 | 3 3 4 | 5 3 1 4 5 |

Pittsburgh, Pa.

| | | | | All housin | g units l | by condit | ion and pl | umbing | | | | | Occu | ipied hou | sing units | | ···· | |
|--|---|--|--|--|---|--|---|--|--------|------------------------------|--|--|--|---|--|--|--------------------------------------|---|
| | | | | Sound | | | Deterio | rating | | | Ov | ner occupi | ed | Ren | ter occup | ied | | 1.01 |
| Blocks within census tracts | Total popu- lation | Total | Total | With all plumbing facilities | Lack- ing some or all facil- ities | Total | With all plumb- ing facil- ities | Lack some facili With flush | orall | Dilap- idated | Total | Average value (dollars) | Average num- ber of rooms | Total | Average con- tract rent (dollars) | Aver- age num- ber of rooms | Occu- pied by non- white | or more per- sons per |
| 70 71 72 74 76 77 78 81 | 280 41 194 8 336 2 64 50 | 82 12 60 3 101 11 21 10 15 | 58 46 70 15 5 | 53 35 67 15 5 | 5 | 23 12 13 20 65 7 | 17 6 4 14 5 7 | toilet 6 6 9 5 | toilet | 11 | 54 7 24 76 16 10 5 | 6000 7000 6000 7500 6000 6500 | 4.9 5.3 5.0 5.1 5.8 | 27 5 35 23 4 | 41 29 33 45 | 3.5 3.0 3.7 3.9 | | 11 2 8 14 11 1 |
| 24-8 · · · · · · · · · · · · · · · · · · · | *3595 *123 309 701 156 144 241 380 172 199 | 1137 33 94 229 47 42 82 134 55 | 666 19 55 181 41 17 49 69 33 | 497 17 48 129 31 11 28 40 26 | 169 2 7 52 10 6 21 29 7 | 414 12 39 43 6 23 30 59 22 | 271 9 20 35 6 11 13 39 16 | 142 2 19 8 12 17 20 6 | 1 1 | 57 2 5 2 3 6 | 513 20 38 120 29 11 27 56 33 25 | 7500 10000 11000 6000 7000 5500 6500 6500 7500 | 5.4 6.0 5.0 5.0 4.4 5.1 5.1 5.1 | 574 12 49 96 17 30 48 69 19 27 | 40 43 42 33 42 35 39 30 58 45 | 3.6 3.9 4.0 3.8 4.3 3.6 3.5 3.8 | | 189 5 14 32 9 8 17 20 9 |
| 10 12 13 15 16 17 18 19 | 39 **194 78 30 64 63 **35 81 92 | 13 53 26 6 22 22 6 23 38 | 4 11 13 4 6 7 6 9 28 | 4 10 12 4 6 6 6 7 19 9 | 1 1 2 9 1 | 5 27 13 2 15 15 | 2 19 11 1 15 | 38 22 1 4 10 4 4 | | 15 | 6 21 17 3 11 10 2 9 | 6000 10500 | 5.5 5.6 6.1 5.0 4.5 6.4 5.3 | 7 31 9 3 11 12 4 14 17 | 27 38 42 41 30 38 38 62 | 3.6 3.4 3.2 3.4 3.3 3.8 3.8 | | 4 10 2 4 4 4 3 |
| 21 22 23 24 | 99 75 140 153 | 34 24 42 50 | 29 24 11 15 | 25 19 11 14 | 4 5 1 | 30 24 | 22 | *** 8 5 | | 5 1 11 | 7 7 20 22 | | 4.4 5.4 4.9 5.3 | 27 15 21 27 | 68 44 41 44 | 3.7 3.5 3.6 3.3 | ::: | 2 5 10 10 |
| 24-C | *2625 136 149 74 245 152 110 77 36 | 875 46 53 25 77 52 39 32 15 | 631 22 23 22 29 50 8 27 15 | 526 18 23 20 23 42 8 17 15 | 105 4 2 6 8 | 218 23 18 3 47 2 26 5 | 18 5 | 48 1 1 7 1 8 | | 26 1 12 1 1 5 | 492 37 33 14 56 32 22 7 6 | 11000 14500 8000 8000 7500 7000 | 5.1 5.1 5.2 4.6 5.3 5.7 5.4 | 350 8 13 11 20 19 16 23 8 | 34 68 74 | 3.2 3.7 3.5 3.4 3.8 4.1 | | 95 1 4 4 7 7 3 |
| 11 16 17 18 19 20 21 26 32 | 119 55 39 29 213 27 *682 47 110 | 70 10 220 16 28 | 64 9 171 10 25 | 23 | 9 2 2 13 2 33 2 2 | 6 1 45 6 | 4 1 19 6 | 20 | 6 | | 19 12 13 8 47 6 82 7 22 | 7500 8000 8500 8000 6500 8000 | 4.9 5.1 | 124 9 6 | 41 39 42 51 | 3.6 3.6 3.7 3.7 | ••• | 33 |
| 36 37 38 39 | 42 31 16 24 | 11 | 11 | 4 | 2 | ::: | ::: | ::: | | | 5 | 10500 | 5 • 2 5 • 8 | 1 | : | ::: | ::: | 2 |
| 25-A 2 3 4 5 6 9 | *3465 359 150 15 105 149 246 232 88 | 105 62 5 46 42 54 61 24 | 54 31 31 24 54 | 38 47 3 34 28 24 52 | 7 7 3 | 48 2 5 11 27 7 | 44 4 2 5 11 26 7 | 1 7 | | 15 | 62 11 17 33 27 34 | 8000 6500 5000 6500 | 5.8 5.0 4.9 5.8 5.5 | 36 46 47 27 8 27 25 21 | 52 55 55 55 55 55 55 55 55 55 55 55 55 5 | 4 4 2 4 4 6 4 6 4 6 6 4 6 6 6 6 6 6 6 6 | 2 20 | 12 |
| 11 12 13 14 15 16 17 18 | 73 44 87 187 190 49 | 29 10 24 67 67 67 67 67 67 67 67 67 67 67 67 67 | 2 14 34 5 21 32 32 | 2 2 14 30 5 19 25 | 22 77 88 | 30 44 • • • | 5 9 5 5 9 19 18 38 | 11 6 | | 12 | 1 1 2 1 1 1 1 1 1 1 1 1 1 1 1 1 1 1 1 1 | 5 5000 5 5500 7 5500 5 11000 5 5500 6 9000 | 5.3 5.4 5.6 5.5 5.9 5.9 | 35 35 12 16 17 17 17 17 17 17 17 17 17 17 17 17 17 | 7 40 5 40 5 40 5 10 5 50 7 50 7 50 | 7 3.4 5 3.6 9 3.7 9 2.7 9 3.7 7 3.8 | 20 | 1 |
| 21 22 23 24 25 | **195 *147 68 | 4 4 2 3 3 2 3 3 3 3 3 3 3 3 3 3 3 3 3 3 | 27 | 24 | 3 | 10 | 1 1 1 1 1 1 1 1 1 1 1 1 1 1 1 1 1 1 1 | 2 | | | 1 | 6500 | 5 • 6 4 • 9 5 • 7 | 7 25 | 5 5 | 4 4.0 2 4. 8 3.5 | 1 | : ; |

Table 2.—CHARACTERISTICS OF HOUSING UNITS, BY BLOCKS: 1960—Con.

| | | | | All housin | g units | by condit | ion and pl | umbing | | | | | Occi | pied hou | sing units | | - 14.74 TO BE STORE OF | |
|--|---|---|--|--|---|--|---|---|--------|------------------------------|--|---|---|--|---|--|--|---|
| | | | | Sound | | | Deterio | | | | Ow | ner occupi | | | ter occup | ied | | |
| Blocks within census tracts | Total popu- lation | Total | Total | With all plumbing facilities | Lack- ing some or all facil- ities | Total | With all plumbing facilities | Lack some facili With flush toilet | or all | Dilap- idated | Total | Average value (dollars) | Average number of rooms | Total | Average con- tract rent (dollars) | Average number of rooms | Occu- pied by non- white | or more per- sons per room |
| 26 27 28 | 137 56 206 | 4 1 15 52 | 14 3 1 | 14 3 1 | ••• | 23 12 48 | 20 6 48 | 3 6 ••• | ••• | 4 | 29 6 | 7500 4500 | 5.7 5.3 | 11 9 51 | 41 43 48 | 3.2 3.7 5.9 | 5 9 | 8 5 5 |
| 25-C 2 2 5 6 7 9 | 2395 3 75 91 20 41 138 213 129 | 758 1 20 34 7 15 46 73 38 | 637 13 25 7 9 35 42 22 4 | 603 9 23 5 9 35 38 22 | 34 4 2 2 | 108 7 9 6 8 23 15 | 90 4 5 3 8 20 15 2 | 18 | | 13 | 323 10 17 6 5 36 49 28 | 8000 11500 10500 6500 13500 7500 8000 | 5.4 7.3 6.0 5.3 4.8 5.0 5.2 5.1 | 414 ••• 17 17 8 22 10 2 | 48 101 45 53 56 45 48 | 3.9 4.1 3.6 4.1 4.4 4.4 | 74 | 96 3 4 4 4 4 4 |
| 11 12 13 14 15 17 19 20 | 20 130 21 9 49 69 8 9 33 | 7 44 5 2 12 18 2 3 11 | 7 39 5 6 10 | 7 33 4 6 10 | 1 | 5 6 8 | 7 | 2 | | | 7 25 3 9 7 | 6500 6500 6500 6500 6500 | 5.1 4.9 5.1 5.3 5.9 6.1 | 13 2 2 11 3 4 | 50 | 4.6 | | 2 4 |
| 22 23 24 25 26 27 | 53 217 887 55 36 27 | 17 61 283 21 11 | 16 48 282 18 11 8 | 13 46 279 12 11 8 | 3 2 3 6 | 1 12 1 3 | 1 12 1 3 | ••• | ••• | 1 | 13 49 8 9 9 | 5500 6500 11500 9000 | 4.8 5.8 4.1 5.9 5.6 5.8 | 4 8 274 9 2 3 | 48 47 46 | 4.3 3.8 3.7 | 70 | 2 8 49 2 |
| 25-D 2 5 6 7 8 9 | 1707 19 17 89 20 89 188 50 9 | 566 4 4 27 5 35 48 19 | 24 18 8 | 295 15 4 24 18 7 | 1 | 139 11 11 11 11 5 | 95 ••• 9 9 5 | 43 | 1 | 47 1 19 6 | 259 18 4 22 20 9 | 6500 5000 5000 5000 5500 | 5.5 5.1 5.3 5.3 5.8 | 283 9 1 10 28 8 | 48 39 50 41 38 | 3.7 4.3 4.4 3.8 4.5 | 166 27 3 | 75 •••• 4 1 1 12 3 |
| 12 13 14 15 16 17 18 | 288 56 115 3 196 175 262 59 | 93 18 33 1 64 49 124 | 5 32 51 43 104 | 50 3 32 39 34 54 | 6 2 12 9 50 | 31 12 1 10 6 20 4 | 27 8 1 1 2 12 | 4 4 9 4 7 3 | 1 | 3 | 59 6 28 29 15 22 | 7000 6500 7000 7500 6000 5000 | 5.3 4.5 6.3 5.6 5.4 5.5 4.8 | 29 11 5 34 32 92 5 | 46 46 46 48 | 3.7 3.9 4.0 3.5 4.6 3.1 | 9 17 12 ••• 48 26 11 | 9 2 3 10 11 11 2 |
| 25-BA 2 3 4 5 7 | *2749 322 130 *190 6 99 209 61 54 | 26 45 33 58 19 | 44 6 34 5 20 16 | 36 4 25 5 18 | 187 8 2 9 | 168 38 11 10 5 35 35 12 | 29 8 5 5 26 2 | 42 9 3 5 5 | ••• | 47 7 9 1 23 3 | 314 27 8 20 6 32 11 8 | 5000 4500 | 5.2 5.1 5.6 5.3 5.7 5.7 5.3 4.9 5.3 | 492 60 18 25 22 18 8 | | 4.9 3.8 3.8 4.7 4.4 | 346 73 24 24 14 15 | 174 20 8 15 7 12 1 |
| 10 11 12 13 14 16 17 18 | 96 24 20 27 | 12 17 29 29 22 22 26 10 | 10 15 24 21 11 22 10 10 22 10 | 10 15 19 20 11 20 8 | 5 1 2 2 | 1 2 2 5 7 11 6 | 2 2 4 7 3 6 | 8 | ••• | 1 | 6 9 7 16 19 9 13 3 | 5500 5500 5500 7500 7000 | 5.5 6.0 4.7 4.8 5.0 6.6 5.0 | 3 10 13 10 13 15 6 5 | 46 45 47 49 47 49 | 3.6 4.3 3.8 | 2 | 3 6 7 1 |
| 20 · · · · 21 · · · · 22 · · · · 23 · · · · 25 · · · · 25 · · · · 26 · · · · 27 · · · · 28 · · · 29 · · · · 29 · · · · 30 · · · · 31 · · · · · · · · · · · · · · | 78 235 *209 232 12 42 118 33 | 23 71 68 83 14 12 13 36 36 16 26 26 | 2 23 72 3 65 5 82 4 2 12 5 36 5 16 | 21 58 42 41 8 29 7 | 2 14 23 41 4 7 9 | ••• | 1 1 | 2 | | *** | 12 32 19 19 19 5 7 | 5500 7500 5000 6000 | 5.2 3.6 5.7 | 11 40 40 60 11 23 8 | 65 62 49 45 | 3.1 3.5 2.9 2.8 1.7 | | 12 |
| 31 25-88 | | | | 587 | 101 | | | 142 | | 199 | 524 | | 5.5 | 716 | | | | |
| 3 | 637 | 18 | 9 87 | | 10 | 76 | 48 | 28 | | 26 | 85 | 6500 | 5.7 | 97 | 51 | 4.1 | 100 | 33 |

Pittsburgh, Pa.

| | | | | All housir | ng units | by condit | ion and p | lumbing | ****** | | 4-21-54-5-111s | | Оссі | pied hou | sing units | | · · · · · · · · · · · · · · · · · · · | |
|--|---|--|--|---|---|---|---|--|--------|--------------------------------|--|---|---|---|---|---|---|---|
| | | | | Sound | | | Deteri | orating | | | Ov | ner occupi | ed | Ren | ter occup | ied | | 1.01 |
| Blocks within census tracts | Total popu- lation | Total | Total | With all plumb- ing facil- ities | Lack- ing some or all facil- ities | Total | With all plumb- ing facil- ities | Lack some facil With flush toilet | or all | Dilap- idated | Total | Average value (dollars) | Average number of rooms | Total | Average con- tract rent (dollars) | Average number of rooms | Occu- pied by non- white | or more per- sons per room |
| 4 5 7 8 9 10 12 13 | 224 86 52 65 76 70 282 47 34 79 | 72 25 15 28 19 21 79 20 12 28 | 19 24 15 28 18 20 62 20 11 28 | 15 23 14 13 16 20 54 12 7 | 4 1 15 2 ••• 8 8 4 | 43 1 1 15 | 1 12 | 3 | | 10 | 31 15 9 4 11 37 7 5 | 6500 6000 6000 7500 8000 7500 9500 7000 | 5.99 5.4 5.4 5.4 6.3 4.9 6.0 5.0 | 38 10 6 24 8 10 42 13 7 20 | 422 422 454 454 451 5135 55 | 3.4.1.2.8.8.1.4.4.4.1.7.3.4.1.7.3.4.1.7.3.4.1.7.3.4.1.7.4.1.1.7.4.1.1.7.4.1.1.1.1 | 60 19 12 11 11 17 | 14 2 1 63 49 •••2 |
| 15 16 17 18 19 20 21 22 23 | 223 59 39 86 134 275 *255 180 118 | 77 14 15 28 40 82 83 73 37 | 66 11 12 20 32 8 72 13 | 50 11 19 27 8 62 13 | 16 1 1 5 10 | 10 3 8 8 69 11 29 20 | 8 3 3 6 42 9 19 | 2 5 2 27 2 10 5 | | 1 5 31 6 | 22 5 6 11 20 40 31 23 15 | 7500 6000 8000 7000 5500 6500 6000 5000 | 5.4 5.0 5.5 6.0 5.3 6.0 5.3 | 50 8 9 14 19 38 46 22 4 | 655 456 46 48 52 42 81 | 3.7 4.0 3.2 3.6 3.1 3.3 3.5 3.1 3.7 | 20 7 8 22 55 7 24 20 | 10 4 8 18 11 5 6 |
| 25 26 27 28 30 31 | 39 75 201 44 55 311 *73 | 16 34 71 23 19 106 23 8 | 2 10 13 6 6 42 19 | 2 7 13 6 4 35 19 | 2 7 | 6 8 24 3 7 33 4 | 5 15 3 3 23 | 1 3 9 4 10 3 | | 8 16 34 14 6 31 | 3 6 20 6 7 44 17 | 6500 6500 6000 7000 7500 | 6.0 5.5 4.2 5.3 5.3 5.0 | 10 27 43 13 11 57 4 | 42 56 48 49 48 48 | 3.3 2.2 3.2 2.5 3.7 3.4 | 7 1 9 24 5 | 14 3 12 1 2 |
| 26-A 5 6 7 9 10 12 | *2297 90 167 28 15 39 5 92 49 **58 | 721 28 59 8 5 12 2 39 14 | 658 26 58 8 5 7 | 610 26 58 8 5 7 | 10 | 49 2 1 5 | 36 2 1 5 4 5 | 13 | | 14 | 471 20 53 5 10 20 | 12000 17500 15000 11500 6000 11000 7500 6500 | 5.9 6.3 5.8 4.8 5.0 5.7 5.3 | 224 8 5 3 2 2 17 2 3 | 67 157 56 | 4.2 4.9 3.8 | 37 | 54 1 3 4 2 2 |
| 15 16 17 19 20 21 22 24 25 | 44 89 57 40 39 62 58 25 27 | 14 24 14 14 10 19 21 9 | 10 15 10 12 7 19 21 9 | 9 15 8 8 5 17 21 9 10 | 2 4 2 2 | 2 7 2 2 3 3 | 2 4 2 2 | 3 | | 2 2 2 | 13 17 13 8 5 10 4 8 2 | 11500 7500 7500 | 5.4 5.4 6.6 6.2 6.4 5.5 | 5 1 4 5 9 13 1 8 22 | 36 41 63 49 58 54 | 4.2 4.0 4.8 4.5 3.5 3.6 | 7 2 2 2 | 2 6 4 2 1 6 |
| 26 27 28 30 31 32 35 | 1 59 11 32 7 14 68 19 12 | 1 16 3 9 3 4 25 8 4 4 | ••• | 11 22 8 | 2 | 5 | 1 | 5 | ••• | 2 | 6 5 | 9500 | 5.3 4.6 5.8 4.6 | 19 | 59 | 3.8 | 9 | 2 2 |
| 43 44 45 46 47 48 53 54 | 30 110 26 74 24 **331 148 31 | 12 37 10 26 9 87 43 9 | 12 37 10 26 9 87 43 9 | 12 33 6 26 7 85 43 9 | 2 2 | | | | *** | | 10 22 6 18 6 52 30 | 9500 12500 16500 20000 11000 14500 | | 2 15 4 7 3 33 12 | 97 94 69 | 4.2 4.7 4.8 4.0 | | 2 2 1 |
| 26-8 1 2 3 6 8 9 12 | *2217 40 63 37 93 38 51 16 118 26 | 727 10 21 12 34 9 13 5 33 | 5 29 | 667 9 21 12 32 9 12 5 29 7 | 31 1 2 1 | 24 | 21 | 3 | | 5 | 472 9 20 12 18 7 11 4 27 | 13500 | 6.4 6.4 6.0 | 241 1 16 2 2 2 | 71 | 4.1 | | 1 1 4 |
| 14 15 18 20 22 23 | *154 64 82 47 91 33 490 | 53 19 26 15 30 14 167 60 | 18 25 14 30 14 156 | 47 17 25 14 27 14 148 60 | 3 | 1 1 1 | 10 | 1 | ••• | *** | 21 13 15 14 17 11 103 25 | | 6.8 6.3 7.5 7.2 6.1 | | 66 68 64 | 4.0 | | 3 |

Table 2.—CHARACTERISTICS OF HOUSING UNITS, BY BLOCKS: 1960—Con.

| | | | | All housir | ng units | by condit | ion and p | lumbing | | | | | Occu | pied hou | sing units | | | |
|--|--|--|---|--|---|---------------------------|------------------------------|--|--------|---|---|---|--|--|---|--|--------------------------------------|---|
| | | | | Sound | | | Deterio | orating | | | Ow | ner occupi | | <u> </u> | iter occup | | | |
| Blocks within census tracts | Total popu- lation | Total | Total | With all plumb- ing facil- ities | Lack- ing some or all facil- ities | Total | With all plumbing facilities | Lack some of facili With flush toilet | or all | Dilap- idated | Total | Average value (dollars) | Average number of rooms | Total | Average con- tract rent (dollars) | Aver- age num- ber of rooms | Occu- pied by non- white | 1.01 or more per- sons per room |
| 25 26 27 28 29 | 16 189 152 168 73 | 4 68 57 50 19 | 68 53 44 18 | 65 50 44 18 | 3 | 3 2 | ••• 3 2 1 | ••• | ••• | 1 4 | 47 40 37 15 | 12000 13000 12500 12500 | 6.0 5.7 6.2 6.1 | 20 15 13 4 | 48 64 156 | 3.7 3.9 4.8 | 1 | 22 5 4 |
| 26-G 6 9 10 12 13 14 | *1033 12 33 76 84 24 49 32 13 250 | 291 34 20 29 8 15 13 48 58 | 196 14 20 29 8 13 12 | 176 14 19 29 8 10 8 | 20 1 3 4 | 48 2 1 | 35 2 1 | 13 | | 47 26 | 153 10 15 24 4 12 10 | 10500 15000 10000 13000 14500 10500 5500 | 5.8 5.9 6.1 5.7 6.2 5.4 | 126 25 5 4 3 3 37 | 55 66 81 54 | 4.3 5.2 5.2 5.2 | 89 | 39 17 |
| 17 18 19 | **121 16 115 | 29 6 31 | 25 6 31 | 18 6 31 | 7 | 4 | | | ••• | ::: | 17 5 19 | 8500 12500 | 5.2 5.4 6.4 | 12 1 12 | 57 58 | 4.0 5.7 | 2 | 1 *** 3 |
| 26-H 2 3 4 5 6 7 8 | *3731 74 42 87 533 42 308 68 112 65 | 1195 25 22 33 140 13 123 27 34 25 | 949 24 22 32 81 13 113 27 30 | 839 18 19 28 77 5 93 25 27 | 110 6 3 4 4 8 20 2 | 236 1 1 58 10 | 174 1 35 9 | 23 | | 10 | 661 16 4 24 72 8 68 18 20 | 9000 9500 7500 7500 9000 11000 14000 8000 9000 | 5.9 6.0 5.7 5.1 5.6 5.9 6.0 5.4 | 463 8 17 9 63 4 46 7 | 55 60 55 56 48 56 61 62 | 4.0 3.4 3.3 3.8 4.4 3.5 3.7 3.9 | 61 | 120 3 30 1 5 |
| 10 11 12 13 14 15 16 17 | 25 49 **250 17 26 84 42 116 110 232 | 64 64 8 11 35 15 38 34 | 6 155 62 8 11 34 15 29 12 | 58 6 8 29 15 27 | 4 2 3 5 | 2 1 9 22 40 | | 3 | | • | 5 12 42 1 3 14 11 20 10 | 11500 10000 12000 12000 10000 8000 5000 5500 | 5.8 6.1 6.6 6.7 6.1 5.5 4.8 6.0 | 1 3 21 6 8 17 4 11 18 | 65 62 67 59 51 44 | 4.3 3.0 5.3 4.5 4.7 4.2 | 1 28 47 | 2 1 2 2 1 4 8 14 |
| 20 21 22 23 24 25 26 27 29 | 75 84 138 49 170 147 179 43 96 | 54 50 48 15 | 29 14 44 50 41 15 27 | 7 25 14 44 44 38 14 | 6 3 1 7 | 11 14 10 10 7 | 8 5 | 2 2 2 | ••• | 3 3 | 12 12 28 11 32 27 34 9 | 5000 6000 9000 10500 8000 10000 7500 10500 8000 6500 | 5.1 6.8 7.5 5.8 5.7 7.2 5.7 | 12 9 11 3 19 20 9 5 22 18 | 38 57 52 56 55 45 | 4.3 4.6 4.4 4.0 3.9 4.8 4.2 3.4 | 18 | 4 2 2 5 5 11 |
| 30 31 32 34 36 37 38 39 | 121 15 17 55 68 2 14 37 28 | 6 5 19 28 1 6 14 9 | 6 5 19 18 *** 5 14 7 | 6 5 17 16 5 12 6 8 | 2 2 1 | 10 | 8 1 | 2 | | | 16 15 16 11 •••• 5 6 7 | 9500 13500 13500 13500 | 5.6 6.2 5.3 5.6 7.2 6.9 6.7 | 22 4 3 15 7 1 | 47 47 49 | 4.0 3.5 4.6 | 2 | 1 |
| 26-I 2 3 4 5 6 7 | *2783 98 43 26 95 31 36 76 | 914 39 14 10 32 6 | 838 39 14 10 20 32 32 32 33 34 35 36 36 36 36 36 36 36 36 36 36 36 36 36 | 728 37 14 10 28 6 6 6 21 21 | 110 2 | 2 | 65 | 11 | | | 492 15 8 3 17 3 7 18 14 20 | 10000 8500 7000 | 4.3 5.7 5.1 | 389 24 6 6 13 3 5 6 7 27 | 58 69 80 62 60 ••• | 3.4 5.2 5.3 3.8 3.2 4.3 3.6 | 1 | |
| 10 11 12 13 14 15 16 17 18 | 66 15 22 31 42 21 38 | 17 17 12 12 12 12 12 12 12 12 12 12 12 12 12 | 7 17 5 • • • • • • • • • • • • • • • • • • • | 7 17 7 7 12 12 12 12 12 12 12 12 12 12 12 12 12 | 1 | 3 | 3 | ••• | ••• | ••• | 20 10 7 10 5 7 11 5 | 13000 11000 10500 13000 10500 7500 | 6 · 1 5 · 4 5 · 6 4 · 6 5 · 8 7 · 0 | 22 6 | 78 ••• 50 | 4.4 | | 3 |
| 20 21 | | | | | ; | 1 | | | ::: | ::: | 21 6 | | | 5 | | | | |

Table 2.—CHARACTERISTICS OF HOUSING UNITS, BY BLOCKS: 1960—Con.

| | | | | All housin | ng units | by condit | ion and p | lumbing | | | | | Oceu | pied hou | sing units | | i a strancije sira | |
|--|---|--|--|--|--------------------------------------|---------------------------------|--------------------------------|---------------------------------------|--|------------------|--|--|---|--|--|---|--------------------------------------|-----------------------------------|
| | | | | Sound | | | Deterio | | | | Ow | ner occupi | | <u> </u> | ter occup | | | 1.01 |
| Blocks within census tracts | Total popu- lation | Total | Total | With all plumb- ing | Lack- ing some or all | Total | With all plumb- ing | Lack some facil | or all | Dilap- idated | Total | Average value (dollars) | Aver- age num- ber | Total | Average con- tract rent | Aver- age num- ber | Occu- pied by non- white | or more per- sons per |
| | | | | facil- ities | facil- ities | | facil- ities | flush toilet | flush toilet | | | Cuonaray | of rooms | | (dollars) | of rooms | winte | room |
| 22 24 25 26 27 28 29 30 31 | 22 115 40 175 207 153 201 18 80 46 | 86 12 73 68 44 55 25 16 | 8 36 12 73 58 44 47 5 24 | 8 32 12 56 51 41 41 5 20 | 17 7 3 6 | 10 2 7 | 10 1 7 | 1 | 0 0 0 0 0 0 | ••• | 6 22 7 25 33 38 29 5 18 | 5000 12000 14500 9000 9500 8000 8500 12000 11000 | 4.7 6.6 6.4 5.6 5.6 5.6 5.6 7.2 7.2 | 13 | 73 58 63 53 51 55 49 | 3.9 3.4 3.3 3.8 4.9 | | 836.2 |
| 33 34 35 36 37 38 | **59 13 68 76 95 279 | 11 6 18 38 37 81 | 5 6 18 38 29 54 | 5 6 14 22 20 41 | 16 9 13 | 6 8 27 | 6 21 | · · · · · · · · · · · · · · · · · · · | | *** | 5 11 10 7 40 | 11500 | 8.0 7.9 7.5 5.9 6.0 | 6 5 7 24 26 38 | 64 52 46 54 56 | 4.8 4.2 4.0 2.7 3.9 4.1 | 1 | 2 2 2 8 |
| 26-J 3 4 5 7 8 12 | 1473 37 34 33 25 7 192 101 38 | 477 13 1 12 9 8 2 68 31 | 400 13 10 9 8 60 12 | 355 13 9 9 6 50 11 | 1 2 10 1 | 72 2 7 17 8 | 48 1 2 15 | 1 5 2 3 | | 1 2 | 318 11 7 9 5 42 27 | 8500 16000 7000 7000 6500 5500 7500 | 5.6 6.1 6.3 5.4 5.8 5.1 5.0 6.2 | 138 2 3 3 22 4 | 47 | 3.9 | 18 | 43 1 1 1 8 4 |
| 15 16 17 19 20 21 23 24 | 94 45 159 109 13 88 43 45 71 | 29 12 5 33 5 27 13 16 29 | 26 10 5 28 4 26 13 12 29 | 24 10 4 25 2 26 12 9 24 | 2 1 3 2 1 3 5 2 | 3 2 5 1 1 | 2 1 1 | 3 | | | 23 11 4 21 4 20 12 7 7 | 9000 7500 7500 7500 | 6.5.5.2499 5.5.2499 | 6 11 11 5 1 6 19 | 45 41 40 43 50 | 3.7 3.8 4.6 3.2 3.9 | 4 | 3 3 2 2 1 |
| 25 26 27 | 123 14 319 | 38 3 102 | 32 *** 85 | 25 80 | 7 | 6 15 | 9 | | ••• | 2 | 24 ••• 70 | 7500 11500 | 5•1 5•9 | 10 30 | 38 55 | 3.9 4.0 | ••• | 8 |
| 26-L 1 2 3 4 5 6 7 | *3465 121 104 68 202 137 140 130 74 | 1247 46 41 17 81 56 49 51 22 | 1163 42 41 12 79 50 48 37 21 | 1075 39 39 12 67 42 46 37 21 | 88 3 2 12 8 2 | 75 2 5 2 4 | 72 2 5 2 4 | 3 | ••• | 2 | 697 29 29 13 50 23 28 29 | 12500 12000 13000 13000 13500 12500 6500 11500 | 6.1 7.4 6.4 6.1 5.3 4.7 5.9 | 496 17 10 4 26 30 21 21 | 67 60 64 76 68 65 70 | 4.4 4.4 3.7 4.5 4.4 4.6 4.0 | | 44 1 1 1 1 2 4 |
| 10 11 14 15 16 17 18 19 20 | 48 163 70 94 132 44 186 134 128 | 18 71 16 34 47 16 70 48 47 21 | 18 71 16 34 47 16 42 48 47 | 48 47 | 2 12 2 2 | 25 | ::: | | | 3 | 9 28 12 5 21 14 27 30 30 | 11500 10000 11000 13000 17500 15500 | 5.1 5.3 6.4 6.0 6.9 6.3 6.1 6.7 6.6 | 9 40 44 28 24 2 36 15 14 | 64 82 74 74 | 3.7 4.5 4.9 - 4.6 4.9 | ••• | 1 1 1 2 2 2 1 |
| 22 23 24 25 26 27 28 29 30 | 36 8 2 282 105 72 95 33 20 58 | 11 4 1 92 38 25 30 11 9 | 91 36 17 27 | 30 17 26 11 | 1 | 7 3 | 2 7 2 | 1 | | 1 | 10 54 18 19 17 7 | 9500 11000 12000 12500 14500 | 7.0 | 33 19 6 9 4 15 | 40 64 78 90 | 4.5 5.0 6.1 | ••• | 9 |
| 32 33 34 35 36 37 38 40 | 5 73 38 41 13 184 *131 128 35 | 2 23 16 11 4 76 44 46 9 | 22 16 11 75 43 46 | 11 11 63 41 46 | 12 2 | 1 | 1 1 | ::: | 0 0 0 0 0 0 0 0 0 0 0 0 0 0 0 0 0 0 0 | | 33 | 7000 9500 11500 17500 19500 21000 | 5.7 5.1 5.9 6.8 6.9 7.7 | 42 11 12 2 | 26 56 73 89 | 3.85 3.85 3.84 4.44 5.5 | | 3 |
| 42 | 49 | 16 | 16 | 16 | • • • • | ••• | | ••• | ••• | ••• | 10 | 21000 | 7.1 | | | | | |
| 26-M 1 | *1037 165 | 343 57 | | | | | III . | ::: | *** | | | | | | | | | |

| | | | | All housir | g units | by condit | | | | | | | | · | sing units | | | |
|--|---|---|---|---|---|--------------------------|---|---|--------|------------------|---|---|--|------------------------------------|---|----------------------------------|--|---|
| Blocks | I | | ļ | Sound | | | Deterio | | | | Ov | vner occupi | ed | Ren | ter occup | ied | | 1.01 |
| within census tracts | Total popu- lation | Total | Total | With all plumb- ing facil- ities | Lack- ing some or all facil- ities | Total | With all plumb- ing facil- ities | Lack some facili With flush toilet | or all | Dilap- idated | Total | Average value (dollars) | Average number of rooms | Total | Average con- tract rent (dollars) | Average number of rooms | Oceu- pied by non- white | or more per- sons per room |
| 2 3 4 5 6 7 8 10 | *122 112 25 27 36 27 21 10 | 44 39 7 10 10 9 6 3 | 38 34 7 10 9 9 | 33 27 7 8 9 9 | 5 7 2 | 5 | 5 | | | 1 | 28 165 55 786 | 14500 12500 11500 18500 12500 | 5.6 5.6 5.6 5.4 5.1 5.2 | 14 22 2 5 2 1 | 49 | 4.4 4.4 3.2 | 1 4 6 1 0 0 1 0 0 1 0 0 1 0 0 1 0 0 1 0 0 1 0 0 | 1 |
| 15 16 17 29 22 23 24 27 28 | 54 21 63 7 144 41 48 42 19 | 18 7 24 2 50 12 12 11 8 | 18 7 24 ••• 45 12 12 11 7 | 18 7 22 39 12 10 11 5 | 2 2 | 3 | 3 | | | 2 | 17 7 14 24 10 9 11 6 | 15500 14500 13000 11500 14000 15000 17500 12500 11500 | 5.4 5.1 5.5 5.8 6.1 5.8 6.1 5.8 | 10 | 57 | 3.4 4.1 | 0 0 0 0 0 0 1 0 0 0 0 0 1 0 0 0 0 0 0 0 0 | 2 |
| 26=N 1 | 527 527 | 152 152 | 144 144 | 120 120 | 24 24 | 8 8 | 4 4 | 4 4 | ••• | ::: | 86 86 | 10500 10500 | 5.5 5.5 | 63 63 | 51 51 | 4.3 4.3 | 2 2 | 19 |
| 26-P 2 4 5 6 7 10 | *3731 96 13 635 11 24 41 5 43 *265 | 1245 24 3 209 3 15 15 13 | 1049 8 169 8 13 | 904 8 138 5 12 10 54 | 145 31 3 1 | 169 11 34 2 | 111 7 23 | 54 3 10 2 | 1 | 27 5 6 | 658 14 137 6 9 | 9000 8000 9000 7500 6500 14000 7500 | 5.3 6.0 5.2 3.7 4.2 5.7 5.7 | 487 10 60 2 5 | 59 32 41 | 3.9 3.7 3.8 5.2 | 29 | 141 6 28 2 2 |
| 16 18 25 26 27 28 29 31 | 52 18 94 5 54 59 21 9 | 23 5 26 1 13 18 6 3 39 | 13 18 6 | 18 2 15 11 12 6 | 5 3 5 | 4 | 1 | 3 | | 2 | 12 3 17 12 13 5 | 9000 9000 7000 9000 15000 7000 6500 | 4.9 5.0 5.3 5.1 5.0 5.7 6.1 | 10 2 8 1 5 1 | 54 35 | 3.9 3.3 3.6 4.3 | | 3 |
| 32 33 34 35 37 41 42 | 99 10 28 18 490 38 66 43 58 | 9 22 15 | 3 6 236 9 10 | 24 24 236 9 8 12 15 | 2 2 2 6 | 2 4 10 1 | 1 2 5 1 | 2 | ··· | 2 | 21 3 3 27 8 12 11 14 | 12000 14000 11000 11000 12000 | 5.2 5.3 6.3 5.0 6.0 5.1 6.1 | 8 3 144 1 10 4 3 | 45 83 41 | 3.8 4.0 3.8 | 29 | 100 |
| 44 45 46 47 48 50 51 | 49 728 33 25 33 14 21 15 **42 | 6 7 10 4 9 | 10 5 6 10 | 6 4 6 6 | "1 | 1 1 1 | 1 1 1 | | | | 13 8 6 6 6 8 3 | 13000 11000 6000 9000 11500 | 6.4 6.0 5.2 5.0 5.0 5.0 | 1 2 1 4 1 3 2 | | | | •• |
| 54 55 56 59 60 61 62 64 | 11 13 25 13 9 48 38 40 14 | 5 4 2 14 13 12 | 2 3 ••• 14 11 12 6 | 10 8 10 4 | 4 3 2 2 | 2 | 1 2 | 1 | *** | | 3 11 9 8 3 | 11000 11000 16000 | 5 · 8 5 · 6 5 · 6 | 5 2 3 3 4 3 | 40 | 3.8 | | ••• |
| 65 66 67 68 69 73 74 76 | 62 20 63 61 | 4 4 23 6 16 18 15 | 22 6 14 7 12 30 | 20 3 14 5 9 | 23 234 | 2 11 16 2 | 7 1 10 | 1 4 | | 1 2 | 6 13 5 15 10 33 | 15000 10000 7500 4000 6500 | 6.2 5.2 5.7 4.7 4.9 | 8 1 1 8 5 9 | 40 | 4.0 4.1 3.8 3.9 | 1 0 0 0 0 0 0 0 0 0 0 0 0 0 0 0 0 0 0 0 | |
| 79 80 | | | | | 6 | 4 | 2 | 1 | 1 | | 11 | 6500 | 4.9 | 10 | 36 | 3.8 4.2 | | |

| | | | | All housi | ng units | by condit | tion and p | lumbing | | | | 7 -com | Occi | upied hou | sing units | | the marifesta | |
|--|--|--|---|---|--------------------------------|-------------------------|------------------------------|--|-----------------------|------------------|---|---|---|---|---|---|---------------------------------------|---|
| | | | | Sound | | | Deteri | orating | | | Ow | ner occupi | | | ter occup | | | |
| Blocks within census tracts | Total popu- lation | Total | Total | With all plumb- ing | Lack- ing some or all | Total | With all plumb- ing | Lack some facil | or all ities | Dilap- idated | Total | Average value | Aver- age num- ber | Total | Average con- tract | Aver- age num- ber | Occu- pied by non- | 1.01 or more per- sons |
| | | | | facil- ities | facil- ities | | facil- ities | With flush toilet | No Ilush toilet | | | (dollars) | of rooms | | rent (dollars) | of rooms | white | per room |
| 81 | 150 | 43 | 28 | 25 | 3 | 14 | 11 | 3 | ••• | 1 | 19 | 6000 | 4•8 | 22 | 59 | 4•6 | ••• | 9 |
| 26-2 2 3 4 15 12 13 14 | 1107 70 64 132 26 77 100 115 89 | 319 18 17 34 7 22 29 32 28 9 | 313 18 17 34 7 22 29 32 8 | 313 18 17 34 7 22 29 32 28 8 | | 1 | 1 | | | ••• | 271 16 14 29 6 22 27 22 22 9 | 14000 15000 15000 15000 15000 12000 10500 12500 11500 | 5.7 5.69 5.87 5.55 5.55 5.60 | 44 22 4 205 . | 67 62 71 | 4.3 3.8 4.4 | | 18 2 2 4 |
| 16 17 18 23 24 25 26 27 29 | 43 88 67 31 58 32 23 85 | 14 4 12 20 9 17 7 6 25 | 9 12 20 9 17 7 6 25 | 9 12 20 9 17 9 7 6 25 | | | | 4 4 4 0 0 0 0 0 0 | | | 10 9 18 8 15 9 3 6 22 | 12000 12500 16500 16500 16500 15000 12000 16500 | 5.6 5.3 5.6 5.9 5.8 5.6 6.0 5.7 | 3212 .4 .3 | 0 | *** | | 1 |
| 27-A 1 7 8 9 10 11 12 14 | *4165 1097 **97 442 95 19 42 34 | 1421 404 245 159 3267 1214 | 1365 40 24 15 18 32 6 7 12 | 1277 37 22 13 18 30 6 5 10 | 88 3 2 2 2 | 1 | 39 | 8 | | 9 | 873 7 16 9 17 29 6 8 | 15000 12000 12000 12000 14500 17000 11500 | 6.3 5.9 6.3 5.1 5.7 6.02 6.3 5.6 | 504 31 7 4 2 3 4 9 | 69 70 62 | 4.5 4.0 4.0 4.9 | 1 | 46 2 2 1 |
| 16 17 18 20 21 22 23 24 | 8 36 34 62 29 56 18 132 96 66 | 52 122 9 166 40 35 | 5 12 12 22 9 16 6 40 35 | 5 12 12 21 9 16 40 35 | 1 | | | | | *** | 2 8 6 11 7 12 6 32 27 10 | 16500 16000 16500 16000 17500 14500 15000 | 6.1 7.7 6.5 7.1 6.6 5.8 6.4 6.0 5.4 | 244124.878 | 56 76 68 78 | 3.0 4.6 5.7 | | 1 |
| 27*** 28*** 29*** 30*** 31*** 32*** 34*** 37*** | 12 125 76 274 159 140 88 82 49 | 6 41 30 101 65 50 34 31 19 | 641 27 87 65 50 33 25 19 | 6 41 27 82 55 44 31 25 19 | 5 10 6 2 | 12 | 3 10 14 | 2 | | 2 | 44 24 47 27 29 28 7 15 25 | 15500 11500 11000 15000 15000 14000 14500 14500 | 5.9 5.8 6.3 6.18 5.7 8.1 6.4 | 2 15 5 49 34 18 5 23 42 | 77 73 59 66 80 64 68 | 4.9 5.0 4.5 4.1 4.7 4.7 | | 1 3 2 1 |
| 39 40 41 42 43 44 45 46 | 134 32 113 88 137 58 158 168 16 | 43 15 37 22 45 26 52 53 6 | 41 157 22 45 21 51 50 53 | 39 11 31 22 45 17 49 50 50 | 2 4 6 4 2 2 3 | 2 *** 5 1 3 | 3 1 3 1 | 2 | | *** | 30 6 31 19 24 13 46 48 3 | 15000 16000 15000 15000 18500 22000 | 7·1 5·3 6·3 6·3 6·2 7·5 6·1 6·6 5·0 | 12 86 3 21 12 6 5 3 | 64 7,4 66 87 54 82 | 3.8 3.6 3.5 6.2 3.8 4.5 6.0 | ••• | 2 1 |
| 49 50 51 53 54 55 57 58 | 47 150 33 35 177 88 61 40 73 | 19 51 10 10 62 26 26 13 20 44 | 19 46 10 10 62 26 26 7 20 39 | 11 46 10 10 56 20 24 7 20 35 | 8 6 6 2 | 2 | 2 | 1 | ••• | 4 | 10 27 8 10 45 15 6 1 17 | 19000 17000 23000 15000 19500 8500 9000 | 6.24 7.46 8.13 6.05 5.5 5.8 | 21 2 2 15 9 18 10 31 | 70 78 61 63 | 3.8 4.5 4.0 4.6 4.4 | · · · · · · · · · · · · · · · · · · · | 2 2 2 3 3 |
| 60 64 65 66 | 25 80 18 72 | 7 21 6 24 | 7 20 6 23 | 5 18 6 23 | 2 | ••• | | ••• | ••• | "; "; | 4 17 5 16 | 14000 18000 | 6.4 8.8 6.8 | 3 4 1 8 | 91 | 5-1 | *** | 1 |
| 27-B 1 2 7 8 9 | *3950 14 10 10 269 25 32 | 1194 5 2 3 96 6 12 | 1058 1 ••• 95 6 12 23 | 1036 1 93 6 12 23 | 22 | 102 | ::: | 15 2 | 1 | 34 2 | 866 3 67 6 | 14500 18000 16500 18000 15500 | 6.1 5.7 6.7 5.2 6.1 | 279 2 29 | 69 | 4.3 3.2 | 1 | 2 |

| 1-11-1 | | | | All housin | ng units l | oy condit | ion and pl | umbing | | | | | Осси | ipied hou | sing units | | | |
|--|--|--|---|---|------------------------------------|---|---|--|--------|------------------|--|--|--|--|---|---|---|---|
| | | | | Sound | | | Deterio | rating | | | Ow | ner occupi | ed | Ren | ter occup | ied | | 1.01 |
| Blocks within census tracts | Total popu- lation | Total | Total | With all plumbing facilities | Lack- ing some or all facil- ities | Total | With all plumb- ing facil- ities | Lack some of facili With flush toilet | or all | Dilap- idated | Total | Average value (dollars) | Average number of rooms | Total | Average con- tract rent (dollars) | Aver- age num- ber of rooms | Occu- pied by non- white | or more per- sons per room |
| 11 12 13 14 17 18 20 21 22 | 75 22 67 62 10 16 21 23 37 56 | 24 81 20 33 7 8 13 | 24 8 21 20 1 1 2 | 24 8 21 20 1 1 2 | | 5 1 7 3 | 5 1 6 | 1 2 | | 1 6 4 | 23 7 16 13 5 5 9 | 15000 13000 15500 16000 8000 16000 | 6.65 6.0 6.0 6.0 6.0 6.0 6.0 6.0 6.0 6.0 6.0 | 1 1 4 7 1 3 | 84 | 5.1 | 4 | 1 |
| 25 27 28 32 34 38 39 40 | 45 26 11 47 50 82 100 98 37 | 14 6 3 16 24 24 31 27 11 22 | 14 5 15 23 20 23 25 10 22 | 14 5 15 22 19 20 23 10 20 | 1 1 3 2 | 1 1 4 8 2 1 | 1 1 3 1 | 1 7 2 | | ••• | 13 6 4 6 23 22 18 6 | 8500 12500 14000 10000 12000 11500 13500 | 5.2 5.2 5.0 6.4 6.0 6.1 6.8 5.7 | 12 15 15 9 9 4 | 71 68 63 56 | 5-1 4-7 3-7 4-1 | | 1 1 1 1 1 1 |
| 42 44 45 46 47 48 49 53 | 40 58 65 55 118 55 163 105 28 | 8 17 17 14 40 17 51 30 11 | 8 17 16 14 40 17 51 27 8 | 8 17 16 14 36 17 51 27 8 | 4 | 3 | 3 | | ••• | 3 | 8 13 15 13 26 14 36 27 9 | 15000 16000 13000 15000 16000 16500 15000 | 6.1 6.0 6.4 6.5 6.4 6.5 7.0 | 14 3 14 3 14 3 18 | 70 75 76 | 4.3 | | 1 1 1 1 2 1 1 2 1 1 1 1 1 1 1 1 1 1 1 1 |
| 54 55 56 57 58 60 61 62 | 50 86 27 42 14 16 144 **548 411 327 | 26 30 6 12 3 42 122 119 102 | 26 30 5 12 34 114 96 77 | 26 30 5 12 34 107 96 | 7 | 1 4 8 14 23 | 1 4 8 13 23 | | | 4 9 2 | 5 17 4 10 34 82 101 73 | 14500 13500 15500 15000 15000 13500 12500 | 7.6 6.1 6.8 5.4 6.2 6.0 6.2 | 12 12 2 2 2 6 23 16 26 | 98 74 98 65 60 60 | 4.0 5.2 5.7 4.6 4.0 | | 1 1 6 6 9 7 |
| 64 | 99 | 35 | 35 | 35 | ••• | • | ••• | ••• | ••• | ••• | 24 | 15000 | 6.0 | 9 | 76 | 4.0 | ••• | ••• |
| 27-C 1 2 4 5 6 7 11 | *3343 132 75 *318 4 85 49 109 18 | 1021 40 24 101 1 31 20 40 | 38 24 83 20 6 25 | 738 32 24 69 20 6 | 78 6 | 196 1 18 11 14 15 | 1 18 6 14 | 30 5 2 | ••• | 5 | 592 27 14 53 18 3 20 2 | 12000 17000 21000 12000 12000 | 6.1 7.2 7.1 5.8 6.5 6.0 | 386 12 10 46 11 15 19 3 | | 4.1 4.3 4.7 4.0 3.3 4.5 3.4 | 12 1 | 82 2 1 1 2 2 |
| 13 14 16 17 18 19 21 22 23 | 200 221 162 89 36 48 41 67 **368 | 74 57 21 13 11 12 20 | 67 57 12 11 2 6 20 | 12 | | 19 5 9 29 6 | 3 9 2 8 6 | 1 | ••• | 1 2 | 32 46 44 10 6 2 4 19 16 | | 7.8 5.8 6.3 5.8 | 34 24 9 10 6 9 8 1 2 | 72 72 64 126 59 | 4 • 1 | | 5 5 1 4 1 1 |
| 25 26 27 28 29 30 31 32 33 | 39 33 78 287 | 15 7 8 2 13 14 15 16 18 18 | 15 7 8 8 12 11 19 | 13 7 8 11 7 19 | 1 4 | • • • | 1 16 | 3 | | ••• | 16 11 4 6 11 7 16 33 | 10500 10000 6500 9000 9500 6000 | 6.7 5.7 5.6 4.4 5.8 5.5 | 19 3 3 2 •••• 4 4 41 13 | 40 | 3.8 | 10 | |
| 35 36 37 38 40 41 | 51 51 52 | 15 15 16 | 3 5 14 5 45 | 14 | 2 | 5 | 1 5 | | ••• | | 16 ••• 12 11 22 7 | 14500 12500 16000 | 5.5 5.5 6.8 | | 58 | 5.4 | | 1 |
| 27-D 5 6 7 8 | **1292 25 196 | 2 36 5 37 2 46 | 5 9 3 2 2 2 | | 1 | 18 3 8 14 | 14 | 1 6 14 | | 22 32 | 13 | 8000 | 6.0 | 275 22 6 29 42 | 29 50 50 1 | 3.5 5.2 6.0 | 27 | 14 |

| | | | | All housii | ng units | by condit | ion and p | lumbing | | | | /#* *********************************** | Ocei | ipied hou | sing units | | | |
|--|---|--|--|--|---|--|---|---------------------------------|---|----------------------------------|--|--|--|---|---|--|---|---|
| <u>.</u> | | | | Sound | | | Deterio | orating | | | Ow | ner occupi | ed | Rer | ter occup | ied | | 1.01 |
| Blocks within census tracts | Total popu- lation | Total | Total | With all plumb- ing facil- ities | Lack- ing some or all facil- ities | Total | With all plumb- ing facil- ities | Some facility With flush toilet | or all | Dilap- idated | Total | Average value (dollars) | Average number of rooms | 'Total | Average con- tract rent (dollars) | Average number of rooms | Occupied by non-white | or more per- sons per room |
| 10 14 15 16 19 23 31 | 68 **77 103 191 39 23 328 6 | 19 27 29 52 11 6 101 2 | 6 10 15 33 1 34 | 3 10 15 28 25 | 3 5 1 9 | 8 9 5 13 8 49 | 5 8 5 6 6 45 ••• | 72 | 2 | 5 8 9 6 3 2 18 | 1 5 12 20 1 47 | 9500 10000 7500 8000 7500 | 5·2 7·1 5·9 ··-5 5·3 | 16 20 15 32 9 6 46 | 32 36 38 34 35 25 43 | 3.4 3.5 5.1 4.3 4.1 3.8 4.1 4.3 | 9 3 5 6 | 8 3 2 9 2 2 15 |
| 27-E 2 3 4 5 6 9 | *5075 52 248 174 3 97 353 60 151 | 1610 12 86 62 1 35 105 21 44 | 1304 9 36 50 15 69 11 33 | 1179 28 45 13 59 11 | 125 8 5 2 10 | 283 49 11 20 32 10 7 | 210 2 34 9 17 23 8 | 69 1 15 2 3 9 2 1 | | 23 1 1 4 | 1040 6 34 37 12 64 17 32 | 8500 8500 8500 6000 4500 7000 | 5.4 6.27 5.6 5.1 5.1 4.8 5.5 | 527 6 45 24 20 40 40 | 49 55 39 48 38 32 44 | 4.0 4.2 3.9 3.9 3.7 4.0 | 1 | 163 1 10 4 7 15 1 |
| 11 12 13 14 15 16 17 18 19 | 86 70 *64 34 **25 24 38 51 89 | 28 20 24 10 6 8 12 14 28 | 25 18 14 9 6 8 6 14 28 | 22 18 13 9 5 6 14 26 | 3 1 1 2 2 | 1001 | 3241 | 6 | | *** | 23 12 4 5 4 6 5 123 14 | 6000 7500 6000 6000 12500 11500 | 4.9 5.6 5.2 5.5 4.6 6.4 5.0 | 5865226255 | 35 42 87 63 46 59 | 4.0 3.9 3.6 4.0 3.2 4.0 4.0 | | 22411 |
| 21 22 23 24 25 26 27 28 29 | 233 32 20 34 82 95 93 72 77 | 77 9 8 13 23 35 29 15 27 | 68 6 4 13 18 31 29 14 24 | 63 4 4 13 18 26 28 14 20 27 | 5 2 5 1 | 5 1 3 2 | 5 1 | 3 1 3 | *** | 3 1 1 3 | 47 8 6 11 12 17 22 15 19 | 8500 7500 6000 7000 8000 10500 9500 9500 12000 | 5.15.14.4.5.2.8 5.45.2.8 | 28 1 2 2 10 16 7 | 48 52 46 51 55 | 3.9 4.1 3.7 3.1 3.5 3.9 | 0 | 3 |
| 31 32 33 34 35 37 38 39 | 178 91 31 47 118 22 19 99 46 | 53 31 9 14 32 11 7 28 14 20 | 46 27 9 14 25 3 3 28 11 | 44 26 7 14 17 2 3 22 11 | 2 1 2 8 1 | 7 4 7 5 4 | 4 4 7 2 1 | 3 3 | 2 | 3 | 27 21 8 13 20 2 3 18 9 | 8500 6000 9000 12000 7000 5500 5500 7000 | 5.3 5.0 5.8 6.2 5.0 5.2 4.9 5.0 | 25 10 1 1 12 7 4 10 5 | 50 50 37 23 42 51 67 | 4.2 5.4 3.9 3.3 4.3 4.6 3.6 | 1 | 7 1 1 2 1 2 |
| 41 43 44 46 47 48 49 50 | 99 65 31 37 66 37 91 3 | 28 20 8 14 19 14 27 1 36 | 12 7 5 10 18 14 27 | 10 7 5 7 15 14 27 | 3 3 | 16 13 3 4 1 | 9 11 3 4 1 1 | 7 2 | *** | | 20 11 6 9 13 13 26 | 10500 10000 11000 12500 | 5.1 5.4 5.0 6.0 5.4 5.8 6.0 | 8 9 2 3 6 1 1 19 | 56 | 3.6 3.8 4.2 | | 7 1 3 1 2 |
| 52 53 54 55 56 57 58 60 62 | 195 28 19 54 51 43 161 144 188 21 | 57 10 8 16 19 15 48 49 65 | 54 10 7 16 19 15 36 48 65 8 | 40 59 8 | | 1 12 12 | 1 | | • | | 40 5 4 14 17 9 37 32 48 5 | 12000 11000 11500 9000 11500 10000 13500 | 5.2 5.8 5.5 6.2 5.9 5.4 | 16 52 2 2 6 10 14 15 | 80 44 43 50 | 4.0 4.6 5.0 4.4 4.2 3.8 | | 1 1 6 5 4 |
| 63 64 65 66 | 98 61 199 21 | 33 20 62 4 | 33 20 55 | 29 20 54 | | 7 | 5 | 1 | 1 | ••• | 22 16 42 | 17000 | 5.9 5.6 4.9 | 10 | 42 | 4.2 | ::: | 7 |
| 27-F | 1641 47 57 16 54 117 22 15 48 127 247 | 32 9 7 12 41 | 31 9 7 3 36 | 11 7 6 30 8 7 3 | 1 1 | | 9 2 | | | 10 | 303 13 8 26 6 23 5 4 8 25 | 8000 6500 6500 8000 6000 5500 9000 | 5.5.1 5.4 4.8 4.6 4.6 4.8 | 13 | 117 50 46 | 3.8 | 3 | 68 4 4 2 4 5 4 |

Table 2.—CHARACTERISTICS OF HOUSING UNITS, BY BLOCKS: 1960—Con.

| | | | | All housii | ng units | by condit | ion and p | lumbing | | | | | Occi | pied hou | sing units | • • • • • • • • • • • • • • • • • • • | | |
|--|---|---|---|---|---|-------------------------------------|---|---|--------|------------------|---|---|---|--|---|---|--|---|
| D11 | | | | Sound | | | Deteri | orating | | | Ow | ner occupi | | | ter occup | ied | | + 02 |
| Blocks within census tracts | Total popu- lation | Total | Total | With all plumbing facilities | Lack- ing some or all facil- ities | Total | With all plumb- ing facil- ities | Lac some facil With flush toilet | or all | Dilap- idated | Total | Average value (dollars) | Aver- age num- ber of rooms | Total | Average con- tract rent (dollars) | Average number of rooms | Occu- pied by non- white | or more per- sons per room |
| 20 21 22 24 25 26 27 | 122 132 11 34 26 52 31 70 6 | 36 39 4 9 8 20 13 23 31 | 36 37 8 8 19 11 21 | 27 33 8 8 17 8 15 | 9 4 2 3 6 | 1 2 2 | 1 2 | 1 | | ••• | 24 23 8 2 11 8 14 | 9500 8000 9500 9500 8000 8000 | 6.03 5.3 5.1 4.8 4.5 4.4 | 12 16 6 8 5 9 | 40 51 40 44 32 50 40 | 3.13 4.3 3.8 3.4 3.8 3.9 | 0 0 0 0 0 0 | 2 1 5 |
| 31 32 33 34 | 1 73 134 104 | 1 22 37 24 | 17 32 12 | 15 28 12 | 2 4 | 4 5 10 | 4 3 9 | 2 1 | ••• | 1 2 | 17 14 12 | 11000 7000 8500 | 5.4 5.1 5.3 | 4 22 12 | 41 45 | 3.6 4.1 | * * * * * * * * * * * * * * * * * * * | 2 9 10 |
| 27-G 2 3 4 5 6 7 | *2616 103 148 24 182 60 65 *73 107 | 865 36 55 88 58 16 18 24 30 | 708 36 53 8 53 15 23 33 | 618 30 24 44 13 21 23 | 90 6 29 2 9 | 146 1 1 16 2 1 | 111 | 34 | 1 | 11 | 533 20 25 5 39 12 18 23 | 11000 13000 10000 10000 7500 12000 13000 12500 | 5.27 6.27 6.41 5.8 5.66 | 306 159 3 14 16 66 9 29 | 55 51 43 55 65 49 54 66 | 4.17 3.4 4.6 4.12 4.27 5.4 4.3 5.0 | 5 | 67 3 4 1 5 1 3 |
| 10 11 12 13 15 16 17 18 19 | 129 92 109 23 59 38 **58 28 | 40 30 39 8 24 12 19 9 1 36 | 34 30 39 8 24 11 19 9 | 32 25 37 8 24 11 15 9 | 2 5 2 | 1 | 1 | 2 | | | 29 22 24 5 23 9 7 7 | 12000 13000 11500 12500 12500 11500 11600 | 5.607.40033 6.56.56.33 5.9 | 11 8 12 2 1 3 10 | 67 47 75 58 | 5.2 3.5 4.1 4.9 | *** *** *** *** *** *** | 2 3 1 2 1 1 |
| 22 23 24 25 26 27 28 29 30 | 81 79 24 63 131 97 139 50 143 63 | 26 20 8 24 41 31 40 16 49 | 26 11 8 20 23 17 19 15 20 | 26 11 8 15 21 15 17 15 17 | 5 2 2 2 2 2 2 2 2 | 8 4 17 13 18 1 29 | 5 4 15 10 7 1 | 2 3 10 | 1 | 1 1 3 | 24 14 7 14 30 21 16 11 20 | 15000 6500 9500 6500 7500 7500 8000 5500 | 6.03 5.1 5.1 4.8 5.8 5.0 5.0 6.5 | 6 1 9 11 24 25 24 | 51 53 44 30 45 36 | 4.7 3.1 3.8 3.8 4.0 3.6 3.5 | 3 | 1 2 6 3 6 2 9 |
| 32 33 34 | 55 99 77 | 21 42 31 | 21 42 28 | 21 42 28 | ::: | 3 | 3 | ••• | ::: | ••• | 18 16 28 | 15500 14500 12000 | 5.6 6.0 5.3 | 3 24 2 | 87 | 3.8 | · · · · · · · · · · · · · · · · · · · | i |
| 28-A 11 14 15 16 17 18 23 | 4493 33 56 9 57 77 14 66 35 | 1206 8 16 2 15 22 4 17 9 | 17 | 1105 5 15 15 22 15 5 37 | 20 | 51 | 50 | | 1 | 30 | 626 3 15 14 22 3 8 32 | 20000 20000 21000 18500 9000 16000 | 5.7 5.3 5.6 5.5 6.3 6.1 | 567 5 1 1 14 15 | 56 55 | 4.4 4.6 5.4 4.8 | 100 | 195 |
| 27 28 30 31 32 38 43 | 20 127 75 187 99 75 858 737 83 | 5 39 24 52 35 27 198 180 20 | 35 27 197 180 20 | 5 36 23 52 34 27 197 179 | 1 | 1 | 1 | | | | 5 30 16 48 22 21 4 | 22000 14500 11500 18000 14500 13000 | 5.4 6.0 5.8 5.8 5.8 4.8 6.5 | 8 8 2 13 5 193 178 4 | 64 65 70 56 52 54 | 4.8 4.1 5.0 5.8 4.3 4.2 | 3 1 24 34 2 | 73 53 2 |
| 50 51 55 59 61 64 70 | 216 79 79 26 19 54 247 27 20 | 72 25 23 8 3 13 69 8 4 | 24 23 8 13 43 | 67 24 23 8 12 43 4 | 1 | 25 | 25 | | | 1 | 58 20 22 7 10 60 6 | 15000 14000 14500 18000 9000 12000 11500 | 5.8 5.8 6.1 6.7 6.8 5.4 5.3 | 12 5 1 | 62 71 64 | 4.9 5.2 5.1 | 2 | 3 1 2 4 1 |
| 72 73 74 75 76 77 | 71 3 305 5 14 92 50 | 19 1 75 2 5 24 17 | 2 24 | 70 2 24 17 | | 3 | 2 | ••• | 1 | 19 2 2 | 7 9 4 24 16 | 7000 13000 17500 18000 | 3.0 4.8 5.3 4.9 | 65 | 42 55 | 3.0 | 18 | 11 18 |

Table 2.—CHARACTERISTICS OF HOUSING UNITS, BY BLOCKS: 1960—Con.

| | | | | All housin | ng units | by condit | ion and p | lumbing | | | | | Occi | ipied hou | sing units | | | *************** |
|--|--|--|---|---|---|-----------|---|--|---------------------------------------|------------------|--|--|--|---------------------------------|---|---------------------------------|--------------------------------------|---|
| | | | | Sound | | | Deteri | orating | | | Ov | vner occupi | ed | Rei | ter occup | ied | <u> </u> | 1.01 |
| Blocks within census tracts | Total popu- lation | Total | Total | With all plumb- ing facil- ities | Lack- ing some or all facil- ities | Total | With all plumb- ing facil- ities | Lack some facil With flush toilet | or all | Dilap- idated | Total | Average value (dollars) | Average number of rooms | Total | Average con- tract rent (dollars) | Average number of rooms | Occu- pied by non- white | 1,01 or more per- sons per room |
| 79 83 84 85 | 62 136 84 140 | 16 30 28 47 | 16 30 28 46 | 16 26 27 43 | **** 4 1 3 | 1 | 1 | ••• | ••• | ••• | 15 27 27 38 | 18500 9000 18000 8000 | 5.8 6.7 6.5 4.9 | 1 3 1 9 | 54 | 4.8 | 1 | *** 5 1 2 |
| 28-8 2 4 5 7 8 9 | 2300 42 23 15 19 22 14 33 39 | 689 13 8 4 5 6 5 10 12 | 673 13 8 5 6 5 10 12 | 671 13 8 5 6 5 10 12 | 2 | 11 | 11 | | * * * * * * * * * * * * * * * * * * * | 5 | 579 11 7 5 5 4 9 12 | 14000 13500 14000 15000 15000 13500 13000 15000 | 5.0 5.9 5.2 5.7 5.6 6.0 | 97 | 69 | 4.5 | | 35 |
| 11 12 13 14 15 16 17 18 19 | 29 16 29 32 46 21 21 60 31 39 | 9 5 12 16 6 6 17 9 | 9 5 9 12 14 6 6 17 9 | 9 5 9 12 14 6 6 17 9 | *** | 1 | 1 | | | 1 | 8 5 9 14 6 5 15 9 | 13000 13000 15000 15000 13000 13000 16000 15000 | 5.9 5.2 5.6 5.6 5.5 6.6 5.9 6.0 | 2 1 2 | | | | 1 |
| 21 22 23 24 26 27 28 29 30 | 23 10 28 57 51 80 40 17 22 39 | 7 3 8 16 18 12 5 7 9 | 7 8 16 18 25 12 5 7 | 7 8 16 18 24 12 5 7 | 1 | | | | *** | *** | 7 8 14 16 19 11 5 6 | 14000 15000 16000 13500 13000 13500 13500 | 6.0 5.9 5.9 5.9 5.2 5.3 4.8 5.5 | 2 2 5 1 | 95 | 4.6 | | 1 1 1 |
| 32 33 34 36 39 40 41 42 | 43 23 10 16 15 34 10 200 200 36 | 12 8 4 4 3 7 2 60 10 45 | 12 8 ••• 6 ••• 59 10 45 | 12 8 6 59 10 45 | | 1 | 1 | | ••• | | 9 8 6 48 10 | 7500 16000 11000 | 5.4 5.3 5.7 6.0 6.4 6.2 | 1 1 11 | 85 | 4.6 | | 2 |
| 44 45 51 57 58 59 68 69 | 28 4 54 65 131 58 51 11 89 | 8 3 13 20 36 15 16 3 27 | 8 13 20 35 15 16 | 13 20 34 15 16 | 1 | 1 | | ••• | *** | *** | 13 15 32 15 14 | 16500 12500 13500 15500 15000 | 6.8 5.8 5.1 5.7 5.5 5.9 | 4 4 2 7 23 | 65 | 4.7 4.4 | | 1 3 3 3 |
| 72 73 | 89 100 | 28 33 | 27 32 | 27 32 | | | | *** | *** | 1 | 24 27 | 14000 16500 | | 3 | | | ::: | *** |
| 28-C 2 3 4 8 9 10 | 1590 122 32 27 89 32 60 26 35 | 471 36 10 7 26 9 17 9 | 470 36 10 7 26 9 17 9 | 36 10 7 26 9 17 7 | 2 | 1 | 1 | ••• | ••• | ••• | 353 29 10 7 22 8 13 7 | 13000 14000 16500 11000 13000 13500 | 5.8 6.0 5.4 5.6 6.4 6.2 5.4 | 109 7 2 3 2 | 98 | 4.6 | 100 | 27 1 2 4 |
| 13 14 15 16 17 18 19 20 21 22 | 84 79 104 72 56 110 186 43 98 | 29 22 17 33 50 11 | 11 32 | 21 26 29 20 17 31 48 11 | 2 2 | 1 | | | | | 21 | 9000 12000 12500 11500 11500 11000 | 5.5 6.1 5.8 5.6 6.0 6.4 | 10 3 7 15 7 | 64 79 63 68 56 | 4.6 3.9 5.1 5.1 6.4 | | ••• |
| 23 24 | | | | | | | II . | *** | | | | | | | | 1 - | | |
| 28-D 2411 3411 | 64 72 | 26 | 2.5 | 20 21 | 4 | ••• | | | *** | | 14 | 11500 | 7.4 | 8 | 54 53 | 3.6 | | 1 |

| T | | | | All housin | g units b | y condit | on and pl | umbing | | | | | Оссі | pied hou | sing units | | | |
|--|--|--|--|--|---|---|---|--|-------|------------------------------|---|--|---|---|---|--------------------------|--------------------------------------|---|
| | | | | Sound | | | Deterio | rating | | | Ow | vner occupi | ed | Ren | ter occup | ied | | 1.01 |
| Blocks within census tracts | Total popu- lation | Total | Total | With all plumbing facilities | Lack- ing some or all facil- ities | Total | With all plumb- ing facil- ities | Lack some of facility With flush toilet | r all | Dilap- idated | Total | Average value (dollars) | Average number of rooms | Total | Average con- tract rent (dollars) | Average number of rooms | Occu- pied by non- white | or more per- sons per room |
| 5 6 7 8 10 11 12 13 14 | 42 118 97 14 76 32 15 182 53 66 | 13 33 30 7 25 9 5 53 137 | 11 33 29 6 24 9 5 53 13 | 11 33 29 6 24 9 5 53 13 | | 2 | 1 1 1 | | | **** *** *** *** *** *** *** | 97 26 26 22 95 51 15 | 13000 12500 10500 11000 14500 14500 13000 12000 | 9723766255 555655555555555555555555555555555 | 4 6 1 1 1 | 61 | 3.7 | | 1 3 4 |
| 16 17 25 26 31 31 33 | 135 15 83 120 115 68 9 69 134 | 36 27 38 30 22 32 41 3 | 36 33 27 21 22 41 | 36 26 32 27 21 22 41 | 1 | 3 | 1 4 2 1 | 1 | | 1 | 35 18 25 17 15 34 | 15000 12500 10500 8500 10500 13500 | 4.9 6.1 6.9 6.3 6.6 6.7 6.2 | 1 16 5 5 7 | 71 38 66 68 59 | 5.0 3.0 4.0 3.9 | 2 | 3 5 1 1 3 |
| 36 37 40 41 42 43 45 46 47 | 63 89 53 171 75 28 37 47 36 | 20 24 16 50 22 6 21 13 9 | 19 24 16 50 22 6 21 13 9 | 50 22 6 21 13 | ••• | 1 | 1 | | | | 16 24 14 48 17 6 13 13 | 15000 14000 17000 14500 15000 | 6.1 5.9 5.8 5.1 5.8 5.5 5.2 | 2 2 5 5 5 3 | 222 | 4.6 | | 1 1 1 3 1 1 |
| 48 49 50 51 | 139 191 171 168 | 62 84 53 52 | 62 83 52 52 | 83 52 | 1 | 1 1 | 1 1 | ••• | ••• | *** | 50 51 | 18500 | | | | ••• | | 1 |
| 28-E 16 17 18 20 21 23 24 | **1291 7 14 7 12 68 125 46 | 23 3 6 12 | 23 | 23 | | | 1 | | | 1 | 189 | 8500 7500 9500 | 5.3 | 5 | • • • | 4 - 4 | 3 | |
| 25 26 27 28 29 30 31 32 | 25 49 47 38 56 | 25 30 7 14 13 12 18 | 24 29 14 13 14 15 | 4 24 9 29 7 7 14 14 5 13 2 12 3 18 | | 1 1 1 1 1 1 1 1 1 1 1 1 1 1 1 1 1 1 1 | | ••• | | ••• | 18 8 11 12 11 | 11500 12000 11500 11500 1 8500 2 9500 1 7000 | 5 - 7 5 - 2 5 - 5 5 - 5 5 - 5 5 - 5 5 - 5 5 - 5 5 - 5 | | 62 | 4.2 | | |
| 35 36 37 38 39 42 43 | **362 79 | 2 28 | 28 | 3 28 | | | | ••• | | | 21 | 9500 | 5.3 | 5 | 5 57 | 7 4-2 | 2 | |
| 28-F 2 3 4 5 6 7 8 | 2 5 10 2 11 11 6 | 9 1 2 2 5 3 5 3 5 3 7 2 | 3 1 2 7 7 1 1 1 1 1 1 1 1 1 1 1 1 1 1 1 1 | 5 14 24 5 15 15 6 14 14 14 14 14 14 14 14 14 14 14 14 14 | 2 | 1 | 4 2 2 4 4 4 4 2 2 7 17 17 14 14 5 6 | | | | 2: | 7 1400 8 1150 5 1300 5 1150 3 1250 6 1450 7 1150 | 5.0 5.0 5.0 5.0 5.0 5.0 5.0 5.0 5.0 5.0 | 4 7 8 1 6 4 9 6 8 | 2 | 5 5. 7 4.4 | 1 | |
| 10 11 12 13 14 15 23 29 | 7 6 3 3 3 1 1 1 1 1 1 1 1 1 1 1 1 1 1 1 1 | 5 2 2 1 7 8 8 8 7 1 | 1 | 7 4 5 | 5 | | 9 7 8 8 4 4 6 6 6 6 6 6 6 6 6 6 6 6 6 6 6 6 | | | 1 | 1 1 | 6 1250 5 1250 8 1300 8 1450 5 1500 0 650 | 5. 5. 5. 5. 5. 5. 5. 6. 7. 7. 7. 7. 7. 7. 7. 7. 7. 7 | 2 6 9 9 4 3 | 3 :: | | | 2 |
| 31 33 | | | | .5 1 57 5 | 5 | | 2 2 | 2 | 1 | : :: | | 7 1800 1 1500 | | | | 8 4. | | |

Table 2.—CHARACTERISTICS OF HOUSING UNITS, BY BLOCKS: 1960—Con.

| | | | | All housir | ıg units | by condit | ion and p | lumbing | | THE PERSON | | | Occi | ipied hou | sing units | | | * I The Park of th |
|--|---|--|---|---|---|-------------------------------------|------------------------------------|---|--------|------------------|---|--|---|--|---|---------------------------------|--------------------------------------|--|
| | ĺ | | | Sound | | | Deterio | rating | | | Q۷ | vner occupi | ed | Ren | ter occup | ied | | 1,01 |
| Blocks within census tracts | Total popu- lation | Total | Total | With all plumb- ing facil- ities | Lack- ing some or all facil- ities | Total | With all plumbing facilities | Lack some facili With flush toilet | or all | Dilap- idated | Total | Average value (dollars) | Average number of rooms | Total | Average con- tract rent (dollars) | Average number of rooms | Occu- pied by non- white | or more per- sons per room |
| 37 38 | 141 187 | 48 49 | 41 46 | 41 46 | ::: | 7 3 | 7 3 | ::: | ::: | ::: | 40 46 | 17500 18500 | 5.4 5.6 | 5 3 | 68 | 4.4 | | 1 2 |
| 29-A 3 4 5 6 7 8 9 | *3677 3 40 108 9 52 49 202 18 | 1153 14 35 4 14 16 73 7 37 | 936 14 33 2 12 62 7 | 884 14 33 2 12 59 7 | 52 | 197 2 8 4 | 169 2 7 2 7 | 28 | | 20 | 807 10 24 9 12 38 4 28 | 10500 12500 10000 5000 8000 8000 | 5.4 5.5 5.5 5.7 5.7 | 313 4 11 3 3 3 32 2 | 58 72 54 | 3.9 | 3 | 84 12 3 14 |
| 11 13 14 15 18 20 21 22 | 99 59 15 49 24 42 14 53 5 | 28 18 5 14 8 14 7 15 12 3 | 27 18 3 12 3 14 6 9 | 27 18 3 10 3 14 5 9 | 2 | 223 | 22 3 | 0 0 0 0 0 0 0 0 0 0 0 0 0 0 0 0 0 0 0 | | 2 | 22 16 4 12 8 12 3 14 12 | 8500 6000 10500 8500 7500 | 6.0 5.9 5.7 4.5 5.6 4.9 5.8 | 1 2 1 | 59 | 3.8 | 2 | 2 1 |
| 24 25 26 27 28 29 31 32 | 100 5 42 44 79 73 43 26 60 68 | 29 14 13 24 20 17 7 22 21 | 16 6 8 14 16 11 2 15 | 16 6 8 14 16 9 2 13 | 2 | 12 8 3 10 4 6 5 | 10 8 3 10 4 15 3 | 2 | | 2 | 21 13 12 8 14 4 2 12 | 9000 11000 11500 11000 11000 11000 | 4.8 5.3 6.1 5.8 5.7 6.2 | 7 1 16 6 12 5 10 | 55 56 54 66 58 | 3.0 4.3 4.3 5.6 3.4 | ••• | 2 2 |
| 34 35 36 38 39 40 41 42 | 60 25 10 69 128 **78 61 46 65 78 | 18 10 2 21 33 14 27 15 17 | 10 3 12 25 12 20 12 15 | 10 1 12 25 12 18 12 15 | 2 | 8 7 9 7 2 6 3 2 5 | 87 9725 5323 | 1 | ••• | 1 | 16 8 15 27 12 11 10 13 | 9500 8500 11000 9000 10000 11000 | 4.9 4.8 5.1 6.9 5.5 6.0 5.6 | 2 1 6 6 2 12 5 4 5 | 52 61 51 49 | 3.0 3.5 3.8 4.2 | | 2 3 2 1 1 2 5 |
| 44 45 46 47 48 50 51 52 | 24 15 55 17 15 11 81 7 27 | 9 3 16 5 4 3 39 7 7 | 37 5 | 8 6 4 37 5 | 6 | 1 3 1 2 7 2 3 | 1 2 1 2 | 7 | | 1 | 7 10 4 35 5 | 8500 | 5.0 5.5 3.7 6.2 5.7 | 1 6 1 4 7 2 | 53 | 3.7 | | 2 |
| 54 55 57 58 59 60 61 62 | 191 159 4 26 39 94 69 38 52 50 | 55 47 1 6 10 26 22 11 17 | 43 47 48 8 25 22 11 16 | 43 47 ••• 8 21 20 9 | 4 2 2 2 | 10 | ::: | ••• | | 2 | 45 43 5 8 21 11 10 | 13000 10500 12000 10500 11500 12000 | 5.6 6.0 5.4 5.8 | 8 4 1 2 4 11 14 14 | 64 49 59 | 4.1 4.1 3.8 4.5 | | 64 22 41 |
| 64 65 67 68 70 71 72 | 35 21 32 32 19 32 24 50 43 | 5 6 11 12 9 | 16 6 10 9 5 6 11 12 9 | 6 9 9 5 6 11 | 1 | 1 | 1 | | | ••• | 44 66 9 46 8 12 8 | 9500 11500 10000 10500 13500 15500 | 6.2 6.0 5.3 4.5 5.6 | 10 | 62 | 3.7 | | 4 |
| 74 75 76 77 78 80 81 | 15 27 12 7 23 13 9 17 | 4 8 4 3 6 | • • • | 6 | 2 | | ::: | | | | 6 | 13000 | 5.0 | 2 2 4 14 | | 4.2 | | 1 |
| 29-B 1 2 | 6373 9 17 | 2 | | ••• | 136 | 56 | | 18 | 1 | | 1316 | ••• | • • • • | 619 | 73 | 4.0 | ::: | 127 |

| | | | | All housin | ng units | py couqii | ion and p | dumbing | | | | | Оссі | upied hou | sing units | | | |
|--|--|--|--|---|---|-------------|---|---|--------|------------------|---|---|---|---|---|-----------------------------|--------------------------------------|---|
| D1 : | | | | Sound | | | Deteri | orating | | | Ov | ner occupi | | · | ter occup | | | 1.00 |
| Blocks within census tracts | Total popu- lation | Total | Total | With all plumb- ing facil- ities | Lack- ing some or all facil- ities | Total | With all plumb- ing facil- ities | Lac some facil With flush toilet | or all | Dilap- idated | Total | Average value (dollars) | Average number of rooms | Total | Average con- tract rent (dollars) | Aver- age num- ber of rooms | Occu- pied by non- white | I.01 or more per- sons per room |
| 3 4 5 7 8 9 10 11 | 12 30 6 55 44 38 82 27 48 | 4 92 13 13 13 14 7 14 32 | 9 13 13 12 24 7 11 29 | 9 13 12 10 24 7 11 25 | 1 2 | 33 | | | | | 8 11 10 8 19 6 13 20 | 15000 10000 8000 8500 11000 10000 10000 | 5.6.5 5.5.5 5.5.6 6.2 6.0 | 1 2 3 4 5 1 | 64 | 3.6 | | 3221 |
| 13 14 15 16 20 21 21 23 | 72 17 184 81 71 37 5 41 11 | 24 57 31 19 11 2 9 24 | 17 5 46 31 19 11 | 17 5 45 29 19 11 | 1 2 | 11 | 5 | 6 | | *** | 11 37 11 16 9 | 13000 9500 11500 10000 13000 | 7 • 1 • • • • 6 • 0 • 5 • 0 • 5 • 9 • 5 • 1 • • • • • • • • • • • • • • • • • • | 12 4 20 16 2 2 | 61 54 63 | 3.8 3.4 4.1 | | 1 5 4 1 |
| 25 28 29 32 33 34 35 36 | 131 32 69 21 12 10 4 26 16 20 | 38 17 21 6 3 3 1 8 3 | 38 16 19 6 8 | 38 16 17 4 | 2 2 | 2 | 2 | | ••• | 1 | 21 77 5 8 | 13000 11000 16500 10000 | 6.1 6.6 6.3 6.6 5.4 | 16 8 14 1 | 56 80 78 | 4.1 | | 2 |
| 39 40 41 42 43 45 45 48 50 | 27 15 13 19 23 19 10 18 33 57 | 7 55 7 6 4 4 7 9 2 4 | 7 55 7 6 · · · · 7 8 24 | 7 5 5 7 6 7 6 22 | 2 2 | 1 | 1 | | ••• | | 6 4 3 7 6 5 6 | 12500 10500 | 5.5 5.0 6.0 4.6 5.0 | 1 1 2 2 2 2 13 | 71 | 4.4 | | 1 |
| 51 52 53 57 58 59 60 61 62 | 95 24 28 31 9 2 96 13 77 51 | 42 11 10 9 3 1 24 3 21 | 11 10 9 23 | 38 11 10 9 21 | 2 4 4 4 | 1 | 1 | 2 | ••• | *** | 16 2 6 9 21 19 | 11500 11000 10500 8000 | 5.2 6.0 5.6 5.9 5.4 5.3 | 19 7 3 | 126 | 4.3 | | 6 |
| 64 65 66 67 69 70 71 72 | 146 28 68 15 30 11 38 28 2 | 3 9 2 9 8 1 | 8 18 9 | 8 14 9 9 | 2 | | | | | | 25 6 13 9 7 | 13000 11000 9500 11000 16500 12500 | 5.5 5.7 5.7 5.2 6.1 5.7 | 27 | 54 | 3.8 | | 3 |
| 74 75 76 77 78 80 81 82 | 30 64 69 14 34 1 71 95 22 | 17 19 4 8 1 15 30 | 17 19 7 15 27 | 17 19 7 15 25 | 2 | | 1 | | | 1 2 | 7 14 13 8 14 21 6 | 12500 10000 11000 10500 11000 9500 | 5.3 5.8 5.8 5.6 5.6 5.7 5.8 | 1 3 5 ••• 1 6 2 | 64 | 4.0 | | 3 |
| 84 85 86 87 88 90 91 93 | 66 28 22 129 | 18 17 20 18 4 15 | 18 17 20 17 15 7 | 13 17 18 14 15 | | | 11 | 1 | 1 | | 13 13 17 16 11 5 6 | 10000 16000 11000 9500 11500 10000 14500 | 5.5 6.2 5.3 5.5 5.5 6.1 | 7 5 4 3 1 • • • • 4 2 | • • • • | 5.0 | | 1 |
| 95 96 97 98 99 101 | 110 75 103 84 40 | 34 22 29 22 | 34 21 25 18 | 34 21 25 18 | 111 | 1 4 4 | 1 2 4 | 2 | ••• | | 44 30 21 24 17 8 22 | 15500 15000 12000 12000 14500 17500 14000 | 7.3 6.7 6.0 5.9 6.2 7.6 6.5 | 7 2 1 5 5 2 68 | *** | 4.9 5.4 4.8 3.8 | *** | 3 |

| | | | | All housii | ng units | by condit | ion and p | lumbing | | | | | Оссі | ipied hou | sing units | | | |
|---|---|---|---|--|---|-----------|---|--|--------|------------------|---|--|--|---|---|---|--------------------------------------|---|
| Blocks | m . | | | Sound | | | Deteri | orating | | | Ov | vner occupi | ed | Ren | ter occup | ied | | 1.01 |
| within census tracts | Total popu- lation | Total | Total | With all plumb- ing facil- ities | Lack- ing some or all facil- ities | Total | With all plumb- ing facil- ities | Lack some facil With flush toilet | or all | Dilap- idated | Total | Average value (dollars) | Average num- lier of rooms | Total | Average con- tract rent (dollars) | Average number of rooms | Occu- pied by non- white | or more per- sons per room |
| 103 104 105 107 110 111 113 114 | 74 66 12 71 95 96 83 46 | 219 2200 2300 330 14 24 | 20 19 5 22 30 30 24 14 24 | 19 17 5 22 25 30 24 13 22 | 5 | 1 | 1 | | | | 15 15 6 21 22 21 18 9 | 12000 11500 11000 13500 10500 9500 10000 10500 11000 | 6.00 5.07 5.7 6.62 5.62 6.1 | 64 1 8 8 6 5 7 | 56 52 57 64 61 | 4.2 3.6 3.8 3.8 4.8 5.0 | 1 | 12 1 1 3 4 |
| 116 117 118 119 120 121 123 123 | 634 72 36 70 68 120 130 84 | 25636405558 2235487 | 25 26 23 16 24 20 35 42 28 7 | 16 18 12 21 19 26 36 26 | 9854319622 | 3 | 1 | 2 | | | 15 16 11 9 15 14 25 27 19 | 10500 10500 15500 15500 12000 15000 13000 10000 | 5.7 5.5 6.7 5.8 6.4 6.2 6.4 6.2 | 10 10 11 7 8 5 9 18 9 | 55 67 66 55 57 62 61 | 3.4 4.1 4.8 3.0 3.3 4.8 3.9 3.0 4.6 | | 121 4 |
| 126 127 128 130 131 132 134 134 | 7 67 4 16 17 151 96 86 83 | 44 16 3 3 6 44 31 28 24 61 | 16 43 28 28 24 61 | 16 40 26 27 24 60 | 3 2 1 | 1 3 | 1 | 2 | | | 15 2 30 24 22 23 3 | 11000 11000 10000 9000 12000 | 5.5 5.5 5.5 5.6 0 | 14 14 5 55 | 64 | 3.9 4.2 4.6 | | 1 |
| 136 | 51 | 26 | 26 | 26 | ••• | ••• | ••• | ••• | *** | ••• | 2 | | ••• | 24 | 87 | 5.0 | | ••• |
| 29-C 1 2 3 4 5 6 8 | *6554 87 93 57 **115 157 89 11 30 23 | 2021 27 23 14 27 51 22 3 | 1902 18 22 14 24 50 21 | 1802 17 20 12 22 46 21 | 100 1 2 2 2 4 | 105 | 91 4 1 2 1 | 14 | | 14 5 | 1348 20 20 13 18 32 16 | 13500 13000 14500 13000 11000 14000 12000 | 5.8 5.2 5.7 5.7 5.8 5.8 5.2 | 623 5 2 1 9 17 6 | 69 57 62 65 60 | 4.0 4.6 4.9 3.8 4.2 | | 144 2 3 4 2 5 |
| 10 11 12 13 14 15 16 17 19 | 21 28 11 17 285 100 105 68 139 | 6 6 104 32 28 14 36 | 6 6 104 28 28 14 28 | 6 100 26 24 12 28 | 4 2 4 2 | 4 | 3 | 1 | | | 5 5 31 21 22 13 25 9 | 9500 11500 7000 13000 14000 14500 | 5.60 4.88 5.84 5.55 5.50 5.50 | 1 68 11 5 | 74 56 | 4.5 3.1 4.4 | | 1 64 5 3 3 3 3 |
| 20 21 23 24 25 26 27 28 | 68 **180 328 18 9 13 17 114 122 72 | 16 44 106 6 2 3 3 39 44 27 | 16 42 106 6 32 44 27 | 16 42 98 6 25 42 23 | 7 2 4 | 2 | 2 | | | | 16 39 37 4 | 14500 14500 11500 11500 10500 16000 | 5.4 6.2 5.4 5.7 5.7 | 5 65 1 19 20 | 67 65 69 71 | 4.2 4.2 5.3 4.2 3.6 | | 22 12 |
| 30 31 32 33 34 35 36 37 38 | *33 68 112 7 59 7 84 73 108 24 | 9 26 36 4 15 2 21 28 32 8 | 9 17 29 15 20 28 28 8 | 9 17 29 15 20 26 25 8 | 2 3 | 97 | 7 7 7 | 2 | | | 8 9 22 15 13 12 24 | 14500 11500 12000 17500 15500 20000 11500 12500 | 6.3 6.6 6.1 6.0 7.1 6.0 7.0 5.7 | 1 15 13 8 15 6 | 59 65 81 86 55 | 3.7 3.8 5.3 3.5 3.0 | | 1 2 1 1 1 |
| 40 • • • • 41 • • • • 42 • • • • 44 • • • • 47 • • • • 48 • • • 50 • • • 51 • • • | 25 31 91 2 49 9 124 76 95 | 9 11 28 1 7 4 36 26 28 31 | 9 11 27 7 36 26 27 27 | 9 11 27 7 36 22 24 25 | 4 3 | 1 | 1 | | ••• | | 8 5 20 7 26 21 17 24 | 11500 9500 13000 14000 14000 13000 12500 | 5.04 6.0 5.88 5.66 5.7 | 1 6 8 10 5 9 | 76 63 71 47 70 56 | 4.0 4.8 4.2 3.2 3.2 3.7 | | 1 1 4 1 2 4 |
| 52 53 54 55 | 21 109 92 84 | 9 29 32 24 | 7 29 32 24 | 7 29 30 22 | 2 2 | 2 | ::: | 1 | ••• | ::: | 6 20 28 19 | 13000 13500 12500 | 5.7 6.0 5.5 5.6 | 3 9 3 2 | | 4.7 | ••• | 3 1 1 |

Table 2.—CHARACTERISTICS OF HOUSING UNITS, BY BLOCKS: 1960—Con.

| | | | | All housii | ng units | by condit | ion and p | lumbing | | | | | Occi | ipied hou | sing units | | | |
|--|--|---|---|--|---|--------------------------------------|---|--|-----|------------------|---|--|--|--|--|---|---|---|
| ъ. | | | | Sound | | | Deteri | orating | | | Ov | ener occupi | ed | Ren | iter occup | ied | | 10: |
| Blocks within census tracts | Total popu- lation | Total | Total | With all plumb- ing facil- ities | Lack- ing some or all facil- ities | Total | With all plumb- ing facil- ities | Lack some facil With flush toilet | | Dilap- idated | Total | Average value (dollars) | Average number of rooms | Total | Average con- tract rent (dollars) | Aver- age num- ber of rooms | Occupied by non- white | I.01 or more per- sons per room |
| 56 57 58 60 61 63 64 | 111 215 92 614 58 58 35 | 32 11 29 20 37 18 17 | 32 9 29 20 37 18 16 9 | 30 9 25 13 34 18 16 9 | 2 4 7 3 | 2 | 1 | 2 | | | 26 5 25 13 33 17 12 6 5 | 13500 11500 12500 17000 16000 12000 11500 | 5.8 4.8 5.9 5.6 5.4 5.4 7 5.6 | 63.46641553. | 64 | 3.7 3.7 4.0 | 0 | 3 1 2 1:: |
| 67 68 69 70 71 72 74 75 | 93 38 20 33 30 126 11 81 58 211 | 29 13 7 12 10 41 41 24 70 | 29 12 6 10 10 41 19 18 66 | 29 12 6 10 10 40 19 18 61 | 1 | 1 1 2 5 9 4 | 1 1 2 2 | | | *** | 28 12 5 9 10 35 15 3 | 17000 14000 14000 14000 14500 14500 | 5.8 5.4 6.0 5.4 5.7 5.9 5.6 | 1 1 1 3 4 9 21 | 72 58 62 | 4.0 3.7 4.0 | | 2 |
| 77 78 79 80 81 82 83 84 85 | 29 222 41 36 214 72 69 15 94 52 | 8 61 13 11 60 18 23 6 28 18 | 7 55 13 11 57 15 23 6 26 | 7 54 13 11 57 15 23 6 26 | 1 | 3 | 3 | 1 | | 3 | 6 47 7 10 43 13 10 5 13 | 15000 15000 15000 13500 14500 9500 12000 14000 13500 | 5.8 5.7 5.4 5.5 5.6 6.0 2 5.6 | 22 12 6 16 15 13 15 4 | 71 112 75 56 125 | 3.8 5.0 3.9 3.4 4.2 | | 5 2 6 4 |
| 87 89 90 91 92 94 95 | 42 89 12 21 43 82 78 36 42 62 | 17 33 4 7 10 29 22 12 18 21 | 17 33 7 8 29 21 12 18 20 | 16 29 7 8 29 19 8 18 | 2 4 | 1 | 1 | | | 1 | 10 23 5 9 20 15 9 | 7500 14500 9500 13000 11500 14000 13500 | 5.2 5.4 6.2 5.8 5.8 6.6 6.0 5.1 | 7 10 | 58 66 63 60 58 | 4.0 3.3 4.2 4.1 3.2 4.5 | | 1 2 4 2 |
| 98 | 33 | 14 | 14 | 10 | 4 | • • • | ••• | ••• | ••• | ••• | 9 | 15000 | 6.0 | 5 | ••• | 3.4 | ••• | ••• |
| 30-A 2 3 4 5 6 7 8 | *7353 24 58 **77 13 50 76 64 66 | 2332 7 18 14 3 17 22 22 20 2 | 2039 6 17 12 16 22 18 17 | 1846 6 17 10 ••• 14 18 11 | 193 2 2 4 7 2 | 283 | 235 | 48 | | 10 | 1438 4 14 7 11 11 12 14 | 10500 10000 11500 11500 10500 10500 | 5.8 6.2 5.6 6.2 6.4 5.9 | 817 3 4 7 | 60 49 52 63 | 3.9 5.1 3.7 5.1 4.1 3.2 | 9 | 174 |
| 10 12 13 14 15 16 17 18 19 | 29 55 14 106 106 92 70 58 97 72 | 10 21 4 31 28 25 26 17 28 29 | 10 21 29 21 24 26 17 26 28 | 8 19 ••• 24 19 22 26 17 23 26 | 522 | 2 7 | | ••• | ••• | 1 | 6 12 20 14 14 18 14 16 | 8500 10500 12000 10500 10500 10500 10500 | 5.0 5.4 5.8 7.0 6.0 5.7 6.0 5.8 4.9 | 4 8 13 11 7 3 12 | 47 53 66 65 51 61 | 4.1 4.1 4.4 4.1 3.6 3.7 | | 1 2 1 7 3 1 10 2 |
| 21 22 23 24 25 26 27 28 29 | 16 52 42 18 90 29 83 50 104 | 14 6 28 6 25 19 26 | 25 5 25 16 | 19 5 22 14 26 | 1 6 3 2 | 3 1 | | 1 | ••• | 1 | 3 10 9 4 15 3 13 10 13 | 7500 8000 7500 12000 | 5.9 4.9 5.8 7.2 5.4 7.0 6.7 | 35 42 12 3 12 9 11 22 | 47 47 47 56 53 68 49 | 4.4 4.0 3.2 3.4 3.5 3.5 | | 1 1 2 2 1 3 1 |
| 31 33 35 36 37 38 40 | 89 45 69 22 14 34 27 54 57 | 18 27 6 6 10 16 16 | 11 24 1 6 10 16 14 | 7 21 1 6 8 16 12 | 2 4 3 2 2 3 4 | 77 33 11 22 66 14 | 3 1 2 6 | 4 | | 4 | 13 7 13 1 2 5 1 10 5 6 | 11500 11000 10500 10000 | 7 · 2 6 · 7 5 · 8 • · · · · · · · · · · · · · · · · · · · | 8 6 11 5 4 5 14 6 14 | 62 53 55 166 ••• 52 64 48 67 43 | 3.9 4.0 3.5 4.4 4.6 3.6 3.8 4.6 3.7 | | 1 |
| 42 43 44 45 | 19 28 37 40 | 18 | 6 17 | 6 12 | | 2 2 1 1 | 1 | ••• | | 1 | 5 3 5 10 | | 6.0 4.8 5.8 | 1 4 12 4 | 46 | 2.6 | 1 ::: | 2 |

Pittsburgh, Pa.

Table 2.—CHARACTERISTICS OF HOUSING UNITS, BY BLOCKS: 1960—Con.

| | | | · · · · · · · · · · · · · · · · · · · | All housi | ng units | by condi | ion and p | lumbing | | | | - mayari | Осс | upied hou | ising units | e apparent meneral | TENERAL PROPERTY. | |
|---|---|---|---|---|--------------------------------|-------------------------------|------------------------------|---|---|------------------|--|---|--|--|--|--|-----------------------------|------------------------------------|
| I | | | | Sound | | | Deteri | orating | | 1 | Ov | vner occupi | ed | Ret | iter occup | ied | <u> </u> | T |
| Blocks within census tracts | Total popu- lation | Total | Total | With all plumb- ing | Lack- ing some or all | Total | With all plumb- ing | 80me facil | king or all ities | Dilap- idated | Total | Average value | Aver- age num- ber | Total | Average con- tract | Aver- age num- ber | Occu- pied by non- | 1.01 or more per- sons |
| - | | | | facil- ities | facil- ities | | facil- ities | With flush toilet | No flush toilet | | | (dollars) | of rooms | | rent (dollars) | of rooms | white | per room |
| 46 47 48 50 51 52 53 56 | 63 13 19 53 **74 86 86 66 72 43 | 17 4 8 17 11 20 23 24 24 | 15 4 15 11 20 23 24 20 | 13 13 13 11 18 21 24 17 | 2 2 2 3 1 | 2 | 2 | 2 | | 2 | 9 6 12 5 13 17 14 7 | 10000 10500 13500 11500 13500 10500 6500 | 6.8 5.7 5.4 6.7 6.5 5.4 5.4 | 8 2 4 6 7 6 8 10 | 150 60 72 71 64 58 | 4.9 4.7 3.9 3.5 4.4 3.6 | 1 | 2 3 1 2 2 |
| 57 58 59 60 61 62 64 65 66 | 48 46 170 64 12 73 61 88 74 | 12 16 50 20 19 20 19 | 12 7 49 20 20 19 23 19 | 10 7 48 20 20 19 19 | 2 | 7 | 7 | | 0 1 0 0 1 0 0 1 0 0 1 0 0 1 0 0 1 0 0 1 0 | ••• | 54 35 12 20 14 18 | 7500 9000 11500 11500 10000 | 5.2 5.7 6.3 5.7 6.1 6.1 | 7 10 21 7 | 58 43 62 67 | 4.7 3.9 4.5 5.0 | 2 | 25551 |
| 67 68 69 70 71 72 73 74 75 | 61 28 48 36 33 43 24 23 59 | 18 9 11 13 12 20 7 8 23 | 17 9 11 13 10 17 7 8 23 | 17 9 11 13 10 17 7 8 23 28 | ••• | 2 3 | 2 2 | 1 | | | 17 60 89 34 69 19 25 | 10000 8500 11500 10000 10000 10000 9500 8500 9500 | 5.2 5.5 7.0 6.2 4.8 4.6 | 15 27 2 2 2 3 3 | 56 | 4.0 | | 2 1 1 |
| 78 79 80 81 83 84 85 86 | 76 87 55 56 51 45 66 82 10 | 20 25 16 16 17 12 20 27 4 25 | 19 25 16 16 17 9 20 24 | 19 25 16 16 15 9 20 24 | 2 | 3 | 3 | | 0 0 0 | *** | 20 21 16 16 16 16 15 15 | 10000 10000 9000 8000 8000 7500 12000 | 5.8 6.0 4.6 4.6 4.8 5.1 4.7 7.1 | 1340 | 53 | 3.8 | | 1 1 3 1 3 1 4 2 2 |
| 88 89 90 91 92 93 94 95 97 | 42 43 15 126 81 170 69 110 18 20 | 16 15 5 37 25 53 18 31 8 | 16 15 5 37 22 53 17 31 7 | 16 13 5 29 18 50 17 31 7 | 84 4 3 | 1 | 3 | 0 1 7 0 0 0 0 0 0 | | | 12180 280 44 125 8 5 | 9500 10000 10000 10000 10500 8000 10500 | 6.0 5.9 5.5 5.8 5.4 5.6 6.0 | 143495726 | 60 65 47 53 | 4.0 3.5 3.8 3.2 3.1 | 1 | 1 1 5 3 4 3 |
| 98 99 100 101 103 104 105 106 | 84 205 196 37 18 10 60 56 94 | 23 65 16 12 6 20 20 26 | 8 32 65 16 12 6 10 13 12 | 8 30 59 15 12 6 8 11 12 7 | 2 6 1 2 2 2 | 15 31 10 7 14 | 13 23 6 7 8 | 28 | | | 17 37 52 8 2 11 9 20 | 10000 12500 10000 12500 11000 13500 | 5.8 7.0 5.8 7.0 5.6 5.9 5.3 | 5 24 10 7 11 4 9 | 59 61 53 60 61 58 62 | 3.4 3.6 2.9 3.3 3.4 4.0 3.7 3.5 | | 4 4 6 2 |
| 108 109 111 112 113 114 115 116 117 | 55 67 18 21 81 52 55 44 74 | 18 25 9 26 24 18 12 20 | 6 10 9 6 23 24 17 12 18 26 | 4 10 9 4 17 16 17 12 18 20 | 2 6 8 | 12 15 2 3 | 10 15 2 1 | 2 1 7 | | ••• | 11 10 2 2 15 14 16 12 17 | 12000 12500 11000 12000 12000 10500 | 6.0 5.1 6.1 5.8 5.9 5.9 6.2 | 6 15 7 6 11 8 2 | 75 64 66 65 59 53 | 4.0 3.3 3.3 4.2 3.8 3.5 | | 3 1 1 |
| 119 120 121 122 123 124 125 126 127 | 22 242 55 68 23 31 10 18 48 79 | 8 76 17 19 8 10 3 7 15 | 8 52 17 19 8 9 | 8 41 17 19 8 9 | 11 | 24 | 24 1 | | | 1 | 1 22 17 18 5 8 | 8500 12500 12000 12000 7500 12500 11500 | 5.8 5.6 5.0 5.3 5.2 6.1 5.9 | 6 51 1 2 1 1 1 1 1 | 68 57 | 4.7 4.2 4.1 | | 1 |
| 129 31-A 4 6 | *1556 165 43 17 | 453 47 11 4 | 318 40 10 | 276 39 10 | 42 1 | 89 2 1 | 74 2 | 12 | 3 | 46 5 | 23 242 26 1 | 9500 13500 | 5·2 5·8 | 195 19 10 | 55 41 45 56 | 4.3 4.5 4.3 | | 69 4 4 |

Table 2.—CHARACTERISTICS OF HOUSING UNITS, BY BLOCKS: 1960—Con.

| | | | | All housir | ng units | by condit | ion and p | lumbing | 721 <u></u> | | | | Occi | ipied hou | sing units | | | |
|--|---|---|--|--|---|----------------------------------|---|--|-------------|---|--|---|--|---------------------------------------|---|--|---------------------------------|---|
| n | | | | Sound | | | Deterio | orating | | | Ov | ner occupi | ed | Ren | ter occup | ied | | 1.01 |
| Blocks within census tracts | Total popu- lation | Total | Total | With all plumb- ing facil- ities | Lack- ing some or all facil- ities | Total | With all plumb- ing (acil- ities | Lack some facil With flush toilet | or all | Dilap- idated | Total | Average value (dollars) | Aver- age num- ber of rooms | Total | Average con- tract rent (dollars) | Average number of rooms | Occupied by non- white | or more per- sons per room |
| 7 9 10 12 14 15 18 19 20 | 67 *218 1 18 80 135 165 23 30 | 19 64 64 24 44 88 56 | 3 54 6 14 11 43 8 8 | 3 44 13 11 41 41 8 | 10 | 13 1 5 21 | 13 1 5 18 | 3 | 000 | 3 9 5 9 1 | 3 32 8 16 28 3 8 | 12500 | 6.1 4.4 5.7 5.4 5.3 | 15 32 10 24 16 5 | 59 34 42 37 48 27 | 5.4 3.6 4.8 4.8 3.9 3.6 | | 27 . 16481 . 9 |
| 21 30 31 35 36 | 104 17 24 51 63 147 | 26 8 18 17 45 | 17 6 7 9 12 27 | 13 6 7 9 3 21 | 9 | 9 1 8 4 12 | 8 1 4 1 10 | 1 4 2 | 1 1 | 1 1 6 | 15 6 15 12 24 | 6000 6000 10500 4500 5500 6000 | 4.8 5.2 4.5 4.3 4.4 4.7 | 11 1 2 2 4 19 | 30 | 3.9 4.2 | ••• | 10 1 3 3 6 |
| 31-B 2 4 5 6 7 8 9 | *5434 166 110 81 63 32 54 44 65 | 1613 51 29 21 18 10 16 13 18 | 1533 51 29 21 18 10 16 | 1502 51 29 21 18 10 15 13 18 | 31 | 74 | 68 | 5 | 1 | 6 | 1343 49 28 20 17 10 15 12 | 13000 15000 13000 14500 16000 16000 16500 13500 | 5.4 5.5 5.7 5.8 6.9 5.5 5.5 5.6 5.5 5.6 | 237 2 1 1 1 1 1 3 3 | 65 | 4.2 | | 109 |
| 11 12 13 14 15 17 18 20 21 | 23 45 9 29 50 16 30 31 32 32 | 9 12 3 9 15 4 9 8 6 | 9 12 8 13 9 8 6 | 8 12 8 13 9 8 6 | 1 | 1 1 | 1 | 0 0 0 0 0 0 0 0 0 0 0 0 0 0 0 0 0 0 | | 1 | 6 11 8 14 9 7 5 | 12500 12500 ••• 9000 8500 ••• 10500 11000 15500 | 4.7 5.5 5.5 5.2 5.9 5.7 6.2 6.5 | 3 1 1 1 1 1 1 | | *** | | 1 |
| 22 23 24 25 26 27 28 30 | 69 42 21 69 38 4 50 43 3 | 20 10 5 20 14 2 18 12 | 14 18 12 | 20 8 5 20 14 18 10 | 2 | | | 0 0 0 0 0 0 0 0 0 0 0 0 0 0 0 0 0 0 | | • | 14 9 1 10 9 10 7 10 | 15500 16000 13500 15500 13000 21000 | 5.6 6.3 6.0 5.9 5.7 6.4 | 10 5 2 2 4 4 | 45 53 80 104 | 4.8 4.7 5.0 5.9 | | 1 |
| 32 33 34 35 36 37 38 40 | 22 67 41 31 28 34 20 11 41 | 6 19 15 11 11 10 5 5 14 29 | 15 11 10 5 5 | 5 | 1 | 2 | 2 | | ••• | | 6 16 9 10 9 9 4 2 10 24 | 16000 12000 12000 15500 16500 12500 12500 | 6.0 5.8 6.0 5.8 5.6 5.9 | 3 6 2 1 1 3 4 | 74 | 3.8 | | 1 |
| 44 46 47 48 51 52 53 | 114 114 | 3 6 41 37 39 | 28 25 6 38 37 | 38 35 33 | 2 | 3 | ••• | ••• | | 1 | 26 17 15 3 36 26 32 26 | 10500 11500 12500 11000 11500 9500 10500 | 5.1 5.8 6.0 5.8 5.7 5.8 5.5 | 10 11 9 3 5 8 6 | | 3.6 4.0 3.9 3.8 3.4 3.5 | | 3 1 1 1 1 1 6 2 |
| 55 56 57 58 59 60 61 62 63 | 28 41 28 19 86 | 8 13 9 2 7 26 39 26 | 8 11 7 ••• 5 22 25 23 | 8 11 7 5 22 21 21 | 1 4 2 | 2 2 2 2 4 12 3 | 1 1 2 4 11 3 | 1 | 1 | 2 | 26 8 8 8 23 29 19 | 14000 7000 13000 12500 12500 10000 10000 | 5.8 4.2 5.4 5.3 5.6 5.6 5.7 | 1 1 2 8 6 5 | 55 | 4.0 4.0 3.8 4.0 | *** | 2 |
| 65 66 67 68 69 70 72 73 | 16 26 44 22 15 30 7 | 59 11 7 4 12 2 | 5 8 11 1 1 | 5 8 11 1 | 2 | ::: | 6 | ••• | | | 21 5 2 9 1 | 9500 | 5.3 4.8 5.7 4.8 | 1 6 2 4 | 62 | 3.7 | | 1 1 1 2 |

Pittsburgh, Pa.

Table 2.—CHARACTERISTICS OF HOUSING UNITS, BY BLOCKS: 1960—Con.

| - | | | | All housi | ng units | by condit | ion and p | lumbing | | | | | Occi | upied hou | sing units | | | |
|---|--|--|--|---|---|--------------------|---|---|--------------------------------------|------------------|--|--|---|------------------------------|---|---------------------------------|--------------------------------------|---|
| | | | | Sound | | | Deteri | orating | | | Ov | vner occupi | ed | Rer | iter occup | ied | I | Ī |
| Blocks within census tracts | Total popu- lation | Total | Total | With all plumb- ing facil- ities | Lack- ing some or all facil- ities | Total | With all plumb- ing facil- ities | Lack some facil With flush toilet | or all | Dilap- idated | Total | Average value (dollars) | Average number of rooms | Total | Average con- tract rent (dollars) | Average number of rooms | Occu- pied by non- white | I.01 or more per- sons per room |
| 75 78 80 81 82 83 85 | 134 443 54 52 54 52 13 22 15 22 | 42 15 14 14 13 4 5 6 | 11 14 14 14 11 11 5 | 11 14 14 14 11 11 | 1 | 2 | 2 | 0 | | | 11 14 13 12 11 | 15500 14000 14500 12500 10000 14500 9000 10000 | •5-1585 •N44 •555555 | 1 2 2 | *** *** *** *** *** *** *** | | | 1 2 1 |
| 87 88 90 92 93 94 95 97 | 611 74 64 334 319 253 17 11 23 | 176 27 15 93 95 20 72 5 4 8 | 171 27 15 89 87 20 71 4 | 171 26 15 89 85 20 71 4 | 2 | 7 8 | 3 7 | 1 1 | | 1 | 164 26 15 83 81 20 67 4 | 14000 14500 16000 12500 14000 14500 13500 | 55555775 55555555555555555555555555555 | 10 1 7 13 5 1 | 80 68 56 52 | 4.1 4.4 4.0 4.4 3.4 | | 18 2 7 4 3 |
| 31-C 9 10 11 12 13 14 15 | *1105 6 14 5 9 22 14 8 7 34 | 310 23 24 64 219 | 216 | 208 | 1 | 57 | 39 | 13 | 5 *** *** *** *** *** | 37 | 232 | 9000 | 5.5 | 56 | 36 | 4.2 | 1 | 47 |
| 18 19 21 23 24 26 27 28 | 3208 6655 2649 | 6672211512 | 3 | 3 | 1 | 1 | 2 | | | *** | 557 | 15500 8000 | 5.4 5.6 5.0 | 1 | 0 0 0 0 0 0 0 0 0 0 0 0 0 0 0 0 0 0 0 | *** | 3 | 1 1 2 |
| 30 31 35 35 36 46 47 48 | 13 20 3 55 55 55 6 72 | 5 1 4 9 20 1 1 21 | 19 | 19 | | 3 | 1 | 1 | 1 | 7 | 5 4 18 | 7500 | 5.6 6.2 | 5 | 27 | 5.0 | 9 1 | 5 |
| 50 52 53 60 62 63 64 | 4 30 39 4 *318 43 12 2 5 133 | 10 10 10 86 12 2 13 49 | 2 7 59 9 | 2 6 56 9 | 3 | 7 3 25 3 | 21 | 3 4 2 | 1 | 2 | 8 9 61 10 | 5000 7000 8500 11500 | 4.6 4.7 5.1 5.5 | 23 2 | 43 | 4.4 | 1 | 17 1 |
| 32-A 3 5 7 8 9 10 | *2795 55 55 27 66 72 67 51 230 50 | 757 1 13 6 15 17 19 11 59 | 709 13 6 15 17 19 10 50 | 700 13 6 15 17 19 10 50 | 9 | 43 | 41 1 8 | 2 | | 5 | 656 13 6 15 17 18 8 43 | 13500 15500 13000 15500 15500 16500 12000 9000 14000 | 5.555555555555555555555555555555555555 | 84 3 | 62 | 4.5 4.4 | 1 | 60 2 1 2 2 3 5 |
| 13 14 15 16 17 20 21 22 | 52 88 17 30 38 18 19 39 33 42 | 12 19 4 9 12 4 5 12 9 | 12 19 12 12 5 12 9 | 5 12 9 | | | | | | | 12 19 7 12 4 9 8 | 15500 15000 12500 14000 13500 14500 12500 | 5.5 5.7 5.7 5.8 5.9 5.9 | 1 2 2 2 | | | | 1 |

Table 2.—CHARACTERISTICS OF HOUSING UNITS, BY BLOCKS: 1960—Con.

| | 1 | | | All housin | g units | by condit | ion and p | lumbing | -resources | | | | Occi | ipied hou | sing units | | | |
|--|---|---|---|--|---|-------------|---|--|---------------------------------------|------------------|--|--|--|-----------------------------------|---|--|---|---|
| | | | | Sound | | | Deteri | orating | | | Ov | ner occupi | ed | Ren | ter occup | ied | | 1.01 |
| Blocks within census tracts | Total popu- lation | Total | Total | With all plumb- ing facil- ities | Lack- ing some or all facil- ities | Total | With all plumb- ing facil- ities | Lack some facil With flush toilet | or all | Dilap- idated | Total | Average value (dollars) | Average number of rooms | Total | Average con- tract rent (dollars) | Average number of rooms | Occu- pied by non- white | or more per- sons per room |
| 24 25 26 29 30 31 32 33 | 83 84 29 47 67 17 36 52 27 | 23 21 8 137 17 5 11 19 10 23 | 22 20 8 13 17 5 10 9 3 | 22 20 8 13 17 5 10 8 3 | 1 | 1 1 | 1 1 9 5 2 | | * * * * * * * * * * * * * * * * * * * | 1 2 | 21 20 8 12 16 4 9 5 6 | 13000 12000 12000 12000 13000 13000 | 6.0 6.0 5.4 5.4 5.2 6.1 5.7 6.0 | 2 1 1 2 12 3 5 | 58 | 4.2 4.2 | * * * * * * * * * * * * * * * * * * * | 2 |
| 35 36 37 38 40 41 42 | 66 11 7 9 39 124 11 *98 | 16 2 6 2 3 10 33 2 28 1 | 12 3 10 31 24 | 10 | 2 | 2 | 2 | 2 | ••• | 1 | 14 3 8 28 | 9000 12500 12500 11000 | 5 · 7 · · · · · · · · · · · · · · · · · | 2 5 6 | 62 | 4.4 | | 4 |
| 47 48 49 50 51 52 53 54 | 150 25 39 205 137 39 82 81 50 | 39 9 12 56 35 10 24 27 15 | 39 9 12 56 35 10 24 27 15 | 39 12 56 35 10 24 27 15 | | ••• | | ••• | ••• | | 36 5 10 54 34 10 23 27 | 15500 15000 15500 15000 15500 14000 11500 | 5.5 6.7 5.4 5.4 5.4 5.1 5.2 6.0 | 3 3 2 2 2 | | | 1 1 2 2 2 2 2 2 2 2 2 2 2 2 2 2 2 2 2 2 | 1 5 3 |
| 32-B 2 3 4 5 7 8 9 | *3352 17 56 102 37 74 16 149 38 | 957 4 16 32 17 21 5 46 11 26 | 17 21 5 46 | 909 15 30 17 21 5 46 11 26 | 16 | 32 | 30 | | 2 | | 797 16 24 6 19 5 43 8 22 | 12500 13000 11000 14500 12500 13000 15500 15000 | 5.6 5.7 6.0 5.8 5.6 5.6 5.6 5.9 | 143 8 8 2 2 3 3 | | ************************************** | | 1 |
| 11 12 13 14 15 16 17 18 | 56 61 56 29 45 51 47 15 28 | 7 13 13 12 5 7 | 15 16 7 13 13 12 5 | 16 7 13 13 12 5 | | | | ••• | | | 12 13 14 7 11 13 11 4 7 | 14500 14500 13000 14000 13500 13500 15500 20000 | | 2 2 2 1 1 1 | | | | 2 3 |
| 21 22 23 25 26 27 28 29 | 3 4 27 6 38 46 43 47 | 2 8 3 12 10 12 | 8 12 10 12 | 12 10 12 | *** | | | | | | 77 122 100 111 | | 5.8 5.8 6.2 | 1 | 1 ::: | | | 1 |
| 32 33 34 35 36 37 38 40 | | 6 10 10 10 10 10 10 10 10 10 10 10 10 10 | 10 10 3 42 35 35 28 7 7 | 40 8 40 35 23 7 7 | 2 2 5 | 1 | 1 1 | | | | 16 5 6 31 33 19 4 | 12500 13000 13500 | 5.6 5.8 6.0 6.1 5.4 | 13 10 3 9 7 3 | 75 68 71 | 4.1 3.6 3.6 | | 1 |
| 42 43 44 45 46 47 48 49 50 | 89 *293 134 66 23 26 6 | 2 2 3 8 3 3 5 1 5 3 5 1 2 0 1 1 1 1 1 1 1 1 1 1 1 1 1 1 1 1 1 | 2 76 2 76 3 33 4 19 6 19 | 25 78 3 3 19 5 5 6 6 17 | 2 | 1 1 1 | 4 3 1 1 | 4 4 4 | | | 25 22 60 33 19 5 1 17 10 20 | 11000 12000 14000 12500 8500 10500 | 4.0 5.1 5.1 5.5 5.4 5.4 5.1 | 9 2 19 3 5 3 | 107 | 4.2 4.9 5.6 | | 2 2 2 1 |
| 52 53 54 55 56 57 | 71 12: 8: 2: | 2 2 2 3 2 3 1 5 1 5 1 5 1 5 1 5 1 5 1 5 1 5 1 5 1 | 2 2 2 2 3 3 4 4 4 4 4 4 4 4 4 4 4 4 4 4 | 21 22 25 15 | 2 | 3 | 3 3 3 | | • • • | | 24 21 26 11 7 | 11000 11500 10500 8000 | 5.6 5.3 5.5 5.0 | 2 7 1 | *** | 5.0 | | 4 |

Pittsburgh, Pa.

Table 2.—CHARACTERISTICS OF HOUSING UNITS, BY BLOCKS: 1960—Con.

["Total population" contains no persons in group quarters unless preceded by asterisk: one asterisk (*) denotes less than 10 percent; two asterisks (**). 10 percent or more]

| | | | | All housin | g units l | oy condit | on and p | lumbing | The Action | | | | Occu | ipied hou | sing units | | | |
|---|---|--|---|---|--------------------------------|-------------|------------------------------|-------------------------|---|------------------|--|--|---|--|--------------------------|-----------------------------|-----------------------------|---|
| | | | | Sound | | | Deterio | orating | | | Ov | ner occupi | ed | Ren | ter occupi | ed | | 1.01 |
| Blocks within census tracts | Total popu- lation | Total | Total | With all plumb- | Lack- ing some or all | Total | With all plumb- ing | Lack some (acili | or all ties | Dilap- idated | Total | Average value | Aver- age num- bei | Total | Average con- tract | Aver- age num- ber | Occu- pied by non- | or more per- sons |
| | | | | ing facil- ities | facil- ities | | facil- ities | With flush toilet | No flush toilet | | | (dollars) | ol rooms | | rent (dollars) | of rooms | white | per room |
| 32-C 2 3 4 5 6 7 | 3634 5 39 38 17 26 3 22 34 6 | 1079 2 16 9 4 8 1 4 9 3 | 1025 | 1000 | 25 | 53 | 52 | | 1 | 1 | 903 15 7 6 | 14500 11000 10000 | 5.6 3.5 5.1 5.2 | 151 | 74 | 4.4 | 16 | 56 |
| 10 11 12 13 14 15 16 17 | 25 86 22 35 24 10 10 2 6 | 8 23 8 7 9 3 4 1 1 5 | 8 22 5 5 7 | 8 22 5 7 | | 1 3 2 2 | 2 | | 1 | | 8 18 5 6 2 | 11500 14000 16500 12500 | 5.3 5.6 6.0 5.8 | 4 2 1 7 | 79 | 4.0 | 1 5 4 | 1 |
| 20 · · · 22 · · · 23 · · · 24 · · · 25 · · · 26 · · · 27 · · · 28 · · · 29 · · · 30 · · · | 3 10 74 103 493 177 126 24 69 | 1 6 26 28 136 49 58 9 18 | 3 26 26 136 49 58 9 17 | 25 25 25 135 47 50 7 | 1 1 1 2 8 2 | 2 | 2 | | | | 19 24 114 45 48 5 12 | 7500 | 55555555555555555555555555555555555555 | 2 5 3 19 2 10 3 5 | 43 102 36 | 5.4 | 1 1 | 2 8 4 2 |
| 31 32 33 34 35 36 37 38 | 140 22 170 170 48 154 23 13 | 42 7 46 46 13 44 6 63 | 7 44 43 13 43 6 | 43 6 ••• 57 | 2 | 2 3 3 | | | 4 | • • • | 40 40 42 13 44 6 | 15000 14500 14000 24000 19500 15000 | 5.7 5.3 6.1 5.9 5.6 5.8 6.2 | 100 | 82 | 5.8 3.7 5.6 | | 3 |
| 41 42 43 44 45 48 49 512 | 101 173 66 27 9 | 29 54 20 12 2 | 29 54 20 10 | 29 54 20 6 | ••• | 2 | 2 | | | | 52 | 18000 18000 15000 | 5.8 5.9 6.0 6.1 | 1 2 1 5 | 75 | 4-1 | | 1 |
| 54 55 56 57 58 | 16 149 77 | 46 | 34 | 5 34 19 | | 1 | . 1 | | • • • | | 32 | 10000 | 5.5 5.9 | 14 | • • • | 4.6 | | |
| 32-Z 3 4 5 6 7 8 9 | 19 129 14 14 14 | 5 16 1 17 1 17 1 17 1 17 | 3 1 1 1 1 1 1 1 1 1 1 1 1 1 1 1 1 1 1 1 | 7 7 7 1 1 1 1 1 1 1 1 1 1 1 1 1 1 1 1 1 | | | 3 | | | | 1. | 14500 11000 11000 10500 | 5.6 | | 1 | ••• | | 2 1 |
| 11 12 13 14 | 3 | 7 1 | 3 1. | 3 1: | 3 | : :: | : :: | : :: | : :: | : :: | 1 | 1 | 5.4 | | 1 | | | |

☆ U.S. GOVERNMENT PRINTING OFFICE: 1961—612766/39

U.S. CENSUS OF HOUSING: 1960

Series HC(3)-346

CITY BLOCKS

Pottstown, Pa.


Prepared under the supervision of WAYNE F. DAUGHERTY, Chief Housing Division



U.S. DEPARTMENT OF COMMERCE Luther H. Hodges, Secretary

BUREAU OF THE CENSUS

Richard M. Scammon, Director (From May 1, 1961) Robert W. Burgess, Director (To March 3, 1961)





BUREAU OF THE CENSUS

RICHARD M. SCAMMON, Director (From May 1, 1961)
ROBERT W. BURGESS, Director (To March 3, 1961)

A. Ross Eckler, Deputy Director
Howard C. Grieves, Assistant Director
Conrad Taeuber, Assistant Director
Morris H. Hansen, Assistant Director for Statistical Standards
Charles B. Lawrence, Jr., Assistant Director for Operations
Walter L. Kehres, Assistant Director for Administration
Calvert L. Dedrick, Chief, International Statistical Programs Office
A. W. von Struve, Acting Public Information Officer

Housing Division-

WAYNE F. DAUGHERTY, Chief
DANIEL B. RATHBUN, Assistant Chief
BEULAH WASHABAUGH, Special Assistant
MILTON D. LIEBERMAN, Chief, Coordination and Research

Decennial Operations Division—GLEN S. TAYLOR, Chief Electronic Systems Division—Robert F. Drury, Chief Field Division—Jefferson D. McPike, Chief Geography Division—William T. Fay, Chief Population Division—Howard G. Brunsman, Chief Statistical Methods Division—Joseph Steinberg, Chief

Library of Congress Card Number: A61-9347

SUGGESTED CITATION

U.S. Bureau of the Census. U.S. Census of Housing: 1960. Vol. III, City Blocks.
 Series HC(3), No. 346.
 U.S. Government Printing Office, Washington, D.C., 1961.

For sale by the Superintendent of Documents, U.S. Government Printing Office, Washington 25, D.C. or any of the Field Offices of the Department of Commerce - Price 20 cents.

Table 1.—CHARACTERISTICS OF HOUSING UNITS, FOR THE AREA: 1960

| Subject | Number | Percent | Subject | Number | Percent |
|--|--------------------------------|---|--|------------------------------|----------------------------|
| All housing units | 8,729 | 100,0 | Occupied housing units—Con. | | |
| CONDITION AND PLUMBING | · | | COLOR | | |
| Sound With all plumbing facilities Lacking some or all facilities Deteriorating With all plumbing facilities Lacking some or all facilities With flush toilet No flush toilet Diapidated | 642 477 165 131 34 | 90.6 85.8 4.8 7.4 5.5 1.9 1.5 0.4 2.1 | White | 7,932 397 7,896 433 | 95.2 4.8 94.8 5.2 |
| Occupied housing units | 8,329 | 100,0 | Owner occupied | 6.2 4.2 | ••• |
| Owner occupied | | 63.4 36.6 | Average value dollars dollars dollars. | 11,400 56 | *** |

NCTE .-- On the map for Pottstown approximately 400 blocks are identified.

Table 2.—CHARACTERISTICS OF HOUSING UNITS, BY BLOCKS: 1960

| | | | na v= | All housir | o unite | hy condi- | ion and s | lumbing | Three was the | | | na i Bironda na 1780) | Occu | nied hou | sing units | | | |
|--|--|---|---|---|---|----------------------------|------------------------------|--|---|---------------------------|---|--|--|---|---|--|--------------------------------------|---|
| | } | | | Sound | ·B GILIER | of condit | | orating | | | 0 | ner occupi | | <u> </u> | ter occup | | | |
| Blocks within census tracts | Total popu- lation | Total | Total | With all plumbing facilities | Lack- ing some or all facil- ities | Total | With all plumbing facilities | Lack some facil With flush toilet | or all | Dilap- idated | Total | Average value (dollars) | Aver- age num- ber of rooms | Total | Average con- tract rent (dollars) | Aver- age num- ber of rooms | Occu- pied by non- white | 1.01 or more per- sons per room |
| M-88-A 1 2 3 4 5 7 8 9 | *1708 69 64 49 **32 11 23 54 | 628 37 35 27 6 3 16 51 23 | 501 9 32 19 5 14 50 | 439 24 12 14 31 | 62 8 7 1 | 79 4 3 8 1 | 69 3 3 8 1 | 10 | 0 0 0 0 0 0 0 0 0 0 0 0 0 0 0 0 0 0 0 | 48 24 | 268 3 5 3 1 | 7000 | 6+7 7+0 | 282 24 26 23 6 14 29 | 45 50 43 51 54 62 | 4.0 3.5 2.7 3.0 4.3 3.60 4.2 | 2 | 38 1 1 1 |
| 12 13 14 15 17 18 19 20 | 48 128 67 53 64 **67 55 36 **25 | 15 41 30 19 23 20 24 10 9 | 8 35 27 19 18 11 12 8 9 | 8 34 20 19 18 11 12 8 8 | 1 7 | 7 6 3 4 9 8 | 7 4 2 4 9 8 | 2 1 | 0 | 1 4 2 | 8 16 14 10 16 15 14 6 2 | 6500 6000 7500 8500 6000 7000 6500 8000 | 5.5 6.3 6.3 8.8 6.4 6.2 7.2 | 7 21 15 8 6 3 1 4 7 6 | 50 40 46 39 56 | 4.1 4.1 2.9 4.4 6.0 | 1 | 1 |
| 22 23 24 25 27 28 29 | 78 87 1 51 156 186 19 83 | 27 33 1 11 38 49 6 31 25 | 26 22 11 38 41 5 24 15 | 22 21 31 31 41 5 24 | 7 | 6 | 6 | 5 | | 3 2 1 5 6 | 16 10 10 18 37 5 18 | 6500 5000 7500 7500 6000 7500 7500 4000 | 6.4 6.0 7.3 7.2 6.9 8.2 7.9 5.8 | 10 19 10 10 14 10 | 39 48 24 44 | 4.7 4.6 7.3 5.7 | | 2 3 1 4 3 |
| M-88-B 2 3 4 5 6 9 | *3655 11 36 90 51 91 139 173 115 | 1195 5 10 27 23 35 52 76 39 50 | 1109 5 10 26 21 32 46 76 39 50 | 1055 5 10 26 19 32 43 60 39 | 54 2 3 | 81 | 65 1 2 3 4 | 15 | | | 815 1 10 21 15 22 38 32 18 | 10000 15000 13000 11000 12000 10500 9500 8000 | 6.3 5.2 6.5 6.2 7.0 6.5 7.2 6.8 | 339 4 ••• 5 6 13 11 34 21 | 72 73 62 49 53 | 4.0 3.5 3.9 | *** | 43 1 1 1 2 |
| 11 12 14 15 16 17 18 20 21 | 38 26 152 101 75 98 192 145 164 140 60 | 13 9 54 29 22 44 63 44 50 41 | 29 22 44 53 41 48 41 | 13 9 41 29 21 43 53 53 48 41 | 13 | 9 3 2 | 7 3 2 | 2 | ••• | 1 | 7 22 22 22 19 27 44 35 47 38 | 7000 8000 8500 9000 8000 10500 12500 | 7.1 6.5 6.4 6.3 6.4 6.1 6.1 | 3 | 48 51 64 42 44 66 | 3-1 5-4 4-6 4-7 4-8 | 7 | 2 5 2 3 4 |

Table 2.—CHARACTERISTICS OF HOUSING UNITS, BY BLOCKS: 1960—Con.

| | | | | All housir | ng units | by condit | ion and pl | umbing | -2 | | · · · · · · · · · · · · · · · · · · · | | Uccı | ipied hou | sing units | | | |
|--|---|--|--|--|---|--------------------------------|---|---|---|------------------|--|---|---|--|---|---|--------------------------------------|---|
| D. 1 | | | | Sound | | | Deterio | orating | | | Ov | ner occupi | ed | Ren | ter occup | ied | | 1.01 |
| Blocks within census tracts | Total popu- lation | Total | Total | With all plumbing facilities | Lack- ing some or all facil- ities | Total | With all plumb- ing facil- ities | Some facili With flush toilet | or all | Dilap- idated | Total | Average value (dollars) | Average number of rooms | Total | Average con- tract rent (dollars) | Average number of rooms | Occu- pied by non- white | or more per- sons per room |
| 23 24 25 27 28 29 30 | 52 10 90 115 91 14 28 94 94 94 | 16 34 36 27 4 7 16 27 | 16 24 35 27 6 16 27 | 16 24 35 27 6 16 27 | | 1 | 1 | | 4 0 0 0 0 0 0 0 0 0 0 0 0 0 0 0 0 0 0 | ••• | 16 7 16 26 | 13000 14000 12500 14000 9500 | 5.3 5.7 5.8 6.2 6.1 | 24 35 27 | 74 75 63 | 5.0 | | 1 |
| 33 34 35 36 37 38 40 41 | 166 *56 *21 *106 169 44 22 40 21 | 50 15 10 33 49 3 14 6 12 6 | 48 15 9 29 48 14 6 12 6 | 48 147 29 46 146 126 2 | 2 | 1 4 1 | 2 | 1 | | ••• | 48 15 6 28 40 12 6 12 6 | 9000 8000 9500 6500 6500 9500 6500 11500 | 6.7 5.8 6.6 5.8 5.8 5.8 5.9 | 2 3 5 8 2 | 43 | 5.8 | | 1 1 2 3 |
| 44 45 46 47 | 19 21 3 141 | 5 1 37 | 1 21 | 1 | 9 | 12 | 3 | 8 | 1 | 4 | 5 | 10000 | 6.0 | **** | 31 | 4.9 | 23 | *** |
| M-89-A 2 3 4 5 6 7 | *3302 92 67 100 10 65 77 153 69 74 | 1032 25 19 24 2 18 32 36 20 | 933 21 8 17 17 32 36 20 21 | 913 21 7 13 14 32 36 20 21 | 20 | 72 4 9 3 | 58 3 1 1 1 | 2 | 12 1 8 2 | 27 | 749 15 7 22 16 26 36 20 | 10000 10000 11000 7500 16000 12500 10000 11500 | 6.4 4.4 6.3 5.8 5.8 5.6 6.6 | 249 10 12 2 | 51 48 35 | 4.5 | | 45 2 3 3 *** 1 |
| 10 11 13 14 16 17 18 20 | 182 95 65 48 65 64 54 54 | 1 16 24 19 18 23 18 9 | 14 24 19 18 23 16 9 | 14 24 19 18 23 16 9 | | 1 | 1 | 0 | | 1 | 15 23 18 10 16 17 7 17 | 8000 14000 15000 8000 11000 13000 12000 11500 | 6.6 5.3 5.4 6.5 5.6 5.6 5.4 5.4 | 8 6 1 2 | 59 57 | 4.6 | | 3 1 1 3 2 1 |
| 22 23 24 25 26 27 28 30 | 67 64 79 137 66 90 58 218 155 | 21 24 31 40 20 30 19 68 45 23 | 20 27 19 51 43 | 21 24 31 34 20 27 19 51 43 | | 3 9 2 | | | 1 | 8 | 21 18 26 32 19 21 13 48 23 | 12000 10500 10500 9000 11000 8500 9000 7500 10000 | 5.7 6.3 6.1 6.4 5.4 5.7 6.4 6.3 6.6 | 6 2 8 1 6 6 19 21 | 52 45 57 | 4.7 5.3 4.5 5.5 4.0 6.3 | | 1 1 1 2 |
| 32 33 34 35 37 38 39 40 | 49 132 216 4 *207 41 113 183 43 57 | 13 43 63 16 | 36 65 62 12 40 47 | 36 65 57 12 38 42 | 5 25 | 5 4 1 2 16 | 5 3 1 2 15 | 1 | | 2 1 1 | 12 21 44 *** 38 10 34 37 7 | 9500 8500 7000 8500 7500 7500 8000 | 6.0 6.6 6.0 6.5 6.6 | 3 23 24 24 22 8 22 8 7 | 52 55 51 56 50 57 | 4.3 4.5 3.9 4.3 3.5 4.5 4.7 | ••• | 1 3 2 1 2 |
| M-89-B | 34 | 19 18 16 13 15 12 | 24 19 18 16 13 15 | 24 19 18 16 13 15 12 | • • • | 71 | | 5 | 1 | 30 | 1756 24 19 18 14 11 14 11 12 | | 5.3 4.5 5.3 5.4 6.0 5.7 6.0 | 632 | | 4.6 | 47 | 89 |
| 10 11 12 13 14 15 16 17 | 22 39 3 19 30 29 30 | 7 12 2 6 8 9 | 12 | 7 9 6 8 9 10 | 3 | | | ••• | | | | 30000 31000 34000 24000 26000 | 5.1 5.0 7.2 7.0 6.7 5.9 | 3 | | | | i |

Pottstown, Pa.

Table 2.—CHARACTERISTICS OF HOUSING UNITS, BY BLOCKS: 1960—Con.

| T | | | -1 | All housin | g units b | y condit | ion and pl | umbing | | | 10 <u>12</u> | 7 x - x - x - x - x - x - x - x - x - | Occi | upied hou | sing units | | | |
|---|---|--|--|--|--------------------------------|---------------------------------------|------------------------------|--|--|------------------|--|---|---|---|----------------------------------|------------------------------|--------------------------------------|-----------------------------------|
| | | | | Sound | | | Deterio | | | | Ov | vner occupi | ed | Rer | ter occup | ied | | 1.01 |
| Blocks within census tracts | Total popu- lation | Total | Total | With all plumb- ing | Lack- ing some or all | Total | With all plumb- ing | Lack some facili | or all | Dilap- idated | Total | Average value (dollars) | Aver- age num- ber | Total | Average con- tract rent | Aver- age num- ber | Occu- pied by non- white | or more per- sons per |
| | | | | ing facil- ities | facil- ities | | facil- ities | flush toilet | flush toilet | | | (donard) | of rooms | | (dollars) | rooms | | room |
| 20*** 21*** 22*** 23*** 24*** 25*** 26*** | 21 44 41 37 66 47 122 | 7 11 8 10 15 12 32 24 | 7 11 8 10 15 12 32 24 | 7 11 8 10 15 12 32 24 | ••• | • • • • • • • • • • • • • • • • • • • | | | 0 0 0 0 0 0 0 0 0 0 0 0 0 0 0 0 0 0 | *** | 7 10 8 9 15 11 32 23 | 26000 18000 14500 14500 14500 12500 13500 | 5.7 5.6 5.0 5.2 5.5 5.5 5.8 | 1 | ••• | *** | | 2 2 |
| 28 | 98 55 86 | 15 32 | 15 32 | 15 32 | | | ::: | | ••• | ::: | 10 | 12500 15000 | 4.9 5.9 | 7 21 | 71 77 | 5.9 3.8 | ::: | ••• |
| 30 32 33 34 36 37 38 40 | 118 40 11 11 11 49 52 147 109 | 44 12 5 1 8 14 17 56 39 | 44 12 5 8 14 17 56 39 | 44 12 5 8 14 17 56 38 7 | | ••• | | 0 | | | 8 12 4 ••• 2 14 17 ••• 5 | 15500 18000 27000 27000 19000 | 5.9 5.8 7.1 7.0 5.8 5.2 | 36 4 56 34 | 75 ••• ••• 95 87 | 3.5 5.1 4.3 | | 1 |
| 41 42 43 45 47 48 49 50 | 124 63 19 13 23 42 42 104 93 | 35 21 6 4 7 11 12 39 32 | 35 21 6 7 11 12 39 32 33 | 39 32 | | ••• | | 0 | ••• | | 28 15 6 9 12 12 12 | 29000 18500 15500 14500 16000 | 6.6 6.0 7.3 6.3 5.5 5.5 | 6 6 1 2 26 20 | 71 71 75 76 | 6.0 6.0 3.5 3.5 | | 2 |
| 51 52 53 54 56 57 58 59 | 67 43 10 123 35 78 46 155 | 34 12 24 12 6 33 | 5 34 12 24 12 6 | 12 5 34 12 24 12 6 33 | | *** | • • • | ••• | | | 23 | 11000 11500 12000 19000 15000 18500 16500 | 5.1 4.7 4.8 5.3 7.4 6.4 6.4 5.6 6.9 | 1 2 1 2 1 10 2 | 72 | 6.0 | | 2 |
| 61 62 63 64 65 67 68 69 | 41 13 8 27 16 179 90 44 60 | 50 50 29 16 | 50 25 16 | 6 7 50 29 16 | ••• | | | | | | 26 | 15000 16500 13500 12000 13000 | 6.5 | 24 13 1 | 67 | 6.0 | | 1 |
| 71 72 73 74 76 77 78 | 61 31 32 38 | 42 3 13 4 20 1 19 7 13 10 3 10 | 31 31 32 32 33 34 35 36 37 37 37 37 37 37 37 37 37 37 37 37 37 | 33 33 33 34 35 35 36 36 37 37 37 37 37 37 37 37 37 37 37 37 37 | 1 | | 7 | • • • | | | 11 11 11 11 11 11 11 11 11 11 11 11 11 | 8500 15000 8 15000 2 10000 15000 9 12000 | 5.7 5.7 6.6 6.6 7.3 4.7 4.7 | 12 2 2 2 2 2 2 2 2 2 2 2 2 2 2 2 2 2 2 | 57 | 4.6 | ••• | 1 2 |
| 81 83 84 85 86 87 88 90 | 3; 2; 3; 3; 4; **6 | 7 1 1 1 1 1 1 1 1 1 1 1 1 1 1 1 1 1 1 1 | 7 1 1 1 1 1 1 1 1 1 1 1 1 1 1 1 1 1 1 1 | 7 17 | 3 | | | | | | 2 | 8 10500 | 5.0 | 5 | 2 | 4.3 | 100 | 1 |
| 92 93 94 95 97 98 100 | 4 5 2 5 13 13 | 9 1 1 1 1 1 1 3 5 2 | 8 1 9 1 9 2 9 3 7 3 8 2 | 9 1 5 2 9 3 7 3 8 2 | 9 | | 5 | | | | 1 1 1 5 2 2 2 2 2 2 2 2 2 2 2 2 2 2 2 2 | 8 1000 6 1250 2 1100 8 1050 5 900 6 800 900 11 1100 7 800 | 6 · 6 · 6 · 6 · 6 · 6 · 6 · 7 · 7 · 7 · | 1 2 4 1 1 1 1 1 1 1 1 1 1 1 1 1 1 1 1 1 | 1 | 5.4 5.4 9 4.7 8 5.2 | 7 | 3 3 |
| 103 104 105 106 107 108 | 10 10 7 | 8 6 3 3 3 2 | 5 4 3 3 3 27 | 3 34 33 37 27 | | | | 1 | | | 1 | 8 800 2 22 750 25 900 20 1100 750 | 0 6. 0 6. 0 6. | 3 1 | 0 6 8 5 7 6 | 6 5. | 2 | 1 |

Table 2.—CHARACTERISTICS OF HOUSING UNITS, BY BLOCKS: 1960—Con.

| | | | | All housir | ng units | by condit | ion and pl | umbing | | | | | Occu | pied hou | sing units | | | بيينان |
|---|---|--|--|--|---|-----------------|---|--|---|------------------|---|---|--|--|---|--|--------------------------------------|---|
| Blocks | | | | Sound | | | Deterio | orating | | | Ov | ner occupi | ed | Ren | ter occup | ied | | 1.01 |
| within census tracts | Total popu- lation | Total | Total | With all plumb- ing facil- ities | Lack- ing some or all facil- ities | Total | With all plumb- ing facil- ities | Lack some facil With flush toilet | or all | Dilap- idated | Total | Average value (dollars) | Average number of rooms | Total | Average con- tract rent (dollars) | Average number of rooms | Occu- pied by non- white | or more per- sons per room |
| 110 111 112 113 114 115 116 116 | **49 58 154 176 134 179 55 143 | 160 524 556 45 51 840 | 15 18 44 61 38 49 16 8 16 | 15 18 44 61 38 48 16 8 | 1 | 12 83 5 1 15 | 8 5 5 | 1 | | 5 | 13 20 48 44 30 39 14 6 24 | 8500 9000 8000 9500 8000 7500 7000 5500 7000 | 6.4 5.1 7.1 6.2 7.2 6.1 6.8 6.1 | 17 12 14 2 2 9 | 45 47 60 | 4.1 4.4 5.6 | 1 | 33 11 |
| 120 121 122 123 124 125 126 127 128 | 49 175 70 123 138 121 80 28 134 55 | 12 53 26 40 41 46 29 13 46 29 | 12 53 18 38 39 41 24 13 40 20 | 11 48 18 36 36 41 24 12 40 20 | 2 3 | 5 5 | 4 5 | 1 | ••• | 8 2 2 | 9 34 13 24 31 20 18 8 21 | 7000 6500 6500 7500 7500 7500 8000 11000 7500 6000 | 6.1 6.2 6.3 6.5 6.4 5.9 6.2 5.5 | 3 16 12 14 8 25 10 4 24 7 | 41 48 42 59 53 | 5.0 5.8 4.4 5.1 3.7 3.5 4.4 5.6 | 1 5 6 4 2 | 1 3 2 3 2 2 |
| M-89-C 2 3 4 5 6 7 8 | *3900 44 11 18 3 14 24 34 49 | 1259 15 3 6 1 5 7 9 | 1096 15 5 7 9 | 1037 15 6 6 7 9 13 | 59 | 128 | 75 | 34 | 19 | 35 | 817 12 6 4 6 8 12 | 12000 | 6.5 8.8 8.8 8.8 5.9 | 384 | | 4.5 | 195 | 69 |
| 10 12 13 14 16 17 18 | 26 58 127 46 37 32 7 25 23 | 9 13 2 6 8 | 6 | 6 | | 14. | | | | ••• | 6 8 | 11000 13500 13000 14500 15500 35000 35000 | 5.5 5.4 5.0 6.2 8.0 7.4 7.6 | 1 | | 000 | ::: | |
| 21 22 24 25 26 27 28 | 24 19 13 12 28 19 48 35 17 | 11 4 4 11 6 18 9 | 1 i | 11 | | | | 0 | 0 | | 111 | 32000 20000 32000 27000 | 7.8 6.6 7.7 8.0 | 2 | 2 | ••• | | |
| 31 32 33 34 35 36 37 38 40 | 15 16 36 15 11 108 45 | | 12 12 12 12 12 12 12 12 12 12 12 12 12 1 | | 7 | 1 | 5 | | 1 | | 1 20 | 14000 12500 9000 | 6.0 6.2 7.2 | | | 1 6. | | 2 |
| 41 444 45 46 48 501 | **9! 9 4: | 7 5 5 5 5 5 5 5 5 5 5 5 5 5 5 5 5 5 5 5 | 5 1 1 5 4 5 4 | 1 5 1 5 9 | 3 0 5 | 2 | 3 1 0 7 7 | 3 | 2 | 1 | 1 6 5 1 2 3 | 5000 9 6000 9 5500 1 5000 | 7 · 2 · · · · · · · · · · · · · · · · · | 1 | 1 0 5 4 5 4 | 9 4.: | 3 1 2 2 8 1 | 3 6 3 0 7 |
| 53 54 55 56 57 61 62 63 | 2 4 1 5 1 1 7 4 | 3 1 3 2 2 8 1 2 1 | 7 2 3 0 6 5 8 2 | 7 8 0 6 5 7 2 | 7 · · · · · · · · · · · · · · · · · · · | | 2 | 2 | | • | 2 1 | 7 1100 0 1450 7 2100 4 1 1700 3 1650 | 7 .3 0 5 .3 0 6 .5 | 3 · · · · · · · · · · · · · · · · · · · | 2 | 8 4. | 4 | |
| 64 65 67 68 69 70 | **28 *18 | 17 8 16 4 19 1 | 9 8 | 0 1 7 8 6 3 | 4 | 1 1 | 2 :: | 1 1 | 2 | | 1 2 | 6 1450 6 700 2 1250 9 600 0 700 1 500 | 0 6.0 0 7.0 0 6. | 7 | 2 | 3 5, 4 5, | 3 3 | |

Table 2.—CHARACTERISTICS OF HOUSING UNITS, BY BLOCKS: 1960—Con.

| | | 350.0 | | All housin | ng units | by condit | ion and p | lumbing | 72 | | | | Occ | upied hou | sing unit | I | | |
|--|---|--|--|--|--|------------------------------|----------------------------------|-------------------------|---------------------------------------|------------------|--|--|--|---|---|--|---------------------------------|--------------------------------|
| D) , | | | | Sound | | | Deteri | orating | | | O۱ | vner occupi | ed | Rei | iter occup | ied | | 1.01 |
| Blocks within census tracts | Total popu- lation | Total | Total | With all plumb- | Lack- ing some or all | Total | With all plumb- | Lac some facil | or all | Dilap- idated | Total | Average value | Aver- age num- | Total | Average con- tract | Aver- age num- | Occu- pied by non- | or more per- |
| | | | | ing facil- ities | facil- ities | | ing facil- ities | With flush toilet | No flush toilet | | | (dollars) | ber of rooms | | rent (dollars) | ber of rooms | white | per room |
| 71 72 73 74 75 76 78 80 | 112 288 93 95 **43 21 57 62 7 | 31 89 31 38 10 9 21 23 5 | 30 76 19 38 10 9 21 23 5 | 29 61 18 33 10 9 21 21 5 | 1 15 1 5 | 13 12 | 1116 | 24 | 2 | | 21 50 19 20 7 8 20 14 3 | 7000 5500 5500 7500 6000 8500 8500 | 6.2 6.2 6.9 5.4 6.8 7.4 | 10 36 11 12 3 1 | 6446 446 5 5 6 | 4.9 5.1 3.7 3.3 | 29 9 | 2 |
| 81 82 83 | 111 207 *175 | 36 89 75 | 31 88 59 | 31 70 55 | 18 4 | 5 1 16 | 5 1 8 | *** *** 7 | | ::: | 26 28 22 | 8000 9000 10500 | 6•8 6•5 6•5 | 9 56 51 | 50 54 48 | 4.4 2.7 3.7 | | 3 2 2 |
| M-89-D 2 3 4 5 6 7 9 | *3565 *161 190 126 89 **38 *122 206 *217 187 | 1553 55 60 48 28 15 36 68 69 66 | 1334 52 33 29 18 15 35 67 69 | 1144 51 32 28 18 15 35 64 69 | 190 | 206 3 27 19 10 | 142 3 23 18 10 | 64 | * * * * * * * * * * * * * * * * * * * | 13 | 528 40 36 25 18 5 23 41 35 | 9000 7000 6000 8500 10000 10500 8500 9000 8500 | 6.9 6.8 6.6 6.1 6.7 9.0 7.3 7.0 7.1 6.8 | 895 14 21 21 8 9 12 23 32 30 | 56 48 76 50 73 59 81 55 61 | 3.69.69 4.69.4 5.42 5.41 4.9 | 5 | 48 1 5 3 2 |
| 11 12 13 14 15 16 17 18 19 | 2 115 *177 109 175 118 121 143 42 | 1 59 66 47 60 51 66 74 25 | 45 42 35 44 65 70 25 15 | 38 42 33 46 44 49 55 25 | 7 5 5 16 15 | 14 24 9 7 1 4 | 8 15 9 7 3 1 4 | 6 9 | | | 15 26 24 36 18 14 7 9 | 12500 8500 9000 8000 9500 10000 | 6.8 6.9 7.1 7.1 7.4 7.6 5.9 | 42 35 22 21 30 47 59 | 57 70 59 50 51 55 52 63 | 3.0548 4.899 2.99 4.99 4.99 | 2 | 2 1 2 1 3 4 |
| 21 22 24 25 26 27 28 29 | *196 *201 116 182 72 70 103 61 *195 | 86 69 52 101 36 40 97 42 121 | 857 471 835 189 44 84 | 69 64 46 75 33 13 21 41 57 | 16 3 1 6 2 5 74 1 27 | 1 2 5 11 1 22 | 10 13 | 1 1 9 | | 9 | 23 39 20 4 3 4 5 18 | 8500 8000 9000 | 6.4 6.9 7.1 6.8 | 54 27 32 95 28 27 67 40 77 | 48 57 118 51 56 50 46 63 44 | 3.6 4.4 4.2 3.5 4.2 3.3 1.9 2.8 | 2 | 1 2 4 2 2 1 |
| M-90 2 3 44 6 7 9 | 2231 11 31 382 21 40 42 139 177 | 622 7 11 96 6 10 9 37 43 | 594 7 11 96 4 10 9 37 43 | 589 7 11 94 4 10 9 37 43 | 5 | 2 | 1 | 1 | 1 | 23 | 350 6 91 1 9 6 35 41 | 10500 10500 10500 10500 10500 | 5.5.0.72868 5.0.4.5.8 | 265 ••• 11 5 1 3 1 2 | 50 105 25 | 4.1 5.1 4.6 4.6 | 115 | 101 14 3 3 2 10 |
| 11 12 13 14 15 16 17 18 19 | 21 13 7 12 385 180 64 36 80 | 5 2 4 104 50 20 10 24 42 | 89 52 20 24 42 | 88 52 18 24 | 1 | 3 | 2 | 1 | | 12 | 3 29 5 20 7 | 8000 11500 8500 3500 | 5.4 6.6 6.3 4.1 | 2 72 47 3 24 39 | 59 44 39 42 | 4.2 3.9 3.8 4.2 | 36 13 2 10 14 27 | 22 12 12 8 |
| 21 22 23 25 27 29 30 | 47 58 173 33 23 2 5 11 19 26 | 20 17 43 10 8 1 24 8 8 | 20 17 43 10 8 | 20 17 43 10 8 | | | | | | ••• | 42 9 8 | 12000 13500 12000 | 5.0 5.4 5.0 | 20 16 1 | 37 35 | 3.6 | 12 | 1 3 11 |
| 33 | 14 | 6 4 | ••• | | | • • • | ••• | ••• | ••• | ::: | 5 | 8000 | 5•2 | | • • • | ::: | *** | *** |

U.S. CENSUS OF HOUSING: 1960

Series HC(3)-347

CITY BLOCKS

Reading, Pa.


Prepared under the supervision of WAYNE F. DAUGHERTY, Chief Housing Division



U.S. DEPARTMENT OF COMMERCE Luther H. Hodges, Secretary

BUREAU OF THE CENSUS

Richard M. Scammon, Director (From May 1, 1961) Robert W. Burgess, Director (To March 3, 1961)





BUREAU OF THE CENSUS

RICHARD M. SCAMMON, Director (From May 1, 1961) ROBERT W. BURGESS, Director (To March 3, 1961)

A. Ross Eckler, Deputy Director
HOWARD C. Grieves, Assistant Director
Conrad Taeuber, Assistant Director
Morris H. Hansen, Assistant Director for Statistical Standards
Charles B. Lawrence, Jr., Assistant Director for Operations
Walter L. Kehres, Assistant Director for Administration
Calvert L. Dedrick, Chief, International Statistical Programs Office
A. W. von Struve, Acting Public Information Officer

Housing Division-

WAYNE F. DAUGHERTY, Chief
DANIEL B. RATHBUN, Assistant Chief
BEULAH WASHABAUGH, Special Assistant
MILTON D. LIEBERMAN, Chief, Coordination and Research

Decennial Operations Division—Glen S. Taylor, Chief Electronic Systems Division—Robert F. Drury, Chief Field Division—Jefferson D. McPike, Chief Geography Division—William T. Fay, Chief Population Division—Howard G. Brunsman, Chief Statistical Methods Division—Joseph Steinberg, Chief

Library of Congress Card Number: A61-9347

SUGGESTED CITATION

U.S. Bureau of the Census. U.S. Census of Housing: 1960. Vol. III, City Blocks.
Series HC(3), No. 347.
U.S. Government Printing Office, Washington, D.C., 1961.

For sale by the Superintendent of Documents, U.S. Government Printing Office, Washington 25, D.C. or any of the Field Offices of the Department of Commerce - Price 25 cents.

Table 1.—CHARACTERISTICS OF HOUSING UNITS, FOR THE CITY: 1960

| , Subject | Number | Percent | Subject | Number | Percent |
|--|---------------------------------------|--|------------------------------------|------------------------------------|----------------------------|
| All housing units | 35,335 | 100.0 | Occupied housing units—Con. | | |
| CONDITION AND PLUMBING | | | COLOR | | |
| Sound With all plumbing facilities Lacking some or all facilities Deteriorating With all plumbing facilities Lacking some or all facilities With flush toilet No flush toilet Diabidated | 4,461 3,217 1,244 992 252 | 85.5 79.8 5.7 12.6 9.1 3.5 2.8 0.7 1.8 | White | 32,957 1,113 32,792 1,276 | 96.7 3.3 96.2 3.8 |
| Occupied housing units TENURE | 34,070 | 100.0 | Owner occupied | 5.6 3.9 | ••• |
| Owner occupied | 19,795 14,275 | 58.1 41.9 | Average valuedollarsdollarsdollars | 8,400 50 | |

NCTE .-- On the map for Reading approximately 1,050 blocks are identified.

Table 2.—CHARACTERISTICS OF HOUSING UNITS, BY BLOCKS: 1960

| | | | | All housir | g units | by condit | ion and p | lumbing | | | | | Occi | pied hou | sing units | | rich in Planters Wil 21 Feb. | PLATE NAME OF THE PARTY OF THE |
|--|--|--|---|--|---|---|---|--|--------|---|--|--|---|--|---|--|--------------------------------------|---|
| | | | | Sound | | | Deteri | orating | | | Ov | ner occupi | ed | Ren | ter occup | ied | | 1.01 |
| Blocks within census tracts | Total popu- lation | Total | Total | With all plumbing facilities | Lack- ing some or all facil- ities | Total | With all plumb- ing facil- ities | Lack some facil With flush toilet | or all | Dilap- idated | Total | Average value (dollars) | Average number of rooms | Total | Average con- tract rent (dollars) | Average number of rooms | Occu- pied by non- white | or more per- sons per room |
| R-1 2 3 4 5 6 7 | *6724 171 58 **96 *191 85 156 *116 *110 | 3517 59 30 38 96 46 637 44 142 | 2562 554 255 364 439 439 134 242 | 2015 433 224 89 394 124 242 | 547 11 32 5 4 5 2 140 | 897 55 2 2 3 7 24 10 | 536 1 2 3 7 17 10 | 332 1 5 | 29 | 58 | 707 22 13 16 15 15 27 14 8 | 7500 6500 7000 7500 7500 6500 5500 | 58.9 55.47 6.9 6.6 5.6 5.6 5.6 5.6 | 2566 36 17 21 78 29 35 23 31 | 437 449 449 449 448 445 | 3.8 2.9 3.8 2.9 3.8 3.7 4.1 4.0 | 197 2 1 10 10 8 9 | 137 |
| 11 12 13 14 15 16 17 18 20 | 33 54 66 **49 136 *161 *179 101 36 46 | 23 27 41 24 68 73 61 33 23 | 20 27 41 24 67 72 40 32 13 | 20 27 41 24 67 70 35 12 22 | 2 5 1 | 1 21 1 | 16 | 5 | | 1 | 4 4 1 5 9 38 26 15 4 | 9500 10000 6000 7500 | 5.4 5.4 7.9 7.2 | 18 23 39 19 59 35 33 18 9 | 43 567 57 654 643 469 54 | 3.1 4.2 3.9 3.4 3.6 2.9 4.3 4.0 | 30 55 18 6 | 1 4 3 12 1 |
| 21 22 23 25 26 27 28 29 | 18 48 27 15 3 30 26 13 118 | 15 37 17 11 4 15 9 8 52 48 | 15 37 17 11 8 6 4 27 | 15 37 16 10 8 5 25 33 | 1 1 1 2 15 | 7 3 4 25 | 3 3 25 | 1 | 1 | *** | 1 3 2 7 | | 7.0 6.1 | 14 37 16 11 12 6 43 38 | 40 161 45 48 ••• 41 52 ••• 52 | 4.0 2.0 3.1 3.4 4.1 4.2 4.0 3.2 | 1 | 1 |
| 31 32 33 34 35 36 37 38 | *144 150 105 33 24 5 20 113 97 | 63 92 58 26 13 4 8 67 52 | 57 83 11 8 3 67 49 | 45 78 11 8 3 61 37 | 12 5 | 6 9 47 26 5 5 | 7 45 16 5 3 | 2 10 | 2 | • | 25 10 4 2 1 2 15 | 8000 6500 | 7.2 6.0 | 37 74 52 26 11 7 65 37 | 501 43 42 36 58 47 45 53 | 2.9 3.4 2.3 3.7 2.4 3.5 3.1 | 1 | 2 1 |
| 41 42 43 45 46 47 48 49 | 2 37 56 84 246 145 175 69 27 | 2 26 32 57 121 61 113 31 13 | 22 1 56 103 39 108 29 | 21 21 21 22 33 56 22 13 | 35 11 6 52 7 | 4 27 1 18 22 2 2 | 1 14 13 7 2 | 3 13 1 2 15 2 | 3 | 3 | 16 24 13 9 | 5000 7500 7000 6000 11500 | 4.8 7.0 6.3 5.9 | 26 23 57 95 34 91 22 4 | 41 47 45 41 38 44 | 3.6 3.3 2.4 3.5 3.3 2.2 3.5 | 2 1 4 2 5 | 5 4 4 |
| 51 52 | *74 32 | 76 23 | 24 3 | 3 | 20 | 52 20 | | 43 16 | ::: | ::: | 3 | | ••• | 41 11 | 31 39 | 1.8 | 20 4 | 4 2 |

Table 2.—CHARACTERISTICS OF HOUSING UNITS, BY BLOCKS: 1960—Con.

| | | | Zanica - Inc. d | All housin | g units b | y conditi | on and plu | ımbing | | | | | Оссы | pied hou | sing units | | | |
|--|---|--|--|--|---|---|---|--|---------------------------------------|------------------|--|--|--|---|--|--|--------------------------------------|---|
| D1. 1. | _ | | | Sound | | | Deterio | rating | | | Ow | ner occupie | ed | Ren | ter occup | ied | İ | 1.01 |
| Blocks within census tracts | Total popu- lation | Total | Total | With all plumb- ing facil- ities | Lack- ing some or all facil- ities | Total | With all plumb- ing facil- ities | Lack some of facili With flush toilet | r all | Dilap- idated | Total | Average value (dollars) | Average number of rooms | Total | Average con- tract rent (dollars) | Aver- age num- ber of rooms | Occu- pied by non- white | or more per- sons per room |
| 53 54 55 56 58 59 60 62 | 40 **60 6 14 31 50 *107 *410 169 | 33 33 44 14 16 28 53 163 132 | 15 9 14 9 24 47 69 28 | 14 8 11 9 22 20 67 25 | 1 1 2 27 2 27 | 18 14 1 3 6 93 98 30 | 13 13 4 66 51 | 18 1 | · · · · · · · · · · · · · · · · · · · | 10 6 1 | 125 8 9 55 15 8 | 7000 6500 5500 11500 | 5.2 6.1 7.1 6.0 6.8 | 30 31 12 11 19 40 95 93 | 40 49 70 34 48 33 44 52 55 | 1.8 3.1 2.8 3.2 3.5 2.1 3.4 2.1 | 3 | *** *** 3 15 |
| 63 65 65 67 68 69 70 | 99 122 *240 2 154 199 207 153 207 | 65 80 140 1 81 95 92 97 94 57 | 19 15 80 93 | 49 62 83 11 15 70 66 70 42 | 16 43 8 10 27 22 8 | 62 80 94 27 | 26 61 7 | 14 6 19 2 | 1 1 | 3 | 9 12 18 3 33 29 22 35 25 | 9500 9500 9500 6500 7500 5500 6000 5500 | 6.1 6.6 5.4 6.4 6.5 6.7 6.9 7.4 | 51 53 109 66 58 54 66 55 27 | 47 46 44 44 45 51 43 48 48 | 2.6 3.0 2.7 2.7 3.3 3.6 2.7 2.8 | 17 2 | 9 9 3 3 |
| R-2 2 4 5 6 7 8 9 | #2941 ##124 651 90 56 64 81 30 | 988 251 32 15 24 21 23 | 250 32 15 24 21 23 | 911 248 32 14 24 21 23 13 | 24 | 39 | 24 | 2 | 13 | 14 | 452 28 15 14 24 21 23 13 | 17500 25000 20000 16500 23000 19000 | 6.1 6.6 7.5 6.8 6.4 7.5 7.1 6.1 | 504 219 15 1 | 37 87 | 4+0 3+7 5+0 | 7 | 17 |
| 11 12 17 21 22 23 24 26 | 53 108 36 2 31 17 11 | 100 | 40 8 1 1 1 7 4 | 10 | 1 2 | 2 2 1 | ••• | 1 | 1 2 1 | 1 | 12 36 10 6 6 3 | 10000 10500 16000 9500 | 6.1 5.8 6.1 5.2 5.0 | 77 | 444 444 8 8 8 8 8 8 8 8 8 8 8 8 8 8 8 8 | • • • • | | 100 |
| 29 31 32 33 34 36 37 38 | 317 254 16 54 27 14 | 96 86 81 11 7 | 9 9 8 9 8 9 8 9 9 9 9 9 9 9 9 9 9 9 9 9 | 96 80 96 16 96 13 | 1 | 1 | 1 2 | ••• | | ••• | 12 | 12500 7500 10000 | 6.7 5.7 4.8 | | 546 | 4.2 | 7 | 1 1 |
| 40 41 43 44 45 46 47 48 49 | 2: 34 40 5 | 1 1 1 1 8 1 1 | 7 1 | 7 60 10 | 1 | | 2 2 2 3 | | | | | 5 8000 2 7500 5 7500 2 8500 | 4.7 4.7 5.9 5.6 | | 1 | 3.4 | | |
| 51 53 55 57 59 60 61 62 | . 2 . 1 . 3 | 4 1 1 2 8 | 8 1 1 7 8 7 | 7 6 7 9 | 5 1 | | 1 | | ••• | | 2 | 7 7000 6 8000 4 7000 7 6500 | 5.4 | 3 | 1 | | | |
| 64 65 66 67 | . 5 | | 4 1 | 3 1 2 1 | 1 2 | :: | : ::: | | | : | 1 1 | 9 7000 | 5.7 | ? | 3 : | : :: | | : ' |
| R-3 2 5 6 8 9 18 | | 12 75 4 2 6 8 7 8 8 16 4 23 | 1 1 2 2 4 2 2 5 1 6 | | 5 | | | | | | | 5 1100 | 0 6 | 2 | | | | |

Reading, Pa.

Table 2.—CHARACTERISTICS OF HOUSING UNITS, BY BLOCKS: 1960—Con.

| | | - 1-1-1-1-1-1-1-1-1-1-1-1-1-1-1-1-1-1-1 | | All housir | g units | by condit | ion and pl | umbing | | ,2 | | and the second second | Occu | pied hou | sing units | | ······································ | |
|---|--|---|--|--|---|---------------------------|------------------------------|---|--------|------------------|---|--|--|---|---|---|--|---|
| | | | | Sound | | | Deterio | | | | Ow | ner accupi | ed | Rer | ter occup | ied | | 10: |
| Blocks within census tracts | Total popu- lation | Total | Total | With all plumbing facilities | Lack- ing some or all facil- ities | Total | With all plumbing facilities | Lack some facili With flush toilet | or all | Dilap- idated | Total | Average value (dollars) | Aver- age num- ber of rooms | Total | Average con- tract rent (dollars) | Average number of rooms | Occu- pied by non- white | 1.01 or more per- sons per room |
| 20 21 24 29 33 34 35 37 | 29 6 37 19 55 150 99 53 | 8 1 2 10 7 20 17 47 35 | 8 10 7 20 16 37 29 | 8 10 5 20 13 37 25 | 2 3 4 1 | 1 9 6 | 9 | | 1 | 1 | 7 9 3 12 11 35 20 | 13000 10000 7000 6000 7500 8000 7500 | 5.4 7.9 6.6 6.1 7.2 6.8 5.8 | 1 4 8 6 12 14 | 51 45 52 | 4.8 4.8 4.8 3.5 | ••• | 1 |
| 39, 42 43 47 48 49 50 51 52 | 117 131 36 47 16 10 **108 248 *72 | 33 35 13 17 6 5 16 82 21 | 31 12 16 6 4 10 74 21 | 31 12 16 6 4 10 73 | 1 | 2 1 1 6 8 | 2 3 1 1 6 7 | | | | 28 24 11 16 5 1 6 52 21 | 8000 8000 8500 11000 16500 7000 8500 | 6.8 6.5 6.7 6.9 7.8 8.5 7.6 | 4 9 2 1 1 3 9 25 | 43 43 54 | 4.B | ••• | |
| 57 60 61 62 63 64 65 66 | 40 10 *103 17 84 126 235 217 120 | 12 3 31 5 26 50 79 83 42 | 9 31 4 26 50 67 82 40 | 27 4 26 50 61 76 39 | 6 6 1 | 3 11 1 2 | 11 1 2 | | 1 | 1 | 27 37 22 43 52 40 35 | 10000 | 6 • 8 7 • 8 7 • 6 | 10 2 4 6 24 42 6 | 55 52 63 | 4.2 5.2 4.2 4.1 4.7 | ••• | |
| R-4 12 19 20 21 23 24 25 26 | #4092 11 20 31 93 137 103 35 15 | 1448 4 5 8 27 42 37 37 6 3 | 1392 5 8 27 41 37 36 6 | 1344 5 8 27 41 37 36 6 | 48 | 55 | 52 | 3 | | 1 | 974 55 23 37 17 9 | 5000 6500 6000 7500 7500 | 7.0 7.6 6.5 6.7 8.0 7.0 | 426 33 43 19 | 51 49 | 4 • 2 • • • • • • • • • • • • • • • • • | 2 | 20 |
| 28 29 30 31 32 33 34 36 | 101 162 201 274 223 183 211 244 200 181 | 32 54 70 77 76 57 75 80 75 | 29 53 68 76 76 57 69 80 68 | 74 76 57 63 79 64 | 2 6 2 6 1 4 4 | 7 | 6 | 2 | 4 4 4 | | 53 66 49 45 47 | 7500 7000 6500 8500 9000 7000 6500 | 6.4 7.3 7.7 7.3 7.6 7.0 7.1 6.4 | 16 11 25 11 27 32 | 50 50 53 52 47 53 54 | 4.9 5.7 3.8 7.0 5.1 3.6 | 1 | |
| 38 39 40 41 42 43 44 45 46 | *199 202 111 **6 20 **23 176 184 162 196 | 70 74 39 1 14 12 62 84 52 | 12 59 81 | 63 39 7 9 59 | *** | 7 | 7 | | 0 0 0 | | 55 29 33 36 39 | 8000 9000 9000 3 7500 10500 | 7.6 8.0 7.6 7.3 8.3 8.5 | 2" | 7 53 7 73 5 52 6 61 6 65 | 4.2 3.3 2.7 1.4 4.4 3.8 6.3 | | |
| 48 49 | 212 170 | | | | | | | | ••• | | | | | | | | | |
| R-5 2 4 5 8 9 10 12 | 82 49 82 118 69 | 31 2 16 23 39 24 | 31 16 23 39 24 | 31 16 23 39 24 24 | | • • • | | | ••• | | 1: | 3 11000 3 11000 9 10000 7 10500 3 12000 | 5 · 6 · 6 · 6 · 6 · 6 · 6 · 6 · 6 · 6 · | 3 | 3 5 40 7 6 | 3 5.4 7 4.6 | | |
| 14 18 19 20 24 25 30 31 | 48 43 62 24 175 60 28 | 149 137 208 849 177 83 | 11 20 49 | 14 14 13 13 13 13 13 13 13 13 13 13 13 13 13 | 5 2 6 | | | • • • | :: | 1 | 1: 1: 4: 1: 5 | 1 900 9 1300 6 450 4 700 1 600 5 550 6 650 | 5 6 6 6 6 6 6 6 6 6 6 6 6 6 6 6 6 6 6 6 | 2 | 1 | 9 6.3 | 2 | |
| 36 37 38 | . 40 | 12 | 2 4 | 4 1 | . 3 | 5 i 1 | 3 | 1 2 | ! | 3 | • | 7 350 8 700 | 0 4. | 3 | 5 5 | | 0 | • |

Table 2.—CHARACTERISTICS OF HOUSING UNITS, BY BLOCKS: 1960—Con.

| | * | | | All hous | ng units | by condit | ion and pl | umbing | *********** | | | | Оссі | ipied hou | sing units | | ·· | - |
|--|---|--|--|---|---|--------------------------------------|---|--|-------------|------------------|--|--|---|---|---|---|--------------------------------------|---|
| DI I | | | | Sound | T | | Deterio | rating | | | Ov | vner occupie | ed | Ren | ter occup | ied | | 1.01 |
| Blocks within census tracts | Total popu- lation | Total | Total | With all plumb- ing facil- ities | Lack- ing some or all facil- ities | Total | With all plumb- ing facil- ities | Lack some of facili With flush toilet | or all | Dilap- idated | Total | Average value (dollars) | Average number of rooms | Total | Average con- tract rent (dollars) | Average number of rooms | Occu- pied by non- white | or more per- sons per room |
| 39 40 41 43 44 45 47 | 189 233 158 119 113 106 104 189 231 | 56 75 58 45 40 34 68 77 68 | 44 74 74 45 40 36 70 | 52 45 37 36 32 65 | 3 | 10 1 4 2 2 3 7 | 10 1 4 22 3 5 13 | 2 | | 2 | 36 63 35 37 34 36 28 45 61 | 5500 7000 10500 11500 11500 11500 7500 7 | 5.8 6.9 6.8 6.3 6.3 6.8 7.6 | 18 12 22 8 6 2 5 22 16 | 57 45 75 65 67 61 51 | 5.209 5.209 5.00 5.00 5.00 4.8 | **** | 2 1 1 3 1 |
| 49 50 51 52 | 163 132 247 201 201 | 52 46 72 69 68 | 64 | 43 67 59 | 4 5 | 8 2 1 4 1 | 8 2 1 3 | 1 | *** | 1 | 43 30 52 49 49 | 7500 5500 6500 6000 7000 | 6.2 6.1 6.2 6.2 6.1 | 8 15 20 18 18 | 48 40 50 48 49 | 5.0 4.3 4.6 4.8 4.4 | 1 | 3 4 2 3 |
| R-6 15 16 17 18 22 23 | **3104 8 4 10 6 8 9 59 78 23 | 918 3 1 2 2 2 27 36 | 2' 3 | 7 2 3 | | 1 | 1 | | | | 702 | 20000 | 6.7 | 198 | 92 | | | 6 |
| 25 26 27 28 29 30 31 32 33 | 26 93 84 30 30 32 26 43 | 117 | 1 1 1 1 1 1 1 | 4 4 1 1 1 1 1 1 1 1 1 1 1 1 1 1 1 1 1 1 | 3 | • • • | | , | | ••• | 10 11 9 13 17 | 25000 22000 27000 23000 25000 | 6.1 6.4 5.5 7.3 6.0 6.1 6.6 | 40 | 100 | 4.1 | | |
| 35 41 45 45 47 48 50 51 | 25 16 | 1: | 7 1 2 1 8 5 | 9 7 1 2 5 | 9 | | | | | | | 20000 22000 23000 27000 29000 33000 | 6.3 6.3 6.0 6.2 | | | | | |
| 53 54 55 56 57 58 60 61 | 10 19 **47 10 96 81 7. | 3 3 3 | 8 2 3 | 5 8 2 2 2 2 2 2 2 2 2 2 2 2 2 2 2 2 2 2 | 8 | | | | | | 3: 2: 1: | 42000 21000 16500 3 17500 | 9.4 5.5 7.5 7.0 | | | | | |
| 65 66 67 68 70 71 72 73 | **44 **5 **5 3 3 4 5 | 7 1 1 0 0 0 0 0 0 0 0 0 0 0 0 0 0 0 0 0 | 0 9 6 7 0 3 8 | 0 9 6 7 10 13 | 8 9 9 9 9 9 10 | | | | | | 10 | 25000 31000 31000 34000 34000 34000 34000 321000 | 7 - 4 8 - 6 8 - 6 8 - 6 8 - 3 8 | | | | | |
| 75 76 77 78 80 81 82 83 | . 8 . 49 . 12 . 12 . 8 | 7 8 1 2 8 5 5 5 | 51 19 58 13 29 28 | 31 19 29 37 43 29 28 33 | 50 51 17 29 57 43 | 2 | 1 | | | | 2 1 2 3 3 2 2 2 | 9 14000 2 13500 6 14000 4 12000 6 11500 5 12500 6 14500 9 11500 | 6 · 6 · 6 · 6 · 6 · 6 · 6 · 6 · 6 · 6 · | 5 3 3 3 2 2 3 3 2 7 7 | 2 27 5.3 5.3 5.3 5.3 5.3 5.3 5.3 5.5 5. | 8 4. | 3 | |
| 85 86 87 88 | : 3 | 52 | 9 | 11 | 21 | • • | | : :: | : :: | : :: | : | 9 16000 7 22000 8 36000 2 30000 | 7. | 6 | | : :: | : :: | |
| R-7···· 1·· 2·· 3·· 4·· | | 2 4 13 | 1 1 | •• | 5 | | | | : :: | | : | | | | | | | |

Reading, Pa.

Table 2.—CHARACTERISTICS OF HOUSING UNITS, BY BLOCKS: 1960—Con.

| | | | | All housir | ng units l | by condit | ion and pl | umbing | and the second | | incentury at the | | Occi | ipied hou | sing units | | | |
|---|---|--|---|--|---|--|---|--|----------------|----------------------------------|---|--|---|---|---|---|--------------------------------------|---|
| | • | | | Sound | | | Deterio | rating | | | Ow | ner occupio | ed | Rer | ter occup | ied | | 1.01 |
| Blocks within census tracts | Total popu- lation | Total | Total | With all plumb- ing facil- ities | Lack- ing some or all facil- ities | Total | With all plumb- ing facil- ities | Lack some of facili With flush toilet | or all | Dilap- idated | Total | Average value (dollars) | Average number of rooms | Total | Average con- tract rent (dollars) | Average number of rooms | Occu- pied by non- white | or more per- sons per room |
| 5 6 7 8 9 10 11 12 13 | 86 82 136 171 215 183 223 162 **90 | 31 30 43 51 699 574 56 33 40 | 290 343 47 62 58 74 53 33 | 29 29 47 62 56 69 53 40 | 2 5 | 2 4 7 1 | 2 4 7 1 | 2 | | | 326 344 620 554 554 554 554 56 | 12500 13000 13000 9500 7500 8500 7500 6500 13000 | 6.3 6.2 6.6 6.7 7.0 7.4 7.5 7.0 6.3 | 1 4 8 6 7 9 19 10 14 4 | 66 51 45 45 45 44 | 5.08 5.60 5.82 5.33 | | 1 2 1 1 |
| 16.,. 17 18 19 21 21 23 24 25 | 103 37 61 20 99 183 231 250 214 | 364 19 38 53 70 81 82 85 | 36 14 19 9 38 63 70 81 69 73 | 34 14 19 38 59 63 81 73 | 2 4 7 | ••• | 68 | 3 | | 4 3 | 32 13 17 8 32 50 60 59 49 | 13500 13000 22000 21000 9500 9500 8000 7000 | 6.6 6.2 6.1 6.3 6.8 7.0 6.8 | 3 1 1 6 13 9 22 31 33 | 56 52 48 48 48 | 5.8 5.2 4.4 4.6 4.7 | 1 | 1 1 1 1 1 1 |
| 26 27 28 29 30 31 32 | 182 249 159 58 125 261 146 230 | 58 78 55 18 40 88 55 73 | 37 77 55 18 36 74 44 61 | 37 72 55 18 36 74 44 56 | 5 | 19 4 14 11 | 19 4 14 11 10 | | ••• | 2 | 45 65 42 17 33 61 47 46 | 6500 7000 7000 6000 7500 7500 7000 6500 | 6.6 6.4 5.9 6.5 6.9 6.8 | 12 13 11 1 7 25 8 27 | 48 55 41 | 5.6 4.1 5.8 5.0 3.4 4.9 | | 2 2 2 4 2 1 |
| R-8 2 3 4 5 6 7 8 | *4149 192 *246 235 134 158 158 211 162 209 | 1460 64 79 89 47 51 58 79 52 | 1368 59 73 73 42 34 47 78 51 | 1285 59 73 57 38 34 47 69 51 | 16 4 | 73 1 4 12 3 13 10 1 | 69 1 4 12 3 13 9 | 1 1 | 1 | 19 4 2 4 2 4 1 | | 6000 6000 6000 7500 | 6.5 6.3 6.4 6.2 6.8 6.0 7.1 7.1 | 459 25 24 35 9 125 25 47 | 52 63 41 55 44 47 41 | 4.3 5.5 4.1 3.1 4.3 4.3 4.0 4.2 4.1 | | 5 4 3 2 1 |
| 10 11 12 13 14 15 16 17 18 | *220 162 148 **97 *165 215 242 206 237 173 | 70 59 67 29 48 85 82 75 80 | 66 52 65 29 48 83 81 74 80 | 66 49 58 29 46 80 70 72 79 | 3 7 2 3 11 2 | 3 7 2 2 1 | 2 7 2 1 1 1 1 1 1 1 | 1 | 1 | 1 | 52 37 27 15 39 43 59 51 58 | 6500 6500 7000 6500 6500 7000 7500 7500 | 6.3 6.0 6.1 6.5 6.2 6.1 6.5 7.1 6.8 | 20 | 40 43 50 54 53 46 45 | 5+2 4+5 | 1 | 2 3 |
| 20 21 22 23 | 210 195 114 60 | 77 73 39 23 | | 69 69 32 14 | 7 3 3 4 | 1 3 5 | | | *** | 1 | 44 54 22 12 | 7000 6000 | | 16 | 48 48 | 5.2 | | 2 1 |
| R-9 2 3 5 6 9 | *2827 44 226 134 133 230 165 85 88 | | 62 63 64 83 59 45 | 61 64 83 59 45 38 | 2 | 78 18 2 1 1 2 4 8 | 18 2 1 2 4 | 2 | | 1 | 49 30 22 54 43 | 6000 7000 9500 9000 8500 | 6.3 6.5 7.2 7.8 7.3 5.5 | 26 33 36 26 19 37 | 4 33 42 54 56 7 58 7 58 | 1.0 4.8 4.0 3.8 4.5 5.5 3.3 | | 22 1 2 1 1 1 |
| 10 11 12 13 14 16 17 18 | 137 66 12 149 130 *135 158 144 | 53 52 60 53 | 32 6 53 51 57 35 | 32 6 53 51 56 35 | 1 | 1 1 1 2 18 2 | 1 1 3 13 | 4 | | | 19 40 27 15 30 | 12000 1 10000 7 8500 1 10000 1 6000 0 8000 | 8-1 7-5 6-6 7-5 9-4 | 1 1 1 1 1 1 1 1 1 1 1 1 1 1 1 1 1 1 1 | 5 63 2 72 2 73 2 66 5 63 6 63 | 4.5 4.6 4.6 4.2 5.4 4.4 4.4 4.4 | 9 | 1 2 3 1 |
| 20 21 22 23 24 | 76 21 *109 155 133 | 10 48 61 | 10 48 60 | 10 45 60 | 3 | ••• | | | • • • | | 1 | 15500 8000 | 7.0 | 3 4 | 5 8: 1 5: 0 5: | 3 4.0 3 3.0 3 3.5 | | 2 2 |
| R-10 1 2 3 4 5 | 143 170 189 221 | 57 63 78 88 | 57 62 78 86 | 57 62 75 88 | 3 | | | *** | • • • • | | 4 4 3 5 | 9 8500 9 8500 9 9000 | 7 · · · · · · · · · · · · · · · · · · · | 3 1 8 1 0 3 6 3 | 6 5 9 5 | 5 3.9 7 4.6 6 3.9 8 3.9 | 9 | 1 |

Table 2.—CHARACTERISTICS OF HOUSING UNITS, BY BLOCKS: 1960—Con.

| | | 21.7° | | All housi | ng units | by condit | ion and pl | umbing | | | | <u></u> | Оссі | ipied hou | sing units | | | |
|--|---|--|--|---|---|---------------------------------|--|--|--------|------------------|---|--|---|---|---|---|---|---|
| | ŀ | | | Sound | | | Deterio | rating | | | Ow | ner occupi | ed | Ren | ter occupi | ed | | 1.01 |
| Blocks within census tracts | Total popu- lation | Total | Total | With all plumb- ing facil- ities | Lack- ing some or all facil- ities | Total | With all plumbing facilities | Lack some of facili With flush toilet | or all | Dilap- idated | Total | Average value (dollars) | Average number of rooms | Total | Average con- tract rent (dollars) | Average number of rooms | Occu- pied by non- white | or more per- sons per room |
| 6 7 8 10 11 12 14 | 222 157 157 178 187 182 178 240 114 | 84 57 68 71 62 68 82 43 | 84 57 68 60 61 62 68 82 41 | 80 56 66 57 59 59 66 80 38 | 4 12525225 | 35 10 | 77 10 | 28 | 1 | | 51 47 43 44 35 47 29 5 | 8000 7500 7500 8500 6500 9000 9000 8000 5500 | 7.3 6.9 6.6 6.5 6.6 7.9 7.6 6.2 7.8 | 31 9 36 44 25 27 26 14 12 | 54 57 52 38 52 54 51 54 41 | 45-104-8845 45-45-45-45 | 1 | **** **** **** *** 3 1 *** 2 |
| 16 17 18 | 132 101 50 | 41 35 19 | 41 29 10 | 25 | 4 4 1 | 6 5 | 2 3 | • • • 4 2 | ••• | 4 | 33 21 11 | 8000 5000 3500 | 7.9 6.6 5.1 | 8 13 8 | 54 39 32 | 4.3 5.8 6.0 | *** | 1 |
| R-11 2 3 4 5 6 7 8 | *4298 34 76 130 49 78 **190 93 26 | 1479 14 24 56 15 28 50 35 | 144 24 56 15 28 49 | 14 22 54 13 28 39 | 54 | 54 | • • • • | 3 | 13 | 6 | 992 5 20 37 11 27 36 25 6 | 7000 9000 9500 10000 7500 7000 | 6.8 7.2 7.8 7.3 8.0 7.2 7.0 6.0 7.0 | 453 9 4 19 4 1 14 9 2 | | 4.7 3.4 3.6 5.4 4.8 | 10 | 35 2 |
| 10 11 15 16 17 20 21 | 107 37 108 10 139 88 157 140 153 | 37 38 47 34 56 48 57 | 12 36 47 33 54 48 | 2 11 36 36 45 33 4 51 46 | 2 3 2 | 1 2 | 1 2 | 2 | 4 | | 17 12 25 35 28 30 41 32 | 6000 7500 5000 10000 9000 6000 7500 8000 | 6.5 6.5 6.4 6.9 7.3 7.2 | | 56 50 46 55 48 | 6.2 6.1 5.3 5.4 4.7 5.0 2 | | 1 |
| 23 24 25 26 28 29 31 | 184 174 124 87 158 153 345 217 237 | 5 5 12 6 | 7 44 4 34 2 5! 2 4 1 12 4 6 | 2 69 4 43 5 53 6 46 1 115 0 58 | 3 1 2 2 3 6 6 7 | 7 5 4 | 7 5 7 | | 1 12 | 1 | 72 53 33 | 5500 3500 | 6.7 7.6 4.9 6.5 6.4 7.2 6.6 5.9 | 26 15 22 36 14 44 10 | 52 48 51 49 38 48 43 | 4.1 4.0 4.3 4.9 4.2 | 7 | 1 1 3 3 3 3 3 3 |
| 33 34 35 36 37 | 145 106 105 53 209 | 3 3 1 7 | 0 3 5 3 7 1 2 7 | 9 39 2 31 7 1 2 7 | 7 | | 2 2 | ••• | • • • | ••• | 28 22 14 52 | 7000 7000 7000 | 7.0 6.3 6.6 7.3 | 10 | 45 55 55 48 | 4.8 5.0 | 1 | 11 |
| R-12 2 3 4 5 6 8 | 100 12: 12: 60 189 17: 16: 23: | 2 3 4 5 6 6 6 6 6 6 6 6 | 5 2 2 2 4 3 1 0 2 9 1 5 5 5 5 5 5 5 5 5 5 5 5 5 5 5 5 5 5 | | 8 | 1 1 2 | 4 3 5 5 7 7 5 2 2 2 7 16 | 13 1 1 12 | ••• | 10 | 16 25 35 13 35 26 49 | 3500 5 5500 6 4500 6 6000 6 6000 7 5000 9 4000 | 5 · 2 7 · 0 5 · 9 6 · 6 6 · 6 6 · 6 6 · 6 | 1: 2: 2: 3: | 7 53 9 42 9 42 2 45 7 42 | 5.7 5.7 5.3 1.3 4.2 4.6 6.6 | 7 14 7 14 12 3 12 5 7 5 2 7 2 8 2 8 2 | 6 1 1 1 5 1 2 |
| 10 11 13 16 17 19 20 21 | 9 17. 14 19 22 8 21 29 | 8 2 3 5 2 3 8 5 8 5 8 5 10 | 88 2 33 3 32 5 55 2 33 2 33 2 34 3 35 3 36 8 | 88 4 31 3 50 5 41 3 223 2 70 6 01 9 | 8 6 00 00 8 1 7 7 5 5 | 1 3 1 2 3 6 1 | 2 2 9 8 8 8 8 8 8 8 8 8 8 8 8 8 8 8 8 8 | 1 5 | | 3 | 22 25 35 4 4 35 56 77 4 4 | 5 4500 5 5000 6 4500 7 5000 7 6000 6 6500 6 6500 | 7 · 5 · 6 · 6 · 6 · 6 · 6 · 6 · 6 · 6 · 6 | 1 2 3 5 1 1 3 3 3 3 3 3 3 3 3 3 3 3 3 3 3 3 | 7 3: 0 4: 7 4: 4 • • • • • • • • • • • • • • • • • • • | 7 6.6 5.6 5.6 5.6 5.6 4.6 4.6 4.6 4.6 | 1 21 6 2 2 4 2 6 4 5 7 • • • | 7 · · · · 2 · · · · 5 · · · · 5 · · · · · |
| 23 24 25 | . 22 | 5 6 | 30 ° | 79 7 | | 9 | 1 1 2 | | ••• | . | . 5 | 750 | 0 7• | 1 2 | | 1 4 .: | 2 | 3 |
| R-13 1 2 3 4 5 6 8 | . 5 . 7 . 8 . 9 | 55 19 12 13 15 15 15 | 12 19 40 50 57 92 81 | 12 1 23 46 56 49 | 2 · · · · · · · · · · · · · · · · · · · | . 2 1 2 6 1 2 2 3 3 | 6 7 24 1: 00 1:00 29 2: 00 20 2: 00 1:00 20 2: 0 | 5 19 5 7 6 6 | 7 | 1 | 2 5 3 1 1 2 7 3 1 1 1 | 2 1150 7 450 1 450 1 1050 9 850 | 0 9. 0 5. 0 5. 0 6. 5. 7. | 3 1 3 2 6 3 6 3 1 5 8 6 | 8 4 9 4 9 4 5 4 0 6 7 6 | 5 2. 3 5. 4 2. 7 3. 7 2. | 4 0 1 1 3 2 5 | 3 1 7 4 1 2 5 2 2 |

Reading, Pa.

Table 2.—CHARACTERISTICS OF HOUSING UNITS, BY BLOCKS: 1960—Con.

| | | | | All housi | ng units | by condit | ion and p | umbing | | | | | Осеч | pied hou | sing units | | | |
|--|--|--|--|---|---|---|---|---|--------|------------------|---|--|--|--|--|---|--------------------------------------|---|
| | | | | Sound | | | Deterio | | | | Ow | ner occupi | | | ter occup | | | |
| Blocks within census tracts | Total popu- lation | Total | Total | With all plumb- ing facil- ities | Lack- ing some or all facil- ities | Total | With all plumb- ing facil- ities | Lack some facili With flush toilet | or all | Dilap- idated | Total | Average value (dollars) | Average number of rooms | Total | Average con- tract rent (dollars) | Average number of rooms | Occu- pied by non- white | 1.01 or more per- sons per room |
| 10 12 13 14 15 16 17 18 | 41 136 122 100 48 189 136 109 *127 | 16 42 41 37 133 48 653 84 | 15 33 29 32 5 72 48 57 42 67 | 14 30 27 27 5 69 48 56 42 63 | 1 2 5 3 | 1 7 11 2 4 1 | 17762 241 80 | 1 1 3 | 1 | 2 1 5 4 | 10 34 19 25 10 36 25 18 14 | 8500 4000 4500 7000 7000 6500 15000 6500 5500 | 7.9 6.0 6.2 7.6 7.1 6.3 7.0 9.7 7.4 6.4 | 6 20 12 3 33 23 37 35 59 | 47 44 45 42 • 53 49 65 65 | 3.7 5.7 4.6 4.3 3.7 4.0 3.6 4.4 3.9 | 7 4 12 10 1 1 1 | 3 3 3 3 |
| 20 21 23 24 25 26 27 28 29 | 160 6 123 215 95 **104 93 142 *197 *279 | 66 47 93 48 47 674 78 86 | 58 33 78 48 47 39 64 55 | 57 32 76 48 47 38 63 60 55 | 1 2 1 1 4 | 8 10 15 12 10 14 21 | 8 9 15 10 9 2 21 | 1 2 1 12 | | 11 | 19 20 25 7 5 3 15 17 58 | 7500 7500 7500 | 6.3 7.0 4.6 6.8 5.7 6.1 6.7 | 45 25 64 39 35 55 55 57 15 | 51 46 48 59 51 52 549 43 | 3.8 3.8 4.3 3.5 2.8 3.7 3.4 4.4 | 10 22 36 | 3 5 3 1 2 1 2 5 7 |
| R-14 1 2 3 4 5 7 8 9 | *4355 85 68 77 83 163 193 87 29 | 1620 36 28 32 32 61 64 29 16 | 1488 36 28 32 32 61 48 24 7 | 1380 36 27 32 30 55 44 21 6 | 108 | 119 | 89 5 3 | 20 | 2 | 13 | 884 18 18 22 14 42 41 18 9 | 6500 9000 6000 6500 8000 7000 5500 4500 3500 6500 | 6.3 6.9 6.1 6.3 7.7 6.2 6.2 4.6 | 683 16 9 10 18 16 19 11 5 | 47 51 45 45 54 57 43 22 48 | 3.8 4.1 3.1 4.0 3.7 3.8 4.9 4.4 2.6 | 12 | 65 |
| 11 12 13 14 15 16 17 18 20 | *159 162 205 222 147 232 201 245 245 279 | 50 59 80 89 57 87 71 82 82 | 49 58 61 88 57 83 69 78 81 | 45 56 59 77 77 79 69 77 75 | 4 2 2 11 4 6 | 1 18 1 1 3 1 4 1 | 17 17 1 2 1 3 17 | 1 | | 1 1 1 | 43 31 31 32 43 46 56 54 48 | 5500 5500 5500 7000 7000 7500 6000 6500 65 | 7.0 6.2 6.0 6.5 6.5 6.7 5.9 6.5 6.3 | 7 26 47 44 25 40 9 23 32 66 | 61 47 46 48 48 69 45 44 52 | 4.4 5.2 7.8 4.0 4.1 4.1 7.8 7.4 | | 2 1 8 4 ••• 1 1 3 4 7 |
| 21 22 23 24 25 26 27 | 97 63 276 *248 203 186 157 | 39 20 94 83 83 80 66 | 39 20 92 72 51 78 64 54 | 33 19 71 67 45 73 51 | 6 1 21 5 6 5 13 | 2 11 32 2 1 5 | 2 9 27 2 | 1 5 | 1 | 1 | 17 11 42 32 39 47 34 35 | 5500 7000 6500 6500 6000 6000 6000 | 6.4 7.7 7.0 6.4 6.5 5.8 5.8 | 22 9 47 50 38 28 31 24 | 38 61 44 46 42 47 40 39 | 3.2 4.3 3.5 3.6 3.3 3.6 3.6 4.8 | 6 1 1 | 4 1 8 5 5 1 2 |
| R-15 2 3 4 5 7 8 | 3533 82 149 197 196 227 220 230 263 | 1197 30 51 64 69 74 74 76 82 | 1163 27 51 59 65 72 73 75 | 1111 25 51 57 65 69 68 70 72 | 52 2 2 5 5 | 31 2 3 4 2 1 1 5 | 29 2 3 2 2 1 1 5 | 2 | ••• | 2 | 907 27 41 47 51 61 57 63 59 | 6500 8500 9500 6500 7000 6000 7000 6500 | 6.9 | 261 10 17 16 10 15 12 22 | 48 49 48 47 39 | 4.8 4.9 5.8 4.7 5.5 5.1 5.8 4.7 | 2 | 17 1 2 1 1 1 |
| 10 11 12 14 15 16 17 | 57 215 186 226 199 194 230 202 200 97 | 19 68 60 84 69 81 70 77 63 | 19 68 60 77 67 79 69 77 62 35 | 70 64 72 61 35 | 34 29 55 1 | 7 2 2 1 | 7 2 2 1 | | ••• | ••• | 12 54 44 615 55 50 49 25 | 6500 6500 6500 6000 7000 | 6.8 6.0 6.7 6.2 6.5 7.3 6.6 6.1 7.0 | 6 13 14 22 12 29 15 24 13 | 40 37 53 53 50 55 50 44 50 | 4.5 4.6 3.7 | ::: | 1 |
| 20 | 159 | 50 | 50 | 49 | 1 | | ••• | *** |] | *** | 46 | 6000 | | 3 | | *** | ••• | ''' |
| R-16 2 4 5 6 7 | *3228 107 135 202 219 193 221 202 227 153 | 1039 35 49 66 71 69 78 69 83 | 922 347 57 66 61 68 53 78 | 34 43 54 65 58 66 | 38 *** 4 3 1 3 2 2 7 | 97 12 8 5 8 7 14 5 | 6 3 3 7 8 1 | 24 | 2 | 3 2 | 763 32 36 50 58 49 55 41 58 | 5500 5500 7000 5500 6000 5500 6000 | 5.9 5.9 5.5 6.5 6.7 5.8 | 3 11 16 11 19 22 27 24 | 89 46 109 48 47 48 39 | 5.6 5.1 4.3 4.1 4.3 | 1 2 | 2 2 3 1 2 |
| 10 | 112 182 | 35 61 | 33 57 | 33 57 | ::: | 2 4 | 2 4 | ••• | ::: | | 31 52 | | | | | | | |

Table 2.—CHARACTERISTICS OF HOUSING UNITS, BY BLOCKS: 1960—Con.

| | | | | All housin | g units | by condit | ion and p | umbing | | | | | Осел | pied hau | sing units | | | |
|--|---|--|--|---|---|--|---|---|--------|-------------------------------|---|---|---|---|--|--|--------------------------------------|---|
| | | | | Sound | | | Deterio | | | | Ow | ner occupi | | | ter occup | ied | | |
| Blocks within census tracts | Total popu- lation | Total | Total | With all plumbing facilities | Lack- ing some or all facil- ities | Total | With all plumb- ing facil- ities | Lack some facili With flush toilet | or all | Dilap- idated | Total | Average value (dollars) | Average number of rooms | Total | Average con- tract rent (dollars) | Average number of rooms | Occu- pied by non- white | 1.01 or more per- sons per room |
| 12 13 14 15 16 17 18 | 195 133 160 271 **123 **56 184 153 | 64 436 75 7 7 67 | 61 42 46 72 ••• 48 49 | 61 42 46 72 ••• 6 37 44 | 11 5 | 3 3 1 20 | 3 3 1 11 6 | | | 1 6 7 | 49 39 36 66 4 31 | 6000 7000 7500 7500 7500 7500 7000 | 6,2 6,7 7,2 7,2 6,3 | 15 3 9 9 3 34 26 | 46 48 48 42 44 | 5.1 5.9 7.0 4.2 3.3 | | 2 |
| R-17 2 5 6 7 8 9 10 | *3922 37 139 193 178 186 226 238 248 | 1579 13 41 75 68 75 75 85 84 99 | 1025 13 32 75 28 29 43 42 64 94 | 888 12 26 72 28 29 42 34 59 | 137 6 3 1 8 5 | 450 9 29 30 27 41 17 | 341 3 25 25 27 36 5 | 97 3 5 5 | 12 | 104 11 16 5 2 | 665 5 19 31 21 44 54 55 47 | 5000 5000 7000 6000 6500 6500 6500 | 6.1 7.4 7.6 5.9 5.9 6.2 6.4 6.0 5.9 | 837 7 21 447 28 20 29 36 | 48 47 51 41 45 45 49 40 53 | 3.4 3.69 4.8 3.4 4.1 3.3 4.5 5.5 | 38 7 1 7 | 73 2 4 2 3 1 2 3 6 |
| 12 13 14 15 17 18 19 20 21 | 231 209 263 194 21 20 4 167 *217 121 | 88 79 125 68 5 9 6 72 122 54 | 99 28 | 742 588 374 964 400 25 | 6 6 4 8 39 3 | 19 33 11 1 20 22 24 | 19 29 7 1 | 10 8 3 | 1 | 30 12 6 1 2 | 50 20 34 24 2 5 1 25 29 | 4500 4500 4500 4500 4500 6500 | 6.1 6.5 6.2 6.0 5.8 6.2 5.0 | 36 56 79 37 3 4 2 39 81 | 44 56 47 56 ••• 54 45 62 | 3.4 3.6 3.2 4.1 3.3 2.5 3.5 | 1 2 1 6 6 2 | 1 6 6 |
| 23 24 25 | 232 277 295 | 103 121 109 | 50 60 58 | 38 45 56 | 12 15 2 | 50 60 49 | 45 35 34 | 5 23 15 | 2 | 3 4 2 | 35 41 55 | 6000 7000 6000 | 6.1 6.2 6.1 | 68 68 52 | 46 43 48 | 3.1 2.9 3.9 | 1 2 1 | 9 |
| R-18 5 6 7 8 9 10 | *2715 24 11 8 33 9 8 2 35 73 | 982 6 7 3 12 3 3 2 15 | 9 | 883 2 7 9 | 30 | 54 4 | 51 3 2 | 3 | | 15 | 549 3 1 10 | 21000 | 7.3 6.8 7.8 9.1 | 387 3 5 1 | 59 54 72 67 | 4.0 3.8 3.7 4.7 | | 25 |
| 16 17 18 19 20 25 27 28 29 | 265 155 **197 50 20 39 119 175 145 | 112 59 50 17 7 14 46 60 53 | 43 35 17 7 14 46 58 | | 1 | 8 14 7 | 1 1 | 1 | | 2 2 8 | 58 29 16 17 6 9 26 43 39 | 10000 10500 23000 30000 22000 9000 8500 7000 7500 8000 | 6.8 7.6 8.4 9.4 7.7 8.8 6.5 7.0 | 48 26 33 3 17 17 14 | | 3.5 4.0 4.1 3.7 5.8 4.8 | | •• |
| 31 32 33 34 36 37 38 39 | 24 185 137 141 *238 **228 175 *96 | 73 49 47 90 62 72 | 73 48 46 89 61 69 | 65 48 43 87 59 67 38 | 8 | 3 | 1 1 1 1 3 | 1 | ••• | | 49 40 30 44 19 40 | 8500 8500 7500 7000 11500 10500 9500 | 7.3 8.2 6.3 6.3 8.5 7.5 8.2 | 4 27 8 17 45 40 29 | 56 60 64 56 59 | 3.6 6.3 4.3 3.8 3.7 3.4 3.7 | | •• |
| R-19 2 3 4 5 6 9 | *2508 245 196 98 89 153 166 102 *127 | 110 82 57 42 96 124 | 103 73 47 42 81 107 22 | 94 67 34 37 62 51 19 | 6 13 5 19 56 3 | 7 6 10 15 17 45 | 6 4 2 7 12 33 35 | 93 1 2 8 8 5 12 21 | ••• | 3 | 440 36 32 23 20 21 15 10 23 | 7500 7000 7000 8000 13000 | 6.3 6.9 6.5 6.1 6.3 6.3 4.9 4.7 6.0 | 699 66 45 32 22 29 94 53 35 | 48 37 52 53 39 46 43 | 3.2 3.7 4.3 2.3 3.3 2.8 2.0 2.7 2.8 3.8 | 3 | •• |
| 10 11 12 13 14 15 16 17 18 | | 59 86 50 57 51 50 51 50 51 60 51 40 | 54 54 57 50 50 50 50 50 50 50 50 50 50 50 50 50 | 42 67 49 3 4 2 | 12 10 11 11 11 11 11 11 11 11 11 11 11 11 | 59 77 18 46 51 34 | 5 5 6 15 40 46 34 35 | 3 1 3 5 4 | 1 1 | 7 | 45 14 25 | 6000 6500 8000 6000 6000 8000 7000 | | 20 | 45 46 57 52 50 39 50 | 3.2 4.2 3.9 4.4 3.6 | 1 | •• |
| R-20 | | 153 | 2 1435 | 1363 | | | | | 12 | | | | | | | 4.6 | | |

Reading, Pa.

Table 2.—CHARACTERISTICS OF HOUSING UNITS, BY BLOCKS: 1960—Con.

| | | | | All housis | ng units | by condit | ion and p | lumbing | | | | | Оссі | pied hou | sing units | | | |
|--|--|---|---|--|---|---|---|--|---|---|--|--|---|---|---|---|--------------------------------------|---|
| D 1 1 | | | | Sound | | | Deteri | orating | | i | Ov | ner occupi | ed | Rer | ter occup | ied | | |
| Blocks within census tracts | Total popu- lation | Total | Total | With all plumb- ing facil- ities | Lack- ing some or all facil- ities | Total | With all plumb- ing facil- ities | Lack some facil With flush toilet | or all | Dilap- idated | Total | Average value (dollars) | Average num- ber of rooms | Total | Average con- tract rent (dollars) | Average number of rooms | Occu- pied by non- white | or more per- sons per room |
| 2 3 4 5 6 7 8 9 10 | 165 181 256 67 166 90 199 134 | 58 58 80 23 59 30 32 40 50 | 55 53 70 21 55 30 32 27 40 | 55 53 70 21 53 30 32 27 40 44 | 2 | 35 10 2 4 | 35 10 24 | | 0 | ••• | 40 40 65 44 25 24 38 | 7500 6500 6500 8500 8500 5500 7000 7000 5500 | 6.9 6.3 6.8 7.1 5.7 5.6 6.7 6.1 5.6 | 16 15 12 7 14 4 | 553 54 53 57 60 49 | 08800 44555 5 · · · · 66 | *** *** *** *** | 2 2 4 2 1 |
| 12 13 14 15 16 17 18 20 | 125 179 103 186 152 159 130 239 203 | 8922191392 6544865 | 458 550 550 441 82 67 | 45 636 48 47 48 40 79 67 | 8 4 3 1 1 3 | 3 1 6 10 1 | 3 16 8 1 | 2 | | *** | 31 38 23 51 35 45 56 68 59 | 7500 7000 7500 7000 6000 5500 5500 7000 7500 | 6.4 6.2 7.4 6.4 5.2 5.6 5.7 6.2 7.1 | 16 28 17 11 18 4 5 12 | 51757949 4942 4544 51 | 40889 · 0 · 4 · · · · · · · · · · · · · · · · | | 21,2252222 |
| 22 23 24 25 26 27 28 29 | 241 126 129 147 155 177 137 109 374 | 73 44 45 47 54 35 37 | 71 37 39 43 44 52 34 37 | 71 39 38 44 52 34 37 58 | 5 | 2 6 4 1 3 1 1 20 | 25 3 1 3 1 1 9 | | 1 | 1 | 66 30 35 39 37 47 31 33 89 | 6500 4500 6000 5500 6500 6000 9000 9500 6000 | 6.2 5.6 5.4 5.4 5.0 6.9 | 7 13 7 5 10 7 4 4 | 40 32 33 29 42 46 | 5.9 5.4 5.1 5.2 5.1 5.9 | 1 | 3 1 2 3 3 1 1 |
| R-21 2 3 4 5 6 7 8 | *3829 200 209 183 61 95 189 143 230 | 1236 74 66 53 21 31 65 580 49 | 871 74 66 52 21 31 17 16 11 | 838 71 652 21 31 15 16 | 33 3 1 | 330 1 1 44 35 62 36 | 273 1 1 38 32 47 34 | 29 1 3 11 | 28 5 4 | 35 | 921 459 459 25 25 452 55 41 | 6000 8000 7500 6500 7500 6500 5500 7000 4500 | 6.0 7.0 6.9 6.3 5.3 6.2 6.7 4.8 6.0 | 287 29 17 20 12 6 15 26 25 8 | 43 46 55 54 48 48 47 33 | 4.7 3.8 4.1 5.3 4.4 4.3 3.8 5.1 6.0 | 18 | 55 • 24 2 1 4 5 4 2 |
| 10 11 12 13 14 15 16 17 18 | 131 **57 **117 129 118 114 102 144 120 68 | 43 14 34 43 37 30 49 35 22 | 40 14 29 41 33 27 32 13 | 39 14 28 37 37 33 27 31 10 | 1 4 4 4 | 3 4 3 2 4 3 13 15 7 | 2 3 3 3 3 9 11 7 | 1 1 4 4 | 1 | 4 | 40 92 22 31 36 32 29 31 17 20 | 7000 8500 7000 4500 5500 6500 6500 4500 | 6.59 7.15 5.26 6.72 6.65 5.6 | 2 5 11 13 7 5 | 47 46 37 33 42 39 | 4.6 4.6 4.5 5.1 6.6 | 1 2 7 | 22221541 |
| 20 · · · 21 · · · · 22 · · · · 23 · · · · 24 · · · · 25 · · · · 26 · · · · | 306 254 245 169 121 18 134 | 96 78 73 55 38 6 50 | 69 58 53 43 31 32 28 | 64 53 53 42 31 32 | 5 5 | 27 20 20 10 7 1 | 20 13 16 10 7 1 | 1 | 5 7 3 | 2 9 | 73 62 64 46 35 5 | 4500 4500 6000 5500 5000 | 6.1 5.8 5.6 5.5 5.4 5.4 | 19 13 8 9 2 1 3 | 46 40 47 33 | 4.9 5.5 5.5 4.3 | 1 3 | 5 5 4 |
| R-22 2 3 4 5 6 7 8 | *3195 193 57 18 **86 111 102 120 54 | 1028 74 16 8 31 41 32 44 13 | 752 72 14 8 31 41 32 36 | 675 72 14 8 25 39 32 32 6 | 77 6 2 4 | 225 2 2 8 6 1 | 157 2 1 | 47 | 21 | 51 | 588 49 11 2 12 27 28 20 6 | 5500 6000 7000 8000 7000 5500 5000 | 6.3 5.8 6.5 7.1 7.4 5.4 5.2 | 396 21 4 19 12 3 24 7 | 41 41 49 52 41 42 46 | 4.2 3.8 3.6 3.8 3.8 4.3 5.3 | 118 | 77 4 3 |
| 10 12 13 14 15 16 17 18 | 104 230 271 76 132 77 102 94 94 | 31 89 100 24 45 24 36 30 38 | 18 80 81 16 44 23 32 28 25 | 16 47 73 16 44 22 31 26 25 | 2 33 8 1 1 2 | 13 9 18 8 1 2 11 5 | 11 3 5 8 1 2 2 10 | 2 6 12 | 1 | 1 1 1 2 | 14 43 39 17 35 17 20 25 23 | 4500 5000 5000 6500 7000 5000 5500 5500 6500 | 6.0 6.4 5.8 6.1 7.1 6.3 5.9 6.2 7.0 | 16 44 56 6 7 14 5 | 44 42 46 50 40 | 4.57 4.00 3.86 4.41 5.41 5.41 5.41 | 2 | 5 7 3 1 |
| 20 21 22 23 24 25 | 271 168 618 20 94 2 | 65 49 173 5 32 | 41 26 53 27 | 39 25 44 24 | 9 | 24 23 85 3 1 | 22 22 53 3 | 19 | 1 13 | 35 2 4 | 51 36 75 3 23 | 5000 4000 4000 5000 | 6.2 5.6 6.5 6.6 | 13 11 90 2 5 | | 4.1 5.5 4.7 5.4 | 11 7 66 1 2 | 25 25 1 |

Table 2.—CHARACTERISTICS OF HOUSING UNITS, BY BLOCKS: 1960—Con.

| | | 1 | | All housin | ıg units | by condit | ion and p | umbing | | | | | Оссі | ipied hou | sing units | | | |
|--|--|--|---|---|---|---|---|--|---------|-------------------|---|--|---|--|--|--|--|---|
| Blocks | m | | - | Sound | | | Deteri | orating | | | Ow | ner occupi | ed | Ren | ter occup | ied | | 1.01 |
| within census tracts | Total popu- lation | Total | Total | With all plumb- ing facil- ities | Lack- ing some or all facil- ities | Total | With all plumb- ing facil- ities | Lack some facil With flush toilet | or all | Dilap- idated | Total : | Average value (dollars) | Average number of rooms | Total | Average con- tract rent (dollars) | Average number of rooms | Oceu- pied by non- white | or more per- sons per room |
| -23 2 3 5 6 7 8 9 | *3324 175 217 164 112 200 186 107 135 227 | 1138 76 96 81 44 63 78 30 38 | 815 44 67 77 34 50 41 15 31 45 | 736 36 62 66 34 46 37 14 30 41 | 79 8 5 11 ••• 4 1 | 263 22 29 4 8 13 32 12 4 | 152 14 9 3 12 7 11 32 | 95 8 20 1 2 1 25 1 | 16 | 60 10 2 5 3 3 6 | 591 222 25 18 20 37 25 31 38 | 6000 5000 6500 8500 7500 8000 6000 7000 6500 | 6.5 6.0 6.7 6.5 7.2 7.1 6.4 6.3 7.3 | 499 50 59 59 21 24 45 5 | 46 56 44 50 44 48 42 34 | 3.4 3.7 3.7 3.7 3.1 3.1 5.8 5.5 | 84 10 1 1 6 10 4 | |
| 11 12 13 14 16 17 18 19 20 | 232 72 *160 **215 151 *141 211 *191 128 300 | 74 26 43 68 40 43 66 66 49 86 | 47 15 42 63 35 35 47 30 39 60 | 14 39 61 33 33 44 29 24 51 | 51322.3159 | 25 9 3 5 3 15 29 8 22 | 19 4 3 1 14 19 3 13 | 6 5 5 2 1 5 3 | 52 5 | 2212.74724 | 43 15 19 40 29 32 44 26 56 | 6000 5500 8500 6000 5500 6500 5500 5000 50 | 6.5 6.7 6.3 6.7 6.5 6.1 5.8 | 31 11 23 27 9 9 21 20 22 28 | 44 50 42 34 30 64 57 | 4.8 4.8 5.9 6.6 4.5 2.4 4.5 2.4 | 7 2 5 5 9 3 6 | |
| -24 2 3 4 6 7 8 | *2275 **169 227 *238 142 235 76 234 *201 | 808 72 86 78 45 68 29 73 85 23 | 725 68 82 66 39 61 29 63 82 21 | | 65 4 6 1 6 1 3 2 15 2 | 65 1 4 6 1 7 10 3 | 51 13 5 7 | 9 | 5 | 18 3 6 5 | 387 15 37 40 22 41 21 43 21 | 6000 9500 7500 6500 6000 5000 7000 5500 7000 6000 | 6.7 7.7 5.2 7.1 6.5 6.9 6.7 6.1 6.7 | 386 548 349 20 27 6 29 636 | 46 57 45 44 39 48 38 45 44 | 3.8 3.9 3.9 3.0 5.0 5.0 3.8 5.0 | 43 1 3 13 6 | |
| 10 11 12 13 | 233 #98 240 51 51 | 94 42 81 13 19 | 69 38 81 12 14 | 70 12 | 5 7 11 ••• | 21 + 1 5 | 18 2 1 5 | 2 2 | 1 | | 38 20 48 11 13 | 5500 5500 6500 6000 5000 | 6.6 6.6 7.4 9.4 5.9 | 45 16 31 2 5 | 50 45 36 | 3.9 3.4 3.7 4.6 | ч ••• ч 1 | THE PERSON NAMED IN COLUMN |
| 1 2 3 4 5 6 7 | *3467 *88 265 309 139 65 7 173 158 23 | 1147 29 68 111 42 27 2 65 43 | 72 30 22 65 33 | 26 48 47 28 22 57 | | 282 1 16 29 12 5 | 179 1 13 8 4 4 | 59 9 3 1 | 12 5 | 71 | 5 24 22 5 1 43 22 18 • 38 35 35 | 5000 5500 4000 4500 5500 6500 | 6.4 5.5 6.1 5.7 5.3 5.6 7.1 7.7 | 567 55 155 56 19 8 •••• 23 5 | 42 45 48 35 38 41 45 45 | 4.0 6.2 6.3 4.4 4.6 4.9 4.0 5.4 | 219 1 19 42 3 4 12 | |
| 11 12 13 14 16 18 20 21 | 44 87 60 **110 54 *152 88 129 95 | 22 19 20 62 45 57 | 24 35 22 | 19 3 14 17 49 24 34 22 | 3 3 6 | 17 | 9 | 2 3 6 2 | 7 | 6 1 13 | 7 8 9 8 7 | 6500 4500 5000 3500 6000 7000 | 5.0 6.0 6.1 6.4 4.4 4.6 6.5 7.7 | 15 30 12 10 12 54 43 47 | 43 38 48 39 49 | 3.9 3.9 3.1 | | |
| 23 25 27 28 29 31 33 | 114 127 91 *80 49 49 73 37 274 | 44 37 30 17 13 21 8 | 37 35 28 12 15 | 33 31 19 10 15 8 5 5 5 5 | 9 2 | 111 7 2 2 2 3 3 6 | 10 5 2 2 3 3 3 2 | 1 | 1 1 2 1 | 14 2 10 | 12 20 17 11 6 | 3500 6500 5500 7000 3500 4500 5500 4500 | 6.7 6.6 7.2 7.1 6.5 6.0 7.0 8.7 5.7 | 12 22 19 18 11 4 6 | 36 45 39 36 38 42 | 5.2 4.3 3.5 2.3 3.4 5.2 | 3 11 5 4 4 | |
| 35 39 40 41 | **8 83 109 **158 | 32 | 22 | 2∥ 20 | 2 | 10 | 8 | | | ••• | 18 19 21 | 4000 6000 4500 | 6.6 6.5 7.1 | 6 13 | 45 | 4.6 | 3 | 1 |
| R-26 3 4 5 6 7 9 10 | 3010 9 13 33 135 385 220 373 75 | 12 12 13 14 15 16 10 10 10 10 10 10 10 | 15 5 140 8 | 12 12 1 50 1 140 8 107 7 87 | 1 | 1 | 1 | ••• | | 1 | 37 111 6 8 1 1 | 14500 16500 20000 14000 | 5.9 5.9 6.0 5.5 | 786 1 46 124 106 84 29 | 93 82 32 56 | 4.6 4.5 3.3 4.9 | | |
| 13 14 15 16 | 5.20 441 361 111 | 123 + 82 5 96 | 8: | 2 82 6 96 | | | ••• | ••• | ••• | ••• | 1 | ••• | ••• | 122 80 96 28 | 52 53 52 | 4.6 5.4 4.5 | 3 | |

Reading, Pa.

Table 2.—CHARACTERISTICS OF HOUSING UNITS, BY BLOCKS: 1960—Con.

| | | · | | All housi | ng units | by condi | ion and p | lumbing | | | i | | Occi | ipied hou | sing units | | | |
|--|--|---|---|---|---|------------------------|------------------------------|--|--|------------------|---|---|---|-------------------------------------|---|--|--------------------------------------|---|
| | | | | Sound | | | Deteri | orating | | | Ov | vner occupi | ed | Rer | iter occup | ied | Γ | T |
| Blocks within census tracts | Total popu- lation | Total | Total | With all plumb- ing facil- ities | Lack- ing some or all facil- ities | Total | With all plumbing facilities | Lack some facil With flush toilet | king or all ities No flush toilet | Dilap- idated | Total | Average value (dollars) | Aver- age num- ber of rooms | Total | Average con- tract rent (dollars) | Average number of rooms | Occu- pied by non- white | 1.01 or more per- sons per room |
| R-27 5 6 7 8 9 10 11 | **576 27 255 **62 31 23 23 26 20 34 | 172 7 17 14 10 9 8 | 170 7 17 14 10 9 8 7 | 170 7 17 14 10 9 8 7 | ••• | 2 | 2 | | | | 168 7 17 ••• 14 9 8 8 8 | 29000 38000 34000 33000 25000 28000 28000 32000 36000 | 6.9 9.1 7.7 6.6 6.3 5.9 7.0 | 2 | | | | 2 |
| 13 14 15 17 18 | 49 40 51 **48 74 13 | 15 12 16 15 23 | 15 12 15 15 23 5 | 15 12 15 15 23 5 | ••• | 1 | 1 | ••• | *** | ••• | 13 12 16 15 23 5 | 19000 22000 15500 35000 33000 37000 | 6.2 6.7 6.4 7.0 7.3 6.0 | 1 | ••• | ••• | *** | 1 |
| R-28 1 2 3 4 5 6 7 8 | 1571 11 15 3 6 1 33 2 2 41 | 532 4 8 2 1 12 12 16 | 519 | 510 | 9 | 10 | 8 | | 2 | 2 | 450 | 12000 12500 13000 | 5.6 4.5 5.0 | 70 | 57 | 4.4 | | 22 |
| 10 12 13 14 15 16 19 | 4 15 46 17 43 35 44 30 25 | 2 8 15 16 10 11 14 10 9 | 15 16 10 11 14 10 9 | 16 16 10 11 14 10 9 | 2 | | | | | *** | 14 14 10 11 14 8 | 11000 14500 14000 13500 15000 14000 12000 | 4.8 5.19 5.4 5.5 5.4 5.4 5.4 6 | 2 | 0.0 | | | 1 |
| 22 24 28 35 35 36 37 39 | 119 2 67 18 100 10 58 82 89 44 | 37 1 22 8 36 21 30 29 | 35 22 8 35 35 21 30 29 | 32 8 32 10 21 30 29 | 3 | 1 | 1 | | 2 | ••• | 29 20 8 23 21 27 24 | 10000 9500 5500 12500 14500 15000 | 5.5 5.5 5.8 5.9 6.1 5.5 6.2 | 7 2 12 | 53 41 64 | 5.3 4.0 4.3 | | 1 |
| 41 43 44 45 46 48 49 50 | 63 119 62 7 16 3 24 3 127 | 20 33 19 4 6 1 12 12 34 | 20 33 19 6 | 20 33 19 6 12 31 | | | 3 | | | | 19 30 19 6 | 15000 11500 15500 6500 16500 | 5.5 5.7 5.7 4.8 7.2 5.2 6.7 | 1 3 5 3 2 | 58 | 4.0 | | 1 |
| 53 54 55 56 | 38 45 14 31 | 15 15 4 13 | 15 15 13 | 15 15 13 | ••• | ••• | ••• | • • • | *** | ••• | 5 12 ••• 6 | 11500 | 6.8 6.1 5.3 | 9 3 ••• 6 | 59 70 | 4.2 | ••• | 1 |
| R-29 3 4 5 6 7 8 9 | *2969 99 95 83 124 159 88 9 6 | 881 33 39 27 40 56 31 2 2 | 780 33 35 27 38 51 28 | 773 33 35 27 38 51 28 | 7 | 86 4 1 3 3 | 65 | | 17 | 15 | 710 22 32 20 37 30 22 | 9000 11500 10000 10500 10000 8000 10000 | 5.9 6.0 6.2 6.4 7.0 6.0 | 155 11 6 7 3 26 9 | 57 58 56 56 56 81 57 | 4.5 5.5 4.2 3.9 4.4 4.4 | ••• | 35 |
| 12 13 14 15 16 17 18 21 | 96 112 112 62 56 56 11 6 | 30 33 34 23 18 16 9 2 2 | 20 23 32 23 18 16 6 | 19 23 32 23 18 16 4 | 2 | 10 10 2 | 6 10 2 | 3 | | | 27 31 28 16 14 14 3 | 7000 7000 11500 11500 10000 9000 | 5.7 5.8 6.0 5.4 5.6 | 3265421 | 58 | 4.8 | ••• | 1 |
| 23 25 | 74 106 | 16 27 | 16 27 | 16 27 | ••• | ••• | ••• | ••• | ::: | ::: | 16 23 | 13500 10000 | 6 · 2 5 · 5 | *** | ::: | | ::: | 3 |

Table 2.—CHARACTERISTICS OF HOUSING UNITS, BY BLOCKS: 1960—Con.

["Total population" contains no persons in group quarters unless preceded by asterisk: one asterisk (*) denotes less than 10 percent; two asterisks (**), 10 percent or more]

| | | | | All housin | ng units | by condit | ion and p | lumbing | | | | | Оссі | pied hou | sing units | | | |
|--|---|---|---|---|---------------------------|-------------------------------|------------------------|-------------------------|---|------------------|--|--|---|---|-------------------|------------------------------|---------------------|------------------------------------|
| | | | | Sound | | | Deteri | orating | | | Ov | vner occupi | ed | Ren | iter occup | ied | | Ī |
| Blocks within census tracts | Total popu- lation | Total | Total | With all plumb- | Lack- ing some | Total | With all plumb- | Lacl some facil | | Dilap- idated | Total | Average | Aver- age num- | | Average con- | Aver- age num- | Occu- pied by | 0r more per- |
| | | | Total | ing facil- ities | or all facil- ities | TOTAL | ing facil- ities | With flush toilet | No flush toilet | | lotal | value (dollars) | ber of rooms | Total | rent (dollars) | ber of rooms | non- white | sons per room |
| 26 27 28 29 31 32 36 37 | 51 369 58 59 59 59 59 59 59 59 59 59 59 59 59 59 | 19 125 15 17 125 17 125 15 15 15 16 17 17 17 18 18 18 18 18 18 18 18 18 18 18 18 18 | 17 122 10 14 10 14 10 14 10 14 10 14 10 14 10 14 10 14 10 10 10 10 10 10 10 10 10 10 10 10 10 | 17 12 10 14 10 8 34 21 44 12 | | 2.575506.6 | 1.362515.6 | | 1 | 1 | 16 10 10 12 7 16 9 13 27 20 40 | 10000 11500 11500 7500 9000 5500 8000 9500 6000 11500 9500 | 6.1 6.1 5.3 5.7 5.8 5.40 5.3 5.8 | 3 1 5 6 2 1 3 2 7 7 1 3 . | 40 | 3.8 4.7 5.3 5.4 | | 1 1 1 1 2 •••• 1 |
| 41 42 43 45 46 50 | 79 60 9 107 49 50 3 | 25 18 1 26 16 17 | 24 18 26 16 17 | 23 18 25 16 17 | 1 | *** | | *** | *** | 1 | 22 17 20 16 16 | 7000 7000 7000 5000 5500 | 6.9 5.8 6.1 6.1 4.9 | 2 1 6 | *** | 5.5 | *** | 3 |
| 52 53 54 55 56 58 59 | 16 17 1 27 2 28 32 **211 | 6 5 1 8 1 7 9 | 5 2 5 6 8 | 5 2 5 6 8 | | 1 3 2 1 1 | 1 1 1 1 3 | | 2 | 1 | 4 2 6 7 9 | 11500 10500 10000 | 5.2 5.9 5.3 | 2 3 2 2 2 2 2 2 2 2 2 2 2 2 2 2 2 2 2 2 | | 5.3 | | 1 1 |