U.S. CENSUS OF HOUSING: 1960

Series HC(3)-374

CITY BLOCKS

Beaumont, Tex.


Prepared under the supervision of WAYNE F. DAUGHERTY, Chief Housing Division




U.S. DEPARTMENT OF COMMERCE Luther H. Hodges, Secretary

BUREAU OF THE CENSUS

Richard M. Scammon, Director (From May 1, 1961) Robert W. Burgess, Director (To March 3, 1961)







BUREAU OF THE CENSUS

RICHARD M. SCAMMON, Director (From May 1, 1961)
ROBERT W. BURGESS, Director (To March 3, 1961)

A. Ross Eckler, Deputy Director
HOWARD C. Grieves, Assistant Director
Conrad Taeuber, Assistant Director
Morris H. Hansen, Assistant Director for Statistical Standards
Charles B. Lawrence, Jr., Assistant Director for Operations
Walter L. Kehres, Assistant Director for Administration
Calvert L. Dedrick, Chief, International Statistical Programs Office
A. W. von Struve, Acting Public Information Officer

Housing Division-

WAYNE F. DAUGHERTY, Chief
DANIEL B. RATHBUN, Assistant Chief
BEULAH WASHABAUGH, Special Assistant
MILTON D. LIEBERMAN, Chief, Coordination and Research

Decennial Operations Division—Glen S. Taylor, Chief Electronic Systems Division—Robert F. Drury, Chief Field Division—Jefferson D. McPike, Chief Geography Division—William T. Fay, Chief Population Division—Howard G. Brunsman, Chief Statistical Methods Division—Joseph Steinberg, Chief

Library of Congress Card Number: A61-9347

SUGGESTED CITATION

U.S. Bureau of the Census. U.S. Census of Housing. 1960. Vol. III, City Blocks.
 Series HC(3), No. 374.
 U.S. Government Printing Office, Washington, D.C., 1961.

For sale by the Superintendent of Documents, U.S. Government Printing Office, Washington 25, D.C. or any of the Field Offices of the Department of Commerce - Price 35 cents.

Beaumont, Texas

Table 1.—CHARACTERISTICS OF HOUSING UNITS, FOR THE CITY: 1960

Subject	Number	Percent	Subject	Number	Percent
All housing units	39,004	100.0	Occupied housing units—Con.		
CONDITION AND PLUMBING			COLOR		
Sound	28,035	76.5 71.9 4.6	WhiteNonwhite	26,170 9,515	73.3 26.7
Lacking some or all facilities. Deteriorating. With all plumbing facilities.	6,555 4,090	16.8 10.5	PERSONS PER ROOM	an dan	ete a
Lacking some or all facilities	2,465 2,329	6.3 6.0 0.3	f.00 or less	30, 833 4, 852	86.4 13.6
Dilapidated	2,607	6.7	AVERAGE NUMBER OF ROOMS		
Occupied housing units	35,685	100.0	Owner occupied	5.4 3.7	•••
TENURE			VALUE AND RENT		
Owner occupied	21,660 14,025	60.7 39.3	Average valuedollars_ Average contract rentdollars_	11,600 54	

NOTE.--On the map for Beaumont approximately 2,220 blocks are identified.

Table 2.—CHARACTERISTICS OF HOUSING UNITS, BY BLOCKS: 1960

				All housin	ng units	by condit	ion and p	lumbing					Occ	upied hou	sing units	ı		
	i			Sound	7		Deteri	orating			Ov	vner occupi	ed	Rer	iter occup	ied		
Blocks within census tracts	Total popu- lation	Total	Total	With all plumb- ing facil- ities	Lack- ing some or all facil- ities	Total	With all plumb- ing facil- ities	Lac some facil With flush toilet	or all	Dilap- idated	Total	Average value (dollars)	Average number of rooms	Total	Average con- tract rent (dollars)	Average number of rooms	Occupied by non- white	1.01 or more per- sons per room
8-1 1 4 5 6 7 8 13 14	4038 27 114 238 79 383 73 12 5	1152 7 40 61 23 114 25 3	874 40 20 73 22	811 4 32 33 19 65 21	63 7 1 8	164 14 16 3 27 2	88 13 10 1 10 2	13	63 1 5 1 15	114 2 4 5 14 1	838 5 27 36 17 71 12	9500 9500 5500 6500 6500 7000 11500	4.9 5.2 4.0 4.8 4.9 4.7 5.3	202 2 7 16 3 27 10	57 49 49 34 63	4.4 4.7 4.1 5.0	198	205 2 8 23 4 22 4
16 17 18 20 21 24 24 28	3 98 35 263 263 696 9	1 28 12 11 60 162 206 2	28 10 9 12 160 161	28 10 9 6 160 143	6	2 2 16 2 23	225	1	10	32	24 8 9 41 143	12000 12500 9000 5000 13500 7500	4.9 5.3 5.3 4.3 4.4 	1 4 2 14 13 31	24 92 51	3.9	52	4 1 1 21 19 42
29 30 31 32 35 36 37	28 24 ••• 9 22 34 92 18 21	8 8 6 2 5 9 2 7 5 6 1	8 3 6 9 23 5	8 36 39 23 45	1	2	3 2 			1	65 5 8 21 3	9500 8000 11000 12000 11500 8500	4.4 5.8 5.1 5.2 5.2	2			1	1 1 2 1 1 1 1 1
39 42 43 45 45 46 47 48 49	10 26 14 23 14 12 8 8	1 7 4 6 4 3 2 2 11	7	6	1	1					5	7000	5.4 4.8	1				1
51 57 58 59 63 64 65	29 10. 21 22 69 28 37 28 7 16	9 4 6 8 19 8 10 6 2 4	7 5 7 18 6 10 2	7 5 7 18 6 10 1	1	1 1 1 1 1 1 2 2 4 4	1 1 2 2 2 2 2 2 2 2 2 2 2 2 2 2 2 2 2 2	· · · · · · · · · · · · · · · · · · ·	1	1	3 6 5 17 7 9 1	11500 10000 21000 13000 11500	4.8 5.0 6.1 5.4 4.8	5	39	4.2	1	1 1 1 2 1

Table 2.—CHARACTERISTICS OF HOUSING UNITS, BY BLOCKS: 1960—Con.

		******		All housin	ng units	by condit	ion and p	lumbing					Occi	apied hou	sing units	· · · · · · · · · · · · · · · · · · ·		
				Sound				orating			Ov	ner occupi	ed	Ren	ter occup	ied		1.01
Blocks within census tracts	Total popu- lation	Total	Total	With all plumb- ing facil- ities	Lack- ing some or all facil- ities	Total	With all plumb- ing facil- ities	Lac some facil With flush toilet		Dilap- idated	Total	Average value (dollars)	Average number of rooms	Total	Average con- tract rent (dollars)	Aver- age num- ber of rooms	Occu- pied by non- white	or more per- sons per room
72 73 74 75 76 78 79 81 82	35 6 54 62 3 25 34	10 17 23 19 11 10 4	7 11 5 4 3	6:22:43:6:	3	10 55 3	1 3	2	10 2 2	2 2 8	6 6 6 6 29	4500 3500 7000 9000	4.7 4.6 4.1 4.3 5.3 5.3	2 4 2 3	57		12 13	.2 5,7 7,1 1,2 1,1
83 84 85 90 91 93 94	156 79 71 1 6 21 3 14 3	25 18 1 4 4 3 4	31 24 16	31 24 16	•••	8 1 1	•••	1		1	21 16	9000	5.25	1	***	•••	***	10
B-2 2 3 4 5 7 8 9 10	2948 138 176 77 111 34 87 18 8	850 42 48 27 34 10 30 6	771 37 48 20 29 10 19 6	771 37 48 20 29 10 19 6		60 3 6 5	59 3 6 5		1	19 2	699 31 47 20 21 6 16 4	14500 13500 21000 11000 15000 8500 14500	9494684 · · ·	112 6 6 11 4 10 1	80 56 42 46 50	4.6 4.3 4.7 4.4 4.2		66 .4 **** 2 2 2 3 .1
12 13 14 15 16 17 18 19 20	7 64 143 51 306 51 24 158 66 65	2 20 45 14 90 12 6 49 22 15	17 37 14 82 12 6 48 22	17 37 14 82 12 6 48 22	***	3 8 7	3 8 7			1	16 32 12 75 12 6 46 20	16000 13000 14000 13500 16000 16000 14500	55.8155.45 55.855.55 55.555.55	3 10	78 	4.6	.,1	1 2 2 6 2 1 2 2 4 2 2
22 23 24 25 26 27 28 30 31	71 132 134 111 170 164 54 260 36 170	23 31 37 27 46 44 17 67 10 50	23 31 36 27 46 39 16 66 9 35	23 31 36 27 46 39 16 66 9 35		1 4 1 1 1	1 4 1 1 1			1 4 2	21 28 34 26 35 15 58 9 36	15000 14500 15000 13500 13500 12500 14000 15500 13000 12500	002-405-55555555555555555555555555555555	13 2 1 9 7 2 6 1 12 3	112 79 70	5.3 5.0 4.8		100 44 33 33 55 400 60 20
8-3 1 2 3 4 5 6 7 8 9 10 11 13 15 16 23 25 26 27 28 29 30 31 32 33 34 35	*7242 3 102 18 164 **56 68 180 27 5 22 75 22 75 20 9 76 85 29 81 72 58 88 111 113 59 21 36 151 43 43 43 43 43 43 43 43 43 43	2081 2 37 46 8 17 55 9 3 7 23 22 23 22 13 29 31 35 15 60 10 36 9 9 18	1875 30. 40 19 44 3 3. 77 19 68 27 24 22 13 35 15 60 10 36 9	1858 39 1 9 44 3 22 678 7 24 22 678 31 35 60 36 9 18	17	172 5 5 8 10 6 6 6 6 6 6 6 6 6 6 6 6 6 6 6 6 6 6	156 55 44 38 76 6	2	1	34	1752 28 444 40 40 6118 6117 24419 135 228 3445 6611 7 244 19 34 9 34	19500 9000 12500 4000 11500 12500 21000 20000 21000 21000 21000 24000 27000 24000 24000 24000 24000 24000 24000 24000	8 · 2 · 2 8 5 1 · · · 5 9 · · · 7 5 9 6 7 8 20 7 6 0 0 8 4 6 2 5 5 5 · 5 · 5 · 5 · 5 · 5 · 5 · 5 · 5	210 55 10 10 40 40 11	78 57 66 106	3.3 3.9 3.4 5.2	41	140 140 11 1 1 1 1 1 1 1 1 1 1 1 1 1 1 1
37 38 39 40	30 91 92 45	12 26 29 13	12 26 29 13	12 26 29 13	•••	• • •	•••	***	•••	•••	11 26 26 11	24000 25000 21000 22000	5.9 6.4 6.0 6.5	 3 2	***	•••	•••	***

Table 2.—CHARACTERISTICS OF HOUSING UNITS, BY BLOCKS: 1960—Con.

	T			All housi	ng units	by condi	tion and p	olumbing			Ī	······································	Occ	upied hou	ising units	•		
Blocks				Sound	r		Deteri	orating			0,	wner occup	ed	Rei	ater occup	ied .	Ţ	1.01
within census tracts	Total popu- lation	Total	Total	With all plumb- ing facil- ities	Lack- ing some or all facil- ities	Total	With all plumb- ing facil- ities	some	king or all ities No flush toilet	Dilap- idated	Total	Average value (dollars)	Average number of rooms	Total	Average con- tract rent (dollars)	Average number of rooms	Occu- pied by non- white	or more per- sons per room
41 42 43 44 45 46 47 48 49	44 31 47 36 46 54 38 58 43	13 14 15 14 17 13 12 15 10	12 12 15 14 17 13 12 15 10	12 12 15 14 14 13 12 15 10	3	1 2	1	0 0 0 0 0 0	1		13 9 15 12 13 12 15 10	18000 26000 22000 24000 24000 16500 19500 23000 21000	6.8 7.1 6.8 7.0 6.5 6.2 6.1 5.9	1	•••		1	1
52 53 54 55 56 57 58 59 60	30 101 92 32 36 213 3 28 11 209	10 25 26 8 12 55 1 8 3	10 25 26 8 12 55 8	9 25 26 8 12 55 8	1			•••	•••		9 22 26 8 9 49	23000 18500 21000 26000 22000 13500	6.2 6.0 5.8 6.9 6.7 5.2	25	72	5.2	2	3 1 2 1
62 63 64 65 67 68 69 70	122 35 57 26 70 90 45 20 56	36 6 18 10 20 25 11 8 10	24 6 17 8 2 11 6 3	23 6 17 8 2 11 6 3	3	10 1 2 18 10 5 2	7 1 2 17 10 5 1	1	2	4	31 14 7 15 23 9 4	17000 17000 15500 8500 12000 8000 	5.4 4.3 5.1 5.4 6.3 4.7	4 2 3 2 5 2 2 1 4		*** *** *** *** *** *** *** *** ***	10	452142225
72 73 75 76 77 78 79 80 82	2 59 8 168 11 25 64 23 3	1 13 3 52 3 10 25 10 2	2 47 4 16 10	47 47 4 16 10		5 6 6	5 6 6	1	1	7	28 5 16 6	3500 22000 10500 15000	5.3 5.7 4.4 4.2 6.0	5 20 5 8 3	23 69 49 48	4.0 4.5 2.4 3.0	13	5
84 85 86 87 88 90 91 92	*129 34 10 .6 31 229 13 2	45 11 4 2 1 10 71 12 2	30 11 2 70 12	30 11 2 70 12		14 8 1	8 1			1	27 10 2 58 4	17000	5.4	8 2	34	4.1		6 1
101 102 103 105 107 108 109 110	2 28 7 4 2 16 4 2 6	1 9 1 1 1 4 1 1 5	6	3		3	3				8	15000	5.1					1
113 114 115 116 117 120 121 123 126	17 5 3 10 18 17 3 5	5221 1334 11	2	2		3	2		1		4							
B-4 2 3 4 5 6 7	*4072 **91 133 76 75 66 2 37 543 123	1228 13 42 29 22 21 21 10 150 38	1216 13 41 26 22 19 10 150 36	1212 13 41 26 22 19 10 149 36	1	7	7			2	1081 3 33 19 19 18 9	22000 16000 14500 14000 13500 20000 25000 14000	6.2 5.8 5.3 5.3 5.3 5.8 6.3	104 8 6 9 3 2	89 80 76 81	4.8 5.0 4.8 4.6		28 2 3
10 11 12 13	42 35 41 98	12 10 11 33	12 10 11 33	12 10 11 33				•••	• • •		12 10 11 27	12500 14500 14500 13500	5.0 5.2 5.2 5.6	3	•••	***	•••	***

Table 2.—CHARACTERISTICS OF HOUSING UNITS, BY BLOCKS: 1960—Con.

				All housi	ng units	by condit	ion and p	lumbing					Оссі	pied hou	sing units		-	
Blocks	_			Sound			Deteri	orating			Ow	ner occupie	ed.	Ren	ter occup	ied		1.01
within census tracts	Total popu- lation	Total	Total	With all plumb- ing	Lack- ing some or all	Total	With all plumb- ing	some	king or all ities No	Dilap- idated	Total	Average value	Aver- age num- ber	Total	Average con- tract	Aver- age num- ber	Occu- pied by non-	or 'more per- sons
				facil- ities	facil- ities		facil- ities	flush toilet	flush toilet			(dollars)	of rooms		rent (dollars)	ol rooms	white	per room
14 15 16	152 70 191	51 20 60	51 20 60	51 20 60	•••	• • •	•••	• • •	•••	•••	43 20 56	13500 17000 17500	5.8 6.1 5.9	6	79	4.8	•••	***
17	30 25	11	11	11	• • • •	• • •	•••	•••		•••	11	13000	4.9 5.8	,	•••	4,0	• • •	
19 20	88 75	20 23	20 23	20 23	•••	•••	•••	•••		•••	20 22	27000 32000	6•4 6•7		•••	***	.,.	1
22•••	50 50	1 15 14	15 14	15	•••	•••	:::		:::	• • • •	14	23000	6•4 6•8	1 1		•••	• • • •	1
24	61 27	7	7	14	•••	• • •	•••		•••	•••	13	33000	6.7		•••		•••	•••
26 27	22 34	8	8	8	•••	• • •		• • •	:::	•••	7 8	30000 39000	6•0 8•0	1	• • • •	•••	• • •	***
28	51 47	15 14	15 14	15 14	•••	:::	•••	•••		•••	15 13	32000	6•1 7•0	• • •	:::	• • •	• • •	· i
30	118 96	33 32	33 32	33 32	•••	• • • •	***	•••		•••	30 29	34000 14000	6.9 5.6	2	:::	•••	• • •	.2
32··· 33··· 34···	117 122 58	32 48 22	32 47 21	32 44 21	3	1	1 . 1	•••	•••	•••	31 37 20	16500 18000 14000	6.1 6.2 5.9	1 6 2	•••	3,2	.1	:::
35···	157 92	58 22	57 22	57 22	•••		1	•••	•••	•••	48 22	19000 29000	5.9 6.6	4	•••	•••	. • • •	***
37••• 38••• 39•••	45 87 68	12 21 18	12 21 18	12 21 18	• • • • • • • • • • • • • • • • • • • •			• • •	•	***	10 21 18	39000 32000 30000	7+0 6+9 6+8	1				1
40 41	50 12	13 3 10	13	13	•••	• • •	• • •	• • •	•••	• • •	13	34000	6.9			•••	• • •	
42	44 18	6	10	10	•••	:::	:::	• • • •	•••	•••	10	34000 29000	6.7 7.8		:::	•••	•••	:::
46	43 41	14 10	14 10	14 10	•••	•••	•••	• • •	•••	•••	13 10	29000 37000	7•6 7•5		•••	•••	•••	•••
47 48 49	28 38 37	12 15 13	12 15	12 15	***	• • • •	•••			***	10 13	33000 27000	7.5 7.1	1	:::		•	•••
50	65 43	22 11	13 21 11	13 21 11	***	1	1	• • •		• • • •	12 19 8	23000 19500 12000	6.3 6.9 5.8	1 2 3	.,.	•••	.,.	1
52 53	135 62	45 16	45 16	45 16	•••	• • •			• • • • • • • • • • • • • • • • • • • •	• • • •	35 12	14500 17000	5.8	93	98	5,4	• • •	2
54 55	47 39	16 17	16 17	16 17	:::	:::	:::	•••	•••	•••	15 15	21000 20000	6.4 6.7	1	•••	***	•••	:::
56 57	40 41	13 12 9	13 12 9	13 12	***	•••	•••	•••	•••	•••	13 10	21000	6.4 7.3	2		•••	• • •	•••
58 · · · 59 · · ·	21 20	6	6	6	***	• • •	•••	• • • •		•••	7	21000	5.7	3	•	•••	.1.	•••
B-5	*3345 149	1054 45	926 38	918 38	8	97 6	77 6	18		31 1	661 31	14500 12000	5.5 5.0	303 13	77 75	4.0 4.5	91	99 .7
2··· 3··· 4···	50 22 22	14 7 7	14 5 6	14 5 6	***	2 1	.2	• • •		•••	14 4 6	11500 17000	5.1 5.2	3			, . , .	1
5	34 74	9 20	9 16	9	• • • •	•••		•••			9 17	20000	5.6 5.1	;		•••	• • •	
7 8	22 74	6 19	5 12	5 12	•••	7	7	***	•••	1	5 13	24000 15000	5.8 5.8	1 5	69	4.6	• • • • • • • • • • • • • • • • • • • •	
10	35 51	9 15	9	9 11	•••	4	•••	•••	•••	***	13	19500 14500	6.0 5.6	1	•••	•••	•••	•••
12	75 65	23 24	18	9 18	•••	14 6	14 6	• • • •	•••	•••	17 17	10500 10000	5.4 5.0	6 5	54	3.7 4.0	***	.1
14	47 32 76	14 8 19	13 7 19	13	•••	•		•••	:::	1	13	17500	5.0 6.1		:::		•••	2
15 16 17	129 45	31 12	27 7	19 27 7	•	4 5	4 5	• • •		• • •	18 27	16500 17500 11000	5.9 6.6 5.1	1 4 4		***		***
18	69 57	19 19	19 19	19 19			•••	•••	•••	***	8 19 17	17500 17500	5.6 5.4	2	•••			
20	66 111	18 29	18 29	18 29	•••	•••	•••	•••	•••	•••	18 28	17500 14500	6•2 5•3	•••	:::	:::	•••	1 4
22••• 23••• 24•••	141 85 29	38 27 14	37 27 14	37 27 14	•		1	•••		• • •	35 25	12000 13500 15000	5.3 5.3 5.3	2			•	
25	63 54	18	18 17	18 17	•••	• • •	•••	•••	• • •	•••	13 18 17	16500	6.0				• • •	***
27 • • •	32 56	14 18	14 13	14 13	• • • •	• • • 5	5	•••	•••	•••	13 12	16500 10500	5.6 6.1	4 5		5.0	:::	1 3
30	149 43	43 13	42 13	13	•••	1	•••	•••	•••	•••	13	16000	5.7		157		•••	
31··· 32··· 33···	44 40 35	13 12	13 12 9	13 12 9	•••	• • •	•••	•••	•••	• • •	12 12 9	15000 22000 24000	6.0 6.8 6.4			***	•••	***
34	27 86	9 28	9 26	9 26	•	2	•••			• • •	9 20	26000 17500	6.8		91	4.8		***
36	**92 14	19 4	14	14	• • •	5	3	2		• • •	14	9000	5.1	4		:::	.7	1
38	112	1 29	15	15	•••	8	4	2	2		16	6500	4.4	9	44	4.0		10
40	44	12	7 [4	3	3	1	2	•••	2	6	5000	4.7	5		3.8	[11	•

Table 2.—CHARACTERISTICS OF HOUSING UNITS, BY BLOCKS: 1960—Con.

				All housi	ng units	by condi	ion and p	lumbing					Осс	upied hou	sing units			
				Sound			Deteri	orating			Ov	vner occupi	ed	Ren	ter occup	ied		1.01
Blocks within census tracts	Total popu- lation	Total	Total	With all plumb- ing facil- ities	Lack- ing some or all facil- ities	Total	With all plumb- ing facil- ities	some	king or all ities No flush toilet	Dilap- idated	Total	Average value (dollars)	Average number of rooms	Total	Average con- tract rent (dollars)	Average number of rooms	Occu- pied by non- white	or more per- sons per room
41 42 43 44 45 48	*119 62 21 275 61 60 290	32 13 7 109 21 47 120	13 3 3 105 21 46 120	11 3 1 105 21 45 120	2	13.4	1	1	•••	6 4 2	21 8 6 7 20 3	5000 3500 3500 8000 19500	5-1 4-6 4-3 3-4 5-7	9 4 1 83 1 36 78	29 67 144 67	3.9 4.0 4.0	30 12 7 4	8 6 2 17
B-6 2 3 4 6 7 8 9	*9101 20 69 28 23 22 9 60 32 25	2764 9 22 8 8 6 7 20 11	2353 2 13 4 4 3 4 9 4 3	2339 2 13 4 4 3 4 9 4 3	14	345 7 9 3 3 3 2 7 6 3	323 7 9 3 3 3 7 6 3	19	3	66 1 1 1 4 1 2	2165 3 17 7 4 6 4 14 8 7	9500 11500 9000 10000 10500 7000 8500	5.0 5.1 5.0 5.5 5.1 4.7	479 4 5 3	77	5.0	83	248 1 2
11 12 13 14 16 17 18 19	22 28 64 73 177 155 162 122 16 25	10 8 22 21 50 47 49 34 8	9 7 20 21 48 47 49 34	97 20 21 48 47 49 34	•••	1 1 2	2			•••	5 6 18 20 45 44 44 31	10000 9500 10500 9500 9500 9000 11500	5.4 4.2 4.6 5.4 4.7 4.7 4.5 4.6 5.6	4 1 3 1 4 3 5 2	72	4.6		3 5 4 3 3
21 22 23 24 25 26 27 30	150 135 85 29 114 110 68 73 81	37 38 27 8 34 29 20 20	37 38 26 8 34 29 20 17 23	37 38 26 7 34 29 20 17 23	1	3	3				34 35 20 8 30 26 18 17 20 8	13500 11500 10500 11000 11000 11000 11000 10500 11000	5.4 5.2 4.8 4.9 4.9 4.8 4.9 4.8 5.5	1 2 4 3 2 1 2	0 0 0 0 0 0 0 0 0 0 0 0 0 0 0 0 0 0 0			5 2 3 2 3 3 1 3 2
32 33 34 35 36 37 38 40	30 31 29 33 33 16 19 34 29	9 9 9 9 6 7 10 12	8 9 9 9 6 7 9 12 13	8 9 9 6 7 9 12 13		1	1				97 8 8 6 5 8 6	9500 7500 11000 8000 6500 8500 8500 6500 9500	4.8 5.1 4.9 4.7 5.2 5.0 4.5 5.5	1 2 1 2 1 2 3 7	64	4.3		1 1 2 3
42 43 44 45 47 48 49 50	29 18 6 28 **48 30 28 21 32 26	12 4 8 19 9 9	10 66 4 7 5	10 66 64 7 5 9		25 25 22 1 24	2522124			8 3 1	6 7 12 8 8 6 9	7500 7000 8000 6500	4.5 4.6 4.6 5.0 5.0 3.8 4.7	3 1 6 1 1 3 3	57	3.2 		1 1 1 2
52 53 54 55 57 58 60	21 38 36 31 28 11 18 25 35	6 13 12 8 7 4 8 8 10	6 13 12 7 7 8 7 9	6 13 12 7 7 8 7 9		1	1				4795 55.58 58.58	8000 7500 8000 7500 10000	5.0 5.6 5.8 5.2 5.9 5.0 4.6	2 5 3 2	49	3.6		1
62 63 64 65 66 67 68 69 70	27 20 18 32 155 20 35 32 19 32	9 8 8 11 47 9 12 7 10	9 8 8 11 24 7 6 3 7	9 8 11 24 6 5 7 10	1	19 1 2 8	17 12 7	1	1	4	9 6 6 34 7 11 6 4	8000 8500 7500 7500 6500 7500 10000	5.3 4.8 5.2 4.7 4.4 4.8 4.0 4.7	2 1 5 12 6 2 2	65	3.6 3.4 3.2	9	1 6
72 73 74 75 76 77 78 80	23 19 39 22 37 77 29 107 163	10 8 14 7 13 22 8 28 43	10 7 14 7 11 22 8 28 43	10 7 14 7 11 22 8 28 43	•••	2	2	0 0 0 0 0 0 0 0 0 0 0 0 0 0 0			6 7 10 7 11 20 7 23 42	7500 9500 8000 7500 9500 10500 10000 11000	5.0 5.1 5.6 5.0 5.6 5.0 4.9 4.9	3 3 1 1 5	94	4.2		3 4 5

Table 2.—CHARACTERISTICS OF HOUSING UNITS, BY BLOCKS: 1960—Con.

	T			All housi	ng units	by condit	ion and p	lumbing					Оссі	pied hou	sing units		L	
Blocks				Sound			Deteri	orating			O۷	ner occupi	ed	Ren	ter occup	ied		1.01
within census tracts	Total popu- lation	Total	Total	With all plumb- ing facil- ities	Lack- ing some or all facil- ities	Total	With all plumb- ing facil- ities	Lac some facil With flush toilet	or all	Dilap- idated	Total	Average value (dollars)	Average number of rooms	Total	Average con- tract rent (dollars)	Average number of rooms	Occu- pied by non- white	or more per- sons per room
81 • • • 82 • • • 83 • • • 84 • • • 85 • • • 87 • • • 88 • • • 89 • • • 90 • • •	141 64 112 55 59 62 22 30 87 229	37 17 28 17 18 18 7 8 24 65	35 16 28 15 18 18 6 8 24 63	35 16 28 15 18 18 6 8 24	****	1 1 2 1	1	1	S # 0 2 0 0 2 0 0 0 0 2 0 0 0 0 0 0 0 0 0 0 0 0 0 0 0 0 0 0	1	30 15 26 16 16 16 7 8 23 56	11000 10000 10000 9500 11500 10500 8000 8500 12000	5.1 4.7 5.0 5.1 5.3 5.5 4.7 5.3 5.3	6 2 2 1 2 2 2	. 87	4 9 2	0 0	7.133.1.111.17
91 92 93 94 95 96 97 98	27 35 237 48 30 33 22 27 38 63	8 11 53 15 9 14 8 9 13	8 7 13 10 6 10 5 7 9	8 7 12 10 5 10 5 7 9	1	27 5 3 4 2 2 3 7	22 4 3 4 2 1 3 7	1	0 0 0 0 0 0	13	6 5 37 11 8 10 5 9 10	9500 5000 5000 6000 5500 5000 8000 6500 7000	4.2 4.8 5.0 4.6 4.6 4.4 4.4 4.9 5.2	2 4 11 4 1 2 2 3 4	92	3.9	3 48 7 •••	2 17 2 1
101 102 103 105 106 107 108 110	60 40 67 82 95 117 82 67 57 68	17 11 18 24 27 35 25 22 19	11 7 15 24 27 35 25 22 17 21	11 7 15 24 26 35 25 22 16 21	1	5 4 3	543	5 P U 0	0 0 0 0 0 0 0 0 0 0 0 0 0 0 0 0 0 0 0	1	15 14 24 24 31 23 19 16 16	6000 9000 9500 11000 12000 12000 10000 10500 11500	3.9 5.0 4.6 5.2 5.0 5.3 4.7 4.9 5.2	2 2 3 3 2 2 2 2 4	0 0 0 0 0 0 0 0 0 0 0 0 0 0 0 0 0 0 0	000 000 000 000 000 000	1 1 0 0 0 0 0 0 0 0 0 0 0 0 0 0 0 0 0 0	2 2 3 2 1 1 1 1 1 1 1 1 1 1 1 1 1 1 1 1
112 113 114 115 116 117 118 120	21 98 71 209 28 78 43 47 60 20	6 22 24 62 7 23 12 16 31	5 22 24 62 7 21 9 11 17	5 22 24 62 7 21 8 11 17	1	1 1 2 5 14 2	1 2 5 14 2	4 0 0 0 0 0 0 0 0 0 0 0 0 0 0 0 0 0 0 0		1	3 18 18 53 6 21 12 11 12 6	12000 12500 12000 14000 11000 7000 7500 7000 10000	5.0 4.9 5.2 5.5 5.4 4.8 5.1 4.7	33 4 6 1 1 5 10	76	5.0 5.0 5.2 4.2		.5
122 123 124 125 126 127 128 130 131	72 45 81 50 20 62 71 68 76 86	26 15 34 15 10 18 21 22 24	23 15 14 8 8 9 20 22 24	23 15 14 8 7 9 20 22 24 22	1	20 7 1 8 1	20 7 1 8	1	0 0 0 0 0 0 0 0 0 0 0 0 0 0 0 0 0 0 0	1 1	19 8 15 7 5 15 20 17 20 22	9000 7000 8000 9500 7000 8500 10500 10000	5.0 5.0 5.1 4.9 4.8 4.7 4.8 4.8 5.1	67 15 8 22 1 5 3	47 57 57 60 84	3.8 3.4 4.3 5.1 4.6	# # # # # # # # # # # # # # # # # # #	1 2 2 1 2 1 2
132 133 134 135 136 137 138 140	79 58 24 32 57 60 54 33 82 69	26 19 6 10 17 22 15 11 22	15 15 6 9 8 17 10 8 22	15 15 6 9 8 16 10 7 22 22	1	11 4 1 9 5 5 3	11 4 1 9 5 5 3		0 0 0 0 0 0 0 0 0 0 0 0 0 0 0 0 0 0 0		13 17 6 9 5 12 6 8 22 19	9500 7500 8500 9500 6500 9500 10500 8500 10500 9500	5.1 4.8 5.3 5.8 4.4 4.8 6.2 4.9 5.2	11 1 12 7 8 2	44 43 65 71	3.8 4.3 4.0 5.1		2 1 3 3 1 2 1
142 143 144 145 146 147 148 150	85 84 129 37 44 63 9 162 49	24 24 34 14 20 2 49 11 26	24 24 32 13 13 16 38 9	24 24 32 13 13 16 36 9	2	2 1 2 2 2	2 1 2 2 2 2	2	2	1 2	22 23 26 12 6 13 30 9	9500 8000 11000 9500 8000 7000 7000 8000	4.8 5.1 4.8 5.8 4.5 4.5 4.5	2 6 1 8 7 17 2 8	53 53 57 55 55	4.5 4.4 3.9 4.2	1 4 5	2 2 6
152 153 154 155 157 158 159 160	81 67 63 79 91 42 44 73 56	22 22 18 20 26 12 13 32 22	22 22 17 11 24 12 10 21	22 22 17 11 23 12 10 21 14	1	2 3 10 8	1 8 2 3 7 8	1	•••	1	16 16 17 14 23 10 7 15 9	7500 7500 8500 10500 9500 9500 10000 8500 7000	4.3 4.4 5.6 5.0 5.4 5.1 6.0 5.0	6 5 1 5 1 1 5 15 15	68 66 56 80 49 65	4.2 4.6 3.8 3.8 3.4 4.1		4 1 3 2 1
B-7 2 3 4 5 6	*6242 49 45 270 58 65 34	1934 15 15 84 21 22 15	1467 11 11 81 21 21 15	1373 11 11 79 21 21 15	2	235 3 4 2	149 3 3 2	83	3 1 	232	904 13 11 73 18 16 12	9000 11500 12500 10500 11000 13000 11000	5.2 5.0 5.4 5.3 5.2 5.5	888 1 2 9 2 4 2	43 70	3.9	672	322 ••• 4 1

Table 2.—CHARACTERISTICS OF HOUSING UNITS, BY BLOCKS: 1960—Con.

****				All housin	ng units	by condit	ion and p	lumbing					Осс	apied hou	sing units			
				Sound			Deteri	orating			Ow	ner occupi	ed	Rer	iter occup	ied		1.01
Blocks within census tracts	Total popu- lation	Total	Total	With all plumb- ing facil- ities	Lack- ing some or all facil- ities	Total	With all plumb- ing facil- ities	Laci some facil With flush toilet		Dilap- idated	Total	Average value (dollars)	Average number of rooms	Total	Average con- tract rent (dollars)	Average number of rooms	Occu- pied by non- white	or more per- sons per room
7 9 10 11 12 13 14 15	214 84 111 470 17 91 133 38 45 253	57 26 23 108 4 27 39 12 12 74	56 22 17 104 ••• 27 39 12 12 24	56 22 16 100 27 39 12 12	14	1 3 5 3	13	1 1		1	52 26 22 94 26 31 10 11	11500 7500 7500 9500 10500 11000 13500 13500 7500	5.4.9 4.9 5.4.8 5.4.8 5.1	5 1 10 1 6 1 59	86 76 78	4.2 3.6 4.7	12 21 32 	3 4 11 23 1 5 1
17 18 19 20 21 22 23 25 26	47 24 62 *943 349 174 35 71 146	14 7 15 268 112 57 13 24 34	7 2 7 246 63 45 8 18 22	7 2 7 242 63 45 8 15 20	*** *** *** *** 32	6 3 6 16 29 12 5 4 6 3	4 2 6 13 24 10 3 1	21.3422352		20 20 20 6 3	10 5 11 50 65 24 10 20 24	5000 6500 8000 7500 9500 7000 7000 6000	4.7 4.5 5.0 5.0 5.1 5.7 5.3 5.4 4.7	3 2 4 201 36 28 3 2 9 8	38 46 61 81 37	4.5 3.7 3.9 3.4 3.8	13 7 14 30 37 13 22 33	3 1 5 40 17 14 1 4 12 7
27 28 29 30 31 32 34 35	71 116 125 115 37 350 58 55 39	23 41 53 47 8 89 20 18 17	20 38 51 47 7 88 19 18 16 23	20 37 30 45 6 86 18 18 16 20	21 21 2 1 2 1	3	3 3 1	1000 1000 1000 1000 1000 1000 1000 100		1	15 23 19 6 5 6 7 8 6	6000 8500 9000 5000 6000 6000 9000 6500 7500 7000	4.9 5.2 5.7 4.5 4.8 5.5 6.0 6.2 5.1	4 16 30 28 3 76 12 9 7	48 52 53 44 43 52 54 49	3.3 2.4 4.1 4.0 3.9 4.9 4.4 4.2	5 7 3 8 82 11	3 8 6 3 3 2 ••• 1 6
37 38 39 40 41 42 45 46 47	18 32 43 43 73 36 30 40 33	10 13 16 21 19 12 11 15 12	10 13 13 13 13 1 9 12 11	1 12 13 13 3 1 9 12 11	9	1 3 2 2	4 1 1 2 2	2	0 0 0 0 0 0	3 4 15 8	1 8 8 10 3 3 2 2 3	6500 9500 8500	5.3 5.3 5.7	8 5 8 16 9 8 8	32 47 36 31 56 53 49	3.1 3.6 3.6 3.4 3.9 3.8 3.9 3.5	9 6 3 15 12	1 1 7 1 1 3
48 49 50 51 52 53 55 56	2 37 38 36 52 42 60 44 53 46	2 12 15 18 23 17 18 15 20 28	9 11 13 11 3 4 11 14 20	8 10 12 9 3 4 8 11	1 1 2 2	22 5 1 2 1 5 5	2 1 1 1 1 5 5			11 2 11 12 14 3 1 3	56 66 85 135 5	6000 8500 9500 5500 5500	6.0 7.2 5.3 6.1 5.0 6.0 4.4	7 5 11 12 10 17 12 11	47 57 45 27 26 32 39 55	5.4 5.4 2.7 3.1 3.8 3.5 3.5	9 14 17 8	1 2 3 1 5 2 6
58*** 59*** 60*** 61*** 62***	58 *283 40 37 94	23 95 17 11 29	14 9 7 7 12	8 8 4 7 11	6 1 3	6 8 5 2 9	3 2 3 2 9	3 6 2	•••	3 78 5 2 8	7 16 7 7 8	9500 3500 4500 8500 7500	4.9 4.3 3.6 5.9 5.3	14 68 9 3 20	36 28 39 49	3.7 3.2 4.2 3.6	13 84 .8	28 1 2 7
5-8 2 3 4 5 8 9 10	*2425 583 85 *189 104 161 12 46 121 **70	728 182 18 54 19 54 3 12 32	374 107 18 39 12 30 ••• 9 16	294 86 16 28 9 20 5 12	80 21 2 11 3 10	249 53 14 7 24 15	73 18 6 3 6	157 19 8 4 16 2 7	19 16 2	105	417 120 17 31 17 35 ••• 10 24	5500 5000 8500 7500 4500 4500 4500 5500 6000	4.9 4.8 4.6 5.2 4.9 4.0 4.8 5.2	249 40 1 19 2 13	34 35 32 35 35	3.7 4.0 3.5 4.2	645 140 17 50 19 48 ••• 11 28 20	156 36 .7 11 10 9
12 13 14 15 16 18 19 20	*63 86 35 23 32 **41 57 70 67	23 23 6 8 11 18 22 38	7 8 1 5 7 2 3 14 1	7 7 1 5 5 2 3 13	2	7 10 3 1 3 6 3 28	5 1 1 1 1 2	2 10 2 2 4 3 28 4		9523 69592	14 6 4 5 5 4 5 17 4 8	5500 5000 6500 5000 7000	5.3 4.0 5.2 4.8 5.5 5.4	8 15 2 3 2 6 12 5 26 5	41 39 26 29	3.9 3.0 3.7 3.7 3.8 3.5 3.6	22 21 6 8 7 10 17 22 30 13	3 9 2 1 1 2 3 1 4
22*** 23*** 24*** 25*** 26*** 27*** 28*** 29***	31 51 190 111 61 19 52	12 14 53 37 19 8 16	7 6 32 18 14 1 5	7 4 19 18 14 1	2 13	5 4 15 7 5 3	1 1 3 2 2 3 2	4 3 12 5 3	•••	4 6 12 4 1	9 6 26 20 8 3 7	5500 7000 5500 5500 6500	4.4 6.0 4.8 5.0 5.9	3 5 24 16 11 4 9	26 31 54 40 23	4.0 4.5 3.9 4.2	12 11 50 36 19 7 16	2 4 14 4 3

Table 2.—CHARACTERISTICS OF HOUSING UNITS, BY BLOCKS: 1960—Con.

= = = :		 		All housii	ng units	by condit	ion and p	lumbing					Оссі	upied hou	sing units			*********
Б				Sound			Deteri	orating			Ov	vner occupi	ed	Rer	ter occup	ied		1.01
Blocks within census tracts	Total popu- lation	Total	Total	With all plumb- ing facil- ities	Lack- ing some or all facil- ities	Total	With all plumb- ing facil- ities	Lac some facil With flush toilet		Dilap- idated	Total	Average value (dollars)	Average number of rooms	Total	Average con- tract rent (dollars)	Average number of rooms	Occu- pied by non- white	or more per- sons per room
B-9 2 3 4 5 6 9	*4340 91 24 43 66 74 59 129 108 249	1358 27 7 13 25 20 19 39 35 61	993 23 7 13 25 20 18 31 27 27	934 23 7 13 25 20 16 24 20 24	59 2 7 7	239 3 1 7 6	117 2 1 3 2 5	119 .1 4 3	3	126 1 	572 16 2 11 22 18 16 27 25 33	7500 8000 9500 8500 9500 9000 6000 7000	55.55.55.55.55.55.55.55.55.55.55.55.55.	689 11 5 2 3 2 3 10 10 25	36	4.0 3.9 5.4 3.6 3.8 3.4	676 29 27	237 .7 .1 2 .7 .3 .20
10 11 12 13 15 16 17 18	53 205 30 43 31 41 21 29 13	21 58 8 14 15 15 12 4 13	15 51 8 9 15 13 9 8	8 47 8 9 15 13 9 8	74	65 5 2	3 5 2 2	6 2	•••	2	5 46 6 9 6 8 6 9	6000 8000 9000 8000 7500 10000 7000	05555555555555555555555555555555555555	14 12 2 4 7 5 3 2	48 56	3.3 4.5 3.6 4.0	19	5 2 2 2 2 .1
20 21 22 23 24 25 27 29	39 46 66 39 52 47 30 14 48 221	14 18 16 17 17 14 7 16 47	14 14 18 15 16 17 13 6 6 45	14 14 18 15 16 17 13 6 45	•••	1 1 1 5 1	1 1 1 2 1	***			10 77 73 5 8 7 3 4 2	8500 7000 8000 10500 10000	5.4 5.7 5.8 5.9 5.3	4 7 10 10 11 9 6 3 10 44		4.3 5.3 3.1 3.7 3.7 4.0 4.5	 11	1 2 1 1 2 2
31 32 33 34 35 36 37 38 39	704 57 72 40 11 48 47 31 26	165 15 23 16 4 14 23 14 9	134 7 17 6 13 22 14 9	127 6 16 3 13 22 14 9	7 1 3 	18 6 6 10 •••• 1 1	7 6 6 4 1 1 1 6	6	1	13 2	30 8 13 9 7 5 9 7 5	4500 7000 6000 6000 7500 8500 10500	4.7 5.2 4.4 5.4 5.4 5.2 5.2	126 7 9 7 ••• 7 9 7 4	39 40 28 31 53 58 52	4.44 3.44 3.44 4.06 4.1 4.7	149 15 21 12 	48 5 4 .2 .5 .5
41 42 45 46 48 50 55 56	24 **59 26 29 37 23 2 51 63 37	11 22 14 14 14 15 15	11 18 12 13 13 9 ••• 13 13	11 18 12 12 13 7	1 2	1 1 1 2 5	1 1 3 2	1 2 1		2	5 6 2 6 7 5 10 8 7	8500 7500 9500 4500 4500 8000	6.6 6.2 5.7 4.4 4.4 4.7 4.6 5.9	5 8 7 6 6 4 5 10	49 45 55 61 42 39	4.0 4.9 3.5 3.8 3.6 3.6 3.6	15	1 1 1 .1 3 .5
65 66 67 68 69 71 72 73	38 47 32 42 77 75 186 27 66 112	14 14 12 15 24 30 69 8 20 33	12 14 12 11 3 13 18 2 10 9	12 14 12 11 3 10 17 2 9	3 1	2 11 17 43 3 1	1 2 5 4 6	1 6 13 36 3	1	2 10 8 3 9	7587359378	5000 10000 8000 8500 7500 6500 7000	5.1 5.2 5.9 5.6 5.0 5.6 4.7 5.4	5 8 3 7 17 22 52 2 11 21	53 44 35 37 35 40 35	4.4 3.8 4.6 3.7 3.6 4.3 5.5	.8 14 27 61 5	3 4 1 3 5 6 13 2 4 10
75••• 76••• 77•••	72 27 *152	26 7 55	7 5 29	7 5 25	4	3 1 21	2 ••• 16	1 1 5	:::	16 1 5	3 5 21	12000 8000	6.6 5.0	21 1 31	28 46	3.8 3.1	24 6 35	5 2 11
8-10 2 3 4 5 6 7 8	*6099 56 50 45 *83 149 131 17 157 65	2505 28 19 8 32 44 41 8 62 17	1368 11 16 7 20 10 15 4 12 15	1064 11 16 7 18 7 5 1	304 2 3 10 3 3	797 17 3 1 12 27 2 3 28 2	451 3 3 1 4 4 1	346 14 8 23 1 3 27		340 7 24 1 22	485 3 3 2 12 5 3 3 8 6	8000 5000 6500 9000 6500	5.8 5.5 5.8 4.6 6.7	1637 22 14 6 16 37 37 5 48	46 36 48 42 48 30 30 29 32 41	35.13468 35.45 35.45 35.84 35.85	723 13 17 17 41 40 7 56	328 3 5 4 14 9
10 11 12 13 27 26 27 28	47 23 52 35 44 16 32 11 38 101	19 10 17 12 17 5 15 3 17	17 9 13 10 15 3 7	13 8 7 8 13 3 6	1 3 6	4 2 7	1 6	1 1 8 18		2 2 1	8 7 5 4 3 5 5 5 4 10	8500 12000 6000 4500	6.4 6.7 5.4 4.4 4.8	11 2 11 6 13 6	36 40 48 43 30 29	4.2 3.5 3.3 3.8 3.8 3.6 3.2	19 9 16 4 16 5	2 3 1 1 1 1 1 1 1 1 1 1 1 1 1 1 1 1 1 1
30	142	32 54	2 24	20	1 4	30 24	7	23 18	•••	6	7 4	4000	4.6	21 47	33 43	3.6 3.8	28 36	12

Table 2.—CHARACTERISTICS OF HOUSING UNITS, BY BLOCKS: 1960—Con.

				All housin	g units	by condit	ion and p	lumbing					Оссі	pied hou	sing units			
				Sound				orating			Ow	ner occupi	ed	Ren	ter occup	ied		1.01
Blocks within census tracts	Total popu- lation	Total	Total	With all plumb- ing facil- ities	Lack- ing some or all facil- ities	Total	With all plumb- ing facil- ities	Lacl some facil With flush toilet	or all	Dilap- idated	Total	Average value (dollars)	Average number of rooms	Total	Average con- tract rent (dollars)	Average number of rooms	Occu- pied by non- white	or more per- sons per room
31 32 33 34 35 36 37 38 39	30 **84 56 7 13 63 46 *54 54	5 21 12 4 4 26 16 19 20 40	1 10 9 17 10 6 12	11 6 9 11 10 3	6 3 12 8	3 9 3 9 6 11 8	2 2 3 2 6 4 4 3 3	1 7 7 7 8 27	•••	2	4 1 6 10 14	8500 7500 4000	6.0 6.4 5.1	5 16 10 18 4 4 20	51 34 37 28	4.8 3.6 4.8 3.3 4.0 3.7	18 16 18 20 37	3 6 5 2 1 1
41 42 43 44 47 48 50 51	51 **187 40 24 31 10 11 45 46 24	14 17 17 8 6 1 15 19	11 10 14 7 6	9 10 13 7 3 12 16 6	1 3	3 7 3 1 1 3	5 2 1 1 3 2	3 2 1	•••	2	4 6 5 5 2	6000 12500 11000 5500 6000	5.5 6.2 6.0 6.0 5.8	10 8 11 3 4 6 12	42 43 61 48	4.4 2.9 3.0 4.8 3.7	6 8 8 6 6 6 6 6 6 6 6 6 6 6 6 6 6 6 6 6	2 3 2 1 2 2
53 54 55 56 57 61 62 63	63 108 26 *86 **188 104 16 5	27 28 13 37 43 40 7 1 11	15 16 12 22 19 6 1	10 3 9 22 12 2 1	5 13 3 7 4	12 12 14 24 31 6	3 6 1 12 11 2 6	9 6 2 13 29		3	6 4 5 4 3 1	5000 8000	5.2 5.6 6.2	19 28 9 24 36 36 3 7 28	39 34 51 46 31	3.4 3.9 4.0 3.5 3.9 3.1 3.6 3.3	22 26 3 23 39	3 10 1 6 15 5 2
66 67 68 69 70 72 73 74 76	48 45 56 40 8 41 15 43 38	24 22 26 17 3 18 8 24 15	6 14 7 12 10 8 14 8	6 14 7 12 10 8 14 8	2	13 8 19 1 7 7 5	13 8 17 1 ••• 7 7 5	2		5 4 1 3 2 2	7 9 6 8 ••• 6 3 8 9	6500 7500 7500 6500 7500 7000	5.3 5.9 5.4 5.8 5.8	11 6 14 9 10 4 11 6	63 62 64 61 48 52	2.8 3.5 3.9 3.8 3.7 3.9 3.9		3 3 1 1 3
77 78 79 80 81 83 84 85 87	71 4 92 24 24 **65 95 40 **90	32 1 37 9 14 31 65 23 45	12 1 9 15 38 19	12 1 9 13 38 19 12	···· 2	20 8 1 15 17 4 13	1 20 8 1 13 17 4 10 2		•••	31 5 4 1 10	1 3 2 2 3	12500	5.8 7.2	24 31 7 6 24 38 13 28	55 68 54 54 62 59	2.9 2.6 4.6 3.7 3.5 4.5 3.2	19	8 2 1 3
88 90 91 92 94 96 97	32 52 41 37 7 19 33 **69 **62	2 7 16 30 21	16 21 15	5 4 16 21 14	····	2 11 10 2 2 8	1 10 2	2	•••	1 3 12 1 1 1 6	6 5 2 3 11 5	9500	5.5 5.0 4.4 6.9 7.0 6.1	7 4 12 12 13	48 55 53 79 58 71	2.9 3.2 3.7 3.4 4.0 3.3 4.0 2.9	2 1	3 2 1 2 1 1 1
100 101 102 103 105 106 107 108	4 3 2 10 18 55 **36 53 71 49	17 20 15 31 63	6 7 11 31 63	7 11 1	30 63	7 3	7 3	•••		111 6 1	3	:::	7-0		53 62 32 45 31	1.0 4.0 3.8 1.0 1.9	1	5 22 13
111 112 114 115 117 118 120 121	**27 33 12 30 10 35 25 7 17 28	3 5 6 28 17 13	12 1 27 4	12 1 27 4		13 13 14	5 4 13	9		7 ••• 5 1	1 1 3 	•••	9.0	6 9 2 20 12 5 3	71 121 53 90 	2.7 3.0 4.4 1.7 3.0	.1	1
123 124 125 126 127 128	**19 **26 67 **89 23 40 60	55 47 13 28	15 30 5	12 20 5	10 7	/26 17 6 16	6 13 17 6 7	13		14 2	3 4 3 6		6.8 6.4		25 54 51 38	3.5 4.0 2.2 2.5 1.7 3.8	2	2 2

Table 2.—CHARACTERISTICS OF HOUSING UNITS, BY BLOCKS: 1960—Con.

				All housin	ıg units	by condit	ion and p	olumbing			1000		Occi	upied hou	sing units			
			**	Sound			Deter	iorating		1	Ov	vner occupi	ed	Ret	ter occup	ied		Γ
Blocks within census tracts	Total popu- lation	Total	Total	With all plumb- ing	Lack- ing some or all	Total	With all plumb- ing	some facil	king or all ities	Dilap- idated	Total	Average value	Aver- age num- ber	Total	Average con- tract	Aver- age num-	Occus pied by non-	1.01 or more per- sons
				facil- ities	facil- ities		facil- ities	With flush toilet	No flush toilet			(dollars)	of rooms		rent (dollars)	of rooms	white	per
130 133 134 135 136 137 140 141	37 10 47 77 73 **65 **8 10 70 **109	16 3 14 34 37 33 4 26 22	6 14 34 36 33 26 20	5 14 31 35 25 25	1 3 1 8	8	8		•••	1	5 4 7 2 4	9000	7.6 5.4 5.5	10 26 28 24 	52 56 46 52 44 ••• 43	3.8 4.4 3.5 3.5 2.5 2.7 3.6		25 4 1
143 144 145 146	33 65 5 212	15 18 2 68	15 17 ••• 44	13 12 19	2 5 25	1	:::	•••		1 23	5 3 ••• 8	6000	5.4 5.1	8 13 54	50 38 32	2.6 4.4 2.9	26	1 4 21
B-11 4 5 6 7 8 9 10	*4099 79 55 59 19 504 4 55 30	1814 25 15 13 6 243 1 17 12 18	1762 25 15 13 6 243 ••• 17 12	1737 25 14 13 6 243 ••• 17 12 18	25	49	45	4	•••	3	707 10 14 11 6 8 ••• 15 11	18500 9500 24000 29000 16500 32000 21000 23000	6.5 4.6 7.6 5.3 6.5 6.3 7.2	858 11 2 175 2 1 1 2	80 64 77	4.0	27	48 3 2 12
12 13 14 15 16 17 18 19 20	41 63 32 41 43 42 1 53 9	14 20 11 14 15 16 2 20 3	14 20 11 14 15 16	14 20 11 14 15 16	•••						10 18 10 14 14 12 15	22000 11500 15000 25000 18500 24000 19000	6.7 5.2 6.3 6.9 6.2 7.2 7.3	3 2 1 2 3	73	3.1		1
22 23 24 25 26 27 29 30	47 32 3 14 57 57 29 22 54 66	12 12 3 6 25 18 20 10 13 25	12 12 6 25 18 20 10 13 25	12 12 4 25 18 20 9 13 25	2						11 5 3 16 13 12 7 12	12500 15000 28000 28000 25000 17000	6.2 6.6 5.9 7.4 8.3 7.9 6.8 6.0	1 4 3 7 3 4	79	4.1	2	.1
32 33 34 35 37 38 39 40	24 47 44 82 24 18 41 29 42 43	9 17 20 30 12 9 15 12 20	9 17 19 30 12 9 15 9 20	9 17 18 30 12 8 15 7 19	1 1 2 1	3	3		0 0 0 0 0 0		8 14 12 13 6 4 6 3 11	31000 24000 29000 9500	7.3 7.2 8.5 6.4 7.3 4.3 5.8 6.0	1 4 17 4 2 9 8 7	107 77 69 112	4.4 3.9 3.0 4.3	2	1 100
42 43 44 45 46 47 48 49 50	25 30 78 38 57 51 **80 153 158 138	8 12 38 19 20 18 28 100 88 64	7 12 37 19 20 17 28 100 88 64	7 12 37 19 20 14 28 100 88 64	3	1	1	1	000 000 000 000 000 000 000	***	3 7 11 10 19 12 17 1	12500 24000 21000 23000 12000	6.7 6.1 6.9 6.8 7.8 5.6	4 5 22 7 1 6 10 82 73 46	47 100 75 128 62 74 79	2.8 4.1 4.3 4.5 3.8 3.8 4.0 4.1	1	11 101
52 53 54 55 57 58 59 60	99 70 61 41 79 28 29 34 60 **19	34 26 29 18 40 14 10 13 31	31 25 23 18 38 14 10 13 27 6	30 25 22 18 37 14 10 13 27	1	315	3 1 5 5	2		1	25 18 16 15 4 4 4 6	18000 15000 13500 16000 14500	6.4 6.8 6.3 6.5 6.3	9 7 10 12 19 7 6 8 21	72 81 76 65 69 62 94 56 60 74	3.6 5.0 4.9 4.3 3.6 2.1 4.3 3.0 3.9	3	1
62 63 64 65 66 67 68 70 71	18 16 2 27 11 56 54 60 63 51	7 7 13 8 32 31 36 35 21 2	7 13 8 31 27 29 35 21	7 13 7 31 27 29 35 21	1	7 4 7	7 4 7			1	2 2 4 1 13 13 16 20 15	17000 12000 14000 15000 13500	5.6 6.0 7.3 5.9 5.8	4 7 5 12 9 6 13	92 60 81 82 76 98	5.0 4.0 3.8 3.8 3.8 3.6 4.7	****	1

Table 2.—CHARACTERISTICS OF HOUSING UNITS, BY BLOCKS: 1960—Con.

		<i></i>		All housi	ng units	by condit	ion and p	lumbing					Осс	upied hou	sing units			
				Sound			Deteri	orating		<u> </u>	Ov	vner occupi	ed	Rer	iter occup	ied		1.01
Blocks within census tracts	Total popu- lation	Total	Total	With all plumb- ing	Lack- ing some or all	Total	With all plumb- ing	some facil	king or all ities	Dilap- idated	Total	Average value	Aver- age num- ber	Total	Average con- tract	Aver- age num- ber	Occu- pied by non-	or more per- sons
				facil- ities	facil- ities		facil- itics	With flush toilet	No flush toilet			(dollars)	of rooms		rent (dollars)	rooms	white	room
73 74 75 76 77 78 79	9 7 1 81 28 36 56 59	3 2 44 42 15 28 28	44 12 15 25	44 12 15 25		3	3				9 4 11 12	15500 17500 18000	6.0 7.4	42 3 10 12 15	83 69 82	5.0 4.3 4.3 3.8	•••	***
81 82	8 16	7 12	7 12	6 12		:::	:::	•••	:::	•••	3	:::	•••	6		4.5	i	
83 84 85 86	**16 27 40	5 9 13 26	5 8 11 22	5 6 8 22	2 3	1 1 4	1 4	1	•••	1	1 4 3 2	•••		3 4 5 14	69	4.6 3.7	.3	1
8-12.s 1 2 3 4 5 6 7 8	*3329 27 **28 23 18 26 87 88 38 38	1389 9 13 17 5 20 52 44 21 16	1248 6 7 15 59 52 43 20	1185 6 6 13 5 17 51 40 20	63	73 3 5 2	52 2 5 1	21	•••	68	586 2 2 7 1 12 11 7 6	12000	6.0 7.1 6.5 6.2 5.4	640 6 3 5 4 16 32 24 11 8	75 75 64 81 88 77 90	4.1 5.3 2.0 3.7 3.6 4.2 3.3 3.9	142	86 1 2
11 12 13 14 19 20 21 23	**10 25 5 3 10 55 64 65 *79	1 19 3 1 3 28 41 33 29 36	19 28 41 33 29 36	19 28 41 32 25 34	1 4 2	0 0					13 14 20 11 20	13000 12500 10500 9000 9000	6.2 5.8 6.7 6.5	16 8 15 10 17	80 97 82 75 70	3.1 4.1 3.9 3.7 3.5 3.9	2 2	3
24 25 26 27 29 30 31 33	23 25 50 75 21 76 27 17 41 38	16 8 23 41 13 26 11 9	15 8 23 41 13 23 9 8 16	15 8 21 36 12 23 9 8 16	2 5 1	2 1 1	1 2 1 1			1	653928150 1504	7000	6.8 6.8 4.9 5.8	93 124 8 17 9 2 6 6	62 66 64 63 59 66 45	4.3 4.0 3.7 2.6 3.8 4.2 4.3 5.0	1	4 1 1 3 1
34 35 36 37 40 43 44 47 48	74 50 62 74 17 14 38 35 9	29 19 30 30 8 3 10 7 2	29 19 30 30 8	28 19 28 30 8	1	2	2	1		4 5	18 8 18 13 5	10500 13500 15500 16500 16500 7000	5.9 6.4 7.0 5.9 5.4 5.3 5.2	11 9 7 15 2	67 62 62 73	4.3 4.4 4.4 4.7	1 8 7	3 1 4 3
49 50 51 52 53 54 55 56 58	23 88 56 37 11 35 32 41 39	8 43 22 14 4 16 13 15 14 2	8 43 22 13 15 13 14 12	8 43 22 13 15 12 14 11	1 	1 1 2	1				6 15 13 8 3 5 6	13500 15000 15000	7.3 6.2 6.8 5.8 5.0 5.8	2 20 9 6 12 8 6 9	78 78 100 86 67 51 58	4.6 4.3 4.3 4.4 4.8 5.0 3.6		1 1 1 1 1 2
59 61 62 63 64 65 66 67	8 30 80 74 36 37 37 15 39	2 13 24 30 12 14 12 9 18	11 22 28 12 14 12 9 18	10 22 28 12 14 12 9 18 28	1	1 2 2	1 2 2			1	13 14 4 4 11 4 13	11000 12500 12500 21000 20000 10000	5.0 5.9 7.7 6.7 5.6	6 11 11 8 9 1 3 4	53 81 81 92 91	4.9 4.9 4.5 5.0	4	3 5 1
69 70 71 72 74 75 76 77 78 80	41 28 13 24 32 39 19 95 48 12 53	18 11 4 9 11 16 13 35 16 4 21	18 11 ••• 9 11 14 13 20 12 •••	18 11 9 11 14 13 3	17	2 11 3	2	9 2		4	7 6 4 10 8 5	13000 14500 10500	5.4 5.4 5.4 5.4 5.4 5.4 5.4	9 4 5 1 6 6 27 15	82 56 83 47 37 33	3.0 4.5 3.0 3.2 3.0	27 15	1 9 5

Table 2.—CHARACTERISTICS OF HOUSING UNITS, BY BLOCKS: 1960—Con.

				All housin	g units	oy conditi	on and p	umbing					Occu	pied hou	sing units			
				Sound			Deterio	orating			Ow	ner occupie	d	Ren	ter occup	ied		1.01
Blocks within census tracts	Total popu- lation	Total	Total	With all plumb- ing facil- ities	Lack- ing some or all facil- ities	Total	With all plumb- ing facil- ities	Lack some of facili With flush toilet	or all	Dilap- idated	Total	Average value (dollars)	Average number of rooms	Total	Average con- tract rent (dollars)	Average number of rooms	Occu- pied by non- white	or more per- sons per room
81 82 84 85 86 87 99	52 12 40 38 15 8 57 33 20	24 3 19 16 5 3 16 15 8 2	15 8	15 19 15 5 13 15 8	3	1	1	3		2	10 6 3 11 7 4	9000 10500 11000 11500	5.1.95.7	13 6 8 2 5 7 3	92 95 71	3.4 5.5 5.0 4.4 4.4	12	.2
91 92 93 94 97 98 99 100	24 51 22 8 22 6 21 17 25 41	11	19 7 	10 19 7		5	5		•••	5 7	4 13 2 7 5 8		5.8 5.4 5.2 4.6 4.5	2 2 3 3	93	5,0	.9	1
103 104 105	64 26 18	15 7 4		2	***	2	1	1	***	5	7		3.9		•••			2
B-13 6 7 8 9 10 12	5965 4 61 99 45 9 72 94 286	20 23 82	17 28 10 20 23 82	17 28 10 20 23 82	•••	210	194	12	4	33	1385 12 24 10 19 22 77	22000 22000 21000 19500 19500	5.3 5.4 5.5 6.8 5.7 5.7 5.6	7 3 1	96	4.1 5.0	.7	189
14 15 16 17 18 20 21 22	64 73 286 31 118 445 47 36	19 75 8 36 133 16	19 73 8 36 133 16 18 18	19 73 8 36 133 16 16	2	2	1	1	•••	•••	16 18 68 8 31 114 11 13 30	16500 16000 17000 17000 19000 30000 25000 21000	5.6 5.5 5.5 5.5 5.6 7.4 6.7 6.8	4 4 4 4 4 4 4 4 4 4 4 4 4 4 4 4 4 4 4	5	4.0	2	1 7
24 25 26 27 28 29 30 31	98 101 98 92	21 21 21 21 21 21 21 21	1 15 5 25 4 24 5 25 7 24 7 25 7 26	15 25 24 24 24 25 24 25 26				•••		1	25 25 24 24 24 24 24	24000 17500 16000 20000 15000 16500	5.5 5.6 5.5 6.0 5.5					
34 35 36 37 38 40 41 42	70 14 20 15 11 11 11 12	2 2 4 5 7 9 1 1 2 1 1 1	9 42	7 17 42 42 42 42 42 42 42 42 42 42 42 42 42	2	2			•••	2	36	9500 8500	4.6 5.0		2	4.7		•
44 45 46 47 48 50 51 52	2 1 1 1 14 1	8 1 0 5 4 5 8 7 9 1	4 5 2 7 3	7 2	7	2 2	5 5 2 4 7	2			2	3 8000	4.1	2	3 2 8 5 2	2.1	3	1
54 55 56 57 58 60 61 62	2 5 4 5 14 7	5 1 69 1 61 1 61 1 69 2 72 2 89 14	15 1 15 1 15 1 15 2 16 2 23 1 25 2	0 1 8 0 1 9 2 2 1 7 2	3 5 0 8 0 9 2 7	11	4 5 0 1 0 1 6	5			1 7 3 1 1 2 2 2	5	5.0 5.0 5.0 5.0 5.0 5.0 5.0 5.0 5.0 5.0	8 8 8 5 5 5	35323 8 5 5 5 5 5 5 5 5 6 6 6 6 6 6 6 6 6 6 6	4. 4. 5. 5. 5. 1.	508	1
64 65					3	1			1 ::			0 850 2 850				8 4. 9 4.	2	•

Table 2.—CHARACTERISTICS OF HOUSING UNITS, BY BLOCKS: 1960—Con.

				All housin	ng units	by condit	ion and p	lumbing			-		Occ	upied hou	sing units			
				Sound				orating			· Ov	ner occupi	ed	Ren	iter occup	ied		1.01
Blocks within census tracts	Total popu- lation	Total	Total	With all plumb- ing facil- ities	Lack- ing some or all facil- ities	Total	With all plumbing facilities	Lac some facil With flush toilet	or all	Dilap- i d ated	Total	Average value (dollars)	Average number of rooms	Total	Average con- tract rent (dollars)	Average number of rooms	Occu- pied by non- white	or more per- sons per room
66 67 68 70 71 72 82 84	106 5 18 22 51 27 60 4 21 2	32 25 8 14 7 15 1	18 5 7 9 4 8	18 5 7 9 4 8		14 15 3 7	13 1 5 3 7	1		1	26 5 5 12 7 11	8000 8500 6000 8500	4.9 4.8 4.4 4.8 4.7 4.9	5 2 1 2	47	4.0	1	1 2 2 6
85 86 87 89 92 93 94 95	6 35 35 48 44 8 27 19 23	2 12 11 14 18 2 8 4 7	12 11 14 18 8	11 11 13 18	1						9 6 12 11 6	11500 8500 10500 7000 8000	5.3 5.0 5.4 4.6 4.5 4.9	2 5 2 3		3.8		1 1 2
97 102 104 105 106 107 108 109	111 10 2 509 33 144 116 31	31 2 1 154 12 42 31 11 13	30 152 12 39 30 10	30 146 12 39 28 10	6	1 1 3 1 1	1	1	1	1	25 123 7 27 23 9	8000 10000 8000 11000 9000 13000	4.8 4.9 4.7 5.0 4.8 6.0 4.7	21 4 10 7 1	58 64 72	4.0 4.6 5.6		7
112	29 2	12 3	•••	9	•••			•••	•••	:::		•••	***		•••	•••	•••	•••
B-14 8 9 10 11 12 13 14	*2444 652 115 260 107 775 82 85 103	697 160 33 76 33 203 28 46 34	291 16 7 4 5 156 3 9 9	281 13 7 4 5 156 2 3 9	10 3	399 144 25 69 28 45 25 37 24	154 41 15 32 19 24 6 7 8	245 103 10 37 9 21 19 30	0 0 0 0 4 0 0 9 0 0 0 0 0 0 0 0 0 0 0 0 0 0 0 0 0	7	224 14 22 32 24 26 16 14 15 3	6500 4000 5000 5000 4000 4500 4500 8000	5.7 4.7 5.7 4.8 5.3 4.8 4.8 7	436 135 10 39 173 12 23 17 2	39 35 34 32 40 44 27 29 34	3.4 3.6 3.3 3.4 3.9 2.4 1.6 2.9	568 148 32 71 33 199 28 37 20	193 81 7 18 5 61 4 6 7
20 · · · 21 · · · · 22 · · · · 23 · · · · 24 · · · 25 · · · · 26 · · · · 29 · · · ·	44 45 30 40 25 28 6 **32	16 13 9 15 11 11 11 3	14 13 9 15 11 11	14 13 9 15 11 11	•••	2	2	•••			11 12 8 6 8 10	11000 11000 13500 11000 10500 11500	5.8 6.6 5.9 5.7 6.4 5.9	3 1 7 2 1	56	3.3	•••	1 1 1 1 1 1 1 1 1 1 1 1 1 1 1 1 1 1 1 1
8-15 2 3 4 6 9 10	*2676 *228 73 16 *137 66 123 **39 70 **237	965 68 21 10 41 15 34 6 25 66	462 32 1 7 7 	286	176 31 33 3	233 12 17 2 9 8 26	59 2 2 1	174 10 17 2 7 8 25		270 24 3 7 25 7 8 6 20 21	155	8000	5.7	663 67 21 3 33 15 34 4 25	37 32 35 32 33 33 33 33	3.2 3.5 3.9 3.5 3.5 3.5 3.2 3.4 3.5	491 65 21 6 38 15 34 4 23 57	182 18 6 1 9 8 12 3 7
12 13 15 36 37 40 41 42	54 73 **147 10 15 26 13 34 37	20 27 55 2 7 8 4 12 14	1 26 5 7 8 12 11	1 1 6 8 12 11 12	26 4	3 43 43 	1	43		16	5 2 8 8 8	6500 10000 6500 6500	6.8	13 22 37 2 6	34 35 37 55 55	3.3	15 22 36	5 10 15 2 1 5
44 47 48 50 52 54 56 57	38 54 30 **41 **** **160 **22 78 61	11 27 13 11 19 64 4 26 22	11 2 4 2 13	11 2 2 5	2 2 2 8 3	10 8 8 17	9 3 1 3	1 5 8 2 14 2		15 1 3 14 34 11	6 2	5500 6000	5.0	5 19 9 7 16 53	48 34 37 23 29 32 40 35	2.804.9	8 4 7 17 58	253 45 44
59 60 61 62	4 7 31 53	2 1 13 15	13 14	13 14	•••	1	•••		•••	:::	3	7000	5.6	9 7	62 49	3.7		i 2

Table 2.—CHARACTERISTICS OF HOUSING UNITS, BY BLOCKS: 1960—Con.

				All housir	ng units	by condit	ion and p	lumbing					Occi	ipied hou	sing units			
				Sound			Deteri	orating			Ow	ner occupi	ed	Ren	ter occup	ied		1.01
Blocks within census tracts	Total popu- lation	Total	Total	With all plumb- ing facil- ities	Lack- ing some or all facil- ities	Total	With all plumb- ing facil- ities	Lack some facil With flush toilet	or all	Dilap- idated	Total	Average value (dollars)	Average number of rooms	Total	Average con- tract rent (dollars)	Average number of rooms	Occu pied by non- white	or more per- sons per room
63 64 65 66 67 68 70 71	29 40 38 32 27 16 3 22 43	16 17 13 13 6 4 1 8 15	16 14 12 12 6 8 15	16 14 12 12 6	1	1	1 1 		•••	2	5 7 7 11 5	8000 5500 7500 7500 9000	5.4 5.3 5.0 5.1 6.0	77 75 22 11 3	53 46 65	3.4 4.3 5.2 4.2		2
73 74 75 76 78 79 80 81	34 37 14 42 16 44 71 8 55	19 23 11 16 8 14 22 4 31	19 19 9 16 7 5 13	19 14 9 16 7 4 5	5 1 8 4	5 3 6	4 2 5 3	•••	•••	14 6	7 4 1 7 3 1 4	8500	5.4 7.0	11 10 4 6 5 10 17 •••	60 54 46 45 40 38 33 35	2.8 4.0 3.8 5.2 4.4 3.1 2.6	23 35 23 17	3 6
B-16 2 3 4 5 12 15	**612 29 15 54 30 3 7 24 **33	434 19 5 35 34 1 7 35 46	7 4 25 1	135 7 4 16 1 3 10 47	137 9 21 36	140 12 1 10 33 7 11	16 2 1 4	123 10 1 9 29 6 11	1	22	18 6 4	6000	4.8	282 9 1 27 19 6 17 23	59 31 48 33 45 36 37 127	1.8 2.8 2.0 1.8 1.3 1.3	21	14 1 1 5 2
19 20 22 23 26 35 37 38	7 **6 1 20 1 5 46 8 14	20 1 32 1 5 21 14 14 6	5 5 14	17	15	14		14		21		•••	.,,	5 19 5 19 8 14	32 52 52 24 99 32	1.5 1.1 1.8 2.8 1.0 1.4 1.8	19	3
41 42 43 47 48 49 52 53	28 13 **124 7 17 2 4 4 **43	36 30 1 4 14 2 3	13	2	18 5 .11	13 25	1	13 25		•••	3			26 13 7	34 32 30	1.4	.,.	.1
8-17 2 3 4 5 6 7	*6136 1 41 95 75 191 29 111 151	1993 1 122 27 19 53 10 40 50 21	11 5 31 6 3	9 5 26 4 2 8	5 2 1	3 7 4 22 4 29 38	4 2 5 1 1 14	3 2 17 3 28	3	354 9 10 8 3	872 5 10 10 31 4 4 16	4500 6000 5000 5000	5.1 4.4 5.3 4.7 5.4	930 7 16 9 21 6 32 29	42 44 29 34 46 38 25 31	3.4 3.1 3.3 3.4 3.7 3.5 3.3 3.3	26 19 51 10 36 45	398 4 9 5 9 3 11 12
10 11 13 14 15 16 17 18	72 48 150 39 63 304 86 77 58 98	14 41 17 16 83 25 22 22 44	3 12 10 11 45 13 10 15	2 10 6 7 29 11 10 10	1 2 4 16 2 5	11 8 5 5 31 12 12 7 22	3 4 ••• 2 11 6 7 3 8	5 3 20 6 5	1	21 2 7	8 6 15 6 13 45 16 6 6	6000 4500 5000 4500 4500 4500 5000 5000	5.03550185 5.544455554	15 85 7 24 65 15 15 34	34 36 34 31 32 34 49 41	2.9 '3.0 3.2 3.1 3.4 3.8 3.6 3.3	39 12 15 79 22 21 20	2 4 21 4 6 3
20 21 23 24 25 26 27 28	132 55 175 294 *63	28 41 28 36 40 18 59 98	2 10 17 9 17 9 23 23	10 13 7 10 7 18 20 7	4 2 7 2 5	8 20 5 26 39 3	7 4 5 6 10 4 22 16 2	1 5 6 2 10 1 4 23	•••	18 22 19 3 4 10 36 13	2 8 9 12 14 12 16 31 37	9000 9500 5500 8000 11500 6000 7000 7000	4.57 5.12 5.12 5.12 5.12 5.14 5.14 5.14	5 17 28 16 19 27 1 22 51	38 41 42 32 32 68 44 38	3.2 3.6 3.4 3.2 3.5 4.2 2.9	24 37 28 33 38 17 53	6 9 6 10 3 8 20
30 31 33 34 35 36	25 297 218 73	102 102 54	26 26 32 17	25 25 20 5	1 12 12	42 10	15 5	6 26 14 1	1	17 2 34 3	5 1 25 32 9 17	7500 7000 7000 5000 4000	5.0 5.2 5.4 4.9 5.2	19 8 64 19 9 5	32 23	3.3 3.1 3.0 4.0 3.0	89 51 18	27 19 6

Table 2.—CHARACTERISTICS OF HOUSING UNITS, BY BLOCKS: 1960—Con.

				All housir	ng units	by condit	ion and p	lumbing					Оссі	upied hou	sing units		×	
				Sound			Deteri	orating			Ow	mer occupi	ed	Ren	ter occup	ied		1.01
Blocks within census tracts	Total popu- lation	Total	Total	With all plumb- ing facil- ities	Lack- ing some or all facil- ities	Total	With all plumb- ing facil- ities	Lack some facil With flush toilet	or all	Dilap- idated	Total	Average value (dollars)	Average number of rooms	Total	Average con- tract rent (dollars)	Average number of rooms	Occu- pied by non- white	or more per- sons per room
37 38 39 40 41 42 43 44 45	345 203 68 71 57 **27 54 44 68 78	100 59 24 61 17 11 21 14 22	27 27 13 1 4 5 8 3 17 14	26 22 7 1 2 5 7 2 15	156.2	28 25 10 35 8 4 13 11 5	10 9 3 4 7 2 10 4 4 1	18 16 7 31 1 3 7 1 2	1	45 7 1 25 2 2 2 2	49 31 9 8 5 6 6 10 8	4500 5500 5000 3500 7500 6000 4000 3500 6000 4500	4.6.0.8 5.8.6.8 5.5.5.8 5.5.8 5.6.8	45 25 12 20 11 3 15 8 10	36 33 43 29 42 ••• 43 34 51 40	3.4 3.2 3.0 2.8 4.2 3.7 4.1 3.5	87 55 20 28 16 7 19 14 2	30 12 7 7 4 ••• 1 2 4 5
47 48 49 50 53 54 57 58 59	52 25 51 19 35 50 56 *100	17 11 18 5 13 19 21 30 37 32	11 8 17 1 13 18 15 20 32	11 8 17 1 12 18 15 20 32 20	1	5 1 4 10 5 9	5 1 4 1 4 10 5 8			2	8 7 10 1 7 10 11 16 23 20	5000 8000 5500 9000 7500 6000 6500 7500 5500	5.0 4.7 4.4 5.7 5.0 5.5 4.9 5.7 5.8	9 3 7 4 6 5 8 11 13 7	50 48 53 42 67 47 54 54	4.3 3.4 3.5 2.8 4.4 4.3 4.5 4.1	11	1 2 1 2 1 4 3
60 62 63 64 65 66 67	53 80 53 55 43 13 44 81 43	18 24 21 17 17 7 16 26 15	14 18 15 16 14 3 15 13 8 12	13 18 15 16 14 3 15 13 7	1	263124	2 6 3 1 2 4 11 6 3	1		2 3 1 1 1 1 1	12 11 10 12 13 1 11 15 12 5	6500 7000 5500 6500 6000 7500 7500 3500	5.4 4.7 4.4 5.3 5.0 5.1 5.1 4.4	4 10 6 5 3 2 3 7	50 47 47 47 47	3.9 3.7 5.0 3.9	2	6 3 2 1 2 1 3 4 2
70 71 73 74 75 76	87 51 48 57 35 37 24	31 17 13 20 11 13 9	27 7 13 15 3 8 9	27 7 13 14 3 8 9	1	39 55 64	3 9 3 6 4	2	•••	1 1 2 1	22 9 10 12 5 13 3	6500 4500 4500 5000	4.9 4.7 4.4 5.0 5.1	8 6 2 5 5 • 5	49 34 55	4.6 4.2 3.4 4.0	•••	3 2 3 3 3 1 1
8-18 2 3 4 5 6 10 12 15	*5110 36 83 9 73 48 28 34 15 26	1852 23 61 4 26 13 40 22 8 9	956 11 15 19 13	781 1 2	175 10 13 19 7	532 10 25 17 4 20 9 8 3	314 1 10 4 7 8 4	216 9 24 7 13 1 4	2	364 2 21 8 9 1	414 1 1 	7000	5.0	1173 20 39 23 13 22 15 5	48 42 45 48 40 44 75	3.5 2.3 2.7 3.9 3.3 1.2 3.3 1.8 3.6	851 21 38 11 9 22	323 2 6 7 6 3 2
16 19 20 21 23 24 25 26	59 23 20 5 25 75 83 4 11 68	22 9 8 25 42 37 1 42 20	2 1 19 3	2 1 5 2	14	3 1 13 11 18	6 3 4	2 7 8 14		19 6 8 1 12 16	12 3 4		5.4	20 7 8 11 27 29	36 31 18 35 51 41	3.4 3.3 3.0 2.9 2.6 3.2	18 9 8 30 33	1 4 8
28 29 30 31 34 35 36 37	24 36 23 21 35 45 31 **183 77	13 14 5 22 15 24 39 16 3	6 1 1 22 8 9 2 16	6 1 1 22 8 8 1 16	1	7 7 7 5 7 7 17	7 7 7 3 6 4	1 3 17		.8 20	3 5 5 2 3 5		5.2	9 9 2 5 17 11 14 31 16	50 50 46 56 56 81 44 71	3.0 3.6 4.0 2.9 3.1 2.2 3.4 4.6	5 2 30 16	1 1 3 1 4 10 6
39	40 78 56 72 59 165 349 164 62 23	11 20 17 27 16 44 68 46 24	3 2 6 10 44 68 24 4	24 4	1 4	2 6 15 4 5 7 11 6	3 15 2 3 8 5	1 3 4 3 4 3 1	1	6 14 17 1 15 9	2 2 9 8 9 6 10 6	4500 4500 6000 5500 6000	5.2 5.3 5.2 4.8 4.9 4.7	7 15 6 12 7 42 68 37 14 5	22 37 65 59 52 106 47 43 34 46	3.3 4.0 4.8 2.6 3.9 4.7 3.8 2.6	17 8 19 16 42 68 43 24	9 26 12 4
50 51 52 53 54 55 56 57	25 27 4 32 5 22 142 86 209	11 12 1 12 3 8 50 67 73	8 10 5 8 6 9	5	4	2 1 7 44 24 38	2 1 6 44 15 27	1		1 1 34 23	1 9 9 16	11000	7.0 3.2 5.4	7 11 7 36 34 48	48 47 56 43 50 34	4.9 2.9 4.1 3.6 2.4 4.0	2	1 3 11. 6 17

Table 2.—CHARACTERISTICS OF HOUSING UNITS, BY BLOCKS: 1960—Con.

	<u>-</u>	·		All housir	g units	by condit	ion and p	lumbing				-10-11-11-1-1-1-1-1-1-1-1-1-1-1-1-1-1-1	Occ	upied hou	sing units			
51.1	}			Sound			Deteri	orating			Ov	vner occupi	ed	Rer	ter occup	ied		1.01
Blocks within census tracts	Total popu- lation	Total	Total	With all plumb- ing	Lack- ing some or all	Total	With all plumb- ing	Lac some facil	or all	Dilap- idated	Total	Average value (dollars)	Aver- age num- ber	Total	Average con- tract rent	Aver- age num- ber	Occu- pied by non-	or more per- sons
				facil- ities	facil- ities		facil- ities	flush toilet	flush toilet			(dollars)	of rooms		(dollars)	of rooms	white	room
59 61 62 63 64 65 67	*160 14 14 **36 20 80 4 40 5	43 7 5 6 12 27 4 16 4 67	8 15 6 21 15 67	8 15 6 21 15 15	6	29 6 4 6	24 6	3	•••	1	15 1 2 2 3 8	5500	5.3 4.8 7.4	26 5 2 4 7 18	47 43 59 63	3.8 4.0 3.0 4.4 3.5	30	.7
69 70 71 72 73 74 75 76 78	**100 *155 *115 103 58 187 489 47 34	23 48 34 24 22 74 157 19 13	23 45 33 23 22 74 34 5 13	20 36 23 11 15 52 29 3 13	3 9 10 12 7 22 5 2	1 1 52 8	18 2	1 1 33 6	1	71 6	7 19 11 5 7 51 40	10000 6000 5500 6500 8500	6.3 5.2 5.0 4.4 5.1 3.0 5.3	13 26 21 19 12 18 96 17 6	51 46 39 43 56 29 31 35 51	3.5.2 3.5.2 3.4.2 3.4.2 3.8.3 3.8.3	2 29 31 24 3 7 134 13	57 8 9 2 18 39 5
79 81 82 83 84 85 86	25 46 57 47 142 20 74 35	11 21 23 15 58 8 29 16 4	9 21 23 7 35 8 26 16	9 21 22 5 35 8 25 14	1 2	8 20	1 17 	77 33	•••	3	8 6 7 19 7 16 8	8000 5500 5000 6000 6500 6500	4.8 4.7 4.0 5.3 5.0 5.0	8 7 13 7 23 ••• 12 7	54 64 46 27 46 51 50	4,4 4.7 4.2 3.0 4.0 4.3 3.7	14	1 2 5 4 1
8-19 2 3 4 5 6 7	*4705 48 28 58 58 38 38 43 38	1945 16 14 31 25 26 20 18 13	1603 4 11 27 22 24 15 18 11	1522 4 9 15 15 19 14 16	81 2 12 7 5 1 2	292 12 2 4 3 2 5 • • • • • • • • • • • • • • • • • •	254 7 2 4 2 4	38 .5 3	•••	50	839 1 6 5 10 7 9 6 6	9500 7500	5.6 5.5 5.6 4.3 5.6 5.0 4.8 5.3	. 890 12 6 17 14 14 5 10	56 50 50 51 50 53 47 59	3.8 4.2 2.7 3.0 2.2 2.8 4.4 3.9	9	148 4 2 2 4 1 2 2 2
10 11 12 13 14 15 16 17	44 48 40 62 25 51 44 31 57	24 16 12 17 11 19 17 13 25 25	9 11 75 15 16 15 8 17	7 11 7 15 11 16 13 6 17 7	2 2	15 5 5 2 3 5 7	6552 2 567	9 1 1 5	•••	2	6335338424	9000	5.0 6.0 6.4	16 10 9 10 6 13 8 8 19	74 55 44 63 67 57 51 40 50	2.4 4.2 5.6 3.9 4.2 3.9 4.0 3.7 3.0	2	3 2 2 5 1 3 1 1 4 7
20 21 22 23 26 27 28 29 30	1 30 48 27 34 37 24 43 45 52	1 14 17 15 17 19 11 18 22 31	15 17 19 11 12 6	16 14	1 5	6	 6	4	•••	3 3	11 5 7 3 7 6 4 9	9000 11000	5.5 6.2 5.9 4.7 5.7 5.9	2 10 6 11 9 4 9		4.9 4.0 4.4 3.1 4.6 3.0 3.1		1
32 33 34 35 36 37 38 40	30 27 35 40 26 46 13 35 90 **68	17 14 19 19 13 19 7 16 34 29	19 7 12	13 19 17 12 19 7 11	2 1	3 18 2	4 3 18 2	•••		1	6 4 6 7 4 8 3 10 11 19	11500 10000 11000 13500 17000 12500	5.7 5.9 5.6 8.3 6.4 6.6	6 7 7 7 7 9 4 4 18	47 55 60 53 48 58 60 64	3.2 3.9 3.7 4.0 3.3 3.0 3.9 3.7	**************************************	1 1
43 44 45 47 48 49 50 51	60 42 6 38 55 98 53 41 54 69	20 25 8 14 31 36 29 18 18	25 8 14 30 35 26 16	35 26 15 14	1 2	1 3 2 2	1 3 2 2	•••	•••	1	14 13 1 8 11 8 9 9	13500 14000 9500 11500 10000 8500 11500	7.8 6.8 5.0 6.2 6.5 5.9 5.9 5.9	6 7 2 5 19 28 13 6 8	66 62 55 74 59 54 71 72	3.7 3.4 3.2 2.4 3.8 3.0 5.1 3.7	.1	1 1 1 2 2 1
53 54 55 56 57 58	84 109 51 77 9 78 75	29	46 10 17	9 16 25	1 1	16 6 9 4	16 6 9 4	•••		13 2 3	3 22 10 15 ••• 17 18	8500 12000 11000 9000 11000	5.4 4.8 5.9 5.9 6.1	20 26 7 8		3.8 4.0 4.6 3.8 4.2 4.0		8 4 2 4

Table 2.—CHARACTERISTICS OF HOUSING UNITS, BY BLOCKS: 1960—Con.

				All housi	ng units	by condit	ion and p	lumbing					Осс	upied hou	sing units			
				Sound			Deteri	orating			Ov	ner occupi	ed	Rer	ter occup	ied		1.01
Blocks within census tracts	Total popu- lation	Total	Total	With all plumb- ing facil- ities	Lack- ing some or all facil- ities	Total	With all plumb- ing facil- ities	Lack some facil With flush toilet	or all	Dilap- idated	Total	Average value (dollars)	Average number of rooms	Total	Average con- tract rent (dollars)	Average number of rooms	Occu- pied by non- white	or more per- sons per room
60 61 62 63 64 65 67 68	5927264122 535555553	20 12 12 15 19 17 23 11 1	20 11 12 15 11 13 23 10	20 11 12 15 11 13 23 10		1 7 4	1 7 4		•••	1	15 9 7 8 10 10 5 4	10500 8500 13000 8000 7000 8500	5.2 5.7 6.1 5.5 5.7 5.6 5.6	4 3 5 7 9 6 15 6	66 54 57 66 53	4.4 4.7 3.7 4.5 3.7 4.8		1 2
70 71 72 73 75 75 76 78 79	23 443 43 43 43 43 44 41 41	7 19 16 15 3 15 15 20 15	2 13 15 8 7 14 13 16	2 13 11 8 7 ••• 14 13 16 13	4	25167	2 5 1 6 7 1 1 2 2			1 1 2	4 8 9 6 6 9 9 8 10	7500 8000 10000 10500 8500 8500	5.8 5.3 5.3 5.2 5.2 5.2 5.2 5.8	2 8 7 8 6 5 12 3	53 54 49 43 60 63 55	4.1 4.4 3.4 4.0 5.2 3.3		2 3 1 2 1
80 81 82 83 84 85 86 87 88	36 29 47 23 27 42 37 42 35 35	14 9 15 8 11 12 18 10 12 13	14 9 12 7 8 12 8 7 11 3	14 9 11 7 8 10 8 7	2	2 9 3 1 7	3 1 2 9	3		1	6765668596	9500 10500 8500 10000 6500 9500 7500	5.2 5.1 6.0 6.0 4.8 5.2 4.6 5.2 4.5	8 2 8 2 4 5 8 4 3 4	62 52 65	4.6 3.8 4.0 2.8		3 1 1 2
90 91 92 93 95 96 97 98	71 57 251 405 227 227 37	26 22 10 19 20 14 11 11	14 22 10 19 20 13 11 10 11	12 22 10 19 20 8 11 10 11	5	12	12				14 9 3 10 9 6 4 8 7 9	5000 6500 8000 10000 10500 10500	4.9 5.1 5.2 4.9 5.3 5.8 5.4 5.8	9 11 6 9 6 7 3 6 4	55 50 46 53 60 52	4.4 3.5 4.3 4.2 4.0 3.3 3.6		3 2 1
101 102 103 104 105 106 107 109	453470 45359 458559 48	21 23 14 29 30 20 20 36 24	15 18 14 29 30 20 20 36 21	15 18 14 29 30 20 36 20 30	1	555	55				11 14 9 21 19 14 12 15 11	9500 10000 8000 9500 9500 9500 9000 9000 8500 7000	5.7 5.8 5.9 5.7 5.7 5.1 5.1	6 8 5 6 11 4 7 19 13	47 62 65 61 54 81 53 56	4.7 4.1 4.8 4.7 3.9 5.3 3.9 4.1 4.7	1	1 5 1 1 4 1 2
111	52 1	17 1	16	16	:::			:::	• • • •	• • • • •		• • •	***		66	4.4	***	
8-20 2 3 4 5 6 7 8	3061 16 34 19 18 47 15 40 34	1102 3 12 8 11 17 6 12 12	995 10 3 10 16 4 12	988 33 10 16 4 12	7	101	98 2 3 1 1 2	2		6	680 5 6 9 3 10 5	10500 8000 9500	5.5 4.8 6.0 5.5 5.8 5.7 5.4	359 6 2 5 7 2 2 7	60 47 64 53	4.0 4.2 4.8 4.4 4.6		67
10 11 12 13 14 15 16 17 18	56 31 109 331 339 359 354	23 19 3 11 13 9 16 13 12	23 10 11 12 8 16 12 11	10 12 8 16 12 10	1	1 1 1 2	1 1 1 2			1	6 4 7 7 7 8 8 3	10000 12000 12500 11000	6.0 5.7 6.0 6.3 6.1 5.1	16 10 3 3 2 7 5 6	54 49 59 63 71	3.9 3.6 3.6 4.6 3.3 3.7		1 1 3
20 21 22 23 24 25 26 27 28	6 42 30 22 13 23 23 23 23 25 25 25 25 26	3 17 14 8 9 7 8 14 14	16 10 7 9 7 8 13	16 10 7 9 7 8 13		1 4 1	1 4 1				12 10 6 5 4 6 6	12000 7500 11500 9000 17000 9500 5000 17000	6.6 5.2 6.8 5.6 6.7 6.0 5.2 5.8	5 4 1 3 2 2 6 5	50	4.6 4.2 3.6	1	1
30 31 32	27 14 49	12 6 14	6 5 12	6 5 12	• • •	6 1 2	6 1 2	• • •	•••		5 3 8	9000	6.0	3	***	•••	2	2

Table 2.—CHARACTERISTICS OF HOUSING UNITS, BY BLOCKS: 1960—Con.

				All housir	ng units	by condit	ion and p	umbing					Occi	ipied hou	sing units	-18:		
				Sound			Deterio	orating			Ow	ner occupi	ed	Ren	ter occup	ied .		1.01
Blocks within census tracts	Total popu- lation	Total	Total	With all plumb- ing facil- ities	Lack- ing some or all facil- ities	Total	With all plumb- ing facil- ities	Lack some facil With flush toilet	or all	Dilap- idated	Total	Average value (dollars)	Average number of rooms	Total	Average con- tract rent (dollars)	Average number of rooms	Occu- pied by non- white	or more per- sons per room
33 34 35 36 37 38 40 41	42 49 144 84 55 66 65 53 54	17 11 51 29 15 24 24 22 22		15 9 43 27 5 22 24 20 21 15	***	2 2 8 2 9 2 • 2 1 1	2 27 29 2		•••	1	11 7 27 20 6 13 18 14 15	7000 10500 10000 8000 7500 12000 10000 9000	5.1 6.3 5.7 5.3 4.5 5.2 5.1 6.0	5 4 23 7 9 10 5 7 4 6	61 53 63 44 67 59 50	3.6 3.5 4.4 3.2 3.7 3.2 3.4		3 4 4 6 2 1
43 44 45 47 48 49 50 51	34 53 17 87 106 60 45 41 34	14 18 10 25 29 23 16 11 14	10 25 29 22 15 11	8 15 10 25 29 21 15 11 10	1	1	1				7 10 6 19 18 17 10 9 7	7500 9500	5.1 5.3 5.0 5.4 5.4 5.2 6.2 5.3 5.5	78 ***6 95 55 27 5	46 61 59 67 74 52 58	4.4 5.0 4.0 4.8 4.0 4.4 4.4 3.4	3	2
53 54 55 56 57 58 59 60 61	26 30 23 41 42 31 8 18	7 13 11 15 17 12 3 6 7	13 9 15 16 11	7 13 8 14 16 11 ••• 6 6	1 1	1 1	2 1 1 1		•••		5 6 9 7 8 5 6 5	7500	5.2 5.5 5.7 5.6 4.6 5.3 5.6	2 7 1 7 9 5	70	4.4 3.6 4.2 4.2		1
63 64 65 66 68 69 70 71	43 21 27 32	13 11 13 9 10 13	8 13 11 12 9 10 13	13 11 12 9 10 13		1	1	•••	•••		10 7 9 7 9 8 10 10	8000 11000 10000 12500 10500 10000 11500	5,6 4,9 5,6 5,6 5,6 5,6 5,6	1 3 4 4 1 1 2	•••			
73 74 75 76 77 78 79	36 37 36 67 66	13 13 15 25 20	13 13 15 23 20 28	13 13 15 23 20 28	•••	1		•••		1	10 11 11 5 19 12 21	10000 11000 12000 12500 10500	5.5 5.0 5.7 5.6 5.7 5.8 5.2 5.3	2 2 9 5 7 8	59 75 72 54	4.4		
8-21 1 2 3 4 5 6 7	40 28 43 20 43 43 43	20 12 15 10 10 11 12 14 14 15	18 12 15 15 10 11 14 14 14	17 11 15 10 11 14 5	1		•••	18		1	11 5 11 8 10 14 5	13000 12500 10500 10500 10500 10500	5.4 5.8 6.1 5.6 5.7	293 6 5 3 2 2	63	4.0		
10 11 12 13 14 15 16 17 18	42 10 23 18 411 109	126	2	126 28 14		•••	2 4 3	•••			11	12000 12000 12000	5.2 4.0 5.1	1	•••			2
23 24 25 26 27 28 29 30 31	30 11 27 39 25 14 57	1 10 10 10 10 10 10 10 10 10 10 10 10 10	5 4 7 4 7 16 9 2 7 17 17	16 16 2 2 4 17		31 77 11	11 3 1 7 1			3	3 8 15 5 4 11	5000 8500 8000 5000	4.4 5.1 4.4	3	45	3.5		
33 34 35 36 37 38 39	65 26 44 38	2: 4 1: 4 1: 1 1:	3 12 5 8 6 8 7 14 3 12	5	5 3	7	7 7 1 1		• • •	7	9 4 9 6	9500 9500 9000 8500 7500	5.3 5.6 5.0 4.7	11	47	3.5	2 20	

Table 2.—CHARACTERISTICS OF HOUSING UNITS, BY BLOCKS: 1960—Con.

				All housi	ng units	by condi	tion and p	olumbing					Осс	upied hou	ising units		 	
p				Sound			Deter	iorating			Ov	vner occup			nter occup			Ι
Blocks within census tracts	Total popu- lation	Total	Total	With all plumb- ing	Lack- ing some or all	Total	With all plumb- ing	some faci	king or all lities	Dilap- idated	Total	Average value	Aver- age num- ber	Total	Average con- tract	Aver- age num- ber	Occu- pied by non-	0r more per- sons
				facil- ities	facil- ities		ing facil- ities	With flush toilet	No flush toilet			(dollars)	of rooms		rent (dollars)	of rooms	white	per room
41 42 43	24 22 43 67	6 7 15 18	6 7 10 18	6 7 10 18	•••	5	5	•••	•••	•••	6 4 7 16	10000 9000 11500	5.7 4.9 5.4	2 6 2	67	4.7	•••	••
45 46	36 80	12 24	12 24	12 24	• • • • • • • • • • • • • • • • • • • •	• • •					6 23	11500 12000	5.5 5.0	5 1	76	4.4	1	
47 48 49	68 23 67	19 8 16	19 8 16	19 8 15	1	•••		•	•••	•••	14 7 14	9000 9000 11000	4.7 4.8	1	• • •	•••	• • • •	
50	48	14	14	14	. ***	•••	•••	:::	•••	***	13	11000	4.6	2	***	• • •	• • •	
52 53	99 99 89	24 25 24	24 25 24	24 25 24	• • •	•••	•••	• • •	•••	• • • •	22 22 22	11000 12000 11500	5.0 5.0 5.0	2 3 2	• • •	•••	1	
54 · · · · · · · · · · · · · · · · · · ·	47 34 50	12 9 12	12 9	12	:::	•••	• • •	•••	•••	•••	12 9	11000 11000	5.0 5.1			•••	• • •	
61	134 140	32 38	12 32 38	12 32 38		• • •	•••	• • •	•••	•••	12 30 34	11000 11500 12500	5•2 5•4	1 4	• • •	***	•••	
63	105 59	33 21	32 18	32 18		1 3	1 3	•••	• • •	:::	29 12	11000 12000	5•4 5•3	2 6	58	4.0	• • •	••
65	43 38	13 10	12 10	12 10	• • • •	1	1	•••	• • •	:::	7 9	11500 10000	5.0 5.7	5	57	3.6		
67 68	32 43 38	14 17 12	14 11 11	14 11 11	• • •	1	1 1	•••	•••	5	9 10 10	9500 13000 10500	5.0 5.9 5.6	4 5 1	32	2.4	9	• •
70 71	12 42	4 15	14	13	1		1	• • •	•••		10	12000	6.2	5	35	4.2	11	••
72 73 74	37 43 39	8 14 13	8 13 13	7 12 13	1	1	• • •	• • •	1	***	10	14500 10000 9500	6•7 5•6 5•0	2 5 2	•	4.8	8	: :
75 76	30	8	8	8					•••		8	10000	4.5		•••			3
77	27 21 32	9 7 11	9 7 11	9 7 10	1		• • •	• • • •	• • • •		9 7 10	10000 11500 11000	4.4 5.1 5.0	• • •	• • •			• • • •
79	40 36	14 13	14 13	14 13	• • •			:::	• • •	:::	12 11	9000 8000	4.9	2			5	
81 82 83	28 38 19	10 12 9	10 12 9	7 12 7	3		• • • •	• • •	• • • •	• • •	9 11 7	8500 8000 6500	5.6 5.1 5.0	1 1 2	***		10 12	• • •
84	4	1	•••	•••	•••	•••	•••	•••	•••	•••	•••	•••	••••	•••	•••	• • •	•••	•••
86	19 50 68	7 14 15	7 13 15	7 11 12	2	1		1	• • •		6 9 8	7500 6500 12000	5.5 4.7 5.9	1 4 7	40	4.0	7 13 15	2
89	38 45 27	11	11 12	11 12	:::	:::	:::	:::	:::	:::	9 12	10000	6.0 5.5	2	:::	• • • •	5	1 1
91	18	7 9 19	7 9 18	7 9 18		1	1		• • • •		6 7 11	7000 8500 11500	5.0 4.4 5.5	6	63	4.0		2 ••• 5
93	76 49	19 15	19 15	19 15	•••	:::	::-		:::		14	11000	5.6 5.0	3	:::			5
95	69 24	19	19 5	19	•	2		:::	• • •	•••	15 6	9500 10500	4.7 5.0	2	:::	:::	:::	
97 105 108	6 24 66	2 8 23	2 19	2 19		4	3	1		2	3 12	6500	4.6	4 8	85	4.5		1
109	70 42	21 12	17 12	17 12	:::	4	4	• • •	:::	:::	15 12	8500 10000	4.7	4	:::	:::	:::	2 1
111	18 7 32	9 4 12	8	8		•••	3				7	7000	5.6	4	• • • •			:::
115	59 36	15 14	10 8	10		5	5 4				9	10500	6.1	6	46	4.3	8 7	<u>2</u> ·
117	31 33	13	11	8 11 7	• • •	6 2 2	2 2		:::		11	9000 12500	5.0	1 2		:::	***	•••
120	35 36 46	9 15 14	10 8	9	1	2 2 5	2 2	4		3	5 10 10	7000 7500	5.0 5.3 5.8	4 3			8 14 13	2
122	16 43	5 15	11	10	1	1 4	3	•••			9	8500	5.3	5	45	3.6	5 14	1 2
124	28	14	10	10		7	3	1 2	2	1	10 5	7000	5.7	5		2.6	10	2
126	##79	10 23	5 9	3 5 7	2	4 7	3	1 5		7	11	6000 7000	4.8 5.1	11	30	3.1	10	6
1	*4229 29	1078	817	720 6	97	210	109	87	14	51 1	726 7	7500 5500	5.0 5.0	286 4 11	44 40	3.6	958 11 23	306 ••• 5
2··· 3···	91 216 45	24 47 11	17 33 6	12 23 5	5 10 1	7 13 5	4 4 5	8	1	1	12 15 8	5000 7500 5500	5.1 5.9 5.8	28	45	3.8	43 10	23 4
5	95 70	23 19	17 14	13	4	5 5	2 5	2	1	1	18 13	5000 6500	4.7 5.2	4	42	4.3	22 19	7
8	61 40 39	16 9 14	14	12	2	2	2	···i		2	16 4 12	19500	5.6	4			8	5 4
12	15	6	14	5	1						5	6500	4.4				5	•••
13	2	ī			• • •	• • •	•••	• • • •	•••	•••	•••	• • •	•••	•••	***!	•••[•••1	•••

Table 2.—CHARACTERISTICS OF HOUSING UNITS, BY BLOCKS: 1960—Con.

Total popu- lation	Total		Sound With			Deterio	rating			O۰	ner occupie	ed i	Ren	ter occupi	ed		١.
popu-	Total		17/: LL		- 11				l		1					_	1.0
		Total	all plumb- ing facil-	Lack- ing some or all facil-	Total	With all plumb- ing facil-	Lack some of facili	or all ties No	Dilap- idated	Total	Average value (dollars)	Aver- age num- ber of	Total	Average con- tract rent (dollars)	Aver- age num- ber of	Occu-, pied by non- white	pe sor
61	14	10	ities	ities	3	ities	flush toilet	flush toilet	1	12	8000	rooms 5•1	2		rooms	1,4	roc
122 78 69 171	1 26 19 20 46	21 14 17 29	20 12 12 24	1 2 5 5	4 5 3 16	3 4 1 5	1 1 11	1	1	19 11 13 20 2	6000 8000 4500 7000	4.7 6.2 5.2	4	37 40	3.6 3.6 3.8 2.6	6	
32 34 244	8	7 7	5 2	2 5 8	1 1 12	1 8	1	•••	5	4 48	7500	4.9	12	38 43	3.1	60 60	
81 74 70 75	17 18 19	16 16	15 16	1	1	1	1	•••	1	14 14 16	6500 5500 7500	5.2 4.4 4.4	3 3 2	• • • •	:::	17 17 18	
9 40 393 49 5 34	93	68	7 66 7	2	21 3	13 3	7	1	2 4 4	7 67	6500 5500	5.0 4.9 5.6	19	41	• • •	83 12	
	18 30	1 1 2	8 11 14	2 15	8 5 1	7 3	4 1 2	1	4	13 14 10	4500 4000 6000		18	34	2.8	19 18 28	3
62 92 32 6	1 2	7 1 2 1 7 4 3 •••	11 11 4		4 8	3 2	5 2	1		12 16	6000 5500	5•3 4•8	5		3.8	21	5
84 56 21 101 62 38 111	2 1 3 1 1 1 1 2	5 5 0 0 0 2 1 6 1	7 6 4 4 4 21 6 5 1 11 6 16	3	11 4 1 6 2 1	3 1 3 2 1 3		•••	2	177 8 3 5 9	4500 5000 6500 6000 7000 4500	5.5 5.0 4.9 5.2 5.0	25	36	3.5	18 10 5 30 10 2 2 2	5000
451 21 49 47 **24	10 19 17 17 14 77 19 33	7 10 7 4 1 2 1 1 1 1 4	7 107 7 12 1 11 1 11	1		1			1	101	10000 10500 10500 8500	5.0 5.1 5.5 5.3	3	3		103	2 7 4 1
22	2	7	4 4			2 1	. 1	•••	. 1		2	• • •	•	4	• • • •	• ••	•
110 179 9: 3 7 10 18	0 2 5 3 9 5 1 2 9 5	11 18 13 13 14 19 16 16	26 2 57 3 14 2 12 1 12 1 19 1	5 9 18 3 1 1 3 7 9	1 1 1 1 1 1 1 1 1 1 1 1 1 1 1 1 1 1 1	3 2 3 4 5 5 6 6 6 6 6 6 6 6 6 6 6 6 6 6 6 6 6				2 3 2 1 1 2 2	7500 7500 7500 75500 75500 75500 75500 76500	5.6 5.6 5.6 5.6 5.6 5.6 5.6 5.6 5.6 5.6	6 3 6 1 1 2 0 3	8 5 7 3 6 3 9 3 4 4 3	3 3. 7 3. 4 3. 6 3.	5 2 1 6 2 5 1 0 2 7 5	8 3
11 6 2 24 5 6	3 1 16 7 7 16 16 12	28 12 9 58 15 15	16 1 55 57 3 9 7 6 7	2457766466	1 1 2 1 1 2 1 1 2 1 1 2 1 1 1 1 1 1 1 1	0 6 4 5 8 6 4	2 2 3 3 3 5 5 1 3 3	3 2 7 8		2 1 6 4 2 1 3 1	6 600 6 650 1 650 5 450 4 550 7 500 9 650	5. 5. 5. 5. 5. 5. 5. 5. 5. 5. 5. 5. 5. 5	5 1 0 2 7 3 0 7	1 5 8 4 3 6 4 4 8 4 2 ••	0 3.	5 2 1 1 9 5 8 1	26 27 12 8 37 15 18 15 16
10 2 3 4 4 4	12 127 132 13 143 141 156	9 23 8 10 12 12 12	2 4 1 3 2 5	2 1 2 5 1 3	1	4 3 7 5 8 6 6 8	3 8 4 1 5 3 5 8	1 5 4 3		3 6 2 2 2 1 2 1	5 650 6 600 5 550 7 500 9 600 8 350 6 500	5. 0 5. 5. 5. 5. 5. 5. 5. 6. 7. 7. 7. 7. 7. 7. 7. 7. 7. 7. 7. 7. 7.	6 1 0 8 7 3 4 5	4 5 2 4 5 3 3 6	3 3	0	10 8 22 8 9 12 11 11 12
	69 171 26 32 32 44 81 74 75 9 40 393 49 54 92 21 10 62 35 11 11 17 9 3 12 11 11 17 9 3 12 11 11 17 9 3 12 11 18 11 17 9 3 12 14 11 17 9 3 12 14 11 17 9 3 12 14 11 17 9 3 12 14 11 17 10 18 18 11 17 9 3 12 14 14 14 14 14 14 14 14 14 14 14 14 14	69 20 20 26 20 20 20 20 20 20 20 20 20 20 20 20 20	69 20 17 17 16 19 19 19 19 19 19 19	69 20 17 12 17 46 29 26 6 6 6 32 8 7 5 34 8 7 5 34 8 7 5 34 8 7 5 34 8 7 5 34 8 7 5 34 8 7 5 34 8 7 5 34 8 7 5 34 8 7 5 34 8 7 5 36 8 16 16 16 16 75 19 19 19 9 4	69 20 17 12 5 5 5 6 6 7 20 24 5 5 6 7 32 8 8 7 32 8 8 7 32 4 4 6 1 4 4 36 8 8 8 1 19 15 11 4 4 36 8 8 1 19 15 11 1 4 4 1 1 1 1 1 1 1 1 1 1 1 1 1 1	69 20 17 12 5 3 16 17 12 18 16 16 17 17 18 16 16 17 17 18 16 16 16 17 17 18 16 16 17 17 18 18 17 18 18 18	69 20 17 12 5 3 1 17 14 46 29 24 5 16 5 12 34 8 7 5 2 1 1 1 1 1 1 1 1 1	69	69 20 17 12 5 16 5 11 1 1 1 1 1 1 1	669 200 177 122 5 3 3 1	60	60 20 17 12 5 3 1 1 1 1 1 1 20 4000 20 30 8 7 2 5 1 1 1 1 1 1 1 1 1	Fig. Fig.	171 46	6 0 20 17 12 5 3 3 1 1 1 1 1 10 2 7000 5.4 2 8 40 17 12 1 1 1 1 10 10 10 10 12 1 1 1 1 1 1 1	699 200 17 122 8 5 3 1 1 1 1 1 20 4000 5-1 26 40 2.6 10 10 10 10 10 10 10 10 10 10 10 10 10	609 200 17 12 28 5 3 1 1 1 1 1 1 1 1 1 1 1 1 1 1 1 1 1 1

Table 2.—CHARACTERISTICS OF HOUSING UNITS, BY BLOCKS: 1960—Con.

				All housi	ng units	by condit	ion and p	lumbing					Осс	upied hou	sing units			
Blocks	_			Sound			Deteri	orating			Ov	vner occupi	ed	Ren	iter occup	ied		1.01
within census tracts	Total popu- lation	Total	Total	With all plumb- ing	Lack- ing some or all	Total	With all plumb- ing	some	king or all ities No	Dilap- idated	Total	Average value (dollars)	Aver- age num- ber	Total	Average con- tract rent	Aver- age num- ber	Occu- pied by non- white	or more per- sons per
				facil- ities	facil- ities		facil- ities	flush toilet	flush toilet			(dbiiais)	of rooms		(dollars)	of rooms	white	room
34 35 36 37 38	21 151 148 33 22 **33	6 41 38 11 7 8	2 10 10 4 1 4	1 9 4 1 3	1 1 1 ••••	3 24 23 6 5 3	2 16 12 3 1 3	1 8 11 3 4	•••	1 7 5 1 1	3 20 22 8 4 8	6000 5000 6000 5500	5.3 5.2 4.8	3 17 16 3 3	35 34	3.4 3.7	6 37 38 11 7 .7	1 15 5 2 2
41 42 43 44	5 90 59 53	2 17 14 12	5 7	4	1	10 6 6	7 4 5	2	1	2	16 13	4500 5500	4•7 4•7 5•3	1 1 2	•••	•••	17 14	8 4 3
45 46 47 48 49 50 51 52 53	45 30 35 29 89 12 56 63 26	14 9 10 7 21 3 13 11 7	10 4 4 2 17 3 3	6 9 4 12 14 3 3	1 3	44633.856	5 14 4 2 5 3 2	3 2 1 3 2 4	•••	2 1 2 3	10 8 8 9 6 17 7 10 2	5500 5000 7500 4500 5500 8000 5000	5.36 5.36 5.00 4.8 4.1 4.6	5 1 1 1 4 	37	3.8	12 13 9 10 7 21 12 11 6	2 2 5 7 3
55 56 57 58 59 60 61 62 64	22 90 30 54 67 42 47 29 35	6 14 9 11 15 11 17 4 6	6 4 5 8 8 7 6	6 4 5 6 8 7 5	2	2 2 1 5 2 11	1 1 3 2 8	1 1 2 3	1	8 2 2 2 2	6 13 7 8 11 7 7	6500 4000 5500 5500 6000 9000 6500	4.3 4.8 4.3 5.0 5.0 5.7 5.9	1 1 2 4 4 10	39	4.1	6 14 8 10 15 11 17	1 8 2 3 5 2 1
65 66 67 68 70 71 72 73	208 38 37 33 47 44 51 45 25 33	40 10 8 10 13 14 12 11 7	29 6 6 3 7 8 8 5	26 6 4 3 7 8 8 4	3	8 2 2 4 3 4 3 5	7 2 2 2 2 3 3 5	1 2 1 1		3 2 3 3 2 1 7 7	34 7 8 6 9 7 9 7	5500 5000 7000 6500 5500 7500 6000 5500 3500	4.8 5.3 4.6 5.0 5.4 5.4 5.3 4.4 4.3	5 3 4 3 7 3 2 3	39	4.1	39 10 8 10 12 14 12 10 7	21 4 2 3 1 5 3 1 2
75 76 77 78 79 81 82 83 84	94 **119 43 73 55 54 63 623 64 45	19 28 8 18 14 9 14 149 15	5 20 4 8 4 3 8 149 12 9	4 19 4 7 2 2 8 148 10 6	1 2 1 2 3	5 5 2 5 9 5 9 5 3	1 3 2 2 6 3	4 2 3 3 2 3		9 3 2 5 1 1 3	8 12 8 15 9 7 8 4 12	6500 5500 7500 5500 6000 5500 4500 7500	6.1 5.3 4.9 4.6 5.0 5.3 4.1	11 13 3 5 2 5 139 2	31 51 32 43 48	3.5 3.1 3.0 3.8 4.0	19 25 8 18 14 9 13 143 14 8	8 9 4 5 5 5 5 5 5 5 2
86 87 89 90 92	204 117 106 194 10	53 31 35 55 4	34 18 28 39	31 13 27 38	3 5 1 1	8 10 7 12	6 8 5 9	2 2 1 3	1	11 3 4	39 26 25 39	8000 5000 9000 9500	4.9 4.4 4.9 4.7	12 4 7 13	38 50 58	3.8 4.1 4.5	51 23	15 6 3 7
8-24 2 3 4 5 6 7 8	*4179 62 91 117 63 90 69 72 82 49	1496 20 36 52 23 35 29 24 27	1239 17 31 45 20 31 29 16 25	1214 16 31 44 20 31 27 16 25 15	25 1 2	229 35 66 24 88 21	200 3 5 6 2 1 8 2	29		28	1005 3 22 34 13 20 18 12 17	9500 10000 10000 8500 9500 10500 10500 10000 7500	5.4 5.8 5.8 5.8 5.8 5.4 5.4 5.4	394 15 12 12 12 5 12 9 10 8	61 60 63 51 63 51 52 63 56	4.0 4.3 4.5 3.9 5.0 3.0 3.9 4.3	170	94
10 11 12 13 15 16 17	66 21 66 73 60 118 58 68 25 35	22 7 19 29 27 52 24 24 12	21 7 19 26 23 49 22 21 7	20 7 19 26 21 47 22 21 7	2 2	3 3 3 2 3 5	3 2 2 2 5 1	1		1	20 3 13 19 15 29 19 9 3	8500 12000 12000 8500 10500 9000 10000	5.1 6.0 5.5 5.6 5.2 5.4 6.1	2 4 5 8 11 19 5 13 7 6	48 60 85 58 57 59 54 58	3.89 4.99 4.53 4.53 8	1	2
20 21 22 23 25 26 28 29	67 58 31 26 25 11 35 76 28	28 24 12 12 12 11 21 11 21	26 24 12 11 11 5 19 8	26 24 12 11 11 5 19 8 6		2 1 1 2 3 2	1 1 2 3 1			2	19 16 8 10 6 6 18 7	7500 11500 10500 8500 6000 12500 10500	5.3 5.2 5.9 4.9 6.2 4.5 5.6	6 7 1 1 5 5 3 5	62 60 57 59	4.3 3.6 4.2 3.6 		1 1 1 1 1 1 1 1 1 1 1 1 1 1 1 1 1 1 1 1

Table 2.—CHARACTERISTICS OF HOUSING UNITS, BY BLOCKS: 1960—Con.

				All housin	g units	by condit	ion and p	lumbing					Оссі	pied hou	sing units	<u> </u>		
	ļ			Sound			Deteri	orating			Ow	ner occupio	ed	Ren	ter occup	ied		1.01
Blocks within census tracts	Total popu- lation	Total	Total	With all plumb- ing facil- ities	Lack- ing some or all facil- ities	Total	With all plumb- ing facil- ities	Lacl some facil With flush	or all ities No flush	Dilap- idated	Total	Average value (dollars)	Average num- ber of rooms	Total	Average con- tract rent (dollars)	Average number of	Occu- pied by non- white	or more per- sons per room
31 32 33 34 35	36 **45 20 42 38 27	12 11 8 16 12 12	10 10 8 15 11	10 10 8 15 11	•••	2 1 1 1 1 1	2 1 ••• 1 1	toilet	toilet		11 7 5 7 12	8000 10000 12500 9500 9500	4.9 5.7 5.6 6.4 5.8 5.9	1 4 3 8	56	4.1	• • • • • • • • • • • • • • • • • • •	1
37 38 39 40	23 13 49 42	10 8 16 16	8 8 15 14	8 15 14	• • •	2 ••• 1 2	2 1 2	•••	•••	•••	2 3 9 15	11000 7500	5•3 4•7	5 3 6 1	62	4.4	•••	:::
41 42 43 44 45 46 47 48 49	38 12 40 14 71 388 62 32 31 84	16 8 16 5 22 121 19 11 11 22	2 13 3 22 77 17 8	16 2 13 3 22 72 15 8 11	5 2	3 2 36 2 3	2 3 2 22 2 2	14		8	6 3 10 4 21 89 7 7 10	9500 7000 11000 7500 10000 8000 8000 8000	5 · · · · · · · · · · · · · · · · · · ·	10 1 4 1 28 11 4 1	42 39	3.8 4.0 3.6	95 18 11 11	1 1
51 52 53 54 55 56 57 58 59	66 4 51 25 38 72 26 34 34 26	20 1 19 14 14 16 11 13 18	13 2 6 9 8 7	20 11 2 6 9 8 7	2	60 10 8 3 3 5 5	60 10 63 33 55 53	2	•••	2 4	18 *** 7 10 9 10 7 9	9500 9500 9500 8000 9000 8500 9500 10000 8000	5.6 5.0 5.1 5.0 6.1 5.4 5.4 5.1	10 5 4 6 1 4 3	48 46 54	2.9 4.0 3.8	4 7 4 4 4 4 4 4 4 4 4 4 4 4 4 4 4 4 4 4	1 .5
61 62 63 64 65 66 68 70	31 38 24 26 38 37 18 52 75	11 14 10 12 14 12 6 15 26	10 8 9 10 4 5 12 22	9 10 8 5 10 4 5 10 22 17	4	4 2 3 4 8 1 3 4	4 2 3 4 8 1 3 4	•••	•••	2	6 11 7 6 12 9 4 10 20	9000 13000 9000 8000 7500 7500 6500 10500	4.7 5.6 5.1 5.0 5.7 4.9 5.7	4 2 2 3 2 3 1 5 4	***	3.6		2 2 2
71 - v · · · 73 · · · · 74 · · · · 75 · · · · 76 · · · · 77 · · · · 78 · · · · 79 · · · · 80 · · · · 81 · · · ·	57 33 43 60 62 49 56 53 52		8 14 13 15 13 16 19	18 8 14 13 15 13 16 19 12		15 53 11 11 66 3		2	•••		17 8 12 17 16 12 13 17 17	9000 7000 7000 10000 9500 10000 9500 9000 8000	5.1 4.9 5.5 5.3 4.8 5.5 5.4	1 3 1 2 2 3 2 1 3			* * * * * * * * * * * * * * * * * * *	3
82••• 83••• 84•••	36 53 24	18	16	15 16 8	• • •	1 2 4	2		•••		13 16 8	9000 9000 8000	5.2 5.1 5.6	2 2 2		***		
B-25, 2 3 4 5 6 7 8	16 46 44	11 20 5 12 13 8 12	9 19 5 12 10 8 12	9 17 5 12 10 8 10	2	2	1	• • • •		4	926 6 10 4 5 8 5 7 5	9500 8000 10500 8000	5.3 6.2 4.8 5.6 5.4 5.4 5.4	402 4 8 7 4 2 . 4	67 68	3.8		1
10 11 12 13 14 15 16 17 18	30 61 44 49 65 60 52 30	8 18 15 16 33 33 33 33 33 33 33 33 33 33 33 33 33	8 18 15 16 23 23 19 10 12	18 15 16 23 19 19	4		•••			•••	4 8 11 10 11 18 8 13	7500 9000 8000 9000 8500 10500 9500 7000	5.3 5.4 5.3 5.0 5.1	13 13	61 56 61	4.3 4.4 4.1		3
20 · · · 21 · · · 22 · · · 23 · · · 24 · · · 25 · · · 26 · · · 27 · · · 28 · · · 29 · · · ·	60 61 79 62 76 61 61 61 61	25 26 25 18 25 25 25 25 25 25 25 25 25 25 25 25 25	23 21 21 29 25 25 25 25 25 25 25 25 25 25	23 21 19 25 18 25 14		10 2	1	1	:::	•••	18 14 13 21 10 20 15 14	8000 8500 8000 9500 10500 8000 6500	4.6 5.6 5.3 5.0 5.1 5.0	8 7 7	56 76 60 79 59 40	4.3 4.1 3.5 3.4 4.0		1
30 31							. 1				2 4		:::	6	78 78		:	

Table 2.—CHARACTERISTICS OF HOUSING UNITS, BY BLOCKS: 1960—Con.

***				All housi	ng units	by condit	ion and p	olumbing					Осс	upied hou	sing units			
Blocks				Sound			Deteri	orating			Ov	vner occupi	ied	Rer	iter occup	ied		1.01
within census tracts	Total popu- lation	Total	Total	With all plumb- ing facil-	Lack- ing some or all facil-	Total	With all plumb- ing facil-	some facil With	No	Dilap- idated	Total	Average value (dollars)	Aver- age num- ber of	Total	Average con- tract rent	Aver- age num- ber of	Occu- pied by non- white	or more per- sons per
				ities	ities		ities	flush toilet	flush toilet				rooms		(dollars)	rooms		room
32 33 34 35 36 37 38 40	43 99 45 33 59 49 64 44 32 47	16 32 17 11 21 21 24 17 11	16 25 8 9 21 21 21 17 11 13	14 25 8 9 21 21 21 17 11	2	7 7 2 2	7 7 2		•••	2	4 15 6 6 15 16 14 10 10	8500 7500 8500 9500 9000 8500 9000	6655541709 555454	10 13 7 5 6 5 10 7	62 61 55 62 65 47 55 60	3.9 4.4 4.0 3.8 4.0 3.8		2 44 22 1
42 43 45 46 47 48 49 50	58 28 22 **7 71 53 16 24 42 37	14 10 8 1 21 18 6 11 19	14 10 6 19 18 4 10 12 16	14 10 6 19 18 4 10 12 14	2	2 2 2 1 7 3	2 2 1 7 3				11 9 4 17 15 4 7 8	8500 7500 10000 9000 8000 10000	5.7 5.6 5.2 5.5 5.4 5.3 6.3	2	56 48	3.4		1 2 1 2
52 53 54 55 57 58 60	190 44 86 35 66 19 79 114 94	67 21 29 12 19 7 28 36 31	50 12 13 5 10 7 21 35 29 28	50 12 13 5 9 7 21 35 29 28	1	17 9 16 7 9	15 8 16 7 9	2		1	28 14 24 6 16 6 19 31 27 25	9000 8500 7000 9500 8000 7500 10500 12500 12000 9500	5.6 5.9 5.1 5.5 5.2 5.2 5.2 5.3 5.3	36 5 3 5 1 5 2 11	59 62 65 72 58	4.1 3.2 4.0 4.0 4.4		3 2 1 1 5 2 2 6
62 63 64 65 66 67 69 70	71 42 28 208 99 65 32 51 334 14	22 11 8 58 28 20 12 20 91	22 11 8 48 27 20 10 19 89 5	22 11 8 45 27 20 9 19 88 5	3	10 1	8 1	2	1		16 10 8 40 24 16 8 10 80 4	17000 13000 13000 11000 13500 12000 16500 13000 10500	6.0 5.5 4.9 5.6 5.3 6.1 5.1	16 2 3 4 10 11	64 54 60	3.8	1	1 12 1 1 1 1 1 1
72	24 30	6 9	6 8	8	•••	1	•••	•••	:::		9	11000	5.3	2			:::	i
B-26 3 4 5 7 8 9	*7541 41 56 24 65 50 102 52 86 110	2254 16 17 6 18 16 32 20 28 39	1950 14 17 5 13 12 26 17 28 39	1908 14 17 5 13 12 26 17 28 37	42	247 1 5 4 6 3	231	14	2	57	1428 9 7 3 9 6 19 11 22 24	9500 11000 9000 8500 6500 8500 8000 10000 9500	5.1 5.0 5.4 5.2 5.0 5.3 5.2 5.4 5.1	709 6 10 3 8 9 10 7 5	64 63 52 55 63 49 49 65 60	3.6 3.5 3.8 4.1 4.3 3.4 4.5	1	302 1 2 2 4 1 6 2 3 3
11 12 13 14 15 16 17 19 20	124 91 32 79 39 28 42 23 160 *117	45 27 13 27 13 11 17 8 56	43 26 12 22 13 11 17 6 52	41 26 9 22 10 11 17 6 52 36	3	2 1 1 4 2 4 1	1 1 2 2 3 1	2	1	1	31 20 10 14 8 10 9 2 34 24	9500 9000 7000 9000 12500 10500 8500 11000 12000	5.3 5.1 4.9 5.6 5.1 5.4 5.1	10 7 2 12 5 6 5 16	61 78 52 49 62 53 63 69	3.8 4.0 4.1 2.4 4.7 4.4 3.9 4.7	• • • • • • • • • • • • • • • • • • • •	2 4 1 1 1 1 1 4 3
22 23 24 25 26 27 28 30 31	91 123 96 85 **91 27 30 26 31 35	24 36 28 31 19 8 13 11 13	24 35 21 25 10 6 9 9	24 35 21 25 10 6 9	1	176924224	176923124	1			22 23 21 26 9 4 5 8	10500 11000 10000 10000 7000 12000 9500 8000 7000	5.1 5.7 5.68 5.6 5.6 5.5 5.5 5.5	2 11 7 4 10 4 8 2 2 4	63 59 53 53	4.2 4.4 4.1 3.5		2 4 2 1
33 34 35 36 37 38 40 42	83 105 90 238 97 89 87 105 104 81	28 35 32 124 37 31 31 39 35 29	20 34 32 113 37 31 30 38 27 20	20 30 32 113 37 31 30 33 27	5	7 1	5	2	• • • • • • • • • • • • • • • • • • • •	11	16 21 8 6 8 12 19 23 20 20	9500 11000 13500 19500 12500 10500 11500 11500 11000	5.4.2 5.4.2 5.4.5 5.4.5 5.4.5 5.4.9	10 14 19 107 24 15 11 16 13	60 56 66 63 69 67 69 70 68 57	4.3 3.6 4.2 1.4 4.1 3.9 3.8 2.9 4.3		3 3 8 8 1 2 1 2 2
44 45 46	62 62 59	20 18 20	19 17 12	19 17 12		1 1 6	1 6	•••		2	14 14 13	10000 11000 9500	5.7 5.9 5.0	5 4 7	53	3.6	***	1 1 1

Table 2.—CHARACTERISTICS OF HOUSING UNITS, BY BLOCKS: 1960—Con.

				All housin	g units	by condit	ion and p	lumbing					Occi	ipied hou	sing units			
·				Sound			Deterio	rating			О _*	mer occupi	ed	Ren	ter occupi	ied		1.01
Blocks within census tracts	Total popu- lation	Total	Total	With all plumb- ing facil- ities	Lack- ing some or all facil- ities	Total	With all plumb- ing facil- ities	Lack some facil With flush toilet	or all	Dilap- idated	Total	Average value (dollars)	Average number of rooms	Total	Average con- tract rent (dollars)	Average number of rooms	Occu- pied by non- white	or more per- sons per room
47 48 49 51 52 53 54 56	**163 **67 62 **445 40 83 51 41 48 95	3 16 20 3 17 24 19 13 21 34	12 18 14 20 16 10 21	12 18 13 20 15 10 21	1	3 2 3 4 3	3 2 3 4 3 3				7 11 8 12 10 4 2	11500 9500 10500 8500 9000	5.6 5.1 4.9 5.1 4.5	9 8 10 8 9	68 63 56 54 61 150 56	4.3 3.6 3.9 3.8 3.8 4.2 3.0 4.3		12
57 58 59 60 61 62 63 64 65	22 54 71 282 116 98 52 52 54	5 18 24 78 38 30 17 19	14 11 13	10 11 13	5 2 1 4	•••	44 8 3 · 3 8 3 6		•••	3	4 11 14 71 33 26 13 9 13	8500 9000 8500 8500 9500 7000 6500 6500	5.1 5.4 5.5 4.9 4.8 5.1 5.0 4.9	1 7 8 7 4 4 3 9 4	66 59	4.0 3.9 5.6 4.1		2 8 6 3 2
67 68 69 70 71 73 74 75	35 64 35 75 79 108 101 74 22	27 22 6	17 13 15 13 22 27 22 6	17 13 15 13 22 27 21 6	1	1 2 5 7 5	1 2 5 7 5	•••	•••	2 3 4	7 10 8 15 15 25 24 18 5	8000 7000 7500 8000 12000 12000 18000	4.7 4.8 4.7 4.9 4.8 5.4 5.9 5.6	5 8 2 7 6 4 3 4 1	54 64	3.4 3.6 4.1 3.8		2 4 1 3 4 .6 1
77 78 79 80 81 82 83 84 85	69 40 72 44 51 3	28 21 19 21 15 15	24 10 8 9 8 9	23 10 8 9 8 9	1	5 9 9 5 6	9 5 6	4		6 2 3 2	27 19 13 9 11 11 3	5500 5500	5.5 4.5 4.4 3.9 5.3 4.3	1 9 7 8 11 4 4	51 44 52	4.0 3.9 2.6 4.1	***	1 3 6 1 5
87*** 88*** 90*** 91*** 93*** 94** 95***	65 56 96 95 14 34 58	18 17 26 25 10 17	9 11 26 25 25 10 17 17 22	9 11 26 25 5 10 17 17 22		4	6	•••	•••	3 3 2	14 11 100 24 24 1 10 16 20	9000 12000 12000 9000 10000	4.7 4.6 5.2 5.0 5.2 5.2	3 5 5 1 1 2 	57 54	4.0		3 5 3 4 1
97 98 100 101 106	312 10 114	84	84 5 9 3 39	84 5 5 9 39					•••	1	27 78 4 39	11500	5.0 2.8	1 5 1	•••	3.7		5 8 1 16

U.S. CENSUS OF HOUSING: 1960

Series HC(3)-375

CITY BLOCKS

Corpus Christi, Tex.


Prepared under the supervision of WAYNE F. DAUGHERTY, Chief Housing Division



U.S. DEPARTMENT OF COMMERCE Luther H. Hodges, Secretary

BUREAU OF THE CENSUS

Richard M. Scammon, Director (From May 1, 1961) Robert W. Burgess, Director (To March 3, 1961)





BUREAU OF THE CENSUS

RICHARD M. SCAMMON, Director (From May 1, 1961)
ROBERT W. BURGESS, Director (To March 3, 1961)

A. Ross Eckler, Deputy Director
HOWARD C. GRIEVES, Assistant Director
Conrad Taeuber, Assistant Director
Morris H. Hansen, Assistant Director for Statistical Standards
Charles B. Lawrence, Jr., Assistant Director for Operations
Walter L. Kehres, Assistant Director for Administration
Calvert L. Dedrick, Chief, International Statistical Programs Office
A. W. von Struve, Acting Public Information Officer

Housing Division-

WAYNE F. DAUGHERTY, Chief
DANIEL B. RATHBUN, Assistant Chief
BEULAH WASHABAUGH, Special Assistant
MILTON D. LIBBERMAN, Chief, Coordination and Research

Decennial Operations Division—GLEN S. TAYLOR, Chief Electronic Systems Division—Robert F. Drury, Chief Field Division—Jefferson D. McPike, Chief Geography Division—William T. Fay, Chief Population Division—Howard G. Brunsman, Chief Statistical Methods Division—Joseph Steinberg, Chief

Library of Congress Card Number: A61-9347

SUGGESTED CITATION

U.S. Bureau of the Census. U.S. Census of Housing: 1960. Vol. III, City Blocks.
Series HC(3), No. 375.
U.S. Government Printing Office, Washington, D.C., 1961.

For sale by the Superintendent of Documents, U.S. Government Printing Office, Washington 25, D.C. or any of the Field Offices of the Department of Commerce - Price 35 cents.

Table 1.—CHARACTERISTICS OF HOUSING UNITS, FOR THE CITY: 1960

Subject	Number	Percent	Subject	Number	Percent
All housing units	51,667	100.0	Occupied housing units—Con.		
CONDITION AND PLUMBING			COLOR		
Sound With all plumbing facilities Lacking some or all facilities Deteriorating With all plumbing facilities Lacking some or all facilities With flush toilet No flush toilet Dilapidated	40,129 1,474 7,241 5,153 2,088 1,721	80.5 77.7 2.9 14.0 10.0 4.0 3.3 0.7	White Nonwhite PERSONS PER ROOM 1.00 or less 1.01 or more AVERAGE NUMBER OF ROOMS	42,728 2,754 36,061 9,421	93.9 6.1 79.3 20.7
Occupied housing units	45,482	100.0	Owner occupied	5.2 3.7	
Owner occupied	28, 273 17, 209	62.2 37.8	Average valuedollarsdollars	11,200 55	***

NOTE.—On the map for Corpus Christi approximately 2,250 blocks are identified.

Table 2.—CHARACTERISTICS OF HOUSING UNITS, BY BLOCKS: 1960

				All housi	ng units	by condi	tion and p	lumbing					Occ	upied hou	sing units	·		
Blocks				Sound			Deteri	orating			Ov	vner occupi	ied	Rer	nter occup	ied		1.01
within census tracts	Total popu- lation	Total	Total	With all plumb- ing	Lack- ing some or all	Total	With all plumb-	Lac some facil		Dilap- idated	Total	Average value	Aver- age num-	Total	Average con- tract	Aver- age num- ber	Occu- pied by non-	more per- sons
				facil- ities	facil- ities		ing facil- ities	With flush toilet	No flush toilet			(dollars)	ber of rooms		rent (dollars)	of rooms	white	per room
	1681	1126	773	767	6	190	189	.1	•••	163	166	10500	3.4	519	56	2.4	.1	17
7***	1 19	1 5	••••	•••		•••			• • •	•••	• • •				•••		•••	
10	19	1	5	4	1	• • • •	***	• • • •	• • • •	• • • •	* * * *			5	• • • •	3.4	• • • •	١.,
11	10	6	6	6	•••	•••		•••	• • •	•••	2			2	• • •	•••	• • •	
17	5	4	6	6	•••	:::	•••	•••	• • • •	•••	2	***	•••	1	• • •	• • • • •	• • •	• •
20	20	12	12	12						***	2	• • • •	***	7	59	3.1	• • •	••
23	9 17	5 5	5 4	5 4	• • • •	•••	***	• • •	***	• • • •	2	• • •		3 5	• • •	3.0	• • •	
25	27	5	5			1				ĺ	•••	•••			***		•••	
26	11	3		5			•••		• • • • • • • • • • • • • • • • • • • •		• • • •	• • • •		5	46	2.8	:::	
28	32	15	15	15	•••						2		•••	12	61	2.6		• • •
29 · · · · · ·	39 38	15 19	15 19	15 19	• • • •		•••	• • • •		• • • •	5	•••		13 14	40 42	2.0	• • •	
31-+-	24	13	13	13		• • • •					ร			9	59	2.8		
33	27	13	13	13	•••	•••	•••	•••	•••	••••	•••	•••	•••	10	43 49	1.7	••••	
38	30	16	16	16	:::		:::	:::		:::	5	:::	3.8	7	51	2.4		••
39	11	11	11	11	•••	•••	•••	•••	• • •	•••	•••	•••	• • •	6	75	3.7	•••	••
40 41	25 23	14 13	14 13	14	•••	• • • •	•••	•••	•••	•••	1	•••	•••	6	44	3.0	•••	;
43	2	12	12	13 12	***			***		-::	2			9	68	2.6		٠.
45	6 34	.3	•••	•••		• • •	•••	• • •	•••	•••	• • •	•••		•••	• • •	• • •		• •
48	125	22 62	20 62	60	3	2	2		:::		62		2.5	7	43	2.4		
50	56	16	•••	• • •	•••	16	16	•••	•••	• • •	• • •	•••	•••	12	35	2.1		
52	14	9 5	6	6	***	3	3	•••			2	• • • • •		5	50	2.0	•••	
53***	9	36	32	32	•••	••••	•••	•••		4	2	:::	***	2			:::	•
55	27	18	18	18		• • • •		•••	•••	•••	3	•••	•••	10	56	2.7	•••	2
57	60 18	28 32	28 32	28 32		:::		:::			4			21 8	51 43	2.5	:::	2
58	50 i	19	13	13		6	6				ã]			10	48	2.3		3
61	39 53	19 63	10 63	10	•••	9	9	•••	* * *	•••	3	• • •		10 20	42 47	3.0	***	9
62	33	15	15	63 15							4 [:::		10	44	2.6		2
65	71	30 12	30	30	•••	•••	•••	•••	•••	. ***	7	17000	.5•9	19	53	3.1	• • •	
69	118	61	11 28	11 28		1 26	1 26			7	5		4.0	31	44	2.6		12
70	32	15	6	6		1	1	•••		8	2]		11	58	3.4	.,.	• • •
71	31 32	13 21	3	3 5	•••	7 4	7 4	•••	***	12	3 5	• • • •	3.6	9	57 44	2.2	•••	. 1
75	17	11	10	10			*			1	• • •			17	42	5.6		***
78	2	1	•••		•••	•••	•••	4.5	•••	•••	•••	•••		•••	*::	:::	• • •	•••
80	19 27	16 14	15 12	15		1 2	2	:::			3			10	46 86	2.8		2
84	57	19	11	11	•••	'8	8	•••	•••	• • •	2	•••[•••	11	52	3.1	•••	7
85	45 33	33	29	29	:::	5	5			3			• • • •	17	59 44	2.2		6 5
87	62	44	23	23		20	20			1	3			21	42	2.1		6
88	39	22		20					• • • •	22	2	•••	•••	20	58	2.4	• • •	3

Table 2.—CHARACTERISTICS OF HOUSING UNITS, BY BLOCKS: 1960—Con.

T	1		, -2 , - 1 , -1	All housin	g units	by condit	ion and p	lumbing					Öccı	ipied hou	sing units			
DI I				Sound			Deteri				Ow	ner occupi	ed	Ren	iter occup	ied		1.01
Blocks within census tracts	Total popu- lation	Total	Total	With all plumb- ing facil- ities	Lack- ing some or all facil- ities	Total	With all plumb- ing facil- ities	Lack some facil With flush toilet	or all	Dilap- idated	Total	Average value (dollars)	Average number of rooms	Total	Average con- tract rent (dollars)	Average number of rooms	Occu- pied by non- white	or more per- sons per room
89 90 91 92 93 94 95	46 46 26 45 12 12 22	26 2 4 64 15 39 63	47 10	47 10		3 17 9 25	17 9 25			23 17 17 6 14 22	2 3 2 2 1 2			24 ••• 10 25 2 5	55	1.8 1.4 1.7 2.0	.1	7 *** 6 3 2
2 8 9 20 27 28 29 31	*1113 **14 17 4 79 24 80 80	533 1 17 2 5 43 17 33 33	294 5 6	251 5 6	43	42 4 11	31	.9	2	197 13 33 33 33	50 1 15 1	10000	2.5	359 14 3 28 16 30 31	45 31 58 68	2.8 1.8 1.8 2.8 3.0 2.5	.3	10
37 39 40 41 42 43 45 46	6 26 56 53 23 71 6 10 77 55	1 11 32 17 10 23 3 36 54 22	34 6 22	8 22 34 3	10	14	11	3		1 3 10 23 2 42	2 1 2 4 2 4			9 21 12 10 19 ••• 3 32	53 50 46 40	2.9 3.0 4.0 2.5 2.9	. ;	3 2 3 1 8
48 50 51 52 54 55 60 61	29 **44 64 **56 2 **68 **49 **31 7	11 13 32 26 1 36 29 10 1	11 13 31 26 35 29 10	11 5 30 21 26 26 10	8 1 5 9 3	1			•••	1	3 3 1 5 1		3.6	10 10 16 19 19 19 7	44 49 47 43 48 42	2.8 2.8 2.3	•••	2 3 9 1 6 1
68	13 **43			6	:::	:::	:::	:::		•••			:::	5		2.8	:::	
3 2 3 6 10 11 17 20	**731 2 32 **33 7 17 4 20 4	49 6 7 8 3 19	49 6 7 6 19	5 5 12	64 31 2 2 1	2	88	42	•••	26	34	22000	5.1	353 1 27 4 7 5	56 47 38	1.1	5 2 1	35
21 23 25 29 31 36 38	6 **7 3 8 20 50 4 46 8 34	1 12 17 50 4 39	12 17 50	13 50 39	4				•••		4	449		8 17 41 38	95 55 158	1.2		3
40 50 51 52 53 54 56 66		1 51 14 1 38 11	19 3 18 11	19 3 4 11	14	.17	23 2 7		• • • •	8 8	5 1			21	44 47 46 42 46 42 64	3.0		10 5
67 68 69 75 76	10 37 11 17	10 24 27 10) 3 4 7 1 3	4	3	20	20	26	• • •	6					33 46 1 31	3 4.3		1
4 3 4 5 6 7 8	22 15 80 32	2 8 5 49 2 17 7 24	3 · · · · · · · · · · · · · · · · · · ·	3 5 11 3 5 12	24	1 1 ⁴ 3	3 4 5 2 1 8 7 7	1 6	1	1 2	4	• • •		38 13	5 41 5 42 6 35 7 44	3.5 4.0 3.5 3.5	1 42 5 13 6 19	1 8 2

Corpus Christi, Texas

Table 2.—CHARACTERISTICS OF HOUSING UNITS, BY BLOCKS: 1960—Con.

				All housin	g units	by condit	ion and p	lumbing					Occi	upied hou	sing units			
				Sound				orating			Ow	ner occupi	ed	Ren	ter occup	ied		1.01
Blocks within census tracts	Total popu- lation	Total	Total	With all plumb- ing facil- ities	Lack- ing some or all facil- ities	Total	With all plumb- ing facil- ities	Lac some facil With flush	or all ities No flush	Dilap- idated	Total	Average value (dollars)	Average number of	Total	Average con- tract rent (dollars)	Average number of rooms	Occu- pied by non- white	or more per- sons per room
9 10 11 12 13 14 15 16 18	6 37 59 38 34 280 16 38 68	4 36 38 33 11 72 22 24 30	18 24 4 10 58 1	1 10 54 1 3	17 24 3	18 9 13 1 14 6 12 22	21 5 1 5 4 6 4	toilet 16 8 8 11 2 6 18 10	toilet	5 16 15 2	2 3 2 4 5 1 2	:::	3.6	19 29 13 11 63 3 14 22	28 38 34 43 40 39	2.7 2.0 2.7 4.5 4.4 2.6 3.9	19 30 16 11 61 4 17 21	3 8 1 21 21
19 20 21 23 24 25 28 29	26 21 20 44 21 77 76 69 53 26	16 7 5 27 10 34 30 33 14	4 2 4 18 5 9 10 7 9 6	3 • 4 13 47 9 6 8 2	1 2 5 1 2 1	125 1 9 4 4 7 7 1 5 5 3	3 14 2 15 14 15	95.5193.43	1	1 1 3 11	2 1 3 6 7 4 2	8500 7500	5.7	15 6 5 20 8 26 21 17 10 7	43 39 42 37 44 22	3.4 2.7 4.0 3.3 3.5 3.5 3.2 2.7	15 6 5 22 8 29 26 16 12 7	1 3 1 1 1 6 5 2 6 1
31 32 33 34 36 39 40 41	152 3 25 92 24 24 **38 **38 4 *398	48 22 29 10 15 16 2 92	8 6 9 5 8 11 •••	6 6 9 5 7 10 70 8	1 1	39 15 2 3 5 13 5	14 4 2 2 1	25 1 1 1 3	1	1 5 15 15 4 8	1 5 12 6 3 1	7000 7000 10000	4.4 5.2 4.7	41 ••• 5 16 3 7 11 ••• 78 9	37 43 32 35 32 40	4.1 3.40 3.46 2.67 3.7	40 25 9 8 11 80 13	11 2 3 2 3 2
44 45 47 48 49 53 56	42 38 98 32 59 34 98 476 78 48	18 15 38 19 17 13 35 143	12 6 16 6 7 7 6 112	12 6 16 5 7 6 5 100	1 1 12 1	678563 119216	66646285553	1 2 1 3 14 16	•••	14 8 4 3 18 12 13 8	5 6 19 4 6 3 2 12 2	9000 9000 9000	6.2 4.6 4.5 4.5 4.8	8 8 15 10 11 8 23 118 28 12	45 44 40 45 41 33 45 45	4.69.845.694.8 22.445.55.48	21 14 14 14 11 21 21 21 10	2 3 6 5 1 8 27 4
59 60 61 63 64 65 66 68	58 19 88 **5 111 *21 193 35 32 194	21 8 47 49 8 55 15 13	9 1 2 ••• 19 5 55 11 8 66	9 1 2 ••• 9 5 55 11 7 66	10	11 5 39 8 1	7 35 7 2 3	4 2 34 1 1 2		22 2	3 2 11 6 2	8000 9500	4.6	18 5 44 21 55 13 11 63	46 41 45 30 59 48 30	3.2 5.0 3.0 3.3 4.0 3.1 3.3 3.9	12 4 42 13 2 55 10 11 64	.5 *** 9 1 10 2 3
71 72 75 76 76 78 79 80	34 28 112 120 7 48 20 11	14 12 4 41 45 3 9 7 10	41 ••• 2 1	8 9 21 41 2 1		6 3 19 4	6 3 19 4			5 6 5	3 5 14 11 1 2	12500 7500 11000	7.0 5.2 5.5	7 3 21 29 8 6 29	50 42 69 55 30	3.7 3.9 3.9 3.3 2.5	30 5	2 1 5 9 6 3 1 2
82 83 85 85 87 88 90 91	19 82 4 28 17 24 34 34	15 27 27 20 33 7 22 9 24	8 5 3 1 3	7 4 ••• 2 1 3 1 17	1 1 1 1 1 1 1 1 1 1 1 1 1 1 1 1 1 1 1 1	2 7 2 1 3 19 5 7	2 4 1 1 1 2 7	3 1 1 2 8 3		11 12 20 19 27 6	1712311132	13000	5.0	5224562894 1894	35 35 30 40 42 47 54	3.2 3.8 4.0 3.5 3.4 3.1	1	28 • 2 • 26 4 2 3 5
93 94 95 97 98 100	50 21 40 36 63 36 39 6 24	16 18 11 9 27 28 14 11 10 8	2 5 1 1 3	1 1 4	1 1 1	6 *** 3 9 3 7 3 4 3	2 3 3	1 1 7 1 5		6 18 6 16 20 6 7 3 3	3 2 1 1 3	0 0		13 9 5 13 7 8	49 57 54 30 34	3.5 5.2 4.6 5.3 3.4 5	3	5343634 ••• 21 2
103 104 107	26 19 7 10	3	7	7	3 17	2 2	1	•••	1	•••	3 2 •••	• • •		5 4 •••	34	1.1		2

Table 2.—CHARACTERISTICS OF HOUSING UNITS, BY BLOCKS: 1960—Con.

	T			All housir	ng units	by condit	ion and p	lumbing					Öccı	pied hou	sing units			
				Sound			Deteri	orating			Ov	vner occupi	ed	Rer	iter occup	ied		1.01
Blocks within census tracts	Total popu- lation	Total	Total	With all plumb- ing facil- ities	Lack- ing some or all facil- ities	Total	With all plumb- ing facil- ities	Lac some facil With flush toilet	or all	Dilap- idated	Total	Average value (dollars)	Average number of rooms	Total	Average con- tract rent (dollars)	Aver- age num- ber of rooms	Occu- pied by non- white	or more per- sons per room
5 2 3 4 5 6 7 8	2834 75 47 57 82 36 55 63 28 73	1083 21 20 17 31 12 20 21 13	802 16 16 15 15 6 9 16 6	797 16 16 15 15 6 9 16 6	5	244 34 16 55 10 47 6	243 34 2 16 5 10 4 7 6	1	•••	37 2 1 1	464 10 12 6 7 6 8 12 6	7500 12000 7000 9000 5500 7000 8000	5.4 6.0 4.8 5.7 4.9 5.6 5.0 5.2 5	388 11 5 8 18 4 9 7 4	49 61 55 57 47 54	3.5 3.5 3.2 4.4 4.4 5.7 3.0 4.3	206 14 11 13 9 3 6	136 5 1 5 3 2 3 4 1 6
10 11 12 13 14 15 16 17 18	22 47 17 21 18 42 55 58 65 24	10 12 6 8 10 17 21 28 25	8 7 2 8 10 14 18 27 23 8	8 7 2 8 10 14 18 25 23 8		2444	2 4 4 2 2 2 1 2 1	•••	•••	1 1 1 1 1	4 8 3 6 8 12 5 8 10 5	9000 10000 9000 7500 7500 6500	5.8 5.8 5.3 5.9 6.6 4.8 5.2 5.2	3 3 2 1 7 10 9	51 45	3.9	375 125 422 1	2 1 1 1 1 1 4 4
20 21 22 23 24 25 26 27 28	62 45 52 21 35 53 25 58 35 52	29 16 20 7 9 24 14 20 16	27 14 13 7 9 24 14 19 16	27 14 12 7 9 23 14 19 16	1	2 2 4	2 2 3	1	•••	3	14 78 3 3 5 6 11 11	8500 8500 8500 8000 8500 7000	4.9 5.4 5.6 5.2 6.3 4.5	9 4 7 5 12 5 5 2	46 50 62	3,3 3.0 4.4 3.9 3.0 3.6 4.4	13 6 4 1 3 6 8 4 2 3	3 3 4 1 3 3 1 4 1 3
30 31 32 33 34 35 37 38 39	99 18 67 15 45 18 25 27 66 48		7 26	27 9 28 15 20 7 5 7 26	1	5	1		•••	10	9 5 11 4 8 3 2 7 15	9000 8500 9500 8500 7500	5.1 4.6 6.2 5.8 7.4 5.2 4.9	17 2 10 1 4 2 4	52 ••• 59	4.2 4.0 5.8 4.3	2 1 3 5 3 .1	1 1 3 2
41 42 43 44 45 46 47 48 49	57 67 38 76 35 41 44 33 45	32 19 26 11 16 16 16	32 13 19 11 16 16 16	22 32 13 19 11 16 16 16 16	***	6 7	67				8 11 6 9 10 9 11 8 7	9000 8500 11500 9500 9500 9000 7000 8500	4.5 4.5 5.3 5.2 5.9 5.2 6.5 6.1 6.0	10 15 7 14 1 5 2 3	55 60 50 54	4.0 3.9 3.4	1 2 2 7 2 1 3	4 5 1 1 2 1 1
51 52 53 54 55 56 57 59	80 53 90 69 57 18 12 7	18 27 25 20 33 7 4	1 3 12 3 17	12	:::	9 16 23 12 15 16 7	15 16	000		1 1 2		6000 6500 7500 6000		10 12 7 16	46 55 57 54 56	3.7 4.1 5.1	1 3 3 6 1 2	1 3 1
63 64 65 66 67 70	4 32 5 48 64 5 6	10 3 21 22 1	5 13	13	•••	13 8	13 8			3	6	7000	5.3	:::	57	3.3	2	2 *** 4 3 ***
6 2 3 4 5 6 7	30 80 131 92 50	21 46 10 10 17 27 21	17 44 8 10 13 20 17	10 13 19 17	1	3 2 2 4 7	3 2 2 3 7 2	.1		•••	111 24 5 6 9 22	5 6500 7500 7500 7500 7500 7500 4500 7500	5.1 5.0 4.6 4.7 4.6 4.3 4.5	19 19 27 2	9 56 4 56 7 46 4 36	3.8 3.6 4.6	1	2 2 2 8 15 9
10 11 12 13 14 15	54 213	16 63 27 22 16	16 61 26 22 16 51	16 61 26 22 16 51		1	1		•••	5	35 11 16 13 21	8000 7500 7500 8500 8500 9000	4.7 4.5 4.3 4.7 4.4 5.5	21 13 5 39	56 56 58 58 59	2.9 3.8 4.4	1	13 4 2 3 16

Corpus Christi, Texas

Table 2.—CHARACTERISTICS OF HOUSING UNITS, BY BLOCKS: 1960—Con.

	T			All house	ng units	by condi	tion and	olumbine			T		· ·	upied ho	ieina	te		
				Sound		-,		iorating			0	wner occup			nter occu		7	Т —
Blocks within census tracts	Total popu- lation	Total	Total	With all plumb- ing facil- ities	Lack- ing some or all facil- ities	Total	With all plumbing facilities	some	king or all lities No flush toilet	Dilap- idated	Total	Average value (dollars)	Average number of rooms	Total	Average con- tract rent (dollars)	Aver- age num- ber	pied by non- white	I.01 or more per- sons per room
18 19 20 21 23 24 25 26	130 145 155 99 91 113 128 116 37 41	44 68 51 28 27 31 32 36 11	44 59 46 28 27 31 32 36 11	44 59 46 28 27 31 32 36 11		8 3	8 3	0 11 0 10 0 10 0 10 0 10 0 10 0 10 0 10		1 2	27 20 24 20 24 26 28 26 13	9000 9000 9000 9500 9500	4.7 5.0 4.9 5.2 5.3 5.1	16 38 21 8 2 5 4 6 4	57 57	3.5 7 3.5 4.9 4.6		3 10 8 2 1 4 3 2
28 29 31 32 33 34 35	50 38 24 27 24 29 7 24 163 82	16 11 12 10 9 10 4 9	16 11 12 10 9 10	16 11 12 10 9 10 9 41 26		15	15			11	13 7 11 9 7 7 7	12000 10500 9500 13500 13000 10500 10500 11500	5.03 5.03 5.03 5.03 5.03 5.03 5.03 5.03	3 4 1 2 2 2 38 17	58	3.7		10 6
38 39 40 43 45 46 49	63 80 49 73 39 47 99 **59	26 26 17 22 15 17 37 10 8	26 21 16 22 15 17 29 10 8	26 21 16 22 15 17 29 10 8		8	8		•••	1 1	12 14 12 18 10 13 10	17500 9500 12000 14500 20000 14000 10500	5.9 4.9 5.2 5.8 7.3 6.3	12 12 4 4 3 22 7	54 53 51 45	3.6 3.6 3.9 3.6		111111111111111111111111111111111111111
53 55 55 57 58 60 61	28 90 378 53 50 17 158 6	1 13 48 140 19 4 23 64 2	13 46 140 19 23 9	13 46 135 19 21 9 61	2	2	2	•••			4 2 119 17 9 3 55	12500 14500 15000	4.6	7 36 17 1 10 4 6	56 52 64 41	4.3 3.3 3.8 2.6 4.3	1	1 12
63 64 65 66 70 71 72 73	13 183 332 110 89 68 118 65 74	67 112 33 28 31 24 39 24 28	2 66 111 33 28 31 24 39 24 28	2 65 111 33 28 31 24 39 24 28	1	2	2		•••	2	2 50 53 29 20 8 22 35 24 26	11500 10500 10500 13500 10500 10500 11500 13000 12000	5.5 4.9 5.0 5.4 5.8 5.0 5.8	3 15 48 4 6 2 2	55 53	3.3		20 3 2 1 1 1
75 76 78 79 80 81 82 83	19 33 36 43 37 29 54 63 88 159	7 13 15 12 13 13 18 20 29	7 13 15 12 13 13 18 20 29	7 13 15 12 13 13 18 20 29 51							6 12 9 7 11 8 17 20 25 40	14500 10500 11000 14000 12500 10500 11500 12500 10500	5.8 5.8 6.0 6.0 5.4 6.0 5.4 6.8 7	1 6 5 1 2 6	39	3.2		1 1
85 86 87 90 91 92 93	52 62 82 49 185 62 60 55 191 127	11 19 26 17 58 18 21 15 86 50	11 19 26 17 58 18 20 15 69 50	11 19 25 14 58 18 20 15 67	2	1	1				8 19 23 9 52 10 11 11 58 38	11000 10000 14500 22000 10500 7500 8500 8500 6000 20000	5.8 5.7 6.9 5.8 5.6 4.9 7.2 2.8	3 1 7 6 7 10 3 22 11	39 77 68 61 60 84	2.9 5.0 4.9 4.2 3.3 2.6		1 1 1 1 4 9
95 96 97 98 100 101 102 103	168 42 61 94 65 82 32 93 77	53 15 21 26 23 25 12 26 23 25 12 28 34	46 13 20 25 23 23 10 25 28 33	46 13 20 25 23 23 10 25 28 33	•••	2 2 1 1 2 2 1 1 1 1 1 1 1 1 1 1 1 1 1 1	2 2 1 1 2 2 2 1 1 1 1 1 1 1 1 1 1 1 1 1			5	18 11 16 18 19 15 9 20 20	6000 7500 7000 7500 9500 9000 9000 8500 9000	4.2 4.5 5.3 4.6 5.9 5.1 5.3 5.3	29 3 4 8 3 9 3 6 7 8	52 64 58 59 61 145	3.4 4.0 4.4 3.8 4.3 4.6		14 2 5 2 5 1 3 1 4
105 106 107 108 110	94 63 66 64 70 152	29 22 20 22 20 46 33	29 22 20 22 20 45 33	29 22 20 22 20 45 32	1	1	1	• • • •		• • • • • • • • • • • • • • • • • • • •	23 21 19 22 17 34 29	13000 18000 21000 23000 20000 9000 10500	6.2 6.8 6.6 7.2 5.3	5 1 1 3 11 3	69	4.2		1 2 4 2

Table 2.—CHARACTERISTICS OF HOUSING UNITS, BY BLOCKS: 1960—Con.

				All housin	g units	by condit	ion and p	lumbing					Оссі	ipied hou	sing units			
				Sound			Deterio				Ow	ner occupi	ed	Ren	ter occup	ied		10.1
Blocks within census tracts	Total popu- lation	Total	Total	With all plumb- ing facil- ities	Lack- ing some or all facil- ities	Total	With all plumb- ing facil- ities	Lack some facili With flush toilet	or all	Dilap- idated	Total	Average value (dollars)	Average number of rooms	Total	Average con- tract rent (dollars)	Average number of rooms	Occu- pied by non- white	or more per- sons per room
112 113 114 115 116 117	120 50 10 25 266 76 66	40 18 4 6 85 18	40 18 5 84 18	40 18 5 83 18 19	· · · · · · · · · · · · · · · · · · ·	1	i 1		•••	•••	35 16 6 75 17	9000 8500 17500 12000 10000	4.9 5.5 5.8 5.8	4 2 7 1	75	4.7		3 1 1 6 2
7 1 2 3 4 5 6 7	*3834 235 363 96 238 203 155 247 *547	1198 83 139 43 92 67 53 76 144	1071 55 104 38 72 67 39 67 143	1063 54 104 38 72 66 39 66 142	1	112 23 31 5 15 13 9	108 23 29 5 15	3	1	15 5 4 5	678 25 60 11 43 11 10 31 120	9500 7500 9000 10000 11500 9000 8500 9000	4.9 4.6 5.0 4.6 4.8 4.7 4.5 5.0 4.8	409 43 66 23 34 52 32 35 20	53 55 47 38 50 45 62	3.4 3.2 3.4 3.5 2.2 2.8 3.5	.1	219 23 19 5 11 32 19 24 14
10 11 12 13 14 15 16 17	91 136 170 124 232 178 158 192 187 186	25 369 369 45 64 58	25 36 49 31 60 47 40 58 58	25 348 348 360 47 40 56 58	1	25 6	1 5 6		•••		21 35 43 24 46 36 28 27 45	10500 9500 8000 8000 9500 9500 9000 11500 9000	5.0 4.8 4.7 5.6 4.7 5.0 5.0 5.3	6 7 12 11 15 30 8	63 66 50 46 61 64 54	4.7 4.1 4.3 5.1 3.1 3.7 4.1		3 6 4 5 7 14 9 10 4 5
20 1 3 4 5 15 15	*700 166 9 34 20 21 46 75 5	249 56 2 16 12 11 14 24 1	160 18 4 8 9 13	157 18 4 8 9 13	3	48 18 6 1 1 7	46 18 6	1	1	41 20 6 4 1	100 14 1 1 5 10 12	13500	4.5 4.3 3.8 4.4 3.4	120 34 11 11 6 3	•••	3.4 3.7 3.5 2.5 1.8	0 0 0 0 0 0	44 14 3 1 1 3 5
17 18 19 20 21 27 30	86 113 33 41 **16 5 15	35 39 13 14 2 1 4 3	21 38 11 14	18 38 11 14	3	8 1 2	7 1 2		1	6	12 24 11 9	8500	2.8 5.3 5.3 5.3	22 7 	58 59	2.5		1
9 2 3 4 5 6 7	*10173 20 10 271 91 132 *101 41 26 576	2456 8 3 79 32 36 22 8 26 132	1365 3 34 25 9 15 8 13	21 8 13 8	177 5 4 1 2	19 5 •••	13 2 	236 3 4 3 5 3	18	263 1 21 1 8 2	12	7500 3500 3500	4.2 6.2 3.7 3.3	18 19 11 8	37 41 32 31 22 55	3.2 2.7 2.9 2.9 2.0		1144 4 25 11 16 13 6 3
10 11 12 13 14 15 16 17 18	137 107 132 99 79 65 92 75 38	34 37 40 20 31 17 16 33 12 31	17 29 11 6 11 8	12 16 16 28 11 5	1 1 1 1 1 1 1 2	24 25 23 2 2 5 7 19 4	22 1 5 7 4	66 44 11 11 11 15 5	10	1 1 3 3	5 8 9 10 11 10	5500 8500 5500 6500 5500 4500 5500	4.0 4.4 4.7 3.7 4.8 3.5 3.8	28 8 11 5 4	37 45 43 40 39	2.5 2.8 3.9 3.0 3.8	.1	11 4 8 7 5
20 · · · · 21 · · · · 22 · · · · 23 · · · · 24 · · · · 25 · · · · 26 · · · · 27 · · · · 28 · · · · 29 · · · ·	182 130 109 113 122 183 98 145 131	37 24 21 25 26 33 28 25 29	12 10 13 21 28 16 11 27	12 10 13 16 27 16 11 26	1 5 1	11 14 2	7 6 9 4 3 11 13	2 3 1 1 1 			20 13 7 6 15 13 15	4500 5500 4500 4500 4500 5500 5500	3.9 4.7 4.7 4.0 4.5 4.6 4.9	16 15 15 12 12	42 45 55 57 79 45	3.5 2.6 3.8 3.8 3.8	0 0 0	16 13 13 16 22 7 14
30 31 32 33 34 35	310 259 265 307 261 *261 33	88 63 62 78 56 63	32 27 14 14 20	23 22 12 10 20	2 9 5 2 4	28 32 30	12 15 26 32 20	25 14 15 4 6	•••	3 3 34	36 32 31 8	3500 3500 4000 4500 4000	3.7 3.9 4.0 3.9	17 21 33 36 40	39 34 36 38 38 35	2.6 3.0 3.1 3.4		29 32 32 31

Corpus Christi, Texas

Table 2.—CHARACTERISTICS OF HOUSING UNITS, BY BLOCKS: 1960—Con.

***********				All housi	ng units	by condit	ion and p	lumbing					Оссі	upied hou	sing units			
				Sound			Deteri	orating			Ov	ner occupi	ed	Rer	iter occup	ied		1.01
Blocks within census tracts	Total popu- lation	Total	Total	With all plumb- ing facil- ities	Lack- ing some or all facil- ities	Total	With all plumb- ing facil- ities	Lac some facil With flush toilet	or all	Dilap- idated	Total	Average value (dollars)	Average number of rooms	Total	Average con- tract rent (dollars)	Average number of rooms	Occu- pied by non- white	or more per- sons per room
38 39 40 41 42 43 45 46	125 132 279 60 *216 120 119 133 133	36 38 79 18 47 26 24 29 30	35 32 70 17 28 20 15 9	30 30 66 8 21 13 14 9	5 2 4 9 7 7	1 3 3 1 18 6 7 17 18 21	5 1 4 16 12	13 13 13 5 5 16 6	•••	3 6 1 2 3 1 2	1 9 13 4 24 19 12 18 14	5000 6000 4000 3500 4500 4500 4500	4.7 4.9 3.7 3.4 4.8 4.8 4.4 3.9	22 16 44 11 17 4 12 10 13	47 38 37 30 33 *** 40 38 36	3.6 3.7 3.4 3.1 3.1 3.3 2.3 2.3	* * * * * * * * * * * * * * * * * * *	14 15 30 7 28 14 10 16 16
49 50 51 53 54 55 56	200 169 148 68 48 54 69 115 178	36 32 30 15 12 8 14 25 40	16 8 14 11 8 4 5 16 12	15 7 13 10 8 4 5 15	1 1 1 1 1 1 1 1 1 1 1 1 1 1 1 1 1 1 1 1	15 13 10 3 3 8 4 27	14 9 10 1 2 3 7 4 17	1 4 2 1 1 1 1 1 1 1 1 1 1 1 1 1 1 1 1 1		5 11 6 1 1 1 5	20 19 17 14 6 4 11 14	4000 3500 4500 4000 5500 4500 4500	4.8 4.8 4.1 5.0 4.7 4.7	14 8 13 5 4 3 8 26	45 38 36 44 40 31	3.6 2.9 4.4 5.1 2.8		22 18 14 7 4 6 13 24
59 61 62 63 64 65 66 67	69 123 140 42 43 32 103 116 246 253	19 23 28 10 11 9 22 36 53	7 13 17 5 9 5 18 26 33 38	7 12 15 2 7 5 15 24 25	2 3 2 3 2 3 2 8 16	11 10 10 3 2 4 7 19	11 6 6 3 2 4 1 5 11	4 .4 3 2 8 7		1 2 3 1 7	1 12 14 6 3 2 19 21 24 26	5000 4500 3500 5000 4500 3500 3500	5.7 4.9 4.2 5.8 4.8 3.6 3.7	15 9 12 4 7 7 1 9 26 27	36 41 37 48 41 32 34 30	2.5 3.4 3.6 4.0 3.0 3.2 3.0 3.1		12 11 16 4 4 11 10 28 27
69 70 71 72 73 74 75 76 77	143 42 104 66 71 29 186 174 30	34 12 30 21 15 5 40 38 7	34 12 22 16 14 3 23 18 7	32 10 22 15 10 3 18 15 7	22	7 4 1 2 14 14	7 4 2 9 10	5	1	1 1 3 6	21 3 1 6 8 3 21 20 1	4000 4500 4500 4500 4500	4.1 4.0 4.5 4.2 4.7	10 5 26 11 7 1 17 14 6	39 35 45 40 36 29 50	3.8 2.9 3.1 3.1 3.4 3.2 4.2	.2	14 6 16 8 3 20 20 20
80 81 82	97 67 43	17 15 12	16 13 11	13 12 10	3 1 1	1	1 1	•••	:::		13 12 3	4500 5500	3.9	3 9	44	3.0	2	9 7 5
10 2 3 4 6 7 9 10	*8350 127 92 39 11 1 79 23 37 67	2453 34 31 16 7 1 43 8 13 21	907 5 2 ••• 20 6 8 19	748 3 1	159 2 1 1 7 1 4 18	1162 16 7 5 5 22 2 2 3	723 11 3 5 3 16 2	420 5 4 2	19	384	666 12 10 3 2	5500 4000 4500 5000	4.6	1369 16 14 10 2 11 6 8	38 41 28 32 44 40 42 40	3.3 2.6 2.6 2.8 3.4 3.2 4.4 2.4	129 5 1 1 1 1 5 3 8	816 11 7 3 1 10 2 3
12 13 14 15 16 17 18 19 20	15 24 68 48 27 55 126 69 61	3 6 20 18 11 20 43 29 18 22	1 1 3 12 11 10 3 8	1 1 3 11 9 6	1 2 4 2 2	1 7 9 3 4 24 16 12	5522796	1 2 3 1 2 17 7 5	1	12 95 48 33 7	17714 448 771	6000 6000 6500	4.3 4.9 4.9	5 11 17 6 12 27 19 15	30 31 20 39 40 40 38 41	3.2 2.7 3.2 2.8 2.7 2.8 2.7 3.6	1 2 3 4 1 2	3 6 3 2 8 14 8 7
22 23 24 25 26 27 28 29 30	87 132 106 159 117 116 243 128 1	36 45 38 44 32 38 87 40 62	10 6 2 11 20 19 24 20	8 4 1 10 17 16 15 19	22 11 13 3 9 1	16 17 6 16 9 54 19	62 26 29 24 10 25	10 14 10 7 29 8	1 1 1	10 22 30 17 3 10 9 1	1 1 19 9 5 16 13	4500 3500 4000 3500 4000	4.1 3.9 4.8 5.8 4.4 4.3	26 25 28 22 19 21 39 22	30 32 39 39 30 40 37 41	2.3 2.5 3.3 2.5 2.9 3.1 3.2 2.8	10 2 5	9 13 11 16 14 13 30 17
32 33 34 35 36 37 38 40 41	268 94 133 61 168 31 342 47 146 *153	83 31 28 18 43 7 91 17 47 40	9 18 22 10 18 3 20 12 29	8 8 20 9 13 2 12 6 27 10	1 10 2 1 5 1 8 6 2 2	48 11 6 8 19 44 5 14 22	21 3 4 1 17 3 17	23 6 3 5 15 3 27 5 11	2 2	26 2 6 27 4 6	29 11 11 2 13 25 3 8 2	4000 3500 4500 4000 3500	4.1 4.5 4.0 3.8 5.8	38 10 15 13 20 49 8 31 32	31 30 35 33 35 35 31 29 34 35	2.6	3 3 3 11 15 6	28 6 14 7 22 3 43 4 15 17
43	72 97	35	12	11	i	20	14	6	•••	3	3	• • •		23	31	3.3	7 i	12

Table 2.—CHARACTERISTICS OF HOUSING UNITS, BY BLOCKS: 1960—Con.

				All housi	ng units	by condit	tion and p	lumbing					Оссі	pied hou	sing units			
D. I				Sound			Deteri	orating			Ov	ner occupi	ed	Ren	ter occup	ied		1.01
Blocks within census tracts	Total popu- lation	Total	Total	With all plumb- ing facil- ities	Lack- ing some or all facil- ities	Total	With all plumb- ing facil- ities	Lac some facil With flush toilet		Dilap- idated	Total	Average value (dollars)	Average number of rooms	Total	Average con- tract rent (dollars)	Average number of rooms	Occu- pied by non- white	or more per- sons per room
44 46 47 48 50 51 52	73 62 136 67 96 88 96 42 97	19 30 30 19 24 27 21 13 30 43	7 9 18 8 14 9 14 3 6 20	6 7 15 7 7 7 8 2 4	1 2 3 1 7 2 6 1 2 3	9 11 11 9 10 16 8 16 15	5.75492379	4 11 4 3 6 7 4 3 9 5	1 2	3012 21288	5 4 10 8 8 9 11 5 7 20	7000 7500 5000 4500 4500 4500 4500 5500	4.4 4.8 4.19 3.8 4.10 4.11 4.10	9 17 19 10 14 14 8 6 13	38 29 39 39 30 35 39 40 36	3.4 3.4 3.8 2.1 3.3 2.5 3.5 3.5	10.11	8 5 14 6 12 12 14 3 11
54 55 56 57 58 60 61 63	156 199 73 109 93 146 73 76 79	43 46 24 27 26 31 21 24 20 29	22 13 5 13 4 6 6 9 15 18	9 13 5 12 4 2 6 9 15 18	13	16 25 12 15 18 15 13 11	12 10 1 8 11 10 13 13 5	4 15 11 1 4 8 .2	•••	587577	13 15 9 8 12 7 11 8 10	4500 5500 5500 5500 4500 6000 6500 7500 7500	01000000000000000000000000000000000000	18 25 9 17 13 19 9 10 7	38 36 30 36 37 33 45 42 58 47	3.5 3.5 3.5 3.2 3.2 3.2 3.4 4.7 4.7 3.4		17 23 7 10 9 15 6 6
65 66 67 68 70 71 72 75	41 737 189 170 124 56 14 **260 46 49	12 158 49 44 51 23 8 61 15	11 2 36 31 7 7 7 36 13	11 2 34 26 7 7 7 36 13	2 5	1 156 12 11 40 16 8 22 2	1 156 .6 11 29 14 8 16 2	6		124	11 14 16 13 2 8 9	5500 6000 4500 4500 9000 7500	5 · · · · · · · · · · · · · · · · · · ·	1558255 22595 4545	32 37 39 39 49 45 60	4.55.5.20.2 5.5.20.2 5.4.2	0 0 0 0 7 0 0 1 0 0 7 0 0 7 0 0 7 0 0 7 0 0 7 0	3 63 23 18 15 5 3 12 2
77 78 79 80 81 83 84 85	82 47 54 57 69 86 53 63 88 68	25 22 26 17 24 23 19 16 23 24	19 21 17 11 12 13 13 10 7	19 21 17 11 12 13 13 10 7		6 12 10 6 6 16 15	6 1 9 4 12 10 6 6 6 6 15 15	2		•••	15 9 10 12 7 12 9 10 6 4	9000 9000 9500 8500 6500 5500 5000	50000000000000000000000000000000000000	8 6 8 4 13 9 10 6 15 17	55 54 52 46 51 56 49	3.44.5.87.83.99 44.83.99	+++ +++ +++ +++ +++ +++ +++ +++ +++	5 2 2 3 3 3 1 4 6 3
11 2 3 4 6 7 8 9	*5857 43 22 1 21 16 41 44 55 21	1751 20 9 1 4 5 10 13 12	667 1 2 12 10 8	608 1 2 11 10 4	59	609 3 5 1 2	343	251	15	475 20 9	377 1 2 2 2	7000	4.8	1117 14 6 3 7 12 9	36 27 28 44 37 31	3.00 2.07 3.77 3.12 3.12	155	543 5 2 4 4 6
11 12 13 18 19 20 21 22 23 24	17 8 12 7 67 56 63 133 153 115	7. 4 16 18 26 36 42 34	5 7 11 13 18 3	5 6 9 8 18 3	1 2 5	2 7 3 12 17 18 7	2 7 3 1 6 18 7	7	4 2	2 4 1 21 21	6774615	4500 9000 10000 7500	4.0 6.6 6.2	7 10 6 16 26 37 26	48 30 43 42 38 39	3.3 3.3 4.0 4.2 3.6 3.7	10 6 17	9 3 3 16 14 12
25 26 27 28 30 31 32 33 34	21 9 83 110 144 65 66 7 15	5 23 37 33 22 22 24 21	2 10 5 2	2 2 8 5 5 2	2	10 5 12 13 2	10 5 11 13 1	1		3 11 22 16 4 18	1 1 7 7 6 3	10500 7500 8000	5.1 6.9 5.2 	17 26 20 13 14	44085 4454 454 454	3.6 3.9 3.9 2.9	0 0 0 0 0 0	2 6 9 16 8
36 37 38 40 43 44 46 47	130 90 93 76 45 24 21 239 75	33 26 36 26 12 9 6 51 23	5 7 27 8 9 5 1 35 7	5 7 22 7 8 4 1 31 7	5 1 1 1 1	4 17 8 17 2 4 16 13 23	4556 1240 152	14 59 1 2 6 8 21	2	24 2 1 1 1 	3389 21 1 2 6 8	10000 8000 5000 7000 5500	5.4 5.2 4.7 5.3	24 17 17 12 7 8 5 14 12 14	37 31 37 34 41 39	4.07 4.07 4.07 4.04 5.04 5.04 5.05 5.05 5.05 5.05 5.05	6	10 8 8 5 4 1 25 5
49 50 51 52 53	*369 100 67 106 46 28	107 31 21 34 12	5 9 12 9 8	4 8 11 9 8	1 1 1 ••••	88 11 6 20 4	47 2 2 9 4	39 9 4 10	2 1	14 -11 3 5	42 7 5 5 4 2	4500 7500 9000	4.0 4.6 5.4 7.6	46 22 13 25 8 3	34 30 37 37 53	3.5 3.0 3.3 3.0 4.3	1 13 2 4 7	

Table 2.—CHARACTERISTICS OF HOUSING UNITS, BY BLOCKS: 1960—Con.

2022 - 22 - 2				All housi	ng units	by condit	ion and p	lumbing			<u> </u>		Occ	upied hou	sing units)		
	,			Sound			Deteri	orating			O	vņer occup	ied	Ret	iter occup	ied		1.01
Blocks within census tracts	Total popu- lation	Total	Total	With all plumbing facilities	Lack- ing some or all facil- ities	Total	With all plumb- ing facil- ities	Lack some facil With flush toilet		Dilap- idated	Total	Average value (dollars)	Average number of rooms	Total	Average con- tract rent (dollars)	Average number of rooms	Occu- pied by non- white	or more per- sons per room
55 56 57 58 59 61 62 63 64	101 43 70 79 76 29 68 58 32 65	28 11 21 38 29 13 29 27 22 28	1 6 12 11 13 19	7 1 6 12 11 11 14	2 5	57555 1633 11	4555516334	1	1	15 4 16 32 18 12 11	8 8 3 2 2 2 4 3 4 3	12000	6.4	14 22 16 22 20 9 20 15 12	39 33 37 37 49 43 51 55	3.6 2.8 3.3 3.6 4.0 3.7 3.9 3.3	3	8 5 10 7 9 1 4 3
68 71 72 73 74 75 76 77	6 142 5 17 108 46 6 206 177 138	2 36 1 3 23 16 5 60 51 35	10 7 4 13 37 2	10 7 4 10 36	3	11 5 3 1 35 13 30	10 5 2 13 4	1 1 1 21 9	1	15 11 9 4 12 13	9 3 1 13 4 21	5000 8500 4500	4.9	19 10 3 35 43	33 37 31 32 29 35	5.1 5.5 5.0 2.7 5.7	1 8 2 1 8	15 15 4 22 17
80 81 82 83 84 85 86 87	231 279 92 56 111 33 126 6 50 48	72 72 20 18 24 14 26 5 9	72 72 1 24 25 5 1 6	72 72 1 24 21 4 1 5	4	16 13 11 1 1 2 3	11 5 3 1	5 8		3	9 10 4 15	4500 3500 4500	3.8 3.7 4.7	70 72 10 2 23 6 11 3 7	28 32 36 31 40	3.8 4.2 3.7 4.7 3.7 4.5 3.1 3.3	1 2 2 13	16 23 8 7 9 3 13
90 91 92	130 58 64	43 27 20	14 8	10	4 2	26 15 4	14 4 3	12 11 1	:::	3 4 16	16 8 6	5500 4000 3500	4.4 3.8 3.2	20 17 10	32 33 32	3.1 3.2 2.7	9 8 5	12 3 7
12 2 3 4 5 6 7 8	*6599 54 *172 81 167 36 102 80 **81	2963 43 102 35 110 12 33 63 23	2424 42 94 28 73 7 14 36 19	2288 20 88 23 67 7 14 11 12 5	136 22 6 5 6	492 1 7 5 37 4 18 27 4	402 1 5 3 15 4 9 5 2	87 2 2 22 22 22 21 2	3	47 1 2 1 1	590 6 17 5 16 6 2 1 3	11000 25000 16000 15500 11500 6000	5.4 7.0 6.9 5.0 5.1 5.3	1884 29 65 22 55 5 5 26 51 17	57 51 51 46 44 48 41 48 42	3.5 1.8 3.7 3.4 3.0 2.9 1.9 2.8	29	324 4 5 9 3 12 4 4
10 11 12 16 17 18 19 20	28 69 60 42 73 36 38 10 152 76	4 22 15 14 28 14 19 7 35	12 3 6 23 13 10 6 19	12 3 5 23 13 10 6 16	1	10 12 6 4 1 9 15 5	10 12 4 4 9 1	2	1	2 1	6 5 4 1 2 9 7	5500 7500 6000	4.3 5.8 5.3 5.3	15 12 7 16 7 15 3 22 9	38 34 39 45 45 47	2.5 2.9 3.6 3.1 2.9 4.0 4.1	5	9 10 4 5 3 1
23 24 25 27 28 29 30 31	**69 124 43 14 73 96 50 90 52 51	17 38 9 3 20 30 21 23 23	7 8 2 9 24 20 20 20 28	6 8 2 8 24 20 18 18 27	1 2 2 1	10 29 7 9 5 1 3 22	10 26 7 3 4 1 3 2 2	3		2 1 1 2 2	361144534	4500	5.3	128 8 15 22 15 15 16 24	38 42 47 45 47 45 39 43	3.8 3.6 4.1 3.5 3.5 3.7 3.9	19	3 9 4 7 10 3 8 4
33 34 35 36 37 38 40 41	68 25 91 92 36 41 17 33 *141	39 17 65 50 31 22 9 21 62 23	38 17 64 47 31 22 9 20 62	38 17 64 47 29 22 9 20 58	2	1 3	1 3 1				65 49 42 16 17 2	6500 6500 14500 17500 13500	5.3	21 10 48 35 19 17 8 11 38	45 54 67 62 65 70 221 66 56 43	3.1 3.9 3.7 3.1 3.6 4.2 2.4 3.8 4.2 3.6		5
43 45 46 47 48 50 51	140 89 147 120 82 97 84 74 45	47 34 37 29 20 26 21 23 13	47 33 21 6 19 26 21 23 10	47 27 21 6 19 26 19 21 10	6 2 2	1 13 23	10 21	2 2	1	3	8 5 9 5 11 6 7 9	4500 6500 6500 7500	5.6 4.7 5.4 5.2 5.8 5.8	34 19 22 18 9 15 12 11 8	59 68 60 32 45 47 61 47 45 53	3.3 4.1 3.4 3.8 4.1 5.1 5.1 3.0 4.3		10 9 17 12 5 9 7 7 2
53	56 30	27 18	26 17	26 17	:::	1	1	•••	•	··i	3	• • •		16	62 63	3.3		1

Table 2.—CHARACTERISTICS OF HOUSING UNITS, BY BLOCKS: 1960—Con.

				All housi	ng units	by condit	ion and p	lumbing	*				Occi	upied hou	sing units			-
Dlaster				Sound			Deteri	orating			Ov	vner occupi	ed	Ren	ter occup	ied		1.01
Blocks within census tracts	Total popu- lation	Total	Total	With all plumb- ing	Lack- ing some or all	Total	With all plumb- ing	some facil	ities	Dilap- idated	Total	Average value	Aver- age num- ber	Total	Average con- tract	Aver- age num- ber	Occu- pied by non-	or more per- sons
-				facil- Ities	facil- ities		facil- ities	With flush toilet	No flush toilet			(dollars)	of rooms		rent (dollars)	of rooms	white	toom ber
55 58 59 60	*114 20 31 42	63 11 18 25	57 9 18 22	55 9 18 22	2	5 2 •••	5	•••	•••	1	16 4 5 6	11000 24000 28000	6.8 5.2 7.0	38 6 13 14	69 63 64	3.5 3.7 3.5 3.9	***	:::
63	9 49	9 27	9 27	27	• • •	.,,	•••				3	25000	5,2	5 18	66 65	2.2 3.9	***	:::
64 65	39 33 37	26 24 16	26 17 9	26 15 9	2	7 7	7	• • •		• • •	4 6 5	8500	5.7 6.0	17 11 8	75 73 63	4.0 3.5 4.6	1	:::
67	74 34	38 16	31 16	31 16	•••	4	4	•••	•••	3	3	•••	5.4	22 11	54 53	3.8	•••	š
69 71 72	58 55 67	25 19 26	25 19 26	23 17 25	. 2 2		•••	• • •	•••	:::	1 10	7000	5.5	20 6	82 57	4.0 3.7	***	ӕ
73 74	65 84	29 33	29 33	26 32	3		•••	• • •	•••	•••	6 5 12	8500 6500 7500	4.7 5.2 4.4	16 13 18	57 65 66	4.1 3.5 3.8	***	4 7 3
75 76 77	77 66 68	26 27 39	26 27 39	24 23 32	2 4 7	• • •	• • • •	•••		• • •	10 7 10	8000 7000 7000	4.8 5.0 5.9	14 16 20	59 60 82	3.7 3.5 3.4	• • • •	5 5 2
78	30	13	•••	9	•••	4	4	•••	•••	•••	4		•••	5	70	5.2	•••	1
80 81 82	77 60 10	39 41 5	34 41 5	34 41 5	• • • •	5	5	•••	•••	***	8 10	10500 10000	5.3 6.0	24 24	57 63	3.6 3.5	• • • •	
83	46 66	27 36	27 35	27 35	• • • •	1	1	• • •	•••	•••	4 1 4	•••	•••	25 28	56 64	3.9 3.5	1	1 2
85··· 86··· 87···	71 88 **86	48 51 29	44 50 29	44 49 29	1	4	1	• • • •	•••	•••	8 13 9	17500 16500	5.5 5.4 5.6	34 32 17	64 66 85	4.1 3.7 3.6	***	1
88	43 77	25 54	25 51	24 50	1	2	 2	•••	•••		6	•••	6.0 4.9	15	63 59	3.5	:::	i
90 • • • 91 • • •	92 90	66 44	58 27	57 27	1	7 15	7 15	•••		1 2	10 11	7000	4.7 4.7	39 29	65 63	3.9	• • • •	***
92 93 94	18 45 69	9 16 27	3 7 21	3 7 21	• • • •	4 8 5	4 8 5	• • •	•••	2 1 1	3 4 7	8000	5.7	12 16	58 55	4.5 3.9	***	1 ";
95••• 97••• 99•••	65 62 58	35 24 36	34 21 24	31 21 23	3 ••• 1	1 2 12	1 2 12	• • • •	•••	1	8 8 12	6500 9500 8000	4.6 4.4 4.4	22 14 16	56 56 57	4.0 3.4 2.9	• • • •	";
100	*118	40	28	28	•••	11	11	•••	•••	1	8	•••	4.9	28	62	3,8	•••	6
102	28 82	17 45	15 41	15 40	1	2	2 4	• • •	•••	•••	4 14	10500	5.1	12 22	57 64	3.8 3.5	• • • •	";
104	84 111 40	43 68 23	14 63 20	14 63 20	• • •	27 5 3	27 5 3	• • • •	•••	2	11 7 4	8000	4.9 4.9	25 46 18	54 60 52	3.6 3.9 2.7	•••	1 3
107	**118 12 6	28 4 2	28	28	• • • •	• • •	• • •		•••		4	•••	:::	23	70	3.2		***
111	76 30	38 20	29 13	27 13	2	9	9	•••	•••	2	11	13500	5.5	23	64 51	3.7 3.5	***	3
113 114 116	1 32 37	20 22	4 5	4 5	•••	14 14	14 11	3	•••	2 3	•••	•••	4.6	11 15 15	53 53	3.5 3.6	•••	2 1
13	*5291 46	1689 17	1397 17	1388 17	9	274	268	4	2	18	877 4	7500	5.0	616 9	55 65	3.8 4.1	3	32 j
3 4 5	53 63 63	21 21 25	21 21 23	21 21 23	• • • •	2	2	•••	• • •		10 16 12	10000 8000 7500	5.4 4.8 4.7	. 6 5 8	54 61 58	4.5 4.8 3.6	•••	3 1 4
6 7	4 39	3 11		6		***	***			2	7	8000	5.4	•••	•••	:::	• • • •	";
8 9 11	22 8 130	6 6 35	6 6 33	6 33	• • • •	2	2	• • •	• • •	• • •	12	7000	5.0	5 3 20	52	4.6 2.6	• • • •	16
12	62 29	14	14	14	• • •		:::		•••		5 8	7000 6500	5.0 5.0	9	54	4.2	•••	6 2
14	30 34 65	7 11 13	7 11 13	7 11 13	:::	;::	•••	:::	• • • •	:::	4 9	7000	4.8	3 2	•••	:::	1,1	3 1 7
17	46 46	13 17	13 17	13 14	3		• • •		• • •		10 9 10	6500 7000 8000	5.1 4.7	3 4 5	53	4.4	• • • •	**:
20	51 56 43	14 13 14	14 13 11	14 13 11	• • •	***			• • •	• • • •	9 6 9	6500 9500 9000	6.0 4.7 4.8	5 5 4	52	4.4	• • •	3 4 1
22	171 140	46 35	39 28	39 28	• • •	7 6	7			1	38 27	8000 7500	5.4	7	61 52	4.6 4.8	• • •	11 10
24	105 106	26 32 44	25 32	25 32			1	:::	***	:::	19 20	8000 8000	5•2 5•2	6 9	62 63	5.0 4.0	• • •	3 5 4
27	110 119 102	37 35	44 35 31	44 35 31		2 4	2 4	• • •	• • •		23 24 21	7000 8000 7500	5•1 5•3 5•2	13 13 13	54 54 58	3.5 4.2 4.5		4
30··· 31··· 32···	125 140 118	42 40 35	19 22 28	19 22 28	***	23 18 7	22 13 7	1 3	2	:::	14 17	6000 6000	4.9 4.9 4.7	23 19 11	40 45 53	2.8 3.8 4.1	***	12 14 9
33	109	33	32	32		í	í				17 21	7000 7000	5.0	9	58	4.8		5

Table 2.—CHARACTERISTICS OF HOUSING UNITS, BY BLOCKS: 1960—Con.

				All housi	ng units	by condi	tion and p	lumbing					Осс	upied hou	ising unit	i		
DI1-			·	Sound	1		Deteri	orating			0,	vņer accupi	ied	Rer	iter occup	ied .		1.01
Blocks within census tracts	Total popu- lation	Total	Total	With all plumb- ing facil- ities	Lack- ing some or all facil- ities	Total	With all plumb- ing facil- ities	some	king or all ities No flush	Dilap- idated	Total	Average value (dollars)	Average num- ber of rooms	Total	Average con- tract rent (dollars)	Average number of rooms	Occu- pied by non- white	or more per- sons per room
34 35 36 37 38	94 102 67 114 66 53	34 28 17 23 17	33 28 9 12 17	33 28 9 12 17	•••	1 6 10	1 6 10	toilet	toilet	2	21 16 12 22 6 10	8000 8000 9000 7000 8000 7500	5.0 4.9 4.8 4.5 4.7 5.1	7 9 3 1 9	60 54 63 59	3.1 4.0 4.1 4.8	•••	5 6 4 10 6
40 41 42 43	97 50 39 41	23 17 14 18	23 17 14 18	23 17 14 16	2	•••		***	•••	•••	15 7 8 11	6500 6500 6500 5500	4.9 5.3 5.0 4.7	7 8 4 4	54 59	4.0 3.8	•••	8 1 2 1
44 45 47 48 49 50 51 53	82 63 52 51 100 **62 36 54 48 62	20 15 12 16 26 12 11 15 15	20 15 12 16 26 12 11 15 15	20 15 12 16 24 12 11 15 15	2						10 7 8 10 17 9 8 11	6000 7000 8000 7500 7500 8000 9500 7000 6500 7000	4.708 4.116 5.116 5.50 5.50 5.50	9846622464	55 53 57 49	3.4 3.9 4.8 4.0	1	7 4 1 7 4 2 3 4
54 55 56 57 58 60 61 62	43 46 64 **83 71 88 58 53 90 118	16 11 19 21 20 22 14 24 31	16 5 10 16 11 10 3 13 13 18 41	16 5 10 16 11 10 3 13 18 41	**** **** **** **** **** **** **** **** ****	6 8 3 9 12 10 9	6 8 3 9 12 10 9			1 2	11 6 14 16 17 9 10 6	7500 7000 7500 6500 7500 7500 7500 6000 8500	5.0 4.7 4.8 4.4 5.3 4.4 5.3 4.4 4.5	3 4 3 10 3 12 12 13	49 66 80 59	3.4 4.6 3.9 3.8		1 3 4 7 5 5 5 9 10
64 65 66 67 68 69 70 72 74	118 99 92 72 6 76 83 21 13 77	41 31 37 43 4 34 44 11 5	40 24 28 14 29 21 11 1	40 24 28 14 ••• 29 21 11 1		1 4 9 29 5 20	1 4 9 29 5 20			3	15 16 10 8 10 9	5000 7500 8000 11000 9500 8000	4.2 5.2 5.2 5.0 4.7	23 12 23 26 15 21 8 2	49 49 53 57 55 56 59	3.1 3.8 3.8 3.3 3.9 3.5 3.1	**** *** *** *** *** ***	10 7 6 2 3 4 .!. 1
75 76 77 78 79 80	43 57 45 83 62 38 24	18 21 18 28 24 29 7	9 21 18 28 24 25 7	9 21 18 26 24 25 7	2	9 4	9			•••	4 18 12 17 16 6 3	11500 11500 9500 9000 8000	5.9 5.6 6.1 5.1 5.3	12 3 5 8 7 15 4	50 78 96 83 53	3.3 4.4 4.9 4.3 3.7	•••	1 .2
14 3 4 5 6 7 8 9	*5764 59 40 58 73 34 59 43 112 67	2370 45 36 27 43 17 31 19 39	1961 37 33 23 41 3 2 4 14	1955 37 33 23 41 3 2 4 14 8	6	368 8 3 4 2 9 18 10 22 17	365 8 3 4 2 9 18 10 22 17			41 5 11 5 3	1410 3 4 10 15 13 17 14 21	17000 11000 14000 13000 14500 13000 14000 11000	6.1 5.5 6.7 5.8 6.6 6.3 6.2 6.0	746 31 16 14 25 4 8 3 17	76 86 74 64 70 58	4.1 4.0 3.3 4.9 3.5 4.3 4.4 4.6	2	49 ••• ••• ••• •••
11 13 14 15 16 17 18 19 20	49 2 1 24 21 50 *89 50 35	24 1 10 10 25 27 18 16 8	14 10 9 25 10 11 16 7	14 10 9 25 10 11 16	3	7 1 17 7	7 1 16 	, 1		3	10 9 6 16 19 14 11 5	14500 21000 20000 16500 23000	5.6 5.8 6.0 6.8 5.8 7.0 5.8	12 14 8 5 3 5 3	61	3.7 3.3 5.4		1 1
22 23 24 25 26 27 28 29 30	45 21 13 38 72 59 66 4 51	24 11 5 18 27 21 25 3 17 23	23 11 4 8 4 21 25 ••• 14 23	23 11 4 8 4 21 25 14 23		1 10 22	1 10 22	1		1	11 7 3 15 20 17 13	25000 23000 17500 19000 20000 13500 10000 10500	7.0 7.4 5.9 6.3 6.8 6.3	11 2 1 3 6 4 11 10 6	52 64 63 62	5.4 5.0 3.8 3.7 3.5	1	*** 2 *** *** *** 3
32 33 34 35 36 37 38 39	66 74 57 18 38 58 12 67	25 37 22 7 16 21 6 24 34	25 6 7 16 21 6 2	25 6 7 16 21 6 2		20 28	30 22 20 28			2	17 24 19 4 12 16 2 17 25	12000 12000 12500 23000 27000 12000 13500	6.0 5.5 6.2 5.3 7.1 6.3	6921122345	72 73	5.0		1

Table 2.—CHARACTERISTICS OF HOUSING UNITS, BY BLOCKS: 1960—Con.

			· · · · · · · · · · · · · · · · · · ·	All housi	ng units	by condit	ion and n	Jombina					Occi	mied hou	sing units			
				Sound	ing units	by contain		orating			Ow	mer occupi			ter occup			
Blocks within census tracts	Total popu- lation	Total	Total	With all plumb- ing facil- ities	Lack- ing some or all facil- ities	Total	With all plumb- ing facil- ities	Lack some facil With flush toilet	or all	Dilap- idated	Total	Average value (dollars)	Aver- age num- ber of rooms	Total	Average con- tract rent (dollars)	Average number of rooms	Occu- pied by non- white	1.01 or more per- sons per room
41 42 43 44 47 49 50 51	62 85 22 30 27 35 92 74 17	27 25 12 16 9 15 33 31 8	27 25 12 16 9 15 2 2 8	27 25 12 16 9 15 2 8	•••	31 27	31 27		•••	2	18 15 5 2 4 11 26 21 5	10500 10500 10500 10500 13500 13500 12500 24000 31000	5.2 5.4 5.4 6.0 6.7 6.8	8 8 4 14 2 1 7 9 3	54 84 69 70 69	4.I 4.8 3.9 3.9 4.3		1 2 1
60 61 62 63 64 65 66 68	75 80 97 62 44 15 65 95 93	36 28 53 26 12 8 26 28 49 29	36 28 48 23 11 8 26 23 48 29	36 28 48 23 11 7 26 23 47	· · · · · · · · · · · · · · · · · · ·	5 3 1	5 3 1		•••	2	12 25 20 10 11 7 18 16 25 24	23000 26000 11500 10000 33000 42000 27000 11000 19000	86.36.10.26.95 5.65.68.97.5.55	23 37 27 14 1 1 5 10 22	80 67 68 85 68 55	3.7 3.7 4.2 3.8 4.5 4.9		### ##################################
70 72 73 74 75 77 78 79 80	106 74 74 26 87 59 59 9 107	54 39 24 6 37 25 24 5 47 26	54 39 24 6 35 23 24 5 47 26	54 39 24 6 35 23 24 5 47 26	***	2 2	2 2	400 400 400 400 400 400			18 20 21 5 23 14 13 4 22	14000 12500 15500 19500 9500 8500 32000 27000 10500	5.4 5.4 6.4 6.4 5.0 7.5 6.9 5.6	32 16 1 1 11 5 4	76 78 ••• 72 79 ••• 108 62	3.9 4.6 4.2 5.4 4.1 3.9	0 0	1 1 1 1 1 1 1 1 1 1 1 1 1 1 1 1 1 1 1 1
81 82 83 84 85 86 87 89	57 96 97 73 33 52 84 93 68	31 48 40 37 12 14 27 30 26 24	30 34 33 36 12 14 27 30 26 24	30 34 33 36 12 14 27 30 26		11377	1 12 7 1		000 000 000 000 000 000	1	9 20 24 16 10 13 26 25 9	8500 9500 11500 17500 22000 16000 15500 14000	5.8 5.0 5.6 6.3 5.7 6.6 5.9 5.9 6.0	17 23 11 14 1 1 3 16	66 63 66 73	4.6 4.0 4.5 4.9	0 0 0 0 0 0 0 0 0 0 0 0 0 0 0 0 0 0 0	2 868 868 868 868 868 868 868 868 868 86
91 92 93 94 96 96 97 98 99	81 83 39 64 64 67 81 127 27 48	25 27 11 22 18 32 43 68 12	25 27 11 22 18 26 43 68 12 23	25 27 11 22 18 26 43 68 12 23	•••	6	 6			***	25 23 11 22 17 12 22 19 7	12000 12500 16500 15500 16500 11500 26000 36000 42000 30000	5.6 5.7 6.0 6.4 5.6 6.7 7.5 7.9	3 1 17 16 39	62 80 122	4.4 3.6 3.7	2	1
101 102 103 104 105 106 107 108 109	16 48 52 47 **64 52 71 94 71 84	6 25 28 29 1 17 22 24 23 29	6 25 28 27 17 22 24 23 29	6 25 28 27 17 22 24 23 29		2	2				4 16 13 6 17 20 22 22 26	12000 11000 17500 18000 18500 12500	5.360 5.44 6.41 6.43 5.6	2 7 12 19 1 2 1 3	73 72 68 	4.83	0 0 0 0 0 0 0 0 0 0 0 0 0 0 0 0 0 0 0	**** *** *** *** *** *** *** 1
15 2 4 5 6 7 8 10	*6652 26 118 87 78 77 69 32 78 105	1900 12 39 25 23 22 25 11 25 26	1873 12 38 25 23 22 25 11 25 11 25	1864 12 37 25 23 22 25 11 25 26	9	26	16	1	9	1	730 7 18 17 14 17 17 6 19	8500 10000 8000 7500 7500 9000 7500 8000	5.1 5.3 5.3 4.9 4.4 4.8 4.8 5.1	1054 5 15 8 9 3 7 3 6	46 80 70 56 59 59	4.1 5.1 5.1 4.4 4.4 4.8 3.8 3.8		420 5 3 4 4 2 1 3 6
12 13 14 15 17 18 19 22	103 76 149 130 121 764 62 116 188 46	30 21 33 34 35 198 26 40 46	30 19 32 34 35 198 26 40 46 12	30 19 32 34 35 198 26 39 45		2	2			1	21 13 28 26 28 89 22 30 9	8000 9500 8500 8500 8500 10500 10500 11500 8500	5.4.20 5.09 5.4.4 5.4.4 5.5.5 5.4.4 5.6.6	8 8 5 4 99 3 8 33 2	53 60 61 40 55 45	3.9 4.8 4.1 5.6 4.4	1	3 4 10 6 5 54 1 1 2
25 26 27 28	122 76 103 161	29 21 29 44	27 21 27 42	27 21 27 42	•••	2 2 2 2	2 ••• 2 1	1	***	***	22 18 24 36	8000 8000 8500 8500	5•0 4•7 5•3 4•9	5 3 2 7		5.6 4.4	• • •	8 4 5 6

Table 2.—CHARACTERISTICS OF HOUSING UNITS, BY BLOCKS: 1960—Con.

	i				•.	1							Оссі	ipied hou	sing units			
		1		All housin	g units	ny conaiti	Deterio				Ow	ner occupie	ed	Ren	ter occup	ied		1.01
Blocks within census tracts	Total popu- lation	Total	Total	With all plumb-	Lack- ing some	Total	With all plumb	Lack some facili	or all ties	Dilap- idated	Total	Average value	Average	Total	Average con- tract rent	Aver- age num- ber	Occu- pied by non- white	or more per- sons per
,			1 Gtal	ing facil- ities	or all facil- ities		ing facil- ities	With flush toilet	No flush toilet			(dollars)	of rooms		(dollars)	of rooms	Willie	room
29 30 31 32 34 35 36 37	88 70 78 52 32 10 199 114 98 47	26 26 25 18 11 4 48 27 29 23	26 26 25 18 11 ••• 46 26 29 23	24 25 25 18 11 ••• 46 26 29 23	2	2	2			•••	22 18 20 15 7 38 23 27	9500 9500 7500 7500 8500 8000 9000 8500	5.1 4.7 4.7 4.7 5.1 5.2	4 6 5 3 3 8 3	54 63 78	4.7 3.8 5.3 5.3		4 2 3 2 1 11 6 3 2
40 41 42 43 45 45 46 47 48	156 74 *497 89 984 116 222 53 257 90	95 43 137 23 213 38 67 32 73 39	95 43 136 21 213 38 67 32 73 39	95 43 134 21 213 38 67 32 73 39	2	10	1 2		9		4 1 17 19 3 3 5 1	7500 8000 12500	5.1 5.4 4.6	72 34 117 4 204 36 61 31 71 30	104 35 35 31 32 26 32 33	3.7 3.9 4.1 4.1 4.4 3.3 4.3 4.1	1	2 39 3 103 7 10 18 4
51 1 2 4 5 6 7 8 9	*15512 17 65 142 114 232 130 98 105	3424 3 13 22 25 38 30 21 20	2086 7 12 14 19 18 16 12	1867 6 11 13 17 16 14 11	219 1 1 1 2 2 2 2 1	8 11 4 4 2	661 3 1 4 7 2 4	277 1 2 4 4 2 2	11	389 2 6 3 8 1 6 6	2261 11 17 11 26 22 18 17 15	5500 7500 5000 4500 5500 5500 4500 5500	4.3 4.1 3.9 4.2 4.3 3.9 4.1 4.0	835 14 10 10 6 2 3	40 34 37	3.5 3.8 2.9 3.2	519	1575 7 13 14 25 16 9
11.,, 12.,, 13.,, 14.,, 15.,, 16.,, 17.,, 18.,,	126 86 32 11 36 107 122 184 186	30 18 5 20 24 33 33 33	15 8 3 7 14 21 13 23	7 13 20 13	1 1 1	3 10 10 10	8 5 1 3 9 5 14 2	2 1 1 5 2 4		5 4 1 2 4 7	19 13 4 11 20 21 29	5000 5500 5500 5000 4500 5000	3.9 4.4 4.2 3.9 4.2 4.2	9 5 12 6 9	38 42 40 30 38 41	2.9 3.2 3.6 3.5 3.5 3.8 4.0	100	16 7 3 13 13 20 21
21 · · · · 22 · · · · 23 · · · · 25 · · · · 26 · · · · 27 · · · · 28 · · · · 29 · · · · 30 · · · · 30 · · · ·	172 76 95 169 99 46 164 84 430 242	34 13 15 32 17 7 38 20 122	11 6 26 17 29	3 15 8 6 26 17 28	1	4 3 4 5 1 12 3 53	2 2 3 1 12 3 41	2 2		8 1 6 5 1 40 22	25 12 12 25 13 6 4 11 34 20	5000 3500 3500 5000 3500 5000 5000 5000	4.2 4.5 3.6 4.3 4.3 4.7 4.7 4.7 4.3	6 1 2 4 2 1 31 8 54 31	40 52 42	3.5 3.4 3.3 3.3 2.7	*** *** *** *** ***	22 7 12 15 11 5 18 8 49 34
31 32 33 34 35 36 38 40	160 40 37 177 79 121 147 **43 103 *209	34 14 9 35 22 29 30 7	8 4 12 12 4 9 22 6	8 4 11 3 9 21 6	1	21 9 3 15 8 7 7	7 3 13 4 7 4	2 4 3 1 3		5 1 2 8 10 13 1	8 7 26 11 12 23 4 16	4000 4000 5000 5000 5500 4500	4.0 4.1 4.7 4.5 4.0 3.9 4.0 4.4	11 4 2 5 6 14 3 5 14	35 37	3.5 3.6 2.3 3.0 3.0	1 3 2 1	19 4 3 18 10 13 15 3 12 20
42 43 44 45 46 47 48 49 50	186 486 135 145 91 88 307 268	41 110 35 34 31 24 64 59	34 88 5 10 16 18 14	24 60 4 10 14 16 13 19	10 28 1	7 22 19 9 6 2 30 24	1 9 14 4 3 3 25 22	13 5 5 2 5	1	11 15 9 3 20 16 2	16	4500	4.5 4.7 3.0 5.4 4.1 4.4 4.3	10 32 9 8 15 8 26 14 6 7	36 34 38 36 46 35 36 47 85	3.2 3.6 3.2 2.6 3.5 4.4 3.5 4.2 4.3	28 17 12 13 13	19 50 11 18 7 5 32 27 8 9
52 53 54 56 56 57 58 60	78 152 83 72 174 58 *207 157	20 22 33 26 33 15 46 35	15 14 15 15 15 15 15 15 15 15 15 15 15 15 15	5 15 5 13 6 9 1 13 2 8 2 1 5 26 2 18	10	1 12 16 16 7 4 2 2 2 1	3 9 7 4 14 1 9	5 5 2 3 3 3			16 18 13 19 7 29 21	5500 6000 3500 3500 4000 4500 6000 4500	4.3 5.3 4.6 5.0 3.7 3.6 4.1 4.6 4.8 4.3	2 6 9 10 4 10 9	40 39 42 34 37 37 39 44	4.0 3.4 4.1 3.4 4.5 3.8 2.3	27 17 2 1	6 13 5 4 23 8 20 20 20 18 19
62 63 64	156 176	3!	5 21 1 20	23 5 23		5 5	;				20	5000	4.3 4.8 4.7	9	38	4.0	2 1	20 11

Table 2.—CHARACTERISTICS OF HOUSING UNITS, BY BLOCKS: 1960—Con.

				All housir	ng units	by condit	ion and p	lumbing					Occı	pied hou	sing units		-1	
المالم				Sound			Deteri	orating			Ow	ner occupi	ed	Ren	ter occup	ied		1.01
Blocks within census tracts	Total popu- lation	Total	Total	With all plumb- ing facil- ities	Lack- ing some or all facil- ities	Total	With all plumb- ing facil- ities	Lac some facil With flush toilet	or all	Dilap- idated	Total	Average value (dollars)	Average number of rooms	Total	Average con- tract rent (dollars)	Average num- ber of rooms	Occu- pied by non- white	or more per- sons per room
65 66 67 68 69 70 71 72 73	158 197 83 42 93 116 143 128 71	38 36 30 14 25 22 27 25 24 56	23 12 19 4 19 12 17 16 20	11 12 16 4 19 11 16 15 19	12	10 18 8 4 6 10 10 9 3	4042698636	6 8 3 2 •••• 1 3	1	5 6 3 6	17 22 17 10 16 15 19 15 18	3500 4000 5000 5000 5000 4500 4500 6000 5500	4.1 4.5 4.9 4.7 4.2 4.1 4.3 4.6	11 10 10 3 7 5 6 7 4	29 31 41 52 57 44	2.1 3.2 3.1 3.7 3.8 4.2 3.7	3 6 27 12 1 1 22 52	19 24 6 3 6 14 20 17 2
75 76 77 78 79 80 81 82 83	231 132 202 223 *114 263 79 144 117 106	48 30 40 41 23 54 21 29 24	24 23 22 25 15 36 20 19 18	21 18 19 21 12 35 19 18	353431	18 6 15 16 4 17 10 6 5	14 6 12 10 6 5	3 3 11 7 3 5	3	6 1 3 4 1	41 19 27 29 19 38 16 22 18	5000 5500 4500 5000 5500 5500 5500 5500	4.4 4.1 4.89 4.89 4.25 4.4 4.5	6 7 9 6 3 11 3 7 5	38 37 33 33 42 40 48 46	4.3 3.6 3.2 3.2 3.3 4.0 4.0	29	20 13 21 22 11 35 5 15 9
86 87 89 90 91 93 94	204 189 231 227 328 96 77 101 46 41	44 35 42 43 67 21 20 28 12	35 29 21 20 46 12 11 12 9	34 29 15 14 39 11 8 12 9	1 6 6 7 1 3	9 6 18 17 13 9 6 13 2	761278 455122	2 6 10 5 5 1	**************************************	3 6 8 3 1 5	28 24 27 31 56 19 19 20 8	7000 7000 4500 4000 5500 5000 6000 6000 6000	4.65 4.53 4.65 4.65 4.65 4.65 4.65 4.65 4.65 4.65	13 8 11 8 9 2	48 47 32 32 25 46	3.8 4.3 3.1 3.4 2.6	14 19 27 12	19 20 25 27 36 7 6 6 4 2
96 97 98 100 101 102 103 104	*623 26 102 44 58 38 89 106 121 416	139 5 19 13 16 13 26 27 25 83	95 12 8 15 8 12 18 13 81	88 1 12 7 15 8 11 16 13 80	7 1 1 2	40 47 75 12 7	2254 4848	16 2 2 1 1 4 3 2	1	1 2 2 2	100 3 16 10 15 11 22 19 20 74	4500 4500 6000 5500 5500 5500 5500	4.3 5.7 5.0 4.7 4.7 4.3 4.2	31 2 1 2 1 1 3 4 2 8	38	3.5	53 12 16 12 21 15 12	57 3 15 3 6 8 12 43
106 107 108 110 111 112 113 114	95 110 28 194 129 118 97 56 93	22 22 42 42 23 26 20 13 20 26	21 21 9 42 22 26 20 13 19 24	21 21 8 42 22 26 20 13 19 24	1	1 1	1				19 17 6 37 18 18 16 8 16	7000 6500 8000 7500 6500 7500 7500 10500 9500	4.7 4.10 4.5 4.3 4.3 4.3 4.7	1 5 1 3 3 7 3 2 3 3 3 3 3 3 3 3 3 3 3 3 3 3 3	49	3.3	***	7 11 2 17 14 12 10 4 6
116 117 118	72 80 21	15 17 8	14 17 6	14 15 2	*** 2 4	1 ••• 2	1 •••	2	•••		9 14 1	8500 8000	4.4 4.3	4 2 5	*** 41	3,2	***	7 8 3
17 2 3 4 5 6 7 11	*6117 9 203 188 169 257 195 355 229 287	1362 1 36 43 42 54 43 78 48 56	783 26 20 12 10 16 35 36 40	493 5 4 2 1 2 8 6	290 21 16 10 9 14 33 28	392 8 15 24 32 17 18 11 15	1	30	278 8 14 24 29 17 18 11	187 2 8 6 12 10 25	879 22 25 26 22 26 37 30	4500 3500 3500 4000 3500 3500 3500 4000	4.7.952469 4.7.952455 4.7.952455	263 111 100 7 222 7 200 100	32 25 24 31 24 25 22 30 26	2.9 3.2 3.1 2.4 2.6 2.3 2.5 2.9 2.8	330 1	24 45 27
14 15 16 17 20 21 23 24	144 176 162 *192 133 149 312 335 232 253	36 35 32 39 26 29 51 56 53	30 29 32 39 26 29 38 26 10	6 2 32 39 26 27 36 21 2 2	24 27 2 2 2 5 8	5 6 12 13 30 16	100 1 1 2	25 2 3	5 6 7 27 11	1 17 13 34	23 19 29 37 24 26 48 40 27 25	4000 5500 5000 4500 4500 4500 4500 4000	4.2 4.0 4.1 4.2 4.0 4.6 3.7	5 11 1 1 1 1 1 8 11 27	25 33 28 23	2.4 3.5 3.3 2.6	.1	26
25 26 27 28 29 31 32 34 35	18 252 235 242 193 248 193 204 162 148	7 56 67 53 49 57 47 41 43 41	5 18 14 40 46 56 47 41 15 8	5 4 34 46 547 41 11 6	13 10 6 4 2	1 23 47 11 3 1 23 24	24 24 3 3 1 15 10 25	2 3 5 2	1 19 23 8 6 11	1 15 6 2 5 9	1 30 24 46 48 51 40 16 17	4000 5000 4500 5500 6500 5500 4500 3500	789122164 15 333444444 54	4 12 21 5 1 5 16 15	26 34 161 38 45	2.7 2.5 3.8 4.0 3.1 2.7	2 14 32 49 56 46 27 19 15	33 31 21 17 19 14 19 17 19

Table 2.—CHARACTERISTICS OF HOUSING UNITS, BY BLOCKS: 1960—Con.

["Total population" contains no persons in group quarters unless preceded by asterisk: one asterisk (*) denotes less than 10 percent; two asterisks (**), 10 percent or more]

				All hous	ing units	by condi	tion and	plumbing			Т		0	upied ho				
		 		Sound	- B - arte			iorating		7	1	wner occup		,	nter occu			
Blocks within census tracts	Total popu- lation	Total	Total	With all plumb- ing facil- ities	Lack- ing some or all facil- ities	Total	With all plumb- ing facil- ities	Lac	cking or all lities No flush toilet	Dilap- idated	Total	Average value (dollars)	Average number of rooms	Total	Average con- tract rent (dollars)	1	pied by non- white	more per- sons
38	90	28	. 9	6	3	17	4	1	12	2	17	5500	5.5	5	•••	3.4	21	6
18 2 3 4 5 7 8	*7370 17 105 65 208 233 151 8 176 205	1542 44 24 13 41 39 29 1 41 39	1487 24 13 41 39 29 40 39	1481 24 13 41 39 29 40 38	1	55	55		000	•••	1346 20 12 34 37 26	7000 8500 8000 7500 6500	4.7 5.1	98 3 1 7 1	59 59	# 4 # 4 # 4 # 4 # 4 # 4 # 4 # 4 # 4 # 4	1	626 11 5 20 22 15
10 11 13 14 15 16 17 18 19	61 139 67 327 191 162 367 58 **115	14 25 15 63 39 40 71 14 22 23	14 25 15 63 38 67 14 22 23	14 25 15 63 38 67 14 22 22	1	1 2 4	1 2 4		•••		10 19 12 56 34 31 65 13	6000 7500 6500 8500 6000 6000 6500 7500 7500 8000	5.0 5.5 5.1 4.6 4.5 4.1 5.2 5.1	4 5 7 6 1 3	50 125 46	5.2 4.1 4.2	2	2 9 4 31 20 16 42 3 7 9
21 22 24 25 26 27 28 29	88 164 158 *209 77 2 189 175 184 211	18 32 33 43 15 12 40 39	18 32 33 43 15 41 40 38 40	18 32 33 43 15 ••• 41 40 38 40		1	1			•••	17 28 28 40 13 39 32 37	7500 7500 8500 6500 8000 7000 7500 8000 8000	4.8 4.8 4.5 4.5 4.7 4.7 4.8 4.7	1 2 1 3 4				8 19 14 16 8 17 11 12
31 32 34 35 36 37 38 40	54 193 84 189 650 172 165 187 183 150	9 31 15 31 136 41 40 42 42	9 31 15 31 136 40 38 38 38 25	9 31 15 30 134 40 38 38 38	1 2	1 2 4 4 5	1 2 4 4 5				8 30 14 29 120 31 32 38 35 26	9000 8000 8500 7500 8500 9000 9000 9000 9000 7500	4.5 4.7 4.7 4.7 4.9 5.0 4.6 4.6 4.5	1 1 3 1 2 3 3			41	4 17 6 17 50 13 9 15
41 42 44 45 46 47 48 49 52 53	162 78 113 144 143 133 82 79 70 34	28 18 23 32 40 32 20 20 18	22 17 21 32 40 32 17 20 12 9	22 17 21 32 40 32 16 20 12 9	1	6 1	3				27 15 22 32 37 31 15 19	7500 8000 8000 8000 8500 8000 9000 9000 9	4.4 4.1 4.4 4.9 4.7 5.1 5.2 5.2 5.0	1	54	4.0	32 37 31	19 7 12 9 12 7 3 4
54 55 56	29 31 26	8 7 9	2 5 7	2 5 7		2 2 6	6 2 2				6 4 4	8000	4.3	2 3 3				1 3 2
9	9439 89 105 148 107 97 188 180 232 137	2784 28 38 46 37 33 55 54 64	2647 27 38 46 37 33 55 53 64 43	2635 26 38 46 37 33 55 51 64 43	12	120	118	2		17	1940 12 23 26 21 24 40 41 54	8500 6000 7000 7000 6500 8000 7500 8000 9000	4.9 3.9 4.5 4.4 4.1 4.6 4.2 4.4 4.7	617 13 10 14 12 6 7 8 7	57 61	4.4 4.1 4.2 3.7 4.0 3.7 3.9 3.8 3.7	1	397 9 5 9 6 3 13 12 14 6
10 11 12 13 14 15 16 17 19	128 49 46 101 85 90 87 49 16 68	43 16 12 25 28 30 32 17 16 21	42 16 12 22 27 30 32 17 16	42 16 12 22 27 30 32 17 16		3	3 1		•••	•••	34 14 11 19 23 25 22 11 2	9500 9000	4.8 4.8 5.8 5.6 5.4 5.7 4.8 5.1	7 1 1 3 4 5 5 5 5 5 3 2	70 77 78	4.4 4.8 5.4		2 2 1 4 1 1 2 1 1 2 1 1 1 1 1 1 1 1 1 1
21 22 23 24 25 26 27 28 29	69 62 48 71 70 76 41 57 102	21 21 14 22 22 21 13 16 29 32	18 20 9 21 21 21 13 16 27	18 20 9 21 21 21 13 16 27 32		3 1 5 1 1	3 1 5 1 1	2			15 13 9 18 19 16 11 14 21	10500 9000 9000 9500 9500 9000 8000	5.6 5.8 5.4 5.4 5.4 4.8 5.1	5733342286	75 5	9		1 1 1 1 1 4 2 2 2 3

Walledon.

Table 2.—CHARACTERISTICS OF HOUSING UNITS, BY BLOCKS: 1960—Con.

			-	All housi	ng units	by condi	tion and	olumbing			i i	<u> </u>		upied hou	nina mit		-	
				Sound		Ť-		iorating		T		vner occupi		·	iter occup		Γ	Т
Blocks within census tracts	Total popu- lation	Total		With	Lack- ing		With	Lac	king or all lities	Dilap-		Average	Aver- age	i Kei	Average	Aver-	Occu- pied	1.01 or more
tracts			Total	plumb- ing facil- ities	or all facil- ities	Total	plumb- ing facil- ities	With flush toilet	No flush toilet	idated	Total	value (dollars)	num- ber of moms	Total	con- tract rent (dollars)	num- ber of rooms	by non- white	bet bet bet-
31 32 33	61 108 100	22 29 30	22 29 29	22 29 29	•••	•••	 1	•••	•••		19 25 19	9500 9000 9500	5.3 5.2 5.2	2 3 8	70	4.6	• • • • • • • • • • • • • • • • • • • •	
36 37	7	1 3	:::		:::	• • •	:::	:::	:::	:::	•••	•••	•••	•••	•••		***	• • • •
38 39	5 161	2 44	43	42	•••	•••		•••	•••	••••	•			:::	***	***	***	***
40	217	63	63	63		•••			***	•	26 42	8000 7500	4.7 4.6	10 15	67 63	5.0 4.6	•••	10 11
41 42	99 144	31 37	31 37	31 37	***		:::	***	:::	:::	22 26	6000 9000	4.1 5.2	6 8	37 140	2.8 4.5		7 5
43	98	28	28	28	•••					٠		10000						9
44 45	85 74	23 23	23 23	23	***	•••	•••			•••	16 18	9500	5.3 5.4	11 4	76	4,7	• • •	**;
46	57	18	18	23 18	***		•••	•••	***	***	13 10	7500 9 000	4.9 5.1	6	76 60	4.5 4.4		3
47 48	71 118	18 29	18 27	18 27	***	•••	***	•••		•••	12 19	8500 7000	5•0 5•2	6	56	4.3	***	4
49 50	135 163	41 42	39 41	39 41	•••	2	2	•••	•••	•••	25	7000	4.4	8 12	50 60	4.4	***	5 7
51	133	43	43	43	•••	1	1		•••	***	32 35	10000 9500	4.8 5.0	8 4	81	4.8	•••	6
52	217	66	65	64	1	1	1	•••	•••	•••	50	8000	4.7	13	61	4.5	•••	5
53 54	124 · 53	47 14	47 13	47 13	•	1	1	•••	•••	•••	23	6000	4.4	19	58	4.1	•••	2
56 57	40 152	12 42	12	12	•••	•••	•••	•••	***	•••	10 5	7000 9000	4.9 5.2	5	73	4.3		3
58	48	16	42 16	42 16	•••		***	•••	•••	•••	.27 11	8000 8500	4.9 4.6	14 4	73	4,5		8
59 60	83 171	27 54	27 53	27 53	• • • • •	1	•••	•••	•••	•••	21	8500	5.0	. 4	•••	-,-	• • •	
62	63 154	17 48	16	16	•••	1	Ĩ	***	•••	***	34 12	8000 8000	4.8 5.2	13 4	67	4.6	.1	# 1
63	57	20	47 20	47 20				•••	•••		31. 11	8000 9000	5.0 5.4	12 6	74	5.0 3.7	• • •	3 2
64	174	50	50	50		• • • •					41	8500	5.0	7				
65	61 82	18 25	18 25	18 25		•••	•••	•••	•••		14	9000	5.2	4	73	5.0		2
67	74	24	24	24		• • • • • • • • • • • • • • • • • • • •	•••			:::	19 18	8000 8000	5+1 5+1	5	61	4.8	• • • •	.1. 1
69	102 52	28 21	28 12	28 12	• • • •	9	•••	:::	•••	***	19	8000	5,4	8	66	4.6		5
70	47 34	14 14	14 14	14	•••	••••	•••	•••	•••	•••	9	7500 10500	5•6 5•7	4	49	2.7	***	.2
72 73	64 58	19	19	14 17	2		•		• • • •		11	8500 8500	5•2 5•0	1 5	60	4.8		1 3
	i	20	20	20	•••	••••	•••	•••	•••	•••	15	7500	5.0	.4	•••	•••	•••	1
74 75	161	22 43	22 43	22 43				•••	•••	•••	12 33	8500 8500	4.8 5.1	6	62	4.8	•••	3
76	59 175	18 49	18 48	18 48	•••	***				:::	14	8500	4.6	3	69	5.0		7 3
78	59	18	18	18				***		***	30 10	8500 9000	4.5 5.0	15 7	68 73	4.9	.,,	12
80	178 68	50 23	49 22	49 21	· i	1	1		:::	•••	32 18	8500 8500	5•1 4•4	15 2	67	4.7	•••	4 2
82	45 147	16 46	15 43	15 42	1	1	1 3	•••	•••	•••	11	9500	4.7	: 3	2,0	***	***	2
83	64	19	18	18	•••	•••			•••	••••	33 13	8500 8500	4.6	10	70	4,4		7 5
84	85	27	6	6	•••	11	11			10	14	9000	5.1	9	87	3.7		5
85	98 115	26 26	26 26	26 26	***	:::	***		•	•••	26 22	12000	5•1 5•4	•••	•••	•••	•••	***
88	88 153	22 30	22 30	22 30		• • • •	•••		•••	•••	21	11500 11000	5.3	1	:::			2
90	107	26	25	25		1	"i	***	:::		26 19	11500	5.4 5.3	5	84	5.6		9
91	102 87	26 18	26 18	26 18		:::		•••	•••	***	22 10	10500 11000	5.3 5.6	3	67	4.8	• • •	4 5
93	42 30	13 8	11	11 5	**:	2 1	2	•••	•••	1	3	•••	•••	9	66	4.3	:::	2
94	- 73	29	18		- 1	-		•••	***	1	- 1	7000	4.2	3	***			1
95***	223	52	41	18 41		11 11	11		• • • •	:::	10 38	7000 7500	4.9	14	50 59	2.6 4.1	* * *	6 22
97•••	318 74	82 21	66 17	65 17		14 2	14	:::	• • • •	2 2	61	7500 7500	4.0 4.5	13	44	3.8 3.2		32 7
98	50 44	15 12	15 10	15 10	•••	2	•••	•••	•••	•••	7	8500	5.6	4	•••	•••	.,.	3
100	36	12	12	12		• • • •	• • •				11	9500 8000	5.0 5.1					* * *
101	100 38	26 10	25 10	25 10	• • • •	1		***	•••	:::	21 5	8000 7500	5.0 4.6	5	56	3.4	***	5 2
103	64	16	11	11	•••	5	5	•••			12	6000	4.7	3	•••		:::	Ä
104***	36	10	6	6		4	4	•••	•••	•••	5	6500	4.8	5	62	4.6		2
20	+8806	2999	2856	2844				اً		_[ļ			
1	33	14	13	13	12	135	131			8	1972	10500 11500	5•4 5•6	839	66 73	3.9	2	184
4	**45 **31	2 5	5	5	:::				•••		•••	***	•••			•••	***	
5	42 83	25 35	22	22	•••	3	3	***	:::		10	6000	4.7	12	44	3.8	:::	
7	70	32	26	28 26		6	6 4	***		1	8 12	8000 6500	5.4 4.3	25 17	57 51	3.4	:::	2 2
9	94 57	37 28	34 25	34 23	***	3	3	•••	•••	•••	14	6000	4.9	19	50	3.4	•••	3 2
10	40	21	21	21	•••	•••		***			11	6500 10500	4•2 5•4	15	50 47	2.2		•••
11	91 57	41	39	38	1	2	2		•••	•••	. 28	11000	5.5	9	61	3.6	.,.	
13	57 28	25 12	23 9	23	•	2 3	3		:::		21 11	12000	5.5 5.5	1	•••	•	• • •	
14	70	26	25	25	•••	1	1				24	14000	6.4	i				

Table 2.—CHARACTERISTICS OF HOUSING UNITS, BY BLOCKS: 1960—Con.

				All housi	ng units	by condit	ion and p	lumbing					Occ	upied hou	sing units			
				Sound			Deter	orating			Ov	vner occupi	ed	Rer	ter occup	ied		1.01
Blocks within census tracts	Total popu- lation	Total	Total	With all plumb- ing facil- ities	Lack- ing some or all facil- ities	Total	With all plumb- ing facil- ities	some	king or all ities No flush toilet	Dilap- idated	Total	Average value (dollars)	Average number of rooms	Total	Average con- tract rent (dollars)	Average number of rooms	Occu- pled by non- white	or more per- sons per room
16 17 20 21 22 23 24 25	134 117 35 53 72 80 62 76 110	50 35 11 16 23 26 20 23 40 28	50 35 11 16 23 26 20 23 39 28	50 35 11 16 22 26 20 23 39 28	1	1	1	•••	•••		27 30 9 7 21 22 17 19 37 24	14500 9500 9500 11000 12500 11500 12000 12000	5.7 5.4 5.6 5.8 5.8 5.8 6.1 6.1	18 5 2 8 3 3	83 71 76	4.7 4.4 5.0		1 1 1 1 1 1 1 1 1 1 2
27 28 29 30 31 32 34 35	82 71 54 73 71 106 72 68 63 62	30 30 17 36 26 37 36 31 28 28	30 30 17 33 17 24 32 27 25 28	30 30 17 33 17 24 32 25 25 28	2	3 9 13 3 3 3	3 9 13 3 3			1	23 24 9 8 13 10 13 9 13	11000 11500 10000 6000 5500 5500 6500 8500 5000	5.7 5.4 5.6 4.6 4.2 4.7 4.2 4.0 4.7	7 6 7 22 11 24 16 21 14	64 63 83 53 49 49 61 49 54 58	4.3 4.0 3.8 3.7 3.4 3.7 2.7 3.0 3.5		1 1 3 8 3 3
37 38 39 40 41 42 43 44 45	82 69 86 75 90 107 78 63 51	32 27 28 28 39 31 27 23 19	28 20 22 26 37 31 24 23 19 53	28 20 22 23 34 31 24 23 19 53	3 3	47 66 22 2 3	477622 223	4 9 4 4 4 4 4 4 4 4 4 4 4 4 4 4 4 4 4 4			9 9 11 13 7 27 21 17 15 51	5500 5500 6000 5500 6500 11500 11000 12000	4.7 5.1 4.5 4.8 4.3 5.8 5.8 5.6 5.7	21 14 15 12 26 4 4 3 3	50 51 48 53 53	3.6 4.2 3.5 3.5		5551
47 48 49 51 52 53 55 56	111 66 73 73 57 69 67 95 67	29 21 23 20 22 22 24 26 21 23	29 20 23 20 22 22 24 26 21	29 20 23 20 22 22 22 24 26 21 23							28 20 22 17 9 15 22 22 18 19	18500 15000 13000 11500 11500 10500 9500 9000 8500 9000	6.4 6.1 5.7 5.5 5.6 5.3 5.2 5.9 5.3	1 1 2 9 7 1 3 2	81 69	5.6 4.1		2
57 58 59 60, 61 62 63 65 66	151 146 119 125 145 109 72 76 65	41 39 38 35 87 47 25 26 19	41 39 38 35 87 47 25 26 18	41 39 38 35 87 47 25 26 18		1	1	•••			34 30 30 25 9 21 24 24 18 30	9500 10000 9500 9500 12500 12500 13500 11500 11500 10500	5.2 5.4 5.2 5.4 5.8 5.8 5.8 5.6 6.0 5.5	5 7 7 8 63 21 ••• 2	76 78 63 76 66 61	5.2 5.4 4.6 5.1 2.7 3.0	100	4 2 1 2 5 .1
67 68 69 71 72 73 74 75	27 28 5 88 61 64 62 69 62 *172	11 14 33 17 19 19 23 29	11 14 33 17 19 19 23 29	11 14 33 17 19 19 23 29							5 5 26 15 16 16 16 43	6500 5000 9000 10000 10500 11000	4.2 4.0 5.3 5.6 5.8 5.7 5.6 5.0 4.9	5 8 1 3 2 7 20 7	73 76 82	3.6 3.6 4.9 3.2 4.6		1 1 1 1 2 3
77 78 79 80 81 82 83 84 85	157 133 191 147 202 222 71 92 123 130	51 46 75 46 56 65 20 23 40	50 44 75 41 55 65 20 23 39 43	50 44 75 41 55 65 20 23 39 43	•••	1 2 5 1	1 2 5 1 1				45 39 36 42 39 11 23 29 36	12000 10000 11000 11000 10000 9500 9000 15500 13500 9000	5.5 5.4 5.3 5.1 5.0 4.9 5.0 6.0 5.7 5.5	6 30 10 12 25 7	76 89 112 80 77 75 74 ••• 85 75	4.3 4.8 4.5 4.8 4.6 4.4 4.1	1	1 2 9 1 8 8 1 2 1 2
87 88 89 90 91 92 93 94 95	135 134 130 62 47 83 68 18 37	42 36 41 19 13 23 20 4 11 23	41 36 41 19 13 23 20 •••	41 36 41 19 13 23 20		1	1				33 25 34 13 8 21 18	10000 9500 9000 8000 10500 10000 9500 9000 10000	5.7 5.5 5.6 5.7 5.6 6.0 5.7	10 6 4 5 2 1	83 69 73	5.8 5.3 5.6		3 3 1 1 1 1 1 1 1 1 2
97 98 99 100 101 102	77 75 88 77 222 89 201	23 25 26 26 71 32 64	23 25 25 25 67 29 37	23 25 25 25 25 67 29 37	•••	1 1 25	1 1 4	2	•••	3 2	15 17 19 22 54 24 37	10500 10000 10000 9500 9500 8500 6500	4.7 4.8 5.2 4.7 5.0 4.7	6 7 7 3 12 3	75 79 80 71	4.9 4.9 4.9 4.5 4.5	•••	3 1 3 1 6 3 10

Table 2.—CHARACTERISTICS OF HOUSING UNITS, BY BLOCKS: 1960—Con.

	ı			All housir	ig units	by condit	ion and p	lumbing					Оссі	pied hou	sing units			
				Sound			Deteri	orating			O٧	ner occupi	ed	Ren	ter occup	ied		1.0
Blocks within census tracts	Total popu- lation	Total	Total	With all plumb-	Lack- ing some	T-1-1	With all plumb-	Lacl some facil	or all	Dilap- idated	Т-4-1	Average value	Aver- age num-	Total	Average con- tract	Average	Occu- pied by	mo per
			1 otal	ing facil- ities	or all facil- ities	Total	ing facil- ities	With flush toilet	No flush toilet		Total	(dollars)	ber of rooms	Total	rent (dollars)	ber of rooms	non- white	pe roo
1	*7442 17	2849 6	2811 6	2809 6	2	32	31	1	•••	6	1652 5	17000	6•0 7•4	845 1	81	3.9	13	
3	176 52	85 23	85 23	85 23	• • • •	• • •	•••	• • • •	• • •	***	24 14	40000 13000	7•8 5•6	51 8	135 76	3.5 4.8	.2	
4 5	54 60	18 19	18 19	18 19	• • •	• • •	•••		•••	• • •	16 13	18500 17500	6.5	1 5	90	4.8	• • •	١.
6	72 80	30 26	30 26	30 26	• • •	• • •		• • •	•••	• • •	23 24	14000 13500	5•9 5•8	5 2	55	3.0	•••	١
8	57 58	25 17	25 17	25 17	•••	• • •	•••		• • •	• • •	17 14	12000 18500	5.5	8	184	3.9	:***	
10	63	15	15	15	•••	•••	•••	•••	•••	•••	15	20000	6.3		•••	•••	• • • •	
11	59 97	18 27	18 27	18	• • • •	••••		• • •	•••	***	17	17500 15000	6.2 5.9	1 4	• • •	•••	• • • •	
13	90	26	26	27 26	***				• • • •	• • • •	23 24	16000	5.8	2	•••	:::	• • • •	ł
14	73 80	26 32	26 32	26 32	• • • •		•••	• • •		• • • •	25 26	16000 14500	5•8 5•7	5	• • •	4.8	• • • •	
16	95 35	29 10	29 10	29 10	•••	:::			• • •	• • •	25 8	14500 13500	5•8 5•3	2 2	• • •	•••		
18	89 9 5	28 42	28 42	28 42	•••	:::	•••	***	• • •	***	25 12	14500 13500	5•9 5•8	2 29	73	4.1	• • •	
20	117	64	64	64	•••	•••		•••	•••	•••	2	• • •	•••	54	74	3.9	• • •	
22	4 23	9	9	9	***		•••	• • •	• • • •	•••	В	14500	5.9	1			• • • •	
24	75 77	26 25	26 25	26 25	:::	•••	•••	•••	•••	• • • •	16 20	13000	5•8 5•8	8 5	76	3,9 4.4	1	
25	74 45	26 18	26 18	26 18		:::	• • • • • • • • • • • • • • • • • • • •	• • •	•••		25 16	13000 17500	5•7 7•0	1	• • • •	•••	:::	
27	47 53	18 20	18 20	18 20	•••	:::	•••	• • •	•••	•••	18 15	13500 13500	6.2 5.8	•••	***	4.0	:::	-
29	17	4	•••	•••	••••			•••	••••	•••	•••	••••	•••	• •••	•••	•••		
30	45 20	24 6	24 6	24 6	:::	• • • •			•••	•••	10 5	34000	7•1 8•8	10 1	178	4.3		
32	23 10	6	6	6		• • •		• • •	***	•••	. 6	42000	9.8	•••		•••		
34	29	8	8	8	•••	•••	•••	•••	***	•••	8	38000	8.6	• • •	•••			
36	27 25	10	10	10	:::	• • • •	***	•••	***	:::	9 8	13000 25000	6.2 6.5	2	•••	***	1	1
38	53 57	17 20	17 20	17 20	:::	:::	:::		•••		15 18	19000 14500	6•7 6•2	1	***	•••	•••	1
40	20 86	29	11 29	11 29	•••	•••		• • • •	•••	•••	6 25	14000	5.9	3	•••	•••	•••	
41 42	78 75	24 21	24 21	24 21	•••	•••	•••	• • •	• • •	•••	22 12	14000	5.8 6.0	2 9	83	5.4		
45	71	52 16	52 16	52 16	•••	• • • •		• • •		•••	2		• • •	44	69	3.4	•••	
47 48	29 166	22 148	22 148	22 148	•	•••	•••		•••	•••	•••	• • • •	•••	19	75	3.8 3.6		
49	44	42	42	42	•••		***	• • • •	• • • •	:::	***	:::	• • • •	70 25	75 74	3.6		
51	44 *569	32 251	32 251	32 251			:::	• • • •	• • •	•••	77	14000	5.9	24 112	77 73	3.6 3.6	:::	
52···	*117 43	37 20	37 20	37 20	:::	:::	•••	• • • •	•••	• • • •	26 10	11500 10000	5•7 5•4	8	77 56	5.3 3.2	. 2	
54	108 59	36 18		36 18	***	•••	•••	• • • •	• • •	•••	29	9500	5.5	4 5	•••	•••	.,.	1
56 57	39 13	16	16	16	•••	:::	:::	•••		•••	13 12	13000 14500	5•7 6•0	3	74	5.2	:::	1
58	15	4			:::		:::	• • • • • • • • • • • • • • • • • • • •	• • • •	***	111	•	• • •		•••	• • • •	• • •	
60	64 44	16 15	15	15	:::			• • • •	• • • •	***	14 12	13500 19000	6•5 6•8	2 1	***	•••	• • •	
62	19 23	5		1	•••		•••	•••	•••	•••	4	•••	• • •	1	•••	•••	•••	
63	62 33	18	18		***	:::	:::		•••	•••	6 18	36000 30000	6.7 7.1	• • • • • • • • • • • • • • • • • • • •	• • •	• • • • • • • • • • • • • • • • • • • •	• • • • • • • • • • • • • • • • • • • •	
65	37 30	9	9	9	:::	:::	:::	• • • •		•••	8	36000 37000	7.6 7.0	1	•••	• • •	• • •	
67	23	6	6	6				• • • •	•••	•••	9	39000 42000	6•1 8•2	•••	• • • •	• • •		
69	72 58	36 28	24			2 4	2 4	• • • •	•••	•••	10 14	36000 29000	7•2 6•4	24 9	108 95	4.0		
70 71	2 24	8		8		:::	• • • • •	***	•••	•••	7	27000	7.3	•••	• • •	•••	• • •	·l
72	2			···				•••	•••		•••				•••			
73	13	4	• • • •		:::		:::	:::	•••	•••	6	27000	6.2	1	•••	***	.,,	
75 76	18	4			***		:::	:::	•••	•••	5	• • • •	6.8	1	•••	•••		١.
77 78	12	6	6	• • • •	:::	• • • •	:::		•••	•••	2		•••	•••	•••	*.*	• • •	
80 81	114 70	31	24			6	6	• • • •	• • •	1	19 16	11500	5.5	10	86	5.2		
82	98	28	27	27	:::	i		•••	•••	***	21	10500 11000	5•5 5•3	8 6	65 90	5.0 5.0		
83 84 85	57 77	46	46	46		:::		•••	•••	• • • •	11 1	12500	5.2	13 32	68 63	3.5 3.5		
	65	44	44	44				•••	• • •		3		•••	27	63	3.5		

Table 2.—CHARACTERISTICS OF HOUSING UNITS, BY BLOCKS: 1960—Con.

		Ī		All housi	ng units	by condi	tion and	plumbing			1		Oce	upied ho	sing unit	s		
r)* •	j			Sound				iorating]	0	wner occup		·	ater occuj		T	T
Blocks within census tracts	Total popu- lation	Total	Total	With all plumb- ing facil- ities	Lack- ing some or all facil- ities	Total	With all plumb- ing facil- ities	50me	king or all lities No flush toilet	Dilap- idated	Total	Average value (dollars)	Average number of rooms	Total	Average con- tract rent (dollars)	Aver	Occu- pied by non- white	1.01 or more per- sons per room
88 90 91 92 93 94 95 97	87 84 32 91 74 80 3 58 27	28 33 10 38 26 24 26 1 22 8	28 33 10 38 25 24 22 20 7	28 33 10 38 25 24 22 20 7		2	1 2 2			2	22 16 5 18 22 22 23 18 6	10500 11500 10500 10000 11500 12000	5.3 5.4 5.2	6 13 5 14 3 1 2	65 82 70	3.5 4.8		2 1
98 99 100 101 102 103 104 105 106	29 21 51 10 6 9 15 17 77 48	9 8 15 4 2 5 22 17	9 7 13 2 3 20 17	9 7 13 2 3 20 17	****	1 1 3 2 2	1 1 3 2 2			1	8 7 14 ••• 2 3 19	21000	6.3 6.9 6.9 5.9	1 2 2 1 2	***	***	0 0 0 0 0 0 0 0 0 0 0 0 0 0 0 0 0 0 0 0	1
108 109 110 111 112 113 114 115 116	95 99 53 96 93 138 128 167 99 38	23 25 19 30 27 46 46 45 30	23 25 19 30 27 45 45 45 45	23 25 19 30 27 45 45 44 30	1	11000	1		000 000 000 000 000 000		20 21 6 27 26 38 43 41 25	13000 11000 18500 18500 12000 14000 14500 21000 21000	5.4 5.6 5.5 6.2 5.3 5.6 5.9 6.0	3 3 13 2 6 1 3	74	4.6		2
118 119a 120 121 122 125 125 127	42 86 42 103 51 99 70 41 49	13 24 11 31 15 25 20 16 18	12 24 11 31 15 25 20 16 18	12 24 11 31 15 24 20 16 18	1	1		1			11 22 11 29 13 25 19 10 6	21000 18500 20000 19000 13500 24000 29000 19000 21000	5.8 5.7 5.8 5.9 6.7 6.4 5.5	2 2 1 3 12	86	349	1	1
22	5922 108 77 150 130 82 87 86 64	1745 36 20 35 31 18 23 20 20	1719 36 20 35 31 18 23 20 19	1714 36 20 35 31 18 23 20 19	5	20	19	1		6	1389 27 18 35 29 18 22 19 12 27	12500 23090 16000 21000 22000 17500 19500 18000 10000 17500	5.4 5.9 5.8 6.1 6.3 6.0 6.2 5.7 5.3 6.0	252	76	4.7 5.1	1	111 2 3 2 1 3 3 4 4 4 4 4 4 4 4 4 4 4 4 4 4 4 4 4
10 11 13 15 16 17 18 19 20	51 145 134 438 121 134 126 121 136	14 44 51 129 33 38 41 35 36	14 39 49 126 33 38 41 35 36 20	14 39 48 125 33 38 40 35 36 20	1	523	522	1		•••	11 38 26 103 27 31 32 27 32 17	18500 9500 8000 9500 11000 10500 9500 12000 11000 16500	5.7 5.1 4.7 5.1 5.3 4.9 5.6 5.6 5.5	1 3 20 17 5 4 5 6 3	50 72 81 78 62	34.6 5.4 5.4		2 13 18 3 5 5 5 2
21 22 23 24 25 26 27 28 29	70 85 105 77 106 152 16 13 44	20 27 33 23 26 49 4 5 13	20 27 33 23 26 41 5 13	20 27 33 23 26 39 5 13 22	2	7	7			1	17 23 29 22 20 40 3	19500 17000 14500 13000 12500 10500 10500	5.9 5.7 5.3 5.6 5.9 5.3	2 2 1 1 5 7 2 2 10	45 71	4.8		2 3
31 32 33 35 37 38 39 40	131 121 90 120 3 28 51 44 48 59	36 31 38 2 6 13 13 14	36 36 31 37 6 13 13	36 36 31 37 6 13 13 14		1	1				25 29 23 25 6 9 11 10 9		4.8 4.7 5.1 5.4 6.2 5.0 5.0 5.8	10 7 5 11 2 2 3	69	4.7	***	5 2 3
43 44 45 46 47	19 44 117 118 44 114	14 13 33 32 11 37	14 13 33 32 11 37	14 13 33 32 11 37	•••		•••		•••		1 8 26 28 10 28	11000 14000 15000	5.4 5.2 5.6 5.8 5.3	5 4 1	86	4.4		1 4 1 1 2

Table 2.—CHARACTERISTICS OF HOUSING UNITS, BY BLOCKS: 1960—Con.

				All housin	g units l	oy condit	ion and pl	lumbing					Occu	pied hou	ing units			
				Sound			Deterio	orating			Ow	ner occupi	ed	Ren	ter occupi	ed		1.01
Blocks within census tracts	Total popu- lation	Total	Total	With all plumb- ing facil- ities	Lack- ing some or all facil- ities	Total	With all plumbing facilities	Lack some facili With flush toilet	or all	Dilap- idated	Total	Average value (dollars)	Average number of rooms	Total	Average con- tract rent (dollars)	Average number of rooms	Occu- pied by non- white	or more per- sons per room
49 50 51 52 54 55 56 57	. 138 43 89 67 93 89 81 99	37 11 36 20 34 30 29 32 40 29	37 11 36 20 29 30 29 32 40 29	37 11 36 20 29 30 29 32 40 29						5	35 10 23 13 16 23 25 29 32 26	12500 9500 8500 8500 10000 11000 12500 13500	5.6.13 5.0.2.2.5 5.5.5 5.5.5 5.5.5 5.5.5	1 6 6 9 4 3 3 7	64 69 76	4.7 4.0 4.4 5.1		1 2 3 2 1
59 60 61 62 63 64 65	106 106 100 56 62 110 58 132	31 34 32 16 18 31 16 34	31 34 32 16 18 31 16 34	31 34 32 16 18 31 16 34					•••	•••	28 28 23 9 14 28 15 33	13000	5.4.2.8.2.6.4.8.5.5.5.5.5.5.5.5.5.5.5.5.5.5.5.5.5.5	2 4 9 7 3 2 1 1	77 79	4.6	•••	1 2
23 2 3 4 6 7 8	*5181 71 68 92 **65 23 84 114 88	1420 18 24 24 13 8 24 32 29 27	18 23 18	1398 18 23 18 13 3 24 32 28 22	2	17 1 .6	16 1 ,6	•••	1	2	1068 11 12 18 9 5 18 20 17	10000 8000 8000 9500	5.5 5.0 4.8 5.4 5.4 5.2 4.7	249 6 9 5 1 5 8	71 67 73 66	3,8		164 2 6 2 1 4 6 4 6
11 · · · · 12 · · · · 13 · · · · 14 · · · · 15 · · · · 16 · · · · 17 · · · · 18 · · · · 19 · · · · 20 · · · ·	252 104 94 95 138 142 137 145 92	29 24 28 35 36 36 35 29	29 24 27 35 36 36 35 29	67 29 24 27 35 36 36 35 29		1	1		•••		55 19 19 22 30 31 32 27 20	9500 8000 9500 11000 11000 11000	5.0 4.8 5.1 5.3 5.7 5.5 5.5	9 4 4 2 2 2 3 6 5	86 76	5.3		8 4 2 4 5 4 1 4 5 1
21 · · · · 22 · · · · 23 · · · · 24 · · · · 25 · · · · 26 · · · · 27 · · · · 28 · · · · 29 · · · · 30 · · · ·	136 152 125 70 131 141 56 74 42	35 36 20 36 37 19 20	35 36 20 36 37 19 20	20 36 37 19 20						•••	28 32 24 14 30 35 15 17 10 28	11000 11000 11000 11500 14000 12000 11500	5.4 5.4 5.4 5.4 5.1 5.2 5.2	6 3 8 5 4 1 2 1 1	84 247	5.4		4 5 2 1 3 2 2 1 10
31 · · · · 32 · · · · 33 · · · · 34 · · · · 35 · · · · 36 · · · · 37 · · · · 40 · · · · 41 · · · ·	137 84 93 79 120	43 43 24 25 26 27 26 27 28 28 28 28 28 28 28 28 28 28 28 28 28	43 43 23 24 23 28 22 28 26	43 43 23 24 23 28 22 56	***		1	:::	:::	• • • •	19 37	9000 8000 15000 13000 12000 11500 12500	4.8 4.5 5.9 5.4 5.0 5.3 5.4 5.3	13	107	4.4		5 2 1 4 2 6
42 43 44 45 47 48 49 50	31 103 22 6 63 96 102	20 20 30 30 30 30 11 11 11 11 11 11 11 11 11 11 11 11 11	7 7 29 8 8 7 17 9 30 9 29 7 17	7 29 8 17 30 30 29							22 6 12 21 24 22 16	14500 2 8000 3 7500 2 8500 4 8500 4 8500 2 7500 5 13000	5.7 4.5 4.8 4.8 4.4 4.4 4.3 5.5		6 6	4.1	3	5 1 3 5 5 6 2
52 · · · · 53 · · · · 54 · · · · · 55 · · · ·	6:	1 1	3 16 5 16	18	:::	•	: :::	:::	:		18	12500	5.7	•	2	: ::	: ::	3
24 2 3 4 5 6 9	15: 30: 14: 7: 13: 42: 18: 13:	3 4 5 3 1 2 2 3 4 12 4 4 3 3	5 45 6 36 0 20 9 38 123 3 42 5 35 0 30	5 45 5 36 5 36 3 38 3 123 5 35 5 35 5 35							31 31 33 91 40 30	7 12500 7 12500 1 11000 9 11500 3 11000 1 13000 0 11500 9 9 500	5 · 2 5 · 3 5 · 3 5 5 · 3 5 ·		5 9°	7 5. 8 5. 2 4.	8	24 3 2 13 4 2 4
	. 10	g 3	0 30	30	1			.	.			İ	0 4.9	, .	B 7	7 4.	8 .,	

Table 2.—CHARACTERISTICS OF HOUSING UNITS, BY BLOCKS: 1960—Con.

	1			All housi	ng units	by condit	ion and p	lumbing					Оссі	ipied hou	sing units			
			<u> </u>	Sound				orating			Ow	vner occupi	ed	Ren	ter occup	ied .		1.01
Blocks within census tracts	Total popu- lation	Total	Total	With all plumb- ing facil- ities	Lack- ing some or all facil- ities	Total	With all plumb- ing facil- ities	Lac some facil With flush toilet	or all	Dilap- idated	Total	Average value (dollars)	Average number of rooms	Total	Average con- tract rent (dollars)	Average number of rooms	Occu- pied by non- white	or more per- sons per room
13 15 16 17 18 20 21 23	11 112 103 124 90 58 49 87 56 67	4 28 28 32 22 17 12 22 14	28 28 32 22 17 12 22 13	28 28 32 22 22 17 12 22 13		9,4	1	•••			17 25 30 19 15 11 22 12	9000 9000 14500 11500 11500 11500 11500 11000	5.1 4.8 5.4 5.4 5.3 5.2 5.0 5.1	11 2 3 2 1		5.1		1 3 1 3 1 2
24 26 27 28 29 31 32 34	110 9 116 97 45 27 33 52 63	31 6 31 47 13 6 8 14 16 33	31 6 31 47 13 6 8 14 16 33	31 6 31 47 13 6 8 14 16		•••					29 3 25 19 12 6 8 14 16 29	20000 12000 10000 14000 21000 19000 14500 15000	6.0 5.4 4.9 5.4 6.3 6.1 5.4 5.4	4 9 1	71	4.8		2 3
36 37 38 41 42 43 47 47 48	136 16 40 53 11 47 18 4 17	33 6 12 21 4 10 10 1 7 43	33 6 12 21 10 10	33 6 12 21 10 10 10 7 43							32 5 11 15 10 5	14500 14500 13500 16500 14000 14000	5.5 5.4 5.2 5.3 5.1 5.0	1	95	5.2		3
52 53 54 55 56 57 59 60	129 124 55 66 28 29 107 88 36	32 32 17 16 9 10 27 27 13	32 32 17 16 9 10 27 27 13	32 32 17 16 9 10 27 27 13		•••					28 28 16 16 7 7 27 24 10	12000 12500 17500 19000 20000 19500 20000 20000 21000 19000	5.5.46919008 5.5.5.65.65.65.8	4 3			* * * * * * * * * * * * * * * * * * *	3 2
62 63 64 65 67 68 69 71	48 76 431 60 91 87 41 87 126	12 18 131 15 25 24 12 24 31	12 18 127 15 25 24 12 24 31	12 18 125 15 25 24 12 24 31	2	1		1	•••	3	12 18 109 15 24 23 9 23 29	18500 11500 15500 18500 19000 16500 16500 15000	5.3 5.5 5.7 5.8 5.4 5.7 5.7 5.5	1 2 1 2		3.5		2 2 9 1 1 1
72 73 74 76 76 78 79 80 81	110 65 111 103 112 106 106 117 119	42 20 33 27 34 34 34 31	42 20 33 27 34 34 34 34	42 20 33 27 34 34 34 34	***	•••					12 18 28 19 22 27 28 27 26	14000 14500 14500 9500 9500 9500 9500 9000 10500 11000	5.049020136 5.554555555555555555555555555555555555	30 2 2 6 8 2 1 4 3 3	78 82	4.7		2 1 1 7 4 2 2 3 2 2
83 84 86 87 89 90 91	81 76 211 117 134 84 112 114 99	22 21 68 35 36 28 35 36 39	21 57 24 32 25 33 35 36	21 57 23 31 25 33 35	1 1	11 10 4 2 2 1 3	4 2 2 1 3			1	17 20 37 18 17 11 16 25 29	10500 11000 7000 6000 7500 5500 6000 6000 4500	5.2 5.36 4.3 4.7 4.7 4.7 4.7 4.3	3 19 19 10 18 11 14 85 8	58 52 50 51 48 54	4.1 4.0 4.1 3.9 4.0 4.5 5.0		2 3 14 10 6 7 9 5 4 8
94 95 96 98 99 100 101	133 117 56 106 71 85 75 140 115	45 31 14 24 21 20 25 34 34	33 31 14 24 21 20 25 34	33 30 14 24 21 20 25 34	1	•••				2	28 25 12 22 15 15 19 29 28 21	5500 11000 11500 14000 13000 12500 11500 10000	45555555555555555555555555555555555555	105 N N N N N N N N N N N N N N N N N N N	50 93 116	4.3 5.4 5.8 5.7		9 2 1 3 4 4 5 5 1
104 106 107 109 110	41 22 72 75 42 99	12 7 18 21 11 35 45	12 7 18 21 11 22	12 7 18 21 11 22	•••		11			2 3		11500 12500 15000 15500 14000 6500 5500	5.3 5.2 5.6 5.7 5.5 4.3 4.4	1 2 1 11 8	50 .49	3.7	1	2 3 6 6

Table 2.—CHARACTERISTICS OF HOUSING UNITS, BY BLOCKS: 1960—Con.

			****	All housir	ng units	by condit	tion and p	dumbing				***************************************	Occi	upied hou	sing units		·	
_				Sound			Deteri	orating		Ī -	Ov	vner occupi		r	iter occup		Γ	
Blocks within census tracts	Total popu- lation	Total	Total	With all plumb-	Lack- ing some or all	Total	With all plumb-	some	king or all ities	Dilap- idated	Total	Average value	Aver- age num-	Total	Average con- tract	Aver- age num-	Occu- pied by	or more per-
-				ing facil- ities	facil- ities		ing facil- ities	With flush toilet	No flush toilet		, ,	(dollars)	of rooms	rotar	rent (dollars)	of rooms	non- white	sons per room
112 113 114 115 116	61 58 68 95 114 97	20 23 24 31 40 29	19 22 16 18 28 17	19 22 16 18 28 17	***	1 8 13 7 10	1 8 13 5	••• ••• 2	•••	5 2	15 13 13 11 19 12	6500 6500 5500 5500 6500 7000	4.6 4.3 4.4 4.2 4.9 5,1	3 5 6 12 15	62 54 45	4.4 4.2 4.3 3.9 3.8		235856
25 2 3 4 5	**16 *5151 46 17 32 39 33 23	1457 31 8 13 13 11	1454 31 8 13 13	1453 31 8 13 13	1	2	2			1	1288 6 5 10 13	25000 42000 27000 24000 30000 21000	6.4 7.2 8.0 6.7 6.4 7.2 5.9	92 12 1		4.9	4	31
9 10	96 142 193	25 38 54	25 38 54	25 38 54	***	•••	***	•••	***	•••	20 31 49	13500 12500 16500	5.8 5.8 6.0	5 6 2	106 118	5.0 5.0		3
11 12 13 14 15 16 17 18 19	52 27 57 33 45 84 78 116 102 48	19 10 16 16 14 25 20 31 29	19 10 16 15 14 25 20 31 29 16	19 10 16 15 14 25 20 31 29 16	*** *** *** *** *** *** *** *** ***	1		*** *** *** *** *** *** *** ***	000 000 000 000 000 000 000		16 9 13 8 13 25 18 30 25 14	31000 39000 36000 21000 21000 16500 17500 22000 30000	7.1 7.4 7.8 6,9 7.6 6.1 5.8 5.7 6.1 7.0	1 3 2 2 1 3	000 000 000 000 000 000			1 1 1 1 1 1 1 1 1 1 1 1 1 1 1 1 1 1 1 1
21 22 24 25 26 27 29 30	42 44 46 39 48 106 94 103 50	14 9 11 14 15 27 28 30 15 29	14 9 11 13 15 27 27 30 15 29	14 9 11 13 15 27 27 30 15 29		**** *** 1	1	4 * 0 0 0 0		1	12 8 9 11 15 27 27 24 12 28	33000 42000 42000 33000 25000 23000 22000 13500 14500 21000	7.4 6.8 8.2 6.1 6.7 6.3 6.5 5.6 5.9	1 2 1 3 2 1	 			1
32 33 34 35 36 37 38 40	53 44 25 134 57 57 104 97 51	16 18 8 42 18 17 28 27 15	16 18 8 42 18 17 28 27 15	16 18 8 42 18 17 28 27 15	***	1 0 0 0 0 0 0 0 0 0 0 0 0 0 0 0 0 0 0 0				***	16 15 8 34 16 14 24 26 13	28000 25000 24000 33000 29000 31000 21000 24000 32000 38000	6.9 6.8 6.4 7.2 6.8 6.8 6.2 6.4 7.2 7.7	7 1 1 3 1 3 1 3 3	170 040 040 040 040 040	5.9		1 1 1 1 1
42 43 44 45 46 47 48 50 51	57 43 102 88 90 80 84 53 61	16 13 25 25 23 20 23 16 17 14	16 13 25 25 23 20 23 16 17	16 13 25 25 23 20 23 16 17 14	***		 		6 6 6 6 6 6 6 6 6 6 6 6 6 6 6 6 6 6 6		16 12 25 24 21 20 22 16 17	34000 32000 24000 19000 19000 23000 25000 30000 35000 36000	6.8 6.7 6.2 5.8 5.8 6.0 6.2 6.3 6.6 7.4	2	4 7 0 0 0 0			1
52 53 54 55 57 58 59 60	63 84 77 59 77 65 76 82 76 48	18 22 19 17 22 18 18 21 19	18 22 19 17 22 18 18 21 19	18 22 19 17 22 18 18 21 19							17 20 19 14 19 15 18 20 19	32000 26000 18500 18000 18000 25000 25000 29000 36000 21000	6.7 6.6 5.8 6.1 5.7 5.8 6.2 6.8 6.5	2 3 2	0 0 0 0 0 0 0 0 0 0 0 0 0 0 0 0 0 0 0			1 1
62 63 64 65 66 67 68 70 71	47 142 14 74 59 88 141 57 55 147	14 40 18 17 21 35 18 47	14 40 18 17 21 35 18 14 47	14 40 18 17 21 35 18 14 46	1						12 40 18 15 20 30 18 14 37	24000 37000 28000 29000 25000 22000 17000 18000 26000	6.0 7.0 6.4 6.6 6.3 6.1 5.7 6.0	1 1 3				1
72 73 74 75 76	**71 64 71 26 43	15 20 7 13	15 20 7 13	15 20 7 13	•••	• • •		•••	•••	•••	14 19 6 12	28000 29000 27000 26000	6.6 6.6 6.3 6.5	•••	•••	•••	•••	***
26	5472 40	1643 14	1604 14	1602 14	2	39	39	•••	•••	:::	1107 8	11000 37000	5•2 6•3	347 6	79	4.8 2.8	.1	175 2

Table 2.—CHARACTERISTICS OF HOUSING UNITS, BY BLOCKS: 1960—Con.

														سما لمن				
				All housir	g units	by condit		lumbing orating			Ο.,	mer occupi			sing units	ied		
Blocks within census tracts	Total popu- lation	Total	Total	With all plumbing facilities	Lack- ing some or all facil- ities	Total	With all plumb- ing facil- ities	Lack some facil With flush toilet	or all	Dilap- idated	Total	Average value (dollars)	Aver- age num- ber of rooms	Total	Average con- tract rent (dollars)	Average number of rooms	Occu- pied by non- white	or more per- sons per room
2 3 4 5 6 7 8 9 10	71 46 13 51 81 52 28 73 33	20 12 4 11 20 20 14 25 11	20 12 11 20 20 13 25 8	20 12 11 20 20 13 25 8		1					17 10 10 18 14 6 16 8	29000 30000 33000 15500 9500 9500 9500	6.4 7.1 6.8 5.8 4.9 4.8 5.1	1 1 1 1 1 4 2 3 2				1 1 1 2 1
12 13 14 15 16 17 18 20 21	139 112 233 55 63 62 39 125 80 78	36 34 61 13 16 16 12 39 28	30 34 61 13 16 16 12 36 25	30 34 61 13 16 16 12 36 25		6 3 3	6 3 3				23 21 42 9 13 14 9 25 21	8500 12500 10500 12500 11000 12500 12500 9000 8500 10000	5.2 5.2 5.2 5.1 5.1 5.1 5.2 5.2 5.3 5.3 5.3	11 16 4 2 2 3 9 5 8	68 86 84 71 64 67	5.4 5.3 4.8 5.1 4.2 5.6	4 4 4 4 4 4 4 4 4 4 4 4 4 4 4 4 4 4 4	6 2 7 3 3 1 1 3 3 1 1
22 23 24 25 26 27 28 29 30	74 74 46 54 106 36 9 107 92	25 28 16 15 33 9 3 81 27 30	23 21 16 13 29 9 81 26 30	23 21 16 13 29 9 81 26 30		2 7 2 4	2 7 2 4	0.0	**************************************		20 14 11 12 27 8 20 15	9500 10500 11000 11000 11500 12500 18500 11000	5-850540 554555555	3 11 4 3 5 1 6 9 7	63 85 81	4.1 4.2 4.7 5.3 4.7		2 2 3 3 1 2 2
32 33 34 35 36 39 41 42	138 128 30 59 39 15 72 158 131	42 43 8 14 11 19 42 42 18	40 43 8 14 11 19 42 42 18	40 43 8 14 11 ••• 19 42 42 18		2	2				27 23 4 13 8 ••• 16 29 30	10000 10000 14000 12000 12500 10500 11000 11500	5.1.58.9.56 5.5.4.5.55 5.5.5.55	14 14 3 1 2 11 7 2	80 78 86 86	5.0 5.3 5.5 5.7		2 1 2 3 1 5 2 1
43 44 45 46 47 48 49 50 52	125 151 217 144 143 183 93 305 166 115	35 42 56 43 40 51 26 92 40 35	35 42 56 43 40 51 26 92 40 35	35 42 56 43 40 51 26 91 40 35							26 34 43 24 31. 41 21 66 32	12600 10500 11000 11000 11500 10500 9000 10000 8500 8000	5.7 5.4 5.4 5.2 5.2 4.9 4.8	8 6 8 15 7 5 1 9 5 9	89 84 88 86 86 86 86 69 84	5.4 5.0 5.3 4.9 5.1 4.8 4.3 5.0 4.8		4 8 2 3 6 6 15 8 7
53 54 55 57 58 59	209 92 49 160 38 157 119	53 21 12 50 14 52 32	52 21 12 49 14 51 31	52 21 12 48 14 51 31	1	1 1 1	1		***		38 11 2 32 11 34 17	7500 8500 7000 8000 7500 7500	4.7 5.5 4.4 5.0 4.5 4.5	13 9 7 12 2 13 15	64 66 68 68 ••• 63 85	4.3 4.8 4.4 4.3 4.1 4.6	4 † 4 2 * 4 2 † 4 4 † 4 4 † 4	15 4 5 7 3 7 8
27 2 3 4 5 6 7 8	*8047 7 229 39 77 36 777 27 158	2311 4 63 11 22 11 225 14 47	2282 63 11 22 11 225 14 46	2277 63 11 22 11 224 14 46	1	24				5	1813 58 8 17 9 178 4 36	15000 13000 13500 14000 15000	5 • 8 8 8 4 4 6 • 4 • • • • • • • • • • • • • • •	263 4 2 3 1 13 6 7	101 73 60	5.0 5.6 4.0 3.9	1	20 2 2
10 11 12 13 14 15 16 17 18	84 80 75 106 102 115 117 131 128	25 19 24 30 23 27 31 35 36 39	30 23 27	24 19 24 30 23 27 31 35 36	1					*** *** *** *** ***	21 18 22 29 21 24 30 31 33 37	22000 22000 19500 22000 12500 13500 13500 13000	6.4 6.1 5.8 5.0 5.5 5.3 5.5 5.5	22 4 22 4				1 1 1 4 2 2 3 3 5
203 21 22 23 24 25 26 27	83 76 160 156 116 135 89 117	24 24 41 40 37 33 23 32 38		24 24 41 40 37 33 22 32 38	1	•••					20 18 36 35 30 29 21 27 33	13000 14000 11500 11000 10500 10500 11000 11000	5.4 5.8 5.3 5.0 5.2 5.1 5.5	2 4 5 3 4 1 3		5.4	1 0 0 0 0 0	1 3 3 2 2 2 4 4

Table 2.—CHARACTERISTICS OF HOUSING UNITS, BY BLOCKS: 1960—Con.

			<u> </u>	All housir	ng units	by condit	ion and p	lumbing		***************************************			Оссі	ipied hou	sing units			=======
				Sound			Deteri	orating			Ow	ner occupi			iter occup		I	
Blocks within census tracts	Total popu- lation	Total	Total	With all plumb- ing facil-	Lack- ing some or all facil-	Total	With all plumb- ing facil-	Lac some facil	or all ities No	Dilap- idated	Total	Average value (dollars)	Aver- age num- ber of	Total	Average con- tract rent	Aver- age num- ber of	Occu- pied by non- white	1.01 or more per- sons per
				ities	ities		ities	flush toilet	flush toilet				rooms		(dollars)	rooms		room
29 30 33 34 35 36 37	48 45 136 129 121 133 98 206 25	21 37 40 39 36 36 29 59 59	13 36 40 39 36 36 29 59	13 36 40 39 36 36 29 59		3	3		•••	5	8 10 28 30 22 31 25 47 30	6500 10000 10000 8000 9500 22000 28000 27000 25000	4.8 4.8 5.8 5.1 6.4 6.4	5 8 1 6 2	•••	5.0 1.6 5.5 5.7		3 2 3 7 6 2
40 41 42 43 44 46 47 48 49	61 47 83 90 107 111 110 147 45	16 12 22 26 32 31 29 37 12	16 12 22 26 32 31 29 36 12	16 12 22 26 32 31 29 36 12		1	1		•••		12 12 19 16 23 25 20 33 10	21000 21000 10000 9000 9500 9000 8500 10000 9000	6.3 6.2 5.1 4.9 5.1 5.0 4.7 5.1	2 2 5 4 2 7	71	5.2 4.4		1 3 2 4 5 10 3
51 52 53 54 55 57 58 59	87 71 79 **77 92 86 122 45 44	20 19 19 17 27 26 39 16 27 33	20 19 19 17 27 26 39 16	20 19 19 17 27 26 39 16 11		16	16		•••		15 16 14 13 21 18 32 10 9	9500 10000 8500 11000 10000 12500 16000 25000 38000 18000	5.3 5.2 5.2 5.7 5.4 5.8 5.7 6.2 6.7	3 1 3 4 5 6 4 3 7 2	83 78	5.0 5.7 4.1		.1
61 62 63 64 65 67 68 69	114 26 131 166 116 118 153 52 33	30 8 34 39 39 30 44 23	30 7 34 39 39 30 44 23	30 7 34 39 39 30 44 23		1	1	•••	•••		19 4 26 34 29 22 35 13	9500 10000 9500 9500 10000 7500 10000	5.3 4.8 5.2 4.9 5.1 4.7	11 4 5 3 5 6 4 5	97 85	4.8 4.8 5.2 5.3 4.0		5 7 7 2 3 4 2
71 72 74 75 76 78 79 80	29 12 56 64 67 67 66 78 69	9 7 16 19 20 19 20 21 20	9 7 16 19 20 19 20 21 20	9 7 16 19 20 19 20 21 20	***			•••	•••	***	7 3 10 13 12 14 17 13 16	11500 16000 13500 12500 12500 15500 16000 14000 20000	4.9 5.5 6.0 5.5 5.7 6.1 5.4 7.1	1 5 4 5 5 2 5 4	121 112 112 111	5.6 5.0 5.4	1	2 2
82 83 84 85 86 87 90 91	33 47 29 51 14	7 13 9 6 4 10 12 8 20 4	9 6 10 12 8 20	6 13 9 6 10 12 8 19							6 10 6 6 9 11 7	16000 17000 19500 20000 20000 28000 19000	6.3 6.0 7.3 6.5 7.3 6.5 6.7	3 1 1 1	•••	•••		1

U.S. CENSUS OF HOUSING: 1960

Series HC(3)-376

CITY BLOCKS

Crystal City, Tex.


Prepared under the supervision of WAYNE F. DAUGHERTY, Chief Housing Division



U.S. DEPARTMENT OF COMMERCE Luther H. Hodges, Secretary

BUREAU OF THE CENSUS

Richard M. Scammon, Director (From May 1, 1961) Robert W. Burgess, Director (To March 3, 1961)





BUREAU OF THE CENSUS

RICHARD M. SCAMMON, Director (From May 1, 1961) ROBERT W. BURGESS, Director (To March 3, 1961)

A. Ross Eckler, Deputy Director
Howard C. Grieves, Assistant Director
Conrad Taeuber, Assistant Director
Morris H. Hansen, Assistant Director for Statistical Standards
Charles B. Lawrence, Jr., Assistant Director for Operations
Walter L. Kehres, Assistant Director for Administration
Calvert L. Dedrick, Chief, International Statistical Programs Office
A. W. von Struve, Acting Public Information Officer

Housing Division-

WAYNE F. DAUGHERTY, Chief
DANIEL B. RATHBUN, Assistant Chief
BEULAH WASHABAUGH, Special Assistant
MILTON D. LIEBERMAN, Chief, Coordination and Research

Decennial Operations Division—GLEN S. TAYLOR, Chief Electronic Systems Division—Robert F. Drury, Chief Field Division—Jefferson D. McPike, Chief Geography Division—William T. Fax, Chief Population Division—Howard G. Brunsman, Chief Statistical Methods Division—Joseph Steinberg, Chief

Library of Congress Card Number: A61-9347

SUGGESTED CITATION

W.S. Bureau of the Census. U.S. Census of Housing. 1960. Vol. III, City Blocks.
Series HC(3), No. 376.
U.S. Government Printing Office, Washington, D.C., 1961.

For sale by the Superintendent of Documents, U.S. Government Printing Office, Washington 25, D.C. or any of the Field Offices of the Department of Commerce - Price 20 cents.

Table 1.—CHARACTERISTICS OF HOUSING UNITS, FOR THE CITY: 1960

Subject	Number	Percent	Subject	Number	Percent
All housing units	2,227	100.0	Occupied housing units—Con.		
CONDITION AND PLUMBING			COLOR		
Sound	1,097	49.3	White	1,952	99.2
Sound With all plumbing facilities Lacking some or all facilities	635	28.5	Nonwhite.	16	0.8
		20.7 23.4 4.4	PERSONS PER ROOM	ļ	
With all plumbing facilities. Lacking some or all facilities. With fund willer	424	19.0	1.00 or less	1,028	52.2
No flush toilet	388	1.6 17.4	1.00 or less	940	47.8
Dilapidated	608	27.3	AVERAGE NUMBER OF ROOMS	Ì	
Occupied housing units	1,968	100.0	Owner occupied	4.2 2.9	
TENURE			VALUE AND RENT		
Owner occupied	1,341 627	68.1 31.9	Average value	5,400 22	

NOTE.--On the map for Crystal City approximately 350 blocks are identified.

Table 2.—CHARACTERISTICS OF HOUSING UNITS, BY BLOCKS: 1960-

				All housi	ng units	by condi	tion and p	olumbing					Occ	upied hou	sing units	1		
				Sound			Deter	orating			Ov	vner occup	ied	Ren	ter occup	ied		1.01
Blocks	Total popu- lation	Total	Total	With all plumb- ing facil- ities	Lack- ing some or all facil- ities	Total	With all plumb- ing facil- ities	some	king or all lities No flush toilet	Dilap- idated	Total	Average value (dollars)	Average number of rooms	Total	Average con- tract rent (dollars)	Average number of rooms	Occu- picd by non- white	or more per- sons per room
TOTAL 2 3 4 5 6 7 9	*9101 178 20 24 2 23 13 2 22 13	2227 56 9 5 11 7 5 2 4	1097 56 9 4 11 4 2	635 53 9	462 3 4 4	522	98	36	388	608	1341	5000 3500	3.4	627 53 7 	22 20 20	2.9	16	940 17 1 3 2
11 12 13 14 15 16 17 18 19	19 27 11 28 9 14 13 33 26	7 51 9 4 6 3 7 7	3 2 9 9 2 5 4 4	1 9 9 1	2 2 3 4	2.1			213	2 2 1 1 1 1 1	54 2 7 5 6	4000 3500 3500 3500	2.8 4.1 3.8 4.3	1	20	3.7		2 2 2 4 2 7
21 22 23 24 25 27 28 29	37 28 40 6 14 31 52 66 9	9 6 10 1 4 4 10 10 2	3 5 6 4 2	1	2 5 6 4 2	4 1 1 1 5			1 5 5	3	959	3500 4000 3500 3500 4000	3.1 4.2 3.8 3.9 4.8	2 4				5 3 3 8 9
31 32 33 34 35 37 38 40 41	5 43 45 2 75 12 70 59 74 31	2 11 8 1 12 1 15 9	3 3 3 3 2	1	3 3 3 2 2 2	5 4 2 1 7			5 4 2 1 7 3	35 5 10 58 3	7 5 9 10 6 7 4	3500 3500 3500 3500 3500	2.7 3.2 3.0 2.7 3.7 4.4	22 3 3 2 8 1	15	2.5		5 6 9 6 7 4
42 43 44 45 46 47 48 49 50	9 35 40 33 67 39 41 13 47	3 5 11 6 13 7 7 3 9	1 5 3 3	1 2 	3	264733.554	1		7 2 3	2 5 1 1 1 4	4 9 4 5 7 4	3500 3500 4500	3.4 3.1	128	9	2.1	1	10 10 4 10 4 4
52 53	74 52	12 13	6 2	:::	6 2	6 11	.1		5 11	:::	11 7	3500 3500	4.3 2.6	3	:::	::: │	:::)	8 8

Table 2.—CHARACTERISTICS OF HOUSING UNITS, BY BLOCKS: 1960—Con.

				All housin	g units	by condit	ion and p	lumbing					Оссі	<u>. </u>	sing units			
	_			Sound			Deteri	orating			Ow	ner occupi	ed	Ren	ter occupi	ed		1.01
Blocks	Total popu- lation	Total	Total	With all plumb- ing facil-	Lack- ing some or all facil-	Total	With all plumb- ing facil-	Lack some facil	or all ities No	Dilap- idated	Total	Average value (dollars)	Aver- age num- ber of	Total	Average con- tract rent	Average number of	Occu- pied by non- white	or more per- sons per
				ities	ities		ities	flush toilet	flush toilet				rooms		(dollars)	rooms		room
54 55 56 57 58 59 60	59 58 39 15 88 70 82 2	12 14 11 4 19 16 18	3 2 7 7 3	1 2 1	3 2 2 · 5 6 3 ·	7 6 1 2 4 4	1		7 6 1 2 3 4	25 8 10 5	7 7 4 10 9	3500 3500 4000 3500 3500	3.7 3.3 4.2 4.0 4.0	554 94 9	14	2.6		
64	60 92	18 22	3	•••	1 3	4 6	:::		6	13 13	5 12	3500 4000	2.8 3.4	8 7	9	2.3	.1	
65 66 68 70 71 72 73 74	98 81 30 68 55 12 38 36 34 26	17 18 7 11 10 2 6 9	2	1	22261	21.46.3553			2 1 6 6 3 5 3 3 3	10 13 4 1 2 1 1 3 3	10 8 5 8 6 4 6 4 6	3500 3500 4000 3500 3500 3500	4.2 4.0 3.6 3.3 3.3	2 2 3 1	***	2.7		
76 77 78 79 81 82 83 84	48 32 20 34 48 44 36 33	9 7 6 6 8 8 10 15	2 2 5 5 5 4 5 14	1 1 5 1 2 2 9	1 1 2 5 2 3 5	4 1 2 2 2 1	1	1	4 1 2 2 2 2	3 4 1 1 2 4 1	6 5 5 5 6 6 7 4 2	3500 4500 4500 5500 3500 5000	4.8 3.7 4.0 4.3	3 1 1 1 2 2 3 8 8	32	3.0 2.1		
87 88 89 91 92 93 94 97	159 84 67 49 68 81 95 69 14	4	1 5 1 6 4 2	1 1 1 2	:::	7 5 5 7 3 2 4		1	5 5 6 3 2 4	7 4 9 11 11	13 12 9 3 9 8 11 10	:::	3.3 4.1 3.7 3.5 3.5 3.9	55 54 15 46		2.4 2.8 2.8 2.8		
99 100 101 103 104 105 106 108	39 11 4 13 3 22 25 13	6 2 2 1 4 2 6 6	1	1555		2			4	1	3		•••	1	0 0 0 0 0 0 0 0 0 0 0 0 0 0 0 0 0 0 0			
110 · · · · 112 · · · · 113 · · · · · 115 · · · · · 116 · · · · · 117 · · · · · 118 · · · · · 119 · · · · · · 119 · · · · ·	72 25 59 67 45 20	10 17 11 13 21 6	5 1 2		i 2 i	1 2 6 1	1	1	1	10 10 13 4	11 1 5 12 4	3500 3500	3.4		12	1.7		
120 · · · · 121 · · · · · · · · · · · · · ·	96 57 45 25	7 20 5 12 7 2 5 12 7 2 8 12 8 12 8 12 8 12 8 12 8 12 8 12 8	1 2	1	1	1	1	1	4	12 10 8	55	3500 4000 6500	5.2		2	2.4	5	
131 132 134 135 136 137 140 141	11 11 12	3 7 7 0 1 2 4 2	5 6 5 2 5 5 5 9	S		1					5	15500	6.0					
143 144 145 146 147 148	3 4 • 2	4 7 3 5	3 7 3		1	3				1 1 5	6	10500 7000 6500	5.2		2	•••		

Crystal City, Texas

Table 2.—CHARACTERISTICS OF HOUSING UNITS, BY BLOCKS: 1960—Con.

				All housi	ng maite	by condit	ion and r	olumbing					Occ	upied hou	sing units			
				Sound	unts	- conunt		orating			Ov	vner occupi		,	iter occup			T.,
Blocks	Total popu- lation	Total	Total	With all plumb- ing facil- ities	Lack- ing some or all facil- ities	Total	With all plumb- ing facil- ities	some	king or all ities No flush toilet	Dilap- idated	Total	Average value (dollars)	Average, number of rooms	Total	Average con- tract rent (dollars)	Average number of rooms	Occupied by non- white	1.01 or more per- sons per room
151 152 153 155 156 157 158 160	63 68 62 17 66 34 63 75 48	16 15 13 3 12 12 15 17 12	657 • 5 6 0 6 6 2	2 2 2 2 3	445.500450	4 5 6 4 3 10 3	1	1	2555643391	65	11 5 10 7 7 8 12 10 4	3500 3500 4000 5500 3500 3500	4.1 4.8 3.7 5.3 3.9 4.2 4.5	2 8 4 2 6 4	15	2.4		6 8 9 6 3 6 6 3 2
162 163 164 165 166 169 170 171	4 13 11 15 24 20 23 18 16 2	2 4 7 7 6 8 6 4	4 6 4 7 6	4 5 4 7 6	1	1 2 1	2	2			5 6 6 7 6	8000 7000 9000 11000 12500	5.00 5.00 5.00 5.00 5.00 5.00 5.00 5.00	i 1				1 2
173 174 177 178 180 182 183 184	12 21 5 17 14 29 22 13 18	3524466593	5558	55558	•••	1 1 1	1		0 0 0 0 0 0	2	6 5 5 3	30000 6500 8500	6.4 5.5 5.0 6.8	1		3.5		1
188 189 191 192 193 194 196 197	12 25 14 48 15 18 18 18	4 8 4 1 2 5 6 6 4 4 4	3 4 4	2 4 4	1 2	1 8 1 2 2	1 2 1	2	6	1	10	4000 3500	4.8	1 3 2			1 2	7
201 202 203 204 205 206 207 210	14 24 7 19 12 6 *97 22	5 7 1 6 3 19 4 6	3 7 4 5 5	3 7 4 5 		2 2 2	2 2 2 1			1	5 7 7 5	9000 8000 6500 7500	5.6	1 18	28	4.7	1	2
212 213 214 215 216 229 221 221 222	22 16 18 16 1 13 30 23 20 13	6 6 6 5 2 8 10 8 4 6	66555 898 55	6 6 5 3 7 9 8	2	1	1	1			4565.537.5	8000 7500 11000 9000	6.4 6.7 5.8 5.6 6.4 4.8	3 7 1	51	4.7		1
224 225 226 227 238 231 233 235 236	11 11 16 14 8 31 10 15 8 28	4 4 7 5 4 6 2 10 4 8	5 5	5 5 4 4	1 6	1	1			1	5 4	8000	5-2	1 1 2 9	43	1.1		1 1 3 2 2 2
237 · · · 238 · · · · 239 · · · · 240 · · · · 242 · · · · 243 · · · · 245 · · · · 246 · · · · · 246 · · · · · · · · · · · · · · · · · · ·	22 13 20 156 36 37 50 34 40	3 5 7 32 6 10 9 8 5	32 5 4 7 4 2 5	32 32 4 1	2 2 3 3 2	1 2 2 2 5 6	1 2	1 2 2	2 2 3 3	1	4555333	3500	4.4	3 31 2 1 3 4 4	28	0.00	2	12 3 6 6 5
247 249 250 251 252 253	15 17 9 17 11 41	6 4 3 6 4 16	15	4		1	1	2 2 0	1	6	5	3500	4.0	1			• • • •	1

Table 2.—CHARACTERISTICS OF HOUSING UNITS, BY BLOCKS: 1960—Con.

Please Property	 T		·		All housin	ıg units l	oy condit	ion and p	lumbing	,		~ ~		Occu	pied hou	sing units			
Discrete Property Property		ŀ			Sound	T		Deteri	orating			Ov	vner occupi	ed	Ren	ter occup	ied		
	Blocks	popu-	Total	T. L. 1	all	ing some	Tatal	all plumb-	some	or all		Tabel		age num-	Total	con-	age num-	Occu- pied by	or mor per-
286				i Otai	facil-	facil-	1 Otal	facil-	flush	flush		Total		of	TOTAL	rent	of	white	per roor
288	256	26			1	1		1	• • •	1	3	4			1	••••		.,,	•
260 27	258	9	3	***	•••	•••		•••	• • • •	• • •		***		•••	• • •			•••	١.
2264. 10	260	27	7.	3	3	• • • •	4	4	• • • •	• • • •	••••	6	6000	5.0		• • •		.,.	
226 10 5 2 4 3 1 1 1 3 6 7 500 3.4 1 3							1	ı	1										
226. 30 8 2 2 2 2 2 4 7 3500 3.7 2 2 268. 40 40 1 4 1	264	10	5	11	3	1	1 3						3500					• • • •	
226.																l		2	
250	267	67	11	•••		•••	• • •			•••		6	3500	3.7	3		•••	• • •	j
270. 76 13 5 1 4 5 5 5 3 5 4000 5.0 7 17 2.4 2.4 2.7 2.4 2.7 2.4 2.5					11		2			2							1	.,.	
277. 81 16 10 10 4 4	270	70	13	5	1	4	5	• • • •	• • •	5		5	4000					•••	
2775 48 9 7 2 2 2 2 3 3					Ħ	10	4			4	2	9	3500	4 • 1		1			
275 49 7 2 2 3 3 2 2 6 3500 2.5 1															į.			:;:	١.
278. 8			7					II .		3									
278				li .		I I		U .	į.	l .					1		l .	•••	
282 61 12 6 6 4 4 2 7 3500 3.0 4 1 2232 75 15 9 9 6 6 6 10 3500 3.4 1 1 2232 75 15 9 9 6 6 6 10 3500 3.4 1 1 2232 11 6 6 6 6 6 6 1 10 3500 3.4 1 1 2232 2283 75 15 9 9 6 6 6 1 10 3500 3.4 1 1 2202 2283 23 2 22 2 2 2 2 2 2 2 2 2 2				H		1 1		lí .									l .		:
2284 40 11 6 6 6 11 1 1 1 1	281	17	3		• • • • • • • • • • • • • • • • • • • •			11		• • • •	•••				•••			***	١ '
286 57 12 8 8 2 2 2 2 5 3500 3.4 5 2.0 22 288 2 2 3 22 2 5 3500 2.3 5 2 22 289 2 2	283	75	15	9	II	9	6		1	6	•••	10	3500	3.4		• • •	• • •	•••	
286 57 12 6 8 2 2 2 2 5 3500 3.4 5 2.0 288 288 2 2 3 2			11	6 8				8	4									1	
288.	286	57	12	8		- 8	2	• • • • • • • • • • • • • • • • • • • •	• • •	2	2	5	3500	3.4			2.0	, • • •	
289 14		1	1	l	ļ ···	'''	1	•••	•••	١ ،	1 14		- 3500	1	1	1		•••	
290 5 2 .			3 2			1 1	***	19	I	1	E .	1	1	i .	,	1			1
299 12 5 2 2 3 4 1 2 2 2 2	290	5	2	• • • •		•••	• • •	• • • •	• • •	•••		•••		l .			1	.,,	1:
295 40	293	30	5	2	2				1		3	- 4		l .	i		•••		1
296 34								41			9		3500					, .	
299 14 7 2 2 5 5 3500 4.2	296	34	8	2	2	•••	1		•••	1		7	3500				1	.,.	
300 35 10 <td></td> <td></td> <td></td> <td></td> <td></td> <td></td> <td></td> <td>H</td> <td>1</td> <td></td> <td></td> <td>5</td> <td>3500</td> <td></td> <td></td> <td></td> <td>L</td> <td>:::</td> <td></td>								H	1			5	3500				L	:::	
301 7 4						2												•••	
302 13 3 <td></td> <td></td> <td></td> <td></td> <td>III</td> <td></td> <td>ł .</td> <td>11</td> <td>1</td> <td>1</td> <td></td> <td>ł.</td> <td></td> <td></td> <td></td> <td></td> <td></td> <td></td> <td></td>					III		ł .	11	1	1		ł.							
307 8 2	302		3	1	• • • •	•••		H	•••				•••		•••	• • • •			
309 38 8 2 4 4 4 4 4 4	307		2		П		ı	II .					L						
310 30 9 4 4 5 3 2 6 3500 2.8 2 <td< td=""><td></td><td></td><td></td><td></td><td>II .</td><td></td><td></td><td>II.</td><td></td><td></td><td></td><td></td><td></td><td></td><td></td><td></td><td></td><td></td><td></td></td<>					II .			II.											
312 74 14 11 11 3 3 13 3500 2.9 1	310	30	9	4		4	3	• • • • • • • • • • • • • • • • • • • •	• • • •	3	2	6	3500	2.8	2	•••			1
313 61 13 11 11 2 1 5 35000 2.6 4			1	ì	l			l		1				ļ				***	1
314 28 8 7 7 1 5 3500 2.6 1					H												1		
316 22 4 317 5 2 319 20 2 321 5 1 322 4 1 323 2 2 325 2 1 326 24 6 5 1 4 327 25 5 4 1 1 2 328 16 3 4 1 1 <td>314</td> <td></td> <td> 8</td> <td>1 7</td> <td></td> <td>7</td> <td></td> <td></td> <td>•••</td> <td></td> <td></td> <td>) 5</td> <td>3500</td> <td></td> <td>1 1</td> <td>•••</td> <td>***</td> <td></td> <td></td>	314		8	1 7		7			•••) 5	3500		1 1	•••	***		
319 20 2 .	316	22	4	• • • •	1		:	(1				1 '			1 -	1			
321 5 1									1										
325 2 1	321	5	1	•••		•••	• • •			•••	•••		•••	•••	•••	•••	•••	• • •	
326 24 6 5 1 4 1 1 2						t	l .	n	1	1	1	1							
327 25 5 4 4 1 1 4	325				 														
328 16 3 .					. 13									1					
330 43 7 3 3 2 2 2 7 3500 3.1	328	16	3								•••	• • •	• • •	•••	•••	•••			•
331 19 5 2 2 3 3			3 7	'	. и	1			1							1			
335 20 5 4 4 1 1 7 1 3 3 3 3 3					• • • •	2	3		• • • •	3	ı	1							
335 11 2	333	20) 5	5 4		4	1			1		3	• • • •			• • • •		• • •	•
336 22 5 <td></td> <td>1</td> <td></td> <td>1</td> <td></td> <td> ***</td> <td> 1</td> <td></td> <td> '''</td> <td> 1</td> <td>7</td> <td>1</td> <td> '''</td> <td> ***</td> <td> ""</td> <td>'</td> <td>1</td> <td></td> <td>-</td>		1		1		***	1		'''	1	7	1	'''	***	""	'	1		-
338 3 1					11	1													
339 2 1	337	2				•••	•••	1		•••	5	3			1 1	•••		,	•
345 10 1	339	. .				•••	•••		• • • •		•••		•••			• • •		• • •	•
345 9 1 ··· ·· ·· ·· ·· ·· ·· ·· ·· ·· ·· ··	341				· B				· · · ·	•••					1				
286	345	. 10) :	L	·	• • • •	•••		•••	•••	•••			• • •		. •••			•
_=::-::{	348											1	1						
349 15 4	349	. 1!	5 4									 			l				