U.S. CENSUS OF HOUSING: 1960

Series HC(3)-149

CITY BLOCKS


East Chicago, Ind.

Prepared under the supervision of WAYNE F. DAUGHERTY, Chief Housing Division



U.S. DEPARTMENT OF COMMERCE Luther H. Hodges, Secretary

BUREAU OF THE CENSUS
Richard M. Scammon, Director (From May 1, 1961)
Robert W. Burgess, Director (To March 3, 1961)





BUREAU OF THE CENSUS

RICHARD M. SCAMMON, Director (From May 1, 1961) ROBERT W. BURGESS, Director (To March 3, 1961)

A. Ross Eckler, Deputy Director
HOWARD C. GRIEVES, Assistant Director
CONRAD TABUBBR, Assistant Director
Morris H. Hansen, Assistant Director for Statistical Standards
CHARLES B. LAWRENCE, Jr., Assistant Director for Operations
Walter L. Kehres, Assistant Director for Administration
Calvert L. Dedrick, Chief, International Statistical Programs Office
A. W. von Struve, Acting Public Information Officer

Housing Division-

WAYNE F. DAUGHERTY, Chief
DANIEL B. RATHBUN, Assistant Chief
BEULAH WASHABAUGH, Special Assistant
MILTON D. LIEBERMAN, Chief, Coordination and Research

Decennial Operations Division—GLEN S. TAYLOR, Chief Electronic Systems Division—Robert F. Drury, Chief Field Division—Jefferson D. McPike, Chief Geography Division—William T. Fay, Chief Population Division—Howard G. Brunsman, Chief Statistical Methods Division—Joseph Steinberg, Chief

Library of Congress Card Number: A61-9347

SUGGESTED CITATION

U.S. Bureau of the Census. U.S. Census of Housing. 1960. Vol. III, City Blocks.
Series HC(3), No. 149.
U.S. Government Printing Office, Washington, D.C., 1961.

For sale by the Superintendent of Documents, U.S. Government Printing Office, Washington 25, D.C. or any of the Field Offices of the Department of Commerce - Price 20 cents.

East Chicago, Ind.

Table 1.—CHARACTERISTICS OF HOUSING UNITS, FOR THE CITY: 1960

Subject	Number	Percent	Subject .	Number	Percent
All housing units	17,475	100.0	Occupied housing units—Con.		
CONDITION AND PLUMBING			COLOR		
Sound With all plumbing facilities Lacking some or all facilities Deteriorating With all plumbing facilities Lacking some or all facilities With flush toilet No flush toilet Dilapidated	1,789 3,502 2,138 1,364 1,354	74.8 64.5 10.2 20.0 12.2 7.8 7.7 0.1	White	13,368 3,469 13,376 3,461	79.4 20.6 79.4 20.6
Occupied housing units	16,837	100.0	Owner occupied	5.3 3.5	:::
Owner occupied.	6,016 10,821	35.7 64.3	Average valuedollarsdollarsdollars	15,000 64	

NOTE .-- On the map for East Chicago approximately 430 blocks are identified.

Table 2.—CHARACTERISTICS OF HOUSING UNITS, BY BLOCKS: 1960

				All housir	er units	by condit	ion and n	lumbing			<u> </u>		Occi	mied hou	sing units			
		<u> </u>		Sound	- T	,, contact		orating			Ov	vner occupi		<u> </u>	ter occup		<u> </u>	
Blocks within census tracts	Total popu- lation	Total	Total	With all plumbing facil-	Lack- ing some or all facil-	Total	With all plumb- ing facil-	Lac some facil	or all ities No	Dilap- idated	Total	Average value (dollars)	Average number	Total	Average con- tract rent (dollars)	Average number of	Occu- pied by non- white	or more per- sons per
				ities	ities		ities	flush toilet	flush toilet				rooms		(donars)	rooms		room
ECC-28	*4963	1756	1245	1088	157	436	313	120	3	75	659	11000	5.4	998	59	3.5	10	212
12	3 79	21	20	20	• • •	•••	•••	***	• • •	:::	17	14500	5.2	4	***		• • • •	***2
14	81	21 19	20 15	15	,	14	ļ 4			•••	15	12000	6+3	- 4	•••	••••	•••	2 2 2
15	65 66	20 20	20 16	20	•••	4	***	* * *	• • • •		16		5•1 5•4	4				ī
17	42	14	13	16	• • •	i	ī				9	9000	5.3	Ś	81	5.2	• • •	1 2
18	63	20	20	20	• • •	• • •		• • •		• • • •	14		5.9	6	1	4.2	• • •	3
19 20	42 46	10 13	10 10	10 10	* * * *	***	3	***	• • • •	:::	12		6.2 6.0	1	:::		***	•••
22	25	8	8 16	8		•••	.,.	,,,	•••		8		6.0			•••	• • •	•••
23	41	16		16	• • • •	1	•••	•••	•••	• • • •	15	8000 7000	5.6 4.1	1 5	63	4.0	***	i
24 25	42 34	16 42	16	16	• • • •	41		41	• • •		1 1		,,,,	27	80	1.0	• • •	2
26	82	26	20	20	• • • •	6	6		• • •	•••	20		6.1	6 9		5.5 4.6	•••	1 4
27 41	71 33	20 10	14 10	14	•••	6	6	***	•••		11 10	6500 13500	4.5 5.3	,,,		700	***	• • • •
42	112	35	35	10 35	• • • •					:::	30	15000	5.6	5	69		•••	***
45	153	43	29	25	4	14	3 14	11 2	•••	:::	16 20		5•1 5•2	24 42	46 46		***	13 4
46	159	66	50	li i	18	16	1		•••	ł	31	12500	5.1	32	1	1 .		12
47 48	205 194	65 58	56 41	52 41	4	9 16	8 16	.1	***	1	25	11500	5.2	i 30	59	4.2	• • • •	12 8
49	187	66	50	35	15	16	15	1	•••	•••	20	9500		43	46 39	3•1 2•1	***	11
50	210 117	100 46	93 38	50 35	43 3	7 5	4	.3			26 22	10000		23	52	3.8		5
53.,.	163	48	40		•••	้	5 8		:::		22 25		5.7	21	67	t .		9
55	33	10	7	7	• • •	. 3	3 7	***	•••	•••	8	12000	6.3	28		2.0		8
56 57.,,	68 22	33 14	13		3	17 11	6	10 5			l i			13	57	2.8		•••
58	6	- A	•••	•••	•••	•••	•••	***	•••	•••	•••	•••	•••	•••	İ	•••	•••	•••
59.,.	37	16 14	14	14	•••	1	1	***	• • • • • • • • • • • • • • • • • • • •	1	2			14				1
60	21 29	10	14 2	2	11	8	***3	3	2		3			7		2.9	1	,2
62	238	87	42	19	23	37	22	15		. 8			5.4	74 50			8	24 6
64 65	245 209	91 62	48 31		1 2	32 26	30 21	2 5		11			5.3	44	61	4.0		13
66	130	52	9	- 29	• • •	43	29	14			4			40 89		3.3 3.5		13 7 4
67	*273	116			•••	12	12	• • •	•••	2		16500	5.8	38		4.3		4
69	199 275	60 87	57 65	57 65	711	***		***	:::	22			5.4			3.8		15
70	157	46	31	31		15	14	1		•••	22			22 30			•••	4 6
71	173	56	39 14	39		14 10	14 10	***	:::	3	24 14				59	4.1	• • • •	2
72 73	83 233	27 86	60		13	18	14	.3	l "i	ē				56	57			10
74	1	1	• • • •	•••					•••	•••	* * *		5.1	37	51	3.6	:::	***
76	216	81	52	35	17	28	25	3	•••	1	34	11000	3.1	"	"	0	'''	
ECC-29.,	*7765	1918	1415	1064	351	456	164	292		47		,		1262				
1	**3			•••	•••	***		•••		• • • •	10	17500	5.4	16	54	3.8	2	7
7 8	**125 *174	26 41	24 34	23 23	11	2 5	1	.4	:::	2	11	19500	5.0	29	61	3.6	. 8	18
9	48							• • •	•••	• • • •	. 8		4.9	4	•••	•••	6	3

Table 2.—CHARACTERISTICS OF HOUSING UNITS, BY BLOCKS: 1960—Con.

	T			All housis	a units	by conditi	on and p	umbing		arran da disense	,			Occu	pied hou	sing units			an Sanaraurikaan	105,
	}	· ·		Sound	ig tilita	ay contain		rating			О	wne c	ecupie	ત	Ren	ter occup	ied	1	1.01	
Blocks within census tracts	Total popu- lation	Total	Total	With all plumbing facilities	Lack- ing some or all facil- ities	Total	With all plumb- ing facil- ities	Lack some of facili With flush toilet	r all	Dilap- idated	Total	Va	erage due llars)	Average number of rooms	Total	Average con- tract rent (dollars)	Average number of room	pied by non- white	more per sons	
10 11 12 13 14 15 16 17	**290 147 294 436 226 179 281 *501 5	53 30 75 62 60 76 130 2	• • •	66 50 38 51 90	14 6 10 26 5 7 19 31	0 85 7 5 9 2 9 4	3 3 1 1 3 5 2 3	7 5 4 6 2 4		4	2 2 2 2 2 2 3 3	4 6 6 8 8 1 1 7	14000 12000 9000 15000 12000 9000 10000	5.6 5.1 4.9 5.3 4.9 4.6 5.3	• •	73 57 51 61 52 52 53 53 53	3.	8 2 7 3 7 8 9 3 5 5 6 5 1	8 9 0 7 5 4 1	19 15 12 15 16 25 46 27
21 22 23 25 26 27 28 29	237 46 89 167 182 89 4 228 239	61 11 26 48 43 24 1 53 63	35 12 39 32	9 12 19 25 8	5 10 4 9 5	12 11 26 2	2 15	9 11 2			2 4 9 9 9 9 9 9 9 9 9 9 9 9 9 9 9 9 9 9	13	7000 11000 8000 9500 13000	4 • 8 5 • 1 5 • 5 • • • • • • • • • • • • • • • • •	33 22 14	5 5 5 4 5 5 5 5 5 5 5 5 5 5 5 5 5 5 5 5	3 5 5 3 3 3 3 3 3 4 4 4 2 3	2 9 1 8 7 7 2 0 2	9 15 15 12 12 12 15 15 17 18 18 18 18 18 18 18 18 18 18 18 18 18	5 7 16 16 9 17 17 4
31 35 37 40 41 42 43 44	89 *191 70 291 119 *254 203 *468	37 2 14 65 28 55 53	35 35 16 22 46 86	34 35 35 36 37 37 38 38 38 38 38 38 38 38 38 38 38 38 38	7 1 7 8 7 7 8 1 1 1 1 1 1 1 1 1 1 1 1 1	34	17	17			1	27 28 8 20 19 38	12500 12500 12500 12000 10000	5 · 6 · 7 · 6 · 5 · 6 · 5 · 6 · 5 · 6 · 5 · 6 · 5 · 6 · 5 · 6 · 6	3 3 3 3 3 3 3 3 3 3 3 3 3 3 3 3 3 3 3 3	9 6 9 4 9 4 9 4 9 4 19 4 19 4 19 4 19 4 19	7 5 19 3 19 3 14 3 18 3 17 3 8 5		13 55 27 50 50 11	11 11 23 23 23 23 23 23 35
46 47 48 49 50 51	308	130 29 9 9 6	8°	9 6- 4 1 9 4 4 4 2 3	1 25 1 25 5 15 8 15	5 4: 5 1: 3 2: 3 3:	1	30 5 10 4 1			1	29 6 29 21 29	7500 16000 15000 13500	5. 5. 0 5. 0 5.	2 2 2 2 2 2 2 2 2 2 2 2 2 2 2 2 2 2 2 2	22 56 72 31	56 59 52 59	1 · 1 3 · 6 3 · 5 3 · 5	27 63 68 25	39 10 26 29 27
ECC-30 2 5 7 8 9 10	586 364 302 *433 603 374 *29	16 18 2 7 3 11 7 7 6 8	6 4 4 7 7 8 7 9 9 7	6 9 9 0 2 7 2	6	10 10 14 22 23 33 35 44	3 3 2 2 7 1 6 1 9 4	7 6 5 1 4 1 1 2 5 8 1 2	6 6 6 9		52 37 35 1 16 3	238 4 17 20 16 11 41 20 14 16	1350 1350 1650 1700	5.00 5.00 5.00 5.00 5.00 5.00 5.00 5.00	1 1 1 3 6 1 2 9 8 8 2	2 40 64 55 00 76 50 65 97	46 53 45 69 54 49 47 61		589 42 59 110 104 60 63 38	876 621 237 537 537 537 537 537 537
13					2 3	4 8			8		43 69	66	1250 1850			16	53	3.8	178	128
ECC-31 2 3 4 5 6 7 8	8 63 **43 38 17 9	5 2 7 8 5 17 7 15 7 6 6 9	4 1 7 5 8 5 3 6 14	5 4 18 19 16 18	5 1 5 4 15 4 15 4 12 12	0 9 5 4 2 2 6 2 2	1 33 36 66 36 7 7	1 3 1 3 16 13 14 14 15 15 16 17 18 18 18 18 18 18 18 18 18 18 18 18 18	2 6 3 3 3		8 65 8 4 14	329 2 1 16 23 10 2 1 10 4	•	4 50 50 4	.5 .0 .7	947 22 62 52 52 124 168 76 65 83 20	55 43 42 65 54 38 40 49 50 62	2.7 2.2 1.2 3.0 2.1 1.8 1.8 1.4 2.4 3.2	47 1 7 1 	561 64 30 36 21 5 25
12 13 14 15 17 18 19 20	17 22 *28 *30 21 15 47 *35 *17	4 8 10 10 10 10 10 10 10 10 10 10 10 10 10	37 35 31 33 34 35 35 19 35 37	72 16 27 23 11 4 72 01 8	9 27 20 10 49 48 8	35 7 3 1	11 57, 73 69 42 21 33 3	4 54 67 39 29 21 14 2	33 6 30 13 19 1	2	1 4 2 1 8 7 14 31	2 3 7 28 20 8 4 6 18 8		55.66.60.60.60.60.60.60.60.60.60.60.60.60.		43 82 73 66 72 53 28 112 115 29	48 51 67 54 60 57 56 49 75	2.0 2.3 4.3 3.0 3.3 3.4 3.2 4.0 4.3	# · · · · · · · · · · · · · · · · · · ·	13 19 10 22 15 15 15 15
22., 23., 24., 25., 26., 27., 28., 29., 30.,	*27 *24 *24 11	1 8 8 27 19 14 13	40 62 59 34 47	40 40 61 58 34 47	38 37 51 48 33 45	3 10 10 10	1	1 1 25	7		18	17 14 14 18 17 14 19	210	000 8 000 8 000 8 000 8 000 8 000 8	5.3 5.5 5.8 5.9 5.9 5.8	73 26 48 41 17 33 56 95	71 66 65 60 60 68 63 66	3.5 3.6 3.7 3.6 4.3 3.2 3.5	2 2	18 *** 7 24 24 5 5 13
ECC-32. 2 3 4	2:	56 53 1	69 50 1		90 2 22 51 33	89 3 4 50 9	26 1 43 45 18	46 25 18 5	79 18 27	1	101 4 4	339 9 13 7	270	000	5.0 4.4 4.8 5.1	1308 52 122 49	55 62 49 53	3.3 3.4 2.9 3.9	807 12 20 30	515 27 24 15

East Chicago, Ind.

Table 2.—CHARACTERISTICS OF HOUSING UNITS, BY BLOCKS: 1960—Con.

				All housin	g units	by condit	ion and p	lumbing					Occi	ipied hou	sing units			
וום	_			Sound			Deteri	orating			Ow	ner occupie	ed	Ren	ter occup	ed		1.01
Blocks within census tracts	Total popu- lation	Total	Total'	With all plumb- ing facil- ities	Lack- ing some or all facil- ities	Total	With all plumb- ing facil- ities	Laci some facil With flush toilet	or all	Dilap- idated	Total	Average value (dollars)	Average number of rooms	Total	Average con- tract rent (dollars)	Aver- age num- ber of rooms	Occu- pied by non- white	or more per- sons per room
5 6 7 10 11 13 15	353 60 333 *93 268 435 426 205 221 338	121 20 86 24 59 126 167 55 56	59 16 86 13 26 58 127 53 56	36 10 86 10 18 40 75 41 46	23 6 3 8 18 52 10 7	44 8 27 60 9	6 7 9 29 7	38 1 18 31 2		31 6 8 16	12 1 2 9 15 26 19 10 5	15000 17500 17000 14000	4.9 5.1 4.6 4.8 4.8	100 18 83 15 41 100 141 45 51	457 97 51 50 61 47 53	8109 8109 8109 8109 8109 8109 8109 8109	70 19 73 17 48 95 103 18 7	39 29 7 27 42 33 21 19
17 18 19 20 21 22 23 24 25	424 323 352 233 *200 38 281 264 313	78 71 96 47 46 10 83 76	59 71 66 28 31 8 78 74 85	52 62 49 22 20 65 65	7 9 17 6 11 2 6 9	23 10 8 2 5	2 5	***	1	7 9 7	22 17 30 16 11 5 30 33	18000 13000 20000 12500 16000 11000 13000 11500	5.7 5.6 4.8 4.7 4.8 5.8 5.1 5.2 5.0	55 53 66 31 51 51 52	64 45 52 53 61 54	4.1 4.0 3.2 4.1 3.5 4.4 3.7 3.8	40 38 54 29 37 8 28 15	44 28 33 19 16 17 17 26
ECC-33 2 3 4 5 6	*6093 272 206 156 203 136 156 211 187 235	1998 82 64 53 59 55 51 51	1823 81 64 53 58 53 50 15 66	1763 75 64 42 56 46 33 49	60 6 11 2 7	161 1 1 2 2 2 1 36	1	14		14	980 25 24 21 25 27 18 31 22	16500 14500 15500 14500 14500 12000 15500 16000 11500	5.5 5.2 6.0 5.5 5.8 5.6 5.4 5.6	33 26 17 20 29	72 72 62 74 73 77 67	3.6 4.2 3.5 4.3 4.6 3.7	•••	182 15 5 4 11 2 10 12 18 17
10 12 13 14 15 16 17	156 260 182 *132 161 166 *243 166 162 221	48 79 65 37 44 59 75 66 54	54	48 79 18 35 44 58 69 65 54	1	36 2 6 1	2	 		7	25 37 36 17 23 21 27 26 30 43	16500 11500 18500 18000 18000 12500 16000 17000 15500	5.4 5.4 5.2 6.1 5.9 9.4 4.6 5.3 5.3	26 16 21 36 46	80 60 81 61 74 65 72 84	4-1 5-3 4-4 4-1 4-2 4-3 4-2	•••	5 9 3 4 7 5 7 2 1 7
20 21 22 23 26 27 28 29 30	202 155 113 105 169 *105 133 69 128	65 49 38 41 64 39 57 24 43	56 39 38 41 64 39 56 24 40	54 39 38 41 64 39 56 24 39	2 	9 9 1 1	1	# * * * * * * * * * * * * * * * * * * *	4 4 4 4 4 4 4 4 4 4 4 4 4 4 4 4 4 4 4 4	1	35 33 29 29 26 17 24 16		5.4 5.5 5.2 5.4 6.4	31	63 56 74 72 66 65 75	4.4 3.8 4.7 4.1 4.8 4.3 4.6	1	1 1 3 3 2 2
32 33 34 35 36 38 40 42	119 136 174 164 160 100 **30 76 111	50 49 63 51 59 34 1 21 36	48 59 51 47 34 21 36	47 34 21	:::	12	12	1	•••	•••	28 24 20 33 27 24 21 24	14500 16000 24000 26000 28000	5.8 5.2 5.2 5.7 6.3 5.5 5.8	24 41 16 32 10	72 83 65 76 79	4.2 4.0 3.7 4.3 3.7		3
ECC~34 2 3 4 5 6 9	332 312 298 246 *210 236 234	1569 126 104 98 112 77 62 67 71	91 104 97 66 46 62 21	78 101 82 47 42 48 21 22	19 4 14	27 1 17 25 46 41	117 25 39	7	1	29	31 38 33 24 18 18 20	12000	4.9 4.5 5.2 4.6 5.0 5.0	9 6 6 8 8 9 4	51 52 50 50 50 50 50 50 50 50 50 50 50 50 50	3.5 3.7 3.9 2.9 3.7 3.6 3.8 3.7	26	28 20 17 16 17 18 18 17
10 11 12 13 14 15 16	152 78 198 273 76 68 85	93 17 19 18	21 27 55 93 17 19 18	20 25 55 89 17 19 18	4	36	34			1	12 25 32	15000 15500 11500 17000	4.9 4.6 5.3	3: 3: 3: 6: 1: 1: 1:	5 57 65 65 65 65 65 65 65 65 65 65 65 65 65	3.7 3.7 3.7 3.7 5.5 6.6 6.6 6.6		5 3 12 10 2
20 21 22 23 24 25	159 217 *184 47) a	44 58 45	44 58 45 6		• • •	• • •		• • •	1 2	29	14000	5 • 6 4 • 9 5 • 3 4 • 0	21	9 9	2.9	3	7 12 18 6

Table 2.—CHARACTERISTICS OF HOUSING UNITS, BY BLOCKS: 1960—Con.

				All housi	ng units	by condi	tion and p	olumbing					Occi	upied hou	sing units			TO STREET, ST.
ri,		·		Sound			Deter	orating			Ov	vner occupi			nter occup			entre a capaçõe de como
Blocks within census tracts	Total popu- lation	Total	Total	With all plumb- ing facil- ities	Lack- ing some or all facil- ities	Total	With all plumb- ing facil- ities	some	king or all ities No flush toilet	Dilap- idated	Total	Average value (dollars)	Average number of rooms	Total	Average con- tract rent (dollars)	Average number of rooms	Occu- pied by non- white	1.01 or more per- some per-
27 28 29 30	145 50 73 66	42 14 20 18	42 14 20 18	42 14 20 18	•••	• • •	•••	***	•••	•••	1	•••	•••	41 14 20 18	65 65	6.0 6.0 6.0	•••	3 1 4 9 2 4 3
ECC-35** 1*** 3*** 4*** 5*** 7*** 8***	*4846 112 1167 119 125 143 107 89 137	1839 350 458 45 364 549 30 45	1642 28 35 58 42 34 53 38 28 37	1568 28 34 56 40 34 52 38 28 37	74	191 7 5 2 2 1 1 2 8	94 7 5 2 1 1 2 8	95	2	1 2	801 18 17 28 28 25 25 26 27 20 32	15500 14000 10000 14000 14000 15000 16000 18000 16000	5.7 4.7 4.9 5.8 5.8 5.8 5.8	924 16 18 26 14 9 25 11 8	53 59 64 61 80 72 70 85	3.6 4.0 4.0 3.9 4.0 3.9 4.0 5.3		
10 12 13 14 16 17 18 19	67 69 108 113 127 139 102 140 153 *132	22 21 35 39 46 49 34 45 44 43	20 21 34 37 46 49 34 43 44 43	20 21 32 37 44 48 34 43 44	2 1	1	1		•••	1	18 18 27 28 28 30 27 28 23 20	14500 20000 18500 13500 15000 16500 19000 14500 12500	6.3 6.1 5.3 5.9	3 3 7 10 17 19 7 16 20 20	61 72 63 66 60 75	5.0 3.5 3.4 2.6 3.9 4.0 4.4	5 0 0 0 0 0	# # # # # # # # # # # # # # # # # # #
21 22 23 26 28 29 30 31	108 113 139 137 214 219 94 216 119 129	46 42 44 47 75 74 35 97 41 53	46 42 41 47 75 74 34 97 27	45 42 39 47 75 70 34 97 24 42	2	1	10	***	• • • • • • • • • • • • • • • • • • • •		17 25 31 22 27 28 13 19 11	18000 16000 13000 13500 14000 14000 14000 14500	6.9 5.6 5.6 5.6 5.7 4.9 5.8	27 16 12 25 47 43 18 72 26	67 65 69 82 69 75	4.0 4.1 4.3 3.4 3.9 3.9 3.7 3.8 4.1	0 1 6 2 9 4 2 9 9 6 7 9 8 7 9 8 7 9 8 7 9 8 7 9	3 4 4 4 4 4 4 4 4 4 4 4 4 4 4 4 4 4 4 4
33 35 36 37 38 40 41 42	49 5 13 104 130 *75 191 71 163 81	19 4 84 122 26 59 28 61	19 82 34 18 43 28 49 24	19 37 30 18 40 28 49	45	2 88 8 16	2 6 14	86 2 2	2		10 3 7 19 20 25	14000 17000 14500 17000 19500	5.4 	9 59 96 19 39 8	69 62 83	3.6 2.0 1.4 4.4 3.9 4.3 5.6	*** *** *** *** *** *** *** *** *** **	** **
44	45 170	18 73	18 73	18 73	:::	• • •	:::	:::	•••	:::	9 16	19000 20000	6•1 6•2	7 ¹ 55		4.0 3.7	**1	
ECC-36 2 2 7 9 11 12 13	*3979 175 *180 **58 9 8 239 248 195	1070 53 54 17 4 2 58 57 57	851 34 46 10 51 41 52	830 34 46 9 ••• 47 39 52 23	21	178 16 4 7 4 14 5 2	156 14 4 5 4 12 3	22 2		41 3 4 3 2	583 28 28 11 26 26 29 6	14500 11500 12500 12000 14000 14000 14000	5.412 5.55 5.55 5.55 5.55 5.55 5.55	463 21 24 6 32 31 28	53 50 55	3.9 3.5 3.5 3.6 3.9 3.9	298 	***
16 17 18 19 20 21 23 26 27	135 46 70 79 60 135 15 65 124	35 14 21 18 18 44 46 42 47	31 10 15 18 18 44 ••• 16 42	31 10 15 18 17 44 ••• 16 42 47	1	4 6	4466				17 10 15 10 10 30 16 32 38	13500 12500 12500 15000 1500 16000 15000 15000	5.0 5.1 4.9 4.4 5.0 5.3 4.9 5.1	18 4 6 8 11	59 61 70 65	4.7 4.0 3.6 3.8 3.2 3.8 4.4	1	21
29 30 31 32 34 35 37 38	175 140 +*74 **38 *389 *290 *337 64 134	55 40 5 8 96 73 77 16 33	55 28 4 8 43 35 44 15 33 26	55 28 4 7 38 29 44 15 33	5 6	12 1 33 31 31 31	12 1 28 23 31	5 .8		20 7 2	35 29 5 4 29 25 22 9 21 22	14500 14000 15000 12500 19000 13000 14000 15000	5.8 5.1 5.4 4.8 5.3 4.7 5.3 4.7	19 11 66 48 54 72 2	56 55 70 53 54	3.7 4.9 3.8 3.9 4.2 3.7	62 68 48	
40 41 42 43	92 53 27 2	32 15 7 1	30 15 6	30 15 6	•••	2 1	1	•••	•••	•••	26 13 5	16000 17000 15000	5 • 2 5 • 2 4 • 6	4 1 1	•••	***	* ; * * ; * * ; * * ; *	• •
ECC-37	#6783 159	2127 51	1828 39	1729 39	99	271 12	211 12	60		28	1036 18	15000 18000	5•0 5•4	1003 32	56 120	3.9 4.2	***	2:1

East Chicago, Ind.

Table 2.—CHARACTERISTICS OF HOUSING UNITS, BY BLOGKS: 1960—Con.

***************************************				All housin	g units l	y condit	on and pl	umbing	*****				Осси	pied hou	sing units			
	-			Sound			Deterio	rating			Ow	ner occupie	d	Ren	ter occupi	ed		1.01
Blocks within census tracts	Total popu- lation	Total	Total	With all plumb- ing	Lack- ing some or all	Total	With all plumb- ing	Lack some o facili	r all	Dilap- idated	Total	Average value (dollars)	Aver- age num- ber of	Total	Average con- tract rent	Aver- age num- ber of	Occu- pied by non- white	or more per- sons per
				facil- ities	facil- ities		facil- ities	flush toilet	flush toilet				rooms		(dollars)	rooms		room
2 3 4 5 7	252 236 337 335 245 254	83 73 111 121 78 78	83 57 93 99 53 75	77 55 79 98 53	6 2 14 1	14 18 17 25	13 11 17 24 3	1 7	• • •	2	35 39 32 37 42 35	12500 13000 13000 10500 13000 12500 16000	5.5 6.0 5.3 5.3 5.1	46 34 78 75 34 43	54 57 53 54 47 47	4.0 4.0 4.1 4.3 3.9		6 3 17 10 6 11 5
8 9 10	127 167 87 238	37 57 29 78	53 25 56	36 49 25 48	4 B	4 21	2 17	2	•••	4 1	28 3 21	10000	5•4 5•0	24 24 51	49 53 46	3.6 4.3 4.1	***	6 3 10
12 13 14 15 16 17 18 20	**171 227 237	115 104 109 43 81 76 63 55	64 48	66 59 72 38 67 62 54 42 42	19 4 8 2 1 5 1 2 2 5 5	29 40 28 3 9 12 8 15	16 3 8 7 4	982		11 1 5 4	30 26 26 27 27 29 29 29	15000 13500 12000 10000 12500 13000 13500	2796-94258 5545545554	78 71 76 33 51 52 41 29 26	50 45 101 63 51 47 55 49	3.5 4.0 3.7 4.4 3.8 3.9 3.5 4.0 3.8 3.7	****	11 14 12 5 8 5 7 5 6 2
22 23 24 26 27 28 30	31 139 123 55 66 58 68 78	11 51 38 22 23 18 19 21	22 23 18 19 20	11 50 37 22 23 18 19 20 7	1		1	•••	0 0 0	1	26 25 11 18 15 17	11500 14000 19500 17000 22000 19500 17500	5.0 4.9 5.1 5.2 5.1 4.9	4 23 12 9 4 4 5 2		3.8 3.9 2.2		***
51 52 59 60 61 63 64 65	146 123 185 204 169 130 102 57	33 47 50 38 32 23 13	32 47 50 38 32 23 13	38 32 23 13					000		50 3° 3° 2° 12°	15500 18000 16500 15500 15000 15000 15000	4.6 5.0 5.0 4.7 4.2 4.5 5.0	1				5 4 10 12 5 2
77 78 79 80	56 27	14	14		•••	•	: :::				1:	17500 17500	4.9		:::	•••		3

U.S. CENSUS OF HOUSING: 1960

Series HC(3)-150

CITY BLOCKS


Evansville, Ind.

Prepared under the supervision of WAYNE F. DAUGHERTY, Chief Housing Division



U.S. DEPARTMENT OF COMMERCE Luther H. Hodges, Secretary

BUREAU OF THE CENSUS
Richard M. Scammon, Director (From May 1, 1961)
Robert W. Burgess, Director (To March 3, 1961)





BUREAU OF THE CENSUS

RICHARD M. SCAMMON, Director (From May 1, 1961) ROBERT W. BURGESS, Director (To March 3, 1961)

A. Ross Eckler, Deputy Director

HOWARD C. GRIEVES, Assistant Director

CONRAD TAEUBER, Assistant Director

Morris H. Hansen, Assistant Director for Statistical Standards

CHARLES B. LAWRENCE, Jr., Assistant Director for Operations

Walter L. Kehres, Assistant Director for Administration

Calvert L. Dedrick, Chief, International Statistical Programs Office

A. W. von Struve, Acting Public Information Officer

Housing Division-

WAYNE F. DAUGHERTY, Chief
DANIEL B. RATHBUN, Assistant Chief
BBULAH WASHABAUGH, Special Assistant
MILTON D. LIEBERMAN, Chief, Coordination and Research

Decennial Operations Division—GLEN S. TAYLOR, Chief Electronic Systems Division—Robert F. Drury, Chief Field Division—Jefferson D. McPike, Chief Geography Division—William T. Fay, Chief Population Division—Howard G. Brunsman, Chief Statistical Methods Division—Joseph Steinberg, Chief

Library of Congress Card Number: A61-9347

SUGGESTED CITATION

U.S. Bureau of the Census. U.S. Census of Housing: 1960. Vol. III, Gity Blocks.
Series HC(3), No. 150.
U.S. Government Printing Office, Washington, D.C., 1961.

Table 1.—CHARACTERISTICS OF HOUSING UNITS, FOR THE CITY: 1960

Subject	Number	Percent	Subject	Number	Percent
All housing units	47,744	100.0	Occupied housing units—Con. COLOR		
Sound With all plumbing facilities Lacking some or all facilities Deteriorating With all plumbing facilities Lacking some or all facilities With flush toilet No flush toilet Dilapidated	36,829 2,262 6,653 4,447 2,206 1,727	81.9 77.1 4.7 13.9 9.3 4.6 3.6 1.0	White	41,263 2,779 38,613 5,429	93.7 6.3 87.7 12.3
Occupied housing units	44,042	100.0	Owner occupied	4.9 3.7	:::
Owner occupied	29,321 14,721	66.6 33.4	Average valuedollars_ Average contract rentdollars_	10,000 50	

NOTE .-- On the map for Evansville approximately 2,280 blocks are identified.

Table 2.—CHARACTERISTICS OF HOUSING UNITS, BY BLOCKS: 1960

				All housin	ng units	by condit	ion and p	lumbing					Оссі	ipied hou	sing units			
				Sound			Deteri	orating			Ov	ner occupi	ed	Ren	ler occup	ied		1.01
Blocks within census tracts	Total popu- lation	Total	Total	With all plumb- ing	Lack- ing some or all	Total	With all plumb- ing	Laci some facil	or all	Dilap- idated	Total	Average yalue	Aver- age num- ber	Total	Average con- tract	Aver- age num- ber	Occu- pied by non-	or more per- sons
				facil- ities	facil- ities		facil- ities	With flush toilet	No flush toilet			(dollars)	of rooms		rent (dollars)	of rooms	white	per room
1	3488 3	1058	985	975	10	63	54	. 2	7	10	760	8000	4.3	235	49	3.9	1	193
3	اق آ	2			77		***	***				• • •			• • •		•••	50
4 5	613 28	169 12	134	127	• • •	32	25			3	102	7000	4.5	54 5	41 39	3.9 4.0		3
6••• 7•••	33 50	12 11	12	12	•••	• • •	• • •	• • •	• • • •	2	2	• • • •	• • • •	6 7	42 43	3.8	•••	2 5
8	121	41	32	32	• • • •	7	7		• • •	2	14	5000	4.3	20	41 41	3.9 4.3	•••	7
9	73 40	19 11	10	10		13 1	13	***	• • • •	• • •	3 8	6500	4.9	12 2		***		1
15	138	49	48	48		1	1	•••	•••	•••	44 22	7500	3.8 4.5	- 4 3	:::	•••	•••	7 2
17	61	26 20	25 20	25 20	•••	. 1	.1		***		13	9000	4.7	6	50	3.7	***	
18	82 91	29 24	29 24	29 24	• • •	• • •	•••		***		14 17	7500 7000	3.9	13 7	47 53	3.3 3.6		4
20	156	40	40	40	•	* * *	• • •				38 21	7000 8500	4.2	2		***	• • •	13
21	73 139	22 41	22 35	21 34	1		1	. 2	***	3	35	7000	4.1	3	• • • •		•••	7
23	177 107	46 29	46 29	46 29		* * *		• • •		***	44 27	8000 8000	4.4	2				11
25	92	30	29	29		1	1	•••		•••	24 19	8000 7500	4 • 1 4 • 2	5	59 58	4.0	•	4 3
26 27	81 81	24 26	24 26	24 26		• • •	• • •		- • • •		21	8500	4.3	4	•••	•••		3
28	68 62	22 19	22 19	22 19	***	• • •		• • • •			17 18	6500 7000	4.2 4.4	3		• • •	• • • •	2
30	61	19	19	19	• • • •	• • •	• • •		***		14 13	8500 9500	4.1	4 4			• • •	1 2
31.4.	55 149	20 38	19 38	19 38		Q,	1	, , ,	• • •		- 24	10500	5.0	13	59	4•1 4•5	• • • •	6
33 34	129 158	43 53	43 53	43 53	• • •				* * * *		32 39	8000 9500	4.6	12		3.5	***	6
35	20	7	7	7	***	• • •	.,.			•••	6	8500	4.3	1	•••	•••	•••	•••
36 37	64 55	20 18	20 18	.20 18			:::		***		16	8500 9500	4.6	3		:::		2 2 1
38	33	9	9	. 9		• • •	•••	***	•••		9	8500 10000	4.6	2	:::	***	***	1
40	37 74	10 22	22	10 22	***	• • •	• • • •			• • •	13	9000	4.3	7	60 60	4.3	***	5
42 43	89 84	26 39	26 39	25 39	1						18 36	8500	3.6	3			• • • •	2
44	24	6	6	6	•••		•••	• • •	• • •			9000	4.3	:::			• • • •	3
45	4	2	•••	••••		•••	•••	• • •			•••							
40444	•••	1	•••	•••	•••	•••	•••	• • •							ļ			
2	4558 595	1405 167	1366 161	1353 157	13 4	33 5	28 2	1	4	- 6 1	1157	12500 12500	4•8 4•8	184 19	59	4 - 5		124 25
2.,,	20	6	. 6	6	. • • •		•••		***		5 13	13500 12500	4.4 5.1	[1		•••	• • • •	2
4.,.	59 59	14 17	14 17	14 17	***		***				16	12500	5.0	į	• • •	• • •	• • •	1 2
5.,. 6.,,	40	13	11	11	•••	• • •	•			2	9	12000	440	3				
8	15	4			• • • •	• • •	•••	•••						4				
10	22 55	6 16		16	2	1			• • •		15							3

Table 2.—CHARACTERISTICS OF HOUSING UNITS, BY BLOCKS: 1960—Con.

				All housin	g units	by condit	ion and p	lumbing		1			Oceu	pied hou	sing units			The second second
				Sound	T		Deterio	orating			Ow	ner occupie		 	ter occupi	ed	***************************************	hatten sold
Blocks within census tracts	Total popu- lation	Total	Total	With all plumb- ing facil- ities	Lack- ing some or all facil- ities	Total	With all plumbing facilities	Lack some of facili With flush toilet	or all	Dilap- idated	Total	Average value (dollars)	Average number of rooms	Total	Average con- tract rent (dollars)	Aver- age num- ber of rooms	by non- white	The state of the s
11 12 13 14 15 17 18 19	48 28 19 36 201 222 169 63 4	14 11 6 12 57 50 50 21 3	14 11 6 12 56 69 48 21	14 11 6 12 56 68 48 21	1	1 2	11 12		• • • • • • • • • • • • • • • • • • • •		13 11 6 12 46 58 42 15	11000 8500	4.57.4057.4.55 4.55.4.4.55	*** *** 75 74	• • •	4.7		第一条 東京 中 東京 中 東京 東京 第 1 年 東京 本 第 2 年 第 2 年
22 25 26 27 28 29 30 31	35 340 105 76 23 31 64 55 41	14 104 29 19 7 8 19 19 12 4	13 102 29 19 6 8 18 19 12	13 102 29 19 6 8 18 19		1 2 1	1		•••	****	9 94 28 14 3 8 16 19	11000 12000 11000 10500 15000 16000	5.0 5.0 5.4 5.1	3 7 5 4	71 78	4.7 4.8 4.8	1 6 8 1 5 1 1 5 1 1 6 1 1 6 1 1 7 1 1	· · · · · · · · · · · · · · · · · · ·
33 34 35 36 37 38 40 41 43	115 41 74 101 49 76 89 80 47	37 19 23 38 28 26 25 21 2	22 32 18 28 26 24 23	36 19 30 17 27 26 24 23	211	1	1		•••		20 24 10 25 25 22 21	6000 8000 7500 7500 8000 8500 9500	4.6 4.4 4.5 4.6 4.4 4.5	27682	63	3 · 5 · 6 · 6 · 6 · 6 · 6 · 6 · 6 · 6 · 6	+ 1 1 + 1 1 + 1 1	· · · · · · · · · · · · · · · · · · ·
45 47 48 49 50 52 53 55	21 8 55 87 35 68 17 307 9	10 5 3 15 12 23 8 90 2	5 13 31 12 23 8	10 5 13 31 12 23 8		2				2	75 5 13 77 3	8500 8500 8500 8500	5.4 4.8 4.3 4.2	22 6 13	60 60 52	3.8 3.6 5.4	4 4 1	18 M
56 57 58 59 60 62 63 64	21 72 30 44 20 37 111 3	6 17 10 15 7 12 11 36 2	17 10 15 7 12 11 36	15 7 12 11		* * * * * * * * * * * * * * * * * * *					15	19500 24000 5 22000 6 16000 2 18000 2 13500 2 21000	5 • 4 4 • 8 5 • 5 5 • 6 4 • 7					T V L P T T T T T T T T T T T T T T T T T T
66 68 69 70 71 72	7 22 42 29 68 43 47 58	2 13 5 23 17 18 21	13 4 19 17 18	19 17 18		1 4	4	• • •			1:	7 10500 7 15000 7 15000	4.6 5.5 4.6	3	1	54	5	
3 1 2 3 4 5 7 8	*4913 38 84 103 38 272 34 101 122 66	1871 123 32 11 166 16 60 62 25	23 32 11 165 16 60 62	12 23 32 11 165 16 60 62	•••	26			0 0 0		2 2 1	1 17000 1 10500 8 10500 8 8000 1 1 5500 1	5.3 4.6 4.6 4.6 4.6 4.6 4.6 4.6 4.6 4.6 4.6	11 5 4	11	3.	2 00	A A A A A A A A A A A A A A A A A A A
10 11 12 13 14 16 17 18	76 97 108 177 156 134 70 75 214 39	28 33 36 49 47 42 20 62 14	35 49 47 42 20 20	28 32 35 47 47 42 20 62 14	2	1	1				2 2 4 4 3 2 1	9 950 9 950 1 1150 1 1000 3 1050 0 1000 9 1100	4.4	2	55 55 55 55 55 55 55 66 66 66 66 66 66 6	4.	4 2 4 4 4 4 4 4 4 4 4 4 4 4 4 4 4 4 4 4	
20 21 22 23 24 25 26	106 89 80	27 29	40 22 29 35 27	22 29 34 27	1						3: 1 2 2 1 2	2 1150 8 1000 4 750 5 950 8 1050	4. 00 4. 4. 4. 4. 4. 4.	7 7 3 5 1	7 7 7 7 5 4 0 5 8 4 1 4 • • • • • • • • • • • • • • • • •	7 3. 5 3. 6 3.	6	

Table 2.—CHARACTERISTICS OF HOUSING UNITS, BY BLOCKS: 1960—Con.

				All housi	ng units	by condi	tion and p	olumbing					Occ	upied hou	sing units		-	
.				Sound			Deteri	iorating			Ow	vner accupi	ed	Rer	iter occup	ied	l	T
Blocks within census tracts	Total popu- lation	Total	Total	With all plumb- ing facil- ities	Lack- ing some or all facil- ities	Total	With all plumb- ing facil- ities	some	king or all ities No flush toilet	Dilap- idated	Total	Average value (dollars)	Aver- age num- ber of rooms	Total	Average con- tract rent (dollars)	Average number of rooms	Occu- pied by non- white	or more per- sons per
28 30 31 32 35 35 36	64 151 95 90 94 58 83 77 96 42	26 71 42 36 30 26 32 30 31	22 71 41 28 25 31 27 31	22 71 38 30 28 25 28 26 31	3	4 15 2 1 1 2	2 5 2 1 1 2	1		1	21 19 33 27 26 21 21 25 20	5000 5000 7000 6000 6500 7500 7000 8000	3 4 4 4 4 4 4 4 4 4 4 4 4 4 4 4 4 4 4 4	3 43 7 6 4 4 11 14 10	44 48 48 51 49	3.2 4.2 4.2 3.8 3.1	4 9 0 4 9 0 4 9 0 4 9 0 4 9 0 4 9 0 4 9 0	2532313231
38 39 40 42 43 45 46 47	**50 134 94 132 89 55 38 80 72 132	17 110 31 43 40 15 14 29 30	130 110 313 40 15 14 29 48	110 110 110 114 114 114 114 114 114 114	2	4	1 3	0 0		0 0 0	11 6 26 40 18 14 12 21 23	7500 7500 9500 11000 11500 10500 9000 6500 7500 13000	4.5 4.6 4.8 5.1 4.6 4.8 5.1	4 67 4 37 17 1 1 6 5	72 72 56 61 53	3.0 4.9 3.7 4.4 3.3		1 2 3
49 50 51 52	137 **105 78 **140	64 27 22 28	64 27 22 28	64 27 22 28		• • •	• • • • • • • • • • • • • • • • • • • •	• • •	• • •	•••	20 22 22	14500 22000 23000	5.4 6.0 5.9	33 4 21	80 47	4.3	1	1 1 4
2 3 4 5 7 8 9	*3280 55 51 68 61 70 51 69 75	1122 20 20 19 23 20 18 21 27	1102 17 16 18 22 19 18 21 26	1098 17 16 18 22 19 18 21 28	• • • • • • • • • • • • • • • • • • • •	17 2 4 1 1 1 1 1 1 1 1 1 1 1 1 1 1 1 1 1 1	16 1 4 1 1	1	0 0 0 0 0 0 0 0 0 0 0 0 0 0 0	3	900 18 14 17 18 15 17 20 22 28	16000 8500 8000 9000 9500 13000 12000 10500 12500	5.1 4.2 3.7 4.6 4.3 5.3 4.5 4.6 4.7	172 2 6 2 4 3	53	3-8		47 1 2 1 1 2 1 2
11 12 13 14 15 16 17 18	62 54 63 16 31 133 50 72 39 57	20 22 23 7 14 73 18 20 11	19 22 22 7 14 72 18 20 11	19 22 22 6 11 72 18 20 11	1 3	1	1	* * * * * * * * * * * * * * * * * * *			16 20 16 4 8 19 16 18 10	11500 12500 13500 13500 18500 25000 25000 25000 25000	4.3 4.6 4.8 5.3 5.4 5.9 5.9	3 4 3 6 33 2 2 1	53 92	2.2		3
21 22 23 24 25 26 29 29	48 76 74 59 55 50 76 54 78 63	16 24 25 16 20 18 23 19 25	16 24 25 16 20 18 23 19 23	16 24 25 16 20 18 23 19 23			2 2	0 0 0 9 0 0 9 0 0 0 0 0 0 0 0 0 0 0 0 0 0	0 0 0 0 0 0 0 0 0 0 0 0 0 0 0 0 0 0 0		15 22 24 16 20 16 21 18 17	19000 13000 13500 14000 12500 12500 10000 9500 8000 10000	544544444444444444444444444444444444444	1 1 1 2 1 7 6	69	4.4		1 1 1 2 3 1 3
31 32 33 34 35 36 37 38 39	57 59 63 41 67 56 71 84 *147	20 18 16 14 17 17 22 23 45	20 18 16 14 17 17 22 23 45	20 18 16 17 17 22 45			0 0 0 0 0 0	0 0 0 0 0 0		**************************************	19 17 15 11 17 16 20 22 39	11000 13500 14000 11500 16000 22000 28000 26000 29000 19000	4.89 4.55 4.55 4.55 6.55	1 2	86 107	3.8		1 1 1 1 1 1 1 1 1 1 1 1 1 1 1 1 1 1 1 1
41 , 42 , 43 , 45 , 46 , 47 , 48 ,	124 147 127 46 49 33 47 70	53 64 49 12 14 8 16 19	53 64 49 12 14 8 16 19	53 64 49 12 14 8 16 19			0 0 0 0 0 0 0 0 0 0 0 0 0 0 0 0 0 0 0 0	0 0 0 0 0 0 0 0 0 0 0 0 0 0 0 0 0 0 0 0	0 0	•••	36 31 42 11 13 6 15 16	19000 19000 16000 22000 16500 18500 12000 16500	55.55 5.55 5.55 5.57 5.69	17 28 6 1 1 2 1 2	77 92 78	3.6	* * * * * * * * * * * * * * * * * * *	1 1 1 2 2
5	#2864 51 70 82 70 41 60 20 39 49	957 18 23 24 23 16 22 8 16 18	953 18 23 24 23 16 22 8 16 18	953 18 23 24 23 16 22 8 16 18			44 0	1 0 0 1 0 0 2 0 0 2 0 0 0 0 0 0 0 0 0 0 0 0 0 0	000		844 18 23 21 22 16 21 7 15 17	18500 16000 16000 16000 15000 28000 15500 25000 25000 16500 13500	5.6.17 5.5.5.5.6.14 5.6	105	86	4.3		27

Table 2.—CHARACTERISTICS OF HOUSING UNITS, BY BLOCKS: 1960—Con.

			/	All housin	g units	by conditi	on and p	lumbing					Occu	pied hous	sing units			
Blocks				Sound			Deterio				Ow	ner occupie	:d	Ren	ter occupie	ed .		1.01
Blocks within census tracts	Total popu- lation	Total	Total	With all plumb- ing facil- ities	Lack- ing some or all facil- ities	Total	With all plumbing facilities	Some of facility With flush	or all ities No flush	Dilap- idated	Total	Average value (dollars)	Average number of rooms	Total	Average con- tract rent (dollars)	Average number of rooms	Occu- pied by non- white	ot more per- tous per-
15 16 17 18 20 21 23 24	17 76 100 91 32 14 90 58 62 44	8 38 34 31 14 31 17 19	7 38 34 31 14 ••• 31, 17 19	7 38 34 31 14 17 19			1	toilet	toilet		5 5 31 27 14 25 16 17	14500 17000 15000 14000 15000 20000 20000 16500	5 6 5 5 5 5 5 5 5 5 5 5 5 5 5 5 5 5 5 5	20 30 4 6 12	79	4.0 3.7	* 1 # # # # # # # # # # # # # # # # # #	1 110 110 110 110 110 110 110 110 110 1
25 30 31 32 34 35 36 37	37 3 43 54 56 35 41 50 88 33	16 14 17 16 12 14 15 26	16 14 17 15 12 14 15 26	16 14 17 15 12 14 15 26	4 0 0 0 0 0 0 0 0 0 0 0 0 0 0 0 0 0 0 0	1	1		• • •		16 14 15 16 11 13 11 25 8	18000 16500 25000 23000 29000 19500 20000	5.3 6.4 6.1 6.0 6.1	1		0 0 0 0 0 0 0 0 0 0 0 0 0 0 0 0 0 0	0 0	1 1 1 1 1 1 1 1 1 1 1 1 1 1 1 1 1 1 1
40 41 42 43 45 48 49	66 49 48 52 39 67 **25 75 13	26 13 15 12 19 4 20 12	13 15 12 19 ••• 20 5	26 13 13 15 12 19 20 5					•••	•••	22 12 13 15 12 18 19 5	29000 26000 23000 16500 18000 29000 12000 13500	6.3 6.2 5.7 5.6 5.5 6.1 5.0 4.8	1		* * * * * * * * * * * * * * * * * * *	.,,	
51 52 53 54 55 57 58 60	60 31 13 72 79 41 77 39 32 63	19 14 14 14 12 14 16 11	24 23 12 24 16 10 21	19 10 24 23 124 16 10 21		•••	1	100			18 10 22 21 10 23 16 9	18500 14500 16000 14500 15000 13500	5.5 5.5 5.3 5.6 5.1 4.9 5.4	2 1 2 1				2
62 63 67 68 69 70 73	10 26 43 20 39 28 38 90 55	47 11. 5 12. 8 13. 32. 24		71 15 12 8 13 32 24		•••			0 0 0 0 0 0 0 0 0 0 0 0 0 0 0 0 0 0 0			42000 31000 18000 13000 16000 16500	7.3 5.6 4.9 5.2 5.0 4.7	1 2	2 88	4.5	2	
1 2 3 4 5 7 8	*2563 **40 51 **66 *109 90 82 88 83 25	859 12 19 23 35 30 24 36 27	23 34 30 24 36	808 12 19 21 34 30 24 34 27	2	1	1	000	000	• • • •	6 17 17 29 22 21 18	15500 14500 14500 12500 2 11500 1 12000 1 12000	5.5 5.6 5.1 5.3 5.5 5.5 5.5 5.6		5 76 5 65 6 76 6 65 7 65 6 65 6 65 6 65	4 · 8 · 4 · 6 · 5 · 4 · 6 · 5 · 4 · 6 · 5 · 4 · 6 · 5 · 4 · 6 · 6 · 6 · 6 · 6 · 6 · 6 · 6 · 6	8 2 7 8 • • • • • • • • • • • • • • • • • • •	
10 11 12 13 14 15 16 17 18	38 113 41 56 49 17 83 59 67 88	13 35 15 17 13 5 31 27 28 27	13 35 15 16 13 50 26 28 25	13 5 30 26 28	•••		1	1			25 15 17 13 25 18 24	5 18000 5 14000 7 17500 5 29000 5 39000 5 13500 8 11500	5.1 6.4 7.7 7.8 5.4 5.1	7	6 58	3 3 4 4 4 4 4 4 4 4 4 4 4 4 4 4 4 4 4 4	50	
20 21 22 23 24 26 27 28	90 56 51 56 40 49 44 38 77	31 25 24 18 22 12 16 15 12	24 18 22 12 16 15 11	31 25 24 18 21 12 16 15 11	1	1 3			• • •		19	15000 13500 15500 15000 1 13500 1 14000 3 26000 24000	5.2 5.3 5.6 5.6 5.4 5.6 5.7 6.6 6.6	2 6 6 6 6 6 6 6 6 6 6 6 6 6 6 6 6 6 6 6	5 86 77 44 5 100 2	7 4.	8	
31 32 33 34 36 37	35 47 40 35 66 97 49	12 16 11 12 19 30 20		12 15 11 12 16 25		3 5 8	3				15	18000 23000 1 27000 8 18000 4 15000	0 6.0 0 6.6 0 5.6 0 5.7	6	1	4 5	4	***

Evansville, Ind.

Table 2,—CHARACTERISTICS OF HOUSING UNITS, BY BLOCKS: 1960—Con.

	·			All housi	ng units	by condi	tion and p	lumbing	w 4-2 7				Осе	upied hou	sing units			
ptt		,,,,,		Sound			Deteri	orating			Ov	ner occupi		,	ter occup			101
Blocks within census tracts	Total popu- lation	Total	Total	With all plumb- ing	Lack- ing some or all	Total	With all plumb- ing	Lac some facil With	or all	Dilap- idated	Total	Average value (dollars)	Aver- age num- ber	Total	Average con- tract rent	Aver- age num- ber	Occu- pied by non-	1.01 or more per- sons
				tacil- ities	facil- ities		facil- ities	flush toilet	flush toilet			i	rooms		(dollars)	rooms	white	room
39 · · · 40 · · · 41 · · · 42 · · · 43 · · ·	84 42 22 105 80 51	24 13 6 22 24 24	23 11 6 31 19 7	23 11 6 31 19 7	• • • •	13	1 2 ••• 1 1			1	13 13 4 27 21 5	16000 16000 15500 14000	5.8 4.8 5.1 5.0 4.6	10 2 5	78 84 65	4.8 4.6 4.8	•••	1 1 2 2 2
7 2 3 4 5 6 7 9	*3459 74 77 115 67 35 89 22 59	1147 24 27 39 29 10 33 9 28 42	1018 10 17 16 12 8 24 ••• 26	981 10 14 15 8 8 23	37 3 1 4 1	118 14 10 22 13 2 7 7	87 9 9 17 9 2 7 2 1	23 5 1 4 2 2 2 2 1	8 1 2	11 4	742 12 12 22 12 7 22 17 27	9500 5000 6000 4500 9500 9500 5500	0565035 · 05 54444 · 54	323 11 14 13 13 10 8 6	622 444 57 81 828 519	4.9.6.2 3.6.2 3.5.8 3.4.4 5.8	24	115 6 3 7 4 3 3 1 1 7
11 12 13 14 15 16 17 18 19	95 178 87 89 **161 **244 65 43 54	31 648 28 41 34 17 13 28 45	29 63 16 22 41 34 17 13 28 45	27 56 15 21 41 33 17 13 22 45	2 7 1 1 1 1 1 6	10 66	8 2	1 2 2	2	2	23 427 17 16 26 31 14 12 13	5000 8000 4500 6000 8000 11000 11500 9000 9500	4.9 4.9 4.0 5.1 5.4 4.6 4.8	56 77 11 13 3 2 19	45 117 41 44 49 28 43	4.4 4.3 3.9 3.7 3.7 2.3 4.2	5	4 9 5 5 5 1 1 4 6
21 22 23 24 25 26 27 28 29	90 49 46 93 231 108 *109 21 21	32 16 19 25 84 35 44 22 50	32 16 19 22 76 25 44 24 12	30 16 18 22 76 25 44 24 12	2	3 7 9	3 6 9	1		1	19 14 15 16 47 21 40 21 10 35	11500 10500 8000 11000 10500 12000 13500	5.4 4.9 6.1 5.7 4.9 5.7 4.9 5.9 5.9	11 22 7 31 13 4 2	58 50 76 60	4.0 7.0 4.2 4.3		1 1 6 5 5 3
31 32 33 35 36 37 39 40	27 89 95 64 78 30 32 57 87 50	10 28 26 20 21 12 11 24 27	10 28 26 20 21 12 11 24 27 26	10 28 24 20 21 12 11 24 27	2						8 20 22 16 7 7 10 11 19	16000 13000 13500 13000 10500 17000 12500 11000 12500	5.6 6.0 5.2 7.1 5.8 5.5 4.8 5.5	274434418665	68 60 51 70	4 · 1 4 · 3 4 · 3 4 · 7 4 · 4	1	3 3 1 3 4 5
41 42	61 28	22 9	22 9	22		• • •	:::	•••	•••	:::	16 5	11500 12000	5 • 4 4 • 6	5 4	62	3.8	• • •	•••
8 2 3 4 5 6 7 9	4177 31 80 92 168 156 82 58 101	1392 9 21 26 47 40 21 19 27	1330 9 21 25 47 40 21 19 26	1315 9 21 25 27 38 21 19 26	15	1	1	,,,,,,,,,,,,,,,,,,,,,,,,,,,,,,,,,,,,,,	1	2	1063 8 17 22 34 37 18 17 22 8	10000 9000 10000 11000 14500 11500 9000 8000	4.8 5.1 5.0 5.1 5.1 5.1 5.1 5.1	273	70 80 55	4.8 4.8		125 2 2 2 4 2 5 1 4
10 11 12 13 14 15 16 17	40 103 104 45 38 72 79 49 71 69	18 31 32 16 20 26 28 20 32 28	17 27 30 15 19 24 28 20 32 28	17 25 30 15 16 23 28 20 32 28	3	1 4 2	2	1			10 182 7 9 0 155 235	8000 7000 6500 8500 8000 7000 9000 7000 8000	4.6 4.7 4.7 4.7 4.7 4.9 4.9 5.8	7 13 10 7 9 6 13 4 7	43 45 57 59 53 46 56	3.51 4.51 4.00 4.03 4.03		13662
20 21 22 25 26 27 28 29	84 80 38 54 37 44 62 66 61	28 28 15 19 17 19 22 22 23	28 28 15 19 17 18 21 20 22 12	28 28 15 17 17 15 21 20 12	3	1 1 2 2	1	1			27 21 13 17 16 17 20 18	8000 10500 12000 15000 16000 6500 7500 6000 8000	4.5 5.7 5.7 5.7 5.7 5.7 5.7 5.7 5.7 5.7 5	15 18 18 5 N 4 N	68	* * * * * * * * * * * * * * * * * * *		2 2 2 3
31 32 33 34 35 36	91 41 48 55 36 43	23 11 15 17 12 12	23 11 15 16 12	23 11 15 16 12	• • •	1		• • •		•••	21 10 13 13 9	11000 11000 9000 9000 9000 10000	4.9 5.0 4.3 4.4 4.9	2 2 3	***		•••	4 2 3 1 1 4

Table 2.—CHARACTERISTICS OF HOUSING UNITS, BY BLOCKS: 1960—Con.

			THE ROLL OF A P.	All housin	g units	by condit	ion and p	lumbing			· · · · · · · · · · · · · · · · · · ·		Occu	pied hou	sing units			- Contraction Wiles
D1 t				Sound			Deterio	orating			Ow	ner occupie	ed	Ren	ter occupi	ed		101
Blocks within census tracts	Total popu- lation	Total	Total	With all plumb- ing facil-	Lack- ing some or all facil-	Total	With all plumbing facil-	Lack some facil With flush	or all	Dilap- idated	Total	Average value (dollars)	Aver- age num- ber of	Total	Average con- tract rent (dollars)	Aver- age num- ber of	Occu- pied by non- white	per- tons per-
37 38 40 41 42 43 45 46 47 48 49 50 52 53 54 56 60 61 62	36 50 762 403 588 458 55 91 75 91 24 19 36 67 30 34 37 37 37	13 23 20 20 17 16 16 16 20 29 33 33 20 20 27 27 27 29 10	8 9 20 27 29 10 12 10 10 12 9	12 21 19 19 13 15 15 20 22 25 10 10 27 29 12 10 10 10 12 9	ities	77 3 3 6 4 4	1 1 1 2 2 3 1 2 5 2 2 2	toilet	toilet		11 12 18 8 8 17 11 15 15 22 26 27 19 16 16 16 17 17 18 18 18 18 18 18 18 18 18 18 18 18 18	7500 9500 8000 8000 8000 7500 7500 7500 7500 14500 14000 16000 16000 16000	4.72575.144.4 4.4557.6 9.9.1657.6 4.4557.6 4.4557.6 4.655	2 6 6 1 1 1 6 5 2 4 1 2 7 4 5 8 2 · · · · · · · · · · · · · · · · · ·	64 61 59 48 48 66	3.7 3.7 3.4 3.9	0 4 5 0 6 6 0 6 6 0 7 6 0 7 6	2 2 2 2 2 2 2 2 2 2 2 2 2 2 2 2 2 2 2
65 66 67 68 70 71 72 74 75	33 35 31 52 36 53 59 58 35 26 28 26	11 12 11 16 12 16 17 16 17 16 14 9 8	10 15 12 15 17 15 11 9 9 8	111 10 15 125 15 17 15 11 19 9	30		19	4		6	9 8 11 11 10 10 13 11 9 8 9	10500 10500 11500 8000 10000 7500 9500 10000 9500 10000	4.8	2 4 · · · 5 2 6 5 3 4 2 1 · · · 2 4 5 2 · · · · 2 4 5 2 · · · · · · · · · · · · · · · · · ·	51	3.8	0 0 0	2 to 12 to 1
1 2 3 4 5 6 7 8 9 11 12 13 14 15 16 17 16 17 20	50 143 66 37 90 107 70 93 65 51 356 69 80 68 80 51 79	132 162 163 163 163 177 18 119 119 119 119 121 121 121 132 133	41 32 16 33 38 21 27 18 13 112 13 19 17 19 18 21	41 32 16 33 38 21 27 18 13 19 17 17 18 21	•••	1		• • •		000 000 000 000 000 000 000 000 000 00	12 15 3 7 15 16 23 17 10 89 12 14 14 13 19	12000 11000 10000 13500 13000 14000 14500 10500 9000	4.9 4.6 5.0 4.7 4.9 5.3 4.5	17	82 71 73 71 1	5.C 4.E 5.C 4.L 4.L		20 T A A A A A A A A A A A A A A A A A A
21 22 23 24 25 26 27 28 29	175 77 16 9 168 191 84 95 61	58 30 52 43 50 23 24 22 23	30 5 43 47 22 24 20	30 5 43 47 21 24 20	1	3	3	• • •	1	•••	35 44 19 21	14500 12500 11000 10500	5.0 4.7 5.0 4.3	15	68 68 73 73	4.5 4.5 5.6	7	3
31 32 33 34 35 36 37 38	29 102 37 245 134 143 105 75 145	8 30 10 61 32 32 25 22 41 53	30 10 61 32 32 25 22 40	30 10 61 32 32 25 22 40			1		• • •		27 48 27 30 21 18	10000 10500 10500 10500 11000 11000 10500	5.0 5.1 5.1 5.1 5.2 4.9	10	83	5 4 6	7	1
41 42 43 44 45 46	73	25 23 23 19 15 19	23 23 19 15 19	22 23 19 15	:::						14 11 13	7500 10000 10000	4.7 4.9 4.7 4.8 4.8	1		3.1	6	5

Table 2.—CHARACTERISTICS OF HOUSING UNITS, BY BLOCKS: 1960—Con.

				All housi	ng units	by condi	tion and p	olumbing	Augustican	allanaria an			Occ	upied hou	sing unite		Formani Proje	administration (c.,
Blocks				Sound			Deter	orating			Ov	vner accupi	ed	Ren	ter occup	ied	<u> </u>	1.01
within census tracts	Total popu- lation	Total	Total	With all plumb- ing facil- ities	Lack- ing some or all facil- ities	Total	With all plumbing facil-ities	some	king or all lities No flush toilet	Dilap- idated	Total	Average value (dollars)	Average number of rooms	Total	Average con- tract rent (dollars)	Aver- age num- ber of rooms	Occu- pied by non- white	more per- sons per room
48 49 51 52 53 55 55	37 19 27 217 43 45 53 36 58	13 55 59 18 19 12 12 15	13 55 59 11 12 12 8 20	12 55 58 11 12 9 7 20 12	3	266312	2 2 1	1	2 4 2	1	10 4 31 51 7 16 13 8 15	5500 10000 6000 5500 3500 6000 6000	4 · · · · · · · · · · · · · · · · · · ·	N 1804 1884 8	67 	4.7	*** *** *** *** *** ***	1 2 3 6 2 3 3 3
63 64 65 66 67 69 70 71	46 75 44 51 65 55 87 67 63 29	15 13 16 18 17 20 20	15 21 10 14 14 17 20 20 20	14 20 9 12 11 14 20 20 20	33 33	3 2 2	1	1	1 2	2	12 18 9 10 7 20 17 18	8000 7000 4000 4000 4000 9000 8000 8000 7000	4.894.30500 4.54.30500 4.054.0	324567 · 222	39 36 43	3.4 4.2 4.0	100	124 35 35 41 41
73 74 75 76 77 78 79 80 81	126 149 114 52 28 13 36 67 60	36 30 13 8 6 13 18 18	36 43 30 13 8 6 13 18 18 24	36 40 30 13 8 6 13 18 18	3						34 36 25 11 7 4 11 16 15	8500 12500 14500 14500 15500 12000 12000 13000 11500	4.8 4.8 5.0 5.1 5.1 5.1 5.0	1542	61	4.0		4 4 5 1 1 1
83 85 86 87 88 89 90 91 93	10 48 20 89 85 189 83 61 361	2 15 5 20 21 46 19 16 95	11 20 20 21 46 19 16 90	20 20 21 46 19 16 90	1	35		1	13	1	10 5 16 17 40 17 15 85	5500 4500 12000 12000 13000 13000 13000 13000	5.9 4.2 5.6 4.9 5.1 5.0 4.9 5.0 4.7	4 4 4 4 1	79	*** *** *** *** 4*7		5 3 3 8 3 20 2
95	24	6	6	6	•••	• • •	• • •	•••	•••	•••	6	13000	5.2	•••	•••	•••	•••	1
10	*5262 15 47 41 32 44 45 233 29	1614 6 13 13 10 12 11 94 41	1276 6 13 12 10 11 11 91 28 12	1236 6 13 12 10 11 11 90 28	40	166 1 1	85	29	52	172	1026 4 10 12 10 12 8 19	7000 *** 8500 7000 9500 8500 7500 8000	4 • • • • • • • • • • • • • • • • • • •	430 1 3 1 1 48 12	49 ••• ••• 59 78 67	3.9 4.0 3.6 3.9	73	286 1 2 1 2 1 3 10
11 12 13 14 15 16 17 18 19	30 31 24 43 48 38 34 40 46	11 12 8 14 11 12 10 12 12	11 12 8 14 11 12 10 12 12	11 12 8 14 11 12 10 12 12			• • • • • • • • • • • • • • • • • • • •	• • • • • • • • • • • • • • • • • • • •			8 7 8 8 10 11 7 11 10	7500 9000 9000 7500 8500 9500 8000 9000 8500	4.7 4.3 4.4 4.8 4.7 4.5 4.5 4.5	5 1 3 1 2 2	58	3.8		1 2 3 4
21 22 23 24 25 27 28 29	51 24 41 40 54 **30 161 92 42 42	11 10 11 11 8 6 70 25 13	11 10 11 11 8 6 69 22 12	11 10 11 11 8 6 69 22 12		1 3 1	1 3				11 5 10 10 8 6	8500 8500 7500 8000 9000 13500 7000 7500 8000	4.4 4.1 4.1 4.1 4.9 5.8 4.6 4.7	2 1 1 48 8 2 5	51 56	4.0		3 1 1 1 6 4 2 2
31 32 33 34 35 36 40 41	16 30 75 76 27 146 130 7 16	6 11 23 25 10 44 39 6	6 11 21 18 7 44 38 5 6	6 11 18 18 7 44 38 5	3	22 7 2	1 4 2 1	3	1	1	5 9 18 18 25 30 1 4	6000 6500 5000 10000 9000	4.8 5.3 4.8 4.0 4.7 4.6	1 5 6 5 13 6	35 50 60	4.2 3.5 2.6 4.2		1 5 5 2 7 6 1 2
43 44 45 46	47 39 29 22	16 12 12 9	9 8 8 6	5 6 7 4	4 2 1 2	5 4 1 3	2	2	3	3	12 7 8 4	3500	4.1 4.1 2.8	3 4 2 3			• • •	3 3 1

Table 2.—CHARACTERISTICS OF HOUSING UNITS, BY BLOCKS: 1960—Con.

				All housir	g units	by condit	ion and p	lumbing					Oceu	ipied hou	sing units			
Blocks	<u> </u>			Sound			Deteri				Ow	ner occupio	ed	Ren	ter occup	ied		1.01
within census tracts	Total popu- lation	Total	Total	With all plumb- ing [acil- ities	Lack- ing some or all facil- ities	Total	With all plumb- ing facil- ities	Lack some facil With flush toilet	or all	Dilap- idated	Total	Average value (dollars)	Average number of rooms	Total	Average con- tract rent (dollars)	Average num- ber of rooms	Occu- pied by non- white	or more per- sons per room
47 49 50 51 53 54 55	53 48 24 197 23 40 52 48 50	18 16 9 57 10 12 12 12 13	12 12 13	7 1 55 10 12 12 12 13	1	8 15 2 2	5 7 1 1 1	1 6 1 1	2 2	2	12 8 5 37 8 8 9 10	7000 11500 10500 10500 11500 11500	3.8 3.8 4.9 4.6 4.6 4.6 4.1	3 7 4 19 1	54	4.2		3 3 2 9 11 3 1 4 3
57 58 59 61 63 64 65	191 **113 50 **58 44 14 2 134 72	34	28 3 4 11 5 34	34 8 3 34 19	3 2	10 12 .7 1	5 8 2 1	***		• • •	44 20 9 12 9 5 5 17 23	7500 4000 4000 5000 4500 6000 6500	4.3 3.9 3.8 4.7 4.7	1	3 60	3.8		12 3 4 3 6 5 2 3
67 68 69 70 71 75 76 78	33 69 65 36 128 12 57 74 86	21 18 10 43 13 22 25	14 3 41 2	36 36	5	2 2	1	1	3	15	10	4000 3500 5500 9500 3500 4500	3.9 3.8 4.9 4.9 4.4 4.8 4.8	1	2 2 1 3 1 7	3.0		10 8 8 6 5 5
80 · · · · 82 · · · · 83 · · · · 84 · · · · 85 · · · · 86 · · · · 87 · · · · 88 · · · · 91 · · · · · 93 · · ·	77 51 394 40 101 8 35 4 182	21 99 12 25 25 99	64 12 17 8 8	12 17 • • • 8 8 8		";	2			34	11 69	3500 6000 7000 3 6000 7 7500 7 6500	3 - 6 4 - 7 4 - 7 4 - 7 4 - 8 4 - 8	2	7 2 8 3 3 · • 6 4 • • • • • • • • • • • • • • • • • • •	9 3.	7	24 24 22 2 2 10 10
94	130	15	19	19		• • •	•	•	• • •	• • •	11	7000) 4.4			• • • •	• • • •	. 3
11	*4548 144 122 1206 32 54 41 *89 54	73 74 382 17 28 20 32	51 55 2 295 7 16 3 21 17 2 16	291 291 16 21 17 21		67	20	77	2 5 3 	2:	13	9000 9 12000 5 6000 9 10000 8 •• 7 7500 9 650	5. 6. 5. 5. 6. 4. 6. 4. 6. 4. 6. 4. 6. 6. 6. 4. 6. 6. 6. 6. 6. 6. 6. 6. 6. 6. 6. 6. 6.	3 4 2 4 5 20 7 1 3 1	0 5 7 6 6 6 6 6 6 6 7 7 7	9 3. 5 3. 7 4. 7 3.	6 4 2 8 9 6 6 6 6	2 1 7 73 • 1 • 1
10 11 12 13 14 15 16 17	105 110 70 35 96 50 44	34 34 34 34 34 34 34 34 34 34 34 34 34 3	3 36 4 32 4 14 4 34 7 16	3: 3: 4: 3: 4: 3: 5: 1:		2	7	2			2 2 1 1 2 1 1 1	1 850 7 800 7 600 2 700 2 950 1 950 2 900 9 750	5. 5. 5. 5. 5. 5. 5. 5. 5. 5.	2 1	6 5 5 5 1 0 8 1	50 3 19 4 57 4	9	
20 · · · 21 · · · 22 · · · · 23 · · · · 24 · · · · 25 · · · · 26 · · · · 28 · · · · 29 · · · · 30 · · · ·	154 101 24 14 61 64 88	29 4 1 1 1 1 1 2 2 3	9 21 9 36 2 24 1 10 6 8 14 0 17	7 20 5 30 10 10 10 11 11 11 12	5	1	2 3 8 1 1 4 3	8			22 1	6 850 9 1100 8 700 5 750 0 1150 6 1650 7 1000 5 950 7 750 4 850	5.5.6.5.4.4.	5 7 0 3 3 3 1 7 8	5 1 1 1 1 1 1 1 1 1 1 1 1 1 1 1 1 1 1 1	33 4 34 5 45 3	0	
31 32 34 36 37 38 40	49 106 145 116 47 77 77 883 56	1 36 5 5 44 5 5 7 7 2 7 2 7 3 1 1 1 1 1 1 1 1 1 1 1 1 1 1 1 1 1 1	7 14 6 22 7 17 7 17 7 18 7 1	7 2 2 2 2 1 1 1 5 5 5 5 5 5 5 5 5 5 5 5 5	8 7	1 2	3 8 5 1 8 3 7 7 5 8	3 7 3 5 6 2 8	2 2 3 3 3 3 4 4 4 4 4 4 4 4 4 4 4 4 4 4	1	22 2 2 1 1 1 1 1 1 1 1 1 1 1 1 1 1 1 1	4 850 650 8 500 8 4 450 6 6 550 6 6 6 6 6 6 6 6 6 6 6 6 6 6 6 6 6 6 6	0 4 0 4 0 4 0 4 0 4 0 4 0 4 0 4 0 5 0 5 0 5	1 6 8 1 3 6 1 7 8	2 11 11 15 5 6 3 6 9 10	48 4 52 4 41 4 55 5 48 4 25 3 37 3	.2 .8	12 1 17 1

Table 2.—CHARACTERISTICS OF HOUSING UNITS, BY BLOCKS: 1960—Con.

			0	All housi	ng units	by condit	ion and p	lumbing					Оесі	ipied hou	sing units	Misdringen mer		***************************************
Blocks	, m			Sound			Deteri	orating			Ov	ner occupi	ed	Rer	ter occup	ied		1.01
within census tracts	Total popu- lation	Total	Total	With all plumb- ing facil- ities	Lack- ing some or all facil- ities	Total	With all plumb- ing facil- ities	some	king or all ities No flush toilet	Dilap- idated	Total	Average value (dollars)	Aver- age num- ber of rooms	Total	Average con- tract rent (dollars)	Aver- age num- ber of rooms	Occu- pied by non- white	or more per- sons per room
43 44 45 46 47	68 58 45 79 101 49	16 17 22 30 32 15	5 3 21 29 15	3 3 3 19 25 15	2	11 8 13 8 3	11 4 2	2 2	• • • • • • • • • • • • • • • • • • •	661	13 7 13 18 17 14	4000 4500 3500 6500 7500 6000	4.3 4.9 4.9 4.8 5.0	3 7 6 10 11 1		505 NO .	10 14 19 11 11	7 5 1 5 8
12 2 3 4 5 6 7 8	*3490 50 47 95 99 148 80 78 95	1366 22 26 39 30 52 33 31 40 26	1185 22 25 39 30 52 22 20 33	1149 22 23 39 30 50 22 15 30	36 2 2 5 3	165 1 10 10 8 7	143 1 1 9 5 7	18	4	16	704 14 8 23 19 27 22 18 20	7500 7500 6500 7500 8000 7000 5500 4000 5500	178540044N 5545554455	544 6 8 13 9 22 8 9 16	51 60 53 85 56 38	7.29 4.30 4.30 4.30 4.30 5.4	7	101 2 13 3 3 4 5
10 11 12 13 14 15 16 19 20	**251 102 88 10 93 98 124 108 65	95 38 38 7 44 48 75 41 25 21	88 34 35 7 40 43 74 11 13	87 34 35 40 39 72 11	1 2 4 2	733345512897	7 3 3 4 5 1 27 8	1		2 3	39 15 16 1 11 13 7 22 15 12	10000 4500 6500 9500 12000 6000 6500	5.1 5.0 5.6 5.1 7.0 4.5 4.9	51 17 16 4 28 28 64 15 7	55 47 47 52 63 71 45 50 52	7.69 7.85 7.55 7.57 7.79 7.99	1	444.2424.1
21 22 23 24 25 26 27 28 29 30	136 168 72 60 109 75 35 40 46 48	47 545 25 36 31 18 15 14	44 53 23 25 36 31 18 15 14	44 53 25 25 29 18 15 14	2	3	2	1			25 35 14 28 25 10 11	6500 6500 6000 8000 9000 8000 10000 11500	5.5 4.6 4.6 5.1 5.1 5.0 4.9 5.7 6.8	17 18 9 8 6 5 4 3	53 81 80 44 64 57	3.9 4.3 3.2 4.0 4.8 4.8	1	5712
31 32 33 34 35 36 37 38 39	16 34 75 61 57 71 82 80 122 77	4 11 27 22 15 24 29 33 42 33	11 27 21 15 24 27 9 13	11 27 19 15 24 25 8 13	2 1	24 25 2	1 18 17 2	1 2 8	4	1	21 19 10 18 22 15 21	10000 10500 8500 8000 5500 6000 5000 4500 7500	5.9 4.8 5.4 5.4 5.7 4.7 3.6	5 5 5 6 5 16 18 12	48 55 42 35 49	4.8 4.6 4.7 4.0 3.3 3.6 3.3	4	1 2 3 4 2 7 4
41 42 43	87 99 90	36 43 37	35 37 37	35 37 37	• • •	 1	1 6	***	***	•••	12 18 13	7500 12500 12000	5.6 6.1 5.4	19 19 24	51 58 79	3.7 3.6 4.0	• • •	2 1 3
13 2 3 4 5 6 7 8	*3787 26 34 164 *129 107 110 70 68 *120	1672 19 19 63 47 43 47 43 35	62 47 43 43 43	1178 10) 18 56 43 42 40 37 25 34	166 1 6 4 1 3 5 4 8	308 1 4 1 6	241	1	•••	20	716 6 57 32 19 22 14 17	8000 11000 9000 11500 11500 9000 8500 7500 6500	5.4.2.2.5.5.5.5.5.5.4.	760 3 10 24 10 19 24 22 16	58 58 55 55 59 58 60 57 105 74	3.4 2.3 3.5 3.5 3.5 3.7	18	115 2 3 1 3
10 11 12 13 14 15 16 17 18	**126 172 111 123 116 112 106 119 138 58	41 55 51 58 61 65 57 58 80	45 56 59 53 56 44 52	30 43 34 33 49 43 46 40 47 23	5 9 11 23 10 10 10 4 5	65 62 12 14 19 2	63522	12 2 9	•••	39	18 17 16 14 18 16 13 21 17	4500 7000 6000 5000 7000 5000 6500 7000 9500	4.9 7.5 5.3 5.3 6.3 4.7 4.6	20 29 28 41 29 34 38 30 55	473 433 433 433 449 554 564	3.75 3.75 3.75 3.90 3.90 3.90 3.90 3.90 3.90 3.90 3.90	24	4776825732
20 21 22 23 24 25 26 27 29	130 132 56 75 41 16 74 93 112 58	68 61 33 33 21 13 35 35 33 23	23 42 29 33 18 11 33 29 32	23 37, 20 33 18 8 24 29 32 21	5 9	44 19 4 3 2 2 4 1	29 18 2 3 2 4 1 2	15		1	19 23 11 26 8 2 21 25 28 13	8000 7500 9000 10000 0000 9000 8500	5.4 4.9 5.2 4.9 5.2 5.2 5.2 5.2	37 32 12 5 12 9 5 7	50 59 51 63 63 45 37 52	2.9 3.7 3.3 3.4 5.6 2.6 2.6 3.9		4 4 1 1 5 2
30 31 32 33	80 65 79 136 127	25 29 33 50 55	23 24 16 29 19	23 20 16 29 19	4	2 4 16 21 36	2 3 16 20 31	1 1 1 5	•••	1	15 17 25 31 26	7000 9000 7500 8000 5500	4.9 5.1 5.3 5.5 4.8	10 8 5 13	53 40 54 51	4.1 2.5 5.2 3.8 3.9	* * * * * * * * * * * * * * * * * * *	3 1 3 6

Table 2.—CHARACTERISTICS OF HOUSING UNITS, BY BLOCKS: 1960—Con.

)	All housin	g units l	y conditi	on and pl	umbing					Occu	pied hou	sing units			This property.
Blocks	T		п	Sound			Deterio				Ow	ner occupio	ed .	Ren	ter occup	ied		1.01
within census tracts	Total popu- lation	Total	Total	With all plumb- ing facil- ities	Lack- ing some or all facil- ities	Total	With all plumb- ing facil- ities	Lack some of facili With flush toilet	or all	Dilap- idated	Total	Average value (dollars)	Average number of rooms	Total	Average con- tract rent (dollars)	Average number of rooms	Occu- pied by non- white	or more per- sons per room
35 36 37 38	115 82 90 103 114	50 31 36 48 51	22 24 28 39 32	22 24 26 34 27	25 5	28 5 7 8 18	23 5 6 8 9	.5 1	•••	*** 2 1 1	29 8 16 25 17	6000 5500 7500 6000 8000	5.3 4.9 5.3 5.0 5.2	16 19 17 20 29	47 45 50	3.6	***	2 5 9 3
14 2 3 4 5 6 7	*2569 79 87 187 218 31 30 89 73	915 35 42 68 76 17 11 39 35	626 34 32 25	610 33 28 22	16	263 342 423 644 12 85 3	189 29 33 45 30 9 6 5	70 5 9 17 31 3 2	1	26 1 5 12 5 3	530 18 30 20 5 4 27 25	5500 4000 4000 4000 4500 6000	5.4 4.6 4.6 4.4 4.6 5.3 7.6	291 17 16 34 48 65 7	35	3.2 3.4 3.7 3.8 4.4 4.6 3.3		14 17
10 11 12 13 15 16 17 18	79 137 133 84 **116 54 125 110 48	37 30 34 32 22 47 44 18	18			29 13 4 25 3	4 2	•••		•••	24 22 25 15 26 31	6000 6500 6500 10000 16500 8500 8000	5.0 5.7 4.9 4.6 5.3 5.5 5.2	13	60 83 55	3.6 3.6 4.2 3.6	26	8 5 2 1 3 3
20 21 22 23 25 27 28	102 *160 98 55 94 151	44 37 16 35 42	37 16 35 42		1	1	1	•••	• • •		12	9500 13000 18000 11000	5.6 6.3 7.3 7.2 5.9	1:	6 41 2 6	2 4.1 B 4.6 7 4.6	2:	1 1
15 2 3 4 5 6 7	#3764 106 37 33 55 97 132 127	34 19 12 23 23 42 59	17 2 5 10 27	13 2 4 9 18	1 1 2 9	632 16 6 7 18 13 15 16	12 3 3 7 13 9	4 3 15 6 2 5		13	1:	3 4500 2 3 3 3500 5 4000 2 6000 9 4000	5-4 4-8 5-1	10	3 3 2 4 5 5 4 5 5 4 5 2 4 5 4 5 2 4 5 4 5 5 4 5 5 4 5 5 6 6 6 6 6 6 6 6 6	5 3.0 3 4.0 7 3.0 7 3.0 5 4.0 5 4.0	5 1; 7 1 1; 7 1 1 2 2 4 4 3	2 6 2 2 4 9 10 7 7 5 5 5
10 11 12 13 14 15 16 17		15 22 38 19 17 40 36	13	4	2	12 6 13 17 12 6 13 20 31	4 6 14 9 4 11 17	27733		21	1 1 1 1 1 1 1 1 1 1 1 1 1 1 1 1 1 1 1	7 3500 6 8 5500 5 5000	5.7 5.1 4.6 3.7 4.5 5.7 5.7	1 1 1 1 1 1 1 2	5 3 6 3 8 4 8 3 0 5 9 3	2 5.	5 1 5 2 7 5 1 5 2 7 7 4	9 3
20 · · · · 21 · · · · 22 · · · · 23 · · · · 24 · · · · 25 · · · · 26 · · · · 27 · · · · 29 · · · · 29 · · · ·	26 40 68 43 19 468 50	5 21 3 20 3 11 10 19 19 19 19 19	16 16 6 7 192	192		12	1 2 8 1 2 2 3 3 3 3 3 3 3 3 3 3 3 3 3 3 3 3 3	2		3	2	2	0 6.0 0 6.0 0 4.4 0 2.0 0 5.4	1 1 1 1 1 1 1 1 1 1 1 1 1 1 1 1 1 1 1	6 34 4 0 2 0 2 0 8 5 5	9 4. 3 4. 8 4.	5 9 1 8 9 1 8	5755599 40 40 40 40 40 40 40 40 40 40 40 40 40
30 31 32 34 35 36 37 38 39	81 80 44 16 31 34	35 30 30 10 10 11 17 20	3 16 16 16 16 16 16 16 16 16 16 16 16 16		3 2 3	1	27 10	3 2 2 2 3 3 3 3 3 3 3 3 3 3 3 3 3 3 3 3	2	2	3 1	8 400 1 550 8 650	5.000	1 1 1 1 1 1 1 1 1 1 1 1 1 1 1 1 1 1 1	2 9 7 7 7 9 7 8	31 24 36 34 36 44 25 36 37 7	7 2 1 6 3 0 6	99 4 108 1 29 5 57 1 100 2 100 1 100 1
41 42 43 44 45 46 47	146 112 66	2 24 2 3!	26 7 36 14 5 16 16 16 16	25 3. 1. 2. 1. 2.	5 2	2!	1 5 5 15 8 6	5 5 5 5 6 6 1	9	1	6 2	750 1000 1000 1000 1000 1000 1000 1000 1	0 5. 0 5. 0 5. 0 5. 0 5.	8 6 6 1 2 1 9	9 6 5	58 3 56 4 47 3 48 5 56 4	6 8	7 15 2 16 3 41 9 18 7 5 2
16 2 3	9	4 2	7	l [7 14	•	4] (2 10	•		9 36	59 550 8 350	0 4.	0 :	14	33 3		52 206 13 9 2 6

Table 2.—CHARACTERISTICS OF HOUSING UNITS, BY BLOCKS: 1960—Con.

			Г		ng units	by condit			and the same of th			And and an annual state of the			sing units		I	T
Blocks	Total			Sound		Т		orating	unacen i ca numero de se		Ow	mer occupi	*********	Rer	iter occup	ied I		1.01
within census tracts	popu- lation	Total	Total	With all plumb- ing facil- ities	Lack- ing some or all facil- ities	Total	With all plumbing facilities	some facil With flush toilet		Dilap- idated	Total	Average value (dollars)	Aver- age num- ber of rooms	Total	Average con- tract rent (dollars)	Average number of rooms	Occu- pied by non- white	per son per ron
4 5 7 8 10 11 12	14 129 66 26 48 562 39 15	4 7 18 23 11 15 23 26 13	3	2	1	14 4 15	14 3 14 4	1		3 13 19 11 14 18 25 12	27 11 34 55	5000 3500 5000	5.0 3.9 4.8	4 9 11 8 10 16 16		2.0 3.9 2.5 3.5 2.8 3.1 3.2	13 20 11 14 13 14	•
15 16 17 18 19 20 21 23	48 58 202 223 330 37 30 70 18 35	16 28 87 46 68 19 13 28 13	15 18 5 38 68 10 9 8 3	14 16 58 68 7 8 6	312	1 9 15 8 9 4 17 7 5	14444	6 1 4 1 11 4 3	1	1 67 3	511837 12837 15814	3500 5000 5000 4500 10500 10500	6.0 4.8 6.0 6.2 5.6 6.0 6.6	10 40 42 51 5 6 19 7	39 40 38 40 34 37	4.7 3.6 4.8 2.8 5.0	7 20 57 45 68 15 8 14 65	
25 26 28 29 30 31 32 33	11 **30 12 16 **27 20 5 11 121 28	5 9 8 11 6 3 5 30 18	3 4 6 4 3 30 8	2 2 2 3 3 5 5	1 4 3	2 17 5 2 10	1 6 4	2	1	4 1 	4	0 0	 	5 5 3 3 5 30	28 32 33 33 33 33	3.0	4 5 8 6 6 30	
35 36 37 40 41 42 43	54 13 12 9 *157 85 67 38 **61	23 67 46 80 20 15 22	14 5 5 63 29 19 15	11 3 4 55 20 15 10	521.189454	9 12 11 3	7	7 1 3 3	1	1 6	85 -1 -1 -1 -1 -1 -1 -1 -1 -1 -1 -1 -1 -1	4000 9000 4500 7000	5.1 6.1 5.4 5.7	11 3 4 52 20 10 12	44 40 40 42	3.2	18 5 5 23 29 9	
46 47 48 50 51 52 53	57 67 113 130 57 49 70 113 155 62	21 24 38 35 43 46 106	9 16 20 12 19 13 21 45 96	3 12 16 11 14 9 21 69	64 4 15 4 • 4 27 7	12. 8 12. 15. 5. 7. 10.	21 62 22 6	3	1	6 8	53 13 16 8 6 17 12 17	4000 4000 4500 4500 4500 6000 6000 13500	4.6 4.8 4.6 4.8 5.3 4.7 6.6 4.9 4.5	14 11 22 19 13 6 7 30 65 26	42 37 40 35 43 47 49	3.0 3.8 4.2 3.2 4.5	31 24	
56 57 58	*124 109 93	39 35 33	34 22 24	29 19 22	5 3 2	5 13 9	3 12 7	2 1 2	• • •	***	14 12 11	5000 4500 4500	5.0 4.8 5.4	23 20 19	51 42 52	3.5 3.5 4.2	6 19 21	
7 2 3 4 7 8 10 11	*2322 5 33 29 **61 **67 31 **87 23 **139	1344 21 21 9 10 44 31 51 13	1141 21 8 7 43 31 44 13	961 • • 5 6 26 26 44 9	180 16 2 1 17 6	193 1 3 1 6	128	65	•••	10	244 133 6727	14000 9500	6.1 5.0 9.1	888 19 6 7 37 15 35 11	32 36 33 48 69 90	2.1 3.7 3.3 2.4 3.1 3.2	•••	
12 13 16 17 18 20 21 22	**64 40 22 35 *82 63 58 88 88 **51	47 20 8 15 38 34 62 55 34	47 20 7 15 29 25 45 49 47	33 20 5 10 22 13 34 44 41 33	14 ••• 57 12 11 56	1 9 1 13 8	2 1 3		* * * * * * * * * * * * * * * * * * *		764 455 858 105	3500	3.7 5.3 7.6 4.4 5.8 5.8 4.6 8.8	28 11 2 8 31 21 30 40 41 21	70 38 43 37 81 50	3.8 3.4 3.3 2.9 3.3 2.7	*** 4 2 6 7 ***	
24 25 26 27 28 29 30 31 32	**83 *46 *87 37 76 48 45 **65 140	43 42 48 48 43 24 29 71	43 23 35 18 44 40 24 31 53	43 22 34 15 40 36 18 351		4 4 1 8 18 22	3 4 1 17 22	1	•••	2	7 9 6 12 7 5 9 21	9000 12500 8000 22000	6.4 7.0 7.0 5.7 4.8 5.1 6.0 6.1 8.1	29 118 28 35 25 16 21 46 23	68 53 53 48 67 56 73 82	3.3 3.3 3.3 2.7 2.3 4.2 4.1	1	
34	75 137	43 88	19 80	19	21	20	20	ľ	•••	4	11	21000	8 • 0 5 • 6	23 58				

Table 2.—CHARACTERISTICS OF HOUSING UNITS, BY BLOCKS: 1960—Con.

		***************************************		All housin	g units l	oy condit	ion and pl	umbing					Occu	pied hou	sing units	and the contract		
, i	ľ			Sound			Deterio	orating			Ov	ner occupi	d	Ren	ter occupi	ed	1	1.01
Blocks within census tracts	Total popu- lation	Total	Total	With all plumb- ing	Lack- ing some or all	Total	With all plumb- ing	Lack some (facili	or all ties	Dilap- idated	Total	Average value	Aver- age num- ber	Total	Average con- tract	Aver- age num- ber	Occu- pied by non-	or more per- sons
				facil- ities	facil- ities		facil- ities	With flush toilet	No flush toilet			(dollars)	of rooms		rent (dollars)	of rooms	white	per room
36 37 38 39 40	47 111 **117 67 2	29 67 72 47 1	67 66 47	6 63 56 36	4 10 11	23 6	20	3	• • •	•••	10 2 17 8		5.3 5.8 5.0	16 57 35 31	55 60 49 53	3.6 3.6 2.7 3.0	***	*** 3 2 1
18 5 6 13 14 18 19	*1623 18 2 10 23 1 9 6 4	1004 11 2 11 2 3 3 1	•••	342	208	200	2	1	2	254	94	***	5.4	747	31	5.1	25	74 3 444 444 444 444
21 22 23 25 27 28 29	85 22 27 86 29 4 15 . 9	27 6 13 37 15 2 7 4	6 4 11 24 4	4 3 9 12 4	2	6 2 1 7 9 4	1 2 2	2 3 7	2	15 1 6 2	7		4.7	17 3 9 26 10	23 40 35 26	4.3 4.2 2.9 3.7		1
46 47 48 54 55 57 58 60	16 14 **90 6 22 68 54 43	13 2 3 13 44 32 28	12 18 24 12	11 6 9 11 22 12	7 3 7 2	1 16 8	1 4	12		10			• • • •	35 19 21	39 39 35 50 50 50 50 50 50 50 50 50 50 50 50 50	1.6 3.2 2.5 3.8 2.6		2
61 63 64 66 67 68 70 71	31 82 41 15 43 48 2 9 **63	28 6 19 19 19 19	2 16 2 2 2 1	12 2 •••	40	5	6 3 4 5	3	•••	14		5500	6.6	1.1	25 31 31 32 4 26	3.9 2.9 3.0 3.0 3.0 3.0 4.6 4.6		2
73 74 75 78 79 80 81 84	2 13 10 7 19 22 1 16 7	129 5 26 35 1	15	14	14	35	10	32		11	••			1, 2;	1 39 9 34 7 36 2 29	2.5	5 · · · · · · · · · · · · · · · · · · ·	1
87 88 90 92 93 94 95 97	7 8 4 29 12 20 17 33 66	29 6 22 17 47	29 6 19 10	1 21 9 19 12 6 59	8 1 4 34		1 4 4 5 5 5 5 5 5 5 5 5 5 5 5 5 5 5 5 5					1		2 1 1 3 5	7 6 6 4 6 6 3 4 2 4 3 15	2 · · · · · · · · · · · · · · · · · · ·	8 · · · · · · · · · · · · · · · · · · ·	1 11 1 11 1 11
99 100 101 102 103	23 9 2 47 35 29	29 19	1,1	12	2			3			• •• 5 2	1		2	4	0 2.	6	: ::
19 2 3 4 5 6 7	80 34 21 31 49	15 48 17 25 15 17	21 12 22 11 11 11 11 11 11 11 11 11 11 1	1 1 1 2 2 2 3 3 4 4 4 4 4 4 4 4 4 4 4 4 4 4 4	22 22 22 22 22 22 22 22 22 22 22 22 22		2 7 1	7	2	1	1 1 1	9 650 5 500 5 2 550	5. 6. 5. 5. 3. 4.	4 1 1 1 1 7 4 0	6 2 8 4 5 4 5 4 2 5 4 8 4	6 3. 6 4. 6 4. 5 3.	72 80 00 65	
10 11 12	89	3:	2 2	1 20) 1	1 1	1	7	4 ::	• • • •	• l	2 3 450 4 500	0 5.	0 1	7 6	5 3. 8 3. 9 3.	7 .	

Table 2.—CHARACTERISTICS OF HOUSING UNITS, BY BLOCKS: 1960—Con.

	· 1	- Luncharda		All housir	ıg units l	by condit	ion and p	lumbing			323 F 11 Samuel	o interpretation and the second se	Occu	pied hou	sing units			protest march
	·			Sound			Deterio				Ow	ner occupie	ed	Ren	ter occup	ied		1.01
Blocks within census tracts	Total popu- lation	Total	Total	With all plumb- ing facil- ities	Lack- ing some or all facil- ities	Total	With all plumb- ing facil- ities	Lack some facil With flush toilet	or all	Dilap- idated	Total	Average value (dollars)	Aver- age num- ber of rooms	Total	Average con- tract rent (dollars)	Aver- age num- ber of rooms	Occu- pied by non- white	or more per- sons per room
13 14 16 17 18 19 20 21 22	98 **10 **226 43 106 *97 *97 52 131	35 1 39 16 38 33 35 35 24	17 17 19 19 17 17 23 30 22	16 17 7 18 15 15 20	1 2 1 2 2 7 10 6	18 21 6 17 13 12 5	6 18 5 10 8 9 2 5 2	12 3 17 5 4	***	11233	16 *** 14 9 19 14 14 2 16	6500 6500 6500 5000 4500 4500 4000	5 · · · 4 5 · · · 4 5 · · · 4 4 · · · · · · · · · · · · · · ·	11 *** 21 7 16 17 17 28	36 61 47 39 43 43 50 40 32	4.4	0 0	6 . 7 1 7 5 5 2 0 2
25 26 27 28 29 31 31 34	60 *82 71 70 74 57 35 *120 *109	18 27 25 34 21 19 27 44 33	10 13 16 10 3 19 24 27 29 18	10 15 10 3 15 6 21 24 18	18 65	8 14 9 22 12 ••• 3 17 4	8 12 7 16 12 3 1 2 5	16	**************************************	26	8 16 15 13 4 11 5 17 18	4500 6000 7500 8000 4000 5000	5.8 4.8 5.7 4.0 5.7 4.9 4.9	9 11 7 17 15 8 16 23 15	38 48 44 31 29 37 41	3.4 3.0 3.1 3.2 4.3 2.5 2.3 4.5		4631 741646
35 36 37 40 42 43 45	44 72 53 89 93 47 31 64 59	15 26 15 29 39 13 15 30 23	18	8 18 6 22 16 10 6 27 18 7	5 18 2 9	4 8 5 2 5 1 5 5 5	4 1 1		1		6 6 4 20 12 7 4 8 10	5000 4500 4500 7000 7000	5.3 4.5 5.6 5.4 4.9 5.1 6.3	8 15 11 9 25 10 15 8	51 30 46 30 47 39 50 38	4.0 3.6 3.2 2.7 4.6 1.9 3.3 3.3	• • • •	4 8 3 4 6 3 5 5 1 2
46 • • • 47 • • • • 48 • • • • • • • • • • • • • •	70 76 40 55 45 1 71 34 89	27 27 14 15 17 17 31 17 35 22	26 8 31	17 15 2 2 21 4 21	5 4 10		7	2 2 7		3 6 6	14 8 1 6 4 13 4 14	4500 4500	6.4 6.1 4.5 5.0	10 18 13 9 11 12 13 16	36 28 30 34 47 34	3.3 3.7 3.9 4.1 3.5 3.5	***	1 2 3 3 3 3
59 61 62 63	61 14 13 18 20		13	17 2 3 9	11	• • •		1	• • •		5 2 1 2	499 499	6.0	11	34	2.0		4
20****** 2*** 3*** 4*** 5*** 7*** 8*** 9***	**58 68 7	32 50 29 25 14 31	29 39 23 21 12 25	22 21 9 24	3 1 3 1	77 6 4 2 5	333333333333333333333333333333333333333	1 2 1 1	2	4	17 34 15 13 18	6500 5500 6500 5500 4500 6500	5.8 5.1 5.5 4.5 5.0 5.3	1	88 46 60 50 50	3.7 3.8 4.4 4.0 5.2 3.8		2
11 12 13 14 15 16 17 18 21	82 97 55 *85 46 57 **254	27 37 42 24 32 23	19 28 42 23 28 19 18 26	16 23 31 23 19 15 12	3 5 11 9 4	3 3 4 4 4	3 4 1 1 2 2	5	0 0 0		15 16 15 11 20	5 6000 5 5000 6 5000 5 5500 6 5500	5.6 5.3 4.6 5.0 5.3 5.0 5.2	12 18 27 1	52 52 7 41 1 47 1 35 1 41 7 31	2 3.1 2.9 7 3.6 7 3.6 1 4.6		
22 23 24 25 27 28 29 31	80 62 73 **83 75 50 77	25	19 22 20 15 3 7 27 27	19 21 20 15 3	1 4 7	11		2			12	2 3500 7 4000 9 4500 2 8000 1	4.4 4.6 5.9 5.9 5.9	1 1 2 2	3 3° 5 4° 5 5 5 5 5 5 5 5 5 5 5 5 5 5 5 5 5	7 3.5 7 4.2 7 3.6 4 2.6 7 3.6 7 2.6	3	
32 33 34 35 36 37 38 39 40	99 67 23 57 74 99	21 21 21 21 21 31	2 23 5 14 8 8 11 23 12 11	22 11 6 11 20	1 3 2 2 3 1 4	13	2 8	3				5 4500 4500 4 4500 1 5000 2 4500 5 5500	5.7 5.7 5.7 4.5 4.6 4.6		9 4: 9 4: 9 4: 1 4: 4: 1 5	5 4.0 3.0 7 4.3 4.3 4.3 3.1 3.1	2	

Table 2.—CHARACTERISTICS OF HOUSING UNITS, BY BLOCKS: 1960—Con.

		-	***************************************	All housin	g units l	y conditi	ion and pl	umbing					Occu	pied hou	sing units			transatable.
DI 1				Sound			Deterio	rating			Ov	vner occupi	ed	Ren	ter occup	ed		19:
Blocks within census tracts	Total popu- lation	Total	Total	With all plumb- ing facil- ities	Lack- ing some or all facil- ities	Total	With all plumb- ing facil- ities	Lack some of facili With flush toilet	or all	Dilap- idated	Total	Average value (dollars)	Average number of rooms	Total	Average con- tract rent (dollars)	Average number of rooms	Occu- pied hy non- white	que finance Pers incluse Persi Execution
42 43 44 45 46 47 48 50 51	50 95 80 78 72 73 58 112 **140 *123	29 42 33 27 27 40 29 48 62	4 19 11 26 23 29 14 35 6	1 15 18 18 15 17 26 6	3 4 8 5 14 1	20 23 22 1 4 11 15 13	10 12 11 2 11 7 25 18	10 10 11 1 2 10 4 5 30 21	1	5	15 10 11 13 11 10 17	5000 6000 3500 7000 5500	4.9 5.7	10 18 18 14 13 18 17 26 38	50 40 39 42 39 41 56	2.7 4.2 3.2 3.2 3.8 2.8	***	\$ 15 mm at 10 mm at 1
52 53 54 55 56 57	*108 47 18 37 86 27	34 22 8 16 28 10	10	***	5 2 4	30 16 8 9 18	8	12 8 8 1 6 3	4 + 0 + 0 + + 0 +	1		5000	5.3	20 13 7 17	35 36 37 43	3.1 2.3 4.6 3.6		
21 2 3 6 7 8 9	*3229 45 102 60 47 40 49 90	35 19 19 17 28 20 35	11 30 16 14 15 27 20 35	11 30 15 14 15 24 19	83 1 3 1 6	293 5 3 5 2 1	2 2 2 1	3	2	5	10	7500 7500 7500 7500 8000 8000 7 8000	5 · 6 · 5 · 5 · 5 · 5 · 5 · 5 · 5 · 5 ·		2 55 3 55 4 45 3 47 4 47 5 47 7 44	3.1 3.1 3.1 3.1 3.1 3.1 4.1 3.1	1	
11 12 13 14 15 16 17 18 20	60 47 48 68 68 57 132 44 25 *100	15 21 19 18 17 41 12	15 16 15 16 11 17 8	15 9 15 16 11 15 8	2	3 5 5 4 2 6 2 4 5 2 8	5 4 2 6 20	4		• • • • • • • • • • • • • • • • • • • •	1 1 1 2 1 1 1 1 1 1 1 1 1 1 1 1 1 1 1 1	1 10000 4 6500 1 9000 1 5500 1 8000 4 6000 1 7000	5 · 8 5 · 8 5 · 8 5 · 9 5 · 9 6 · 9		1 ::	1 1 4 1 6 1 6 1 5 3 1	2	
21 22 23 24 25 26 27 28 29	70	23 21 25 21 15 34	12 16 16 20 19 22 19	12 16 13 19 17 19	31 22 3	12	10 5	1	. :::		1 1 1	700 750 750 9 800 1 500 7 750	5 · 6 · 6 · 6 · 6 · 6 · 6 · 6 · 6 · 6 ·	1 1 1 1 1 1 1 1 1 1 1 1 1 1 1 1 1 1 1 1	8 4 2 4 9 3 5 3	5 3. 7 5. 4 3. 6 3. 1 3. 8 3.	025156	
31 32 34 35 36 37 38	**41 30 63 48	21 45 16 16 26	2 2 2 2 2 2 2 2 2 2 2 2 2 2 2 2 2 2 2	20 19 10 7 7 2 2 2 2 1 1 1 1 1 1 1 1 1 1 1 1 1 1	2	3:	3 3 5 5 7 4 1 1 7	2 1			2 1	6 600 2 500 9 650 7 650 8 500 1 400 6 350 1 700 6 650	4.5.5.4.4.6.	8 1 3 1 1 8 1	7 3 2 3 7 4 7 6 3	6 3	6 3	
41 42 43 45 46 47 48 49	54 63 58 32 75 69 51	22 22 16 21 21 21 21 21 21 21 21 21 21 21 21 21	2 22 2 22 3 16 3 24 4 13 5 26	1 16 2 20 16 3 16 4 20 5 11 2 11	5		22 1 4 4 1 1 1	2	2		1	9 750 3 450 650 9 550 7 700 8 550 8 550 12 600 650	0 4. 0 5. 0 5. 0 5. 0 5.	9 8 8 8 9 9	9 9 7 6 20 4	34 4- 10 3- 52 3- 13 3	7 4 0 5 5 5 5 5 7 7	
51 52 59 60 61	26	1	3 1	10	5	3	1	4	1 ::		3	450 400 5	0 4	8 0	6	35 4 13 3 10 2	3	**
22 1 2 4 5 7 8 9	1 2° 3° 3° 2° 2° 2° 2° 2° 2° 2° 3° 3° 3° 4° 4° 4° 4° 4° 4° 4° 4° 4° 4° 4° 4° 4°	7 2 2 1 1 1 1 1 1 1 1 1 1 1 1 1 1 1 1 1	50 20 8 6 1 1 1 1 1 1 1 1 1 1 1 1 1 1 1 1 1 1	59 77 75 10 10 10 10 10 10 10 10 10 10 10 10 10	4 7 7 4 0 3 5 5	1	2	1 1 1 3			1	35 750 3 1056 16 550 6 850 4 6 1056 8 750 9 800 11 800 11 750	00 4 00 3 00 4 00 4 00 4	5 5 8 8 6 5	2	40 3	• • • • • • • • • • • • • • • • • • • •	15 450 15 450 16 42 17 42 18 42

Table 2.—CHARACTERISTICS OF HOUSING UNITS, BY BLOCKS: 1960—Con.

			aldina on a second or depth of	All housin	ig units l	by conditi	ion and pl	umbing					Occu	pied hou	sing units			
n			ļ	Sound			Deterio			magny the english date of	Ow	ner occupio	ed .	Rer	ter occup	ed		1.01
Blocks within census tracts	Total popu- lation	Total	Total	With all plumb- ing facil- ities	Lack- ing some or all facil- ities	Total	With all plumb- ing facil- ities	some facili With flush toilet	or all	Dilap- idated	Total	Average value (dollars)	Average number of rooms	Total	Average con- tract rent (dollars)	Average number of rooms	Occu- pied by non- white	or more per- sons per room
12 14 15 16 17 18 20 22 23	34 29 25 64 46 68 25 37 59	16 9 11 17 16 19 16 8 15	15 14 8 15	14 37 15 15 15 15 15 15	1	2642242	1642132	1	1		11 3 6 14 10 11 12 6 9	6500 8000		3 6 3 6 8 4 2 6	53 50 48 49	4.0 4.5 3.5	0 0	2 1 7 4 4 1 2 2 4 4
24 25 26 27 28 29 31 32	47 9 53 36 22 146 87 89 40	17 4 17 10 8 50 31 33 14	7 7 8 40 24 23	13 7 7 7 7 40 24 22 14	1	10 3 8 7 10	7 5	1 3 1 2	2	2	13 9 4 7 38 20 27 12	7500 7000 9500 9000 9500 9000	5.2	4 2 4	56 52 47 56	4.6 4.7 3.8	***	24
34 35 36 37 38 40 41 42	642 73 58 25 46 **87 35	26 20 13 17 28 13	15 20 17 9 16 25 10	18 15 20 17 8 15 24 7 6	1 3	1 2 6 3 4 ••• 3	6 3 4	1		1	5	10500 8500 8000 9000 9000 4500 8000 6500	4.3 5.2 4.6 5.0 5.0	2 1 1 1 1	5 5 6 7 8 8 8 8 9 9 9 9 9	4.6		3
45 46 47 49 50 52 53 54	35 70 26 6 21 14 122 101	23 16 2 6 8 39	10 7 2 25 36	2 21 35	4	10 1 1 5 3 14 5	7 2 1 11	3 2 2 3			15	5500 4500 5500	4.5 3.3 4.3	1	34 5 5 7 42 5	4.0 2.6 3.8 3.5	i	5
56 57 58 59 60	60	30	20	19 7	1 6	15 18	2	2 4 4			19	5500 5000 4000	3.6	1	6 40	3.8		
23 2 3 4 5 6 7	44 82 84 74 117 49	20 20 20 20 20 20 20 20 20 20 20 20 20 2	7 7 7 7 3 2 3 3 2 6 1 5 4 2 1 5 5 1 3 4 5 1 6 1 6 1 6 1 6 1 6 1 6 1 6 1 6 1 6 1	22 28 13 21 32 13	2	10		3			20 20 11 12 10	6500 1 12000 6 10000 7 7000 9 8000 0 7000 2 6500	4 + 4 + 4 + 4 + 4 + 4 + 4 + 4 + 4 + 4 +	1	5 1 1 4 6 4 4 5	3-2 3-2 3-9 4-3 4-8	2	
10 11 12 13 14 16 17 18 19	4 1 4 5 7 2 1	3 16 5 5 16 5 3 2 5 1 5 1 5	8 16 4 16 2 22 2 31 7 5 8 18	16	2		1				2	7 8000 5 7000 3 7500 5 4500	5 · 6 · 6 · 6 · 6 · 6 · 6 · 6 · 6 · 6 ·	1 1 1 1 1 1 1 1 1 1 1 1 1 1 1 1 1 1 1	3 · · · · · · · · · · · · · · · · · · ·	B 3.9	1	
21 22 23 24 25 26 28 29 30	5 8 4 9 13 6 6 5	1 1 7 7 7 1 8 2 2 4 9 2 8 2 2 3	9 16 16 9 17 9 23 7 33 26 4 25 3 26 3	1 1 1 1 1 1 1 1 1 1 1 1 1 1 1 1 1 1 1	77 3 3 3 4 4 5 5 5 6 5 6 6 6 6 6 6 6 6 6 6 6 6 6		6 6 6 6 6 6 6 6 6 6 6 6 6 6 6 6 6 6 6 6	1 1 1 1 1 1 1 1 1 1 1 1 1 1 1 1 1 1 1 1	3		2 1 2 3 1 1 1 2 2 2	9 550 1 700 1 600 1 550 4 800 7 600 7 350	0 4.0 0 4.0 0 4.0 5.0 0 4.0 0 4.0 0 4.0	1 1 9 1 5 5 5 5 5 5 5 5 5 5 5 5 5 5 5 5	4 · · · 4 · · · · · · · · · · · · · · ·	6 3.1 9 3.1 4 4.1 6 4.1 5 3.1 3.3 3.1 5.4	5 7 0 2 3 3	
32 33 34 35 36 37 38 40	15 8 5 11 6 4 4	5 5 3 3 1 4 4 8 2 2 1 2 2 4 4	5 44 0 12 8 13 8 32 7 22	3 3 2 3 3 3 3 3 3 3 3 3 3 3 3 3 3 3 3 3	B B B B B B B B B B B B B B B B B B B	2 1 1 1 1 1 1 1 1 1 1 1 1 1 1 1 1 1 1 1	1 1 1 3 0 0 6 5	7	7		3 2 1 2 1 1 2	0 500 3 600	0000 4. 5. 4. 3. 4. 4. 4.	8 1 0 8 7 2 1 5 9 1 8 1	9 4 4 4 9 4 4 9	2 4. 3 4. 6 3. 3 4. 2 3.	5 3 8	7

Table 2.—CHARACTERISTICS OF HOUSING UNITS, BY BLOCKS: 1960—Con.

				All housin	g units	by condit	ion and p	umbing					Осси	pied hou	sing units			
Blocks	<u>,,</u> ,			Sound			Deterio				Ow	ner occupi	ed	Ren	ter occupi	ed		101
within census tracts	Total popu- lation	Total	Total	With all plumb- ing facil- ities	Lack- ing some or all facil- ities	Total	With all plumb- ing facil- ities	Some facili With flush toilet	or all	Dilap- idated	Total	Average value (dollars)	Average number of rooms	Total	Average con- tract rent (dollars)	Average num- ber of rooms	Occu- pied by non- white	per roces
42 43 44 46 47 48 49 50	43 211 79 92 125 41 65 53 79	24 63 27 30 40 12 24 16 28	24 37 27 30 33 12 23 10 26	17 32 27 29 30 11 21 20	7 5 1 3 1 2	11 6 1 5 2 1	8 3 1 3 2	2	3	15	10 40 17 24 25 7 10 10 14	4000	4.35 4.4 4.8 4.8 5.1 4.8 4.8 4.8	11 21 9 6 12 5 11 4 14	58 53 34 44 43 •••	3.0 3.1 4.2 4.4 3.6 4.0	26 26 4 4 4 4 4 4 4 4 4 4 4 4 4 4 4 4 4	2075524572
52 53 54 55	58 59 52 152 57	19 24 19 51 21		19 18 15 34 19	5 6	1 4 11	8 8	1 4 3	***	2	5 9 6 30 14	7000 5500 4500		13 10 12 20 7	45 46	4.5 4.3 4.0 4.0 3.4	* * * * * * * * * * * * * * * * * * *	2 3 5
24 2 3 4 6 7	*4494 27 90 110 38 109 72 108 158 22	1538 9 25 29 10 34 49 48	29 10 34 22 49	1403 85 29 10 31 47 38 7	29 3 1 2	90 1	72	11	7	16	1155 9 21 26 9 27 21 24 41	8500 9000 8500 9500 10500 8500 8500	4.6 5.3 4.8 4.4 5.0 4.5 3.9	23 11 6 11	47 48 48	4.0 3.1 4.0		. 6
10 14 12 15 16 17 18 19	51 27 52 7 44 55 56 38 55	22	9 9 4 14 11 22	9 4 13 11 22	1	3 2 5 7 4 11	2 2 6 3 8		1	1	10 13 10 14 14 20	5500 4500 5000 8500 10500	3.8 4.6 3.9 4.3 5.1 4.5 4.7			3.1		3.54.22
21 22 23 25 26 27 28 30	45	26 25 9	10 31 12 26 25 9	31 12 25 25 9	1	4 · · · · · · · · · · · · · · · · · · ·		0 0 0 0 0 0 0 0 0 0 0 0 0 0 0 0 0 0 0	0 0 0 0 0 0 0 0 0 0 0 0 0 0 0 0 0 0 0		6 8 28 10 22 22 5 10	10500 10500 11000 11000 7500 9000	4.8 4.4 4.3 4.3 4.1		2			***
32 33 34 36 37 38 39 40	82 44 83 26 53 71 47	11 28 11 22 23 16	27 11 28 10 22 22 14 5 12	25 11 28 10 22 14 12	2	1	9	1			23 11 27 11 16 15 16	9000 12500 10500 11000 10000 1	4 · 5 4 · 6 4 · 5 4 · 5 4 · 5 4 · 5 4 · 6 4 · 6			3.0	3	2 2 5 4 4 4 4 4 4 4 4 4 4 4 4 4 4 4 4 4
43 44 45 47 48 50 51 52	39 30 31 80 54 51 30	11 23 21 12 13	1 12 12 12 12 12 12 12 12 12 13 13 13 13 13 13 13 13 13 13 13 13 13	12 7 9 23 21 12 18		2	2		0 0 0		21 16 11	8500 8500 8500 8500 8500 8500 8500 8500	4 · 5 4 · 5 4 · 5 4 · 5 4 · 5 4 · 5 4 · 6 5 · 6 4 · 6 4 · 7 4 · 8 5 · 7 4 · 8 5 · 7 4 · 8 5 · 7 6 · 7 6 · 7 6 · 7 7 8 · 7 8 · 7	5 5 5 5 5 5 5 5 5 5 5 5 5 5 5 5 5 5 5 5	1		1	
54 55 56 58 59 61 62 63	53 108 110 81 45 115 25	16 47 25 15 40	5 15 7 25 5 15 0 10	149 47 25 14 39							20	850 950 8 850 950 2 750 4 900 8 800	3.0 3.0 4.0 4.0 4.0 4.0	3 3 3	1 · · · 3 · 5 · 5 · 5 · 5 · 5 · 5 · 5 · 5	0 3.0 4.	0	2 2 2 2 2 2 2 2 2 2 2 2 2 2 2 2 2 2 2 2
65 66 67 69 70 71 72 73	#41 89 84 91 115 **14	14 3 3 3 4 4 2	1 31 1 27 3 33 2 42 1 •••	10 31 26 31 42							1 2 2 3	7 900 1 1050 1 800 4 1300 8 850 8 950	00 4. 00 5. 00 4. 00 4.	5 9 4 6 1 5	8 6	7 3.	7	

Table 2.—CHARACTERISTICS OF HOUSING UNITS, BY BLOCKS: 1960—Con.

				All housi	ng units	by condit	ion and p	lumbing	anian orangan apr	izana españo mo			Occi	ipied hou	sing units	mantasasib		o exemples
F				Sound			Deteri	orating			Ov	vner occupi	ed	Rer	iter occup	ied		1.01
Blocks within census tracts	Total popu- lation	Total	Total	With all plumb- ing facil- ities	Lack- ing some or all facil- ities	Total	With all plumb- ing facil- ities	Lac some facil With flush toilet	or all	Dilap- idated	Total	Average value (dollars)	Average number of rooms	Total	Average con- tract rent (dollars)	Aver- age num- ber of rooms	Occu- pied by non- white	or more per- sons per room
75 76 77 78 79 80 82	55 53 37 44 45 54 79 86	16 17 16 17 16 17 29 28	16 17 16 17 16 17 29 28	16 17 16 17 15 17 28 27	1	* * * * * * * * * * * * *					13 16 12 14 15 14 23	10500 7500 9500 9000 7500 7000 8500 7000	5.2 4.9 5.1 5.2 5.2 4.4	3 3 1 3 5 8	45 48	3.2 4.0	0 0 0 0 0 0 0 0 0 0 0 0 0 0 0 0 0	3 2 1 3 2
25 5 8 9 10 13 14	*3496 14 60 34 42 51 45 41 91	1257 47 17 15 16 16 22 15 14	911 • • • 8 2 9 2 8 9 13 22	820 8 1 9 2 7 7 13	91	280 9 7 5 14 10 6 1	212 8 6 2 14 8 6 1 14	62	1	66 2	699 10 4 5 10 9 9	3500 5000 6000	4.8 4.6 5.0 4.4 4.2 5.0 4.4	447 7 7 8 5 8 6 3	52	3.9 4.1 3.7 4.5 4.0 5.0	2	145 ************************************
16 17 18 19 20 21 23 24	71 52 58 64 68 103 80 160	30 19 21 25 25 35 35 35 35 35 35 35 35 35 35 35 35 35	29 19: 21: 25: 22: 23: 24: 25: 25: 25:	29 19 21 19 21 25 18 8 22	1 1	1 2 7 6 15 25	1 ••• 7 4 10 18	2 5 6		3 8 6	19 13 13 12 16 21 21 21 21 26	7000 8000 5500 5500 6000 6000 4000 5000	5.6 4.3 4.3	7	47 43 48 48 48 43 38 43	3.9 4.4 4.2 4.6 4.5	* * * * * * * * * * * * * * * * * * *	2 **2 3 4 3 6 5 10 7
26 27 28 29 30 31 33 34	134 122 167 63 50 97 **135 135 135	58 45 53 24 15 25 24 46 42	38 19 14 13 7 25 23 45 46	33 18 13 12 6 25 21 41 43	1 1 1	17 20 28 10 7 3 12 2	14 10 24 73 2 9	3 9 4 2 4 1 3		3 6 11 1 1	33 21 27 16 10 21 17 26 25	4500 5000 4500 4500 4500 4500 5500 7000 5500	5.1 4.8 4.8 5.3	17 7 5 6 16 20	44 31 37 50 41 51	3.7 3.9 4.5 3.6 4.8 4.2 5.8 5.8 5.4		45 10 24 45 55 57
36 37 38 40 41 42 43 45	75 69 41 59 62 58 30 67 71	1,2	13 21 20 24 11 29 33	31 23 11 21 17 23 9 23 30 21	 2 6 3	1	1	 		0 7 A 0 8 0 0 8 0 0 8 0 0 8 0 0 8 0 0 8 0 0 8 0	27 13 8 14 13 18 9 9	5000 6500 4500 5500 5500	5.1 4.9 5.1 5.4 4.4 4.9 4.8	9 10 4 6 7 4 2 15 13	45 34 39 39	4.2 3.7 3.7 3.7	***	1211332
46 47 48 49 50	*136 116 73 63 96	53 39 28 18 26	36 16	38 31 15 7	5	6 3 12 11 9	3	.4		4	33 25 14 12 14	4500	5.1 5.6 5.6	14 14 6	42 43	3.8 3.6 3.7	:::	3 6 3 2 5
26, 2 3 4 5 6 7	106	1351 38 13 37 36 34 26 47 10	23 9 31 34 18 15	21 9 28 25 30 16 14 7	2 3 6 4 2	436 15 4 5 5 5 8 31 1 27	12 3 3 3 7 25	1	* * * * * * * * * * * * * * * * * * *	1	21 22 18 24 15	4500 4500 4500 5500 4500 5500	4.2 4.9 4.7 4.6 4.5 4.4	14 14 14 10 10	40 37 41 30 45 33 42	3.9 4.1 4.2 4.4 3.5 3.9	2	6 4 9 3 1 3 10 3 4
10 · · · · · · · · · · · · · · · · · · ·	81	31 35 24 26 3 8 38 29	11 8 15 4 6 5	7 10 4 2 18	1 1 5 2 3	11 16 21 6 16 16	14 15 5 9	7		6	16 23 13 13 6	4500 4000 4000 3500 3500 4000 5500	4.8 4.8 5.2 4.2 4.6 4.5	10 11 9 8 2 19	32 21 31 32 29 29	3.7 3.1 4.4 4.5 3.6 3.3	1	1 4 4 6
20 · · · 21 · · · · 22 · · · · 22 · · · ·	30 122 96 127 80 66 113 105	13 45 36 48 28 24 39	13 40 22 31 18 21 21 29	12 34 17 28 18 19 18 29	1 6 5 3 2 3	11 15 10 3 15 4	12 8 3 11 4	3 2 4		5 3 2	10 23 21 30 12 13 22 21	5000 5500 5500 6000 7500 6000 6500	4.8 5.0 5.1 6.1 4.3 4.9 5.6	22 13 16 13 15 15 15	38 36 45 45 45 45 45 45 45 45 45	3.6 3.5 3.7 3.1 3.7 4.6 4.1		4 4 6 6 3 2 3 2

Table 2.—CHARACTERISTICS OF HOUSING UNITS, BY BLOCKS: 1960—Con.

				All housin	g units	by conditi	on and pl	umbing					Occu	pied hou	sing units			
Blocks	.		т	Sound			Deterio				Ow	ner occupie	ed	Ren	ter occupi	ed		1.01
within census tracts	Total popu- lation	Total	Total	With all plumb- ing (acil- ities	Lack- ing some or all facil- ities	Total	With all plumb- ing facil- itics	Lack some of facili With flush toilet	rall	Dilap- idated	Total	Average value (dollars)	Average num- ber of rooms	Total	Average con- tract rent (dollars)	Average number of rooms	Occu- pied by non- white	or more per- sons per room
31 32 33 35 36 37 40	84 28 102 80 72 87 73 93	32 12 40 26 31 23 27 32 6		17 11 21 9 17 14 13 15	542	13 1, 17 14 9 4 5 15	10 19 8 5 25 4 •••	3 8 6 4 2		2 23 17 26 1	21 10 21 10 12 10 15 13	4000 4000 6500 4500	4.3	9 1 13 12 14 10 10	44 39 35 35 34 30		***	1 3 5 1 9 3 8
42 43 44 45 46 47	62 89 135 19 91 71 **169	25 36 39 7 36 23 44	16 6 25 19	12 20 16 6 23 19	2	7 9 13 1 5 3 10	7 5 10 1 2 3 6	4 3 3	•••	3 7 10 6 1	17 19 15 6 22 9	4500 5000 6000 5000 5500	5.0 5.2 5.2 5.1	8 14 20 1 9 9	40 37 39 38	3.4 4.1 4.4 4.4	***	4. 6. 4. 6. 4. 6. 6. 6. 6. 6. 6. 6. 6. 6. 6. 6. 6. 6.
27 2 4 5 6 8 9	*2745 307 1 39 61 60 103 71 70 85	837 83 1 19 20 18 27 24 24	52 ••• 3 3 11 9	47 1 1 1 7 3	4	248 25 *** 8 8 9 11 12 11	18 3 8 7	79 6 1 6 3 4 7	29 1 7 8	8	55 13 16 16	5 5000 3500 3500 3500 4500 5 5000	3.9 3.2 3.9 4.4 4.7	10	35 34 37 38 39 30 32 32 25 25 25 25	3.1 3.1 3.3 3.3	12	22 6 4 10 8 5
12 13 15 16 17 18 20 21	55 87 81 48 65 46 56 51 58	20 20 16 19 24	21 21 9 7 7 11 12	21 8 8 4 10 12 17	1 3 1	55 63 68 36 76	2 3 3 2 4	2 4 3	1	1	1	5 6500 7 6000 9 4500 7 3500 1 4500 1 4000	4.6 4.8 4.4 4.3 5.6 5.6 5.0	10	34	4 4 4 5 5 5 5 5 5 5 5 5 5 5 5 5 5 5 5 5	2 5 7 7 1	5 4 3 8 2 3
23 24 25 26 27 28 30 31	72 17 25 88 59 *72	23 57 28 17 19	9 3 6 14 4 22 13	14 14 3 22 12	2	12 11 9	8 1 1 7 9 5	6 1 4 2 2	1	2 2 10	1 1 1 2	5 4000 3 3500 7 4000 8 5000	4 · · · · · · · · · · · · · · · · · · ·	1	9 49 77 33 22 46 8 8 77 34 9 34 9 44	3 · · · · · · · · · · · · · · · · · · ·	7 6 7 1	3 3
33 34 35 36 37 38 40	476 73 53 53	12: 18: 20: 17:	5 1 121 16 11 13 14	121 14 6	3	2 2	1 1	6 2			1 1 1 1	350	9 4.3 0 3.5 0 3.6	11	3	9 4,	3	5 33
28 2 3 4 5 7 9	116 116 24 82 93 31	48 28 26 45	45 6 18 26 26 3 44	45 45 15 26 3	5 3		3	2			31 1 2	5 2600 5 750 8 750	0 6. 0 4. 0 5. 0 4.	22	7 3 5 7	2 3.	9	2 2 2 2 2 2 2 2 2 2 2 2 2 2 2 2 2 2 2 2
11 12 13 14 16 20 21 22	40 28 69 47 22 100 35	24 25 59 17 25	2 12 9 9 1 21 1 10 3 6 9 59 7 12	2 2 57	1		3 5	5		1		1 1700 1400 8 700 8 2200 0 500 4 2 400 8 350 5 450	0 5. 0 4. 0 5. 0 4.	1 9 7 3 4 4 6 8	6 3	3 30 30 30 30 30 30 30 30 30 30 30 30 30	3 8	
24 · · · 25 · · · · 26 · · · · 27 · · · · 28 · · · · 29 · · · · 30 · · · · 31 · · · · 37 · · · · 37 · · · · 37 · · · ·	22 61 92 116 106 49	2 2 3 3 3 3 3 3 4 3 2 2 2 2 2 2 2 2 2 2	7 24 3 26 5 30 4 30 9 17	2 2 2 2 2 2 2 2 2 2 2 2 2 2 2 2 2 2 2 2	7	22 1	6 1 2 1 1 1 1 1 1 1 1 1 1 1 1 1 1 1 1 1		5		1 2 1 1 3 1 1 3 1 1 3 1 1 1 1 1 1 1 1 1	7 750 7 760 22 800 23 450 24 550 24 600 55 600 10 950	5. 00 5. 00 5. 00 4. 00 5.	1 9 3 0 5 1 6 8	2 10 41 51 11 3 5 6 6 6 5 5 10	10 3: 56 4: 54 5: 4. 4: 53 4:	8 2 6	7

Table 2.—CHARACTERISTICS OF HOUSING UNITS, BY BLOCKS: 1960—Con.

	<u> </u>			All housin	ng units	by condit	ion and p	lumbing	.,	Toppolitation,			Occi	ipied hou	sing units			i populationa
	Ì			Sound			Deteri	orating		Number of Spinish Spin	Ow	ner occupi	:d	Rer	ter occup	ied		1.01
Blocks within census tracts	Total popu- lation	Total	Total	With all plumb- ing facil- ities	Lack- ing some or all facil- ities	Total	With all plumb- ing facil- ities	Lack some facil With flush toilet	or all	Dilap- idated	Total	Average value (dollars)	Average number of rooms	Total	Average con- tract rent (dollars)	Average number of rooms	Occu- pied by non- white	or more per- sons per room
38 · · · · 39 · · · · · · · · · · · · · ·	5497 493 699 555 *** 497 497	14 20 17 21 17 29 1 29 2	9 155 16 28 26	8 113 15 28 20 20 20	1 4 2 1 1 1 	5 21 11 5 1 1 2	3 2 5 2 1 1	2	• • •	3	10 9 9 9 18 15	5000 5000 3500 6000 6000 6500 8500	4.6 4.6 5.9 5.4 5.0 5.0 5.0 5.0 5.0 6.0 6.0 6.0 6.0 6.0 6.0 6.0 6.0 6.0 6	3 8 7 12 8 11	40 29 33 39 41	45.8 45.8 5.8 5.8	13	4 32 33 5 •••2
50 51 52 53 54 56 58 60	**88 27 39 47 33 34 41 45 8	19 12 18 12 11 12 15 18 4 28	19 12 18 12 11 12 15 8	17 12 18 12 11 12 15 7	2	8 22	6	2		2	6 5 11 8 9 5 9	8500 7000 7000 7000 8000 5500 4500	4.00 4.00 5.00 5.00 5.00 5.00 5.00 5.00	13 7 7 11 3 10 7	44 119 47 44 42 34	3.6 4.6 3.6 3.6 4.6	* * * * * * * * * * * * * * * * * * *	4 1 1 4 2 1 1 2 · · · · · · · · · · · · · · · ·
64 65 68 69 71 72 76 77	33 82 91 80 20 44 54 65 74 39	11 27 31 4 8 18 21 15 29 16	26 31 • 4 8 12 3 5	29 • 4 8 11 5 5	1	1 1 10 10 7 8 13 8	1 2 5 7 7 9 6	1 5 1 4 2	1	24	77 17 24 59 8 9 2	7000 6500 6500 5000 5500 6000 5500	5.90 5.00 4.49 4.49 4.49 4.49	4 10 7 23 13 9 6 16 10	36 37 45 36	7.4 7.4 7.8 7.0 7.0 4.0 7.0	***	122623
29 7 8 9 10 12 15	*1607 40 77 48 60 75 72 70 78	5 45 5 5 5 5 5 5 5 5 5 5 5 5 5 5 5 5 5	430 15 22 18 20 23 24 24 25	427 152 180 23 244 245 13	3	74	63	8	3		400 11 16 15 14 19 21 19	8500 10000 12000 11500 12500 8500	4.9 5.4 5.7 5.3 5.3 5.0 5.0 5.0 5.0 5.0 5.0 5.0 5.0 5.0 5.0	128 3 5 3 6 6 2 5 6	54 ••• 55 74 56 ••• 72 64	4.3 5.6 4.8 4.5 4.5	2	47 1 2 3 2 2 1 2
18 19 22 24 25 26 28 29	28 73 35 70 38 89 83 48	11 32 14 20 15 17 27 17 5	11 30 14 19 15 13 27 27 17	11 30 14 19 15 13 27 27 17	0 0 0 0 0 0	2	1	1	***	1	11 22 13 13 12 9 22 25 16	8000 7000 13000 10000 9000 10500 12500 9000 8000	4.555.8.4. 4.555.554.4.	6 1 6 3 4 4 2 1	54	4.0	0 0 0 0 0 0 0 0 0 0 0 0 0 0 0 0 0 0 0	1 3 1 1 5 2
32 34 35 36 37 38	37 63 102 *119 98 100	9 21 37 40 36 31	14 22 17 14 1	13 21 16 14 1	1 1 1	1 6 13 17 12 16	13	*** 1	1	8 1 2 6 10 14 8	1 26 30 26 13	4500 4500 4500 4000 4500	4.505	9 8 6	55 40 40 36	5.1 3.8 4.6 3.5 4.0 4.6 3.5		4 2 7 3 4 1
30 2 3 4 5 6 7	*5967 16 30 69 33 56 75 17 26	1869 4 10 20 12 20 24 8 8	1726 *** 4 14 11 14 22 8 8	1651 44 14 11 14 22 8 8	75	133 6 6 1 5 2	6 1 5 2		11	10	1435 9 18 11 13 20 7 7 6	9000 11500 9000 9500 12500 9500 16000 27000	4.7 5.4 5.8 5.9 5.7 5.7	2 1 4 4	***	4.0	11	203
10 11 12 13 14 15 16 17 18	54 27 13 17 15 15 15 6 18 **477	18 8 4 3 4 5 138	3	3	•••	12	•••			3	17 8	8500	4.5	1 22	1	3.6		ł
20 21 22 23 24	83 *111 91 106 55	32 31 37 34 15	27 26 33 33 15	20 26 28 32 15	7 5 1	2 5 4 1	2 1	2	•••	3	19 21 28 29 15	6500 5000 5000	4.5 5.4 4.3 4.3 4.5	10 6 5	46 40 42	4.8		5 1 6

Table 2.—CHARACTERISTICS OF HOUSING UNITS, BY BLOCKS: 1960—Con.

-		<u> </u>	, so	All housir	g units	oy condit	ion and p	lumbing					Осси	pied hou	sing units			
Dis. Je				Sound			Deteri				Ow	ner occupio	ed .	Ren	ter occup	ed		1.61
Blocks within census tracts	Total popu- lation	Total	Total	With all plumb- ing facil- ities	Lack- ing some or all facil- ities	Total	With all plumb- ing facil- ities	Lack some facili With flush toilet	or all	Dilap- idated	Total	Average value (dollars)	Average number of rooms	Total	Average con- tract rent (dollars)	Average number of rooms	Occu- pied by non- white	bet bet bet bet our
25 26 27 28 29 30 31	206 12 59 158 35 69 44 18 27	55 46 166 124 15 8 5	8 24 13	55 164 24 13 4 7 5	2 2	4	2	2			43 13 49 8 17 12 5 6	13000 16000 11000 8000 10000 9000 8000 10500	4.8 5.6 4.3 4.4 4.9 4.7	12 5 5 1 6 1	56	3.8	0 0 0 0 0 0 0 0 0 0 0 0 0 0 0 0 0 0 0	7 12 2 2 2
35 37 38 40 41 42 43	199 83 **4 29 74 80 83 88 49	52 25 19 26 22 22 26 20 27	24 9 25 21 20 24	51 24 25 25 20 24 18 24	i 1	1 1 1 2 2	1 7	1	1	1	42 20 15 15 13 22 14	11500 11000 6000 8500 11500	4.8 5.3 4.8 5.2 5.0 4.9	8 7 9 4 4	43 49	4.6		1.
46 47 48 50 51 52 53 54	86 26 106 77 63 83 *224 68 72	31 38 29 29 26 67 22	4 35 28 25 22 67 22 22	28 21 18 62 22	5 4 4 5	22 23 33 33 33 33	1 1 3	1	2	1	20 18 18 17 18 53 16	5000 6000 6500 6000 7000 9500	4.5 4.8 4.9 5.6 5.1 4.8	20 10 5 10	42 42 33 30 48	4.5 2.6 2.9 4.1 5.2		
56 57 58 60 61 62 63 64	22 58 65 28 78 41 26 102 23	8 17 22 24 10 8 32 10	17 22 5 23 10 8 32	17 22 4 23 10 8							1 .	11500 9500 5 6500 10000 10500 3 12500	4 - 4 - 5 4		1	3.3		
66 67 68 69 72 73 74 75	49 26 61 82 18 76 83 60 92 **211	30 30 30 30 30	25	12 21 17 22 22 15 15 15 15 15 15 15 15 15 15 15 15 15	2 2 2 4 4 4 4 2 3 5 1 4 4 4 4 4 4 4 4 4 4 4 4 4 4 4 4 4 4	3		5 2			15	5 6000 7 4500 8 5000 9 5000 2 6500	5 · 5 · 5 · 6 · 6 · 6 · 6 · 6 · 6 · 6 ·	1 1 1 1 1 1 1 1 1 1 1 1 1 1 1 1 1 1 1	0 3 2 3	2 2 4 4 5 2 2 3 4 5 7 3 5 6 7 4 6 7	60 9	
78 79 80 81 84 85 86 87	80	20 20 20 20 20 20 20 20 20 20 20 20 20 2	21 22 24 25 25 25 25 25 25 25 25 25 25 25 25 25	2 2 2 2 2 2 2 2 2 2 2 2 2 2 2 2 2 2 2 2	1		2	1			1 2	7500 3 6500 1 7000 0 6500 1 1250 9 1200 7 1300 1 1200	4. 4. 4. 5. 5. 5. 5.	5 5 5 5 5 5 5 5 5 5 5 5 5 5 5 5 5 5 5 5				
89••• 90•••	119 122															1		
1 2 3 4 5 6 7	13 39 63 35 50 42	1 2 1 1 1 1 1 1 1 1 1 1 1 1 1 1 1 1 1 1	1 20 1 20 1 1	20 21 1 1 7 7	8		11 12 2 2 3 3 3 4 4 4 4 4 4 4 4 4 4 4 4 4 4	1			2 1	7 650 9 800 9 550 6 600 8 450	5. 0 5. 0 4. 0 4. 0 5.	15516600	3 2 4 2 1			
10 12 13 14 15 16 17	39 29 55 44 33 16 53		1 1 1 1 1 1 1 1 1 1 1 1 1 1 1 1 1 1 1	1 1 1 1 1 1 1 1 1 1 1 1 1 1 1 1 1 1 1	1 8 7 7 7	1					1 1	3 700 9 550 700 5 750 1 600 3 550 650 1 1000 8 750	000 4.	6 0 2 2 2 8 8 8	2	35 3	8	• • • • • • • • • • • • • • • • • • • •
20 · · · 21 · · · 22 · · ·	. 39	1	5 4 1	3∥ ა	3		i i	1		• •	• 1	650 12 550 13 750	0 4	2	1 .	•• •	•• •	

Table 2.—CHARACTERISTICS OF HOUSING UNITS, BY BLOCKS: 1960—Con.

T		~		All housin	g units l	y condit	ion and pl	umbing	12	. ne vaixer			Occu	ipied hou	sing units		*********	
				Sound			Deterio		water that with the con-		Ow	ner occupi	ecl	Ren	ter occup	ied		1.01
Blocks within census tracts	Total popu- lation	Total	Total	With all plumb-ing facil-ities	Lack- ing some or all facil- ities	Total	With all plumbing facilities	Luck some of facili With flush tailet	or ali	Dilap- idated	Total	Average value (dollars)	Average number of rooms	Total	Average con- tract rent (dollars)	Average num- ber of rooms	Occu- pied by non- white	or more per- sons per room
23 28 29 30 31 32 35	45 40 48 59 3 46 57 58 52 45	16 12 13 21 1 12 20 17 14 15	12 16 16		4 * * * * * * * * * * * * * * * * * * *	1 1 1 1 1 1 2	 1 4 1 1	•••	000	•••	16 6 11 18 12 14 14 14	6500 5500 7500 5500 6000 5000 7000	4.2	5	28			272
37 38 39 40 41 43 44 45	46 96 8 43 69 44 32 30		28 12 11 1	27 12 10 1	1	1 7 8	5 3 8	1 4	1	1	24	6000 4000 5000 6500	4.8 5.0 4.4 4.4 4.0 4.0		61	4.5	0 0 0	2 6 4
47 48 49 50 52 55 56 57 58	47 40 45 46 146 70 95 49 74	14 15 55 25 30 14 24	15 14 13 44 20 25	15 14 13 41 19 27 13		2 1 1 1 5 1 1	1 10 4 1 1	1 1 1 •••	***		30	7500 7000 7000 7000 7000 7000 4 6000	5 4 4 5 5 1 5 5 4 5 4 5 4 5 4 5 4 5 4 5	10	2 45 45 45 56 57 67 48 48 48 48 48 48 48 48 48 48 48 48 48	4 · 6 4 · 6 4 · 6 3 · 5 4 · 6 3 · 6 4 · 6 4 · 6	3	Ì
60 61 62 63 64 65 68 70	12 43 34 40 64	19 19 11 11 10 25	19 19 19 10 11 10 10 10 10 10 10 10 10 10 10 10	16 16 10 11 16 16 10 11 16 16 10 11 16 16 16 16 16 16 16 16 16 16 16 16	3	2	2 2	3.3			1 1 1 1 1 1 1 1 1 1 1 1 1 1 1 1 1 1 1 1	5 6500 9500 8 9500 6 9000 7 9000 8 6500	4.5 4.6 5.9 5.9 5.9 5.9 6.9		B 28 1 36 3 4 4 2 3 4 4 4 4 4 4 4	2-3		
72 73 74 75 76 77 78 80	31 37 103 6: 6: 5:	1 1 1 1 1 1 1 1 1 1 1 1 1 1 1 1 1 1 1	5 15 5 16 6 1.6 6 1.6	5 15 6 14 14 15 15 15 15 15 15 15 15 15 15 15 15 15		1	113				1 3 1 1 1 1 1 1 2	9 500 9 500 9 500 450 6 400	00 5 5 5 5 5 5 5 6 4 6 6 6 6 6 6 6 6 6 6 6	5		5 4.	2	
82 83 84 87	. 8: • 6	5 2 7 2		2 2:	2	• •	2	2	: ::	: ::	2	9 650 3 800 8 850 9 600	0 4.	5	3 1 1 2	: ::	: ::	:
32 2 5 6 7 10 12 13	11 16	8 2 6 2 4 4 5 5 2	4 8 1 3 2 1 3	2	2	1	5 1	3		2 2	7 2 2	8 650	0 4	7 3 1	3 4	9 3.	1 8	1
15 16 17 18 20 21 25 26 27	1 2 8 8 8 1 1 1 1 5 5 5	3 0 4 4 2 1 2 6 6	8 2 5 4	3 4 5 4 3 4	2 1 5		1	1 3	2	1 3	1	5 550 400 24 1300 4 1300 4 1300 10 750	300 3. 200 5. 300 5.	8 9 0	2 4 3			
28., 29., 30., 32., 35., 35., 37., 38., 42.,	5 6 1	9 2 1	18 1 4 3 5 8 15 5	9 3 1 4 4 7 2	6 3 4 3 7 1	1	2 5 4	8 2 		1	2 3	11 456 12 606 3 •	00 4	5 . 2	4 4 6 2	32 4	0	• •

Table 2.—CHARACTERISTICS OF HOUSING UNITS, BY BLOCKS: 1960—Con.

				All housin	g units	oy condit	ion and pl	lumbing		Ī	***************************************		Ocçu	pied hou	sing units	-	······································	
D				Sound			Deterio	rating			Ow	ner occupie		·	ter occupi	ed		1.64
Blocks within census tracts	Total popu- lation	Total	Total	With all plumb- ing	Lack- ing some or all	Total	With all plumb- ing	Lack some facili With	or all	Dilap- idated	Total	Average value (dollars)	Aver- age num- ber	Total	Average con- tract rent	Aver- age num- ber	Occu- pied by non-	I.01 or more per- sons
	n All Court and Philosophy and Paris			tacil- ities	facil- ities		facil- ities	flush toilet	flush toilet			(donara)	of rooms		(dollars)	of rooms	white	toess per
43 44 45	5 18	3 4 7	•••	•••		• • •	•••	•••	•••	•••	***			•••	,	•••	***	***
46 47	25 30 24	9	6 7 5	5 3 2	1 4 3	2	:::		2 2	1	6 7 6	5500 5000 3500	3.8 5.0 3.8	•••	***	***	* * * * *	I I
48 49 50	24 75 55 17	28 9 4	20 8	16 5	3	5 1	1	,	•••	3	15 9	7000 6500	4.6	6	32	3.5	:::	3
51 52	4 26	9	9	9	:::			• • • •	***	• • •	•••	13500	5.1	•••	***	:::	***	111
53 54 55	11 9 111	4 3 33	***	• • • • • • • • • • • • • • • • • • • •	•••	:::	•••	•••	•••	•••	***	***		•••	:::		:::	***
56 57	26 40	8 12	33 8 12	33 8 12	• • •	• • •		•••	•••	***	30 8 12	12500 10500 10500	4.6 4.5 4.3			***	111	1
58 59 60	49 182 51	14 52 16	12 52 16	12 50	2		2	***	•••	:::	14 42	11000	4.8 4.9 4.5		56	4.0	***	1
61	59 86	20 31	19	15 17 28	2	1		1	***	•••	15 13 25	6500 7000 10500	5.0	5		4.2 3.2		3
63 64 65	75 22 6	24 8 2	24 4	18	6	3		•••	3	···	22 6	4500 4500	4.3	1	• • •	• • • •	•••	3
66 67	56 53	16 16	14 12	10	4	2 4		2	3	***	11 10	6500 5000	4.5		• • •	• • • •		6
68 69 70	59 52 77	21 17 20	13	7 8 3	11 5 10	3 4 4			4 4		13 12 12	4500 5000 3500	3.8 4.3 4.1	3	• • •	3.8	4	1
71 72	30 49	7 16	6 12	7	3 5	1 4	:::	:::	1 4	***	5 12	4500	3.8	1		•••		
73 74 75	54 45 122	16 10 32		8 10 31	7	1	•••	***	1	•••	13 8 29	6000		2 2 3	• • •		2	3
33	*3564 321	1099	757	689	68	157	53	18	86	185	784	7500	4.5	220	43	4.1	8:	194
1 2 3	198 *203	52 46	51 43	78 51 43	• • • •	17 1 3	1 3		15		42 37		5.2 5.5	7	66	5.0		10
4 5	134 93 150	33 23 32	23	32 23 32	•••	• • •			• • • • • • • • • • • • • • • • • • • •	1	24 17 29	10000 10500 9500	5.5	į.			• • • •	
7 9 10	66 42 148	18 12 35	18 12	18 12 35	***	•••	***	:::			15	13000	4.9 5.1			• • •	::	
11	159 22	41	41	41	•••	•••		•••	•••		23	9500	5.0	1.5		5.0		
13	9 74	5 24	3 20	. 3 19	1	1	4	1		1	13	6500	4.0		44	3.		3
15 16 18	36 11 71	13 4 22	***	12		3		• • •	1	7		•••						. ***
19 20 21	49 60 29	16 23 8	11	11	:::	3 3 1	2 2			16	12	4500 4000	3.8				•	5 6
22	30 65	8	4 18	4 15	;	4	4	.,.			7	5500 7000	4.0					
24 25 26	77 62 25	25 19 8		14 11 6	•••	· 5	ī		1] 3	1.5	6000	4.3		2 ***		• ••	• 3
27··· 28···	6 15	3 4	:::	• • •	:::	:::	•••	:::	:::				•				: ::	: :::
29 30 31	67 60 40	17 24 18	13	11 11	2	3 3 2	1		•••	ε	3 18	6000	4 . 4	1 :	2		•]	3 6 4 2
32 33	56 86	23 25	23	3 23	***	2	2		• • •	• • •	20	8500	4.4) :	5 2	• • •		
34 35 36	76 20 86	26 4 28		26 26		:::	•••	•••		• • • •	• • • •	• • •				• • •		
37 38	71 105	25 36	25 28	25 23	5	:::		***			21	9000	4.4	1	3 ••	3.	;	. ***
39 40 41	25 13 26	12 8 10			•••	1		•••	1 :	. 7	7 2	2	• • • •		5 2°		•	4 1 8 2
42 43	7 23	3 7 9	6	5	1				• • •	. 1	L 4		• • • •	. :	2	• ••	•	3 2
44 45	19 25 15	10	2	1	1	2	:::	:::		2 6	5 7	3500	4 • 0		1 ::	: ::		8 2 5 1
47 48 49	2 25 8	.12	3	2	1				••	:	7	3500	3.6	3	5 2	3.	2	3 1
50	26 27	12 10	2	:::	2] 3	s∥ 3				7] 8	3 3500	3.3	5	3	• •	•	2
52 53	129 118										5 25				1 2			1 .

Table 2.—CHARACTERISTICS OF HOUSING UNITS, BY BLOCKS: 1960—Con.

Experience and a second		coconocontration	ik	All housin	g units l	oy conditi	on and pl	umbing	TILASTIS, 2 00	-			Осел	ipied hou	sing units			
	·			Sound			Deterio	rating			Ô۷	ner occupi	ed	Ren	ter occup	ied		1.01
Blocks within census tracts	Total popu- lation	Total	Total	With all plumbing facilities	Lack- ing some or all facil- ities	Total	With all plumbing facilities	Lack some of facili With flush toilet	r all	Dilap- idated	Total	Average value (dollars)	Average number of rooms	Total	Average con- tract rent (dollars)	Average number of rooms	Occu- pied by non- white	or more per- sons per room
55 56 57 58 59	69 63 63 47	24 18 22 26 9	1 4 11 15	* 4 5 2 · · ·	13 6 13	20 14 4	4 3 1 2	2	14 10 3 2	3 *** 7 7	13 14 16	4000	4.2 4.3 3.4	7 5 4 6 2	27	***	1	6 3 4 1
34 2 5 6 9 10 11	*4395 466 145 97 122 134 118 133 175 281		1117 122 36 25 28 27 28 36 50	25 28 27 28	B	6	2	***	4		107 32 21 24 22 25 25 36	10000 9500 9000 9000 9000 9500 9500 9500	4.9 4.7 5.0 5.1 5.1 5.2 4.8 5.2 5.2		78 4 5 4 6 8 8 1 6	4.9	* * * * * * * * * * * * * * * * * * *	16 4 3 8 5 6 6 12
13 14 15 16 17 18 19 20 21	237 104 118 93 61 60 401 211 **43	29 23 17 16 111 50	23 17 16 110 50	33 29 23 17 16 110 50		1	1	* * * * * * * * * * * * * * * * * * *			2 2: 1: 1: 1: 9: 4:	7 850 1000 7 900 6 950 4 1000 1400 7 1250 2 1150	5.0 5.0 5.0 5.0 5.0 5.0 5.0 5.0 5.0 5.0	5 1	5 6 6 1 1 8 7 2 2 1 1 2 1 1 2 1 1 1 1 1 1 1 1 1 1 1	4 4 8 B 4 8	3	3 5 5 3 3 12 8 4
23 24 25 26 27 28 30 31	152 161 262 141 84 121 126	1 37 41 67 32 22 30 38 31 12	37 41 67 32 22 30 37 8	36 41 67 32 22 30 35		1 3	• • • • • • • • • • • • • • • • • • • •			1	3 3 3 3	5 1100 4 1150 2 1100 0 1100 2 1100 0 1200	555555555555555555555555555555555555555	2	2	3 5.:		24563324
33 34	56			17					::			2		•	1	"	' ''	1
35 1 3 4 5 6 7 8 9	2: 2: 1: **11: 5: 17:	5 5 5 6 20	7 1 5	7 19 55	7		2					5 1800 5 2400 9 2500 4 1900 7 850	500 5 00 5 00 4	4 3 8 9 6	2 2 2 3 4 1			1 2 1 2 2
12 13 14 15 17 18 21 22	6 3 2 9 6 8 2	4 1 1 7 7 5 2 1 4 2 3 1 6	7 1 8 8 5 2 9 1 5 2 6 3 5	7 1 8 8 4 2 9 1 4 2	7 8 4 4 4 4	4	1	1		2	2	19 651 18 751 22 751 45 751 15 801	00 4. 00 4. 00 4. 00 4. 00 4.	5 6 3 4 1 4 1 4 4 4 4 4 4 4 4 4 4 4 4 4 4 4	2 4 1 2 1 1 1 1 1 1 1 1 1 1 1 1 1 1 1 1		3	33 1 3 4 2 2 2 8 2
23 24 25 26 27 28 29 30 31	7 4 4 3 6	8 2 4 1 5 12 66 2 13 1	1 1 1 1 1 1 1 1 1 1 1 1 1 1 1 1 1 1 1 1	2 1 7 9 1 2 1 4 1	2		5 3	1		3 2	1	11 150 6 85 17 70 9 60 13 75 11 115	5 5 0 0 0 0 0 0 0 0 0 0 0 0 0 0 0 0 0 0	9	55515	46 4 38 3 49 4	.4	2 2 2 2 2 2 2 2 2 2 2 2 2 2 2 2 2 2 2 2
33 34 36 37 39 40 41 42 43		53 4 4 16	1 4 4 4 4 4 4 4 4 4 4 4 4 4 4 4 4 4 4 4	11 1								8 110	00 5	.5	5	69 4	• 4	3
44 45 46 47		38	3	11	5 .		2 2 3	3			2	9 70	000 4	.8	3 .	• •	••	1

Table 2.—CHARACTERISTICS OF HOUSING UNITS, BY BLOCKS: 1960—Con.

		* * *		All housin	g units	by condit	ion and pl	umbing				V. 1 	Oceu	pied hou	sing units			a consequent de
DI I				Sound			Deterio	orating			Ow	ner occupi	ed	Ren	ter occupi	ed		1,01
Blocks within census tracts	Total popu- lation	Total	Total	With all plumb- ing facil- ities	Lack- ing some or all facil- ities	Total	With all plumbing facilities	Lack some facil With flush toilet	or all	Dilap- idated	Total	Average value (dollars)	Average number of rooms	Total	Average con- tract rent (dollars)	Aver- age num- ber of rooms	Occu- pied by non- white	on thore per- sons per rooss
36 2 3 4 5 6 7 8	*4208 130 153 46 58 49 37 32 42	1173 33 41 16 18 14 14 9	897 21 30 14 11 13 14 9	841 29 12 10 13 14 9	56	162 1 8 1 7 1	91 1 6 1	23	48 5 1 1	114	868 23 33 14 13 13 10 4	7500 4500 8000 8500	4.0 4.1 4.1 4.6 4.3	205 8 4 1 2 1 3 5	52	4.1	* * * * * * * * * * * * * * * * * * *	2 1 2 5 2 2 2 7 1
10 12 13 14 16 17 18	37 30 42 23 49 56 67 72	10 8 13 7 15 12 17 21 20 20	5 12 4 5 9 14 15	65 12 4 5 9 13 15 16 15	1	4 3 10 2 3 6 4 5	5 3	1	1	1	7 6 12 6 9 11 14 16 16	7000 5000 5500 7500 7500 6500	4.0 4.0 3.6 4.2 4.4 4.0 4.2	3		3.2	**** **** **** **** **** ****	122233
20	30 49 30 33 11 27 37 **159 *88 131	8 140 10 5 8 12 36 23	2 2 2 1 7 8 34	5 2 1 2 1 7 8 34 23	1	1 2 5 3 2 1 3 2	3 1 2 	1 2 2 	1 1 1 1 1 1 1 1 1 1 1 1 1 1 1 1 1 1 1 1	2	8 3 4 7 9 29	8000 6500 5000	3.4 3.9 4.6 4.1 4.9 5.0	•••	53	5.0	4 4 4	2524
31 32 33 34 35 36 37 38	92 72 101 73 75 72 72 90 93	21 24 32 26 2 31 20 23 22 37	21 20 16 31 20 23	21 16 18 15 31 20 22 22		7	1 6	2		8	19 22 12 21 12 14 20	5500 6000 6000 5500 5500 6000	4.5 4.1 4.2 4.7 4.8 4.9 5.0	3	26 49	3-C 4-4 4-6		3 4 5 3
41 42 43 45 46 47 49	34 25 95 4	16 6 39 14 10 27 1 8 19	25 12 9 15 7	5 12	552	11	2 2	:::		3	21 22	6500 5500 5500 5500 5500 5500 5500 5500	4.2		3 32 1 95 2 95 7 37	3.7		3
51 52 53 54 55 560 62 63	93 51 345 73	79 26 23 24 25 25	24 13 71 19 20 7 25	68 15 20 4 25	3		1 1 3 3 4 2 3 3 1 2 1 1 1 1 1 1 1 1 1 1 1 1 1 1 1			1	6: 1: 6	9 10000 8500 8 5500 7 6500 4 9000	4.7 4.8 4.8 4.3 4.1 5.9 5.0 4.1		6 50	4.6	2 .,	22
37 2 3 4 5 6 7	207 80 36 66 68	11 24 25 41 14 24	64 24 11 24 25 41 14 24	64 24 11 24 25 41 14			1	0 0 0			1:	0 1650 950 7 900 2 950 5 900 5 1350 9 950	5 5 5 5 5 5 5 5 5 5 5 5 5 5 5 5 5 5 5	5 1 7 1 1 1 3 3 1	0 80 7 58 8 63 1 8 6 8 7 8 2 77 4 73 9 66	3 4 • · · · · · · · · · · · · · · · · · ·	6	# # # # # # # # # # # # # # # # # # #
10 13 14 15 16 17 18	63 105 32 71 21 24 26 57	19	24 33 7 16 7 8 7	33 7 16 7 8 7							1	0 1200 3 3200 7 3500 6 3500 5 3000 7 3200 7 2900 1 3500	0 5.5 0 6.6 0 6.6 0 6.6 5.6 0 5.6	9	8 15	2 4.	3	* * * * * * * * * * * * * * * * * * *
21 22 23 24 25	53 53 63	19 19 18 19	19 19 18 19	19 19 18							1 1	9 1850 9 1800 7 1850	0 5. 0 5. 0 5.	2 3 5	: ::			

Table 2.—CHARACTERISTICS OF HOUSING UNITS, BY BLOCKS: 1960—Con.

				All housit	ng units	by condi	ion and p	lumbing	ergicius gonosario di ved		Povenie recent		Ocei	ipied hou	sing units			
1011 - I				Sound	Marganes L. Ameliabilità	en de la companya de	Deteri	orating	in a state with a state of the party of the state of the		Ow	mer occupi	ed	Ren	ter occup	ied		1.01
Blocks within census tracts	Total popu- lation	Total	Total	With all plumb- ing facil- ities	Lack- ing some or all facil- ities	Total	With all plumb- ing facil- ities	Lac some facil With flush toilet	or all	Dilap- idated	Total	Average value (dollars)	Average number of rooms	'l'otal	Average con- tract rent (dollars)	Average number of rooms	Occupied by non-white	or more per- sons per room
27 28 29 31 32 33 34 35	50 38 25 48 **299 35 57 *456 30 **116	17 17 10 13 71 12 15 144 8	17 17 10 13 71 12 15 141 8	17 10 10 13 71 12 15 141 8		• • • • • • • • • • • • • • • • • • •		* • • • • • • • • • • • • • • • • • • •	1		17 17 8 12 44 9 15 104 7	18500 16000 22000 21000 26000 38000 38000 14500 32000	55.000.085	1 25 27	121	3.8 3.4.5	* • • • • • • • • • • • • • • • • • • •	12
37 38 39 40 42 43 45 46	73 91 187 1125 125 207 31 74 39 43	20 54 40 43 62 13 18	18 22 51 33 39 62 13 19	18 22 30 39 62 13 19 13	3	2 d 2 d 3 d 4 d 4 d 4 d 4 d 4 d 4 d 4 d 4 d 4	2 3 1	1	1	13 2	170 44 25 34 48 19 11	7500 14500 14500 8500 7000 10500 11000 8500 11000	20144489688 45544444444444	316 9 4 112 17	68 46 77	5.0		444435
47 48 49 53 54 56 57 58	59 44 46 44 33 31 12 48 76 18	14 11 10 8 8 3 12 20	14 11 10 8 8 10 20	14 11 10 8 8 10 20		2	2				14 6 9 10 7 7 11 18	16500 8500 10000 14000 11500 11500 14000 14000	554554 · 444 85454 · 444	2 2				1343
59 60 61 63 64 65 67	97 115 27 43 74 81 68 57 64	28 27 10 14 22 20 16 17	28 27 10 12 22 20 16 17	28 27 10 12 22 20 16 17		2	•••		1		25 27 7 9 19 19 15 14	13000 14000 9500 7000 9000 11500 14000 13500	4.6 5.4 4.4 4.2 4.7 5.1	1 2 2 2 2 2 2 2 2 2 2 2 2 2 2 2 2 2 2 2	* * * * * * * * * * * * * * * * * * *			421354314
38 1 2 3 4 5 6 7 8	4275 60 53 47 54 186 20 38 111 217	1249 19 16 12 22 74 5 13	1235 19 16 12 20 73 5 12 31	1222 17 16 12 20 72 5 12 30 58	13 2	11	10		1 ••• ••• 1	1	1126 16 15 12 16 61 5 10 28 55	20000 19500 13000 39000 26000 22000 17500 26000 21000 22000	5.4 5.9 7.7 6.1 5.0 5.7 5.7	73 ••• 4 8 ••2 21	105	3.8		2
10 11 12 13 14 15 16 17	5 5 6 23 25 35 95	1 2 1 1 1 6 8 7 8	 6 8 6 8	5 7 5 8 26	1	1					2 5 8 23	11500 10000 22000 23000	5.0 4.2 5.9 5.6	1 1				1 2
21 22 24 25 26 27 28 29	19 16 41 45 48 60 114 108 96	7 5 13 14 19 34 39 37	7 5 13 14 14 19 34 39 36	7 5 13 14 14 19 34 39 36		1	14				5 4 13 12 13 18 30 34 32	9000 13000 13500 15500 12000 16000 13500 15500	4.67 4.67 4.69 4.65 5.55 5.55	21	70	4.8		1 1 1 3
31 32 33 34 35 36 37 38 40	76 46 248 136 27 48 8 17 25	21 13 66 42 8 11 3 6	21 13 66 42 8 11	21 13 66 42 8 11			010 010 010 010 010 010 010	*** *** *** *** *** *** *** *** *** **		• • • • • • • • • • • • • • • • • • • •	20 13 61 37 7 11	20000 20000 19500 13500 29000 23000 27000 11500	5.3 5.5 4.9 6.2 6.2 6.8 5.8	33				2 1 6 3
41 42 43 44 45 46	50 69 22 37 27 34 36	11 19 7 11 8 10 8	11 19 7 11 8 10 8	11 18 7 11 8 9	1					***	9 17 7 11 8 10 8	20000 35000 29000 31000 27000 26000 26000	5.6 6.5 5.7 6.1 6.0 5.9 6.3	1 2	***	•••	• • • •	3

Table 2.—CHARACTERISTICS OF HOUSING UNITS, BY BLOCKS: 1960—Con.

			All housir	g units l	y condit	ion and pl	umbing					Occu	pied hous	ing units			
		·	Sound			Deterio	rating			Ow	ner occupie	d	Ren	ter occupi	ed		
Total popu- lation	Total	70-1-1	With all plumb-	Lack- ing some	·	With all plumb-	some	or all	Dilap-	T1	Average	Aver- age num-		con-	Aver- age num-	Occu- pied by	1.01 or more per-
		Total	ing facil- ities	or all facil- ities	Total	ing facil- ities	With flush toilet	No flush toilet		lotai	(dollars)	ber of rooms	I Otal	rent (dollars)	ber of rooms	non- white	sons per room
8 24	3 8	***	•••		• • •	• • •	• • •	•••			19000	4.9		• • •	• • •		•••
89 30 83 15	11	25 11 22	11 22		* * *		• • •	•••	• • • • • • • • • • • • • • • • • • • •	10 20	21000 20000 20000	5.5 5.5	1 2	•••	•••		.2
38 32 59	8 6 16	6	9 6 8	• • •	• • •		• • •	•••	•••	8 6 16		5.1 6.2 5.9	• • •	• • • • • • • • • • • • • • • • • • • •	***		1
35 52	B 18	B 18	8 18					:::		8	34000 36000	6.1			• • • • •		
91 52	26 15	26 15	26 15		• • •				•••	24 15	26000 26000	5.7 5.6	• • •	•••	***	• • • •	2
16 26 22	10 10	10 10	10	:::	:::			•••		10	26000 27000 32000	6.2 5.7 5.8	•••		***		***
15	4						 										•••
28 38	1 1 1	ll 11				•••	•••		• • •	11	27000	5.7 5.5			: :::		1
22	11	117	1 1		• • •	: :::	:::		:::	117	27000 16000	5.9		:			
. 87	23	23	16	3			•••			17	13000	5.1		8:	5.0		. 3
	9 24 29 30 35 32 35 35 35 35 35 35 35 35 35 35 36 36 36 36 36 36 36 36 36 36 36 36 36	8 3 3 8 9 25 30 11 8 32 4 8 9 25 15 4 32 15 8 32 16 5 9 16 0 22 15 15 16 6 26 10 22 17 3 3 8 12 26 10 22 17 3 3 8 12 26 10 22 17 3 3 8 12 26 10 22 17 3 3 8 12 26 10 22 17 3 3 8 12 26 10 27 3 8 12 26 10 27 3 8 12 27 8 12 27 8 12 8 12	Total population	Total population Total Population Total Total Total Total B	Total population Total Dilmb- ing facil- ities Some or all cicl- ities Som	Total papulation Total Ing I	Total population	Total papulation	Total population	Total population	Total population	Total population	Total population	Total population	Total population	Total population Total Total	Total population Total Total Total Total Total

U.S. CENSUS OF HOUSING: 1960

Series HC(3)-151

CITY BLOCKS


Fort Wayne, Ind.

Prepared under the supervision of WAYNE F. DAUGHERTY, Chief Housing Division



U.S. DEPARTMENT OF COMMERCE Luther H. Hodges, Secretary

BUREAU OF THE CENSUS
Richard M. Scammon, Director (From May 1, 1961)
Robert W. Burgess, Director (To March 3, 1961)





BUREAU OF THE CENSUS

RICHARD M. SCAMMON, Director (From May 1, 1961) ROBERT W. BURGESS, Director (To March 3, 1961)

A. Ross Eckler, Deputy Director
Howard C. Grieves, Assistant Director
Conrad Taeuber, Assistant Director
Morris H. Hansen, Assistant Director for Statistical Standards
Charles B. Lawrence, Jr., Assistant Director for Operations
Walter L. Kehres, Assistant Director for Administration
Calvert L. Dedrick, Chief, International Statistical Programs Office
A. W. von Struve, Acting Public Information Officer

Housing Division-

WAYNE F. DAUGHERTY, Chief
DANIEL B. RATHBUN, Assistant Chief
BEULAH WASHABAUGH, Special Assistant
MILTON D. LIEBERMAN, Chief, Coordination and Research

Decennial Operations Division—Glen S. Taylor, Chief Electronic Systems Division—Robert F. Drury, Chief Field Division—Jefferson D. McPike, Chief Geography Division—William T. Fay, Chief Population Division—Howard G. Brunsman, Chief Statistical Methods Division—Joseph Steinberg, Chief

Library of Congress Card Number: A61-9347

SUGGESTED CITATION

U.S. Bureau of the Census. U.S. Consus of Housing: 1960. Vol. III, City Blocks.
Series HC(3), No. 151.
U.S. Government Printing Office, Washington, D.C., 1961.

For sale by the Superintendent of Documents, U.S. Government Printing Office, Washington 25, D.C. or any of the Field Offices of the Department of Commerce - Price 35 cents.

Fort Wayne, Ind.

Table 1.—CHARACTERISTICS OF HOUSING UNITS, FOR THE CITY: 1960

Subject	Number	Percent	Subject	Number	Percent
All housing units	53,002	100,0	Occupied housing units—Con.		
CONDITION AND PLUMBING			COLOR		
Sound With all plumbing facilities Lacking some or all facilities Deteriorating With all plumbing facilities Lacking some or all facilities Uith flush toilet No flush toilet Dilapidated	1,508 6,254 5,217 1,037 943 94	85.7 82.8 2.8 11.8 9.8 2.0 1.8 0.2	White Nonwhite PERSONS PER ROOM 1.00 or less 1.01 or more AVERAGE NUMBER OF ROOMS	47,193 2,956 46,146 4,003	94.1 5.9 92.0 8.0
Occupied housing units	50,149	100.0	Owner occupied	5.6 3.9	•••
TENURE Owner occupied	35,005 15,144	69.8 30.2	Average valuedollarsdollarsdollars	12,600 67	•••

NOTE .-- On the map for Fort Wayne approximately 2,360 blocks are identified.

Table 2.—CHARACTERISTICS OF HOUSING UNITS, BY BLOCKS: 1960

				All housir	ng units	by condit	ion and p	lumbing	managa andara	ilia) er geld fyli			Occi	ipi ed hou	sing units		CANTE AND	
			********	Sound			Deteri	orating	The state of the state of	elemberare hande Who	Ov	ner occupi	ed	Ren	ter occup	ied		1.01
Blocks within census tracts	Total popu- lation	Total	Total	With all plumbing facilities	Lack- ing some or all facil- ities	Total	With all plumb- ing facil- ities	Lack some facil With flush toilet	or all	Dilap- idated	Total	Average value (dollars)	Average number of rooms	Total	Average con- tract rent (dollars)	Average number of rooms	Occu- pied by non- white	or more per- sons per room
1	*3747	1151	1116	1103	13	32	31	1		3	981	13500	5.3	148	76	4.5	1	65
6	9 **55	.,1	• • •	***		• • • •	•••	***	• • •	***	***	• • •	***			***	***	:::
7••• 9•••	4	1	:::	:::		:::	•••	***	***	***	***	• • •	***		:::	***	***	
10	91	28	28	28	• • •	• • •			***	•••	22 36	14000 15000	5.6 5.6	5		5.2 4.7	• • •	1
11	136 136	43 42	42 42	42 42	***	1	1	***	***	• • • •	40	17500	5+6	2		• • •	•••	240
13	108 117	32 32	32 32	32 32	• • • •	***	***	***	***	:::	29 30	18500 21000	5.7 6.0	3	***	***	:::	1
15	75	27 24	27	27	•••	• • •	•••	•••		•••	26 19	21000 13000	5.5 5.3	•••	56	4.6		***
16.4.	83 4	1	24	23		• • • •	• • • •	***	***	***	***	***		• • •	•••	***		***
20	98 85	31 31	30 27	30 25	***	1 2	1 2	***	***	***2	31 26	15000 16500	5•2 5•5	2		***	**1	1
22	183	63	63	63	•••	• • •	• • •	4,,,	• • •	•••	58		5+0 4+9	4		***	:::	1
23 24	190 47	51 13	51 13	51 13	* * *	• • •	:::	:::	***	***	46 11	16000	6.7	Ź		•••		***
25 26	77 72	23 23	23 23	23 23	•••			***	***	:::	22 18	13500 10500	4.9 5.0	1 5	76	4.2	- :::	1
27	141	40	37	36	1	3	.2	. 1.	•••	.,,	33	10000	5•2 5•3	6		4 • 5	•••	3
28 29	59 87	15 23	15 22	15 22		1	''i	***	* * *		15 21	12000	4.9	1		***		
30···	124 188	35 54	35 54	35		• • •		•••	***	:::	34 45	15500 14000	5•1 5•1	'''	89	4.6		
32	154	49	45	54 43	2	4	4	•••	***	•••	41	13500	5.2 5.2	7 2		3.1	***	1
33	66 164	22 45	22 45	22 45		***	:::	• • •	***	***	20 35	11500	4.9	10	67	4.6		
35 36	133 171	33 51	32 48	32 48	• • •	1 3	1 3	• • •	***	***	33 39		5•2 5•2	12		5.0	***	1 7
37	153	47	45	45	• • •	2	2	•••	•••	.,,	38		5 • 6	7		5.3		2
38.,, 39	30 64	12 20	12 20	12	• • •	• • • •	***	444		• • • •	12 19		5.0 5.1			***	• • •	• • • •
40	63	20	20	20 20	***	• • • • • • • • • • • • • • • • • • • •	•••	• • •	•••	• • •	17	12500	5.0 5.1	3		3.4		
41	48 60	21 21	20 21	20 21	***	1	1	• • • •			15 20	11500	5.4	•••	•••	• • • •	:::	• • •
44	34	13	13	13				• • •	•••		36	9500 10000	5.5 5.4	1 7	70	4.9		***
45	139	43 36	38 33	36 33	2	5 3	5		• • • •	• • • •	25	11009	4.8	9	81	4 · 6	• • • •	
46	37	17	15	15	•••	2	2	• • •	***	•••	11			۰				
47··· 48··	46 40	16 18	15 18	15 18	• • •	1		***	•••		16		5.5	6		4.5		
49	34	16	16	15	1 4	• • •		• • •	***	• • • •	10	11000	5.6		96 57	3.7		
50	40	17	15	11	4	2	2	•••	•••	•••	, ,,	12000	-,0					
2	**1953 **1953	• • •	***	:::		•••	•••	:::	•••	:::		:::	:::		1:::	:::	:::	***
3	#4560	1474	1456	1441	15	11	11	•••	•••	7					78	4.6	1 '	
2.,.	*59 75	17 25	17 25	17 25		• • • • • • • • • • • • • • • • • • • •	•••		• • • •		17	26000 19500						

Table 2.—CHARACTERISTICS OF HOUSING UNITS, BY BLOCKS: 1960—Con.

		·		All housin	g units l	by condit	ion and p	lumbing					Осси	pied hou	sing units	*****		arian anno
				Sound			Deterio	orating			Ow	ner occupio	d	Ren	ter occupi	ed	1	1.01
Blocks within census tracts	Total popu- lation	Total	Total	With all plumbing facilities	Lack- ing some or all facil- ities	Total	With all plumb- ing facil- ities	Lack some facili With flush	or all	Dilap- idated	Total	Average value (dollars)	Average num- ber of rooms	Total	Average con- tract rent (dollars)	Average number of rooms	Occu- pied by non- white	or more per some per
4 5 6 7 8 9 10 11 12	51 61 82 86 93 96 98 109 101 108	19 19 29 25 41 26 33 31 29	19 19 29 35 40 26 34 33 29	19 19 29 33 36 26 34 33 31 29	2 4			toilet	toilet		17 19 26 27 22 19 31 28 28 24	29000 22000 15500 12500 14000 13500 14000 12500 12500	8.0 7.6 6.6 5.8 5.5 6.4 5.7 6.3 6.0 6.5	1 3 8 18 5 3 5	76	3.9 3.8 4.2	0 7 8 0 8 9 0 8 0 0 8 0 0 9 0 0 9 0 0 9 0 0 9 0 0 9 0	
15 16 17 20 21 22 23 24	75 40 3 27 15 56 112 55	27 17 2 10 6 20 38 18	27 16 10 6 20 38 18	26 15 10 60 20 36 18	1	1	1	•••	•••		21 8 4 10 22 11	13500 13500 12000 10500 9500 9500	5.8 6.8 5.3 5.6 5.5 6.0	5 9 2 2 8 12	74 63 60 60 72 73	4.6 2.6 4.6 4.1 4.0 4.0		
25 26 27 28 30 31 32 33	106 115 127 78 69 29 53 44 61	36 37 35 25 22 10 16 14	35 27 25 22 10 16 14	27 25 21 10 16 14 18	1	2	•••	0 0 0 0 0 0 0 0 0 0 0 0 0 0 0 0 0 0 0			31 30 13 21 17 10 14 13 17	11000 14000 12000 15500 25000 24000 20000	5.5 5.8 6.7 6.4 6.6 7.9 7.2 6.7		68	5.66		
35 36 37 38 40 41 42 43	**67 360 83 48 32 79 83 81	15 15 16 22 18 12 12 24 30	15 18 21 18 13 13 14 24 24	15 18 21 18 13 21 24		1	1	* 7 d * 0 d 0 d * 0 d * 0 d * 0 d * 0 d * 0 d * 0 d 0 d 0 d 0 d 0 d 0 d 0 d 0 d 0 d 0 d		• • •	15 14 18 20 13 12 19 16 20	19000 24000 18500 20000 27000 14500 13000			78	6.		
45 46 47 48 50 51 53	110 107 107 *78 108 74 89 71 59	33 26 4 26 28 28	7 36 3 33 6 25 1 40 28 28 28 28 28 28	36 31 24 40 27 28 25	1	1	1				25 25 25 17 29 17 24 21 12	10500 10000 7 9500 11500 10500 13000	5.6 6.1 5.2 5.3 4.6 6.0	1:	65 9 80 2 61 7 64	3.1 3.1 4.1 4.1 4.1	9	
55 56 57 58 60 61 62 64	78 77 77 43 70 39 53 63 42 48	22	3 23 4 24 4 14 8 18 2 11 4 13 9 13	24 14 18 18 11 11 17					• • • •		10	18500 17500 5 25000 7 19500 1 14500 1 18500	6.4		5 8 ¹ 4 1 2 4 1	5.	6	
65 66	61 27					1									2 ::			• • •
1 2 3 4 5 6 8	207 52 33 53 71 28	7	2 70 6 16 2 17 7 17 0 20 2 17 4 • • • • • • • • • • • • • • • • • • •	0 69 16 12 17 17 17 20 20 12							1 5	7 14500 4 16000 5 21000 7 14500 8 12500	5.4 0 6.6 0 5.9 0 6.2 0 5.9 0 6.2	1	1 10 2 · · · · · · · · · · · · · · · · · · ·	5 5 6	7	
10 12 13 14 15 16 19	57 57 62 99 85 55 36	2 2 3 3 3 1 1 1 5 5	3 2 2 2 3 3 5 1 5 1 5 5	20 22 22 33 35 36 36 36 36 36 36 36 36 36 36 36 36 36			2				1 1 2 1 1 1 1 1 1 1 1	7 11500 2 12000 3 10000 9500 2 9500 0 1200 0 900 5 1150	5.6 5.6 5.6 5.6 5.6 5.6 5.6 5.6 5.6 5.6	1 1 1 1 1 1 1 1 1 1 1 1 1 1 1 1 1 1 1	8 6 9 10 5 6 2 • •	56 4. 58 3. 8 3.	3	
20 21 22	110	5 4	7 4		7)		• • •	1	• • • • •	• •	• 1		0 5.	9 2	9 6	5 3	•4	1 1 1 1 1 1 1 1 1 1 1 1 1 1 1 1 1 1 1 1

Fort Wayne, Ind.

Table 2.—CHARACTERISTICS OF HOUSING UNITS, BY BLOCKS: 1960—Con.

				All housir	g units l	y condit	ion and pl						т	•	sing units			
Blocks within census tracts	Total popu- lation	Total	T1	Sound With all plumb-	Lack- ing some	Total	Deterio With all plumb-	rating Lack some of	r all	Dilap- idated	Ow Total	Average	Aver- age num- ber	Ren Total	Average con- tract	Aver- age num- ber	Occu- pied by non-	1.01 or more per- sons
			Total	ing facil- ities	or all facil- ities	Lotat	ing facil- ities	With flush toilet	No flush toilet			(dollars)	of rooms	-	rent (dollars)	of rooms	white	per room
23 24 25 26 29 30 32	8 4 4 9 9 2 9 5 4 4 4 9 4 4 9 4	35 37 34 30 28 21 17 13 14 28	35 35 36 28 21 17 13 14 28	35 35 34 30 28 21 17 13 14 28		2.	2		•••	•••	16 13 12 20 18 15 11 14 28	13000 13000 12500 16000 15500	6 4 4 9 9 5 6 5 5 5 5 5 5 6 6 5 5 6 6 5 6 6 5 6 6 5 6 6 5 6 6 5 6 6 5 6 6 5 6 6 5 6 6 5 6 6 5 6 6 5 6 6 5 6 6 5 6 6 5 6 6 5 6 5 6 6 5 6 6 5 6 6 5 6 6 5 6 6 5 6 6 5 6 6 5 6 6 5 6 6 5 6 6 5 6 5 6 6 5 6 6 5 6 6 5 6 6 5 6 6 5 6 6 5 6 6 5 6 6 5 6 6 5 6 6 5 6 5 6 6 5 6 6 5 6 6 5 6 6 5 6 6 5 6 6 5 6 6 5 6 6 5 6 6 5 6 6 5 6 5 6 5 6 6 5 6 6 5 6 6 5 6 6 5 6 6 5 6 6 5 6 6 5 6 6 5 6 6 5 6 6 5 6 5 6 6 6 5 6 6 6 5 6 6 6 5 6 6 6 5 6 6 6 5 6 6 6 5 6 6 6 5 6 6 6 5 6	18 20 17 18 8 2 2	67 113 73 95	3.9 3.6 4.4 3.4 4.6	1	
34 35 36 37 40 41 42	86 65 67 126 39 105 100 113 151	29 20 22 38 17 41 39 52 73	20 20 33 17 41 33 52 73	69	5	2 4 ••• 6	2 4	1	0 0 0 0 0 0 0 0 0 0 0 0 0 0 0 0 0 0 0	1	27 17 18 24 9 15 16 15 26	12000 14500 11000 10500 10500 13500	5.6 5.9 5.8 6.2 6.0 5.7 6.4 5.8 5.8	26 26 32 44	83 135 81 75 75	2.6 3.7 3.5 3.4 3.3	1	
49 50 51 52 54 55	58 82 104 129 46 26	17 29 39 43 13 5	29 39 43	39 43	•••	2	•••	• • •	* * * * * * * * * * * * * * * * * * *		15 27 32 42 5	13500 13500 15000 15500	5.8		3			
5 3 4 5 7 8 10	39 30 11 129	18 11 10 12 40	20 19 16 11 10 10 3	20 19 16 10 10	1	95	2 1 2 2 2 2 2 2 2	•••			805 19 17 17 17 18 18 18 18 18 18 18 18 18 18 18 18 18	15500 13500 22000 25000 17000 2 15500	5.8 4.8 5.2 6.7 5.7 5.2		2	6 3.	5	
15 17 21 22 23 24 26 29	66 84 36 26 17 40 16	28 11 12 13 14 15 16 17	3 22 1 10 5 1 5 1 5 1	10 10 10 10 10 10 10 10 10 10 10 10 10 1	3		2 2 2		•		1	7 11500 0 15500 5 2500 3 2600 5 1350 6 1400	5.6	2	1 2			
31*** 32*** 33*** 35*** 36*** 37*** 40**	55 56 57 59	2 2 2 2 2 2 2 2 2 2 2 2 2 2 2 2 2 2 2	7 2 1 1 4 4 2 1 2 2 1 2 2 1 2 6 1	7 2 2 1 2 2 1 2 2 1 2 2 1 2 2 1 2 2 1 2 2 1 2 2 1 1 2 2 1 1 2 2 1 1 2 2 1 1 2 2 1 1 2 2 1 1 2 2 1 1 2 2 1 1 1 2 2 1	7 3 1 1 2 7		2				1 1 1 2	1 1550 5 1 700 5 1200	6. 6. 6. 5. 6. 5. 6. 5.	2 1 4 5	6 6 6 6 6 6 6 6 6 6 6 6 6 6 6 6 6 6 6	8 4.	2 7	
41 · · · · 42 · · · · 44 · · · · 45 · · · · 48 · · · · 49 · · · · 50 · · · · 52 · · · · 53 · · ·	34 4 3 6 9 18 30 17 8	1 1 1 1 1 7 2 3 5 5 6 4 6 3	3 1 9 1 5 1 7 9 2 8 5 0 14 2 6	3 1 9 1 2 1 4 2 8 5 8 14	3 7 2 4 4 4 6 6	1	3 1 5 2 2 2	3	4		1 1 2 2 4 2	7 650 9 700 4 9 750 5 650 4 1000 2 1000 5	0 6 6 6 5 5 5 5 5 5 5 5 5 5 5 5 5 5 5 5	3 2 5 7 11 9	4	2 3	6 3 6 5 2 1	
60 61 62 63 64 65 66 68	23 6 11 22 5	8 1 9 4 9 7 4 2 8 4 3 8	9 1 4 4 4 6 4 4 2 6 4 7 2 9	5 1 1 4 7 6 4 2 5 4 1 6	5 7 4 3 1 8	1	1 9 9	2	1	1	1 4	5 950 17 850 19 900 13 750 18 1050 15 850	0 4 0 5 0 5 0 6 0 7	9 7 5 4 8	6 18 5 14 30	71 4 53 5 57 5 59 3 57 2	2	
6	24 **5 **2	6 4 3 7 8 2 0 • • • • • • • • • • • • • • • • • • •	11 2 78 7 21 2 24 2 12 1	7 3 2 7 10 1 12 2 2 2	2 1 8	5 1 2 •	4 6 1 2	2			1	11 750 17 650 19 750 12 800 17 850 12 1000 13 1050 14 800	00 5 00 5 00 5 00 5	4 7 4 .6 .5	19 21 8 	48 4 63 5 60 3 63 4 71 3	0	

Table 2.—CHARACTERISTICS OF HOUSING UNITS, BY BLOCKS: 1960—Con.

				Aì	l housin	g units l	by conditi	on and p	lumbing						Occ	upied ho	using uni	18			nous.
					ound				orating				Ow	ner occup	ed	Re	nter occi	pied		1)1
Blocks within census tracts	Total popu- lation	Total	То	otal F	With all blumb- ing facil- ities	Lack- ing some or all facil- ities	Total	With all plumbing facilities	some fac With flush	cking e or all ilities No flus	ida o	lap- ited	Total	Average value (dollars)	Average num- ber of rooms	Total	Average contract rent (dollar	nui be	m bi	d m	r ore ore ors er orn
9 10 11 12 13 14 17 18	92 144 *319 70 67 68 65 59 77	9 3 2 1	3 3 1 3 0 0 6 6 8 8 6 6 8	21 41 81 32 30 16 18 20 28 12	21 36 80 31 27 16 13 20 28	5 1 3 5	8 2 10 1	8 2 9 1 1 4 4 4 4 4 6		1	GL	1	15 23 61 6 11 9 12 12 13		5.5	3 2 2 3 1 1 1 1 3 3 4 1 1 1 1 1 1 1 1 1 1 1 1	7 8 8 0 .6 5 4 .1 14	50 56 55 70 53 58 65	4.7 4.9 3.6 3.3		1192127132
20 21 22 23 24 25 26 27 28 29	19 218 238 141 69 55 82 65 43		6 8 79 18 18 20 27 20 16	62 64 34 14 8 13	60 63 34 14 8 13 11 61	2	5 15 13 4 9 12 7	13		1 3	• • • • • • • • • • • • • • • • • • • •	1 3 7	5 39 50 28 11 8 12 13 7	650 900 900 900 750 600 700	5. 6. 6. 8. 5. 5. 5. 5. 5. 5. 5. 5. 5. 5. 5. 5. 5.	694019598	23 23 18 7 9 14 5 7	62 58 64 68 53 58 55 58	3.9 4.2 3.9 4.0 4.2 4.6 5.6 4.1	***	3 2 31
30 31 32 33 34 35 36 40	*70 75 44 95 54 62 174	5 7 4 7 7	26 31 17 47 27 27 31 52	10 14 11 46 20 22 11 14 5	10 12 95 45 17 22 11	2	10	77 29 20 2	9	5 2 1		31 10 3	77 44 5 10 11 11 12	850 7700 650	5.00 5.00 6.00 5.00 5.00 5.00 5.00 5.00	2 2	18 28 32 25 14	54 97 59 67 57 50 63 88 53	4.0 3.8 3.1 3.1 3.1 3.1 3.1 4.4		1
42 43			24	2	• • • •					2		3	i				5	54	6.0		**
1 2 3 4 5 6 9	14 14 17 21 22 3	27 6 5 4 6 5 0	78 12 62 44 69 68 11 13	1317 12 61 43 69 66 11 12	1305 12 55 41 66 66	5	2	2	2	26	6	74	5 5	3 115 6 130 6 110 9 105 8 90 2 90	500 4 500 5 500 4 500 4 500 4	. 1	149 148 10 13 25 5	71 90 68 79 54 73	4.3 4.3 3.9 5.15 4.4 5.2 4.2	1	***
10 11 13 14 15 16 17 18	9 14 13 5 5 7		18 42 43 43 43 43 43 43 43 43 43 43 43 43 43	18 42 41 20 18 24 12 15 28	1	8 2 1 0 6 4	2	1	1	1		1	3 3 1 1 2 2 1 1 1	5 100 1 100 3 90 6 110 6 95 2 120 0 115 4 115	000 4 0000 4 0000 5 000 5 000 5	.7 .8 .8 .9 .0 .7	2 2 2 1 4	65	4 1 4 4 4 4 4 4 4 4 4 4 4 4 4 4 4 4 4 4	* * * * * * * * * * * * * * * * * * *	1 + 2
20 21 22 23 24 25 26 27 28		68 96 12 14 14 15 17 17 13 19 2	23 29 18 13 15 20 19 21 29 37	21 27 18 13 14 20 19 27 36	2 1 1 2 1 1 2 1 2 1 2 1 2 1 2 1 2 1 2 1			i	1 2 2					.7 120 .0 125 .0 110 .3 105 .7 110 .6 95 .5 130 .22 85	000 6 000 5 000 6 000 6 000 6 000 6	5.6 5.9 5.9 5.5 5.3 1.9 5.0	8 12 8 2 2 3 4 7 8	66 57 65 68 69	4.1 4.5 4.0 4.1 3.8	1 0 0 0 1 0	
30 31 32 33 35 36 37 38	**1	74 68 74 90 05 74 62 44 60 50	27 29 27 32 30 23 19 20	24 27 27 32 13 13 15	5	26 52 11 13	:: :		3 2 11 10 2 1	• • • • • • • • • • • • • • • • • • • •		•••	8	22 10: 24 11: 21 10: 11 8: 5 13 10: 14 12: 16 10	500 500 500 500 500 500 500	5.5 4.9 5.5 6.1 6.3 5.6 5.4 6.1 5.9	3 10 17 15 5 6 3	67 71 67 76 60 60	4.6 4.0 3.8 4.7 4.8	* * * * * * * * * * * * * * * * * * *	
40. 41. 42. 43. 44. 45. 46. 47.		57 51 37 70 53 60 72 83 85 79	20 16 17 27 17 18 24 23 29 23	11 11 11 11 11 11 11 11 11 11 11 11 11	4 1 3 6 6 6 4 3 2	10 13 16 16 14 13	1	7 6 14 1 2 7 10 11	7 2 5 14 1 2 6 10 11 12	1		••	3	15 12 12 9 14 9 17 10 17 11 17 9 18 11 19 8	500 500 500 500	5.1 5.9 5.7 5.6 5.8 6.4 6.0 5.9 5.9	1 4 11 6 5	67 65 71 74 64	4.5 4.1 4.1 4.5 4.5		
50. 51.		35 169 39	15 60 15		1 5	35		3 24 5	3 21 5	3	•••		1 4	30 8	000 500	5.6 5.6 5.3	26 6	58 63			

Fort Wayne, Ind.

Table 2.—CHARACTERISTICS OF HOUSING UNITS, BY BLOCKS: 1960—Con.

**********				All housi	ng units	by condit	ion and r	dumbine	en Frenzon Sundênso			AVE, L. C. CONTROL	managagan Oga	mial bar	sing units	Samuel Control		
ĺ			ļ	Sound	ng unita	by Contain		orating		·	Ov	ner occupi			ising units			
Blocks within census tracts	Total popu- lation	Total	Total	With all plumb- ing facil- ities	Lack- ing some or all lacil- ities	Total	With all plumb- ing facil- ities	some	king or all lities No flush toilet	Dilap- idated	Total	Average value (dollars)	Aver- age num- ber of rooms	Total	Average con- tract rent (dollars)	Aver- age num- her of rooms	Occupied by non- white	1.01 or more per- sons per room
53 54 56 57 58 59 60 61 62 63	50 28 33 *72 49 45 93 77 125	18 11 22 20 8 44 32 44 24	7 10 5 33 22 5 15 18 13	7 10 5 3 13 2 5 15 18 12	 	7 163 73 37 37 125 5	7 10 10 5 26 14 5	3 3 11 4 1	1 000 1 000 000	4	11 10 7 10 13 5 7 16 20 17	9500 8000 7000 8500 7000 8500 9000	5.5 4.9 5.4 5.3 5.9 6.3 5.5 5.7	7 13 10 6 3 35 13 20 7	52 89	3.7 4.3 4.3 3.7 4.7 4.7		2 5 5 5 2 2
64 65 66 67 71 72	68 70 54 67 67 65 57	22 24 19 19 18 15	17 14 14 17 16 13	17 14 14 17 15 12	1	4 4 8 2 3 4	44 82 2	. 1	3 2	1 4 2	14 15 18 14 16 12	10000 9000 10500 11500 12000 10500 22000	5.5 6.0 6.0 6.0 6.1	8 7 5 4 3 6	59 64 62 72	4.4 4.1 3.8 4.7		1 2 1 2 1 1 2 1 1 1 1 1 1 1 1 1 1 1 1 1
6	*5705 86 3 8 3 81 33 16 5	1697 33 2 3 2 20 8 3 1	1655 28 20 8	1630 23 20 8	25	30	26	3 	1	12 2	1445 28 20 8	12500 7500 14000 13000	5.5 4 5.0 4 5.0 4 5.0	209	76 62	4.0	* * * * * * * * * * * * * * * * * * *	137
15 16 17 18 19 20 21 22 23	51 59 39 111 82 68 109 67 29	6 14 12 26 18 16 31 17 6	6 14 12 26 18 16 31 17 6	6 14 12 26 18 16 31 17 6		0 0 0 0 0 0 0 0 0 0 0 0 0 0 0 0 0 0 0			0 0 0 0 0 0 0 0 0 0 0 0 0 0 0	* * * * * * * * * * * * * * * * * * *	4 12 10 24 17 15 28 17 6	14000 16000 17500 12500 13000 14500 15500	5.56 5.81 5.11 5.13 5.13	22	0 0 0 0 0 0 0 0 0 0 0 0 0 0 0 0 0 0	0 0 0 0 0 0 0 0 0 0 0 0 0 0 0 0 0 0 0 0		122542242
25 26 27 28 29 30 31 32 34	162 111 18 47 61 83 27 186 **61	47 33 7 18 22 23 10 62 14 20	45 31 7 18 21 23 10 62 14 20	45 30 18 18 22 9 59 14 20	1 1 2 3 1 1 3	22	2 2			1	34 27 4 16 17 19 5 55 13	11000 9000 10000 10000 10000 9500 10000 13000	5.1 4.8 5.0 5.1 5.1 5.1 5.2	LSANNASTA	106	3.7 4.4 4.4 4.9	0 7 0	
35 37 38 40 41 42 43 45	61 62 65 74 98 142 103 108 9	18 16 18 18 27 37 25 30 4	18 16 18 18 27 37 25 30	18 16 18 18 27 37 25 29	1		0 0 0 0 0 0				16 14 17 18 27 33 23 27	13500 15500 13000 12000 12500 12500 13500 13000	5.5 5.6 4.9 5.1 4.8 5.2 5.3	422	**************************************		* * * * * * * * * * * * * * * * * * *	23424
50 51 52 53 55 56 57 58 59	18 27 67 50 34 47 94 69	10 23 17 12 17 13 27 21	22 17 12 17 13 27 21	21 17 12 17 13 27 21	1	1	1 1 1 1 1 1 1 1 1 1 1 1 1 1 1 1 1 1 1 1			***	10 20 11 10 16 10 26 20	10500 10500 10000 10000 10500 10500 13500 14000	55.55.60.5 55.60.5 55.60.5 55.60.5	200 1115 111	70	3.7	* * * * * * * * * * * * * * * * * * *	2
60 61 62 63 65 66 67 68	138 83 43 43 29 48 17 64 75	39 23 11 13 7 13 4 19 20 18	39 23 11 13 4 11 19 20 18	39 23 11 13 4 11 19 20 18				0 0 0 0 0 0 0 0 0 0 0 0 0 0 0 0 0 0 0	4 0 0	3 2	39 22 11 9 7 10 18 19	15000 13000 14000 17000 11500 9000 14000 16000 14500	5.0 5.9 5.4 5.0 5.0 4.7 5.1	1 3 2 1 1 2			4 6 0 0 0 0 0 1 0 0 0 0 0 0 0 0 0 0 0 0 0	4 3 1 3 1
70 71 72 73 74 76 77	47 61 76 38 77 91 42 67	20 25 10 25 29 14 16	20 20 25 8 25 26 13 14 8	20 20 25 8 24 26 13	1	1 3 1 2	2 1 2		4 0 0 4 0 6 0 9	1	9 14 16 7 13 20 12 13	9000 10000 10500 12500 8500 8500 8500 8500	5.7 5.8 6.1 5.5 5.8 5.8 5.8	9 6 7 8 8 2 5	73 72 65 61 71	4.0 4.3 4.1 4.7 4.8		1 1 4 1

Table 2.—CHARACTERISTICS OF HOUSING UNITS, BY BLOCKS: 1960—Con.

T				All housin	ig units l	y condit	ion and pl	lumbing					Occu	pied hou	sing units			egyedeniyabir.
n	ļ			Sound			Deterio	orating			Ow.	ner occupi	ed	Ren	iter occup	ied		1.01
Blocks within census tracts	Total popu- lation	Total	Total	With all plumb- ing	Lack- ing some or all	Total	With all plumb- ing	Lack some facili	or all ties	Dilap- idated	Total	Average yalue	Aver- age num- ber	Total	Average con- tract	Aver- age num- ber	Occu- pied by non-	per- per- or
				facil- ities	facil- ities		facil- ities	With flush toilet	No flush toilet		1	(dollars)	of rooms	Troppers recorded disappears	rent (dollars)	of rooms	white	room
79 80 81 82 83 84 85 86	64 **63 84 49 65 83 37 61 55	19 17 29 17 21 24 11 18 20	20	19 17 29 17 21 24 11 18 20			2				18 16 26 17 17 24 11 16 20	16000 13000 14000 15000 14000 13000	5.5 5.7 5.4 5.3	1		**************************************	0 0	1 1 2 2 2 2 2 2 2 2 2 2 2 2 2 2 2 2 2 2
89 90 91 92 93 94 95 96	62 63 53 14 35 19 56 58 50 52	15 17 14 5 10 5 20 20 19	14 2 9 5 19 20	19	1	2		•••	• • • • • • • • • • • • • • • • • • • •	1	13 13 5 4 8 8 5 15 18 16	8500 12000 9000 8500 13000 14000	5.0 5.4 5.5 6.0 5.1 5.0 5.3	1 4 4 5 5 5 5 5 5 5 5 5 5 5 5 5 5 5 5 5	67	5.1		1
99 100 101 102 103 104	86 43 66 88 67 44 91	25 14 23 30 14 29	14 22 20 27	22 20 26 14	1	3	3 2		•••	***	25 14 20 16 15 10	15000 10000 9500	5.6 5.4 6.1 5.5	1	5 6:	5 · 6		1
9 1 2 3 4 5 6 7 8	*3619 42 183 97 38 70 70 68 113	16 60 31 20 21	15 16 17 17 17 17 17 17 17 20 20 21 13 13	15 61 31 17 20 19 12 27	3	141	1 1 1		0 0 0 0 0 0 0 0 0 0 0 0 0 0 0 0 0 0 0	32	12	8000 8500 10500 11000 11000 8500 9500	5.7 4.7 5.3 4.6 5.4 4.6 5.6 5.0	1	9 6	5 4		3 1 2 3
12 14 15 16 17 18 20 21	**87 81 69 58 43 62 62 85	200	23 23 20 20 20 20 20 20 20 20 20 20 20 20 20	20 14 20 24 31 26	1 1		2				18 20 11 10 11	8000 9000 11000 10000 9 9500 4 8500	5.3 4.8 5.4 5.3 5.7 5.7 5.0	1 1	5 6 4	5.	0	
23 24 25 26 27 28 29 31	165 53 61 199 81	6. 2. 6. 3. 2. 2. 1.	3 6: 0 1: 4 2: 1 4: 0 2: 5 2: 1 2:	1 60 12 1 24 1 4 7 2 ⁷ 1 2 19 1 2 19	1					1.	50 11 11 12 11 11 11 11 11 11 11 11 11 11	900 4 800 6 1000 7 900 7 700 0 950 3 750 4 1000	5.0 5.1 5.8 5.9 5.9 5.9 5.9 5.9 5.9	2	3 6 6 6 0 4 2 6	5 5 4 4 5 5 5 7 4 4 6 7 4 6 7 7 4 6 7 7 9 9 9 9 9 9 9 9 9 9 9 9 9 9 9 9 9	2 8 7 7	2 0 0 0 0 1
33 34 35 36 37 38 40 41	75 74 131 82 98 96 115	2 2 4 2 2 3 3 3 1	20 21 7 5 6 6 10 22 20 6 6	3 23 1 4 5 16 5 29 7 1	1	1	6 7 0 10 3 7	5	2		1 1 3 2 1 1 2 2 1 2 2 1 2 1 2 2 1	5 800 4 800 6 700 9 800 8 700 4 600	5.5 5.5 5.5 5.5 5.5 5.5 5.5 5.5 5.5 5.5		8 5 8 5 8 6 6 5 10 5	5 4 4 6 6 6 6 6 6 6 6 6 6 6 6 6 6 6 6 6	8 6 6 8 6 8 6 8 6 8 6 8 8 6 8 8 8 8 8 8	
43 44 45 46 47 48	**7; 46 22	2 3 1 2 5 8	9 1	6 1 3 5	6 7 5		2	2			2	700 0 650 5 2 • 2 • 600 4	0 5 d	2 5 8	9 1	51 4	1	
10 2 3 4 5 6 7 8	3 8 3 3 6 *7	1 1 2 6 2 3 1	6 7 9 4 8 1 7 1 7	8 6 2 2 6 5 1 7 4	8	1 1 1 1	8 0 7 2 0 2	8 0 6 8 8 9	4		1 1 2 1 1 1 1 1 1 1 1 1 1 1 1 1 1 1 1 1	5 750 7 750 5 800 5 500 6 750 8 700 3 800 7 650 9 950 2 700	5. 0 5. 0 5. 0 5. 0 5.	9 2 8 8 7 7 7	6 9 2 8 7 14	64 4 53 4 52 3 52 4 51 3	.3	***

Fort Wayne, Ind.

Table 2.—CHARACTERISTICS OF HOUSING UNITS, BY BLOCKS: 1960—Con.

	I	- New York	uponueco o dilita	All housin	ng Units	by condit	ion and nl	umbing					Occi	ipied hou	sing units			
			<u> </u>	Sound	ig Cilita		Deterio		.,,		Ov	ner occupi	ed	Rei	iter occup	ied		1.01
Blocks within census tracts	Total popu- lation	Total	Total	With all plumb- ing facil-	Lack- ing some or all facil-	Total	With all plumb- ing facil-	Lack some facili	or all ties No	Dilap- idated	Total	Average value (dollars)	Aver- age num- ber of	Total	Average con- tract rent (dollars)	Aver- age num- ber of	Oceu- pied by non- white	or more per- sons per room
10	64	19	14	ities	ities	5	ities 5	flush toilet	flush toilet	•••	7	7000			81		1	3
11 13 14 15 16 17 18 19	*85 144 14 *254 121 22 17 29	37 44 86 43 7 40 5	2 62 23 5	33 2 61 23 5	1	8 11 6 24 20 2 4 2		32-132	0 0 0 0 0 0 0 0 0 0 0 0 0 0 0 0 0 0 0			8500	5.9 6.1 6.0 6.0	11 6 21	59 53 150 47	3.5 3.2 4.2 4.4	1	4
22 23 24 25 26 27 28 29 31	37 67 29 30 137 39 247 65 79	17 26 17 17 45 21 84 24 28	19 16 15 43 21 80 17	18 13 14 18 18 18 18	1 3 1 2	7	7 1 2 4 4 4		***		26 10 47 14	8500 8500 8500 8500 8500 8500 8500	5.3 6.1 5.3 6.1 5.0 6.1	1 1 1 1 1 1 1 1 1 1 1 1 1 1 1 1 1 1 1 1	5 69 5 52 5 73 1 62 6 65 7 65	3 4 - 8 3 - 4 - 8 3 - 4 - 8 4 - 8		4
32 33 34 35 36 37 38	110 80 6 33 30 36 5	27 4 11 11 12	1 1 1 1 2 1 1 2 1 1 1 1 1 1 1 1 1 1 1 1	2 23		2	2	0 1 1 0 1 0 0 1 0 0 1 0 0 1 0				7 650 6 850 8 850	5.4 0 4.5 0 6.5 5.6	7 5 8	4 5 6	9 4.4		• • • • • • • • • • • • • • • • • • • •
11 2 3 4 5 6 7	134 104 **130 *84 154 44	36 106 26 46	1 · · · · · · · · · · · · · · · · · · ·	1 2 7 7 6 2 3	7 12	10	19	10			7 1	5 500 5 500 9 900 1 1050	5.00 5.00 5.00 5.00 5.00 5.00 5.00 5.00	5 1 1 1 6 2 7 7 8 2	9 4 5 6 6 6 6 5 5	3 5.1 8 3.1 4 3.1 6 3.1	5 5 6 8	
10	75 103 **55 **96 **56 **10	5 3 4 6 6 6 7 7 7 7 5 5 5 5 5 6 6 6 6 6 6 6 6	1 2 3 3 4 6 5 6 6 6 8	2 2 2 2 2 2 2 2 2 2 2 2 2 2 2 2 2 2 2	5 2 2 2 2 2 2 2 1	1 1 1 1 1 1 1 1 1 1 1 1 1 1 1 1 1 1 1 1	B 1 1 1 6	2			1	6 1400 9 1500 7 1250 5 0 950 4 0 1250	0 5 7 4 5	4 1 1 1 1 1 1 1 1 1 1 1 1 1 1 1 1 1 1 1	51 7 19 5 54 6 57 5 58 5 53 7	8 3. 69 2. 32 2. 35 2. 37 2. 37 2. 37 2. 37 2. 37 3.	45 B 5 O 5 7 6	21
20 · · · · 21 · · · · 22 · · · · 25 · · · · 26 · · · · 27 · · · 28 · · · 29 · · · ·	5: 8: 9: 1: 9: 9: 8: 37	2 5 5 5 4 7 4 6 3 3 1 4 4 4 4 4 4 4 4 4 4 4 4 4 4 4 4 4	8 2 4 4 4 5 5 5 5 6	2 1 4 4 6 4 17 3 10 3 14 2 16 17	9 11 66 60 9	5	8 5 6 5 7 7 7 7 7 7 7 7 7 7 7 7 7 7 7 7 7	6			2	6 1550 5 950 6 2300 2 1050 0 1050 6 950 8 80	00 50 00 10 00 5 00 5 00 5	9	35 25 27 27 22 20 29 26	59 3. 59 3. 54 3. 55 4. 557 3. 666 4. 680 3.	7 3 2 3 8 8	1
31 32 33 34 36 37 41	**6 5 8 1 1 **12 111 111	4 1 2 2 7 3 4 2 7 3 6 4 4	9 1 1 1 1 1 1 1 1 1 1 1 1 1 1 1 1 1 1 1	LB 1 14 51 2 16 58 3 56 3 10	4	1	14	1 4			1	6 90 13 120 11 80 17 95	700 6 000 5 000 5 000 5 000 5	.2	20 21 8 23 27 21 7	53 369 4. 669 4. 660 5. 71 4. 660 4. 75 4. 667 3.	• 1 • 4 • 7	7 1
45 46 47 49 50 51 53	7 12 2 7 7 2 5 5 4 9	5 2 4 1 2 1 2 1 2 1 2 1 2 1 2 1 2 1 2 1 2	25 12 16 11 26	38 24 12 15 11 25	23 12 15 11 25	1	4	1 1 1	3			13 75 8 75 8 75 6 100 20 70 5 150	00 5 00 6 00 6 00 5 00 5 00 5	•6	11 3	53 4 64 4 60 4 57 3 66 4 47 3	.7 .6 .8	
12 3 4 5 6	**! **!	19 13 50 58	1 17 23 28	10 17 16	10 14 14	3 2	7 2 8	1 1	6 1			7 12 60 16 70 9	000 5 000 6 000 7		10 10 10 8 18	32 2 46 4 57 3	. 8 . 7 . 5	1 1

Table 2.—CHARACTERISTICS OF HOUSING UNITS, BY BLOCKS: 1960—Con.

				All housing	g units b	y conditi	on and pl	umbing					Occu	pied hou	ing units			
				Sound			Deterio	rating			Ow	ner occupi	ed	Ren	ter occupi	ed		1.01
Blocks within census tracts	Total popu- lation	Total	Total	With all plumbing facilities	Lack- ing some or all facil- ities	Total	With all plumbing facilities	Lack some c facili With flush toilet	rall	Dilap- idated	Total	Average value (dollara)	Average number of rooms	Total	Average con- tract rent (dollars)	Average num- ber of rooms	Occu- pied by non- white	toom bet bet- or
10 11 12 18 20 21 23 24 25	2 64 61 *45 152 1 135 66 29	1 62 48 1 31 130 1 109 43	109 43	16 107 77 41	18 28 15 15	16 8 8	2 3	14 5 8		28 6	1			62 47 29 113 92 39	57	2.2	* * * * * * * * * * * * * * * * * * *	112 129 129 121
26 29 30 31 32 33 34 35	18 10 9 36 7 47 33 **124	11 10 42 52 42 66 22	2 39 17 47	5 3 2 39 17 47	7	30 5 39 19	23 3 9 8	5 7 5	•••				• • • •	10 10 27 5 36 22 57	50 50 77 62 76 62	1.9 3.0 2.2 2.7 2.7		3
37 38 40 43 45 46 47 48	9 7 10 8 *45 23 **87 **23	49 77 16 15 11 12 51	9 7 11 9 11 12 23	7 10 9 9 12 19	1 2	9 4 10 27	22	5					6.3	4	8 7:	1 · · · · · · · · · · · · · · · · · · ·	3	1 1 1 1 1 1 1 1 1 1 1 1 1 1 1 1 1 1 1
50 51 52 53 55 56 57 60	208 *96 *34 35	52 71 94 32 15 26	2 46 58 44 25 5 11 5 12	43 45 26 23 9 10	21	5 6 125 4 7 4 7 1 16	123 23 4 16	22 3 3 3	•••		2 1	1 1100	5.5	2 4 6 2 1 1 1	9 6 5 5 5 6 6 6 5 5 6 5 5 7	3. 3. 3. 3. 3. 4. 9. 3. 4. 9. 3.	8 0 8 0 9	
62 63 64 65 66 67 69	120 55 128 14 50	5: 5: 5: 5: 5: 1: 1: 1: 1: 1: 1: 1: 1: 1: 1: 1: 1: 1:	1 35 2 5 3 4 5 8 8 8 14 0 10	24 44 19 19 47 3	11 7 3 1 2 7			2			1 2	4 750 2 800 1 800 1 650 500 3	0 5.0 0 5.0 0 5.0	2 2 3	6 5 6 5 7 5 7 7	7 2 3 6 5 6 3 6	7 8 0 4 7	1 4 4 4 4 4 4 4 4 4 4 4 4 4 4 4 4 4 4 4
13 14 15 17 18 20 21 22	133	3 3 3 5 5 3 5 1 5 5 1	5 6 6 2 5 1 3 5 9	6 27	193 2	15	3 11	6 37 2 2 8 3 1 1 1		2	8 2 1	9 1050	00 5.	2	5 4 5 4 11 26	12 3 14 3 19 3 15 1 14 2	4 8 0 1	9
27 · · · 28 · · · · 29 · · · · 29 · · · · 30 · · · · 31 · · · · 33 · · · · 34 · · · 35 · · · 36 · · · 36 · · · 36 · · · · 36 · · · ·	14 **9 6 6 11 10 13	1 11 7 5 8 1 3 3 3 3 1 3 2 4	5 10 0 3 3 1 2 3 2 2	8 3 1 29 5 20 3 21 4 41 0 30	14 77 99 24 99 25 15 15 15 15 15 15 15 15 15 15 15 15 15	1	1	1	1		2	2 4200 3 0 2 0 10 756 16 600 11 555 16 600 10 700 3 0	00 6. 00 5. 00 6. 00 5.	0 1 1 3 2 5	92 8 8 17 12 22 25	59 2 59 3 50 3 59 4 59 4 59 4	.5 .0 .9 .3 .4	3 15 17 6 2
37 38 42 43 44 45 46 47 48	*15 *15 **3 **3 **3 **9	5 2 7 10 6 1 7 3 6 4 7 2	4 1 9 7 4 7 3 6 4 9 2	5 9 7 7 2 3 4 2	2 16 5 4 9 16 7 16 7 3	2	6 4 0 1 5 3 3 3 3 3	6 4 8 1	2 4		2	1 200 7 200 3 7 11 100 14 70	5. 00 6. 00 6.	66	17 7 87 9 28 26 8	48 2 54 3 58 2 56 3 57 4 60 4 59 3	000000000000000000000000000000000000000	10
50 51 52 53 54 55	12	17 5 19 3 10 1	58 1 51 2 55 3	28 2 50 3 7 51 2	6 0	6 2 2 2 2 2 2	6 2 3 5 5 3 5	5	5			13 75 19 115 10 90 4 3	00 6	5	21 24 26 24 6 31	55 4 58 3 55 4 57 3	5.8 1.5 3.3 2.8	22

Fort Wayne, Ind.

Table 2.—CHARACTERISTICS OF HOUSING UNITS, BY BLOCKS: 1960—Con-

			and the state of t	All housin	o unite l	v conditi	ion and pl	umbino		ar discussion from			Oceu	pied hou	sing units	***********		
			<u> </u>	Sound	n cinte 0	, somul	Deterio			*********	Ow	ner occupie		,	ter occup	ied		1.01
Blocks within census tracts	Total popu- lation	Total	Total	With all plumb- ing facil- ities	Lack- ing some or all (acil- ities	Total	With all plumb- ing (acil- ities	Lack some of facili With flush toilet	orall [Dilap- idated	Total	Average value (dollars)	Average number of rooms	Total	Average con- tract rent (dollars)	Average number of rooms	Occu- pied by non- white	or more per- sons per room
60 · · · 61 · · · 62 · · · 63 · · · 64 · · · 65 · · · 66 · · · 66 · · · 68 · · · 69 · · · ·	**61 95 **105 111 186 114 62 116 123 172	25 36 33 45 35 22 48 50 62	6 22 47 8	14 32 28 28 18 6 20 31 8	5 4 1 2 2 16 3	6 4 1 25 25 29 1 35 35 38	6 4 3 25 26 ••• 28 31	2:	1	7	5 12 16 18 24 16 14 15 13 29	14000 11000 9000 7500 9000 6000 8000 7500 8000 7500	0.5949897565656	19 21 14 11 20 18 46 26	54 51 63 67 54 62 59	3.1 2.8		3 15 6 13 4 3 5 7 10
70 71 72 73 74 75 76 78	132 91 66 82 58 105 155 119 37	42 32 14 30 23 31 42 38 13	24 14 25 15 29 38 25	30 24 10 21 12 23 33 20 8	8 4 4 3 6 5 5 5	4 8 2 4 13 2	1 3 7	1 3 1 1 6	•••	1	22 16 8 19 8 14 16 17 6	6500 7000 9500 9000 5500 9500	7.1 5.6 8.3	20 13 6 9 10 15 24 16	59 61 47 47 44 46 44 55	4.7 5.2 4.7 4.2 4.0 3.8 4.2	14 23 18 29 39	2 2 3 8 8
81 82	4 3	1	:::	:::	,	• • •	:::	:::	•••	:::	•••		***		1			:::
14 3 6 7 8 9 11 12 13	*6122 7 65 38 35 56 13 76 *64 **50	31	14 12 12 19 30	968 14 11 16 29 18	1 1 3	613	2 1	62	1	296	862 10 7	6500 7000 6500 8500 8500	6.2 6.1 6.0 6.6 4.8 5.0	22	1 122 1 122 2 6: 57	3 3 5 4 4 4 4 5 4 4 5 4 6 5 7 4 6 5 6 6 6 6 6 6 6 6 6 6 6 6 6 6 6 6 6		1 1 2 2 2
15 16 17 18 19 20 21 23	81 88 107 84 *99 98 89 98 *90	36 40 21 40 40 45 35	24 24 25 39 41 31	26 23 22 37 32	8 2 1 3	55 12 15 15 4 20	5 12 2 10 10 1 19	1 1 1 1 1 1 1 1 1 1 1 1 1 1 1 1 1 1 1 1			10	7000 7500 8000 7000 7000 8000 10000	5.9 5.9 5.3 6.2 5.3 6.2 6.7 5.7	2/ 20 1 1 1 2 1 1	5 5 5 5 5 5 5 5 5 5 5 5 5 5 5 5 5 5 5	8 4.3 4.4 2 2.0 7 4.3 5 3.0 5 5.5	5 5 5 5 5 5 5 5 5 5 5 5 5 5 5 5 5 5 5 5	
25 26 27 28 30 31 32 33	**104 **157 **315 86 96	28 3: 5: 3: 40 40	2 2 3 3 5 6 6 6 1 2 2 3 3 5 6 6 6 7 1 2 3 3 5 6 6 7 1 2 3 3 5 6 7 1 2 3 5 7 1 2 3 5 7 1			25 27 44 26 26 26	21 21 5 7 26 4 2 4 2 4 2 7 1 5 5 1 1 5 1 5 1 5 1 5 1 5 1 5 1 5 1	2 2 1		2	5 1 1 1 1 1 1 1 1 1 1 1 1 1 1 1 1 1 1 1	8506 8006 7 9506 7 9006 5 7506	5.5 6.6 6.6 5.6 5.6	2 3	1 6	9 4. 3. 2 3. 7. 5 4. 8 3.	66	2 2
35 36 37 38 40 41 42 43	50 114 73 95 26	3 3 3 3 3 3 3 3 3 3 3 3 3 3 3 3 3 3 3	9 36 B 36 1 30 3 31 5 9 0 29 3 32	35 32 29 29	4 1 2	1	1				1 1 1 1 5 1 1 2 2 1 1 1 1 1 1 2 2 1 1 1 1	8 800 1 850 7 700 7 700 4 650	0 6. 0 5. 0 5.	3 1 6 1 6 1 6 1	8 10 9 8 5 2 6 9 4 9 6	7 3.	7 1 3 1 7 1 4	4 1 1 2 5 5 1 2 7 7 7 7 7 7 7 7 7 7 7 7 7 7 7 7 7 7
45 46 47 48 49 50 51 52 53	120 91 110 11 220 35	4 2 3 3 1 4 6 7 6 1 B 1 1 5	2 35	21 22 24 24 25 26 27 44 20 21 21 21 21 21 21 21 21 21 21 21 21 21	5 2 10	1	4 4 5 4 1 1 1	5	2		2 1 1 5 1 6 2		0 5 6 6 5 6 6 6 7 7 6 7 6 7 7 6 7 7 6 7 7 6 7	6 14 8 9 3 4 3 5 5 5 2 2 2	9 5 5 6 5 7 1 4 5 5 4 5 5	5 3. 60 4. 68 4. 68 2. 70 3. 70 3. 70 4. 70 4. 70 4.	1 2 1 1 1 1 1 1 1 1 1 1 1 1 1 1 1 1 1 1	1 9 7 6 3 8 1 6 4 3 8 2 3 1 2 2 8
55 56 57 58 59 60 61 63 64	13: **9: 14: 14: 14: 9: 15: 22:	3 3 4 4 6 3 5 3 8 2 5 5	5 5 2 3 1 2 6 5 1	7 3 3 5 5 5 5 7		2 1 2 1 1 1 1 3	6 2 1 4 2 1 1 1 1 1 2 1 1 1 1 1 1 1 1 1 1	1	2		2 2 2 2 5 6 5 5 5 5 5 5 5 5 5 5 5 5 5 5	0 1000 6 800 4 800 3 900 4 650 3 700 2 650 19 750 66 500 6 450	0 6. 0 6. 0 7. 0 6. 0 6.	4 8 7 3 9 8 6	9 9 9 18 18 18 9 223 18	54 5 58 4 48 5	3 2 8 3 7 2 4 2 0 3 2 3 4 4	8 3 6 2 5 2 2 5 4 7 7 6 6 9 5 6 0 1 1 1 5 6 0 2 7 3 0 0 5 2 0 7 3 0 0 0 0 0 0 0 0 0 0 0 0 0 0 0 0 0
65 66 67	. 6	9 2	3 1 7 2	0∥ 2		•		7		• •		12 650 11 700 10 600	0 6	0	3 •	••	•• 2	18 3

Table 2.—CHARACTERISTICS OF HOUSING UNITS, BY BLOCKS: 1960—Con.

				All housin	g units b	y conditi	on and pl	umbing		· ·			Occu	pied hou	sing units			
				Sound			Deterio				Ow	ner occupi	ed	Ren	ter occup	ed		1,01
Blocks within census tracts	Total popu- lation	Total	Total	With all plumb- ing	Lack- ing some or all	Total	With all plumb- ing	Lack some c facili	or all ties	Dîlap- idated	Total	Average value	Aver- age num- ber	Total	Average con- tract	Aver- age num- ber	Occu- pied by non-	Of Det- Sons
				facil- ities	facil- ities		facil- ities	With flush toilet	No flush toilet			(dollars)	of rooms		(dollars)	of rooms	white	roem
68 69 70 71 72 73 74	39 62 32 **24 32 7 41	11 23 10 7 8 3	6 18 3 1	6 16 3 1 1	2	2 5 2 5 6 . 3	2 5 1 2 3	1 1 3	•••	5 5 1	4 12 4 5 5	3500	6.8 5.6 5.0	7 11 5 1 3	***	4.1 3.7 4.8 	222	1 2 +++
15 3 6 7 12 20 21	*2953 9 16 102 61 4 2 66 81	926 2 3 43 23 2 1 21 26 33	16 21 24	775 19 16 20 24 27	12	21 6	115 21 6	6	2	16	12	8000 6500 8000	6.2 5.1 6.3 6.1	270	56	3.5 4.6	• • • • • • • • • • • • • • • • • • • •	1
24 25 26 27 28 29 31 32	64 **69 17 8 6 6 27 31 11	7 2 3 4 7 9	19	7		3 1	3	•••	0 0 0 0 0 0 0 0 0 0 0 0 0 0 0 0 0 0 0	1		9000	5.7		5 6	5.1		1 111
36 37 39 40 41 42 43 45 47	20 19 37 37 36 44 34	111111111111111111111111111111111111111	1	8 5 8 10 11 20		1 2 1 1 2	1 2	***	• • •		••	7 850 7 750 6 1050 6 950 8 1050 9 950 9 950 9 900 8 1150	5 · 5 · 6 · 6 · 6 · 6 · 6 · 6 · 6 · 6 ·	•	2	3.	5	# ## # ## ## ## ## ## ## ## ## ## ## ##
48 * * * 49 * * * * 49 * * * * * * * * * *	47 *96 8) **53 *22 *22	2 2 4 1 1 1 1 1 1 1 1 1 1 1 1 1 1 1 1 1	1 1 1 1 1 1 1 1 1 1 1 1 1 1 1 1 1 1 1	12 18 17 12 12 12 12 13 7	3	24 47 77 33 66 3	29				1 1 1 1 1 4 4 2	0 850 2 700 2 800 0 950 0 700	6.5	1 1 1 1 1 1 1 1 1 1 1 1 1 1 1 1 1 1 1 1	7 5 7 6 7 6 7 6 9 2 2 2 4 9 3 3 3	0 4.	99	3 4 5 5 5 6 6 6 6 6 6 6 6 6 6 6 6 6 6 6 6
58 · · · 59 · · · · 60 · · · · 61 · · · · 62 · · · · 63 · · · · 64 · · · · 65 · · · · 66 · · · · 66 · · · ·	230	7 1 1 1 1 1 5 9 1 7 1 2 1	2 1 7 6 8 1 1 2 1 2 1								1	9 900 6 950 5 800 7 750 7 900 1 850 6 700	0 5. 0 5. 0 5. 0 5. 0 5. 0 4.	1 5 8 2 2 1 0 6 8	2 1 1 1 1 1 1 1 1 1 1 1 1 1 1 1 1 1 1 1			**************************************
68 69 70 71 72 73 74 75 77	6. 2. 1. 1.1. 8. 1.4. 5. 2.	5 2 7 3 1 2 5 4 2 1	6 6 3 2 3 4 4 1	2 2: 56 5: 53 2: 3 4: 7	5		1	1				0 750 9 800 5 700 6 850 850 850 900 900 12 950 6 800 4	5. 5. 5. 60 40 40 40 40 40 40 40 40 40 40 40 40 40	2 4 7 6 7 5 5 5	2 1	72 4	2	
78 80 81 82	. 17	4 3	2 .		2 ***	: ''		6	• • •	: ''	8	18 800 20 700		4	16	55 5		21 22
16 2 3 4 6 7 8 9	2 2 3	8 5 6 1 8 6 1 9	2	8	4	2	6	6				5	5	8	3			102 3 3 4 4 4 4 4 4 4 4 4 4 4 4 4 4 4 4 4
11 15 16	. 5	io :	10 14 16	•		•	1 6	1	• •		9	5 60				43 4	.B	11

			Temporary Program	All housi	ng units	by candit	ion and p	lumbing			/ 11 - 17 - 17 - 17 - 17 - 17 - 17 - 17 		Ocei	upied hou	sing units		28 au - Austria	modern verl
Blocks				Sound			Deteri	orating			Ογ	vner occupi	ed	Ren	iter occup	ied		1.01
within census tracts	Total popu- lation	Total	Total	With all plumb- ing facil- ities	Lack- ing some or all facil- ities	Total	With all plumb- ing facil- ities	L.ac some facil With flush toilet	king or all ities No flush toilet	Dilap- idated	Total	Average value (dollars)	Average num- ber of rooms	Total	Average con- tract rent (dollars)	Average number of rooms	Occu- pied by non- white	or more per- sons per room
17 18 20 21 22 24 25	76 35 79 51 37 49 95 67 85	16 126 18 11 11 130 18 24 25	5 9 13	5 4 3 5 9	0 0 0 0 0 0 0 0 0 0 0 0 0 0 0 0 0 0 0	3 25 18 6 8 29 13 15 12	3 18 18 6 8 24 13 15	5	•••	13	11 15 16 11 8 10 18 19 19	9000 7500 9500 9500	6.4 5.6 5.8 6.3 5.7 6.1 5.8	5 49 5 2 1 9 4 4 6	65 56	5.6 4.9 4.2 3.7	B 2.	3 -12525255
27 28 29 30 31 33 34 35	97 90 34 39 45 38 49 76 46 72	30 27 10 13 15 17 23 17	30 27 9 4 12 1 12 12 12 19	30 27 7 4 12 1 9 11 12 9	2	15 5 5 5 5 5 5 0 5 0 5 0 5 0 5 0 5 0 5 0	3 3 2 1 2 2	1	2 2	*** 4 *** 5 8 3	24 24 7 7 7 11 7 12 19 14	10000 9000 4000 4500 7500 5000 5500 6500 6000	4.8 4.8 3.73 4.6 4.6 4.6 4.6 5	3224 4 1 1 4 2 2 3			1 2 5 10 13 2	53531442525
37 38 39 40 41 43 44 45	16 14 76 55 524 58 50 5	5444 144 20 95 157 3	4 9 11 6 17 4 11 8	4 9 10 6 17 4 11 8	1	1 5 5 5 5 5 7 7	1 5 8 4 3 2 2 5	1	 1	4 5 2 2	3 8 19 9 12 7 14 13	6000 6000 7000 6500 6500	4.5 4.8 4.9 4.6 5.3 4.9	2 6 4 6 7 1 1 2	76 48 57	3.7 4.3 4.4	3	1 3 3 1 1 3 4
47 48 49 51 52 54 55 56	23 55 58 **8 73 126 75 103 41	8 20 17 1 31 9 38 19 21	7 16 6 26 1 33 5 21	6 26 1 33 5		1 4 11 5 7 5 14	1 4 11 2 7 4 13	3		1	8 16 12 18 8 24 19 18	9000 8500 8500 7000 8000	5.4 5.2 5.8 5.4 6.9 4.9 5.7 5.9	11 13 6	58	4.0	***	3 2 4 3 6
57 58 59 60 61 62 63 64 65	16 68 41 122 163 26 100 84 66	8 24 14 60 56 20 21 19	6 20 14 ••• 4 24 17 19	5 18 14 ••• 4 23 17 19	1 2	23 556 564 23 2	22 58 56 4 23	1	* * * * * * * * * * * * * * * * * * *	2	5 14 9 4 25 17 16	7000 7500 6000 7500 7000	6.6 5.3 5.6 4.6 5.2 4.8	25 28 28 43 43 5	31 31	3.8 4.0 4.0		12 15 26 44 51 1
67 68 69 70 71 72 73 74 75	54 54 67 55 73 54 11 74 87	17 18 20 21 23 21 25 29 25	14 12 20 21 22 20 24 27	13 10 17 21 22 20 23 27 21	1 2 3	36	2	.1		1	14 16 14 14 13 14 ••• 21 22		4.6 4.3 4.2 4.5	4 6 9 5 2	54 62 62 63	***	•••	
77 78 79 80 82 83 85 86	91 22 7 17 7 21 7 16 14 37	2 4 25 25 2 4 5 2 0	21 5 5 5 20	20 5 5 3	1	0 0 0 0 0 0 0 0 0 0 0 0 0 0 0 0 0 0		0 0	* * * * * * * * * * * * * * * * * * *	0 0 0 0 0 0 0 0 0 0 0 0 0 0 0 0 0 0	17 3 5		5.1	2	* * * * * * * * * * * * * * * * * * *	3.3		1
88 91 92 93 95 96 97	11 10 14 98 91 69 82 43 36	32 4 28 27 26 27 19	28 21 26 27 19 10	28 21 26 27 19		6	6				24 26 21 22 16	8500 8500 8500 9500 10000 8500	4.7 4.5 4.4 5.1 4.8	31 2 4 2	0 0 0 0 0 0 0 0 0 0 0 0 0			63355
17	**6 *6377 6 243 237	1983 - 2 68 70	1390 38 51	1320 31 42	70 7 9	516 24 15	420 10 5	95 14 10	1	77	1113 35 45				62	4 • 0 4 • 1	55	13

Table 2.—CHARACTERISTICS OF HOUSING UNITS, BY BLOCKS: 1960—Con.

				All housin	g units	by conditi	ion and pl	umbing					Occu	pied hou	sing units		······································	
Blocks	_ [Sound			Deterio	rating			Ow	ner occupie	d	Ren	ter occupi	ed		1.01
within census tracts	Total popu- lation	Total	Total	With all plumb- ing facil- ities	Lack- ing some or all facil- ities	Total	With all plumb- ing facil- ities	Lack some c facili With flush toilet	rall	Dilap- idated	Total	Average value (dollars)	Average number of rooms	Total	Average con- tract rent (dollars)	Average number of rooms	Occu- pied by non- white	I.Ol or more per- sons per room
5 6 7 8 10 12 13 14	162 111 95 66 75 98 91 108 98	50 21 20 15 15 20 23 22 19	31 2 1 4 1 1	***	8	14 12 14 9 12 18 19 14	8 9 12 9 10 15 15 15	6 3 2 2 3 4 1 4		5766544346	11 10 10 11 14 12 8	5500		19 8 73 5 6 8 9	45 52 59 62 40	4.2 4.0 3.6 4.9	13 14 14 16 8 15	6
16 17 18 19 20 21 23 24 25	81 157 225 146 161 86 97 95 **75	22 52 63 49 42 28 28 35 16	50 33 28 11 20 23	30 41 31 27 11 17 23	59 22 11	12 17 13 15 14 17 8 10 10	6 9 13	4 5 4 1 4 2 1	1	1	17 16 14 9	7000 6500 6500 6000 6500 7000 6500	5.5 5.7 6.1 6.0 5.6 5.9	11 10 21	53 59 48 67 56 59	4.1 3.9 3.9 3.7 4.0 3.4 5.6	20 33 30 29 18 12 4	12 5 13 2 5 3
26 27 28 29 30 31 33 35	168 88 31 57 85 45 53 28 31	34 30 12 11 28 17 19 11	12 4 1 9 16 15	12 4 1 7 16 14 5	2 1 1	3	14 6 9 15 3	24 4 4 • • •	0 0 0 0 0 0	1	17 10 14 11 11	7000 6500 6000 7000 6000 5500	5.8 5.3 6.3 6.0 5.3 5.9 5.7	2 2 2 2 8	50 50	3.2	2	
37 38 39 40 41 42 43 45	32 46 83 78 80 81 63 27 105	17 29 36 23 24 18	17 29 36 12 10 15 2	17 29 36 12 10 15 2		14	10 12 3 6	1 2	000		16	8000 8500 7500 6500 8000	4.8 6.2 5.2 5.7 6.6 6.5	14	5 6 5 5 5 5 5 5 5 5 5 5 5 5 5 5 5 5 5 5	4.0 9 3.6 4 3.6 5 4.6 5 5.6	5	2
47 48 50 51 52 53 54	253 308 215 65 97 110 **80	102 8: 26 4: 4: 32	86 76 23 39 40 27 34 34 34 34 34 34 34 34 34 34 34 34 34	87 75 3 75 3 22 3 37 3 38 2 12 1 30	1 2 2		12 5 3 2 4 5 6	***			1 7 4 10 2 2 10 2 2 10 2 10 2 10 10 10 10 10 10 10 10 10 10 10 10 10	7500 8500 7000 7000 9000 8000 7500	6 6 2 5 5 7 5 6 6 5 5 6 6 5 5 6 6 6 7	2 2 2	9 6 5 6 6 6 6 6	4 3. 3. 3. 3. 4. 4. 4. 7	7 119 77 9 119 119 119 119 119 119 119 1	
57 58 59 60 61 62 63 65	35 169 72	52 20 11 61 20 20	2 46 2 46 3 15 5 64 5 20	5 15 5 15 6 26 6 26 2 27	2		6 2 2	•••	::		3.14	9 850 9 850 9 850 9 850 9 850 9 950	5.60 5.60 5.60 5.60 5.60 5.60 5.60 5.60	1 1 1 1 1 1 1 1 1 1 1 1 1 1 1 1 1 1 1	25 6 6 6 6 7 8 7 8 7 8 7	2 3 4	7 64 4	
68 69			2															
2 2 6 7 9 10 12	70 27 54 131 72 115 171	21 21 31 31 31 41	1 10 8 22 9 1 1 2 6 1	3 0 2 2 7 1 5 1	7	2 1	5 5 5 5 5 5 5 5 5 5 5 5 5 5 5 5 5 5 5			1 2	5 3 8 1 6 5 1	9 500 2 ., 9 1250 5 950 7 650 7 600 4 650	0 6.0 0 5.0 0 6.0 0 5.0 0 5.0	8 1 3 1 4 9 1 4 2	5 4 9 6 6 8 5	56 6- 50 3-	4	64 10 17 7 14 10 23 23
14 15 16 17 18 20 21 22	130 70 59 *220 248 110 101 8	5 6 4 4 5 5	5 2 2 1 5 3 3 4 9 3 5 5 5 5 5 5 5 5 5 5 5 5 5 5 5 5 5 5	6 2 5 5 5 5 5 5 5 6 5 3 4 4 6 6 6 6 6 6 6 6 6 6 6 6 6 6 6 6 6	5 · · · · · · · · · · · · · · · · · · ·	1 2 1 3 1 4 3	1			2 2	1 1 1 1 1 1 1 1 1 1 1 1 1 1 1 1 1 1 1	1 550 2 650 8 750	55.66.5.4	6858333669	77 32 33 10 15	52 3 58 3 55 3 57 3 450 4	9	18 14 14 55 22 10
24 25 26	108	3	2∦ 3:	2 2 3 0	21		III .	• • • •	• [• •	• •	• 1	3 850 4 800 7 800	0 6.	8 3	6 4	14 3	.8 .6	3 28

·		***************************************		All housi	ng units	by condit	ion and p	dumbing	12-12-20-00-00-00-00-00-00-00-00-00-00-00-00		Autorio Indiana		Occi	upied hou	sing units			
D)L			ļ	Sound			Deteri	orating			Ow	vner occupi	ed	Rer	ter occup	ied		1.01
Blocks within census tracts	Total popu- lation	Total	Total	With all plumb- ing facil- ities	Lack- ing some or all facil- ities	Total	With all plumb- ing facil- ities		king or all ities No Ilush toilet	Dilap- idated	Total	Average value (dollars)	Aver- nge num- ber of rooms	Total	Average con- tract rent (dollars)	Average number of rooms	Occu- pied by non- white	or more per- sons per room
27 28 29 31 32 33 35	187 94 174 **31 146 104 97 87 81 57	539 343 57 57 45 29 29	25 39 24 24 57 45 29 329	23 37 24 46 43 29 32 25	2 2	15	13	2		13	28 14 19 22 18 13 14 8	7000 7500 6500 ••• 9500 8000 10500 10500 10000	5.7 5.9 7.07 5.7 5.7 5.7 6.1	23 25 22 28 30 28 10 22 14	58 59 61 64 60 64 62 63 66	5 44 - 5 2 5 6 7 4 4 - 5 2 5 5 7 5 7 5 7 5 7 5 7 5 7 5 7 5 7 5	24 2 11 2	12 39
38 39 40 41 42 43 45	134 146 134 139 112 69 74	59 58 47 58 40 31 37	45 35 31 48 40 40 29 26	44 55 51 48 59 48 24	1	14 23 16 10 1	12 19 16 10 1	2	•••	100	33 26 26 29 23 16 10	8500 7500 9500 7500 11000 11500 9000 8500	5.9 5.6 6.1 5.8 5.2 6.0	16 23 20 23 14 22 18 22	65 66 73	3.7 4.7 4.5 5.7 5.7 5.9 6	• • • • • • • • • • • • • • • • • • •	1 4 2 3 3
19 3 5 10 11 12 13	*2325 13 36 82 116 116 *79 11 56 93	811 55 13 20 58 35 25 6 18 23	583 2 7 14 52 25 16 4 11	509 1 6 14 43 24 14 10	74 1 1 2 1 2 1 1 3	211 26 66 10 5 24 4	162 2 6 6 9 3	49 1 2 2 1	•••	17	310 2 3 13 15 11 3 7	7000 9500 7000 4500 6000 6500	5.8 6.8 5.5 5.7 6.4	418 2 9 13 36 17 12 1 11	57 • 54 55 56 56 56 56 47	0 . 8 8 2 6 7 2 4	51 1 11 7 1 1 1 1	100 8 6 5 2
16 17 18 19 20 21 22 23 24	111 91 58 51 66 113 213 166 165	24 9 4 4 4 8 8 8 8 8 8 8 8 8 8 8 8 8 8 8	14 24 11 18 24 23 53 40	11 21 9 11 14 18 33 43 35 27	3 2 3 4 6	24 4 11 12 10 11 21 8 4 15	23 7 7 3 11 18 8	1 4 5 7 •••		4 2	20 16 6 10 17 29 20 14	5500 6000 6000 7000 6000 7500 7000 7000	5.8 5.3 5.3 5.4 6.1 6.1	13 13 13 15 15 23 27 25 28	52 487 50 48 50 50 50 50 50 50 50 50 50 50 50 50 50	4.77 4.77 4.5.5 4.5.5 4.0 4.0 4.0	2 7 8 2	6332434783
26 27 28 29 30 31	*73 69 41 **32 163 73 120	36 35 26 4 58 16 44	27 34 10 48 12 40	27 28 10 43 11 38	6 5 1 2	9 16 16 10 3	8 14 14 7 3	2		1	7 7 4 23 11 22	6500 15500 ••• 9000 6500 8500	5.7 4.4 5.7 5.1 6.1	25 26 19 30 4 17	70 75 59 57 63	3.5 3.2 3.5 3.5 4.3	2	171.552
20 2 4 5 6 9	*3885 112 63 157 78 90 102 96 107 122	1616 41 25 60 24 37 35 35 36 45	1445 24 22 53 24 36 30 29 45	1377 23 22 52 23 36 28 29 36 40	68 1 1 1 2	162 14 3 7	135 10 3 7 1 5 4	27	0 0 0 0 0 0 0 0 0 0 0 0 0 0 0 0 0 0 0	9	715 15 17 27 18 22 16 14 18	10000 7500 7500 8000 9000 7500 7500 6500 7500 8000	940488748 556555555	774 20 8 27 5 14 15 16 13		949-46594444 949-465944444444444444444444444444444444	3 	77 4 1 3 ••• 1 5 3 4 2
10 11 12 13 14 15 16 17 18	46 *107 182 106 162 86 55 60 45 98	26 37 72 63 62 54 30 36 26 47	26 33 62 63 55 42 27 30 18 43	26 33 61 63 47 33 24 26 13	1 8 9 3 4 5 2	2 9 7 11 3 4 8	2 9 7 7 7 3 4 4 3	4		2	14 12 32 18 20 11 10 9 8	9000 6500 9000 8000 10500 12500	5.8 5.8 5.4 6.2 4.5 5.4 5.6 5.6 6.3	10 21 34 42 37 40 17 23 14 29	67 64 59 58 56 60 53 75	5 5 6 6 7 5 7 5 0 - 1 5 5 7 5 7 5 7 5 - 1 5 5 7 5 7 5 7 5 - 1 5 7 7 7 7 7 7 7 7 7 7 7 7 7 7 7 7 7 7 7	1	55 21 12 3
20 21 22 23 25 26 27 28 29	258 42 287 174 85 65 61 111 53	153 19 107 68 27 27 23 36 24	127 15 100 59 24 26 23 36 24 29	123 15 92 50 24 26 23 36 24 29	8 9	26 4 7 9 3	21 4 7 9 3	1			29 10 29 21 13 14 23 15	15500 10000 9500 9000 11000 6500 8500 9000 13500 12500	65.4 55.9 66.1 66.3 7	112 9 37 29 6 14 8 13 9	87 75 64 62 63 68 67 63 91 86	3.7 4.7 4.7 4.5 4.3 4.7		4 7 5 1 1
30 31 32 34 35 36 37 38	84 59 64 72 19 33 49 12 21 **63	28 27 23 38 11 13 21 5 8	28 27 21 22 11 13 21 5 8	28 27 21 21 11 13 21 5 8	1	16	2 8	8 8 4 + 4 • • • • • •		0 0 0 0 0 0	16 14 16 7 3 4 8 2 7	12500 13000 11500 *** 8500 18000 20000	6.6 6.1 6.2 6.3 5.9	10 11 6 27 4 9 12 3	83 66 82 59 57 69	4.8 4.25 3.53 3.8	1	2 1 1 1 1

Table 2.—CHARACTERISTICS OF HOUSING UNITS, BY BLOCKS: 1960—Con.

["Total population" contains no persons in group quarters unless preceded by asterisk: one asterisk (*) denotes less than 10 percent; two asterisks (**), 10 percent or more]

-				All housin	ng units	by condit	ion and p	lumbing					Осси	pied hou	sing units			
n				Sound			Deteri	orating			Ow	ner occupi	ed	Ren	ter occup	ed		1.01
Blocks within census tracts	Total popu- lation	Total	Total	With all plumb- ing facil- ities	Lack- ing some or all facil- ities	Total	With all plumb- ing facil- ities	Lack some facil With flush toilet	or all	Dilap- ida ted	Total	Average value (dollars)	Average number of rooms	Total	Average con- tract rent (dollars)	Average number of rooms	Occu- pied by non- white	or more per- sons per room
40 41 42 43	75 49 109 87	35 25 36 34	31 24 35 31	29 22 35 31	2	4 1 1 3	4 1 1 3	•••		•••	23 15 25 21	7500 10000 9000 22000	5.7 5.1 5.6 6.9	6 6 11	57 62 77 86	3.8 3.5 4.6 4.4	1	.2
21 2 3 4 6 7 8 9	4035 74 13 14 11 74 102 71 95 117	1476 22 3 4 24 24 30 34 63	1357 19 22 39 30 34 51	1327 19 22 39 30 34 50	30	109 3 2 1	86 3 2 1	23		10	798 7 ••• 16 16 12 21 22	9000 10500 ••• 8000 8500 9500 8000	5.8 6.4 5.8 7.1 6.6 5.6	589 15 7 16 15 12	56 64 63 54	3.9 4.0 4.3 4.2 3.6 2.9 3.1	1	96 5 2 2 2 5 2
11 12 13 14 15 16 17 18 19	72 60 115 58 70 100 71 102 95 21	30 38 34 36 36 36 36	30 23 38 34 31 36 29 48 34	30 23 38 24 31 36 29 48 34		1	1	•••	•••		15 139 16 16 16 16 15 15	10000 9500 9500 8000 7500 8500 9000 7500	29 2 6 5 5 5 5 5 5 5 5 5 5 5 5 5 5 5 5 5 5	12 6 18 6 14 13 14 23	61 72 59 55 67 54 62 50	4.5 4.7 3.6 3.9 3.9 3.9 3.9 3.9	1	2 1 2 2 2 1 1
21 22 23 24 25 26 29 30	135 60 89 125 166 59 132 90 103	49 22 29 47 54 18 42 27 38 21	34 22 29 44 50 18 41 21 36	34 22 29 44 50 16 41 21 33	2	12	5 3 1 2 1	3	**************************************	3	26 18 28 35 14 34 21 27	8000 9000 9000 9000 9000 8000 9000 8000 7500	05645456556	17 6 10 16 17 4 7 5 8	59 75 72 62 75 75	4.4 4.8 5.15 5.6 5.6 5.6 4.9	* * * * * * * * * * * * * * * * * * *	2 4 5 4 1 3 2
32 33 34 35 36 37 38 39 40	123 279 71 162 108 201 107 162 141 180	48 96 19 43 36 87 49 62 47	37 84 7 89 89 89 62 47 65	35 73 7 28 29 85 40 62 46 64	2	11 10 11 15 7 2	11 10 10 15 5 2	1	•••	2	25 50 13 25 23 43 18 13 20	8500 8500 5500 11000 9000 12000 10500 8000 9500	5.6 5.4 5.7 5.9 5.5 5.5 6.5	18 40 41 16 12 41 27 45 27 22	57 71 65 103 62 64 66		3	36495 22424
42 43	46 102	12 33	12 33	12 33	• • •	• • •		:::	:::	:::	12 28	15000 13000	5.5 5.7	5	86	516		i i
22 3 4 11 12 13 14 15	*4591 3 62 7 1 73 25 26 25 8	1405 135 248 874	969 4 3 24 8 7	24 8 7 7	23	318 • • • • 7 1 • • • • • • • • • • • • • • • • • • •	243	39	36	118	874 7 1 22 8 7 7	12500 6500 34000 25000 26000 28000	7.9 6.5 6.6	434	39	4.1	2	1
17 18 19 20 21 23 24 25 26	51 23 34 45 32 142 335 192 242 57	16 11 9 17 8 42 116 62 64 15	16 10 9 17 8 42 116 1 10 8	10 9 17 8 42 116 1	6 # 80 8 9 90 9 90 90 9 90 90 9 90 90 9 90 90 9 90 90 9 90 90	1 61 49	49	0.00 0.00 0.00 0.00 0.00 0.00 0.00 0.0	0 0 0	54	10	29000 6000	6.1 7.3 6.7 6.4 6.8	97 52 52	30 32 30	3.8	5.	15 10 24
27 28 29 30 31 32 33 34 35	67 13 91 *61 29 61 54 39 32 38	20 48 25 129 22 19 28 9	12 5 7 6 3 5	11 5 6 6	1		7 3 1 3 8 8	2 3 4 1	2		8 10 4 10 9	9000 5000 7000 5000	6.4 4.8 5.2 6.0	17 12 8 8 6	54 47 34 44 31 31	3.5 3.5 2.4 4.3 3.5 3.1	20	6 B
37 39 40 41 42 43 44	11 61 17 28 45 81 262 63	5 20 3 13 17 68 19	15 5 8 2 18	15 5 7 2 15	1	12 25	1 3 2 10 12	1 1 2 2 3	10	1 25	18 12 14 47	26000 6000 5500 8500	5.2 5.3 5.1 5.4	18	2	4.3	3 4	1 1 2 5 7

				Àll housi	ng units	by condi	ion and p	olumbing					Осс	upied hou	sing units	······································		
Blocks within	Total			Sound	Lack-		Deteri With	orating Lac	king	<u> </u>	Ov	vner occupi	ed Aver-	Rei	ter occup		Occu-	1.01
census tracts	popu- lation	Total	Total	all plumb- ing facil- ities	ing some or all facil- ities	Total	all plumb- ing facil- ities		or all ities No flush toilet	Dilap- idated	Total	Average value (dollars)	age num- ber of rooms	Total	Average con- tract rent (dollars)	Average number of rooms	pied by non- white	more per- sons per room
48 49 50 51 53 54 55 56	53 21 56 44 22 87 *181 134 44	18 21 17 20 55 45 15	13 5 20 17 19 51 43 15	13 5 20 17 19 51 43 15		5 2 1	521.5112	2	0 0 0 0 0 0 0 0 0 0 0 0 0 0 0 0 0 0 0	1	79 133 18 137 36 12 15	7000 8500 8500 8500 11500 10500 8500 10000	5.00 5.4 4.4 5.4 4.7 5.1 4.4	7 1 4 3 2 1 13 7 2	62 60 69	4.6 4.2 5.1	2	2 1 1 4 8 3
58 59 60 62 63 64 65 71	83 82 96 61 27 110 271 61 25 29	24 25 26 18 7 31 75 23 8 12	24 24 26 14 7 30 75 23 6	23 24 26 13 7 30 75 21 5	1	1	1	1	24	3	18 19 23 15 7 25 62 13 8	8000 7000 7500 6000 9500 11000 10000 8500 4500	4.4 5.1 5.6 4.9 4.1 5.2 5.4 4.1 5.4	5431	67 69 57 66	4.8 3.8 4.8 3.6	8	65 23 26 81 11
72 73 74 75 76 80 81 82 83	27 22 39 54 40 13 15 32 27	9 7 14 13 12 2 8 13 9	4 1 8 6 2 5 4 3	4 1 8 7 6 • • • 2 5 4 3	2	466636655555555555555555555555555555555	4 1 4 3 4 3 4 2	1 1 1 1 1 1	1 2 1 1 1 1 1 1 1 1 1 1 1 1 1 1 1 1 1 1	1 1 3 3	8 4 12 11 8 ••• 7 9 6	7000 7000 7500 8500 8000 5000 10000 5000	4.6 5.2 5.5 5.6 5.7 5.3	1 4 2 2 2 2 2	* # 7		3	1 1 2 2
84 87 88 90 91 92 93	44 3 12 3 27 13 11 168 38	11 2 4 1 8 7 3 49	8 3 47 10	8 2 45 10	1 2	4	3		1	3	7 5	9000 9000 9000 9500	4.4 4.7 4.6 5.2 5.3	1 1 6 4	60	5.7	3	5
2 2 3 4 5 6 7 8	*6873 269 130 68 71 117 135 71 58	1981 104 34 20 22 34 35 20 12 38	1928 104 30 19 22 30 35 16 11	1908 104 30 19 22 30 35 16	20	45	32	1	7	3	1722 72 28 17 19 28 34 16 12 33	11500 11500 11000 8500 10500 10500 11500 9500 11500	5.19 5.3 4.6 5.0 4.9 5.0 4.9 5.0 5.0 5.0	2022 6 2 3 5 1 3	88 74 63	4.5	17	188 5 3 2 1 4 3 2 3 6
10 11 12 13 14 15 16 17 18	167 130 63 60 73 43 45 59 67 57	43 41 20 16 14 19 23	43 41 20 16 23 16 13 19 22 20	43 41 20 16 23 16 13 19 22		1	1				41 40 18 15 20 15 10 16 21	10500 11000 11000 11500 12000 12000 12000 10500 11500	5.0 4.8 4.7 5.1 5.6 5.2 5.4 4.8	2121314313				7 22 13
20 · · · · 21 · · · · 22 · · · · 23 · · · · 24 · · · · 25 · · · · 26 · · · · 27 · · · · 28 · · · · 29 · · · ·	75 47 64 68 38 125 68 87 124	23 15 19 21 11 51 19 20 30	22 15 19 21 11 31 19 20 30	22 15 19 21 11 31 19 20 30 32			0 0 0 0 0 0 0 0 0 0 0 0 0 0 0 0 0 0 0	1			21 15 18 10 28 15 20 27	11500 11000 12500 13500 13500 13000 11000 12000 12000	4.68 4.83 5.55 5.55 5.55 5.55 5.55 5.55 5.55	2 1 2 3 3 3 3				1122132472
30 31 32 33 34 35 36 37 38	69 111 **79 16 62 78 124 160 149	18 30 19 4 15 23 39 46 42 42	18 30 18 15 23 39 46 42 42	18 30 18 15 23 39 46 42		1	1		0 0 7 0 7 7 0		16 27 17 15 20 35 41 39	12500 11500 12000 10500 11000 10000 11000 12000 12000	55.08.55.80.45.55.55	2 2 3 4 5 2	0 1 0 0 0 0 0 0 0 0 0 0 0 0 0 0 0 0 0 0			331.232535
40 42 43 44 45	154 170 78 62 56 142 87	42 49 26 18 18 37 26	42 49 25 18 18 37 25	42 48 25 18 18 37 25	1	1	1				38 18 21 17 13 35	13500 14000 12000 12000 12500 12000 11000	5.1 5.0 5.5 5.2 5.2	25 3 1 3	97	5.0		6 9 3 1

Table 2,—CHARACTERISTICS OF HOUSING UNITS, BY BLOCKS: 1960—Con.

	<u> </u>			All housin	g units l	oy condit	ion and pi	umbing					Occu	pied hou	sing units			
Die-i-	Ī			Sound			Deterio	rating			Ow	ner occupie	ed .	Ren	ter occupi	ed		101
Blocks within census tracts	Total popu- lation	Total	Total	With all plumb- ing	Lack- ing some or all	Total	With all plumb- ing	Lack some facili	or all	Dilap- idated	Total	Average value (dollars)	Aver- age num- ber	Total	Average con- tract rent	Aver- age num- ber	Occu- pied by non-	per- per- per-
				facil- ities	facil- ities		facil- ities	flush toilet	flush toilet			(donara)	of rooms		(dollars)	of rooms	white	per recen
47 48 49	154 81 95 15	49 25 26	47 25 26	47 25 26	•••	2	2	• • •	•••		44 21 22	10500 10500 11500	5.3 5.0 5.4	2 3 3		•••	• • •	1
50 51 52	20 39	4 7 13	7	7 12	• • •			• • •	•••		6 9	9500 9000	5.2 4.6			• • • •	* * *	1
53 54 55	31 14 6	7 8 3	6	6	i	1 4	1	2	1	•••	6	9000 7500	5.2 3.9	1	•	***	''i	***
56	16 26	6	6	* * * 6 5		1	1	•••	• • •	• • • •	5	10000	4.2 5.6	1	:::	•••		1 111
58 59	28 149 11	8 53 3	5 53	5 53	:::	3	2	•••	1	• • • •	7 52	12500		1		• • • •	2	>
62	31 44	9	8 9	8 8	1		:::	***	i	2	9	9500 5500	4.8 5.0	•••	•••	***	***	***
63 64 65 66	124 88 128 141	47 19 33 38	19 30	38 19 30 34	8	1 *** 3	3	• • • •		2	29 19 29 32	12500 10500	5.5 5.2	14		•••	2	
67 68	302 65 77	87 16 18	86 17	84 17	2	l ì	1	:::	1	:::	83 17	11500	5.0 5.5					1 2
69 70 71	145 45	38 13	37 13	17 37 13		1	1	• • • •			133	12500	5.0 5.2	1		:::		1111
72 73 74	140 23 31	44 6 9	6		2	1	•••		1	•••	5	13500	5.4	,			**	
75	83 46	12							:::	:::	10		5.5	• • •		•••		•
77 · · · · · · · · · · · · · · · · · ·	37 18 93 133	8 5 27 30	5 25	5 24		2	. 2		•••	•••	20 20 29	11500	5.4	1 6				* 2
24	2564 68	719	12	12		127	6	1			14	6500	5.4	} :	,			
3•••• 4••• 5•••	74 36	25 11	13	8		9	8		1	3	9	10000			:::	***		. 2
6••• 7••• 8•••	21 38 27	12		9		3	s 3				12	9500				• • •	• •	
10	29 20	8	6	6		2	2	•	•••			8500	5.0	·]		• • •	• • • •	* 5
11 12 13		15	9	ı∥ 9		5	i∥ 5	1	• • • • • • • • • • • • • • • • • • • •	1	1	8500	5.3	il	1	• • •		
14 15	49 48 134		2 4	8	1	2	2 1				3	8500 5500	4.8	o]	: (1		
20	58 61	16	16	16	:::					:::	1	23000	5.9	::	: :::	• • •		
23	27		1	Į.	•	•••	•	•••	•••	•••	10	24000	6.4	••		• • • • • • • • • • • • • • • • • • • •	•	***
24 25	55 28	15	5) L5	15		:::	: :::	:::		1	1	21000	6.4	::		: ::		
26 27 31	381	106	32	32		74	t 7±		• • •	• • • •	3:	20000	6.2	7	1 3	в 4.	2 .	
33 34 35	55	5 10	5 16	19							1	2000	5.7	,	i ::	• • • •		
37	37	10	10	10	•	***	• • • •	•••	•	•••	1		5.7		• ••	• • • • • • • • • • • • • • • • • • • •	•	
39 40 44	78 51	2	7 27	21	,	• •					2	1 21000 7 2300	5.9		: ::	: ::		**
45 46	37 36	1	3 13 4 14	13						:	: 1	2300 2300	5.9	3	: ::	:) ::	: :	**
47 48 49	61	22	2 22	22		• • •	• • • •				2	2900	6 - 1		• ••	• •	•	**
50	130	34	4) 34 5) 35	34	• • • •	•			· ···	•	• 3	2 1750	5.6	١	1	•	•	** **
52	13	5	3	•••	•	•••	1	•			• ••	•	•		* **	1	'	**
25 1 2	84	3:	2 24	22	2 2	2	в		• • • •	• • •	. 2	0 1000	5.7	7 1	1 6		1 .	1 2
3 4 5	62	3 2	0 19	19	3	:	:\ ::	: ::		:	1 1	2 1000 4 1050	5.9	9	6 7	6 5	0	**
6	131	. 5	2 52	2 5:	L 1	ı ا	• • •	•	• ••	• • • •	• 4	3 1050 8 1100	5.9	9	9 6	3 4	• 0	**

Fort Wayne, Ind.

				All housin	g units l	y condit	ion and pl	umbing					Oceu	pied hou	sing units			
Blocks			000-00-00-00-00-00-00-00-00-00-00-00-00	Sound			Deterio	rating			Ow	ner occupie	ed	Ren	ter occup	ied		1.01
within census tracts	Total popu- lation	Total	Total	With all plumb- ing facil- ities	lack- ing some or all facil- ities	Total	With all plumb- ing facil- ities	Lack some of facili With flush toilet	or all	Dilap- idated	Total	Average value (dollars)	Average number of rooms	Total	Average con- tract rent (dollars)	Average number of rooms	Occu- pied by non- white	or more per- sons per room
8 9 10 12 13 14 15 16	98 143 123 75 125 107 69 62 108	71 46 79 76 76 76 76 76 76	31 42 39 19 18 27 26 46	31 42 37 19 34 36 26 24 46	2	2	2				27 28 27 17 21 27 15 12 35 25	13500 12500 15000 20000 13000 9000 10000 12000 14500	6.19 6.19 7.62 6.11 5.64	3 16 12 2 14 10 9 12 12	66 86 112 67 63 64 129	5.1 3.9 5.1 4.3 3.7		2 2 1 2 1 1 1
19 20 20 20 20 20 20 20 20 20	83 95 106 176 88 180 110 81 27	39 31 30 62 38 68 36 36 13	35 31 29 60 38 66 36 13	35 31 29 60 37 66 36 36 13	1	1 2	2			***	24 25 26 42 15 46 31 22 10	15500 13500 12500 11000 9000 12500 11500 14500 16500	6.0 6.2 6.1 5.7 5.9 6.0 6.1 6.5 5.7 6.3	10 6 3 16 20 18 5 11	73 66 72 83 84	3.7 4.9 3.4 4.7 4.8 4.4		1 2 1
28 29 30 31 33 34 35 36	49 116 32 156 133 96 **304 **88 100	15 38 14 63 47 31 62 23 36	14 62 47 31 62	38 14 62 47 31 51 23	 		1	**** **** **** **** **** **** **** **** ****			12 26 11 52 46 27 33 21 34	10000 16000 12000 21000 14000 19000 27000 31000	5.4 6.5 6.1 6.6 6.1 5.8 6.3 7.1	28	2 79 5 59 6 4 6 6 6 6 6 6 6 6 6 6 6 6 6 6 6 6 6 6	3.2	1	3
38 39 40 41 42 43 44	308 55 47 84 55 110 49	15	15 26 21 38 15	16 15 26 21 38 15	•••	2	• • • •	0 0 0 0 0 0 0 0 0 0 0 0 0 0 0 0 0 0			93 16 9 21 21 36 15	17500 11500 12000 14000 17500 14000	6.4 5.7 6.0 6.4 6.5 6.2		1	6.5		•••
26 1 2 3 4 5 6 7		25 26 70 68 34 44 21	14 16 30 37 33 44 16	14 16 30 37 33 41 14	3	257 11 36 30	11 9 37 30 30 4 2	1			10 14 20 21 21	10500 1 9500 2 8500 10000 1 12500 7 13000 7 11000	5 6 5 5 6 5 6 5 6 6 5 6 6 6 6 6 6 6 6 6	2 2	4 6 0 6 2 7 1 6 7	7 4.5 9 4.6 7 4.6 0 4.6 7 4.6 7 4.6 7 4.6	2	1 1 1 2
10 12 12 13 14 15 16 17	101 114 95 113	29 36 44 45 39 30	25 23 17 28 30 41	29 9 23 15 26 30 41	2		9 15 25 16 9			11	33	1 1200 7 1100 1 1250 3 1050 1 1150 0 1200 7 1000 8 1200	5.0 5.0 5.0 5.0 5.0 5.0 5.0 5.0 5.0 5.0	1 1 2 7 7 7 1 7 1 2 1 2 1 2 1 2 1 2 1 2	2 7 9 7 1 7	5. 2 3. 3 3. 4 4. 2 3.	4 5 2 8 0	1
20 21 22 25 26 27 28 29	73 93 85 67 101 85	5 2: 5 3: 7 2: 1 3: 5 3: 5 3: 5 3: 2 2:	1 15 3 32 3 30 5 20 7 37 1 34 3 34 3 34	19 20 29 20 20 20 20 20 20 21 31 31 31 31	1		2 2				2 1 1 3 2 2	1 1100 7 1000 6 1050 0 1200 6 1150 8 1050 5 1150 9 1400 0 1200	000000000000000000000000000000000000000	0 1 6 1 7 5 8 8	3 6 5 7 4 6 1 8 5 6 6 6 6 6 6 6 6 6 6 6 6 6 6 6 6 6 6	7 4. 2 4. 4 4. 5 3.	4 3 7 9 8 8 4 6	
31 32 33 34 35 36 37 38	84 76 59 10: 21:	4 3 1 1 5 2 9 2 1 2 1 3 1 1 2 4 4 1	1 3 1 2 1 2 2 2 2 1 2 3 3	1 24 2 25 2 26 2 26 7 17			1 1 6 6 6 8 7 7 3		1		1 2 2 2 1 1 2 1 1 1 1 1 1 1 1 1 1 1 1 1	2 1350 7 2300 4 1200 8 2200 2 1400 7 1500 3 2200 2 1700	6.	3 3 1 4 5 2 6 9 8	1 3 2 5 4 7 2 3	56 3	4	
41 42 43 44 45 46 47	9: 86 6' 7'	5 2 7 2 9 2 2 3	2 2 2 3 4 1 5 1 1 1 1 1 1 1 1 1 1 1 1 1 1 1 1 1	24 8 27 8 28 3 28	3						2 2 2	2 1500 0 1050 3 1400 1 1150 1 1400 7 1150	5 0 5 0 5 0 6	7 7 6 0	4 3 7 12		6	

Table 2.—CHARACTERISTICS OF HOUSING UNITS, BY BLOCKS: 1960—Con.

				All housin	g units l	by condita	ion and plu	ımbing			,		Осси	pied hou	sing units	espirate management		
Blocks				Sound			Deterio				Ow	ner occupie	ed	Ren	ter occup	ed		1.01
Blocks within census tracts	Total popu- lation	Total	Total	With all plumb- ing facil- ities	Lack- ing some or all facil- ities	Total	With all plumb- ing facil- ities	Lack: some of facili With flush toilet	r all	Dilap- idated	Total	Average value (dollars)	Average number of rooms	Total	Average con- tract rent (dollars)	Average number of rooms	Occu- pied by non- white	or more per- sons per room
49 50 52 53 54 55 56 57	61 39 99 28 55 51 **67 79 71 66	21 13 39 13 20 20 23 21 24 22	16 11 35 12 14 22 17 16	16 11 33 12 12 13 21 17 17	1	5241861376	5 2 2 1 8 6 1 3 7	2			16 9 30 3 13 19 15 19 24 16	14000 12500 15500 15500 12500 12500 12500 12000 12000	6.1 5.8 5.2 5.2 5.2	.5 3 7 7 1 1	61 55 75	4.3	• • •	1 1 1 2 3 2
59 60	66 56	25 18	21 13	21 13	:::	4 5	4 5	:::	• • •	•••	22 18	12500 11500		-4.4	1	:::	•••	
27 2 4 5 6 7	*4211 244 83 131 66 42 23 42 13	4	55 39 38 2 4 9	50 38 37 2 4 9	27 5 1 1	305 28 1 7 25 6 1	9 1	12 2	0 1 0 0 0 0 0 0 0 0 0 0 0 0 0 0 0 0 0 0	26	37 31 31 13 10 2	7500 8500 9000 8500 9000	5.7 6.0 6.5 6.4 6.4	1	6 6 6 6 6 6 6 6 6 6 6 6 6 6 6 6 6 6 6	3.4 4.2 3.5 4.2 3.4 4.2	2	12
10 11 12 13 14 15 16 18	125 95 154 *149 93 99 131 62 68	57 57 47 47 67 27	51 51 26 26 19 27 27	33 47 37 26 19 17 27 24	2	1 1 14 16	2 1 13 18 38	1	0 0 0 0 0 0 0 0 0 0 0 0 0 0 0 0 0 0 0		24 1 3: 3 2: 1 3:	9000 9500 8000 4 8000 1 8000 2 7500 11500	5.7 5.5 5.7 5.7 5.5 5.7 5.5 5.7 5.6 6.0	1 1 1 3	4 6 5 7 6 4 6 5 6 4 6 8	3 4.0 7 3.0 5 4.0 4 3, 1 4, 5 3, 4,	0 6 2 8 0 4 3	2561131111111111111111111111111111111111
21 22 23 24 25 27 28 29	46 53 107 105 89 94	2 2 2 3 3 3 3 2 2	2 19 19 19 19 19 19 19 19 19 19 19 19 19	25 25 25 25 25 27 27 27 26	3	12	1 2 2 12 5 6 6 9 1				1 2 2 2 1 2 2	7 900 7 1000 8 1100 1 1100 4 800 2 800 3 1100	5.5 5.5 5.5 5.5 5.6 5.6 5.6 5.6 5.6 5.6	1	9 6 6 7 7 8 6 6 6 4 3	5. 4. 5. 4. 1. 5. 4. 1. 5.	6 5 4 5	0
32 34 35 36 37 38 40 41	97 84 109 69 77 51	7 3 4 3 7 2 7 2 8 2	3 4 4 1 1 3 7	3 4 3 1 3 0 5 5 1 6	77	1	2 2 9 8 8 18 2 2				2 2 1 1 1 1 1 1 1	1100 1 850 6 800 8 800 3 800 6 950 8 1150 7 1050	0 6.6 5.0 0 5.0 5.0 5.0 5.0 5.0 4.0	1 1 1 1 1 1 1 1 1 1 1 1 1 1 1 1 1 1 1	3 · · · 7 · · · 7 · · · · · · · · · · ·	5 4. 7 5. 9 4. 1 4.	7	
44 46 47 48 49 53 55	54 84 124 35 5	3 4 4 3 4 9 1 9 2 8	1 1 2 3 4 4 6 1 5 2 4 9	5 1 2 3 3 4 6 1 5 2	5 5 5		1				2 2 1 1 2 2		4. 00 5. 00 5. 00 5. 00 5.	8839	15 7 11 7 15 6	76 44 71 44 77 559 3	.3	2 2 4 4 4 4 4 4 4 4 4 4 4 4 4 4 4 4 4 4
57••• 58••• 59••• 60••• 61•••	6 6	6 1 9 4 1 6 2	0 1 9 1 2 2	9 1	2 9 9 2 1						1	0 1100 0 1300 9 1400 7 1250 9 1150 8 1250	00 4 · 00 5 · 00	8 4 5 5				• • • • • • • • • • • • • • • • • • •
28 1 2 3 4 5 6 7 8	14 18 20 *14 9	0 5 6 6 6 6 6 6 6 6 6 6 6 6 6 6 6 6 6 6	5 5 5 6 8 5 8 4 3 4 3 4 3 5 3 1	51 4 51 6 50 5 54 4 54 2 54 2 55 2 55 3	8	1	4 4 8	8				11 1050 88 1050 19 950 33 1000 39 1100 23 1000 19 1052 23 1200 20 1200 15 1050	50 50 50 50 50 50 50 50 50 50 50 50	4 7 7 7 2 7 8	14 12 4 8 8 9 7	64 4 62 3 65 58 69 3 71 3	. B . 6 . 6 . 6 . 6	7
10 11 12 13 14	100	5 01 06 05	19 12 34	17 2 18 1 59 3	16 18 19 19	1	1 3 1	5 1 3 1 4		: :	1	28 1100 20 900 10 1300 25 850 20 95 22 100	00 6 00 5 00 6	1 4	10 9 16 12	56 4 67 4 64 3 65 3	.4 .0 .3	• • • •

-				All housi	ng units	by condi	tion and p	dumbing		erenine ma			Occ	upied hou	sing units			
ntt				Sound			Deteri	orating			O _w	ner occupi		r i.	iter occup			
Blocks within census tracts	Total popu- lation	Total	Total	With all plumb- ing facil-	Lack- ing some or all facil-	Total	With all plumb- ing facil-	some	king or all ities No	Dilap- idated	Total	Average value (dollars)	Aver- age num- ber	l'otal	Average con- tract rent	Aver- age num- ber	Occu- pied by non- white	0.01 or more per- sons per
				ities	ities		ities	flush toilet	flush toilet			(uonan)	rooms		(dollars)	rooms	white	room
16 17 18 19 20 21 23 24 25	109 129 94 79 56 104 60 57 62	44 55 86 42 42 42 42 42 42 42 42 42 42 42 42 42	33 32 24 18 16 38 21 23	33 31 17 16 36 21 23 19	1 2	11 6 12 5 6 3	11 6 12 5 6 3			1	19 19 19 10 15 15 17	9000 9300 10000 8500 10000 11000 9500	5.5 6.5 6.5 5.6 5.6 5.6 5.6 5.6 5.6 5.6	22 17 14 6 7 9 4 4	71 62 66 77 67 73	######################################	, , , , , , , , , , , , , , , , , , ,	3 4 4 2 2
26 27 28 29 30 31 32 34	54 58 54 63 69 88 78 53 82 78	17 18 15 19 23 30 26 20 29	16 17 14 17 23 29 25 16 29 23	16 17 14 17 23 29 24 14 29	1 2	1 1 2 2 4 4 4	1 1 2 2 4 4 2 2	***	*** *** *** *** *** ***	1 0 0 1 0 0 1 0 0 1 0 0 1 0 0 1 0 0 1 0 0	15 16 13 15 21 27 25 25 22 22 23	10000 11000 12000 14000 12500 10000 9000 8500 11000	545525385455	N 2 2 4 4 1 5 6 4	76 53	4.0	0 7 0 0 7 0 0 0 0 0 0 0 0 0 0 0 0 0 0 0 0	1 2 3 1 1 2
36 37 38 40 41 42 43 45	76 48 146 76 7 42 79 90 63	29 16 53 29 20 28 29 28 18	28 16 52 29 20 27 28 26	28 16 52 29 20 27 28 26 17		1	1			•••	26 16 46 21 15 22 26 24	10500 10000 13000 12000 10000 11500 10000 10000	5.8 5.8 5.4 5.4 5.8 5.2 9	2 • 5 ± • 8 5 7 2 ±	77	5.6		1 1 1 2 1 1
46 47 48 49	67 73 84 78	24 23 29 25	23 22 26 24	23 22 25 24	1	1 1 3 1	1 1 3 1		***	***	23 20 26 18	9500 11000 12000 13000	4.9 5.3 4.8 5.8	1 3 2 7	76	5.9	•••	3 1
29 4 5 6 7 8 9 10	3391 26 67 68 63 100 83 86 73 76	1105 11 22 26 22 33 27 31 28 28	1046 10 19 26 22 33 27 30 28	1037 10 18 26 21 33 27 30 28 25	1	45	37	6	2 *** *** *** *** *** ***	14 1 2	905 14 17 17 26 25 26 20	11000 10000 9000 7500 9500 10500 11000 13500 12500	5.5.4046755555555555555555555555555555555555	165 6 7 6 4 5 1	73 61 60 48 77 77	4.4 3.2 4.7 4.3 4.8 4.8	2	64
12 13 14 15 16 17 18 20	100 62 86 131 28 47 29 18 8	32 20 33 42 12 14 8 6 4	30 20 31 41 11 12 8 4	30 20 31 39 11 12 8 4	2	2 1 1 2	1 2 1 2 	1		1	25 19 26 36 7 12 7 5	11000 11500 11000 10500 12500 9000 10500 7000	5.9 5.2 5.3 4.9 5.8 7 4.6 5.9	7 1 7 5 3 2 1 1 1	71 61 67	4.7 3.6 4.2		1 2
22 23 24 25 27 28 29 30	32 11 9 54 121 134 - 41 108 39 63	12 33 17 39 46 14 35 17 22	9 15 38 40 13 33 17 21	9 15 37 40 13 33 17	1	3 1 1 6 1 2	3 1 1 6 1	1	1	1	11 27 28 12 26 14 20	6500 6500 8000 7500 13500 15500 11500	5.2 5.0 5.0 4.8 5.7 5.3 4.5 5.6	5 6 11 15 2 5 3	67 70 66 140	4.7 4.0 4.4	* * * * * * * * * * * * * * * * * * *	2 5 3
32 33 34 35 36 38 40	51 49 73 69 59 62 68 78 87 23	17 18 23 25 18 23 23 22 21	16 18 23 25 18 23 23 22 21 7	16 18 23 25 18 23 23 22 21 6	1	1	1			3	17 16 19 21 16 21 22 21 21	11000 12500 12000 11000 10500 11500 15000 15500 8500	6.0 5.3 5.7 5.5 5.4 5.0 5.6 5.7	2 3 3 2 2 1 1 1 2				1 1 2 1
44 45 45 47 49 50 52	65 18 16 5 9 16 38 11 24 44 39	16 3 5 12 5 13 4 2 11	16	16	1	2	1 2	1		1	16 4 5 13	8500 7000 13500	5.3 5.0 4.8 5.0 5.0	1				1

Table 2.—CHARACTERISTICS OF HOUSING UNITS, BY BLOCKS: 1960—Con.

			~	All housin	g units l	by conditi	ion and pl	umbing					Occu	pied hou	sing units			
Blocks	,			Sound			Deterio				0,4	ner occupio	ed	Ren	ter occupi	ied		101
within census tracts	Total popu- lation	Total	Total	With all plumb- ing facil- ities	Lack- ing some or all facil- ities	Total	With all plumb- ing facil- ities	Lack some facil With flush toilet	or all	Dilap- idated	Total	Average value (dollars)	Average num- ber of rooms	Total	Average con- tract rent (dollars)	Average number of rooms	Occu- pied by non- white	or more per some per room
54 55 57 58 500 61 63	52 77 84 65 48 91 73 69 65	13 18 22 21 13 25 25 27 23	13 18 22 20 13 22 25 27 23 28	13 1820 132 132 25 27 27		3	2	1			9 17 21 20 13 21 20 23 22 23	13000 14000 14500 13000 15500 10500 11000 10000 10500	5.6 5.5 5.5 5.8 4.9 5.1 5.1	3 1 1 4 4 4 3 1	***	5,2	161 161 171 171 171 181 181	Parameter of the parameter by the territory
30 2 3 4 6 7	4722 111 27 88 109 160 102 76 56	1617 30 28 23 33 39 29 28 18 25	10 28 33 39 29 28 18	10 28 32 39	1	25	25			2	10 24 33 36 27 23	16000 16000 15500 15500 14500 12500				**************************************	1	***
10 11 12 13 14 15 16 17	74 75 75 61 69 38 39 60 82	17 15 26 32	29 25 21 26 16 13 25	29 25 21 26 16 13 25	•••	1 2 1	1 2				22 19 21 14 12 24	13000 14500 13000 12000 10500 11500 11500	5.2 4.8 5.5 5.1 4.6 4.5 4.6		2			4 4 4 4 4 4 4 4 4 4 4 4 4 4 4 4 4 4 4
20 21 22 23 24 25 26 27 28	76 98 77 74 85 96 66 118 75	26 25 34 37 25 37 25	32 24 33 36 25 36	23 24 33 36 23 36 24		1	2 3 1 1 1 1 1 1 1 1 1 1 1 1 1 1 1 1 1 1		• • •		31 20 30 31 21 32	12500 10500 12000 14500 14500 12500 12500 12000	5.40 5.60 5.45 5.75 5.75		2 208	3.0		
30 31 32 33 34 36 37 38	122 87 82 101	32 35 34 33 33 32 26	31 35 34 33 33 33 33 32 37	31 35 34 32 32 33 25	1		1				20 37 20 20 21	14500 15000 1 12500 9 12000 9 11500 0 13500 3 11500	5.9 5.2 4.8 5.0 4.8 4.8 4.8		5 84 33 35 3			
40 42 43 44 45 46 47 48	70 69 110 107 101 54	39 26 17 35 35 31 22	20 20 20 20 20 20 20 20 20 20 20 20 20 2	26 17 25 35 35 31 31 32							3 2 1 3 3 2 1	6 12500 5 13500 6 14000 3 15500 4 17000 7 21000 2 15000 7 10500	5.0 5.0 5.0 5.0 5.0 5.0 5.0 5.0 5.0 5.0	7	2	0 3.	6	**************************************
50 51 52 53 55 57 58 59	76 57 89 93 111 63	20 16 3 3 13 3 13 3 26 3 3	2 1 3 1 3 1 3 1 3 1 3 1 3 1 3 1 3 1 3 1	2 29 3 18 3 30 4 30 2 12 4 34	2						1 1 2 2 1 3 1 2	9 10500 5 10500 6 12500 7 12000	4.00 4.00 4.00 5.00 5.00 5.00 5.00 5.00	7 7 8 1	5 8	8 5	0	1 1 1 1 1 1 1 1 1 1 1 1 1 1 1 1 1 1 1
31 2 3 4 5 6 7	24 29 33 38 206 40 13°	1 1 1 1 1 1 1 1 1 1 1 1 1 1 1 1 1 1 1	20 10 11 11 12 12 12 12 12 12 12 12 12 12 12	1 1 1 1 1 1 1 1 1 1 1 1 1 1 1 1 1 1 1	5	3 1			3		4	4 1300 9 1800 0 1200 7 1350 9 1150 2 950 7 1550 3 1200 5 1050 2 1300	5. 5. 5. 5. 5. 5. 5. 5. 5. 5. 5. 5. 5. 5	9 4 1 1 1 9 6	3 4 4 6 6 4 7 8	31 4	3	
10 11 12 13	6. 50	2 2 2	5 2 2 2 6 2	5 2 2 2	2			: ::	: ::			1400 123 1200 18 1150 11 1150 11 1150	0 4. 0 4. 0 5.	7	5	78 4	2	

Fort Wayne, Ind.

Table 2.—CHARACTERISTICS OF HOUSING UNITS, BY BLOCKS: 1960—Con.

				All housin	g units l	y condit	ion and pl	umbing	nostranisca n	70 00020 000	zanestę Glievikie		Occu	pied hou	sing units			
Blocks				Sound			Deterio	rating			Ow	ner occupio	ed	Ren	ter occup			1.01
within census tracts	Total popu- lation	Total	Total	With all plumb- ing facil- ities	Lack- ing some or all facil- ities	Total	With all plumb- ing facil- ities	Lack some of facili With flush toilet	or all	Dilap- idated	Total	Average value (dollars)	Average number of rooms	Total	Average con- tract rent (dollars)	Aver- uge num- ber of rooms	Occu- pied by non- white	or more per- sons per room
15 16 18 19 20 21 23	79 130 147 25 142 27 44 35 28 49	26 46 51 8 44 11 13 14 11	25 46 51 8 44 11 12 12 14 11	25 46 5 8 44 112 14 114 115		1	1		***	* * * * * * * * * * * * * * * * * * *	21 42 46 7 42 8 11 14 8	12500 17000 11000 9500 10500 12000	5.92.30 5.56.88 6.4.89 4.17	4 3 4 2 2 2 2	1 0 0			1 2 2
25 26 27 28 29 31 33 34	56 41 46 84 38 53 653 68 55	21 14 18 31 15 30 23 22	30 23 22	20 13 16 31 14 15 30 23 22	1	2	2				20 13 15 28 12 13 25 21 20	12000 11500 12500 20000 17500 15000 14000	4.8 4.5 5.2 5.1 5.9 5.4 5.6 5.5					1
37 38 40 41 42 44 45	65 30 44 43 42 78 94 81 60	21 14 13 12 13 22 28 18	12 11 9 22 28 27 16	21 11 12 11 9 22 28 27 15		3 1 1 4 ••••	3	1	0 4 0 0 0 0 0 0 0 0 0 0 0 0 0 0 0 0		20 8 11 10 12 18 25 24 17	11500 11500 12500 11000 13000 12000 12000	5.5 4.5 5.4 5.4 5.4 5.4 5.4 5.5 5.5 5.5		64			3
47 481 52 53 54 56 56	85 63 58 69 80 75 94 66 38	21 24 24 26	19 21 24 23 26 24	24 8		1	1		0 0		21 21 24 21	1 15500 18500 16500 17500 1 17500 1 17000 1 15500 7 14000	5.5 6.6 6.3 5.7 5.4	••	1			
59 60 62 63 64 66 67 68	57 48 5 14 7 4 **6	16	14 16	14 16		2		* * * * * * * * * * * * * * * * * * *	0 0 0 0 0 0 0 0 0 0 0 0 0 0 0 0 0 0 0		10	11000 B 12000	5.4		5 5	9 4-6	3	
70 71 72 73 74	16 23 28 19		5 3 7 5 5 5 5 5 5 5 5 5 5 5 5 5 5 5 5 5	3 4 7 5 3		1	1 1 1 1 1 1 1 1 1 1 1 1 1 1 1 1 1 1 1		• •	2	i	4 7000 7 7500 5 8500	5.0	2	2			:
32 2 3 4 5 6 7	59 59 50 50 50 50 50 50 50	20 10 20 10 10 10 10 10 10 10 10 10 10 10 10 10	20 15 22 15 1 11 1 15 1 16 1 16	20 18 22 19 11 16 14 36	1						1 1 1 1 3	4 2000 5 2100 2 1250	7.6.6.5.5.6.6.6.6.6.6.	97	6 10	2 4.	5	
10 11 12 14 15 16 17 18	94 44 56 50 100	3 3 1 1 5 1 8 2 8 2 4 1 0 3	0 26 6 15 7 15 0 20 1 2 8 1 1 2 3	3 28 5 15 7 20 2 27 7 17 2 32	5		2 2 2 1 1 1 1 1 1 1 1 1 1 1 1 1 1 1 1 1				111111111111111111111111111111111111111	2 1350 0 1200 4 1500 8 1200 9 1450 5 1750 11 1600 8 2100 2 2700 7 4200	0 5 6 6 6 6 6 6 7 ·	4 1 9 1 7 3 5 3			5	
21 23 24 25 26 27 28 29 31	100 8. 12: 12: 4. 4.	2 4 8 2 0 8 3 8 3 1 1 2 1 1	1	35 5 5 7 1 5 1 1 5 1 1 1 1 1 1 1 1 1 1 1	5		1					1750 1750 1750 1750 1750 1750 1750 1750	0 6 0 6 0 6 0 5 0 5	0 4 3 3 4 2	••			

Table 2.—CHARACTERISTICS OF HOUSING UNITS, BY BLOCKS: 1960—Con.

				All housin	g units l	ay condit	ion and pl	umbing					Occu	pied hou	sing units			
Blocks				Sound			Deterio				Ow	ner occupi	ed	Ren	ter occupi	ed		101
within census tracts	Total popu- lation	Total	Total	With all plumb- ing facil- ities	Lack- ing some or all facil- ities	Total	With all plumb- ing facil- itics	Lack some facili With flush toilet	or all	Dilap- idated	Total	Average value (dollars)	Average number of rooms	Total	Average con- tract rent (dollars)	Average number of rooms	Occu- pied by non- white	Od Hugge Per- Soma Per Popus
32 33 34 37 38 40 41 42	38 63 55 150 55 25 43 63 108 73	12 17 17 17 15 6 9 19 35	16 17 47 15 69 1953	12 16 17 47 15 6 9 19 35		* • • • • • • • • • • • • • • • • • • •				1	11 15 15 40 12 6 8 15 32	18000 17000 17000 18500	5.95 5.48 7.17 5.26 6.2	1 22 3 3 3 4 3 4	•••		1 * * * * * * * * * * * * * * * * * * *	
44 45 46 47 48 49 50 51 52	**13 45 78 45 38 71 97 87 33 67	17 22 16 12 22 31 28 10	19 20 20 10 10 10 10	16 22 16 12 22 31 28 10			1			•••	. 16 22 14 12 22 30 28 10	18500 15500 21000 20000 18500 26000 36000	6.8 7.6		0 1 0	**** **** ****		
54 55 56 57 58 59 61 62	35 43 30 76 51 72 50 53 42 39	9 13 10 21 13 23 16 16 12 14	10 21 13 23 15 16	21 13 23 15		1		1 · · ·	* 4 0 0 0 0 0 0 0 0 0 0 0 0 0 0 0		9 13 21 13 22 15 15 12	39000 42000 31000 39000 27000 20000 23000	8.1 10.2 7.0 7.2 7.0 6.5 6.5	1	0 0 0 0 0 0 0 0 0 0 0 0 0 0 0 0 0 0	* 4 1 * 4 0 * 6 0 * 6 0 * 7 0		The second second second
64 65 67 68 69 70 71 72	52 78 75 34 88 68 79 74 93	20 28 23 11 23 24 23 24 25 29	28 23 11 29 23 24 22 29	26 23 10 29 23 24 22 29	2	1	1		* # * * * * * * * * * * * * * * * * * *			19000 25000 22000 19000 19000 18500 14000	6.2 5.8 5.3 6.1 5.5 5.6	2 1 1 1		***	0.0	And the state of t
74 75 76 77 80 81 82 83	57 339 36 35 22 30 93 56 61 46	13 10 11 23 21	12 13 13 6 11 18 14	12 13 13 6 11 18 14		3	4 3 5			2	10 10 7 10	25000 20000 25000 8500 10000 9500 3 7500	5.5 5.8 5.8 5.0 4.6 5.1 4.7 5.5	332	75			The second secon
85 86 87 88 90 91 94 95	139	26 29 32 12 12 32 32 32 32	26 29 35 12 	26 29 35 33 12		0 0 0					27	35000 38000 38000 37000 37000 39000 39000	6.2 7.2 6.8 7.2 6.5 6.6 5.6					***
97 98 99 100 101 102 103 105 106	45 27 39 64 55 70	15 12 17 17 14 18	11 8 12 14 4 13 14	10 9 8 13 14 4 13 12 13	1	10	3 3	1	***			9 9000 9 9500 7 8500 9 10000 7 7500 3 5000 2 8000 5 12500	4.5 5.1 5.1 4.5 4.6 4.6 4.6 4.6		2	4.	7	# # # # # # # # # # # # # # # # # # #
107 108 109 111 112 113 114 115	42 31 52 44 41 53	12	117 177 177 177 177 177 177 177 177 177	11 17 17 10 10 10 10		1			•		1:	9 9000 6 7500 2 7000 1 9000 1 9500 4 8000 6 11500	4.9 5.2 4.6 5.3 5.3 4.4 4.4	2	5 5	5 4.	0 0 0 1 0 1 0 1 0 1 0 1 0 1 0 1 0 1 0 1	
3 1 2 4 5	**445 3.150 35	6	27	27					•		4	2 1400 8 2700 5 3000	5.2	2!	5	6.	7	

Element control tops		tais surviva en esta		All housing	ng units	by condi	ion and p	dumbing	VII.				Occi	apied hou	sing units			A STATE OF THE PARTY OF THE PAR
B	}			Sound				orating			Ov	ner occupí		<u> </u>	ter occup			4.01
Blocks within census tracts	Total popu- lation	Total	Total	With all plumb- ing facil- ities	Lack- ing some or all facil- ities	Tutal	With all plumb- ing facil- ities	some	king or all lities No flush toilet	Dilap- idated	Total	Average value (dollars)	Average number of rooms	Total	Average con- tract rent (dollars)	Aver- age num- ber of rooms	Occu- pied by non- white	or more per- sons per rootn
7 8 9 10 11 12 15 15 16	5 4 176 92 178 290 251 84 59	1 144 44 46 73 58 20 15 77	444 446 738 258 257	44 44 46 75 58 20 15 77	4 * * * * * * * * * * * * * * * * * * *	0 0 0 0 0 0 0 0 0 0 0 0 0 0 0 0 0		* • • • • • • • • • • • • • • • • • • •			424 427 447 457 405 457	16500 14500 15000 15000 15000 12500 12500	*************	1 2 4 3		* * * * * * * * * * * * * * * * * * *	1	*** 62 3 4 8 2 2 5
18 19 20 21 25 26 26 29	93 141 75 24 69 56 188 181 22	24 17 17 24 160 64 16	24 32 17 24 36 14 80 57 7	24 32 17 24 36 12 80 54 7	2	1	1	*** *** *** *** ***		2	24 316 6 213 77 38 6 12	13000 14500 13500 13500 7000 19500 19500 9500 15500	5555544445 5555544445	1 3 1 24 1 4	69	· · · · · · · · · · · · · · · · · · ·	9 9 9 9 9 9 9 9 9 9 9 9 9 9 9 9 9 9	26 2 4 2 7 1 1
30 31 32 33 34 35 36 37 39	45 64 73 55 21 14 17 15 33	15 18 27 18 4 4 6	125 18	12 14 25 18 5		3 3 2	23	2	*** *** *** *** ***	1	15 15 16 14 14 14 16 16 16 16 16 16 16 16 16 16 16 16 16	9000 10000 10000 9500	4.700 5.00 5.00 4.8	322	* * * * * * * * * * * * * * * * * * *	0 0	1	221
40 42 42 44 45 45 47 49	15 22 26 50 23 56 105 40 20	5 14 14 7 12 45 1	5 4 13 12 7 9 40	12 10 7 9 39	2	1122	2 3	i .1	0 0 0 0 0 0		54 44 42 42 13	7000 6000 7500 12000	4.6 5.1 4.9 5.8 5.8 7.3	171112	•••			2 2
51 52 53 54 55	42 98 33 149 67	15 27 14 40 21	10 27 14 40 21	9 27 14 40 21	1	3	1	1	1	2	11 25 11 37 19	17000 17500 18000 20000	3.4 5.6 6.3 5.7 5.9	4 1 2 1	1 1 1 1 1 1 1 1 1 1 1 1	***	* * * *	4 1 4
34 2 3 4 5 6 8 9	*5389 74 95 9 59 21 98 80 144 61	1683 19 22 2 16 7 26 23 43	1531 17 22 16 7 26 23 43	1531 17 22 16 7 26 23 43	2 0 0 6 0 0 6 0	143	142	1 *** *** *** *** *** ***	110 100 100 100 100 100 100 100 100 100	9	1429 14 17 15 24 23 40	15500 14000 14000 25000 31000 22000 28000 28000 23000	5.7 5.5 5.5 6.7 5.6 6.7 5.9	219	95	4.4	4 0 0 1 0 0 1 0 0 0 0 0 0 0 0 0 0 0 0	87 5 1
10 12 13 14 15 16 17 18	6 228 109 91 80 65 94 59 65	4 62 33 23 20 19 25 17 25	62 33 23 20 19 25 17 24	62 33 23 20 19 25 17 24 30			1	0 0	1 E 0		529 207 163 182 29	21000 12500 11000 13500 12500 12500 9000 12000 15500	5.8 5.0 5.2 5.2 4.9 5.7 4.7 4.7	*** 5 3 3 3 1 1 2 3	80	4 · 8 · · · · · · · · · · · · · · · · ·	0 0	THE PROPERTY.
20 21 23 24 25 26 27 28	62 81 78 79 81 71 38 84 75	26 23 20 23 24 26 16 13 35	21 22 20 23 24 26 16 13 33	21 22 20 23 24 26 16 13 33		5	5		0 0 0 0 0 0		21 22 17 19 22 23 14 13 24 21	20000 17500 15000 11500 11500 10000 10000 12000 16500	6.29 5.42 5.42 5.40 5.40 5.40 4.88 4.88 5.88	5 1 2 4 1 1 2 2 8 1	78	3.8	4 6 6 0 7 0 0 7 0 0 8 0 0 9 0	11111551111
30 31 32 33 35 35 37 38	72 107 49 79 91 120 130 46 37	24 33 123 233 36 40 15 15	24 28 5 3 24 28 26 15	24 28 53 24 26 15 15 16		5 7 20 9 8 14	5 7 20 9 8 14		0 4 9 9 4 9 8 4 9 9 4 9 9 4 9 9 4 9 9 4 9 9 4 9		23 33 11 20 28 35 38 14 14	20000 16500 13000 12000 16500 16500 13500 13500	6.0 6.1 6.0 6.7 6.6 5.6 5.9 5.9	355		6.8	* * * * * * * * * * * * * * * * * * *	1 2

Table 2.—CHARACTERISTICS OF HOUSING UNITS, BY BLOCKS: 1960—Con.

T		- Marian - Marian	<u> </u>	All housin	g units l	y conditi	on and pl	umbing	**************************************			<u> </u>	Occu	pied hou	sing units			mailteninez,
				Sound			Deterio			-	Ow	ner occupi			ter occupi	ed		101
Blocks within census tracts	Total popu- lation	Total	Total	With all plumbing facilities	Lack- ing some or all facil- ities	Total	With all plumbing facilities	Lack some facili With flush toilet	or all	Dilap- idated	Total	Average value (dollars)	Average number of rooms	Total	Average con- tract rent (dollars)	Average number of rooms	Occu- pied by non- white	I.OI or more per- sons per
40 41 42 43 44 45 46 47 48	87 30 51 62 38 65 83 87 85	25 8 182 13 188 25 28 34	5 8 8 0 3 6 4 5 8 8 4 5 8 8 4 5 8 8 4 5 8 8 4 5 8 8 8 8	25 8 18 22 13 18 24 25 28		0 0 0 0 0 0	3	1	•••		25 8 18 21 12 16 19 23 22 27	16000 14000 15500 11500 10000	5.0 4.6	1 1 2 8 2 5	85	4.8 4.6 4.4	**** **** **** **** **** ****	1 1 1 1 1 1 1 1 1 1 1 1 1 1 1 1 1 1 1
50 51 53 54 56 56 57 59	95 102 69 *63 102 98 58 102 95	29 30 16 22 30 31 27 53 29	31 27 33 29				•••	0 0 0 0 0 0 0 0 0 0 0 0 0 0 0 0 0 0 0			26 26 14 18 27 29 21 22	13000 16500 11500 11000 10000 9500 10500	5.7 6.4 4.8 4.9 4.9 4.8 4.9	21 33 25 25 25 25 25 25 25 25 25 25 25 25 25	74 68	3.6 4.8 4.2	• • •	1
61 62 63 64 65 66 67 69	51 32 88 44 36 45 45 48 74	23	15 24 19 13 23 14 14	15 24 19 13 23 14 14	4 0 0	11 10					12 23 11 12 23 11 12 21	14500 17000 18000 16500 15500 14500 16000	5.4 6.3 6.1 6.5 6.4 5.9 6.5 7.6		72			
71 72 73 74 75	133 100 17 41 13	27 7 12		6 1 3		9 19 5 8	19 5 8		,		2 25	13000 11000 15000	5.8 6.2 6.3		2		:	: :
35 2 3 4 5 6 7	52	12 42 42 12	2 43 4 43 4 4 4 4 4 4 4 4 4 4 4 4 4 4 4 4	5 5 2 12 2 42 4 2 42			1	0 0 0			1	7 1900 2 2100 1 1750	5 6 6 6 6 6 6 6 6 6 6 6 6 6 6 6 6 6 6 6		1			
10 11 12 13 14 15 16 17	45 30 42 32 51 16 18		3 1 1 1 1 2 2 1 1 7 7 2 2 2 2 2 2 2 2 2 2	3 13 8 8 1 11 9 9 2 12 6 6 6	2						1 1 1 2	8 1900 1 1800 9 1600 2 1950 6 1500	5 · 5 · 6 · 6 · 6 · 6 · 6 · 6 · 6 · 6 ·	7				
20 · · · 21 · · · · 22 · · · · 23 · · · · 24 · · · · 25 · · · · 26 · · · · 27 · · · · 28 · · · · 29 · · · · 29 · · · ·	59 59 49 8.	20 10 10 10 10 10 10 10 10 10 10 10 10 10	9 1 0 2 4 1 6 1 6 2 9	9 19 20 4 14 16 6 16 20 7 · · · · · · · · · · · · · · · · · ·	5			2			1 1 1 1 2 2	7 1900 4 1900 4 2000 5 1750 8 1100	0 6. 0 6. 0 6. 0 5.	2				4 4 4 4 4 4 4 4 4 4 4 4 4 4 4 4 4 4 4
30 31 32 33 34 36 37 38 40	3: 2: 3: 3: 2: 17	3 7 7 6 3 3 3 4 4 4	8 7 2 8 6 6 6 5 9	8 7 6 4 6 4 9	8 7 6 4		2 1 1 1 1 1 1 1 1 1 1 1 1 1 1 1 1 1 1 1	2			1 3	3 1800 8 1850 6 1500 7 1250 6 1250 6 2000 1450 9 1450 8 1250	6 6 5 5 6 6 6 6 6 6 6 6 6 6 6 6 6 6 6 6	8 1 5 7 9	8	70 5	-1	5 q
41 42 43 44	1 2	7	5 9 3	9	9		: ::	: ::		:: ::		7 1200 12 1500	5	4	1 2			**
36 1 2 3	. 2	4 5 2	7	7 27 2	7	i ::	•			: :	••	7 1450 7 1450 23 1450 7 1050	00 4	7	4	:: :		7

11278.1735				All housi	ng units	by condit	ion and p	olumbing				Care and Department of Con-	Осе	apied hou	sing units	enggan anganga		productions.
Blocks				Sound			Deteri	orating			Ow	ner occupi	ed	Ren	ter occup	ied		1.01
within census tracts	Total popu- lation	Total	Total	With all plumb- ing facil- ities	Lack- ing some or all facil- ities	Total	With all plumb- ing facil- itics	Some facil With flush toilet		Dilap- idated	Total	Average value (dollars)	Aver- age num- ber of	Total	Average con- tract rent (dollars)	Average number of rooms	Occu- pied by non- white	or more per- sons per room
4 5 6 7 9 10 12 13	22 27 13 **14 21 54 67 85 23 23	6 92 8 11 20 11 6	6 9 8 11 18 19 9	6 9 8 11 18 19 6	4 0	1 1 2	1 1 2		0 0 0 0 0 0 0 0 0 0 0 0 0 0 0 0 0 0	0 0	5 8 5 11 16	11000 12500 12500 14000 11000 9000 14000 11000	4.4.5.4.55.55.55.55.55.55.55.55.55.55.55	1 2 1		* * * * * * * * * * * * * * * * * * *	1 0 0 2 0 2 0 2 0 2 0 2 0 2 0 2 0 2 0 2 0	2 3 4
15 16 17 18 19 20 21 22 23	17 27 17 15 123 85 105 144 617 68	5 8 5 33 21 27 34 174 18	5 8 5 33 21 27 34 174 18	5 8 5 33 21 27 34 174 18	2 0 0 0 0 0 0 0 0 0 0 0 0 0 0 0 0 0 0 0	0 0	•••	0 0 0 0 0 0 0 0 0 0 0 0 0 0 0 0 0 0	0 0 0 0 0 0 0 0 0 0 0 0 0 0 0 0 0 0	9 9 0 9 8 8 9 8 8 9 8 8 9 8 8 9 8 8 9 8 8	48 5 32 18 24 32 161	12000 13500 14500 14000 15000 13000 13000	*55 *55555555	33 3		0 0 0 0 0 0 0 0 0 0 0 0 0 0 0 0 0 0 0	0 7 8 0 7 8	2 2 15
25 26 27 29 31 31 32 34	109 64 49 12 30 51 155 93 134 130	23 19 15 4 9 22 55 23 23 31	23 19 15 15 22 55 23 31 47	22 19 15 9 22 55 23 31				0 0 0 0 0 0 0 0 0 0 0 0 0 0 0 0 0 0 0			23 16 12 ••• 97 42 23 32 29 44 18	14500 18500 20000 22000 25000 13500 14000 14000	5.4 6.13 5.9 6.13 5.5 5.5 5.5 5.5	22 2 2 4	173	4 · 4 · · · · · · · · · · · · · · · · ·	# 7 9 6 8 8 7 7 8 7 5 4 7 5 8 7 6 8 7 7 7 6 8 7 7 6 8 7 7 7 6 8 7 7 7 6 8 7 7 7 6 8 7 7 6 8 8 8 8 8 8 8 8 8 8 8 8 8 8 8 8 8	611354
37 1 37 5 6 7 8 10	3007 60 13 97 288 71 204 30	23 24 806 22 42 72 18 20 50 19	766 19 21 68 18 20 46 18	762 19 21 68 18 20 45 18	4	34 3	31 3 2 4 4 4 1		2	6	721 17 21 66 16 18 47	13500 26000 26000 12500 14000 9500 9500 13000 10000	5.7 5.5 5.5 5.5 5.5 5.5 5.5 5.5 5.5 5.5	66 3	85	4.5		70 69 2 1 2 1
12 13 14 15 16 17 18 20 21	295 72 58 33 31 73 94 95 85	74 22 19 10 8 23 27 25 22	73 20 17 10 8 21 25 25 15	73 20 17 10 8 20 26 25 22	1	2	2	0 0 0 0 0 0 1.1.2.2.2.2.2.2.2.2.2.2.2.2.2.2.2.2.2.2	0 0 0 0 0 0 0 0 0 0 0 0 0 0 0 0 0 0 0 0	1	64 17 18 9 8 19 26 23 22 14	13000 10500 12000 11500 14500 15000 14000 17500 16500	5.14 5.14 5.5 5.5 5.5 5.6 5.6 5.6	9411	110	5.3	1	222
23 24 25 26 27 29 30 31	62 133 77 111 101 299 127 49 94 4	17 37 25 31 32 72 30 12 22	17 37 25 29 26 68 30 12 20	17 37 25 29 24 68 30 12 22	2	2 4 2	2 4 2	# # # # # # # # # # # # # # # # # # #	* * * * * * * * * * * * * * * * * * *	22	16 33 24 26 25 68 27 8	16500 15500 13000 10500 12500 12000 11500	5.6 5.5 4.0 5.1 5.1 5.5 5.5	12 14 7 4 2 4 2 4 2	71	3 x 6	0 0	2 5 16 5 1
33 34 36	78 10 5	23	23	25			• • •	• • •			20	11500	5.4	2	• • •	•••	, , ,	1
38 3 4 5 6 7 8 9	3368 25 202 57 12 51 123 25 80 34	1053 9 55 16 3 11 28 9 26	989 9 50 14 ••• 11 28 8 24	953 9 43 14 ••• 11 28 8 21	36	56	41	1	3	8	787 5 48 16 ••• 9 27 8 25	10500 13000 8500 7500 9500 13000 10000 10500	4.9 5.4 4.9 4.8 5.6 5.7 4.6 4.6	233 5 5 2 1 1 1 1 1	76	3.8	1	94
11 12 13 14 15 16	23 58 58 116 101 31 44	5 17 17 35 34 10	5 16 17 35 33 10	5 16 16 35 32 10	1	1	1				3 13 17 29 28 9	15500 11500 10500 9500 10000 .6500	5.0 5.5 4.9 4.8 4.9	2 4 4 4 1	* * * * * * * * * * * * * * * * * * *		1	1 1 4 3 1

Table 2.—CHARACTERISTICS OF HOUSING UNITS, BY BLOCKS: 1960—Con.

		odinosta depositivi di di		All housin	g units l	oy condit	ion and pl	umbing				die Mineria de	Occu	pied hou	sing units	***************************************	######################################	i de la compania del compania del compania de la compania del la compania de la c
Blocks				Sound			Deterio				O _W	ner occupi	nd	Ren	iter occup	ed		1.01
within census tracts	Total popu- lation	Total	Total	With all plumb- ing facil- ities	Lack- ing some or all facil- ities	Total	With all plumb- ing facil- ities	Lack some of facili With flush toilet	or all	Dilap- idated	Total	Average value (dollars)	Average number of rooms	Total	Average con- tract rent (dollars)	Average number of rooms	Occu- pied by non- white	or more per- sons per room
18 19 20 21 23 24 25 27	17 130 43 12 91 70 124 28 88 147	6 42 18 52 17 7 8 26 48	6 427 5 517 317 324 42	7 22	1 3 1 2	1	1			•••	5 37 10 1 25 13 29 7 19	10000 7500 12500 13500	4.8 4.7 5.1 5.3		69 77 5 5 5	4.0		3 19: 10: 1 1 1 1 5 3
28 29 30 31 32 34 35 36	154 146 83 204 104 99 111 98	29 70 36 33 36 32 29 32	28 29	41 27 64 33 31 32 30 26	1 2	4 2 2 5 3 2 4 1 1	2551211		0 0 0	:::	17 34 20 29 23 26	9500 11500 7500 9500 10500 14000 110000	4.9 4.9 5.4 5.4 4.9 4.9	1:	1 77 2 83 5 64 8 57 7 74	3.8 3.3 3.4 4.1 5.9 5.4 4.6		5262242
38 39 40 41	103 222 49 22	67 17		55 15		7	11	***			2 5	7500	4.5	1	5 5 8 2	5 3.	1	. 3
39 2 3 5 6 7	2513 73 589 54 66 7	23 175 14 17 14 17 4	23 175 14 17	20 174 14 17	3				***		14	1550 1950 1050 1050 1050 2500 2500	5.2 5.2 5.2 4.5 6.6		5 5 8 10 2	5 3.	6 9	16
10 12 13 14 15 16 17	91 80 33 43	29 22 8 12 1	22	2 2 1 1 1 1 1 1 1 1 1 1 1 1 1 1 1 1 1 1	2						2 2	1 2100 8 2100 1 2100 • • • • • • • • • • • • • • • • • • •	0 5.	77 11 55	6 7	0 4	5	1 1 1 1 1 1 1 1 1 1 1 1 1 1 1 1 1 1 1 1
20 21 22 23	14:	5 40 4 34	3:	3 3	8		6 4		: ::	:	3 3	5 1050 4 1000	0 4.	9	9 7	6 4	3	** 5 ** 9
40 2 3 5 6 7	25° 30° 24' 9° 7° 8° 5°	7 66 7 112 4 126 4 36 0 26 8 23 9 14	5 6 11 5 12 5 2 2 7 2 2	6 6 11 12 66 3 9 1	6266039						1	3 1850 2 2200 7 1700 5 1300 2 1250 9 1350 8 1450 8 1450 1350 7 1300	5. 00 5. 00 4. 00 4. 00 4. 00 4.	2 2 6 0 9 8 9 1	2 55 72 16 1 4	96 33 36 3	9	84 2 10 8 14 1 1
10 11 12 13 14 15 17 18	17 14 12 19 20 11 3	8 50 0 30 1 50 1 40 6 20 4 1	5 5 5 5 5 6 7 8 8	9 3 4 5 9 4 9 2 8 1	000934999888							1250 11 1200 13 1200 13 1950 14 1200 15 1950 14 2300 15 1350 15 1350 16 15 16 16 16 16 16 16 16 16 16 16 16 16 16	00 4. 00 5. 00 5. 00 6. 00 6. 00 5.	7	8 1 2	02 488 4	.3	5 4 1 1 1 1 1 1 1 1 1 1 1 1 1 1 1 1 1 1
20 21 22 23 24 25 26 27 28 29	7 9 8 7 *17 5 5 5 12	2 1 2 2 5 1 7 4 6 2 6 1 2 3	8 1 7 2 9 1 7 2 2 3 5	.8 1 17 2 19 1 17 4 17 4 17 2 13 2	2 8 9 9 9 17 12 19 19	1					***	22 160 18 150 24 175 19 160 17 185 38 260 14 260 11 220 31 210 26 210	500 500 500 600 600 600 600 600 600 600		2 1			300 300 100 100 100 100 100 100 100 100
30 31 32 33 34	15	18 1 12 1 11 1 159 4	5 2 4	13 15 12	13							14 230 12 250 15 280 8 300 42 175 42 175	00 6 00 6 00 7 00 5	-4	2			**************************************

Fort Wayne, Ind.

Table 2.—CHARACTERISTICS OF HOUSING UNITS, BY BLOCKS: 1960—Con.

340000	CIEM MOUNTAIN	no with the with		All housin	ng units	by condit	ion and p	dumbin g	CHICATOR STREET	. All to discuss higher				pied hou	sing units			
			[Sound			Deteri	orating			Ow	ner occupi	ed	Rer	ter occup	ied		1,01
Blocks within census tracts	Total popu- lation	Total	Tota!	With all plumb- ing facil- ities	Lack- ing some or all facil- ities	Total	With all plumbing facilities	Lack some facil With flush toilet	or all	Dilap- idated	Total	Average value (dollars)	Average number of rooms	Total	Average con- tract rent (dollars)	Aver- age num- ber of rooms	Occu- pied by non- white	or more per- sons per room
36	174	50	47	47	•••	3	1	2	•••	•••	46	10000	5.0	4		•••		2

U.S. CENSUS OF HOUSING: 1960

Series HC(3)-152

CITY BLOCKS


Gary, Ind.

Prepared under the supervision of WAYNE F. DAUGHERTY, Chief Housing Division



U.S. DEPARTMENT OF COMMERCE Luther H. Hodges, Secretary

BUREAU OF THE CENSUS
Richard M. Scammon, Director (From May 1, 1961)
Robert W. Burgess, Director (To March 3, 1961)





BUREAU OF THE CENSUS

RICHARD M. SCAMMON, Director (From May 1, 1961)
ROBERT W. BURGESS, Director (To March 3, 1961)

A. Ross Eckler, Deputy Director
HOWARD C. GRIEVES, Assistant Director
Conrad Taeuber, Assistant Director
Morris H. Hansen, Assistant Director for Statistical Standards
Charles B. Lawrence, Jr., Assistant Director for Operations
Walter L. Kehres, Assistant Director for Administration
Calvert L. Dedrick, Chief, International Statistical Programs Office
A. W. von Struve, Acting Public Information Officer

Housing Division-

WAYNE F. DAUGHERTY, Chief
DANIEL B. RATHBUN, Assistant Chief
BEULAH WASHABAUGH, Special Assistant
MILTON D. LIBBERMAN, Chief, Coordination and Research

Decennial Operations Division—Glen S. Taylor, Chief Electronic Systems Division—Robert F. Drury, Chief Field Division—Jefferson D. McPike, Chief Geography Division—William T. Fay, Chief Population Division—Howard G. Brunsman, Chief Statistical Methods Division—Joseph Strinberg, Chief

Library of Congress Card Number: A61-9347

SUGGESTED CITATION

U.S. Bureau of the Census. U.S. Census of Housing: 1960. Vol. III, City Blocks.
Series HC(3), No. 152.
U.S. Government Printing Office, Washington, D.C., 1961.

For sale by the Superintendent of Documents, U.S. Government Printing Office, Washington 25, D.C. or any of the Field Offices of the Department of Commerce - Price 35 cents.

Gary, Ind.

Table 1.—CHARACTERISTICS OF HOUSING UNITS, FOR THE CITY: 1960

Subject	Number	Percent	Subject	Number	Percent
All housing units	52,297	100.0	Occupied housing unitsCon.		
CONDITION AND PLUMBING	Ì		COLOR		
Second . With all plumbing facilities .	43,627 39,731 3,896	83.4 76.0 7.4	WhiteNonwhite	33,441 16,842	66.5 33.5
Lacking some or all facilities Deteriorating With all plumbing facilities	6,999 4,746	13.4 9.1 4.3	PERSONS PER ROOM	40,726	81.0
Lacking some or all facilities. With flush toilet. No flush toilet	[80	4.2 0.2	1.00 or less	9,557	19.0
Disposated.	1,671	3.2	AVERAGE NUMBER OF ROOMS		
Occupied housing units	50,283	100.0	Owner occupied.	5.1 3.6	:::
TENURE	}		VALUE AND RENT	Ì	\
Owner occupied Rester occupied	26,626 21,657	56.9 43.1	Average valuedollarsdollarsdollarsdollars	14,100 67	

NOTE. -- on the map for Gary approximately 2,360 blocks are identified.

Table 2.—CHARACTERISTICS OF HOUSING UNITS, BY BLOCKS: 1960

consommerch and part		PARTICIPATION OF THE PARTICIPA	enegoui@assreiotre	All housin	g units !	y combt	on and pl	umbing					Occu	pied hou	sing units			
THE STATE OF THE S	ŀ	1	market from the end	Sound		eries the set of	Deterio	erating			Ow	ner occupio	ed .	Ren	ter occupi	ed		1.01
Blocks within remans tracts	Total popu- lation	Total	Total	With all plumb- ing tacil ities	Lack- ing some or all lactl- ities	Total	With all plumb- ing facil- ities	Lack some c facili With flush toilet	räll	Dilap- idated	Total	Average value (dollars)	Aver- age num- ber of rooms	Total	Average con- tract rent (dollars)	Aver- age num- ber of rooms	Occu- pied by non- white	or more per- sons per room
10 - 1 - 0 - 1 2 - 2 - 2	*5876 2 10 57	1740 2 7	1569	1544	25	149	113	16 5	20	22	1218	9000	4.9 5.0 5.2	411	75	3.6	3	2.
3 5 5	52 54 55 19 39	23 12 13 6	13	20 12 13		1	1		•••		9 6 9 4 8	15000 16000 31000	4.3 5.2 5.8		71		1	
10 11 12	54 31 43 27	16 9 14 9	1.) 16 3 13				•••	•••	1	11	16500 18500 18000	4.9 5.5 5.4		2			
15 16 17 18	21 21 15	2				• • •						18000	5.6		1		: ::	
21 25 26 27	23 16 70 32	21	2		7						1	6 15000 7 11500	5.5	7	5 5	9 3.4	4	
28 29 30 31 32	226 36	23 64 21	5 3 4 1	1 2 8 5 8 1	8	2	7	2		5	6 1 3 ··	8 1800 2 950	0 5. 0 4.	7	0 7 8 2 9 7	5 3. 4 3. 6 4.	8	
33.+1 35.+1 38.+1	**6: 14 **3	1	3	2 1	: ::	• ••	: ::	:		:							:	
39 , , , 40 , , , , , , , , , , , , , , ,	3: 8: 8: 23	10 6 2 7 2 0 6	4 2 8	5 .0 .2 .5 .1 .6	2	1	5 2	6		4	1 6	7 850 2 1100 50 1150	00 4	8 8	., .,	2 4	3	1
58 59 60	. 3	6 5	2 .	N .	8	: :	1	: ::				9 2100 16 1650 12 1100	00 5	.3	1 .	:: ::		••
62 63 64 67 68	2 2 4	6 4 3 1	9 8 1	9 8 11 10	8 10								00 5 00 4 00 5 00 5	.0 .5 .1	1 1 1			
70 72 74 82		4 7 24	1 :		5					:: :	••	••	00 5	.0				

Table 2.—CHARACTERISTICS OF HOUSING UNITS, BY BLOCKS: 1960—Con.

	MATERIA PARA SA ESPANISA			All housin	g units b	y conditi	on and pl	umbing						Occup	ied hous	ing units			
D1 1				Sound	h 12-7-10 an annual and		Deterio	rating			0	wner oc	cupied		Ren	ter occupi	ed		1.01
Blocks within consus tracts	Total popu- lation	Total	Total	With all plumb- ing facil- ities	Lack- ing some or all facil- ities	Total	With all plumb- ing facil- ities	Lack some of facili With flush toilet	or all	Dilap- idated	Total	Aver val (doll	age ue ars)	Average num- ber of	Total	Average con- tract rent (dollars)	Average number of rooms	Occu- pied by non- white	or more per- sons per room
85 * * * * * * * * * * * * * * * * * * *	3 625 525 535 507 607 609	1 14 8 17 27 23 37 26	7 17 26 23 35	23 35		1	1		0 0 0 0 0 0 0 0 0 0 0 0 0 0 0 0 0 0		1 2 1 1 1 1	9 12 8 12 5 12 5 12 7 12	5000 5000 5500 5500 7500 5000		3 2 2 4 16	58	4.5		33 15 5
95 96 98 99 100 101 102	486 252 188 125 45 45 10	13 17 59 58 58 35 11	58 49 88 21 7	58 49 58 21 7 12		1 14 4 1	1		0 0 0 0 0 0 0 0 0 0 0 0 0 0 0 0 0 0 0 0	• • •		.6 1:	2000 2000 3000 7000	4.8 4.4 4.9 5.9 5.9	15 37 39 50 11	57 52 47 58	4.5 4.4 4.0 3.9		27 16 16 8 2
107 108 109 110 112 113 119	19 ++40 36 36 23 51 170	1:		5 11 4 8 7 7 3 8		1 6 3 5 5 5 5 5 5 5 5 5 5 5 5 5 5 5 5 5 5	5 5 5		•••		2	11 1 1 1 1 1 1 1 1 1 1 1 1 1 1 1 1 1 1 1	3000	5.7	-	72 73 74 75 75 75 75 75 75 75 75 75 75 75 75 75	2 4.	1	
121	154 154 16 16 16 16 16 16 16 16 16 16 16 16 16	1 2	3 1 3 3 3 3 3 3 3 3 3 3 3 3 3 3 3 3 3 3	5 13 5 36 5 5 5 5 18		1		2		1	1	8 1 28 1 5 11 5 10 7	7000 3500 4500 8000 10500 10500 8500	5.1 5.0 4.6 5.0 4.6 5.3 4.8	1	0 14	5 5 5 6 4 4 4 4 4 4 4 4 4 4 4 4 4 4 4 4	0	
135*** 135*** 126*** 127*** 138*** 142*** 158***	26	1 1 1 1 1 1 1 1 1 1 1 1 1 1 1 1 1 1 1 1	1 1 1 1 1 1 1 1 1 1 1 1 1 1 1 1 1 1 1	2 1:00 1:00 1:00 1:00 1:00 1:00 1:00 1:0	2		1	1		1	4	6 74	10500 12000 14500	5.0 4.7 5.7 5.5 3.8		6 7	5 5 5 3	.0	
156 157 160 162 163 165 170	100	2 2	4 2 0 2 0 8 1	6 4 2 3 0 9 7	1 00		1			1		24 31 20 82	16500 16000 16000	5	5 5 5 6 6 6 6 6 6 6 6 6 6 6 6 6 6 6 6 6	8	32 2	.8	
172 173 174 175 176 177 180 187	774	8 2	1		7 2		7					19 22 11	14000	5.5.	20	2 1			
QAC-2 2 2 3 5 6 8	4 2 4	8 2 4 5 6 1	7 10 7 15 16 18	6 9 13 14 15 14	36944		51 4 51 51 51 51 51 51 51 51 51 51 51 51 51	2 2 3 6	1		3 1	286 6 8 3 11 10 11 4 9	23000 33000 15500 26000 24000 26000 18000	5.55.66.64	5	1 4 3 2 2 1 2 1 2 1			1
10 · · · · · · · · · · · · · · · · · · ·		50 50 50 66 74	18 18 15 17 17	18 1 16 1 14 1 17 26 2	B		1 2	1 2			• • • •	13 14 12 15 20 10	3100 2200 3000 2700 2800 3200 2800	0 5 0 5 0 5 6	.3	3 2 7 5	110	4.6	

Gary, Ind.

T				All housir	ng units	by condit	ion and p	lumbing					Occu	pied hou	sing units		<u></u>	
- FI .	,			Sound			• Deteri	orating			Ow	ner occupie	ed	Ren	ter occup	ied		1.01
Blocks within census tracts	Total popu- lation	Total	Total	With all plumbing facilities	Lack- ing some or all facil- ities	Total	With all plumb- ing facil- ities	Lac some facil With flush toilet	or all	Dilap- idated	Total	Average value (dollars)	Aver- age num- ber of rooms	Total	A verage con- tract rent (dollars)	Average number of rooms	Occu- pied by non- white	or more per- sons per room
17 18 20 21 23 24 25 26	45 37 27 30 22 23 54 34 24 59	17 15 11 21 11 8 19 18 8 22	7	16 15 11 20 11 8 19 18 7		1	1	1			130 100 15 15 135 17	35000 31000 34000 34000 30000 21000 19500	8318343285 6565555555	3 1 5 1 1 3 2 2	85	3,4	0 0	1
28 29 30 31 32 34 35 36	78 2 52 52 70 63 52 45 51 25	26 13 16 19 17 14 11 16	13 14	24 13 14 19 17 14 10 16		2	2			*** *** *** *** *** ***	19 11 14 13 16 14 11 12	21000 17500 16000 18500 17500 26000 21000 22000	5	22 51	98	3.8	**** **** **** **** **** ****	2 1 1 1 1
38 39 40 41 42 43 45 46	12 5 68 2 14 18 13 48 41 56	. 5 2 40 1 4 7 5 15 11	39 39 6 5 14 10	39 39 6 5 14 10		1	1		•••	1	4 3 10 10	16500 22000 19500	55.5	26 2 1 5	89	4.0 3.4		1222
48 49 50 51 53 54 55 56	29 15 28 40 22 80 25 72 5	9 5 11 11 10 21 10 23 3	8 5 11 10 21 10 23	8 5 11 10 8 21 10 23	1 2	:::	1			•••	6 5 8 10 7 21 8 23	21000 25000 13500 18500 23000 25000 16500	5.0 5.0 4.1 4.7 5.7 5.3 5.4 5.1	3	• • •	***		1
58 59 60 61 63 64 65 66	24 66 84 48 61 52 31,5 2 42	8 18 22 14 16 19 12 4	8 18 22 13 13 19 11	8 18 22 13 13 19 11		1	1 3		* 1 * * * * * * * * * * * * * * * * * *		8 16 22 14 12 15 9	18500 18000 20000 18500 20000 22000 16000	5.3 5.4 5.1 5.0 5.2 5.7 5.0	1 3 2		•••		
68 69 70 71 73 74 75 76	36 39 19 46 193 52	10 6 11 48	12 10 6 11 48 12	10 6 11 48 12	•••	***	• • • • • • • • • • • • • • • • • • • •	0 0		:::	11 17 10 10 5 10 45	26000 25000 25000 20000 21000	5.6 5.8 5.8 5.8 5.2	2 2 3 1		***		
78 79 80 81 83 84 90 91	323 5 12 10 2 51 63 40	10 83 4 2 1 13 21 12 12	83 13 21	83 13 21 12		100		0 0 0 0 0 0 0 0 0 0 0 0 0 0 0 0 0 0 0		•••	10	23000 27000 23000 17500	5.8 5.6 5.2					
93 94 95 96 97 98 100 101	27 50 47 34 71 64 26	15 15 23 17	7 13 15 15 23 17 7	7 13 15 15 23 17 7				* • • • • • • • • • • • • • • • • • • •				23000 23000 27000 23000 25000 27000 37000 20000	5.2 6.0 5.7 5.6 5.9 5.9 5.9		B 9	3.0		
103 104 105 106 107 108	15 38 115 100	29 26 19	8 29 26	19 *** 8 29 26 19				:::			25 22 16	21000 23000 29000 25000	5.1 5.9 6.9 5.7					

Table 2.—CHARACTERISTICS OF HOUSING UNITS, BY BLOCKS: 1960—Con.

Service Control Control Control	namen orientatus entre ches mira	e-waterchine betreen being	Philipped Control (1997)	All housir	ng units	by condit	ion and p	lumbing	-		·							
Bleecke			e titlitika e era era era era era era era era era	Sound			Deteri	-	·		Ow	ner occupi			sing units			
within consus tracts	Total popu- latum	Total	Total	With all plumb- ing facil- ities	Lacksing some or all facilities	Total	With all plumb- ing facil- ities	Lack some facil With flush toilet	cing or all ities No flush toilet	Dílap- idated	Total	Average value (dollars)	Average number of tooms	Total	Average con- tract rent (dollars)	Average number of rooms	Occu- pied by non- white	1.01 or more per- sons per room
110 112 112 113	69 93 93 93	18 24 21 20 25	17 24 21 30 25	17 24 21 30 25		1 • • • • • •	1	•••	•••	•••	18 22 21 29 25	23000 23000 22000 28000 32000	5.4 5.8 5.9 5.5	2	:::	***	•••	
4 4 5 6 7 9 10 11	*3894 56 58 67 102 136 223 300 239 71	1282 15 12 18 26 37 61 84 76	CE11 21 21 681 64 64 11 87 12	18 25 31	209	144 6 12 43 38	32	24 2 11	•••	5)	580 15 12 14 22 23 29 32 20	11000 12500 11000 11000 10000 11500 10000 10000	5.1 4.3 4.4 5.0 4.6 4.7 4.7	655 4 4 13 31 49 40	73 59	3.3 4.2 3.7 3.5	1	2
10 · · · · · · · · · · · · · · · · · · ·	281 154 374 214 254 189 166 4196	131 64 127 94 77 82 51 54 61	121 64 127 91 70 76 47 49 60 55	40 47 45 60	71 23 46 9 2 36	10 3 4 5 4 4 1 2	A 4 5 4 4 4 4 4 4 4 4 4 4 4 4 4 4 4 4 4		* * * * * * * * * * * * * * * * * * *	3	19 20 31 40 31 30 34 22 35	8000 9500 10500	5.0 5.6 5.8 5.7 5.7 5.1 4.7 5.3	101 40 91 50 42 51 17 29 25	61 57 64 67 81 46 172 64 71	2.6 2.8 3.0 3.7 3.6 1.9 4.4 4.2	0 0 0 0 0 0 0 0 0 0 0 0 0 0 0 0 0 0 0	
29	138 114 *100 52	41 42 36 12	41 40 36	36	1	2	• • • •	•••	***		25 24 29 9	14000 14000 15000 9000	5.5 4.8 5.1 4.1	16 16 7 3	68 70	3.8		
AC-Hees 1 2 4 5 6 7 8 9 10	#4594 89 190 30 84 86 82 98	1611 24 5 28 29 29 20 26 26	1600 24 5 9 28 28 27 26 26	1598 24 59 28 29 20 20 19	2	10	1			1	1103 24 5 9 28 27 27 25 25	15000 15000	5.00 5.03 5.03 45.09 4.68 4.8	2 1 1		3.7	2	
19 16 17 18 20 22 23	84 81 83 97 92 87 33 12 228	34 27 27 30 31 29 12 72 34	34 27 27 30 31 29 12 72	34 27 27 30 31 29 12 72	0 0 0 0 0 0 0 0 0 0 0 0 0 0 0 0 0 0	* • • • • • • • • • • • • • • • • • • •					27 27 26 26 26 29 10	14000 16000 16000 18000 16500 15500 17500 15500	4.8 5.2 5.7 5.7 5.7 5.4 5.4		80	3.8	* 6 4 4 4 4 4 4 4 4 4 4 4 4 4 4 4 4 4 4	
24 · · · · 26 · · · · 27 · · · · · 29 · · · · · 29 · · · · · 21 · · · · · 21 · · · · · 22 · · · ·	67 129 114 37 166 43 80 267 53	28 52 42 12 83 13 26 140 61	28 52 42 43 13 140 140 61				• • • •				19 21 22 12 11 12 13 14 12 27	23000 23000 22000 23000 21000	6.8	69 1 13 113	113 67 79 88 88	4.5 2.8 3.3 3.7 3.7 3.4		
34 35 37 38 40 42 43	4+230 210 87 104 82 96 69 34 55 75	63 91 26 27 29 28 25 10	63 91 85 28 28 27 25 10 17	63 91 25 27 28 27 25 10 17		1 1 1	1 1			4 0	3 22 26 26 28 28 24 10 15	18500 27000 33000 27000 24000 20000 27000 24000	6.0 6.6 7.1 6.5 6.1 5.5 6.4 6.0 6.1		87	4 - 2		
45 47 48 50 512 53	52 59 55 56 64 77 72 51	15 18 17 17 19 22 23 23 17	15 18 17 16 18 22 23 22 16	15 18 17 16 18 22 23 23 23 16		1	1	0 0 0 0 0 0 0 0 0 0 0 0 0 0 0 0 0 0 0	0 0 0	0 0 0	15 18 15 16 19 19 20 22 17	20000 20000 20000 22000 22000 23000			**************************************		***	
55 56 57 58	5 63 20 28	2 20 7 11 7	19 7 11 7	19 7		1	:::	• • •	4 * 4 4 * 4 4 * 4	* * *	11	13000 14000 15500 15500	4.7					

Table 2.—CHARACTERISTICS OF HOUSING UNITS, BY BLOCKS: 1960—Con.

Ì					All ho	using un	its by	conditio	n and p	lumbir	ıg							Occupi		ing unit			1	
Blocks	m · ·		-	1	Sound		_			orating	acking				Owi	ner acc	·	ver-	Ken	ter occu	Av		Decu-	1.01 or
within census tracts	Total popu- lation	Tota	d	Total	Wit all plum ing faci itie	in b- sor or l- fac	g ne all il-	l'otal	With all plumb- ing facil- ities	so	me or a acilities h	dl	Dilap- idated	То	otal	Avera valu (dollar	ge ni	ge	Total	Average con- tract rent (dollars	nui be	ge m- er (pied by non- white	per- sons per room
61 62 63	21 30 51 63		7 12 18 22 16	7 12 18 21 16		12 18 21							• • •		7 11 14 15 16	185 145 146 130 155	000	5.6 4.8 5.1 5.6 4.3			: .	4.0	***	23
GAC-5 2 3 5 7 8	4 5 4 8 9 10 12	5 1 4 4 1 5 5	352 15 16 11 23 23 38 39 35	812 15 16 11 16 22 34 30 29		16 11 15 22	2	450 7 1 4 9		7711	4		9		561 15 13 7 20 23 24 24 26 28	12 14 13 14 13 13	500 500 000 500 500 500 000	5.0 4.1 4.4 5.7 6.1 6.3 5.3 4.9 5.0	405 4 2 14 15			4.1 4.1 4.1 4.3	1	176 3 2 1 1
13 14 15 16 17 20 21 23	11 15 8	4 0 3 5 4 9 15	40 50 35 21 21 16 9 27 46 33	40 45 32 20 10 21	2 1 1 2 1 3 3 4 7	40 44 32 21 20 16 9 27 39 33	1	5 3		5	4				30 23 18 20 19 16 16 16	12 14 16 16 15 15 15 16 17 16 17 18 16 17 18 18 18 18 18 18 18 18 18 18 18 18 18	500 500 500 6000 5000 5000 5000	5.1.68 4.63 4.63 5.9	: · · · · · · · · · · · · · · · · · · ·	1	58 57 63 61 59 72	4.5 4.2 4.3 4.4 4.0 4.6		
24 25 26 30 31 32 35	1	78 97 20 44 35 33 04 68	35 34 8 16 24 23 1 27 14	2 2 1	4 8 6 4 3	35 34 8 16 24 23 27 14								•••	2:	11 12 14 14 17 1	3500 3500 3500 4500 4500 3500	4.5 4.9 4.5 4.2 5.0 5.0 4.4 4.4	# *	2	19 25	4.2	• • • • • • • • • • • • • • • • • • • •	
41 42 43 44 45 46	3	54 18 10 65 48 06	15 4 182 114 23 116	5	5 5 7 1	15 55 25 7 1	•••	77 49 16 11:	7 7 6 5 1	77 49 16 15		• •		50 40	••	7 1 5 1	5500 3000 3000	5.2			82 81 90 68 79	4 · 1 4 · 3 4 · 6 3 · 2		1
GAC-6. 13. 14. 15. 16. 17. 43. 44.	• • • • • • • • • • • • • • • • • • • •	008 10 38 33 20 28 24 39 53 69	4663 10 10 27 10	5 5 7 7	79 10 8 4 10 14 10	4195 ••• 9 10 8 2 24 9 14 16	84	::	1 3	76	55	•		45		9 1 4 4 21 8 14	2500 4000 4000 11500 11500 10500	4.8 4.7 4.2 4.8 5.0 4.6 5.3		83	72	4 = 2	6	69 10
47. 48. 52. 63. 66. 67. 68. 69. 70		52 35 25 26 64 23 119 101 88 71	1 2 2 2 2	2 9 6 8 4 7 8	12 9 5 7 14 7 28 26 26 21	12 9 5 7 14 6 28 26 26	1		1	1 1			::			8 4 5 13 7 27 24	9000 17500 10000 12000 11500 11500	4 • · · · · · · · · · · · · · · · · · ·	6 9 6 4 2 4 6	1122		***		
74 75 76 77 78 79 80		121 78 95 98 82 97 86 67 205 186	2 2 2 2 2 2 2 2 2 2 2 2 2 2 2 2 2 2 2 2	28 21 26 22 24 24 23 27 77	28 21 26 20 23 22 22 22 22 67	28 21 26 20 22 22 22 21 90 67	**		2 1 2 1	2 1 2 1						28 20 26 20 24 23 19 18 90 75	11500 16000 13500 13000 11500 13000 13000	5. 4. 5. 5. 3.	0 3 7 5 1 1 7 6 5	1 2 4 1 2 2		:		
8: 8: 8: 9 9	5 6 7 8 9 1 2 3	68 96 63 89 86 79 88 46 77 83		18 26 21 22 22 23 22 24 17 21 20	8 14 13 11 20 22 23 16 21	7 14 13 11 19 22 23 16 21 19		1	10 9 8 11 3	10 9 8 11 3				3		16 19 18 17 16 17 23 9 20 18	11500 12500 12500 12500 1400 1400 1250 1500	444444545	9 8 7 8 8 9 •1 •1	2735641312	75 80 71	333	.6 .8 .8	

Table 2.—CHARACTERISTICS OF HOUSING UNITS, BY BLOCKS: 1960—Con.

ensolese, orient, retrementag <mark>e</mark> n	koocoorikaasi muu keestiin ma	urajo opisa olimis teorioriso	noopidas dagritsiikassalij	All hos	sing units	by condit	ion and p	lumbing	**************************************				Осс	upied hou	sing units			
		eg age index ann tiggga e er ana		Sound			Deteri	orating			O,	vner occup	ied	Rer	ter occup	ied		1.01
Filenc in a ne all banks a gradoska a gradoska d g gaz d'n	letal popus intron	Total	Tota	With all plum ing facil itie	ing some or all lacil-	Total	With all plumbing facil-ities	some	king or all lities No flush toilet	Dilap- idated		Average value (dollars)	Average number of rooms	Total	Average con- tract rent (dollars)	Aver- age num- ber of rooms	Occu- pied by non- white	or more per- sons per room
97 98 101 108 111 112 114	21 10 4 12 16 19 15 5 5	1		6	5							1 1350	4.0		1			1
110 117 110 120 121 123 128 128	43 23 57 68 7 47 7 69 8 89	2	48 300 34 97 8	14 8 11 19 20 13 24 12 27 20	14 8 11 19 20 13 22 18 27 20	2	2				1 1 1 1 1 1 1 1 1 1 1 1 1 1 1 1 1 1 1 1	7 1300 2 1200 9 1400 9 1450 3 1400 0 1250 6 1400 14 1100	4.00 4.00 4.00 4.00 4.00 4.00 4.00 5.00 5	063336633	1 1 1 1 2 4 3 2 6	4 4.	2	1 2 3 3 1 4 3 5 2
127 · · · · 127 · · · · · 129 · · · · · 120 · · · · · 122 · · · · · 122 · · · · · 122 · · · ·	56 56 56 7		22 20 25 17 10 16 16 16	12 17 22 15 15 15 13	9 15 13 18	4	3 4	1 1 1 1 1 1 1 1 1 1 1 1 1 1 1 1 1 1 1 1				14 125 17 140 19 110 13 120 10 115 16 140 13 130 16 125	00 44 00 5 00 5 00 5 00 4 00 4	8 7 4 4 .7 .3 .8	2 5 2	3.	8	2 5 1 3 4 2
138 · · · · · 138 · · · · · · 138 · · · · · · · · · · · · · · · · · · ·	8 4 5 9 4 1	5 2 4 1	21 169 115 115 115 115 14	17 16 19 14 15 16 15 14 15 14	16 19 14 15 14 13 8	2	1	1				18 125 14 110 17 120 14 145 15 125 15 146 7 146 14 135	00 4 00 4 00 4 00 4 00 4	.3 .3 .0	2 2 1 2 2 2 2 2 2 2 2 2 2 2 2 2 2 2 2 2			1 2 2 1 1 2 2
147 165 167 171 171 175	3	7 8 33 3 3 3 3 3 3 3 7	# 27 L22 2 2 2 2 2 2 2 2 2 2 2 2 2 2 2 2	14 * 5 * 21 26 32 32	5 21 26 32 32		2	2	• •	• • •		19 13 25 14 32 13 32 13	500 500 500	5.2 1.8	4			2 2 3 6 8
170 · · · · 170 · · · · 170 · · · · 170 · · · · 180 3 · · · · · 180 5 · · · · · 180 5 · · · · · 180 5 · · · · · · 180 5 · · · · · · · · · · · · · · · · · ·		59 21 21 20 8 11 11 11 11 11 11 11	528 457447	30 20	31 30 20	0 0 0 0 0 0 0 0 0 0 0 0 0 0 0 0 0 0 0		3 6			2	30 15	500	• • • •	3	• • •		10 5
180 180 191 192 192 192 193 195 203		5 9 9 9 9 9 9 9 9 9 9 9 9 9 9 9 9 9 9 9	2206676228	12 12 15 15 16 6	12 10 11 15 16 6 15	2 4	1	1			1	9 1: 6 1: 11 1: 15 1: 8 1:	5000 5500 1500 1500 1500 1500	5.0 4.8 5.2 5.3 4.7 6.0 4.5	1 10 3 1 1 7 7	70	3.6	
203. 208. 209. 211. 213. 213. 215. 216.		7 58 79 9 56 65 67 62	2602655617	169 152 157 157	15 9 15 12 9 15 17 7			11 2 4 1 3 3			2	18 11 14 13 13 13 14 7	1500 9500 1000 1000 9500 0000 2500	4.66 4.50 4.50 5.55 4.9 4.9	2 5 2 2 7	87	4.0	
219: 220: 221: 222: 223: 224		102 52 64 70	2 1 13 17 19	10	10 16 16	• • •	3	3 2 2			1	11 15 15	3000 1000 1000 11000	5.2 5.1 4.5 4.8	2 1 4	•••	• • • • • • • • • • • • • • • • • • • •	• • • •

Gary, Ind.

=				All housin	ng units	by condit	ion and p	lumbing		Paris de 1			Occi	ipied hou	sing units		TRANSPORT	
ļ	ł			Sound			Deterio	orating			Ow	ner occupi			ter occup	 -		
Blocks within census tracts	Total popu- lation	Total	Total	With all plumb- ing	Lack- ing some or all	Total	With all plumb- ing	Lacl some facil	or all ities	Dilap- idated	Total	Average value	Aver- age num- ber	Total	Average con- tract	Aver- age num- ber	Occu- pied by non-	i.01 or more per- sons
				facil- ities	facil- ities		facil- ities	With flush toilet	No flush toilet			(dollars)	of rooms		rent (dollars)	of rooms	white	per room
226 227 228 229 230 231 233 234 235	74 49 46 8 15 12 340 266 200 142	20 15 14 3 73 600 39	73 60	16 14 12 73 60 60	2	2	 	11: 0:0 0:0 0:0 0:0 0:0 0:0			17 13 13 *** 7 7	9500 9500 12000 8500 8500	4.55	2 1 1 ••• 64 49	47 48 41	4.24	16 18 6	3 1 1 32 27 14 12
237 238 239 240 241 242 243 244 244	190 192 30 72	39 46 5 19 5 20 23 25 24 21	39 46 5 17 5 20 23	39 46 5 17 5 20 23 24 24 20	1	2	2				3 2 5 13 5 14 22 20 23	10500 10000 8500 13500 12500 14500 14500	4454444	37 34 43 5 6 1 4 1	42 43 47 47	4 · 1 4 · 4 4 · 1 4 · 0 2 · 7	1 5 ••• ••• •••	20 14 4 6 1 3 2
247 248 249 250 251 252 253 253 255	*105 128 130 46	22 22 19 14 3 25 25 25 13	22 19 12 ••• 24 25	21 22 19 12 24 25 25 10	1	1	1	•••			22 21 18 11 21 14 18 9	15500 15500 15000 11500 12500 10000 11000 9500		1 3 2 11 7 2	77 79	4.2 4.0	1	3 1 3 7 14 13 3
257 258 261 284 287 289 290 291	80 88 53 70 66 53 63	16 18 23 13 19 16 16 14 19	12 18 22 13 19 16 16 14 14	12 18 22 19 15 15 14 14	1	1	1			3	12 18 22 11 19 15 15 11 14	11500 12000 12000 11000 10500 9000 8500 10000 8000	5.1 4.6 4.7 5.1 4.3 4.5 5.5 4.9	2 1 1 1 1 2 3	**************************************	***	*** *** *** *** ***	2 4 6 6 5 5 5 3 3 %
293 294 295 296 297 301 302 303	20 53 60 73 67 69 95	11 71 14 17 20 16 17 23 25	16 15	11 6 12 16 19 16 15 22 24		1 1 1 1 1 1 1 1 1 1 1 1 1 1 1 1 1 1 1 1	1 1 1 1 1 1 1 1 1 1 1 1 1 1 1 1 1 1 1 1		****	1	10 6 13 17 19 16 15 22 24 26	8000 8500 13500 16000 18500 17000 12000 14000 13000	5.0 4.8 4.6 4.7 5.5 4.5 4.8	1 1 2 1 1 2	0 0 0 0 0 0 0 0 0 0 0 0 0 0 0 0 0 0 0		***	3 2 3 3 4 4 8
305 306 307 308 319 314 314 315	69 85 56 44 25 65	20 1 3	16 11 8 18	34 16 20 16 11 8 18		2 1	2				25 17 16 10 9 6 16	14500 10500 11000 11000	4.6 5.5 9.1 4.4 5.2 5.1	4	65	4,4 3.8 4.5	1 1 1 4	5 4 5 3 3 3 1 2
317 318 319 320 321 322 323 324 325	855 644 71 81 849 1	21 16 18 24 14 1	19 15 17 24 14 	13 19 15 17 24 14 18		2 2 1 1 1	1 1		***		14 19 16 18 24 13	15000 14500 17000 13000	4.6 4.9 4.7 4.9 4.5 4.0	1	56 67		•••	3 2 3 1 3 5
328 329 330 358 369 369 370 371	***17 ***17 * 4 11 • 37	1 1 1 2 6 9	· · · · · · · · · · · · · · · · · · ·	7 ••• ••• 1 6 7	1	2 3 2	, 2			2	7 4 9	9000 9000 9500 8000	4.7	1			1	
375., 376., 377., 378., 379., 380., 383.,	17 8 20	4 2 5 3	1	7	3	2	4	•••		2	5	11000	5.0			***	3	1

Table 2.—CHARACTERISTICS OF HOUSING UNITS, BY BLOCKS: 1960—Con.

Ī			in the state of th	All housir	ıg units l	by condit	ion and p	lumbing					Occu	pied hou	sing units			
	ļ			Sound			Deterio	orating			Ow	ner occupie	ed	Ren	ter occup	ed		1.01
Blocks within census tracts	Total popu- lation	Total	Total	With all plumb- ing	Lack- ing some or all	Total	With all plumb- ing	Lack some facili With	or all ties	Dilap- idated	Total	Average value	Aver- age num- ber	Totul	Average con- tract	Aver- age num- ber	Occu- pied by non-	or more per- sons
and a management of the specific	*************			facil- ities	facil- ities		facil- ities	flush toilet	No flush toilet			(dollars)	of rooms		rent (dollars)	of rooms	white	room ber
390 391 409	24 21 43 61	5 10 10	3 10 10	10 10	• • •	1	1	• • •	•••	1	2 10 10	10500 9000	4.5 4.4	2	***	***	2 ••• 9	••
415	10	1								• • •	•••	,,,,		•••		• • •		::
417	10 10	2 2 2 5 1			***	• • •	:::	•••	•••	•••	•••			:::		•••	***	::
422··· 423···	22 4		•••	•	•••	• • • • • • • • • • • • • • • • • • • •		• • •	:::	• • •	•••	16500	5.4		:::	***	•••	::
424 425 426	6 26 11	1 4	• • •		• • • •	• • •	• • • •	• • •	•••	•••	•••	•••		***		***	• • • •	•
427··· 428···	38 12	2 7 4	7	4	3						4			3			7	
429 430	26 57	7 11	7	7 5	***	3			1	• • • •	7 8	8000 6500	4.6	•••	***	:::	7 9	1
431 · · · 434 · · · 435 · · ·	23 12 15	7 3 5	7	***		1		• • •	•••	• • • •	6 •••	***	4.7	• • •	***	•••	•••	
436 437	11 11	2		•••	:::	:::				:::	:::	•••	:::			:::		
438 439 440	16 27 15	3 6 4	6	6		• • •		•••	•••	• • • • • • • • • • • • • • • • • • • •	6	15500	5.2				6	
441	12 46	15	• • • •	13	2						15	6500			***	• • •	15	
447 · · · 450 · · ·	**59 4 87	8 1 19	•••	6		1		1	•••	• • •	12	9000 7500	***		51	3.7	19	
461.,,	56 64	10	6	19 5 17	1	4	1	3	•••		7 17	8000	4.3	3				
464	50 96	27	6	5	1	1					6	6500	5.0	l j	77	3.8	• • •	
466	217 428	35 83 13	7 17	6	1 3	55	13 22 2	9 32	1	6 11	19 30	8500 9500	6.2	41	44	4.3	• • • •	1
469	55 92 132	20	20	20	• • •	2				• • •	10 15 19	13000	4.7	5	85			
470	42	26 13	1	26 13	•••	:::	:::	:::		•••	13	17000	4.8	• • •	•			·│
472 473 474	41 6 3	1 1	•••	11						• • • •					• • • •	• • • •		:
477 478	108 2	1	• • •	24		:::	:::	:::		•••	23	10000	• • •	• • •		•••	- ••	• •
479	78		21	21		:::				:::	20		4.5					•
488 489 491	16 18 47	5	2	10		3	1	1	1		5		3.8		• • • •		• ••	•
507···	25 11	6 4 19	6	•••				:::									• • •	•
509 510	85 134 239	27	27	27				• • •		• • • •	18 26 46	12500	5.8	3	2		2 4	8
512	258 242	47 44	47 44	47		• • •	•••	• • •		• • •	45 36	12500	5.7)	2 21	5.0	5 4	4
514 515 516	230 80 103		18	51 18 22	• • • •	• • •	***	• • • •		• • •		12000	6.0)	3 1	***	• 1	8
517	130	25 39	25	25						·	24	13000	6.0		1	1		
519	161 117	36	36	36		• • •						12500	5.6	3	3	:::	3 2	2 /
521···	76 207	43	43	143	• • • •		:::	• • • • • • • • • • • • • • • • • • • •	•••	•••	43	13500	5.5	5		• • •	- 4	3
523	127 78		15	15			. 1		•••		15	14000	5 . 4				. 1	6
525··· 526···	59 64	16	16	16	•••			•••	•••	•••	16	14500	4 • 8	3	• ••	• ••	• 1	6
527··· 528··· 529···	106 116 253	24	22	22	• • •	· 2	2	1	•••	. •••	2.3	13500	5.5	5	i i	• • • •	. 2	4
530	157 108	32	32	32	• • •	• • •		• • • •	•••	• • •	30	13500	5 . 5	5	1 ::	• • •	. 1	B
532 534	218 8	45	45	45	•	• • •	::	:::			• • • •		• • • •	• ••		• • • •	,	
538	12 *3974																	5
GAC-7 1 2	*189 241	103	103	79 103	2		:::	:::	::		25	1250	5.7	7 4	9 6 6 8	2 3. 1 3.	4	:
3 4	115	72	. 72	52	. 20	• • •	• • • •	•••	• • •	• • •	. 28	13000	5 .5	5 3	6 6	8 3.	1	•
5 6 7	122 57 207	21	. 21	21		***	• • •	• • • •	• • •	• • •	· 14	1800	5 - 5	5	7 8 0 8	8 4.	9	•

Gary, Ind.

				hana atharan yangimana														
·				All housin	ng units	by condit	ion and p	lumbing					Occi	apied hou	sing units			manuscript and a
D				Sound	,		Deteri	orating			Ov	ner occupí	ed	Ren	ter occup	ied		1.01
Blocks within census tracts	Total popu- lation	Total	Total	With all plumb- ing facil- ities	Lack- ing some or all facil- ities	Total	With all plumbing facil-ities	Lack some facil With flush toilet	or all	Dilap- idated	Total	Average value (dollars)	Average number of rooms	Total	Average con- tract rent (dollárs)	Aver- age num- ber of rooms	Occu- pied by non- white	or more per- sons per room
8 9 10 12 13 14 15	225 61 137 144 173 220 **136 **55 172 **92	96 20 62 67 74 82 14 12 57	75 20 62 62 74 35 3 12 54	74 20 62 62 74 33 3 12 54	***	21 5 47 11	21 5 47 11			1	26 18 21 22 25 21 7 23	22000 22000 19000 17500 17500 13500 15500	6.2 5.3	66 2 38 45 48 58 5 5	74 66 72 95	3.6 3.4 2.3 3.1 4.0 3.8 5.2 4.2		
18 19 20 21 22 23 25 26	90 68 38 47 61 81 89 114 93	27 19 11 15 20 20 25 39 27 36	27 19 11 15 20 20 25 39 27 35	26 19 11 15 20 20 25 39 27	•••		1	•••	* 1 * 0 * 0 * 0 * 0 * 0 * 0 * 0 * 0 * 0	***	18 16 11 15 16 17 22 21 23	20000 22000 29000 29000 18000 21000 19000 17500 17500	6.9 6.9 8.4 6.9 6.5 7.0 6.7 6.6	7 2 •••• 2 3 3 18 4	64	4.9 3.7 4.3	***	1 1 2 1 1 1 1 3
28 29 30 31 32 33	166 100 81 57 73 49 36 95	54 34 25 20 21 18 15 31	47 33 20 18 21 18 15 31	18 21 18 15		7 1 5 2			***	•••	32 20 16 18 18 16 15 25	13500 12500 13000 14000 13500	5.2 5.6 5.7 5.4 5.6	21 13 8 2 3 2	89	3.0	***	1
GAC-8 2 3 4 5 6 7 8	*3816 *175 154 216 167 202 225 200 130 291	1470 71: 52: 83 55: 84: 92: 41: 146	1275 66 46 69 41 66 77 82 40	47 38 55 35 55 67 58 40	14 6 11 10 24	164 5 6 14 14 18 15	3 6 11 5	25 2 3 9 7 2	* * * * * * * * * * * * * * * * * * *	31	498 27 35 34 27 22 27 24 17	14500 13000 9500 10500 12500 12000 14500 14500	5.1 5.6 5.7 6.6 5.5 5.9 6.2 6.3	926 44 15 45 25 60 64 57 22	66 64 64 61 69	3.0 4.2 3.3 3.4 3.0 3.6 2.9 4.8		5 2 9 5
10 12 13 14 15 16 17 18	*191 118 110 218 199 *162 166 273 197	74 41 33 96 71 49 52 114 71	71 41 33 71 49 52 95 13	68 41 33 76 54 46 51 89 13	17 17 17 3 1	3 3 3 17 41 11	3 3 3 17 39	2		2 17	13 23 22 30 31 28 24 19 18	15000 20000 15500 14000 12500 19500 12000 12500	8.4 6.8 6.0 6.3 6.1 7.0 5.8 6.2	11 64 38 20 27	67 85 80 68	4.4 4.9 2.6 2.9 3.8 4.0 2.7 3.8		1 *** 8 5 7 5 12
21	137 103	52 41	36 41	34 35		13	13	***	:::	3	17 21	11500 12000		31 19	67 70			4
GAC-9 2 3 4 5 6 8	*3505 252 321 359 247 163 187 372 150	1753 110 147 264 147 109 67 146 88 43	1531 68 134 248 124 94 67 141 84	846 53 63 65 25 68 61 83	15 71 183 99 26 6 52	221 42 13 16 22 15	6 12 5 15 ••• 4 2	17		1	205 16 21 15 5 2 26 14	15000	5.0 4.9 5.7 5.2 5.1 4.7	215	82 68 52 56 71 70 59	3.2 2.5 1.8 1.6 2.0 4.1 2.5 2.3	2	11 20 11 33 12 7 27 8
10.,. 11 12 13 14 15	307 323 101 55 167 *170 196	127 145 86 47 105 55 67	126 65 77 47 105 44 64	48 28 12 25 41	17 49 35 80	11	28 1	8	• • •	***		15000	4.9 6.2 6.5	118 72 47 90 33	61 53 57 40 61	2.7 1.8 1.0 1.5 3.4		27 2 7 9
GAC-10 3 4 5 7 8 10 11 12	*3259 6 179 555 16 28 **194 334 145	1756 4 85 443 15 11 92 170 76	1676 ••• 85 407 15 11 83 170 76 53	65 205 12 11 53	20 202 3 30 13	9	9	38 25 1	4 0 0	2	12 10 2 12	11500	4.7 3.2 5.1 5.1	377 10 9 76 151 44	71 63 89 68 64 81	3.1 1.6 3.0 4.4 2.8 2.8		5 31 1 4 19
14 15 16 17 18	201	40 121 77 63 81 155	80	60 45 51 54	60 22 12 26	8		3		2	20 20 25 22	13000 13000 13500	5.3 5.4 5.8	96 54 37 57	51 65 67	2.5 3.3 3.5 3.4	5	16 5 1 6 7

Table 2.—CHARACTERISTICS OF HOUSING UNITS, BY BLOCKS: 1960—Con.

				All housin	g units l	oy condit	on and p	lumbing					Occu	pied hou	sing units			
p				Sound			Deterio	orating			O _w	ner occupie	ed .	Ren	iter occupi	ed	******	1.01
Blocks within census tracts	Total popu- lation	Total	Total	With all plumb- ing	Lack- ing some or all	Total	With all plumb- ing	Lack some facil	or all ities	Dilap- idated	Total	Average	Aver- age num- ber	Total	Average con- tract	Aver- age num- ber	Occu- pied by non-	per- more or
Name and the second of the sec				facil- ities	facil- ities		ing facil- ities	With flush toilet	No flush toilet			(dollars)	of rooms		rent (dollars)	of rooms	white	room
20 21 22	22 140 291	14 110 143	14 108 127	14 65 67	43 60	 2 16	 2 10	•••	•••	•••	••• 1 3	•••	:::	12 107 126		2.9 2.0 2.5	***	1 '115
GAC-11 3 4	*5149 25 53	1659 8 15	1558 8 15	1516 8 15	42	101	73	28	***		950 6 13	12000 13000 11500	5•1 4•2 5•8 5•8	649 2 2	:::	3.5	1	206
5 6 7	68 107 148	21 36 56	21 36 56	21 36 56		• • •	• • •	•••	•••	•••	20 19 19	12000 13000 15500	5•8 5•0	15 36	72	3.5 4.1	• • •	3
8••• 9••• 10•••	173 146 48	51 55 23	47 53 16	45 49 15	2 4 1	4 2 7	4 2 7		• • •	• • •	19 19 3	12500 12500	5.2	30 34 16	65	3.4 3.4 3.4	***	8
12	57 257	16 125	6 114	107	7	10 11	3 11	7		•••	24	12000	5.5	15 97	65	2.3	•••	13
13 15 16	186 * 92 123	66 30 40	51 30 40	49 30 40	2	15	3	12	•••		33 11 27	12000 13000 13000	6.1 6.2 5.8	31 18 12	77	3.4 4.7 4.0		7
17 18 19	117 111 127	37 32 36	35 32 36	35 32	• • •	2		***	• • • • • • • • • • • • • • • • • • • •		29 28 33	14500	5.7 5.9 4.3	3	5	3.3	***	3
20 21 22	225 68 67	52 20 19	52 20 19	36 52 20 19		***	• • •		•••		45 19 17	14000	5.4 4.4	7				6
27	111	29 30	29 30	29 30	•••	• • •		•••			28 27	11500	4.1	2	2	:::		
29 30 31	86 142 120	30 43 40	30 43 40	30 43 40	•••	• • •		•••	•••		28 34 31	11500	4.8 4.9 5.2		7 65 3 85	3.6		6
32 33 34	120 208 160	32 70 58	31 69	31 69 58		1	1	•••	•••		29 31 37	14000	5.7 5.6 5.2		66			3
35 36	212 285	60 99	46	43 79	3	14	14		:::		28	13500	6.0	28	3 66	3.7		12
37··· 38··· 39···	253 143 102	78 51 34	48	60 40 34	8 8	10 3		,,,	***	• • • • • • • • • • • • • • • • • • • •	24 25 25	11500	5.6	8	65 B 65	3 - 4	1	1
40 41 42	103 86 130	31 32 36	30 32	30 32 31	:::						27 28 27	11000	4.8 4.8	,	9 57	4.0	::	: 1 3
43 44	80 83	27 26 23	27 26	27 26		:::	:::	• • • • • • • • • • • • • • • • • • • •	:::		25	11500	4.7	••	i :::	• • • •	::	. 3
45 46	95 25	7	7	22		1	•••			•••	1	11000	4.0	••	•	• • • •	' ''	20
49 50	180 *137	36		48 36	•••	•••	***		:::	•	11	1,1500	4 • 1	1	6 70	4.0	••	13
GAC-12 1 2	*2690 *229 246	965 85 87	768 73 52	55	18	30	10 27	1 3		·	31	13000	5.2	5	2 6:	3.6	2	
4 5	241		57	57	***									i i	5 8	2.	;	• 1
7••• 8•••	139 *286 239	53	49 110	34 100	15 10	4	2		• • • •	:::	2	7 12000	5.4	8 5	1 6	3 3 3 3	7	. 3
10	192 277	62 93		52	7	2	. 2	•••	•••	1	3:	1		6	0 6	3.	3	. 12
12 13 14	271 201 164	84 62 56	57 41	51 39	6 2	22	20	5 6	:::		2	11000	5.4	1 3		2 3.	6	10
15	92 74	34	18	16	. 2	1.5	13	5 .	2	•	11		5 • 5	5 2	6 6	9 3.	9	· [5
GAC-13	5443 214	1345 65	65	65		•••					. 6	1 1100	4.4	ŧ.	2	• •	• •	. 5
2 4 5	42 114	14	32	14 32			• • • •	• • • •	: ::		1 2	1 1250	5.1		: ::	: ::		3
6 7 8	161 268 176	59	59	59		• • •	• • •	• • •	• ••	• • •	. 5	9 1200 1 1100	5 .0	3	1	: ::	: :	. 14
10	79 135	22	22	2.2		•••	: :::			• • • •	. 2	7 1150	4 - 8	9	4 ::		1	7
11 12 13	151 118 171	25	25	2.5	i		• • • •	3	• • • •	• • • •	• 2	5 1050	0 4 • 8	в	2	: ::	: :	10
14 15	17 272 177	55	55	55	:::	:	:	: :;	: ::	: ::	5	2 1100	5.	1	2		•	22
17	176 201	43 55	43 54	43 54				i :;		: ::	. 4	1 1350 3 1100	0 4.	2	2	: ::	: :	
19 20 21	190	45	45		5	• • •	• • • •	• ••	• • •	• • • •	• 4	5 1450 7 1400	0 5.0	0	••			

Gary, Ind.

Table 2.—CHARACTERISTICS OF HOUSING UNITS, BY BLOCKS: 1960—Con.

	· - 1			All i					in and a comment				Δ	min-I I	wine	an en universidad		regress conduction
		1		All housin Sound	g units t	y condit	ion and pl Deterio		· · · · · · · · · · · · · · · · · · ·	· · · · · · · · · · · · · · · · · · ·	Ov	ner occupie	——		sing units			
Blocks within census tracts	Total popu- lation	Total	Total	With all plumbing facilities	Lack- ing some or all facil- ities	Total	With all plumbing facilities	Lack some facili With flush toilet	or all	Dilap- idated	Total	Average value (dollars)	Average number of rooms	Total	Average con- tract rent (dollars)	Average number of rooms	Occu- pied by non- white	nore per- sons per room
22 23 24 25 26 27 28 30	195 45 8 83 39 67 34 87 67 73	46 11 2 32 12 20 9 24 17 20	46 11 18 12 20 9 16 17 20	46 11 18 12 20 9 16 17 20		14	14			***	44 11 15 12 19 9 13	13000 14000 12500	5.0 5.2 4.7 5.1 4.8 5.8 5.2	2 17 1 1 11 15	65 75	3.5 5.1	• • • • • • • • • • • • • • • • • • •	1 1 3 3 4
32 33 35 36 37 38 40	108 125 81 127 109 74 198 202 22	28 32 18 39 31 17 43 46 8	46 8 18	37 31 17 43 46 8 18		2	2		* * * * * * * * * * * * * * * * * * *		23 31 18 36 11 17 41 45	13500 14500 13500 14000 18500 16000 17000 17500	4.3 4.6 5.4 4.4 5.1 5.1 5.2 5.8	20	92	5.3		8 6 3 9 5
42 43 45 47 48 49	135 239 53 49 39	54 53 1 13 15 8	15 8	34 53 13 15 8		1	•••		• • •	• • •	31 50 12 8 8	14000 18500 13000	5.0 4.6 5.0			1		5 2 2 1 4
GAC-14 2 3 4 6 7 9 10	*18331 24 25 *373 70 56 36 135	4071 8 6 79 17 11 15 41	577 16 17 11 53	12 8 42	11	643	1 1	201	14		6.	12500 16000 11000	5.2 5.2 5.3 5.0 5.1	16	5 57 58 58 58 58 58 58 58 58 58 58 58 58 58	3.8 2 4.1 3.5 5 3.6	8 6 77 17 17	30 30 3 2
13 14 15 18 19 20 21 22	154 149 108 35 48 49 68 168 175	7 13 13 17 36 43	23 20 5 10 6 2	22 20 4 10 6 2	1	2 2 2 2 2 2 2 2 2 2 2 2 2 2 2 2 2 2 2 2	5 1 1 1 2 6 8	2 2 1 1 1 4		1	1 1 1 1 1 1 1 1 1 1 1 1 1 1 1 1 1 1 1 1	12000 13500 12500 16500 13000 11000 11000	5.3 5.0 4.9 4.9 4.3 5.1	11 20	5 5 5 5 1 4 4 4 4 5 5 5 5 5 5 5 5 5 5 5	3 4.0 7 4.0 6 3.4 1 3.9	36 22 6 10 10 10 31	11 7 3 5 3 8 1 14 14
25 26 27 28 29 30 31 32	241 239 247 220 186 139 *182	69 69 69 69 47 46 44	52 42 52 40 40 52 40 52 40 52	50 27 27 24 35 35 28	3 17 14 28 5 5 10	13	5 10 5 10 5 4	13			1 1 1 1 2	9000 7 12500 2 9500 2 9500 2 10500 9 12000	4 • 6 4 • 8 4 • 8 4 • 6 4 • 6 4 • 6	5 4 5 5 5 5 5 5 5 5 5 5 5 5 5 5 5 5 5 5	9 54 54 54 55 55 55 55 45	1 3.6 5 3.7 1 4.6 3 3.6 7 4.6 4 3.6 3 3.6	5 6: 5 5: 5 5: 5 4: 5 4: 5 4: 5 4:	21 19 1 19 7 22 5 13 9 8 0 16
35 37 38 39 40 41 42 43 45	125 71 266 *388 14 243 283	36 20 87 102 102 103 103	3 7 80 84 3 4 3 3 3 3 3	1 16 7 15 0 66 4 56 3 30 7 27	15 2 14 26 8 4	2: 2:	2 8 8	20			1 3 3 1 2 1 2 1 2 1	7 11000 5 11000	5.4 5.4 5.4 5.5 5.6	7 2 1 1 3 7 1 3 5 3 2	3 5 5 9 5 5 0 5 3 7 6 7	3 4. 4 4. 4 3. 0 3.	2 3 4 9 9 9 6 5 9 6 0 3	8 3 8 3 9 15 8 19 • 20 25 0 15
46 47 51 52 53 55 56 57 58	133 95 111 115 117 173 121	2 2 2 2 2 2 2 2 2 2 3 3 3 5 5 5 5 5 5 5	3 2 2 1 2 2 3 2 3 3 3 3 3 3 3 3 3 3 3 3	2 2 1 2 1 2 1 1 2 1 1 2 1 1 2 1 1 1 1 1	1 10	2 2 2	3 3			1	1 1 1 1 1 1 1 1 1 1 1 1 1 1 1 1 1 1 1 1	7 18000 6 2 1 1550 6 750 7 950 8 1150	5.0 0 4.0 0 5.0 0 5.0	1 2 2 9 1 9 2 1 9 2 1 2 2 1 2 2 1 2 2 1 2 1	8 7 4 9 2 9 3 9 2 8 4 7 5	4 4. 77 4. 100 4. 107 4. 155 3. 122 3.	0 2 2 2 2 2 3 2 4 8 3	4 13 4 8 3 13 4 15 4 12 2 16
59 62 63 64 65 67 68 70	**7° *7° 10. 12. 8° 10. 22.	1 1: 7 1: 1 2: 1 2: 2 2: 3 2:	5 1 6 1 0 1 4 1 2 2	5 19 6 10 7 1 1 2 5 2	5 6 7 7		177		2	3	1 2	6 1000 5 1100 6 1200 8 1100 9 1050 1100 8 1100 2	0 4. 0 4. 4. 0 4. 4. 4.	3	2 5 1 7 5	18 3.	1 1 2 4 2 7 4 2 4 2 4 4 2 4 4 4 4 4 4 4 4 4	9 13 5 6 6 6 10 13 14 12 15 7

Table 2.—CHARACTERISTICS OF HOUSING UNITS, BY BLOCKS: 1960—Con.

				All housin	g units l	oy condit	ion and p	lumbing				alanda ayan ayan ayan ayan ay	Occu	ipied hou	sing units			
<u>.</u>				Sound			Deterio	orating			Ow	ner occupio	:d	Ren	ter occup	ied		1.01
Blocks within census tracts	Total popu- lation	Total	Total	With all plumbing facilities	Lack- ing some or all facil- ities	Total	With all plumb- ing facil- ities	Lack some facili With flush toilet	or all	Dilap- idated	Total	Average value (dollars)	Average num- ber of rooms	Total	Average con- tract rent (dollars)	Aver- age num- ber of rooms	Occu- pied by non- white	or more per- sons per room
73 74 75 76 77 78 79 80 81	119 156 117 52 **125 118 94 107 119	27 31 29 14 26 26 17 21 29	26 31 28 22 21 23 8 5 14 29	26 328 30 21 23 8 5 14 29	2	1 1 1 1 1 1 1 1 1 1 1 1 1	1 5 3 44 14 14	2		5 2	21 23 22 10 23 20 13 14 26 28	11500 11000 12000 12000 11500 11500 11500 9000 9500	4.5557 4.557 4.737 4.96 4.42	6 8 7 3 6 3 7 2 2	69 70	4.5	27 319 13 26 16 21 28 30	10 15 7 4 9 8 11 9
83 84 92 98 100 101 103 104	144 112 167 155 104 110 108 79 30	325 255 345 25 25 26 16 6	25 45 12 14 5 13	28 21 45 11 10 5 13 12 6		4 9 5 15 3	8 4 11 2	1 1 4 1 2		13 6 5 10	13	11500 14000 13000 13000 14000 16500 18500 12000	4.3 5.1 5.6 5.1 4.8 5.3 5.0 4.8	15 12 13 3	72 97 44 60 59	3.8 5.0 3.8 3.8 4.0 3.8	31 24 25 25 14 5	1
105 106 107 109 110 113 114	107 28 91 33 70 71 106 119 101		7 18 5 15 15 25 22	6 16 5 13 15 24 22	2	1 1 1 1 23	1 1 1 1 1 1 1 1 1 1 1 1 1 1 1 1 1 1 1 1	•••	**************************************		17 5 15 5 9 12 18 14 12 22	12000 11000 11500 11500 11000 10000	4.7 4.6 4.7 4.4 4.3	1 1 1 1 1 1 1 1 1 1 1 1 1 1 1 1 1 1 1 1	7 54 4 ••• 7 84 3 76	4 · 1 4 · 6 4 · 6 4 · 6	7 18 6 16 16 24 22	3 8 6 4 14 11
117 118 119 120 121 125 126 127	1771 213 279 254 101 280 143 323 *1071	50 46 17 51 28 64	28 10 6 2 45 62 176	28 10 6 2 45 ••• 62 176	***	1 7 39 40 14 6 28	39 40 14 6 28 2			• • • •	27	11000 9000 10500 8 8000	4.3	2 2 3 5 20 5 20 6	79 79 1 76 5 76 9 79 1 64 8 6	4 - 3 4 - 3 5 - 3 6	36 48 43 16 51 51 62 174	22 30 25 13 36 18 38
129 · · · · 130 · · · · 131 · · · · 132 · · · · 133 · · · · 134 · · · · 135 · · · · 136 · · · · 137 · · · · 138 · · · · 138 · · · · · 138 · · · ·		56 71 45 35 25	5 5 24 5 45 5 24 6 45	41 58 71 45 35 24	3	2					50 68 42 29 24	3 11000 3 11500 3 11000 9 13500	5.0 5.0 5.0 5.0 5.0 5.0 5.0 5.0		8 7 7 6 2 2 4	5.0	51 70 41 31 21	1 19 7 23 5 36 5 23 5 15
140 141 142 143	16	7	7	. 71			• • •				• • •	f.		: ' ' '	1 6	2 4.	0 7	1 4
GAC-15 5 7 8 10 11 12	142 105 126 121 44 75 156 146	64 54 40 55 55 55 55 55	4 64 34 40 40 31 12 12 12 12 12 12 12 12 12 12 12 12 12	4 63 33 40 31 31 31 31 31 31 31 31 31 31 31 31 31	5 1 5 1 7 1 8 1 8 1 8 1 8 1 9 2 1 1		2				1 2 2 1 1 2 2	4 1550 4 1400 1 1450 1 1200 8 1250 5 1400	5. 5. 5. 5. 5. 5. 5. 5. 5. 5. 5. 5. 5. 5	6 2 3 1 1 1 6 8 4 1 2 2 6 2	0 5 0 4 2 2 9 7 7 7 7 6 6 7 7 7 7 7 7 7 7 7 7 7 7 7 7	9 3.9 3.9 4.0 3.0 3.0 3.0	3854 444884	
15•••		5	2	•	•	•	1 "	•	' ''			'	'	1	•	'		
GAC-16 2 3 4 6 7 8 12	**65 **90 *205 77 39 **64	3 60 7 3:	7 2: 7 2: 5 2: 7 1: 7 1:	3 1. 3 1! 9 1	1 18	2 1 3 2 3	1 4 5 6 8 1	1 1 1 1 1 1 1 1 1 1 1 1 1 1 1 1 1 1 1	6	1	7	2	3.	8 2	28 3 33 2 50 5 25 4 18 3 26 3	19 3. 105 1. 105 1. 105 1. 105 1. 105 1. 105 1. 106 3.	5 8 3 3 8 5 9 1	1 3 8
14 15 16 17 18 20 21 22	**5 6 **10 18 13 26 36	2 5 5 7 0 8 9 5	6 2 3 5 5 2 5 7 8 4	2 1 1 1 1 1 1 1 1 1 1 1 1 1 1 1 1 1 1 1	2 6 6 1 2: 3 2:	3 4 3 5 4 2 1 1 5	2 2 8 1 2 1 5 2 1	4 5 0 3	1 8 1 5 6	1		4 1950 2 5 8 4 6 1650	5. 5. 4. 3.	• 4 1 4 7	33 31 60 32 65	54 4 55 5 5 5 5 5 5 5 5 5 5 5 5 5 5 5 5	8 5 1 1 2 2 2 2 2 2 6 6	1 1 1 1 1 1 1 1 1 1 1 1 1 1 1 1 1 1 1

Gary, Ind.

										-			orton unidam			nacway are	ustranian. Ye	
				All housin	ng units	by condit		lumbing orating	M. 111727M-1-2-1-1-	I	0	vner occupi			sing units	iori		
Blocks within census tracts	Total popu- lation	Total	Total	With all plumb- ing facil- ities	Lack- ing some or all facil- ities	Total	With all plumb- ing facil- ities	Lack some facil With flush toilet	or all	Dilap- idated	Total	Average value (dollars)	Average number of rooms	Total	Average con- tract rent (dollars)	Aver- age num- ber of rooms	Occu- pied by non- white	1.01 or more per- sons per room
23 24 25 27 28 29 30 31	**128 26 **272 *335 *314 149 *356 *216	39 90 78 84 72 85 64 75 30	4 44 24 45 28 34 26 32 6	2 34 35 22 27 16 29	2 1 10 6 7 10 3	29 57 49 49 51 83 44 24	17 5 12 14 13 4 22 15 3	12 15 29 15 38 29 23 40	1	6 39 34 10 2	5 12		5.0 4.0 4.1 5.0 4.3	33 87 70 72 51 77 48 72 28	57	3.4 4.4 3.8 3.6 3.4 3.8 3.4 3.8	57 53	10 18 32 24 10 38 18 7
33 34 35 36 38 39 40 41	122 227 259 146 145 128 238 *268 205 *231	34 70 77 41 35 57 61 58	46 15 19 31 34 46 27 19	2 5 11 10 25 27 39 22 14 10	2149677555	30 52 62 10 11 34 28	8 14 17 8 3 7 13		1	12	7 3 9 11 12 6 14	11500	4.4 4.7 4.5 5.2 4.9 4.7	31 66 68 37 32 22 45 47	52 42 57 51 57 49 52 53	3.8 3.3 3.8 3.7 4.0 3.7 3.5	68 69 40 40 23 54 57 61 58	8 16 26 13 15 14 25 26 13
43 44 45	*285 158 136	93 65 76	20 7 71	15 5 22	5 2 49	21 15 1		14 10 1	:::	52 43 4		• • •	4.3	82 56 73	44	3.4 2.4 2.0	85 63 70	16
GAC-17 9 10 11 12 13 14 15	*4141 3 53 154 145 168 118 196 144	1284 1 18 40 38 55 42 57 51		1026 18 40 23 37 32 32 43	27	228 15 18 8 23 8	218 15 18 8 23 6	2	4 0 4 4 0	3	554 ••• 9 17 15 22 18 21 18 20	12000 13500 13500 13500 12500 13500	5.3 5.4 5.4 5.4 5.0 5.5 4.7 5.0	697 22 22 23 24 35 32 22	57 63 66 51 60 64	3.5 3.2 4.0	2 2 10 6 5 16	7 8 8 2 10
24 25 26 27 28 29 30 32 35	214 261 240 189 203 261 264 *60 308 212	66 84 67 52 64 84 89 17	17	46 63 58 38 58 73 82 17 100	1 3	20 15 9 14 5 8 4		5 7 4 5 4 4 5 4 4	4 4 0 4 4 0 4 4 0 4 4 0 4 4 0 4 4 0 4 0 0	1 2	38 36 36 32 38 34 29 8 31	11500 12000 11500 13000 12000 11500	5.4 5.4 5.5 5.4 5.4 5.4 5.8 4.7	26 45 30 20 24 49 58 75	58 66 54 65 66 67 68 68	4.0 3.8 4.5	23 4 6 4 8	12 12 6 13 13
37 40 41 42 43 44	186 114 166 5 37 130 *190	56 29 44 1 14 43 58	23 29 10 17	22 27 10 17	7 1 2	6 15 ••• 4 26	4 26	6		***	28 14 15 7 20	10500 9500 12000 11000	5.9 4.8 4.7 4.6 5.3 4.9	27	61 55 57 61	3.5 3.5 3.7 3.6	25 40 6 17	11
GAC-18 2 3 4 7 8 9 10	*3900 83 9 42 133 94 36 43 429	20 2 13 27 26 8 11	12 10 15 16 6	12 10 15 16 6		217 8 3 12 10 2	12 10 2 2		•••	***	11 18 18 5	9500 9000 8000 7500	4.6 5.0	7 2 9 7 3	63 56 64	4.0 4.6 4.3		1 8 2 2 3
13 15 16 17 20 21 23 24	22 12 53 11 7 35	5 3 17 3 1 8 20	4 14 3 12	14 ••• 3 12		5	5 8 4		:::	1	2 8 6 14	7500 9500	5.8 5.6 4.6	2	50	3.9		2 8 4
26 27 28 31 32 33 34 35 36	73 101 64 74 9 73 85 *91	33	20 28 10 23 3 17 27 26	19 27 10 23 3 16 25 26	1 1 2	5 1 1 4	4 1 1 4 1			2 2 2 2 2 2 2 2 2 2 2 2 2 2 2 2 2 2 2 2	14 15 2 2 17 2 10 14 12 14	11500 11500 11500 11000 11000 13500 13500	5.5 5.0 5.8 5.3 5.1 5.1	13	55 45 56 56 87 80 61	4 · 0 4 · 2 4 · 4 4 · 6 3 · 8 3 · 8	1 1 1 1 1 1 1 1 1 1 1 1 1 1 1 1 1 1 1 1	2 2 2 3
38 39 40 41	58 164	21 52	19 41	32 19 41		9	7	2	• • • •		2 2	11500	5.0	10 27	62	3.6	5	5 A

Table 2.—CHARACTERISTICS OF HOUSING UNITS, BY BLOCKS: 1960—Con.

				All housin	g units l	oy condit	ion and p	umbing					Оссі	ipied hou	sing units			
Blocks				Sound			Deterio	rating			Ov	ner occupi	ed	Rer	ter occup	ied		1.01
within census tracts	Total popu- lation	Total	Total	With all plumb- ing	Lack- ing some or all	Total	With all plumb- ing	Lack some facil: With	or all	Dilap- idated	Total	Average value (dollars)	Aver- age num- ber	Total	Average con- tract rent	Aver- age num- ber	Occu- pied by non-	or more per- sons
haddinghouse, year or while a separation of the	ton older MA analysis over any	ing water a constant and the second		facil- ities	facil- ities	None and the participation of	facil- ities	flush toilet	flush toilet			(dollars)	of rooms	_	(dollars)	of rooms	white	room
42 43 44	29 130 55 55	11 37 19	11 31 19	11 29 19	2	•••	•••	• • •	:::		8 19 15 7	10500 11500	5.5	18 4	56	3.6	*** 2 2	9
45 46 47	83 17	25 31 5	16 18 2	14 18 2 4	2	11	7 8 3	3	2	2	8 4	9500 13500	5.4	15 19		2.8 4.0	2	3 4 1
48 49 50	112 92	7 40 26		17	2	20 3	20	.1	•••	1	21 16	11500		16 16	56	3.7 4.1	2 8 6	1 2 6
51	119 49	26 13	20	22 20 10		2	2	•••	•••	4	21	9500	4.7	3			10	11 5
53	108 81	24 21	22 17	22 17	:::	***	•••	•••	•••	2 1	21 20	12000	4.8	2			11 13 5	10 6 4
55 56 57	107 72 87	26 18 22	20 12 13	20 12 11	2	4 5 9	4 5 9	•••	• • •	1	19 18 18		5.3	7		5.4	5 13	2
58	74 46	18 11	10	10 8	•••	7 2 1	7 2	•••	• • •		10	15500	5.6	6	55		12 4 6	2 5
61	151 98	12 33	32	30	2	1	1	***	• • •	***	23	11500	5.0	10	65	4.2	12	5
62 63 64	180 24 61	57 8 20		47 8 17	2	5		.4	• • •	3	33 6 13		5.5		L		1	11 1 2
65	37 11	10	8		2	2			• • •		5		4.6		5	5.0	4	111
67	91	1962		51		6	226	•••	***		1437					.		
GAC-19 1 2	*7643 11 18	3 7	***	***	42	3	***	31	6	113								***
3	50 63 80	19	18	18	***	1		• • •	•••	7		11000	5 • 5	5 6	61	6.2	: 5	3
5 6 7	73 140	23 21 49	38	16 35	3	2	2	• • •		7	14	9500	5.4	2	7 5°	7 4.0	24	10
8, 9	163 97	54 28	23	23	•••	13	115		:::		23	12000	5 - 1	· '	4	• •••	7	1
10	94 89 80	32 35 19	25 19	24 18	1	7	7	•		3	17	13000	5.4	1	8 61 6 5	3.4	1 18	3 6
13 14	119 91 146	29	28	28	***	1 1	11 "	•••		• • •	2	[13000	5 • 5	5	6 6 8 7 2 7	2 4 - 4	3 (1 9
15 16 17	118 146	36 45	36 45	36 45			•••				2:	12000	5 - 5 - 2	2 2	5	2 4.4	1 2	2 3
18	138	39	39	39	•••		11				2!	1300	4 • 8	3 1	3 7	3 4.	4 1	3 7
20 21 22	**88 76 84	19	17	17		1	:∥ 3				1.	12000 14000 11500	0 4 • 9	5	5 6	9 3.		7 L
23	106 185	21 34	9	·∥ g		10	18			13	2 10	5 1300	5.5	2 5 1	5 7	4 3.	3 30) 19
26 27 28	91 120 69	32	6	·II 6	• • •	20	o∥ 20	• • •			1 2: 5 2:	1 1350	5.4	4	9 6	7 3.	8 1°7	7
30	33 127	7	5			1 1	1		• • •		2	1 1100	0 4 • 4	B	3 6	0 3.	7 2	
31	140	31	29	29		:	2 2	:		• • •	. i		0 5	3 1		1 4.	3 2	1
33 34 35	35 42 89	10	21	. 18	3		ւ∥ յ	•••		: :	ili	6 1250 5 1000	0 6.	5	7 4	i 4:	3 1	8 2
36 37	118 125 151	39	28	27	[1	1 :	2		••	• • •	• 2	3 1100	0 4.	9 1	5 • • 6 5 5	3 3.	9 2	6
38 39 40	*149 109	33	33	3 3	5 440				•••	• • •	. 2	5 1250	0 5•	4	8 6			3 5
41	89	2.0	5 25	23	3 2	: .	. ∦ :		••	• • • •		9 1500	0 5.	6	7 4 8		3 2	0
43 44 45		21	1 12	2 13	2	4 1	3 18 4 8	• • •	• •	-	8 1 8	9 1400 9 1300	0 5. 0 5.	7	5 7	5 3. 5 3.	8 2	ō.
46.+.	79	19	3 27	7 2	7			• • •	• •	•	1 2	5 1300	0 4.	9	3	• •	. 2	9 3 7
48 49 52		5 19	19	19	• • • •	•	•	•••	••	• • • •	- 1		0 5.	6		• ••	• 1	8
53···	73	1!	5 19	5 1/	ļ 1			• • •	• • •	• • •	• i	7 1250 2 1100	6.	2	2	• •	. 1	3 4
57••• 58••• 59•••	44	1		i∥ •	7 1	۱ ا :	2	2	• • •	•	1	9 1300 7 1850	0 6.	5	2		: 1	5
62	102	2	ıll ər	n!	2	:	1		: ::	: ::	1 2	7 1500 0 1550 8 1400	o 5 •	2	3		. 2	3 1
63 64 65	*106	19	P) 7	14	7	1	107	5 1	2		• i	1 1500 5 850	ō 5•	7	7 4	6 3	4 1	8

Gary, Ind.

			yang mananan				Zaga ing Kilipa Para									Contract Contract		mpangadatang
			·····	All housir	g units l	y condit	ion and p	lumbing					Occi	ipied hou	sing units			
THE I	i			Sound			Deteri	orating			Ov	ner occupi	ed	Rer	ter occup	ed	ŀ	1.01
Blocks within census tracts	Total popu- lation	Total	Total	With all plumb- ing facil-	Lack- ing some or all facil-	Total	With all plumb- ing facil-	Lack some of facili With flush	or all	Dilap- idated	Total	Average value (dollars)	Aver- age num- ber of	Total	Average con- tract rent (dollars)	Aver- age num- ber of	Occu- pied by non- white	or more per- sons per room
	*****			ities	ities	to go while the latest and the lates	ities	toilet	toilet				rooms			rooms		
66 67 68 69 70 71 72 73 74	26 10 25 48 35 126 87 80 7	7 4 6 13 11 28 21 20		5 44 9 11 28	2 1	3	3	3	1	***	4 10 8 28 20 19	13000 19500 14500 15000	5.5 5.1 5.0 5.0	1 2 1	* * * * * * * * * * * * * * * * * * *		5 12 9 28 20 19	3 3 2 7 6
81 82 83 84 85 86 87 89	26 43 64 **41 **46 19 72 31 38	7 11 14 8 7 10 9	9 4 2 7 10 9	4 2 7 7	3 2	7 5 4 5		3	* * * * * * * * * * * * * * * * * * *	1	77 77 12 8 6 77 9 8 8 9	13000 8500 11000 10500 11500	5.0 5.2 5.0 4.9	2 2 2 2 2 2 2 2 2 2 2 2 2 2 2 2 2 2 2 2	• • • • • • • • • • • • • • • • • • • •	****	7 11 14 8 8 7 9	2524
91 92 93 94 95 96 98 99	68 53 44 51 43 14 18 **50 29	12 12 10 12 10 4 6 13 6	12 10 10 7 6	10 10 7	2	2 2 2 8 4	5	1		1	100	11000 9000 10000 9500 10000 5000	4.7 4.4 4.4 4.0 4.0 4.1	• • •		3.6	12 12 10 11 10 6 13	8 4 4 4 1 4 4
101 102 103 104 105 106 107 108	37 41 26 9 51 19 24 43 13	9 8 8 4 8 6 5 9 2	8 8 4	7 6 •••	1 2	2	* * * * * * * * * * * * * * * * * * *	***	2	3	77 77 8 8 4 4 5 5 6 6 6 6 6 6 6 6 6 6 6 6 6 6 6 6	9000 9000 10005 7500 7000	5.1 5.3 5.6 4.8 4.3				9 8 8 6 5 8	4 1
111 112 113 114	10 108 5 127 110	24 3 25	22	24		2	1	2	•••		21	13500	4.9	• •			20 25 30	13
GAC-20 2 3 5 6 7 8 10	58 172 206 *301 202 174 162	14 41 65 49 50 49	7 22 5 5 7 7 8 7 9 8 9 9 9 9 9 9 9 9 9 9 9 9 9 9	18 43 36 39 31	13 13 1 1 5	10		5 9 6 8	0 0 1 0 0 0 0 0 0 0 0 0 0 0 0 0 0 0 0 0		2 2 2 2 2 2 2 2 2 2 2 2 2 2 2 2 2 2 2 2	13000 12000 12500 12500 12500 12500 12500	5.5 5.5 5.6 5.6 5.6 5.6 5.6 5.6	2 2 3 1 2 2 1 1 3 1 1 1 1 1 1 1 1 1 1 1	5 5 5 5 5 5 5 5 5 5 5 5 5 6 5 6 5 6 5 6	3.9 3.8 3.4 3.7 3.8 3.8 3.8 3.8	13 39 57 45 46 46 33 29	11 12 29 14 11 14
11 12 13 14 15 16 17 18 19	131 196 210 196 261 227 281	51 52 52 63 63	19 1 30 2 26 43 3 21 7 40 9 60	22 22 35 15 27 27 27 27 27 27 27 27 27 27 27 27 27	2 4 4 8 8 2 7 3 13	21 26 20 15	10 10	115 22 66 44 65 66 66		2:	2 2 2 2 2	11000 12500 10500 14000 13000	5 5 4 5 5 5 5 5 5 5 5 5 5 5 5 5 5 5 5 5	1 2 2 3 3 1 2 4 1 2 2	1 4: 2 5: 4 5: 7 7: 0 7: 0 5: 0 5:	3 4 6 3 3 6 3 3 6 3 3 6 4 4 6 1 3 6	5 34 5 46 5 63 6 63 7 51	13 18 17 19 15 20
21 22 23 27 28 30 31 32	116 12 90 55 **29	15 16 16 18 18 18	9 37 4 ••• 9 10 8 15 7 5	34	4 9 9 2 2 3 5 5 5 5		5	3 3 4			1	7 1200 9 8 8 800 1 800	5.0	2 2 3 1 7 9 9 9	0 4 0 8 8 4 3	9 4.0	9 12	64
34., 35., 36., 37., 38., 39.,	156 *174 122 197	31 31 31 31 31 31 31 31	5 45 8 3 1 3 2 42 8 36	5 43 7 3 1 3 2 43 5 3	2		1				3 3 4 1	1 1800 8 1600 0 1800 1 1800 5 2000	0 5. 0 5. 0 5.	4 2 2 5 4	1		4: 3: 2: 4: 3:	100
GAC-21.							1)			1 4		6 1500				2 3.		

Table 2.—CHARACTERISTICS OF HOUSING UNITS, BY BLOCKS: 1960—Con.

ggeraterasis regulariantes de la composition della composition del		Tropolium in integra		All housin	g units l	y condit	ion and pl	umbing					Occu	pied hous	sing units			
Blocks		***************************************		Sound		· · · · · · · · · · · · · · · · · · ·	Deterio	rating			Ow	ner occupi	ed	Ken	ter occup	ied		1.01
within census tracts	Total popus lation	Total	Total	With all plumb- ing facil- ities	Lack- ing some or all facil- ities	Total	With all plumb- ing facil- itics	Lack some of facili With flush toilet	or all	Dilap- idated	Total	Average value (dollars)	Average num- ber of rooms	Total	Average con- tract rent (dollars)	Aver- age num- ber of rooms	Occu- pied by non- white	or more per- sons per room
2 3 4 5 6 7 8 9	*168 2153 *193 *194 228 **70 281 *167 99	54 52 15 63 78 17 97 88 32 161	42 155 62 75 70 78 32 86	26 127 315 55 39 46 19	16 31 20 2 31 32 13 71	12; 37; 13; 25; 10;	13.	10 24 1 1 22 8	1	9 2	5 14 12 3 13 13	22000 12500 17000	5.4 5.62 4.7 4.6	47 49 14 48 64 14 78 64 31	58	3.5 3.6 4.6 3.6 2.9	50 514 55 69 11 88 69 32	12 21 16 3 21 10 7 39
12 13 14 15 17 18 20 21	*136 177 189 164 60 108 161 64 96 **121	43 52 51 36 30 64 19 66 33	35 41 24 14 28 54 19	5 22 16 7	12 65	21 17 10 12 2 2 10	1	19 17 10 11 2 2 10	0 0 0 0 0 0 0 0 0 0 0 0 0 0 0 0 0 0 0	2	8 13 12 12 4 10	10500	4.9 5.1	39 25 12 20 53 14	54 48 48 59 59 51	3.7 3.7 4.3 3.3 3.9 2.0 3.3	52 51 37 16 29 61 19	16 16 5 4
23*** 24*** 25*** 26*** 27*** 29*** 30*** 32***	189 88 232 231 **228 *163 181 26 71 139	39	25 64 82 65 57 43 7 21	17 52 66 58 25 37 3 13	8 12 16 7 32 6 4 8	14 57 1 6 1 21 1	13	5 6 1 8			1	14000 14500 13000 27000 15000	5.6 4.9 5.0 6.5 5.3 6.0 5.3 6.0 5.3	22 40 60 55 55 50 51 11 28	5 5 5 5 5 5 5 5 5 5 5 5 5 5 5 5 5 5 5	3 3 3 3 5 3 5 5 5 5 6 6 6 6 6 6 6 6 6 6	5 29 66 80 80 69 55 64 64 64 64 64 64 64 64 64 64 64 64 64	12 13
GAC-22 1 2 3 5 6 8	267 *389 89 91	25 1 5 7 112 17	16 29 20 84 7	10 22 25 74 16	5 10		5 4 5 5 5 5 6 7	1 6		1 1	1 1 1 1 1 1 1 1 1 1 1 1 1 1 1 1 1 1 1	2 14000 5 12500 5 17500 2 1100 5 1200	5. 6. 6. 7. 7. 7. 7. 7. 7. 7. 7. 7. 7. 7. 7. 7.	5 3 4 5 4 6 2	3 3 7 7 6 5 8 6 0 5	8 3.6	3 2 1 5 6 7 8 11 1 1 · · · · · · · · · · · · · · ·	1 1 1 3 2 2 7 7 1 1 1 1 1 1 1 1 1 1 1 1 1 1 1 1
11 12 13 14 15 16 16 19	145 *223 263 252 161 164 228 *221	5 44 5 67 5 5 5 5	5 3: 3 3: 4 4! 5 3: 3 3: 1 2! 4: 2 4:	3: 3: 3: 3: 3: 3: 3: 3: 3: 3: 3: 3: 3: 3	7 8 5 11 6 5 6 6	111111111111111111111111111111111111111	1 19 10 77 8 8 8	7		2	5 2 2 8 3 0 2 5 1 5 3	6 1250 950 1 1250 2 950 6 700 7 1050 1 850 5 1050	5.55.55.55.55.55.55.55.55.55.55.55.55.5	1 2 2 3 3 4 8 3 3 2 3 3 2 2 3 3 2 2 3 3 2 2 3 3 2 2 3	8 6 5 5 5 5 5 5 5 5 5 5 5 5 5 5 5 5 5 5	4 3. 3 3. 3 3. 3 3. 3 3. 3 3. 3 3. 3 3.	5 4 9 4 7 6 6 7 9 5 6 6 6 6 6 5	4 3 0 1 0 1 2 7
21 · · · · 22 · · · · 23 · · · · 25 · · · · 26 · · · · 27 · · · · 28 · · · · 29 · · · · 30 · · · ·	187 131 195 425 485	7 44 3 2 3 3 5 10 5 3	2 2 5 7 1 7 5 3 3 1 · · · 7 0 1	2: 3: 5: 5: 5: 5: 5: 5: 5: 5: 5: 5: 5: 5: 5:	3 3 3 3 3 3 3 3 3 3 3 3 3 3 3 3 3 3 3 3	2 7	6 1 1 8 2 6 6 6 6 6 6 6 6 6 6 6 6 6 6 6 6 6 6	1	4		3 2 3 5 5 4 9 5 5 4 9 5 5 5 4 9 5 5 5 5 5 5 5	750 750 850 850 3 6 850 1 950	5.00 5.00 5.00 5.00 5.00 5.00	0 1 2 1 6 4 4 4 5 5 5 6 6 6 6 6 6 6 6 6 6 6 6 6	6 5 6 6 6 6 6 6 6 6 6 6 6 6 6 6 6 6 6 6		6 4 2 2 0 3 1 10 10 10 10 10 10 10 10 10 10 10 10 1	
31 32 33 34 35 36 37 38	*22* 226 19: 14: 15: *12: 4: 6: 1:	5 6 6 5 5 2 3 4 3 7 2 1 1 7 7	2 3 2 2 2 2 8 2 1 2 1 3	1 2 9 2 5 2 5 2 2 3 1 1	8 8 2 5 5 5 5 5 5 5 5 5 5 5 5 5 5 5 5 5	1 1 1	8 1 0 9 7 3 1 2 1 5 1	7 9 1 7 1 0 5	2 2 2 2 2 2 2 2 2 2 2 2 2 2 2 2 2 2 2 2		13 13 8 6 4 5 2 12	19 900 1100 28 1050 1050 22 1300 20 850 8 850 10 1300	500 5 000 5 000 5 000 5 000 5	7 4 1 6 6 2 2 2 0 8 8	55 54 54 16 11 10 5 7	54 4. 58 3. 71 4. 65 4. 65 4. 69 4. 61 4.	1 7 6 6 1 5 5 5 6 6 6 6 6 6 6 6 6 6 6 6 6 6	52 51 51 57 +1 50 13
45 47 1 2 3 6 7 11	*1742 29 34 *33 43 15 14	1 438 3 8 4 8 4 12 27 1	3 309 5 1 9 3 9 3 11 4 6 4 7 1	9 263 7 1 2 1 0 2 6 2 6 4 6 2	1 46 5 6 1 6 4 2 6	82 5 L	9 47 55 2 10 1 21 2	8 33	555228	16 4	55 18 13 17 8 75	87 1100 6 . 16 1200 23 135 25 90 16 120	5 4 5 5 5 5 5 5 5 5 5 5 5 5 5 5 5 5 5 5	.2 24 .7 .3 .7 .8	14 78 66 65 94 46 27	90 3 55 3 51 4 50 3 47 3 49 3 52 4	.9 42 .8 .1 .8 .6 1	B3 12 84 80 80 88 81 94 46 27

15.25(7.33)	M			All housin	ng units	by condit	ion and p	lumbing		Warrage Land	##C# T##**		Occi	pied hou	sing units		TOTAL TELEVISION	
				Sound			Deteri	orating			Ov	vner occupi		·	ter occup			
Blocks within census tracts	Total popu- lation	Total	Total	With all plumb- ing facil- ities	Lack- ing some or all facil- ities	Total	With all plumbing facilities	Lack some facil With flush toilet	or all	Dilap- idated	Total	Average value (dollars)	Average number of rooms	Total	Average con- tract rent (dollars)	Average number of rooms	Occupied by non- white	or more per- sons per
14 15 16 20 21 22 23	72 47 54 **28 65 43 43 43 33	14 7 11 4 11 11 8 1	7 11 10 9 8	4 6 10 9 9 6	2 1 1 2	1 2		2	2	4	7 6 10 9 9 5	11500 11000 13500	5.0 5.3 4.1 6.0 5.1 5.2	7 1 1 2 1 3	45	3-4	13 7 11 10 8	7 4 5 4 3 4
25 27 29 31 32 34 35 36 38	10 82 115 148 184 298 **68 387 209	1 16 29 40 54 91 22 137 74 52	27 40 54 66 19 107 65	15 27 40 54 53 6 59 33	13 13 48 32 16	1 2 2 29 9	1 2 2 19	10 9 2	4 () 0 ()	23 3 1	16 25 5 20 14	10000	5.0 5.3 4.4 5.1 4.8	27 39 53 65 15 108 55	50 45 49 53 45 63 79	4.1 5.8 5.9 5.9 5.3 5.1 5.3	16 27 39 53 90 126 69	6 10 10 13 17 5 29 19
39 40 41 42 44 45 46 47 48	**274 174 **202 109 172 165 172 227 117	68 44 31 35 36 37 42 27 25	31 26 17 30 30	58 31 26 17 22 26 29 39 7	5 B	7 6 11 10 4 6 8 11 7	2 3 2 1 2	2 3 6	7	10 7 4 1	23 24 35 23 20 28 20 38 17	14500 10000 8000 8000 13000 12000 11000	5.2	43 23 6 13 7 15 4 9	68 52 59	4.2 4.0 4.1 4.2 3.8 3.3 4.5	44 29 33 35	14 10 8 10 16 14 13 20 8
50 51 52 54 55 56 57 58 59	88 15 76 21 45 5 45 12 24 36	18 3 13 5 7 1 13 6 11	8 3 5 13	9 · 23 5 · 13 · 5 4	83.01.00	5 2	1 3 2 	2		2	16 11 2 5 13 6	7000 9500 7500 7500	5.4 5.5 4.4 4.9 4.5 5.3	2 2 2 2			18 13 4 7 13	6 *825 *2 *22
61 62 63 64 65 66 67 68 69	28 48 59 166 131 *164 153 97 227	8 10 16 39 37 35 33 30 56	12 32 28 28 22	3 4 7 24 26 19 22 27 42 37	555809 • N441	4 6 9 7 11 1	4 3 2 8 1	142555 •••4	1	1	4 7 10 23 21 21 22 18 27 18	8500 10000 11000 9000 7000 13000 12500 12500	4.9 4.7 5.0 5.5 5.2 5.2 5.1	4 6 16 15 14 10 9 29	54 52 57 61 51 56 57	3.2 4.2 4.2 3.8 4.0 3.9 3.7 3.6	8 10 16 39 36 35 32 27 56	2 4 5 10 7 14 12 17 28
71 72 73 74 75 76 77 80	186 78 79 133 262 306 138 142 269	48 19 26 40 75 88 46 43 74 84	24 42 79 33 26	27 7 17 24 42 72 25 22 24 24	7 8 4 13	7 9 8 110 9 12 55 25 42	9 10 2 3 4 22	4 2 7 9 1 3	* • • • • • • • • • • • • • • • • • • •	3 1 5 23 1 12 12	32 21 13 15 35	11500 9000 8500 10500 12500	4.8 5.9 5.0 5.0 5.0 5.0 5.0 5.0 5.0 5.0 5.0 5.0	26 7 5 15 43 64 30 28 39	61 64 79 96 75 56	4.3 5.0 4.4 3.8 3.9 3.9 3.8 3.3	48 18 26 40 74 84 41 42 73	13 1 4 18 22 5 6 19 23
81 82 83 84 86 87 88	167 220 206 *144 134 82 95 98 75 *158	56 65 54 40 36 24 27 32 18 32	34 37 24 16 23 14 14 10 15	34 37 20 13 21 11 14 10 15 22	4 5 2 5	17 232 25 10 8 5 8 23	7	55 8 1 1 1 1	•••	55 89 32 84 14	32 34 17	9500	5.55.45.55.2 5.55.45.55.2	30 33 20 23 14 14 13 20 73	68 61 49 53 54 54 55 56 56	4.4 3.9 3.8 3.8 3.7 3.8 3.8 3.7 4.8	18	5446957750
91 92 93 94 95 96 97 98	82 46 71 90 23 37 43 45 44 36	16 14 19 19 8 6 8	13 4 3 5 3 2	13 12 17 12 4 1 1 1		3 2 1 4 3 3 3 3 3 4 4	,		•••	1	10 9 14 8 5 6 5 5 6	4500 7500 3500 4000	4.9 5.1 5.4 4.8 4.2 4.0 5.3	6 5 5 11 3 3 1	52 •••	4.7 4.2 3.6 3.7	16 14 19 19 8 6 8 6	6158144457
101 102 103 104 105 106	18 18	1 6 1 8 4 4	3	1	2	3 4 4 4 4	1	3	•••	1	6	***	4.5	2	* * * * * * * * * * * * * * * * * * *		8	3

Table 2.—CHARACTERISTICS OF HOUSING UNITS, BY BLOCKS: 1960—Con.

Mandagi i daga daga daga daga daga daga dag			THE PERSON OF TH	All housir	ng units	by condit	ion and p	lumbing	***************************************		<u> </u>		Occu	pied hou	sing units			m.Th.Fhoreton
b	•			Sound			Deterio	orating			Ow	ner occupi			ter occup			
Blocks within census tracts	Total popu- lation	Total	Total	With all plumb- ing facil- ities	Lack- ing some or all facil- ities	Total	With all plumb- ing facil- ities	Lack some facil With flush toilet	or all	Dilap- idated	Total	Average value (dollars)	Average number of rooms	Total	Average con- tract rent (dollars)	Average number of rooms	Occu- pied by non- white	1.01 or more per- sons per room
108 109 110 116 117 118 120 121	45 45 27 47 29 83 58 18 118 75	10 10 6 10 6 15 15 2 31	3 32 9 4 4 8 • • 33 17	1 1 6 3 7 23 17	2 2 1 3 1 1 1 1 1 1 1 1 1 1 1 1 1 1 1 1	5 55 1007	2 21 . 25 2 . 6	N NN 555	1	2 2 1	7 7 4 6 20 10 14 14 12	6000 6000 10000 5500 7000 10500	5 5 · · · · · · · · · · · · · · · · · ·	3 3 1 4 3 5 1 •••	34 62	3.6 4.2	10 10 10 15 15 15	
123 124 125 126 127 128 130 131	103 71 117 131 35 31 46 212 173 129	28 229 35 8 7 15 46 30	5 14 30 32	12 14 17 24 6 5 14 27 27	3 2 5 3 5 5 5 5 5 5 5 5 5 5 5 5 5 5 5 5	11 45 57 11 4	3 · · · · · · · · · · · · · · · · · · ·	84 3 1	•••	2 1 2 2 2 5 5	14 14 19 5 5 12 23 22 27	11500 10500 9500 9000 21000 10500 11500	4.9 5.8 5.4 5.6 5.0 5.9 5.2 5.0	14 7 15 16 3 2 1 22 12 3	47 49 ••• 56 56	3.9	28 21 29 35 8 7 13 45 34	10 6 2 2 1 17 14 7
133 134 135 136 137 140 141 142	179 206 167 261 102 33 44 22 135	543 551 567 57 8 59 18	42 31 47 27 4 5	30 40 30 44 27 2 4 3 23	2 1 3	17 11 12 18 2 3 3 2 3	7 7 16 2 1 1	7 4 5 2 2 2 1	1	8 2 5		10500 11500 12500 13500 11500 12500	5.3 5.7 4.8 6.4	30 24 25 39 18	53 57 51 90	3.3 3.7 3.7 3.2		22 6 3 3 1
145 146 161 162 163 164 166 167	32 21 *723 365 499 621 30 51	8 5 191 64 110 120 8 6 6	5 101 64 110 120 6 5	5 80 64 110 120 6 5 6	21	22 22 2 1	2	9	0 0 0 0 0 0 0 0 0 0 0 0 0 0 0 0 0 0 0	68	5 72 1 1 6 5 6	11000	5.4 4.8 4.8	1	53 54 51	4.6 4.1 4.5	109	2 54 37 40 52 4
169 170 171 172 173 174	52 24 14 40 735 30	168 4 168 7	2	10 6 118 2	•••	2 3 10		2 2		31	5	17000	5.0 5.2	55	5 55	4.1	167	2 2 2 4 4 1
GAC-24 33 34 35 40 41 42 46	*6275 41 4 6 20 11 9 61 115 97	3 3 12	5 5 12 24	12			***	.7		27	12	12000	4.8 5.1	1				
48 50 51 52 53 55 56	94 3 69 95 104 85 71 78 67 54	25 15 30 30 26 27 25 21	22 19 21 17 27 21 18	17 27 21 18	2	38899	3 8 9 9	* * * * * * * * * * * * * * * * * * *	• • •		14 23 28 21 23	10500 8500 9500 10500 12000 11500	4.9 4.3 4.6 4.7 5.1	10	56 70 24	2 3.0	3	
58 64 65 66 67 69 70	10 36 46 13 35 92 92 51 53 93	3 10 12 3 11 23 24 12 13 26	10 12 10 23 24 12	12 10 23 24 12		1	1				2123	7 14000 1 10500 1 11000 1 11000 2 15000 2 13000	4 · C 5 · 1 4 · C 4					
72 73 74 76 77 78 79	78 86 108 72 91 111 138 81	33 41 28	24 32 24 31 33 41 28	23 32 22 31 29 41 26	2	1	1 1 1 1 1 1 1 1 1 1 1 1 1 1 1 1 1 1 1 1	• • •	0 0 0		2:	11500 16000 10500 10500 12500 12500 12000	4 · 8 4 · 8 4 · 8 5 · 0 5 · 0 4 · 8	3 1 7 3 10 3 10	1 6 6 1 6	6 4. 4 3. 0 3. 6 3.	7	

Gary, Ind.

							, , , , , , , , , , , , , , , , , , ,	-	eter, mercentist like t									and the same of
				All housin	g units l	by condit	ion and pl	umbing					Occi	ipied hou	sing units			
				Sound			Deterio	rating			Ov	ner accupi	ed .	Ren	ter occup	ied		1.01
Blocks within census tracts	Total popu- lation	Total	Total	With all plumb- ing facil- ities	Lack- ing some or all facil- ities	Total	With all plumb- ing facil- ities	Lack some of facili With flush toilet	or all	Dilap- ida ted	Total	Average value (dollars)	Aver- age num- ber of rooms	Total	Average con- tract rent (dollars)	Aver- age num- ber of rooms	Occu- pied by non- white	or more per- sons per room
81 82 83 85 86 87 89	129 101 125 96 105 91 81 78 91	46 33 37 35 29 30 29 25	43 31 37 35 29 30 29 25 25	43 31 36 35 29 30 27 25 25 20	2	3 2	3 1	1		***	27 26 27 27 22 25 18 16	14000 15000 12000 12500	5.0 5.5 4.8 4.8 4.7 4.6 4.8	8	67 64 71 76	4.2 3.8 4.1 3.5	•••	4744774745
91 92 94 95 96 98 99	60 26 42	29 25 24 15 6 12	29 25 24 15 6 12 8	8					0 0 0 0 0 0 0 0 0 0 0 0 0 0 0 0 0 0 0		13 26 25 24 11 6	12500 13000 13000 15000 16000 16000 13000	4.9 4.4 4.5 4.8 5.0 4.7 4.4	17 22 44				4776553 2231 11
102 106 110 112 113 114 115 116 117	2 12 19 80 6 54	2 2 4 5 19 2 15 32	5 18 15	15 32		1	1	•••	0 0 0 0 0 0 0 0 0 0 0 0 0 0 0 0 0 0 0		12	14000	4.9	15	65	3.9	• • •	1 3
119 121 122 123 124 125 130 131	82 119 98 89 92 84	29 36 37 30 28 21	29 36 33 30 28 21	27 35 31 30 28	2			* 1 * 1 * 1 * 1 * 1 * 1 * 1 * 1 * 1 * 1	4 0 0 0 0 0 0 0 0 0 0 0 0 0 0 0 0 0 0 0		20	12000 11000 11500 11500 12500 14000	4.5 5.8 5.3		5 8: 5: 5 6: 6:	5 4.0 5 4.1 7 3.2 4.0 5 4.0) 5 6	1 2 5 3
135 137 138 139 140 141 142 143 145	24 24 32 18 16 17 17		5	9 8 9 4	1		1	1 0 0 0 0 0 0 0 0 0 0 0 0 0 0 0 0 0 0 0			i	8500 8500 8500 8500	4.4 4.5 4.8 5.0 5.0	3				
197 198 149 150 151 152 153 154 155	8 80 70 11	22 22 22 22 22 22 22 22 22 22 22 22 22	2 2 19 19 19 19 19 19 19 19 19 19 19 19 19	21 25 19			3		••		1	1 10000 2 12000 7 8000 5 8000	4.0	6	2 ::	0 0 0 0 0 0 0 0 0 0 0 0 0 0 0 0 0 0 0		3
158., 162., 167., 168., 169., 170., 171., 172., 173., 174.,	33	9 2 4 5 1 7 4 1 0 5 1 1	5 2: 4	2 22							2 2	5 13500 1 10500 8 14000	5.00	0	3			
175 176	15		2 5				3			· I		2 1650			8 .6			
5AC-25. 3 4 5 6 7 8 9 10	8 7 7 7 5 5 7 6 8 8 1 1 1 1 1 1 1 1 1 1 1 1 1 1 1 1 1	4 2 8 2 5 2 7 1 10 1 15 1 16 2 1 3	5 2 1 2 2 2 3 1 8 1 0 2 9 1 4 2 3	5 2: 1 2 2: 0 2: 0 1: 8 1: 0 2: 9 1: 4 2: 3	5		2 3	2				9 1250 9 1300 6 1450 9 1350 7 1750 10 1550 9 1600 12 1600	000000000	6 2 2 4 4 4 2 2	6 9 9 9 9 9 9 9 9 9 9 9 9 9 9 9 9 9 9 9	6 4	2	
12: 13: 14:	16	3 6	0 6	0 6 7 4	0	: ::	: ::		: ::	:		6 2100 9 2000 8 2000	0 5.	3 2		18 4. 01 3. 08 4.	9	

Table 2.—CHARACTERISTICS OF HOUSING UNITS, BY BLOCKS: 1960—Con.

				All housir	g units	by condit	ion and pl	umbing					Осси	pied hou	sing units			
Blocks				Sound			Deterio	rating			Ow	ner occupie	:d	Ren	ter occup	ed		1.01
within census tracts	Total popu- lation	- Total	Total	With all plumb- ing facil- ities	Lack- ing some or all facil- ities	Total	With all plumb- ing facil- ities	Lack some of facili With flush toilet	r all	Dilap- idated	Total	Average value (döllars)	Average number of rooms	Total	Average con- tract rent (dollars)	Average number of rooms	Occu- pied by non- white	or more per- sons per room
15 17 18 19 20 21 22 23	111 96 52 68 70 165 291 67 50	46 32 18 24 26 014 30 21 30	46 32 18 24 26 66 114 30 21	21	2	0 0 0 0 0 0	0 0	0 0 0 0 0 0 0 0 0 0 0 0 0 0 0 0 0 0 0	0 0	0 0 0 0 0 0	20 24 15 22 20 15 10 3 7	22000 23000 24000 17000	5.5 5.5 6.6 5.5 6.6 5.5 5.6 6.6 5.5 5.6 6.6 5.5 5.6 6.6 5.5 5.6 6.6 6	24 7 1 2 5 50 102 26 13	87 87 93	2.8 3.7 4.1 3.8 3.6	0 0 0 0 0 0 0 0 0 0 0 0 0 0 0	•
25 26 27 28 29 30 31 33 34	92 *85 81 75 104 99 61 101	34 31 18 31 31	22 23 31 29 18	14 22 23 31 29 18 29	000	95 13 2	1	0 4 8 0 4 9 0 4 0 0 8 0 0 4 0 0 6 0 0 6 0 0 6 0	0 0 0 0 0 0 0 0 0 0 0 0 0 0 0 0 0 0 0	0 0 0 0 0 0 0 0 0 0 0 0 0 0 0 0 0 0	24 20 25 23 32 28 18 29 28	18000 18500 19000 17500 17500 19000 17500	5.8 5.6 5.6 5.0 5.0 5.0 5.1 2 4.8 4.4	6 3 2 1 1 3 3 3 1	0 0 0 0 0 0 0 0 0 0 0 0	4.3	000	
35 36 38 39 40 41 43 45	102 89 102 68 51 87 80 92	26 30 23 14 25 25 26 26	26 30 21 4 21 22 20	26 36 21 4 25 26 26 26	2000	• • •		0 0 0 0 0 0 0 0 0 0 0 0 0 0 0 0 0 0 0	# 0 0 0 0 0 0 0 0 0 0 0 0 0 0 0 0 0 0 0	0 4 9	25 26 27 25 22 23 25	14500 15500 14000 18000 16000 14500 18500	4.6 4.2 4.4 4.7 4.8 4.7 5.5 4.9	1 1 1 1 1 1 1 1 1 1 1 1 1 1 1 1 1 1 1 1			• • •	1
47 48 49 50 51 52 54 55	85 124 129 112 144 94 60 7	25 45 25 45 35 1 2 2 2 2 2 2 2 2 2 2 2 2 2 2 2 2 2 2	2 3 3 1 1 3 3 3 3 3 3 3 3 3 3 3 3 3 3 3	7 27 9 36 9 19 2 32 8 36 2 2: 7 2:	7 0 4 4 5 5 5 5 5 5 5 5 5 5 5 5 5 5 5 5 5	10	9 4 6 7 10 14	000	000		26 25 26 27 19	3 13500 5 13000 1 13000 7 13500 9 12000 8 10500	5.3 5.3 5.0 5.5 4.7 4.9	2: 10 1:	65 65 65 76 67 77 68	5 4.4 3.9 4.7 9 4.2 4.7 4.7 4.7 4.7 4.7 4.7 4.7 4.7		
56 57 58 59 61 62 63 65	8; 6 **1 5 8 5	9 3 2 2 5 1 8 9 1 4 2 4 1	2 7 1 1 2 1 2 1 3 1 4 5 1 1 2 1 1 1 1 1 1 1 1 1 1 1 1 1 1 1 1	7 2: 7 1: 8 1. 6 2: 4 1.	7				• • •		1 1 1 1 1 1 1 1 1 1 1 1 1 1 1 1 1 1 1	1 13500 1 13500 1 13500 1 13500 1 14500 2 13500	5.6 5.3 5.5 4.8 5.3		7 66 7 55 2 8 7 8 7	6 4.	1	
67 68 70 73 76 77 78 79	2 1 1 2 2 2 4	3 4 7 4 3 5 1 0	7 5 4 3	5 7 5 4 1 2	5				• •		1	7 18000 5 1650 1 10000 9 1200	4.9 4.4 0 4.8 0 4.7		1			•
81 84 85 87 88 89 91 92	55	10 1 10 1 15 1 14 1 17 1 17 1 17 2	8 1 5 4 0 1 1 4 0 2	8 1 2 1 0 1 1 1 14 1	1 0 0 0 0 0 0 0 0 0 0 0 0 0 0 0 0 0 0 0		1				1 1 1	7 1150 1 950	4.6 4.1 4.5 0 5.0 4.6 5.0 4.6		2 3 1 3			
93 94 95 95 100 101 102 104	113	59 5 18 1	3 .8 .5 .3 .3	34 39 15 3	27 34 39 15 30 15 30 15 30 40 40 40 40 40 40 40 40 40 40 40 40 40		1 1 2 2 3 3	2 3			3 2 1 5 1		0 4.9 0 5.0 0 5.0 0 5.0 0 4.0	2	6 6 6 8 5 8 5 8 2 8 8 8 8 8 8 8 8 8 8 8 8 8 8	4	5	
107 108 110 111 112 113		13 91 93 58 70	29 28 19	29 28 18 20	28 16 20	2	1				1	9 1000 25 1050 25 1050 15 1150 16 1350 26 1100	0 4.6 0 5.6 0 5.6	8 0 2 6	3 3 3			

Austra			rtanitablessian esta	All housir Sound	g units	by condit	ion and p Deteri		T-T-100-1-1-1-1-1-1-1-1-1-1-1-1-1-1-1-1-	ı ———					sing units			
Blocks within	Total		ent former mortal control described on the	With	Lack-		With	Laci	king		, Ov	ner occupi	ed Aver-	Rer	ter occup	T .	Occu-	1.01 or
census Iracts	popu- lation	Total	Total	all plumb- ing facil-	ing some or all facil-	Total	all plumb- ing facil-	some facil With	ities No	Dilap- idated	Total	Average value (dollars)	age num- ber	Total	Average con- tract rent	Aver- age num- ber	pied by non-	more per- sons
				ities	ities	- Marian and Allerton and Allerton	ities	flush toilet	flush toilet				of rooms	~-··	(dollars)	of rooms	white	per room
115 116 117	69 75 102	25 22	25 22 26	25 22	• • •	• • •	•••	•••	•••	949	23 21	10500 13000	4.5 4.7	2		•••	•••	
119	87 65	26 24 15	22 15	26 22 15	• • •	2	2	* * *	• • • •	***	24 20 13	13500 14000 9500	4.1 5.2 4.7	2 2 2		944		
123	84 2 4	21 1 1	18	18	***	3	•••	***	8 4 6 8 6 6 9 6 9	400	17	9000	4.3		000	***	0 0 0	9 (
3AC-26	*11937 69 90	3257 15 23	2849 15 23	2830 15	19	366	351	12	3	42	2659 15	14000 13000	4.9 5.0	486	72	4,2		5.
2 3 4	107 107	24 24	24 24	23 24 24	***	• • •	• • •	***	***	***	21 22 20	14000 13500 13000	5.1 5.2 5.0	1 2 4			000 000	
5 6 8	25 5 90	10 2 29	8 ••• 26	25	***	2 2	2	1	•••	1	2 21	9000	4.6	8 8	61	3.3 4.0		
11000	53 67	19 19	17 17	16 17	, i	2		2		***	13 16	9000 9000	4.6 4.8	6	45	2.5	9 0 0 9 9 8	
12 13 14	105 59 42	36 18 18	36 16 18	36 16 18	***	2	2	0 0 0 8 0 0 8 0 5	***	440	19 14 12	10000 10500 10000	4.8 4.7 5.1	16 3 4		3.3	000	
15	51 42 68	15 10	14 10 21	14 10 21	***	1	1	***	***	100	9 10 21	16000	5.0 5.1 5.1	6	54	4.5	000	
18	102 102	22 23 21	23	23	•••	***	•••	400	000	***	22 19	14500 15000 14500	5.2 5.1	3 1		***	000	
20	105 115 92	25 24 22	25 24 22	25 24	:::	•••	000	***	:::	***	23 21	13500	5.2 5.2 5.2	2 3			999	
24	39 30	11	11	22 11 3	***	3	3	***	***	***	20 10 4	14000 15000	5.0	1 2		***	9 9 0	
25 · · · 26 · · · 27 · · ·	25 8 30	8 4 12	8 •••	8 11	***	:::	•••	***	***	***	6	11500	4.7 5.6	2 .•• 3			***	٠
28 · · · 29 · · · 30 · · ·	22 12 38	6 4 11	10	10	:::	3	3	:::	***	:::	4	9000	4.B	5				
32	13		4	4	***		***	4.0	1		4	***	***	1		***		•
33 34 35	15 8 9	5 3 2	5	5	• • • •		• • •	***	***		5	12000	4.6	• • •	***	***	***	•
36	14	4 1	***	***	***	:::	:::		:::	***			***		***	•••	• • • •	•
41 42 43	50 57 65	10 17 20	13 13	13 13	• • • •	5 4 6		•••		1	10 14 11	12000 14000 12500	5.0 4.7 4.9		62	3.7	***	
44 · · · ·	65 87	22	14	17	•••	10	10		•••		18 23	11000	4.6 4.5 4.4	3				**
47 48	78 67 43	22 22 15	14	16 14 14	··i	6	6	•••	***	2	19 13 14	10500	4.8 4.7	9			***	
50 · · · · · · · · · · · · · · · · · · ·	64 78 302	16 23 66	13 23 66	13 21 66	2		•••	***	•••	***	13 20 59			6	82	4.8	•••	,
52 53 54	60 89 60	17 21 15	17 21 15	17 21 15			***		•••	***	15 13 5	10000	4.3	6	. 77		• • • •	
56 · • •	88 119	21 29	21 29	21 29	:::	:::	,	:::			18 27	15500	5.0 5.1	2		***	•••	
58 · · · · · · · · · · · · · · · · · · ·	63 88 101	19 27 28	9 12 23	9 12 23		9 13 5	13		***	2		10000		7	53			
61 62 63	94 67 65	24 22 22	11 13 13	11 13		12 7 9	12	.,.	• • •	2	21	12500 12500		2		***		
64	59 83	18 21		13 18 17	2	• • •		•••			15 17	13000	4.6	3		:::	•••	
66 67 68	105 84 531	28 22 137	28 22 133	28 22		***		***		***	26 22 114	17500	4.8 4.7 4.6			4.3	1	
69 • • • 70 • • •	110 82	31 27	28 23	132 28 23	1	3	2 3			"1	20 22	15500 10000	5.0 4.9	9	61	•••	***	
71 • • • 72 • • • 73 • • •	110 104 101	40 31 40	29 24 24	27 24 22	2	11	5 16	.1	***	1	14	12000	4.9 5.4 4.9	22	63	3.6		
75 • • • 76 • • •	25 54	7	7 10	7	• • •		,		***	•••	7	33000	6.7 4.3	5	•••	3.2	***	•
77 • • • 78 • • •	82 74	27 23	9 22	9 22		15	1	:::	•••	3	20 21 19	13000	4.8 4.9 5.0		• • •	3.5	***	
79 • • • 81 • • • 83 • • •	89 77 45	25 20 10	20 20	22 20 10		3	:::	***	•••		10	13000 14000	4.9 5.6 5.2	•••		•••	• • •	
85 • • • 86 • • • 87 • • •	80 65 56	23 22 20	9 18 12	18 12		13			•••		20	12500	4.4			•	•••	

Table 2.—CHARACTERISTICS OF HOUSING UNITS, BY BLOCKS: 1960—Con.

				Ali housin	g units	by condit	ion and p	umbing					Осси	pied hou	sing units			
				Sound			Deterio	orating			Ow	ner occupie	ed	Ren	ter occup	ed		1.01
Blocks within census tracts	Total popu- lation	Total	Total	With all plumb- ing facil-	Lack- ing some or all facil- ities	Total	With all plumb- ing facil- ities	Lack some of facili With flush	or all	Dilap- idated	Total	Average value (dollars)	Average number of rooms	Total	Average con- tract rent (dollars)	Aver- age num- ber of rooms	Occu- pied by non- white	more per- sons per room
88 89 91 92 93 95 96	45 45 46 104 101 116 87 73	15 14 27 24 24 26 23	11 12 14 27 24 32 24 26 23 24	ities 11 12 14 27 23 24 26 23 24	1	3	.3	toilet	toilet	1	12 12 12 27 24 32 24 26 23	17000 18500 19500 18000 18000 19500 16500	4.05.1095 5.1095 5.1095 4.9	3	0 0 0 0 0 0 0 0 0 0 0 0 0 0 0 0 0 0 0		0 1 0 0 1 0 0 1 0 0 0 0 0 0 0 0 0 0 0	1 2 4 2 1 2
98 99 100 101 102 104 105 106	87 95 84 97 92 101 30 35 70	25 24 27 26 30 7 10 22 8	21	25 24 23 27 26 30 7 10 21 8		0 0 0 0 0 0 0 0 0 0 0 0 0 0 0 0 0 0 0		•••		1	24 24 22 27 26 30 7 10	18500 18000 17500 17500 18500 19000 10000	4.6		i	**************************************		1213232111
108 109 110 111 113 114 115 116	38 47 147 68 55 76 65 17 80	15 33 17 16 20 21 5	33 16 16 17 20 5 23	33 16 16 17 20		.1 .1 .3 .1	3 1		0 0 0 0 0 0 0 0 0 0 0 0 0 0 0 0 0 0 0		9 14 33 13 15 16 15 20	12500 15000 14500 14500 14500 13500 11500	4.6 5.3 4.8 5.5 5.1 5.1 5.0 4.5	4 8 2 2	76	4-1		1 1 3 4
118 · · · · 119 · · · · 120 · · · · 121 · · · · 123 · · · · 125 · · · · 126 · · · · 127 · · · · 128 · · · · · 128 · · · · · · · · · · · · · · · · · · ·	25 44 117 68 111 105 65 31 30	11 33 26 33 27 16 12 8	11 33 26 33 27 16 11	26 33 27 16 11		1	1		0 0 0 0 0 0 0 0 0 0 0 0 0 0 0 0 0 0	• • • •	26	16000 16500 15000 15000 15000 15000 15000 15000	4.4 4.8 4.3 4.3 4.3 4.7 5.0		1	4,0		4 2 6 6 7 1
130 · · · 131 · · · 132 · · · 135 · · · 136 · · · 137 · · · 138 · · · 140 · · ·	95 78	16 23 19 3 11 7 12	12 23 9 11 6 11	12 23 9 11 6	1	40	10	* * * * * * * * * * * * * * * * * * *	• • •		1	7 12000 8 11000 9 14500 5 11000 1 10500 1 12000	4.5 4.5 5.1 5.2 5.2 5.2		6 8	4.5	5	
141 142 143 144 146 147 150	23 41 32 28 13 5 124	128 28 28 28	2 9 7 ••• 26 29	28								7 16500 B 16500	5 4 5 5 5 5 5 5 5 5 5 5 5 5 5 5 5 5 5 5	77	i ::			
153 154 155 156 157 158 160	92 84 101 127 234 171 97	24 22 20 31 52 30	21 20 20 31 52 31 31	20 20 20 52 52 52							2 2 3 4 3 2 2	4 17000 0 18000 0 13500	5. 5. 5. 5. 5. 5. 5. 5. 5. 5. 5. 5. 5. 5	00000	2 1 2 3 3			1 1
163 164 165 166 1670 170 172 174	112 81 26 60 267 198	27 22 17 56 46	27 27 27 27 27 27 27 27 27 27 27 27 27 2	20 20 20 20 20 20 20 20 20 20 20 20 20 2	7	5	8 50 6 20		•	1	1 1 1	2 1650	5.005.005.00	0 1 0 0 0 0 0 0 0 0 0 0 0 0 0 0 0 0 0 0	52 8 27 8	3 4.9	6	2
175 176 177 178	59 71	1	7	1	7							2300 5 2100 2 1550	0 5.	5	1			•

Gary, Ind.

	MANUSEUS PROPERTIES POR	entisperiol transfer for	HTTP://ATTENTACTOR	All house	pii estrela	ay camalata	kan und pl	umbing			aranos en en estado.		Occi	pied hou	sing units		constitution	**************************************
		g	garane e estados e en encong	Sound		i i den e de e e e e e e e e e e e e e e e	Determ	grave restricted to come		orac sundrotting 2 days	Ov	ner occupi	ed	Ret	iter occup	ied		1.01
Pincht wading masus macus	Total pepe- lation	Total	Total	With all plands ing lacil items	Lack sing source on all facil stock	'I estal	With all plumb one focal stores	Lack some facil With flush toolet	orall	Dilap- idated	Total	Average value (dollars)	Average number of rooms	Total	Average con- tract rent (dollars)	Average number of rooms	Occu- pied by non- white	or more per- sons per room
EK-27 2 2 5 5 5 9	#4977 116 90 58 86 106 123 100 54	26	28 36 38) 0) 3	144	1		6 *** *** *** ***	0 0 0 0 0 0		29 21 13 19 25 22	13000 11000 13000 10500	5.2 4.9 4.9 5.7 5.2 5.3	10	5 60 70 56 68 68	3.4 3.7 3.7 3.5 3.8 3.5 4.1		3 3 2
1] : 4 e 12 : 2 e 13 : 2 e 15 : 2 e 17 : 2 e 18 : 2 e 19 : 4 a 20 : 2 e	87	1 1 1 1 1 1 1 1 1 1 1 1 1 1 1 1 1 1 1	11	2:		* * *	2	* # # # # # # # # # # # # # # # # # # #	0 0 0 0 0 0 0 0 0 0 0 0 0 0 0 0 0 0 0	***	1 1 2 2 2 2 2 2 1 1 1 1 1 1 1 1 1 1 1 1	14500 12000 12000 11500 12500 11000 11000	5 4 5 4 5 4 5 5 6 6 6 6 6 6 6 6 6 6 6 6		• ••		2	1 5 4 3 5
23 · · · · 23 · · · · 25 · · · · · 25 · · · · · 31 · · · · · 31 · · · · · 31 · · · ·	13	2.3									2 2 2 2 2	1300 1450 1450 1450 1200 1200 1200	5.00 5.00 5.00 5.00 5.00 5.00 5.00 5.00	0002	2 2 2 3 8 0 6 9	4 3. 1 3. 4 4.	155	2 4 3
\$0 \$1 \$2 \$3 \$5 \$5 \$5 \$7 \$8	9: 64 13 7: 7: 8: 10	5 7 7 1 8 2 9 2 7 2	100 60 1 22 2 20 2	9 1 7 4 1 3 2 2 2 20 2 3 3	7				*		1 1 2 2 2 2 2 2 2 2 2 2 2 2 2 2 2 2 2 2	9 1200 1 1050 7 1150 1 1050 1 1400 1 1400 1 1400 1 1400 1 1400 1 1400	5.5.45.5.5.5.5.5.5.5.5.5.5.5.5.5.5.5.5.	8 1 7 1 2 1 1 7 5 2	12 6	5 3.	60 55 55 2	
50.4 51.6 52.4 53.4 54.4 55.4 56.4 56.4 58.6 59.4	6 6 5 6 6	7 2 6 1 2 6 2 1 5 8 2	296688888888888888888888888888888888888		1 · · · · · · · · · · · · · · · · · · ·			2	2		1	6 1150 8 2000 6 2500 7 1950 6 1500 8 1700 0 1100 122 1250	00 5 00 7 00 6 00 5 00 5	8 1 3 1 3 7 0 6	12545	59 3	10	•
60 61 62 63 65 65 67 68		7 2 3 3 3 3 3 3 3 3 3 3 3 3 3 3 3 3 3 3	10 15 10 10 10	0 4 9 12 17	8 10 14 17	To the second se		1	2			14 1356 11 1400 18 1256 24 1300 18 145 18 145 22 140 24 140 22 160 22 170	500 4 500 4 500 5 500 5 500 5	2	2	67 3 54 4 62 4	-1	
70. 71. 72. 73. 75. 75. 77. 78.	1	70 74 35 93 94 94	110 100 100 100 100 100 100 100 100 100	10 10 17 17 13 13 13 13 13	10			2			• • • • • • • • • • • • • • • • • • • •	27 170 18 210 21 180 17 165 18 115 24 110 20 125 12 145 7 330	00 6 00 5 00 5 00 5 00 5 00 5	.0	1 4 10 7 24 1	61 3 61 3 78 4	•7	
82. 83. 84. 85. 86. 87. 90.		83 87 97 70 57 57 70	29	29 23 26 26 26 16 18	29 · · · · · · · · · · · · · · · · · · ·							24 170	500 5 500 4 500 4 500 4 500 4 500 4	.2 .8 .9	5 2 1 1 2 1 1 1 1 1 1 1 1 1 1 1 1 1 1 1	1 0 0 0 0 0 0 0 0 0 0 0 0 0 0 0 0 0 0 0	5.0	
92: 93: 94: 96: 97	1 2	71	24 49 75 25 20 10	23 49 75 25 20	49 · 75 · 25 · 20 · 10 ·							64 15 22 19 19 36 10 32	500 500 500	8.8	:::	61	1.3	• • • • • • • • • • • • • • • • • • • •

U.S. CENSUS OF HOUSING: 1960

Series HC(3)-153

CITY BLOCKS

Hammond, Ind.

Prepared under the supervision of WAYNE F. DAUGHERTY, Chief Housing Division




U.S. DEPARTMENT OF COMMERCE Luther H. Hodges, Secretary

BUREAU OF THE CENSUS

Richard M. Scammon, Director (From May 1, 1961)

Robert W. Burgess, Director (To March 3, 1961)





BUREAU OF THE CENSUS

RICHARD M. SCAMMON, Director (From May 1, 1961).
ROBERT W. BURGESS, Director (To March 3, 1961)

A. Ross Eckler, Deputy Director
HOWARD C. Grieves, Assistant Director
Conrad Tabubber, Assistant Director
Morris H. Hansen, Assistant Director for Statistical Standards
Charles B. Lawrence, Jr., Assistant Director for Operations
Walter L. Kehres, Assistant Director for Administration
Calvert L. Dedrick, Chief, International Statistical Programs Office
A. W. von Struve, Acting Public Information Officer

Housing Division-

WAYNE F. DAUGHERTY, Chief
DANIEL B. RATHDUN, Assistant Chief
BBULAH WASHABAUGH, Special Assistant
MILTON D. LIEBERMAN, Chief, Coordination and Research

Decennial Operations Division—GLEN S. TAYLOR, Chief Electronic Systems Division—Robert F. Drury, Chief Field Division—Jefferson D. McPike, Chief Geography Division—William T. Fay, Chief Population Division—Howard G. Brunsman, Chief Statistical Methods Division—Joseph Steinberg, Chief

Library of Congress Card Number: A61-9347

SUGGESTED CITATION

U.S. Bureau of the Census. U.S. Census of Housing: 1960. Vol. III, City Blocks.
Series HC(3), No. 153.
U.S. Government Printing Office, Washington, D.C., 1961.

For sale by the Superintendent of Documents, U.S. Government Printing Office, Washington 25, D.C. or any of the Field Offices of the Department of Commerce - Price 25 cents.

Hammond, Ind.

Table 1.—CHARACTERISTICS OF HOUSING UNITS, FOR THE CITY: 1960

Subject	Number	Percent	Subject	Number	Percent
All housing units	33,921	100.0	Occupied housing units—Con.		
CONDITION AND PLUMBING Sound	29,471	86.9	COLOR White	32,357	98,1
Sound With all plumbing facilities Lacking some or all facilities Deteriorating With all plumbing facilities	943	84.1 2.8 10.2	Nonwhite	640	1.9
Lacking some or all facilities	479 455	8.8 1.4 1.3 0.1	i.00 or less	28,652 4,345	86.8 13.2
Dilapidated	982	2.9	AVERAGE NUMBER OF ROOMS		
Occupied housing units	32,997	100.0	Owner occupied	5.1 3.8	•••
TENURE.			VALUE AND RENT		
Owner occupied	22,001 10,996	66.7 33.3	Average valuedollarsdollarsdollars	14, 900 73	***

NOTE .-- On the map for Hammond approximately 1,250 blocks are identified.

Table 2.—CHARACTERISTICS OF HOUSING UNITS, BY BLOCKS: 1960

	F. 128			All housir	ng units	by condit	ion and p	lumbing					Occi	ipi e d hou	sing units			
				Sound	***************************************	***************************************	Deteri	orating			Ov	ner occupi	ed	Rer	ter occup	ied		1.01
Blocks within census tracts	Total popu- lation	Total	Total	With all plumb- ing facil- ities	Lack- ing some or all facil- ities	Total	With all plumb- ing facil- ities	Lack some facil With flush toilet	or all	Dilap- idated	Total	Average value (dollars)	Aver- age num- ber of rooms	Total	Average con- tract rent (dollars)	Average number of rooms	Occu- pied by non- white	or more per- sons per room
HMC-40 4 6 7 10 11 12 18 20	*10380 34 94 1 15 76 1 13 7 46	3042 10 31 1 5 21 4 21	2830 6 31 5 20	2789 6 30 4 20	41	181	163	9	9	31	2176 7 29 17 	13500	4.40 4.40 4.8 4.8 4.9	821 3 2 3 4	•••	4.3	2	625
21 23 24 26 27 28 29 30	272 144 136 152 167 177 98 135 250	103 39 46 53 48 64 32 42 69	100 35; 44 52 44 59 31 42 69	99 33 44 51 44 59 31 42 69	1	3 2 2 1 4 4 1	3 1 1 1 4 4 1	1		1	79 18 29 26 29 31 18 29 30	14500 16000		21 20 16 25 17 29 14 13 39	64 55 65 66 61 52 72 86	5.1 3.7 4.2 3.9 4.6 4.6		4 4 2 3 6 4 4 3 8 2
32 33 34 35 36 37 41 42	53 76 125 23 102 **127 133 7 45	17 20 44 7 36 30 40 2 14		14 12 40 7 34 28 37	2	3 8 1 1 2 1 2 3	 2	1		1	11 22 22 17 14 26	12500 11000 13000 14000	5.6 5.8 5.3 5.4	6 17 21 5 19 16 13	65 63 82 59 55 59	4.5 3.7 4.4 4.6 4.8 4.1		3 1 1 2 2 4 5
45 46 47 48 51 52 53 54 57	127 128 59 82 193 150 49 187 284	16 22 57 44 13 63	11 63 72	37 27 15 21 54 41 11 60 68	3 3 4	• • •	1 9 1 1 		1 0 0 0 0 0 0 0 0 0 1 0 0 1 0 0 1 0	2	18 12 11 11 26 22 7 41 30 28	17500 18500 16000 11500 11000 13500 12000	5.0 4.8 5.5 4.9 5.3 4.7 5.2 5.1	20 50	84 66 94 74 79 76 66	4 • 7 4 • 0 5 • 0 4 • 0 4 • 4 5 • 0 3 • 9		1.3
58 59 60 66 88 90 91 92	121 109 36 47 51 445 80 78 *169	11 11 14 176 27 21 40	24 8 7 12 176 27 21 40	24 8 7 12 171 27 21 40	5	4 2 2	2		0 0 0 0 0 0 0 0 0 0 0 0 0 0 0 0 0 0 0	0 0 0 0 0 0 2 0 0 0 0 0 0 0 0 0 0 0	10 13 151 26 20 39	14500 14500 14500 14500 14500 14500	4.7 5.5 5.2 4.5 3.3 4.6 4.3 5.1	25	81	7.0		40
96 97	49 101					:::	:::	:::	:::		26	16500						

Table 2.—CHARACTERISTICS OF HOUSING UNITS, BY BLOCKS: 1960—Con.

		n##salt.ull udlazz		All housin	g units l	y condit	ion and pl	umbing					Occu	pied hou	sing units			
Blocks	_			Sound			Deterio				Ov	ner occupi	ed	Ren	ter occup	ied		1.01
within census tracts	Total popu- lation	Total	Total	With all plumb- ing facil- ities	Lack- ing some or all facil- ities	Total	With all plumb- ing facil- ities	Lack some of facili With flush toilet	or äll	Dilap- idated	Total	Average value (dollars)	Average num- ber of rooms	Total	Average con- tract rent (dollars)	Average number of rooms	Occu- pied by non- white	or more per- sons per room
98 99 100 101 102 103 104 105	90 56 51 98 767 126 104 66 52	25 16 18 26 258 34 32 18 15	24 16 18 26; 257 34 32 16 15	24 16 18 26 255 33 52 16 45 23	2	1	1		•••		22 13 13 24 249 31 28 11	13500 15000 16500 15500	4.4 5.0 1.6 4.5 4.3 4.9	3 5 2 9 3 4 7 2	94 84 168	3.4	***	1 2 1 199 6 3 3 2 5
108 119 111 114 115 116 117	117 100 114 46 58 130 104 109 106	28 28 27 12 15 28 27 27 27 35	27 12 13 26 27 27 27	13 26 27 27 27 35		2	2		0 0 0 0 0 0 0 0 0 0 0 0 0 0 0 0 0 0 0	• • •	27 25 25 12 15 27 27 22 22	16000 15500 15500 15000 15000 15000 14000	4.5 5.4 5.4 5.4 5.4 4.9 4.7 4.5	1 12	101			754 118 352 4
120 121 123 124 125 126 127 128	**86 **122 116 112 138 164 99 35	31 34 34 51 36 11 27	26 30 32 31 42 31	26 30 32 31 42 29	2	1 1 2 3 4 5	1 3 4	•••	4 0 0 0 0 0 0 0 0 0 0 0 0 0 0 0 0 0 0 0		20 20 20 20 20 20 20 20 20 20 20 20 20 2	14500 13500 14000 11500 11500 11500	4 · 2 4 · 1 4 · 8 5 · 2 5 · 2 5 · 0 4 · 8 4 · 8 5 · 2 4 · 8 4 · 8 5 · 2 4 · 8 4 · 8 5 · 2 5 · 2 6 · 4 · 8	20	5 5 5 5 5 5 5 5 6 6 6 6 6 6 6 6 6 6 6 6	5 3.9 4 3.9 5 4.9	2	2 9 7 4 8 10 1 1 5 4
130 · · · · 131 · · · · 132 · · · · 133 · · · · 134 · · · · 135 · · · · 136 · · · · 139 · · · · 140 · · · ·	130 124 69 65 9 23 96 *234 214	21 21 21 26 64	27 12 15 2 56 39	27 12 15 15 28 28 56		11 8 20	1 4 4 5 12 5 12		•••		2 1	1 1000 1 11000 1 11000 1 11500 1 1500 1 1000 3 850	5 4 6 5 5 5 5 5 6 5 6 5 6 5 6 5 6 5 6 5	1 2	3 1 8 9 5 3 6	3. 3. 1 3. 7 4.	9	2 5 9
142 144 145 148 149 150	148 53 63 43 13	12	1 1 1 1 1 1 1 1 1 1 1 1 1 1 1 1 1 1 1	3 3E	5	• •	1 5 5			2	7 1	0 1200 3 1100 6 900 1 ••	0 4.3	2	8 6 1 7 6 2	7 5.	1	2 5
HMC-41 2 3 4 5 6 7	107 61 135 107 51	5 5 1 1 3 4 2	5 5 3 5 4 4 2 4 2	1 4 3 5; 5 29 5 1; 6 30 5 4; 2 2;	5		2	2			1 2 2	9 1500 2 1450 0 1450 4 1750 3 1850	0 6.0 0 5. 0 5. 0 5. 0 5.	1 2 2 1 1 0 5	2 6 1 7 2 8 1 ••• 3 9 7 7 7 2 ••	B 3.	7	4 5 2 4
10 11 12	109 114 15 30 56 60	3 3 3 3 4 2 2 2 2 2 3	7 3 3 1 1 1 1 1 1 1 1 1 1 1 1 1 1 1 1 1	7 3 3 1 8 9 1 7 2 8 2 3	7							5 1600 4 1450 5 1650 4 7 2700 3 1800 9 2000 44 1850 77 1950 22 2200	6. 6. 6. 6. 6. 6. 6. 6. 6. 6. 6. 6. 6. 6	2 1 1 1 5 7 2 2	1 5 5 7 1 8 18 8 4 5	38 4	8 7 0	
20 · · · · 21 · · · · 22 · · · · 23 · · · · 24 · · · 25 · · · · 26 · · · 27 · · · 28 · · · 29 · · ·	6. 12/ *11! 12/ 11: 11: 13:	1 2 4 5 6 3 3 3 3 3 9 4 5 1	0 2 4 4 4 3 5 8 4 0	0 2 4 4 3 6 3 8 4 9	0							23 2500 16 2900 23 2200 29 2300 26 2100 24 2200 23 2100 4	500 5 00 5 00 5 00 5 00 5	7 5 5 5 3 3 8 5	3 8 11 7 12 15 15	86 4 80 3 98 4 84 4 74 4	3	
30 31., 32 33 34 35 36 37	. 3 4 5 7 . 7 . 9	0 1 8 1 8 1 1 2 9 5	2 1 4 1 8 1 8 2 7 2 8 4	0 1 2 1 7 1 5 2 7 2 5 2 7 2		1 1	2 2 1 3				• • • • • • • • • • • • • • • • • • • •	17 1700 8 2000 12 1450 14 1700 11 145 20 200 27 195 30 185 29 190	00 5 00 5 00 5 00 5 00 5	7 4 2 5 4	1 . 2 . 4 . 13 . 7 . 25 .	90 3 97 4 88 4 70 3	5 .9 .1	1

Hammond, Ind.

-												*************	·				- republication Th	
					ng units l	by condit	ion and pl								sing units	1		
Blocks within census tracts	Total popu- lation	Total	Total	With all plumbing facilities	Lack- ing some or all facil- ities	Total	With all plumbing facilities	Lack some of facili With flush toilet	or all	Dilap- idated	Total	Average value (dollars)	Aver- age num- ber of	Total	Average con- tract rent (dollars)	Aver- age num- ber of rooms	Occu- pied by non- white	1.01 or more per- sons per room
39 40 41 42 45 45 46	156 104 89 31 76 18 117 92 98	63 31 34 11 20 6 38 27 30 26	63 30 29 6 18 6 30 27 29	63 30 29 6 18 6 30 27 29 25		1 4 1 1	1 4 1 1 7			1	21 20 11 5 20 6 29 20 29	22000 18000	4 50 047 9 7 6 8 5 5 5 5 4 4 5 5 5	40 11 20 6 9 7	91 95 99 64 ••• 96 97	3.5 4.7 3.0 3.5 3.6 4.4	0 p 0 0 0 0 0 0 0 0 0 0 0 0 0 0 0 0 0 0	3 3 3 2 2 2 2 2 2 2 2 2 2 2 2 2 2 2 2 2
50 52 53 54 55 56 57 58	116 119 116 138 114 131 138 136 138	37 39 41 43 36 38 50 41 47 30	37 37 39 40 34 38 50 41 47 30	37 37 39 40 34 38 47 40 47 30	3	2 2 3 2	22 23 22			•••	22 28 23 34 31 31 26 29 28	16500 16000 16000 15000 16000 18500 20000	5.5 5.8 5.3 5.7 5.8	15 11 17 9 5 7 19 10 18		4.7 4.2 4.0 4.5 4.5 4.6 4.8		2 3 3 4 3 4
60 64 65 66 67 70 71	63 114 121 164 133 132 128 157 *179	34 46 38 40 39 51		37		33 66 70	*** *** 55 66 79 8		0 0	1	19 24 29 37 27 27 24 32 33	19000 19500 16000 18000 17500 16500 16500	5.0 5.1 5.1 5.1 5.1 5.1	14	90 79 57 65 66	4.2 3.8 4.1 4.1		1535565279
HNC-42 1 2 3 4 5 6 7 8	*5867 7 48 124 59 107 117 152 101	31 13 27 31 47 30	11 31 13 27 31 47	30	1	254	1	39	5 • • • • • • • • • • • •	37	1 ***	18500 14000 16000 14500 14500	5.1 4.6 5.3 4.8 4.5 5.2	28 11	74 59	4.0 3.8 3.8		239 28 36 54 22
10 · · · · · · · · · · · · · · · · · · ·	133 136 119 125 132 37 8 93 84	44 45 34 33 34 12 23 25	43 45 33 31 14 9	39 45 32 29 14 9	1 2 		1 1 1 16	1	000	• • • •	12	125000 130000 130000 140000 140000 120000 105000	5.30 5.00 5.02 4.90 5.00 4.80	22 7 11 12	80 87 73 55 56 70	4.3 4.4 4.4 4.2 5.3		524592.415
22 23 24 25 26 27 28 29 31	**149 141 112 159 199 195	38 39 31 49 58	34 34 29 48 54	34 34 29 47 49 54	1 3	5	3 1 1 6 4 4				2: 2: 3: 3: 3: 2: 3: 2: 3: 2: 3: 3: 2: 3: 3: 3: 3: 3: 3: 3: 3: 3: 3: 3: 3: 3:	12500 3 12000 5 11500 7 11500 5 12000 5 12000	5.5 5.1 5.5 5.1 5.1	111111111111111111111111111111111111111	73 66 72 65 72 65 72 65 72	4.1 4.2 3.6 4.4 4.5		10 7
33 34 35 36 37 38 39 40 42	144 148 131 75 101 97	44 45 5 21 7 21 1	36 38 38 38 31 31 31 32 31 31 31 31 31 31 31 31 31 31 31 31 31	36 36 27 11 24 20		10	2 7 7 6 9 9 9	3			2 20 20 20 20 20 20 20 20 20 20 20 20 20	5 9500 2 10000 8 13500 5 8500 0 10500 8 11500 7 8000	5 - 1 4 - 8 5 - 6 5 - 6 5 - 6	22	1 60 2 7; 5 6; 7 7; 7 8;	4.1 4.1 4.1 3.1 4.1 3.1	1	6 4 5 4 5 1 1
44 45 46 57 55 56 57 58	76 50 57 62 75 100 82	2 2 2 2 2 2 2 3 3 5 5 5	25 3 4 2 3 2 3 2 3 2 3 3 3	22 15 22 25 35	2 3 3 1 7	1	5 5 1 1 1	11	• • •		1 1 1 1 1 1 1 1 1 1 1 1 1 1 1 1 1 1 1 1	10500 110500 10500 10500 10000 10000 10000	5.0 5.0 5.0 5.0 5.0 5.0 5.0 5.0 5.0 5.0	1 1 2 1 1 2 1 1 2 1 1 2 1	5 7: 8: 5: 6: 33 6: 6: 7: 8: 7: 8	3. 3. 3. 3. 3. 3. 3. 3. 4. 3.	5	1 4 5 5 2 12 5
59 60 61 62 66 69	149 101 124	9 4 1 4 4 3	22	22 22 24 24	3	2! 14 20	25 12 18	2	***		10 2	1 1000 1 10500 1 9000	5.4	1 2: 3 1:	6 6 8 8 4 10	3.	9 2 7	7 2 8

Table 2.—CHARACTERISTICS OF HOUSING UNITS, BY BLOCKS: 1960—Con.

	1			nieuod IIA	g units l	oy conditi	ion and pl	umbing	· · · · · · · · · · · · · · · · · · ·				Осси	pied hou	sing units			
Blocks	[Sound	-		Deterio				Ow	ner occupie	d	Ren	ter occup	ied		1.01
within census tracts	Total popu- lation	Total	Total	With all plumb- ing facil- ities	Lack- ing some or all facil- ities	Total	With all plumb- ing facil- ities	Lack some of facili With flush toilet	or all	Dilap- idated	Total	Average value (dollars)	Average number of rooms	Total	Average con- tract rent (dollars)	Aver- age num- ber of rooms	Occu- pied by non- white	or more per- sons per room
71 72 73	53 214 13	18 74 10	18 53	18 51	2	19 10	17 2	2 8	•••	2	11 24 1	13500 12500	4.7 5.7	6 46 9		4.0 3.9 1.4		1 7
HMC-43 5 6 7 8 9 10	*6268 6 32 38 71 44 17 32 80	2025 20 99 20 12 99 24 16	1346 8 4 7 3 8 20	1258 7 4 7 3 8 20	1	511 1 4 7 2	453 ••• 1 4 7 1	54	* * * * * * * * * * * * * * * * * * *	16B	7 6 13 10	9500 11000 9000 10000	4.9 5.3 5.7 4.8 5.3 4.9 4.9	767 23 3 5 2 4 10	61	3.8	•••	272 **** 6 3 **** 2
13 14 15 17 18 20 21 22	114 101 48 19 48 82 73 92 69 **31	37 32 15 6 17 24 28 33 20	30 26 13 4 13 11 27 31	26 13 4 13 11 25 26 16	25	76 11 13 55 11 14	7511355114			1 1 1 1 1 1 1 1 1 1 1 1 1 1 1 1 1 1 1 1	10	12500 10000 12500 11500 8500 8500	5.2 5.2 5.3 4.3	12 16 15	62 63 7 65 7 66 66 7 66 66 66 66 66 66 66 66 66 66	3.8 4.7 3.3 3.5 4.3 4.3 4.3		3 6 1 2 1 6 1 5 3
26 27 28 30 31 32 33 34	14 33 47 129 *146 182 166 27 136	15 36 47 57 48 9	15 36 45 53 44 7 30	14 36 40 43 41 6	1 5 10 3	2 4 4 14	44	•••		2	3: 3: 2:	13000 13500 13500 12000 11000 11000 11000	5.1 5.2 5.3 5.6 5.6	1:	7 7 7 7 7 7 7 7 7 7 7 7 7 7 7 7 7 7 7	5 3 3 5 7 3 6 4 1 4 1 2 4 1 3 1 4 1 4	5	9
36 37 38 40 41 42 43 45	81 112 **178 127 110 143 95 152 130	47 40 35 49 37 46 51	23 32 28 18 19	23 30 26 9 18 18 11 23	2 2	14	14 13 8 7 16 16 22	2		11	2 2: 4 2: 4 2: 4 2: 2 2: 3 1:	9 10500 5 12000 4 11500 2 12000 2 10500 4 11000 3 13000 1 9500	5 · 2 5 · 3 5 · 3 5 · 3 5 · 3 5 · 3 5 · 3	2 2 1 1 3 5 1 5 2 1 5 5 2 2 1 5 5 2 2 1 5 5 5 2 2 1 5 5 5 5	6 7 7 6 7 6 8 0 7	6 3.4 6 3.6 7 3.1 1 3.8 8 4.0 0 3.0	92	4 3 4 7 0 1
46 47 48 50 51 52 53	132 113 103 97 82 68 18 59 32	37 32 30 29 20 6 21	36 30 29 20 20	31 30 30 29 20 20 20 20		0.00	2 2 2				1 2 2 2 1	1 12000 3 10000 7 12500 7 12500	4 · 8 · 4 · 8	9 1 9 7 4 8 9 8 8 8 8 8 8 8 8 8 8 8 8 8 8 8 8 8 8	9 6 3 1 2 2 7 4	8 3.	2 .,	3
57 58 59 60 61 62 63 64 65	135 *125 131 16 91	38 25 40 36 38 5 28 43	3 2 3 2 3	2 1 3 2 2 2 5 1 1 1 1 1 1 1 1 1 1 1 1 1 1 1 1	3 · · · · · · · · · · · · · · · · · · ·	1 1 3	1 1 1 1 1 1 1 1 1 1 1 1 1 1 1 1 1 1 1				22 22 22 22 2		5.00 4.00 5.00 5.00 5.00 5.00 5.00 5.00	8 1 0 2 9 1 5 1	5 6 6 6 7 7 7 7 7 7 7 7 7 7 7 7 7 7 7 7	5 3. 79 3. 70 4. 72 4. 73 3. 75 4. 76 3.	8 9	
67 68 69 70 71	155 122 85 6	5 55 2 47 3 27	2	2 14 1 1 3	1	3 3	8 20 5 31 9 17 2 2	7 2	2		5 2	12 1150 16 1050 14 950 12 1350 7 850 19 1100	0 5. 0 5. 0 4.	3 2 8 2 9 1 4 1	28 3 22 3 11 6	57 3. 75 3. 76 3. 51 3. 57 3.	3	
HMC-44 2 5 6 9 11	86 14 43 155 *300 65 13	5 19 2 21 5 6 7 49 3 54	1 1 10 10 2 4 5	9 1' 06 1' 5 5 4 1 3 3 1	7 2: 7 2: 1 5: 1 1: 1 1:	2 3 1 1	1 8 8 7 6 3		3		3 1	5 1250	0 6. 5. 5. 5. 5. 6.	6 1 2 4 3 6 5 6 6 1 1 1 1 1 1 1 1 1 1 1 1 1 1 1 1	13 10 20 41 83 21 33	58 3. 75 4. 33 1. 47 2. 51 3. 60 2. 54 1. 68 3. 74 4.	8 2 2 2 5 8 1 0	2 2
13 14 15 16	*9° 23 6	9 36 1 70 2 19	5	1	1	. 2 4	1 2 7 1 2 4 7 1 6 4	5 1	2		1	6 1000 6 900 4 13	0 6.	7 3	28 53 14 1	65 3 22 3	5	1

Hammond, Ind.

				Ail housi	ng units	by condi	ion and p	lumbing	www.g.v.			(1 <u>12.3) 34 4</u>	Occi	upied hou	sing units		******	-
				Sound			Deteri	orating			Ov	ner occupi	ed	Ret	iter occup	ied		
Blocks within census tracts	Total popu- lation	Total	Total	With all plumb-	Lack- ing some	Total	With all plumb-	Lacl some facil	or all	Dilap- idated	Total -	Average value	Aver- age num-	Total	Average con- tract	Aver- age num-	Occu- pied by	or more per-
				ing facil- ities	or all facil- ities		ing facil- ities	With flush toilet	No flush toilet		TOTAL	(dollars)	ber of rooms	10141	rent (dollars)	ber of rooms	non- white	sons per room
18 19 20 21	*104 126 *205 273	36 34 63 89	11 71	10 58	··· 1 13	27 28 33 18	22 22 30 16	5 6 3 2	• • •	9 6 19	5 14 14 24	10000 7500 9500	5.0 5.1 5.1 5.8	29 19 47 61	64 65 75 62	2.9 3.8 3.7 3.5	• • • •	7 10 13
22 24 25 26 27	211 58 29 93 25 133	118 19 26 60 11 50	104 15 17 30 2 49	43 7 6 27 2 46	61 8 11 3	14 1 2 10 7	1 2 4 5	12	* * * * * * * * * * * * * * * * * * *	3 7 20 2	1 2 1 2 1 1	***	6.1	105 17 19 51 7 38	60 59 70 61 42 75	2.1 3.0 1.5 2.2 3.4 3.0	2 4 4	1.
30 31 32	**116 119 104	34 31 32	27 24 24	24 21 24	3	7 7 8	7 7 8	***	•••	•••	8 10 5	10000	6.6 5.0 4.8	23 21 25	78 75 86	3.7 4.5 4.3	.1	6
33 34 35 37	#269 ##70 #12 123	82 30 9 96	73 12 8 80	61 9 1 51	12 3 7 29	9 17 1	5 17 1	.4 • • • • • •	***	16	27 5	9000	5.5 5.4	51 23 9 84	76 72 48 68	3.7 3.3 1.3	1	12
38 39 40	69 144 17	39 74 5	28 67 5	20 47 5	8 20	11 5		4	•••	2	16 •••	11500	5.1	34 51 5	64 65	2.7 3.0 4.4	***	3
44 44 45	199 *188 51 214	50 47 11 67	3 2 49	2 3 2 ••• 47	• • •	8 46 34 10 18	43 33 10 16	6 3 1	•••	1 11 1	11 14 4 28	10500 9500 9000	5.5 5.1 5.3	12 37 30 7	66 80 82 56 61	3.3 4.1 4.1 4.7 3.9	1	19 13 1
47 48 49 50 51	184 191 147 *124 *29	60 69 43 23	38 56 35 16	34 51 35 15	2 4 5	22 13 8 4	22 10 5 4	3	•••	3	24 21 16 7	9000 9000 9500 11500	5.4 4.9 5.3 6.3	35 41 26 16	74 68 64 83	3.6 3.6 3.7 4.4 4.9	• • • •	12 13 14 9
52 53 54 55 56	159 175 154 213 39	53 65 45 70 14	45 50 33 41 5	39 44 31 39 5	6 6 2 2	8 9 11 17 6	8 9 10 17 4	1 2	***	6 1 12 3	21 22 27 22 1	10000 10000 9000	4+8 5•1 5•4 5•1	32 38 17 48 12	69 71 73 84 62	3.7 3.8 4.6 3.9 3.1	• • •	10 10
HHC-45., 1.,, 2.,, 3.,, 4.,,	6434 112 58 25 99	1941 28 16 7 30	1411 28 15 7 25	1344 27 15 7 25	67	395 1	350 1	45	• • •	135	1045 26 14 7 23	11000 12500 12500 13000 13000	5 • 1 4 • 4 4 • 1 4 • 6 4 • 5	848 1 1 7	75 ••• ••• 72	3+8 4+4		329 5
7*** 8*** 9*** 10***	55 121 108 234	17 46 38 67	10 31 22 36	10 24 22 34	7 2	7 15 9 24	7 13 9 23	2	•••	*** 7 7	15 23 16 29	11000 12000 11000 9500	5•1 5•4 4•9 5•3	2 19 21 36	76 71 69	3.3 3.6 4.0	1	15
11000 12000 13000 14000	168 155 125 162	51 52 42 44	42 25 29 26	35 24 29 24	7	8 24 11 16	6 21 11 16	2	•••	1 3 2 2	23 25 25 27	11000 11000 10000 11000	5 • 1 5 • 4 4 • 7 5 • 1	28 25 16 16	74 72 76 67	3.4 3.3 3.3	• • • •	13 5 9
15+++ 16+++ 17+++ 18+++ 19+++ 20+++	88 130 119 90 110	25 37 33 22 36 4	25 32 33 22 25	25 32 33 22 24	1	5	5 ••• 7	* * * * * * * * * * * * *	•••	4	23 29 32 22 20	12000 13000 13000 13000 8500	4.3 4.7 4.5 4.3 4.6	2 7 1 15	55 77	3.9 4.3		. 1
210++ 220++ 230++ 24+++ 25+++ 26+++ 26+++	203 220 168 174 206 218 144 76	54 62 50 63 63 58 47 26	54 37 14 36 22 31 43 24	52 35 14 36 22 31 43 24	2 2	8 14 14 31 19 4	8 14 10 26 17 3	5 2 1	0 0	17 22 13 10 8	28 26 14 21 21 29 29 17 26	10000 11000 8500 10500 8000 10000 10000 10500 8000	5.8 5.0 5.9 5.2 5.4 5.4 4.6 4.9	26 33 34 41 40 28 18 9	108 71 66 67 73 76 71 64 57	4.0 4.3 3.6 3.1 3.9 4.0 3.8 3.4 3.8		10 9 9 13 14 7
30*** 31*** 32***	153 110 123	44 31 37	44 30 37	42 30 37	2	1	1	•••	•••		34 29 37	12500 12000 11000	4.7 4.4 4.4	2	73	3.0		7 6 4
33 34 35 36 37 38	81 63 153 6 200 208 165	22 15 37 1 58 64 42	20 11 35 52 30 42	20 11 33 45 21 40	2 7 9	2 1 2 6 11	1 2 4 8	2		23	18 6 29 27 17	8000 10000 9000 10500 9000 14500	4.7 4.3 5.4 5.1 5.7 5.9	3 6 8 30 45 27	92 65 66 63 69	3.7 3.8 4.3 3.8 4.7	* * * *	5 6 11 17
40 41 42	183 240 182	48 60 56	48 58 26	48 57 26	1	2 27	1 25	1 2	.,.	3	31 38 30	10500 10500 12500	5.5 5.2 5.4	17 22 25	77 80 71	3.9 4.1 4.1		17 5
43 45 47 48 49 50	184 141 173 81 63 225	68 41 51 24 23 91 71	45 13 31 16 18 67 58	43 13 28 16 17 59	2 3 1 8 5	23 27 18 7 5 24	19 27 18 7 5	4	•••	1 2 1	25 12 25 11 15 26 23	13500 10000 9500 8500 11500 11500	5.1 5.3 5.5 5.4 5.5 5.3	41 28 26 13 7 60 40	92 89 83 80 81 76	3.7 4.2 4.1 3.8 4.0 3.3	• • •	6 8 7 2 1 9

Table 2.—CHARACTERISTICS OF HOUSING UNITS, BY BLOCKS: 1960—Con.

	***************************************	·		All housin	g units	by condit	on and pl	umbing		- 2 10 -			Occu	pied hou	sing units			
, , ,				Sound			Deterio	rating			Ow	ner occupi	ed .	Ren	ter occup	ied		1.01
Blocks within census tracts	Total popu- lation	Total	Total	With all plumb- ing facil- ities	Lack- ing some or all facil- ities	Total	With all plumbing facilities	Lack some facili With flush toilet	or all	Dilap- idated	Total	Average value (dollars)	Average number of rooms	Total	Average con- tract rent (dollars)	Average number of rooms	Occu- pied by non- white	or more per- sons per room
HMC-46 2 3 4 5 6 7 8	*6458 153 **139 **91 210 *121 155 157 **50	2154 67 38 12 68 37 49 53 23	1665 20 28 8 19 32 37 46 16	1602 20 26 8 19 32 37 44 14	63	383 37 14 29 6 4 6	343 24 14 24 ••6 4 5	39 12 5	1	106 10 9 20 5	1016 12 9 3 11 13 11 18	13000 16000 11000 9000 14500 12500 12000 14500	5.7 5.6 5.2 6.5 6.5 6.6 5.7	1056 522 26 8 48 23 35 30	74 67 70 82 73 90	3.7 3.7 4.5 4.0 3.6	•••	222 12 17 7 4 6
11 12 13 14 15 16 18 19	*154 233 80 253 138 *193 65 12 17 *178	45 61 28 90 57 76 20 4 4 56	42 53 27 86 50 72 2	47 71 2	7 1 4 5 3 1	3 8 1 4 3 2 15	15 •••	1	0 0 0 0 0 0 0 0 0 0 0 0 0 0 0 0 0 0 0	20	18	16000 13000 16000 13000 12000 11500	6.3	37 17 71 34 52	7 80 8 81 7 82 7 77 2 77	3.8	1	6
21 · · · · 22 · · · · 23 · · · · 24 · · · · 25 · · · · 26 · · · · 27 · · · · · 28 · · · · 29 · · · · 30 · · · ·	*149 146 42 99 148 114 96 55	15 34 51 36 38 28 41	37 28 41	31 47 36 37 28 41		3 9 4 1	7		0 0 0	••	22 22 22 22 22 22 22 22 22 22 22 22 22	12500 14000 13500 12000 12000 14500 11500 11500	5.3 6.1 5.7 5.7 5.3 6.3 5.7 5.3	20 10 22 11 11 11 11 11	7; 6; 7; 6; 7; 7; 7; 7; 7; 7; 7; 7; 7; 7; 7; 7; 7;	2 3.5 7 3.5 9 3.5 9 3.5 9 3.5 9 3.5 9 4.5	7	10
31 32 33 34 35 36 37 40	95 105 108 84 67 63 34 55 71	40 30 29 21 20 11 24 24	40 30 27 21 12 8 24	36 30 27 21 12 8 24	4	• • •	3 3	* * *		• • • • • • • • • • • • • • • • • • • •	2:	13500 13500 12500 15000 15000 15000	5 · 7 5 · 6 5 · 6 5 · 6 5 · 6 5 · 6 5 · 6 5 · 6	1	8 6 10 7 6 7 6 7 6 3 8 6 7	2 3.4 5. 8 4. 4. 9 4. 2.	5 8 	2 2 4
42 47 48 50 51 53 54	99 108 98 93 132 16 70 82 67	36 36 48 48 27 28 28 28 28 28 28 28 28 28 28 28 28 28	1 1 1 1 1 1 1 1 1 1 1 1 1 1 1 1 1 1 1 1	5 17 16 24 20 20 20 20 20 20 20 20 20 20 20 20 20		110	23 11 10 10 23 24 24				8 2 1 2 1 3 1 3 1 1	1150 4 1350 9 1250 1 1250 • • • • • • • • • • • • • • • • • • •	5.6 5.6 5.6 5.6 5.6 5.6 5.6 5.6 5.6 5.6	7 1 3 9 6 1 9 1 9 1	4 9 8	0 5. 6 4. 2 3. 6 3.	1 · · · · · · · · · · · · · · · · · · ·	2 4 1 2 1 3
56 57 58 59 60 61 63 64 65	135 117 96	1 30 1 2: 2 2: 5 4: 7 3: 6 3:	20 11 11 11 11 11 11 11 11 11 11 11 11 11	20 7 1 1 1 1 1 1 2 2 7 1 1 1 2 7 1 7 1 7 1		2 2 1	2 2				1 1 1 2 2	5 1150	5.00000000	9 1	11 7 6 8 27 8 12 9	1 4. 17 4. 16 3. 17 4. 16 3. 15 4. 15 4.	8	1 7 1 1
66 · · · · 67 · · · · 69 · · · · 69 · · · · 70 · · · · 71 · · · · 72 · · · · · 73 · · · · · 73 · · · · · · ·	111 111 6	3 3 3 3 9 2	5 1° 4 1 2 2 1 2	7 1' 1 1 6 20 5 2:	7 1 6	2	B 5 6	5				.2 1100 .6 1050 .1 1250 .0 1200 .5 1100 .4 1150	0 5 0 5 0 5	7 5 8 9	9 2 11 15 7	76 4 02 3 74 3	4 3 7	
HMC-47 2 3 4 7 8 9	4 99 111 55 8 100 111 5 5 100 100 100 100 100 100 100	1 1 2 2 8 7 1 2 2 5 3 3 9 1 2 2 9 9 1 2	0 1 1 1 2 1 3 2 3 6 9 1	7 7 9 1 1 6 4 9 8 9	7 9 6	1	3 2 9 5 5 5 3 1 7 0	5 2 9 5 4 3	1		1 2 1	29 1050 3 17 1050 19 1050 8 1000 9 1150 33 1000 14 850	500 500 500 500 500 500 500 500 500 500	.5 .4 .5 .4	7 5 9 4 12 23 5 2 7	85 4 59 4 72 4 68 3 78 5	.6 .6 .6 .6 .6 .6 .7	355
11 14 15 16 17 18 20 21	99 93 55 10	9 1 9 2 94 2 77 1 62 1 98 3	1 5 4 6 1 2 3	3 1 5 6 3 1 2	1 2 8 5 6 3	2	2		3 . 2 . 1		6 13 13 4	7 1006 9 85 5 70 12 105 13 110	500 5 00 5 00 4 00 4	3 0 6 9	7 21 15 4 3	61 4 60 3 49 3	.6 .8 	17 19 2

Hammond, Ind.

Table 2.—CHARACTERISTICS OF HOUSING UNITS, BY BLOCKS: 1960—Con.

 -T	·			All housin	g units l	oy conditi	ion and pl	umbing		encertacenthe			Occi	ipied hou	sing units			,
			[Sound			Deterio				Ow	ner occupio	ed	Ren	ter occup	ied		1.01
Blocks within census tracts	Total popu- lation	Total	Total	With all plumbing facilities	Lack- ing some or all facil- ities	Total	With all plumb- ing facil- ities	Lack some facili With flush toilet	or all	Dilap- idated	Total	Average value (dollars)	Average num- ber of rooms	Total	Average con- tract rent (dollars)	Aver- age num- ber of rooms	Occupied by non- white	or more per- sons per room
22 23 24 25 27 28 29 31	127 78 97 193 23 46 32 251 179 256	32 26 21 58 9 11 7 88 52	32	31	27 1	1 7 5 22 10	1 7 5 	11	* * * * * * * * * * * * * * * * * * *	13 10 9	18	10000	54.8855.40.555.4.82	11 13 11 36 3 63 29 40	45 54 59	5.0 5.0 3.0 3.9 4.1		4 1 9 10 1 3 1 20 12 21
32 33 34 35 37 38 40	*252 279 227 93 69 8 108 237 238	96 116 60 31 21 27 62 76	23 12 27 53	16 36 22 11 24 44	24 43 3 1 1 3 9	34 18 8 3 • • • 9 428	6 31	15 12 7 1	1	7 25 3 6 20	27 16 5 18 21 21	9000 9000 12000 *** 8500 8000 11000	4.8 4.9 5.6 4.9	47	47 48 64 54 61 51	3.5 3.9 3.7 4.1 3.7 3.5 3.8	27 11 17 13 43 29 43	20 16 16 5 6 7 24 20 23
42 43 44 45 46 47 48 48 50	215 43 79 156 153 *131 47 88 92	28 49 45 37 13 35 36	17 27 34 20 17 6 35 35	14 27 34 20 17 7 35		5 1 14 21 19 5	13 13 16	2 1 		1	22 22 21 19 52 22	10000 11000 12000 10500 10000 10000	4.78 4.37 4.37 5.38 4.7 4.9 4.9	27 22 17 8	50 67 66 63 66 55	4.0 4.4 3.7 4.4 3.9 3.9	28 18 10 11	
53 54	50 48					7	5 1			2			5.0	3				
HMC-48 24 25 26 27 30 32	77 76 154 124 126 104	20 25 37 4: 37 32 5	5 16 7 10 8 43 4 34 2 32 5 5	9 14 10 10 43 43 2 34 2 34 5 43	2	241	8		***		1 17 1 17 1 29 2 26	9000 9500 11000 13000 13500 13500 12500	554555555555555555555555555555555555555	21	5 86 75 4 43	3.2		810 7 4 2 5 5 3 3 5 2
35 36 40 42 43 44 46 47	95 72 89 48 118 42 20 126	5 2 2 3 3 3 3 3 4 4 5 3 3 2 2 4 4 5 3 3 2 2	4 2: 2 2: 5 2: 8 3: 5 1: 9 4:	2 22 22 4 24 24 3 3 3 6 1 1 3 3 7 2 7	2	1					20 3 3 11 40 20	12500 11000 8000 2 12500 2 11000 9 14000 9 14000	4.6 5.1 4.6 5.1 4.6 5.1 4.6 5.1 5.1 5.1 5.1 5.1 5.1 5.1 5.1 5.1 5.1	2	6 6 6	7 3.2	2	52 22 17 77 24
48 49 51 52 53 55 56	99	2 2 2 2 2 7 2 2 7 2 7 2 7 2 7 2 7	6 2 2 2 2 2 1 4 8 8 2 2	6 20 6 20 5 21 2 2 1 2 8 2 8 2							222222222	6 14500 5 15500 5 1500 2 14500 1 1400 8 1500 8 1550	5. 5. 5. 5. 5. 5.	7 8 7 4 5	1			1 1 2 1 1
59 60 61., 62 64 65 67 68	13. 12. 12. 12. 10. 10. 8. 8.	2 2 2 2 6 2 2 1 2 6 2 5 6 2 2	8 2 8 2 7 2 5 2 9 2 1 6 2	8 2 8 2 7 2 2 2 9 2 0 2	8 8 7 9		1				2222222	8 1500 8 1500 5 1550 3 1450 6 1350 1 1450 3 1450 1 1400 1 1700	5.5.5.4.5.5.4.5.	77 77 97 73 00 77	2 2 3 3 3 5 7	8 4	0	
70 71 72 73 74 75 77 78 79	7 8 11 13 8 8	1 2 2 4 4 6 7 2 7 2 2	11 2 18 2 14 4 13 4 17 3 16 2	0 1 2 8 4 4 4 4 5 6 6 5 5 3 2	1 8 2 3	2	1	1			22 33	8 1800 0 1300 2 1200 2 1300 7 1600 7 1300 2 1250 1250 3 750 7 700	55455554	3 0 1 1 0 2 0 5	2 1	6 3.	9 4 8	
81 · . 84 · . 85 · .				15 2	5	•	2	2	•	•	. 2	7 1000	0 4	4	7	76 3	7	•

Table 2.—CHARACTERISTICS OF HOUSING UNITS, BY BLOCKS: 1960—Con.

1				All housin	g unite l	ov condis	ion and ni	umbing					O	mied barr	sing units		~~~~	
				Sound	s units	y contil	Deterio				Ov	ner occupi			sing units	ied		
Blocks within consus tracts	Total popu- lation	Total	Total	With all plumbing facilities	Lack- ing some or all facil- ities	Total	With all plumb- ing facil- ities	Lack some of facili With flush toilet	or all	Dilap- idated	Total	Average value (dollars)	Average num- ber of rooms	Total	Average con- tract rent (dollars)	Aver- age num- ber of rooms	Occu- pied by non- white	or more per- sons per room
86 87 88 90 91 92 93	109 69 91 47 50 90 35 57 66	34 21 24 31 17 13 31 10	30 21 24 29 17 13 24 9 16	30 21 24 27 17 13 23 29 16	2	4 2 7 1 1	2	3	***		28 19 22 23 10 13 6	13000 13500 13500 16000 15000 15000	4.8 4.4 4.3 5.0 4.5 5.0 4.7 5.4	15	75 81	3.4 3.1 4.0	**************************************	5 4 3 1 2 3 1
96 97 98 99 100 102 103 104	51 69 91 94 97 85 86 98 108	23	25 24 24 21 19 26	27 25 24 24 21 19		1 3 8 5			0 0 0 0 0 0 0 0 0 0 0 0 0 0 0 0 0 0 0		2.	13000 11500 14500 14000 14500 11500 11500	4.9 5.3 5.2 4.8 4.9 5.1	1	7 59	4.0		1 1 3 4 7
106 107 108 109 110 1112 113 114	89 96 86 97 117 112 81	25 21 21 21	23 29 23 26 23 24	23 23 24 21 24			1	•••			2 2 2 1	1 15000 8 14000 4 16000 5 15000 3 17000 4 17500 5 17000 8 1650	5.0 4.6 5.0 5.0 6.0 5.0 7.0	1		2 2.0	5	5 4 1 1 2 2
116 119 120 121 123 124 129	87 91 7 48 72 15	20 2 1	21 21 21 22 22 22 22 22 22 22 22 22 22 2	21		2					2 2 1 1 1 1 2 2	0 2200 0 1700 2 1650 8 1500	5.5	2				
131 132 134 138 139 140 141 142	111 226 42 41 25 71 50	2 5 1 1 1 1 1 1 1 1 1 1 1 1 1 1 1 1 1 1	1 50 2 17 3 1 1 7 1 2	50 22 12 31 11 11 12 22 13 13 14 15 15 15 15 15 15 15 15 15 15 15 15 15	2						1 5 1 1 5 1 1 1 1 1 1 1 1 1 1 1 1 1 1 1		5. 5. 5. 5. 5. 4. 5. 5. 5. 5. 5. 5. 5. 5. 5. 5. 5. 5. 5.	0 0 0 0 0 0 0 0 0 0 0 0 0 0 0 0 0 0 0 0	3			1
145 146 147 148 150 151 152 154	55	1 1 1 2 1 1 2 1 1 2 1 1 3 3 3 3 3 3 3 3	8 1 8 1 5 1 2 2 6 1	4 1 1 1 2 1 1 1 1 1 1 1 1 1 1 1 2 1 1 1 2 2 1 2	461056	2	2 1	3 ::			1	12 1300 14 1300 14 1400 19 1250 10 1300 12 1650 7 1150 19 1200	5 5 6 7 7 8 8 9 9 9 9 9 9 9 9 9 9 9 9 9 9 9 9	4 .0 .9 .4 .7 .4	12	65 3	3	
155 156 157 158 159 160 161 166	10. 12: 11. 9 10. 9	2 2 6 2 8 3 9 2 6 2 5 2	2 3 1 3 7 2 5 2	5 2 8 2 2 3 7 2 4 2 7 2 17 2	5821747	2	1					25 1450 27 1500 24 1450 26 1300 25 1400 25 1200 27 1300 10 1250 7 1450	00 4 00 4 00 4 00 4 00 4	8 8 8 6	7 5 2	86 4	.3 .	
171 172 173 174 175 176 181 182	. 13 . 8 . 7 . 15 . 3	9 2 2 2 2 2 2 2 2 2 2 2 2 2 2 2 2 2 2 2	7 2 60 2 1 2 1 2 5 8	7 3 6 2 10 3 11 2 11 5 9 5	2766011		3	3				5 125 9 115	500 5 500 4 500 4 500 4 500 4 500 3	.6 .2 .1 .3 .8 .5 .9	11 6 6 6 25 5 4 3	87 4 54 4 86 4 74 4 89 3 78 3	.2	•••
184 • • 185 • • 186 • • 187 • • 189 • • 190 • •	10 11 9 5 13	3 7 7 7 3	38 38 39 39	53 3 52 3 14 1 54 3	27 33 32 44 34 34		6 2 5 3 2	6 2 5 5 3			• • • • • • • • • • • • • • • • • • • •	19 155 30 130 30 125 15 135 32 120 27 135 24 125	00 5 00 5 00 5 00 5	.2	3 7 1 7 5	73 3 66 3 58 4	5.4	

Hammond, Ind.

Table 2.—CHARACTERISTICS OF HOUSING UNITS, BY BLOCKS: 1960—Con.

				All housi	ng units	by condit	ion and p	lumbing	tubico ("A America P	ONE OF PERMISSION	A COMPANY PROMISED IN		Occu	pied hou	sing units			And the Party of t
				Sound			Deteri	orating		· · · · · · · · · · · · · · · · · · ·	Ov	ner occupi	ed	Ren	iter occup	ied	**********	101
Blocks within census tracts	Total popu- lation	Total	Total	With all plumb- ing facil- ities	Lack- ing some or all facil- ities	Total	With all plumb- ing facil- ities	Lack some facil With flush toilet	or all	Dilap- idated	Total	Average value (dollara)	Aver- age num- ber of rooms	Total	Average con- tract rent (dollars)	Average number of rooms	Occu- pied by non- white	1.01 or more per- sons per room
191 192 193 194 195 196 205 206	70 58 66 12 24 11 41 41 68 53	16 12 18 4 12 12 136 18	16 12 17 8 10	16 12 17 8 10		2	2	* * * * * * * * * * * * * * * * * * *		1	16 12 17 6 10	16000 18500 11000 15500 13500	5.4.9 5.4.9 5.4.9 5.4.9 5.5.9 5.5.9	2 1 23 12	566	2-0	* * * * * * * * * * * * * * * * * * *	3 3 3 3
208 209 210 211 225 226 227 228 230	57 108 41 49 73 83 181 101 106 18	173 113 148 246 257 5	17 23 13 18 22 46 23 27	17 23 11 13 18 22 46 23 27	# * * * * * * * * * * * * * * * * * * *	0 0	•••	* * * * * * * * * * * * * * * * * * *		2	11 22 9 13 18 17 43 21 20	13000 15500 17000 19500 19500 17000 16500 14500	2265-159-15 554554455	5 - 2 - 5 2 4 7 2	64 65	4.4 3.8		3 6 2 3 7 7 3 3
231 232 233 234 235 236 236 238 239	82 61 156 110 106 158 85 54 73 45	26 19 53 53 77 57 21 21 21	26 19 53 31 35 34 17 11	26 19 49 31 25 34 17 11	4 4 • • • • • • • • •	1 1 3 4 1 2	3 4 1 2		• • • •	1	15 13 39 23 22 30 21 7	13500 17500 13000 13000 13000 14000 9500 14500 12000	5.17.1.0 5.15.5 5.55.5 5.55.5 5.55.5 5.55.5	10 6 13 8 3 6 4 2	69 66 73 46 85	4.3 4.0 3.7 5.1 4.7	* * * * * * * * * * * * * * * * * * *	1 2 1 3 6 7 3 3 2
241 242 244 245 247 248 250 250	50 49 78 126 **51 31 92 82 94	15 13 22 24 110 29 24 24 23	15 12 22 24 11 10 29 24 24 24	15 12 22 24 9 10 29 24 24 24	2	1	1	•••	•••		14 100 20 24 4 5 16 21 19 23	14000 15000 16000 16000 15000 13000 13000 15500	5455 - 5455 5455 - 5455 555	1 2 6 5 13 2	62 76 69	4.8 4.6 3.7	, 0 0 , 0 0	527
253 264 265 267 270 271 273	86 90 76 128 91 94 83 50 17	23 23 22 38 25 31 26 22 4	23 23 22 38 23 31 26 22	23 23 22 36 23 27 26 22	2	2	2				22 23 15 35 15 26 20 12	17000 15000 18000 14000 15000 15500 15500	4.5 5.1 5.5 5.7 5.7 5.7	1 7 3 8 5 4 9	80 78 40 84	4.1	**************************************	24 25 7 1 2
276 277 278 279 280 281 283 285	131 150 100 71 88 507 6 64 50	34 39 26 17 23 129 3 18 14 24	28 31 26 15 22 121 18 18 14 24	28 31 26 15 22 120 	1 	6 7 2 1 8	6 7 2 1 7		1		25 30 25 19 108 16	27000	5.0 5.3 5.5	9 9 2 12 12		3.8		6 2 1 1 27
287 289 293 293 305 305 307	84 45 71	8 14 24 13 14 14 40 24 8	8 14 24 12 19 40 24 16	8 14 24 12 19 44 40 24 16 8		1	***		•••		7 13 19 18 14 18 14 18 18	22000 14500 14000 29000 25000 14500 14000 12000 12000	4.9 4.7 5.4 4.9 4.9 4.3 4.3	1 3 1 1 2 1 2				4 4 6 4 6 2
309 310 313 313 315 316 317	39 44 65 129 *197 540 64 115 94	10 11 15 37 46 122 16 28 23	10 11 15 29 41 122 16 28 23	10 11 15 29 40 122 16 28 23	1	77 55		•••	2	1	10 115 154 42 115 26 27 21	23000 28000 15000 13000 14000 12500 13500 11000	55555554444	12 4 9 1 2	102	4.8 5.1		25 83 23 50 10
335 336 337 343 344 356	24	6 17 12 4 14	6 15 12 14 7	15 12 14 7		2	•••	•••	• • •		6 14 12 12 7	13000 12500 12500 13000 10500	5.1	3	***	•••	1 0 0	1 5 4

Table 2.—CHARACTERISTICS OF HOUSING UNITS, BY BLOCKS: 1960—Con.

	***************************************			All housin	g unita l	v condi:	ion and al	umbing					Orce	nied bou	sing units	tileada a liderada d		
				Sound	B UIIIE	oy condit	Deterio				Ow	vner occupie			ter occup	ied		
Blocks within census tracts	Total popu- lation	Total	Total	With all plumb- ing facil- ities	Lack- ing some or all facil- ities	Total	With all plumb- ing facil- ities	Lack some facili With flush	or all ties No flush	Dilap- idated	Total	Average value (dollars)	Aver- age num- ber of rooms	Total	Average con- tract rent (dollars)	Average number of rooms	Occu- pied by non- white	nore per- sons per room
370 371 372 373 375 376 380 381	**36 465 233 214 239 157 217 165 160	2 130 48 54 43 44 45 54	1130 443 543 445 450 450	1 150 48 543 445 445 445				toilet	toilet	•••	111 50 43 53 41 42 44 44	13500	5.0 5.5 5.4 5.7 5.4 5.4	3 1 2 2 2 3 3 4	•••		1 0 0 0 0 0 0 0 0 0 0 0 0 0 0 0 0 0 0	17 10 9 7 1
384 385 386 389 390 391 392	122 155 106 50 69 46 124 84 87	35 39 45 12 18 12 21 23	35 39 45 11 17 11 21 23	35 39 45 11 17 11 28 21 23	3	1 1 1	1		0 0 0 0 0 0 0 0 0 0 0 0 0 0 0 0 0 0 0		31 35 16 12 18 12 24 21 22	33000 25000 24000 12500 13500 16000 20000 20000	6.0 5.7 4.9 4.8 4.7 5.3 5.5	29	104	3.5	* * * * * * * * * * * *	1 1 4 2 5 2
394 · · · 395 · · · 396 · · · 397 · · · 398 · · · 398 · · · 400 · · · 402 · · · 403 · · · ·	50 67 78 112 153 88 90 88 114	32 39 20 19 21 25	19 21	27 30 34 17 19 21 25		2 5 3	5 3	, , , , , , , , , , , , , , , , , , ,			19 12 25 32 38 20 19 21 21	2 15500 5 10000 2 26000 3 27000 9 26000 1 22000 5 15500	5 · 2 4 · 3 5 · 9 5 · 9 5 · 7 5 · 5 5 · 5		5 77			12
404 405 406 407 418 412 413 414	108 56 14 64 12 190 175 165 220	17 5 16 3 43 44 40 57	17 5 16 43 44 40	43 44 40 57				0 0 0 0 0 0 0 0 0 0 0 0 0 0 0 0 0 0 0	• • • • • • • • • • • • • • • • • • • •	• • •	1: 4. 4: 4: 5:	7 25000 5 25000 12500 1 16000 2 17000 5 17000	5 · 2 5 · 3 5 · 3 5 · 3 5 · 3 5 · 3 5 · 3 5 · 3		1			
415 416 417	50 46 39	i i i	11	11	•••	• • •	•••			• • •	•] 1	2 15000 1 17000 9 17000	5.0	••	• • • •	•	• ••	•
HMC-49 1 2 4 6 7 8 9	184 *127 136 138 232 278 112	103 88 56 67 56 117 187	95 45 36 61 54 115 187	92 38 33 53 54 115 187	37 33 8	25	6 19 16 16 5 2	64		11	2 2 1 1 1 1 2 1 1 2 2	2 19506 8 12506 7 16506 1 19506 9 21006 4 16506	5.00 5.00 6.00 5.00 7.00 7.00 7.00 7.00 7.00 7.00 7	6 6 6 6 6 4 5 9 4 5 5 5 2 9 4 16 0 2	8 7 5 7 6 7 7 3 7 3 8 9 8	6 3. 1 2. 8 3. 4 3. 2 2.	1 · · · · · · · · · · · · · · · · · · ·	
11 12 13 14 15 16 17 20	121 *115 100 122 107 53	32 35 32 34 36 36 37 36	32 31 31 32 34 35 36 36	31 32 31 31 31 31	3		2				2 2 1 2 2 1	6 1300 5 1800 1 2100	0 6. 0 7. 7. 0 6. 0 6.	3 2 2 1 8 1 5 1 8 0	5 8 6 7 5 8 7 8	• •	5 · · · · · · · · · · · · · · · · · · ·	
22 23 24 25 27 30 31	53 65 39 20 50 46 39	21 21 14 8 8 17 14 15 17 18 18 18 18 18 18 18 18 18 18 18 18 18	2 1 2 1 1 1 1 1 1 1 1 1 1 1 1 1 1 1 1 1	2: 1 2: 1 14 3 17 1 17 1 14 1 1							1 1 1	8 2500 5 2800 9 2600 2 2800 8 2100 5 2200 3 3800 9 3100 8 3300	0 6. 0 7. 0 6. 0 6. 0 7. 0 7.	2 2	2	8 4	3	
34 36 37 38 41 42 43 44	8100 91 1 1 56	7 38 3 39 7 20 8 37 9 38 9 38	3 3: 3 3: 7 2: 7 3: 2 3: 2 3:	31 31 3 31 7 21 7 31 2 32	3 · · · · · · · · · · · · · · · · · · ·							22 2500 18 1550 26 1800 21 2500 5 2100 17 2200 26 1850 27 1700 17 1700 22 2000	5 6 6 6 6 6 6 6 6 6 6 6 6 6 6 6 6 6 6 6	4 1 1 2 7 7 7 5	7 8 9 9 9 9 9 9 9 9 9 9 9 9 9 9 9 9 9 9	71 4. 15 4. 16 5.	7	
47						4						26 1750 13 1450			7 4	23 4.		::

Hammond, Ind.

300				All housit	ng units	by condit	tion and p	lumbing	tio initialista papaga				Occi	upied hou	sing units		econolitatione (epito)	
Ďi.				Sound			Deteri	orating	er er er er er er er 'Namenske'r		Ov	vner occupi	ed	Rei	iter occup	ied		1.01
Blocks within census tracts	Total popu- lation	Total	Total	With all plumb- ing facil- ities	Lack- ing some or all facil- ities	Tutal	With all plumb- ing facil- ities	Laci some facil With flush toilet	or all	Dilap idated	Total	Average value (dollars)	Aversage number of rooms	Total	Average con- tract rent (dollars)	Average number of rooms	Occupied by non-white	or more per- sons per room
48 49 50 52 53 54 55	63 41 52 33 79 69 92 112 47	33 173 27 27 23 34 32 15	33 17 13 9 20 23 34 31 15	33 17 13 20 23 24 31 15		6	6	• • • • • • • • • • • • • • • • • • •			6 13 9 24 18 31 31 14	28000 22000 25000 25000 12000 20000 28000 28000 28000	5 65 64 5 6 6 6 6 6 6 6 6 6 6 6 6 6 6 6	27 3	96	3.3 5.6		2
58 59 60 61 63 64 65 67	34 40 32 111 92 37 34 29 33	12 12 8 30 28 11 11 8 7	11 12 8 30 28 11 11 8 7	11 12 8 30 28 11 11	• • • •	1	1		* * * * * * * * * * * * * * * * * * *		11 11 8 26 28 20 10 11 8 6	22000 23000 27000 20000	5.2 5.6 5.3 5.3	1 4	* * * * * * * * * * * * * * * * * * *	000 000 000 000 000 000 000	1	3
HMC-50 2 3 4 5 6 7	5151 82 154 126 151 122 122 120 120 124	78867586950 4495	1670 22: 40 35: 34: 36: 35: 35: 37: 32:	1650 19 37 34 32 34 35 35 37	20 3 3 1 2 2	146 6 5 7 11 11 9 4	134 6 3 7 118 6 4 6	11 2 3 3	1	61 13 5 10 12 12 5	1175 9 24 23 26 23 28 25 29	13000 11000 12000 10500 10500 11500 12500 13500 11500	5.3	646 19 29 20 27 20 13 14 14 22	72 63 64 65 73 61 62 73 65	3.7 3.5 3.2 4.3 3.8 3.6 3.6 4.0	1	105 7 4 9 1 3 3 2 2
11 13 14 15 16 17 18 20 21	53 98 140 132 92 86 110 115 75	084344 2344 4334 4237	16 38 42 41 32 34 40 41 23 26	16 38 42 41 334 40 41 23 26		2 2 2 1 1 1 1 1			* • • • • • • • • • • • • • • • • • • •	44 0 0 0 0 0 0 0 0 0 0 0 0 0 0 0 0 0 0	50 24 24 25 25 25 25	13000 13500 12500 13500	5.6	13 15 18 18 13 13 19	76 75 79 76 75 70	3,5 4,1 3,7 3,8 4,4 3,8 3,7 3,9 3,5	***	3 1 5 1 1 1 1 3
22 23 24 25 26 27 28 29 30	98 79 61 108 90 88 89 71 58 48	476 476 478 478 477 477 477 477 477 477 477 477	42 24 18 37 35 34 29 22 12	4 2 4 8 5 5 4 9 2 2 2 4 9 2 2 2 2 2 2 2 2 2 2 2 2 2	2	1 2 2 2 2 5	222		* * * * * * * * * * * * * * * * * * *	***	24 213 305 205 200 200 200 200 200 200 200 200 2	13000 12500 11500 19500	4.57.44 4.55.55.55.45.45.45	18 5 7 7 10 5 6 2	75 69	3.07 3.99 3.8 3.8 3.4 3.4 3.4	***	1 1 2 2 2 2 2
32 33 34 35 36 38 40 41	68 77 70 80 87 53 96 58 62 93	99999909805 89990909805	30 29 20 39 18 28	18 27 29 29 20 29 20 18 27 35	1	2	2		•••		174 24 215 180 209 10 27	12500 13500 13000 12500 17000 15000 15000 14500	45.55.55.55.6 45.55.55.55.6	20 5 8 17 10 ••• 20 8 8	70 83 77 68 76 69 71	2.4.4 2.4.4		1 2 1 1 2 2 1 1 2 1 1 1 1 1 1 1 1 1 1 1
42 43 44.,. 45 46 47 48 49 50	87 84 83 104 70 86 64 151 106 96	30 32 35 36 25 33 23 52 40 33	25 28 22 49 30	30 31 33 34 25 26 48 30 27	2	122 5 127 4	122 5 127 4			2	24 26 28 7 21 12 18 22	14000 12500 12500 12500 17500 12500 23000 12000 13000	5 2 2 2 3 0 6 6 8 3 5 5 5 5 5 5 5 5 4 4 5	6 4 7 8 18 10 9 6 21	78 97 77: 84 74 83 68 77	5.4.59 5.4.59 5.4.59 5.55 5.55 5.55	* * * * * * * * * * * * * * * * * * *	2332621
52 53 55 56 57 58 59	95 62 90 105 91 97 76	35 22 31 39 24 33	35 21 23 24 20 25 29	35 20 23 24 20 25 29	1	1 7 10 2 7 4	1 6 10 2 7 4	 1 	• • •	55 22 1	29 17 19 27 15 25	16500 12000 14000 11500 13000 13000	5.9 5.7 5.7 5.5 4.5 5.8	6 5 11 12 9 8 13	85 63 75 77 77 71 63	4.3 3.8 3.7 3.7 4.0 3.6 3.3	*** *** *** ***	1 3 6
HKC-51 2 3 5 11	*17016 14 14 74 62 14 34	4587 22 17 40 25	4482 3 19 17 10 25	4458 3 19 17 10 24	24	100	95 2 2 	5		5	3557 14 13 6	15000 10000 10500 11500 14500	4 · · · · · · · · · · · · · · · · · · ·	960 3 3 4	***	4.3	11	659

Table 2.—CHARACTERISTICS OF HOUSING UNITS, BY BLOCKS: 1960—Con.

				All housir	g units l	by condit	ion and pl	umbing					Осси	pied hou	sing units			
, J	Ī			Sound			Deterio	rating			Ow	ner occupie	d '	Ren	ter occupi	ied		1.01
Blocks within census tracts	Total population	Total	Total	With all plumb- ing	Lack- ing some or all	Total	With all plumb- ing	Lack some facili	or all ties	Dilap- idated	Total	Average value	Aver- age num- ber	Total	Average con- tract	Aver- age num- ber	Occu- pied by non-	or more per- sons
				facil- ities	facil- ities		facil- ities	With flush toilet	No flush toilet			(dollars)	of rooms		rent (dollars)	of rooms	white	room
13 14 15 16 17 18 19 20	44 110 262 95 101 36 70 69 73	13 32 72 29 27 12 21 23 26	13 29 67 29 25 12 21 21	13 29 66 29 25 12 21 21 21	1	35 2 2 22	2 5 2	1		•••	9 18 62 16 17 10 16 17	11500 12500 11500 15000 13500 14500 13000 11500	4.7 4.9 5.1 4.9 5.6 4.9 5.4	4 13 10 12 10 2 5 4	***	4.00 4.50 4.66 4.66	1	
23 24 25 26 27 28 33 35	58 47 72 65 70 12 52 96 170 88	23 17 27 19 20 3 19 36 56	13 23 19 16 19 36	22 13 21 19 16 19 36 53	2	14	1 22 4	1	0 0 0 0 0 0 0 0 0 0 0 0 0 0 0 0 0 0 0	1	13 14 16 14 15 6 36 56	12000 24000	4.5 4.6 4.4 4.6 4.9 5.2 3.6	12	64	3.8 4.4	* * * * * * * * * * * * * * * * * * *	
38 39 40 41 42 45 46 47 49	4 175 63 91 93 130 112 41 118 85	2 49 22 23 31 41 29 12 35	21 20 25 40 24 12 28	24 40 24 12 28	1	7 6 1 3	6 1 3		0 0 0 0 0 0 0 0 0 0 0 0 0 0 0 0 0 0 0	1	43 14 15 25 38 26 12 23	14500 13500 12000 14000 15500	5.1 4.7 4.7 4.7 5.3	3	61	3-8	.,.	
50 51 52 53 54 55 57 59	3 52 109 98 90 17 65 97 23 41	1 16 27 23 22 2 19 24 8	27 23 22 5 19 24 8	27 23 22 5 19 24 8		0 1 0 0 0 0 0 0 0 0 0 0 0 0 0 0 0 0 0 0	:::					12500 14500 13000 17000 16500 18000 24000	5.1 5.1 4.9 4.6 5.1 5.2	3			+ + + + + + + + + + + + + + + + + + +	
66 67 70 71 72 73 74 75 76	83 87 19 136 79 162 111 84 114	28	19 32 20 37 27 22 30	19 32 20 37 27 22 30			1	0 0 0 0 0 0 0 0 0 0 0 0 0 0 0 0 0 0 0			17 19 36 26 19	7 13000 7 17500 8 16000 6 16000 6 17500 17500	5.2 5.2 5.2 5.2 5.2 5.2 5.2 5.2 5.2	11	90	4.1		
78 81 82 83 85 94 95 96	147 555 205 134 83 61 65 117 1343	35 16 52 31 20 17 19 25 399	15 52 31 20 17 18 24 399	15 52 31 20 17 16 24 394	2		1	• • •			14 50 20 11 14	14500 17000 16500 14500 15500 13000 13000	5.0 4.5 5.1 5.4 5.1 5.2 5.2 5.2 5.2 5.2 5.2 5.2 5.2 5.2 5.2	3 38	1	0 4.		1
99 100 101 102 103 104 105 106	*62 92 105	25 27 36 20 22 29	26 27 27 36 20 22 24 36 36 20 21 24	26 25 27 36 20 22 24	2						2 2 3 1 2 2	5 1350 7 1300 4 1350 9 1300 0 1350 5 1150 2 1000	4.	5	1 1 2 1			
109 113 135 146 147 148 154	61 101 69 **67 122 *123 *194 258	1 2 1 18 30 20 70	7 17 3 23 7 16 3 18 3 30 9 29 9 79	17 18 18 18 18 18 18 18 18 18 18 18 18 18			2				1 2 1 1 2 2 2	6 1850 2 1600 5 1450 8 3100 7 1950	5. 4. 5. 5. 5. 5. 5. 4. 5.	2 8 0 7 6 8 2 0 5	3	5 3. 7 4.	0	1
157 158 159 160 161 162	81 74 138 174	24 23 43 47	2 22 2 22 3 43 7 47 5 56	2 22 2 23 4 43 7 47	3						2 4 4 5	1 1300 4 2100 1 2000 3 2100 6 1850 6 1550 3 1550	0 5. 0 5. 0 5. 0 5.	0	1			

Hammond, Ind.

Table 2.—CHARACTERISTICS OF HOUSING UNITS, BY BLOCKS: 1960—Con.

-							CONTRACTOR DESCRIPTION	A CONTRACTOR OF THE PARTY OF TH		-			Secretary party					Column Participation (II)
1	7			All housir	ng units	by condit	ion and p	lumbing		The state of the s			Осс	upied hou	sing units			
_	ļ			Sound			Deteri	orating	Th pure and a second		Ov	ner occupi	ed	Rer	ter occup	ied		1.01
Blocks within census tracts	Total popu- lation	Total	Total	With all plumbing facil-ities	Lack- ing some or all facil- ities	Total	With all plumb- ing facil- ities	Lack some facil With flush toilet	or all	Dilap- idated	Total	Average value (dollara)	Aver- age hum- ber of rooms	Total	Average con- tract rent (dollars)	Average number of rooms	Occu- pied by non- white	or more per- sons per room
165 166 167 168 170 171 172 173	95 50 61 128 153 226 272 36 **98	21 15 21 39 41 57 74 15 20	21 13 21 39 41 57 74 15	21 13 21 39 41 56 74 15	1	2	2	• • •			21 12 19 39 41 55 61 7	22000 25000 24000 20000 15500 20000 20000 14000	5 55 55 45 6 6 6 4 5 5	2 11 8 9	107 104 74	3.7 3.8 4.4		1 1 2 4 12 11
175 176 177 179 180 181 182 183	68 151 129 213 141 86 60 150 192	22 41 41 54 55 21 13 40 46	211 444 55 213 469	22 41 41 55 21 13 40 46 49		* * * * * * * * * * * * * * * * * * *			0 0		11 11 11 11 11 11 11 11 11 11 11 11 11	18000 21000 18000 12500 12500 14500 13000 15500 13000	5.0 5.1 4.7 4.7 4.9 5.1 4.6 4.4 4.8	1 2 3 7 1 7	91	4.6 4.6	* * * * * * * * * * * * * * * * * * *	1 5 1 11 6 2 6 5 7
185 186 187 188 190 191 192 193	185 199 164 177 184 73 62 71 207 208	47 41 41 47 17 15 17 50	46 45 41 47 17 15 16 50	46 45 39 41 47 17 15 16 50	2	1	1	0 0 9 0			#15 4579 455 455 460 49	12000 12000 13500 13500 12500 12500 15000 15000 15500	5.0 4.9 5.0 4.8 4.1 4.1 4.9 4.6 4.6	4 14 2 2 2 2 2 2 1		0 0 0 0 0 0		7 12 6 10 10 6 4 4 10
195 196 197 198 200 201 202 203 204	174 129 110 158 174 230 95 80 105	42 26 30 44 49 29 21 30 25	48 34 48 49 001 001 001 001	42 26 30 44 48 49 20 21 30 25			1	0 0 0 0 0 0 0 0 0 0 0 0 0 0 0 0 0		***	**************************************	15500 13000 18000 16500 14500 13500 13500 13500	4.5 5.1 5.4 5.8 5.0 5.0 5.0 5.0		93 102 104	5.60 5.00 5.00	1	9711288233
205 206 207 208 209 210 211 212 214	255 95 164 109 119	31 27 49 47 43 57 24 36 23	31 27 47 47 43 56 24 36 27	31 27 49 47 43 56 24 36 23 27		1	1		*** *** *** *** *** ***		27 20 36 39 40 55 25 25 20 20	13500 13500 13500 13500 16000 16000 15000 14500 14000	5.0 5.1 5.7 5.8 5.5 5.5	27 138 3 3 2	102	5.0 5.2 5.1	1	3 8 14 10 2 5 2 4 5
215	103	22	22	22	•••	• • •	•••	•••	•••	•••	20	14500	5.2	2	•••	•••	1	6
HMC-52 1 + + + + + + + + + + + + + + + + +	160 67 66 76 133 88 76 84	1749 55 23 26 29 40 28 29 28	1724 555 25 25 29 34 28 29 28	1721 55 23 25 29 34 28 29 28		24	24				1516 18 21 22 27 26 28 28 28	15000 18000 17000 13000 15500 14000 14000 16500	355555555555555555555555555555555555555	36 2 2 7 11 2 2	79	4.3	2	91 2
11 13 14 15 16 18 19 20	57 102 82 112 85 84 79 81 82	65 16 30 30 30 30 28 25 26 27	65 16 28 30 30 28 27 24 21 27		1	2 2 1 1 5	2 1 1 5 5		•••		60 133 28 28 28 25 23 21 22	15500 16500 16000 15300 15000 14000 14000 14000 16000	2552542565 55555555555555555555555555555	5		5.2 5.7 4.4 4.8	0 0 0 0 0 0	2 2 3 1
22 23 24 25 26 27 28 30 31	99 65 155 128 41 64 92 86	25 29 18 43 36 14 19 26 27	25 29 18 42 36 14 19 26 29	25 29 18 42 36 14 19 26 29 27		1	1	* * * * * * * * * * * * * * * * * * *			19 22 14 40 32 47 22 25	16500 17500 16000 16000 17500 14500 14500 14000	5.8 5.4 5.7 5.7 9.2 5.3 5.5	2	94 94	4.4	1 h 4 1 1 1 1 1 1 1 1 1 1 1 1 1 1 1 1 1	1 1 2 2 2 2
32 33 34	126		24 38 26 25		• • • •	2	2		•••	• • • •	23 36 23 25	15000 13000 13500 14500	5.1 4.4 4.9 5.5	3	***	***	***	2 4

Table 2.—CHARACTERISTICS OF HOUSING UNITS, BY BLOCKS: 1960—Con.

			*****	All housin	ng units	by condit	ion and p	lumbing					Осси	pied hou	sing units			
Blocks				Sound			Deteri	orating			Ow	ner occupie	ed	Ren	ter occup	ied		
within census tracts	Total popu- lation	Total	Total	With all plumb-	Lack- ing some	Total	With all plumb-	Lack some facili	orāli İ	Dilap- idated	Total	Average value	Aver- age num-	m .	Average con- tract	Aver- age num-	Occu- pied by	1.01 or more per-
······································				ing facil- ities	or all facil- ities	, G.a.	ing facil- ities	With flush toilet	No flush toilet		lotal	(dollars)	of rooms	Total	rent (dollars)	ber of rooms	non- white	sons per room
36	74	27	27	27		• • •					24	15000	5.3	3				
37	92	28	28	28	• • •	• • •					23	17000	5.0	5		3.2	111	
38	73 39	24 13	23 13	23 13		7	1	***	• • •		19	14500	4.8	5	74	4.0		l '.
40		12	33		•••	• • •	• • • •	• • •	•,• •	4 * * *	11	13000	5.4	2	***	•••	.1	••
41	114	33 6	6	33		• • •		• • •	4.4.1	• • • •	32	15000	5.0	1	• • •	•••	111	
42	66	22		22		• • •		• • •	• • •	• • •	6 16	15000 14500	4.8 5.3	•••	89	3.3	•••	**
43	43	13	13	13			.,.				13	12500	4.2		, , , ,	3.3	***	
44	31	12 18	12 18	12		• • •		• • •			12	13500	4.8	• • •				
45 * * *	47	78	18	18	•••	• • •	• • • •	• • •	•••	• • •	14	13000		3		•••	• • • •	
46	12	_5			.,.				• • •		5	15500						
47	113	33			1	1	1	• • •	• • •		28	15500			•••	5.2		
48	45	17	17 24	17 24	•••	• • • •	• • • •	***	•••	***	14	14000	5 - 1	2		***	i •••	
50	75 65	24	22	24			***		• • •	• • •	24 20	14500 15500		***			•••	1
51	82	28	28	28			:::		***	• • •	24	14500					***	1
52	107	39	39	39							28							
53	91	28	28					.,.	• • •		27			<u>-</u> î			;;;	
64	78	26 29	26 29			• • • •	• • • •	• • •	• • •		.19		5.1	7 3	86	4 - 1		ļ
65	103	29	29	29	• • •	•••	•••	***	• • •	•••	26	13000	5.4] 3	•••	· · · ·	•••	•
66	67	18		18	***	• • • •	• • • •	• • •		,,,	17	14000	5.1	1		,		
69 73	76	21	20	***	•••	• • •	• • •	• • •		• • • •		• • •		• • •			.,,	• • •
74	111	30			• • •	• • • •	• • •	***	• • •	1	19			1			111	
75	114	28				:::	• • • • • • • • • • • • • • • • • • • •		• • • •		30 27	15500						1
77	190	52	52	52		;;;				;;;	52	17000						
78	209	53		53					• • •		53	17000			i			
79	63	20				• • •			• • •	• • •	19	17000	5.3	1		1		
80	29	8				• • • •	.,.	•••	• • •	•••	8	14500				***	1	
81	12	6	6	6	• • • •	•••	•••	•••	•••	•••	5		4.6	1	. •••	• • • •	•••	1 .
82	24	6						• • • •	•••		6						.,,	
83	42	14				• • • •	• • • •	***	•••	•••	13			1				
84 85	29 56	8 15	8			1	• • • • • • • • • • • • • • • • • • • •	•••	•••	•••	6				•••			
86	81	21								• • • • • • • • • • • • • • • • • • • •	12							1
87	32	11				:::			:::									· F
88.,.	5			• • • • • • • • • • • • • • • • • • • •						:::							1	•
91	16	2 5 6	5			• • • •	• • • •	• • •	• • •	• • • •	5	15000						, •
92	24 22	6				• • •	•••	•••	***	• • • •	6		1				1	1
72	22	۰ ۱	1 0	6	***	• • • •	• • • •	•••	• • •	***	4	• • • •	***	2	• • •	• • •	• • • •	• •

U.S. CENSUS OF HOUSING: 1960

Series HC(3)-154

CITY BLOCKS

Indianapolis, Ind.


Prepared under the supervision of WAYNE F. DAUGHERTY, Chief Housing Division



U.S. DEPARTMENT OF COMMERCE Luther H. Hodges, Secretary

BUREAU OF THE CENSUS

Richard M. Scammon, Director (From May 1, 1961) Robert W. Burgess, Director (To March 3, 1961)





BUREAU OF THE CENSUS

RICHARD M. SCAMMON, Director (From May 1, 1961) ROBERT W. BURGESS, Director (To March 3, 1961)

A. Ross Eckler, Deputy Director
Howard C. Grieves, Assistant Director
Conrad Taeuber, Assistant Director
Morris H. Hansen, Assistant Director for Statistical Standards
Charles B. Lawrence, Jr., Assistant Director for Operations
Walter L. Kehres, Assistant Director for Administration
Calvert L. Dedrick, Chief, International Statistical Programs Office
A. W. von Struve, Acting Public Information Officer

Housing Division-

WAYNE F. DAUGHERTY, Chief
DANIEL B. RATHBUN, Assistant Chief
BEULAH WASHABAUGH, Special Assistant
MILTON D. LIBBERMAN, Chief, Coordination and Research

Decennial Operations Division—GLEN S. TAYLOB, Chief Electronic Systems Division—Robert F. Drury, Chief Field Division—Jepperson D. McPike, Chief Geography Division—William T. Fay, Chief Population Division—Howard G. Brunsman, Chief Statistical Methods Division—Joseph Steinberg, Chief

Library of Congress Card Number: A61-9347

SUGGESTED CITATION

U.S. Bureau of the Census. U.S. Consus of Housing: 1960. Vol. III, City Blocks.
Series HC(3), No. 154.
U.S. Government Printing Office, Washington, D.C., 1961.

Indianapolis, Ind.

Table 1.—CHARACTERISTICS OF HOUSING UNITS, FOR THE CITY: 1960

Subject	Number	Percent	Subject	Number	Percent
All housing units	158,717	100.0	Occupied housing units—Con.		
CONDITION AND PLUMBING			COLOR		
Sound With all plumbing facilities Lacking some or all facilities Deteriorating. With all plumbing facilities Lacking some or all facilities With flush toilet No flush toilet Disapidated.	119,386 9,145 23,780 15,519 8,201 7,740	81.0 75.2 5.8 15.0 9.8 5.2 4.9 0.3	White	122,466 27,431 131,876 18,021	81.7 18.3 88.0 12.0
Occupied housing units.	149,897	100.0	Owner occupied	5.3 3.7	***
平户的有限能			VALUE AND RENT		
Owner occupied	83,000 66,897	55.4 44.6	Average value	11,500 68	•••

NCTE .-- On the map for 'milanapolis approximately 5,550 blocks are identified.

Table 2.—CHARACTERISTICS OF HOUSING UNITS, BY BLOCKS: 1960

TRANSISTE LANGE			One of the second	All housir	ng units	by condit	ion and p	lumbing					Occu	pied hou	sing units			in a second control of the second control of
		*****		Sound			Deteri	orating			Ow	ner occupie	:d	Ren	ter occup	ed		1.01
Blocks within census tracts	Total popu- lation	Total	Total	With all plumb- ing	Lack- ing some or all	Total	With all plumb- ing	Lack some facil With	or all	Dilap- idated	Total	Average value (dollars)	Aver- age num- ber	Total	Average con- tract rent	Aver- age num- ber of	Occupied by non-white	1.01 or more per- sons per
				lacil- ities	facil- ities		facil- ities	flush toilet	flush toilet				of rooms	·,····	(dollars)	rooms		room
103	9	3		•••	•••	•••		•••		:::	***		:	•••	•••	* * *	• • •	•••
205,	16 . 16	4 4	***	***	•••	• • •	:::	***	***		***	:::	•••	•••	***	***	•••	***
206	168 168	59 59	59 59	59 59	•••	***		* ***	•••	:::	51 51	13500 13500	5•3 5•3	6	109 109	5+0 5+0	• • •	1
207	2434 80	901 33	829 33	816 33	13	58	44	5	9	14	630 14	28000	5.9 6.1 6.7	237 18	139	4.4 5.4	• • •	34
3	35 39	9 17	9 17	9 17	• • •	***		***	• • • •		9 15	26000	6 • 1		:::	***	***	•••
4	48 61	21 17	21 17	21 17			•••	• • •	• • •	***	21 17	27000 31000	6.0 6.7			***		•••
6	26	9	9	9	• • • •	• • •	•••		* * *	• • • •	8	37000	7•4 8•7			• • •	• • •	•••
7••• 8•••	17 20	7 8	7 8	7 8 7	• • • •	• • •	, , , ,	***	***	• • • •	В	39000	7.6	:::	• • •	***	•••	***
9	22	7	7	7	•••	* • •	•••	• • •	***	***	7		8.3	***	***	•••	• • •	•••
10	37 35	13	13	13 11	• • •	• • •		***	•••	***	13	42000 40000	8 • 1 7 • 1			•••	***	•••
12	44	16 17	16 17	16		***		• • •		• • •	15	28000	6.0	•••		•••	• • • • • • • • • • • • • • • • • • • •	1
13	56 66	17 23	17 23	17 23	***	***	•••	• • • •	•••	• • •	16 22	34000	6.8		***	•••	***	•••
15***	57	20	20	20		•••		***	• • •	***	19 20	30000 32000	6.7			•••	***	• • • •
17	62 41	21 15		15	***		• • •	***	•••	• • •	15	.26000	6.7	•••		***	***	***
18 19	25 23	10	10	10 8		***	•••		***	***	В.		5.9		:::			***
22	29	7				3	3	.,.		4	4	•••	• • •	3	• • • •		.,.	3
23	127 91	60 33	51 32	50 32	1	4	4	***	•••	5	12 27	6000 16500	5•2 5•7	44	77	4.5 4.6		1
25.,,	45	18	18	18						***	14	15500 9000	5 • 4 4 • 6	4		:::	:::	4
26 27	44 18	15	10 5	9 5	1	1	1		•••	411	12 3	• • • •		1 2 3 2		• • •	• • •	1
28 29	47 31	16		11		5	3	. 1	•••	**;	13 7	8000 10500	5 • 2 5 • 4	2	1 :::	• • •	.,,	1 1 1
30	26	10 10	6	6	***	3	4	• • •		• • •	. 5	9000	5 · 8	12		3.8	• • •	1 3
31	61	24	17	15	2	7	5	•••	2	• • •	10					ŀ		1
32.,, 33.,,	20 97	8 31		6 17	***	10	1 4	2	•••		5 13	8500	5.8 5.1	2 16	53	4.2	:::	8
34	141	49	49	47	2	•••		***	***	. • • •	31 41	14500 15500	5.3 5.2	16	84 93	4.1 4.3	***	2
35 36	124 135	48 49		48 47		2	2	***	***	***	.41	15500	5.5	7	74	4.4	• • •	.2
37 38	43 29	17	16	16	•••	1	1	:;;	***	***	13	19000 20000	5.8 6.2	4	•••	•••	•;;	***
39	71	26	26	26	• • • •			• • •		•••	15	19000	5.9 5.7	10	120 112	5.1 5.0	• • • •	1
40	81 81	28 35	28	28		•••	**;	:::		***	23 24	19000	5+2	10	90	3.8	• • •	
42	93		34	34		3				•••	22		5.0	15	87	4 • 1	•••	1

Table 2.—CHARACTERISTICS OF HOUSING UNITS, BY BLOCKS: 1960—Con.

			/	All housir	ng units	by condit	ion and pl	umbing					Occu	ipied hou	sing units			
Blocks	T 1			Sound			Deterio				Ov	ner occupi	ıd .	Ren	ter occup	ed		1.01
within census tracts	Total popu- lation	Total	Total	With all plumb- ing facil- ities	Lack- ing some or all facil- ities	Total	With all plumb- ing facil- ities	Lack some facili With flush toilet	or all	Dilap- idated	Total	Average value (dollars)	Average number of rooms	Total	Average con- tract rent (dollars)	Average number of rooms	Occu- pied by non- white	or more per- sons per room
43 44 45 47 48 51 52 53	86 12 25 18 22 4 13 4	9 715 8 6 8 7 5 R 7 R		36 · 28 · 6 · 5	3	2	1		1		17 2 4	13500	5.6	22 5 3 6 4	71	4 . 5 . 4 . 5		
212 3 4 5 6 7 9 10	*6157 8 31 62 62 91 84 57 59	2278 2 9 26 23 34 33 27 17 31	2252 8 25 23 34 33 27	2240 8 25 23 34 33 27 17	12	24	21	3		2	1844 5 15 19 26 30 25 17	14000 17500 18500 18500 31000	6 · · · · · · · · · · · · · · · · · · ·	394 4 11 4 8 3 2	95 81	4.8 3.9 4.6	1	20
13 14 15 16 17 19 20 21	69 83 82 59 16 17 103 81 42	29 30 35 35 27 6 9 39 31	30 35 35 27 6 9 38 27	29 30 35 34 27 6 9 36 27 6	1	1 4	1 4				24 28 26 27 19 5 2 25 21	23000 17500 19500 17000	5.8 5.8 5.1 6.0 5.7 5.8 5.3	5 2 9 8 7 1 6 13	95 95 101 79		• • • •	2 1 2
23 24 25 26 28 30 31 32	34 32 32 55 52 6 99 82 35	37 32 12	13 10 17 26 36 31	25 13 10 16 26 34 30 11	1 2 1 1	1		1	000	1	26 26 26 17	18000 16000 14000 12500 11500	5.6 5.4 4.3 4.9	20 1 1 4 6 10 22 4	73 57 68			1
34 35 36 37 38 40 41 42 43	59 67 65 52 59 51 78 75 83	24 26 19 18 21 28 29	24 26 19 18 21 28 29	22 24 26 19 21 28 29 31							16 16 16 16 12 16 12	17000 13000 16000 22000 16500 16000 12000	5.3 5.8 6.2 6.0 5.8 5.6 5.8	11 17 13	119 87 88 96 74 88	5.2 5.1 4.8 4.8 4.7		2
44 45 46 47 49 50 52 53	72 74 72 13 40 50 27	27 23 23 4 19 19	27 23 23 23 19 19 19 8 8	4 1					• • •	• • •	18 19 8 37	35000 35000 32000 35000 35000 28000 27000	5.8 6.7 6.6 6.4 6.5 6.1 6.1	9	108	5-1		
55 56 57 58 60 61 62 64	50 37 35 41 17 96 98	16 16 16 17 30 32	18 18 16 16 17 7 7 7 30 32 32 33	16 16 17 30 32	7						15	32000 32000 25000 27000 25000 25000 25000 25000	6.4 6.3 5.8 5.9 6.8 6.9 6.9	1				
65 66 67 68 70 71 72 73	123 87 39 45 67 47	2 2 1 1 1 1 1 1 1 1 1 1 1 1 1 1 1 1 1 1	7 47 7 27 4 14 1 21 1 21 19 19	2. 14 2. 2. 10	7						26 25 11 21 16	7 25000 25000 25000 22000 25000 25000 20000	5.5 6.5 6.3 6.3 6.8 6.0	3	113	• • •		
75••• 76••• 77••• 78•••	69	. 2	2 22 4 24	2:	2	: :::	:		:::	:::	20	24000	6.8	1			•	

Table 2.—CHARACTERISTICS OF HOUSING UNITS, BY BLOCKS: 1960—Con.

HOLES TO BE SEEN TO SEE SEE			angan makandan melakan s	All housir	ng units	by condit	ion and p	lumbing	tonamentaring gy				Occi	ipied hou	sing units	-	ew-emineral cops	E-metrostania
				Sound		er in Kondin den er und eine er eine eine er eine er eine er eine er eine er eine er eine er eine er eine er e	Deteri	orating	errende en principal para en la capación.	7771 UWA WARNING	O۷	vner occupi			ter occup			
Blocks within census tracts	Total popu- lation	Total	Total	With all plumb- ing tacil- ities	Lack- ing some or all facil- ities	Total	With all plumb- ing facil- ities	Lack some facil With flush toilet	or all	Dilap- idated	Total	Average value (dollars)	Average num- ber of rooms	Total	Average con- tract rent (dollars)	Average number of rooms	Occu- pied by non- white	1.01 or more per- sons per room
79 80 81 82 83 85 86 88	110 107 85 91 86 6 37 52 44 93	36 37 29 30 32 3 13 24 21	36 37 29 30 32 13 24 20 30	36 37 29 30 32 13 24 20	0 0			 			36 37 27 30 29 12 12 13	27000 22000 32000	6.6 6.9 7.0 7.1 7.3 5.7 5.9 7.7	1 1 1 1 12 7	129	4.8 4.9	0 0 0 0 0 0 0 0 0 0 0 0 0 0 0 0 0 0	1
90 * 1 * 91 * 1 * 1 * 1 * 1 * 1 * 1 * 1 *	117 87 *98 137 155 66 41 34 69	39 33 25 45 55 27 16 15 31 32	39 33 25 45 55 25 16 15 30	39 25 25 45 55 25 16 15 30		2	2				38 33 23 39 34 24 15 28	24000 36000 19500 19000 14500 18500 20000	6.8 8.4 6.1 6.2 5.6 6.3 5.9	16 18 22	90		1 *** *** *** ***	2
100 · · · 101 · · · 102 · · · 103 · · ·	39 52 30 45	19 19 15 20	19 18 15 20	19 18 15 20	***	1		1	•••	***	19 16 10 14	18500 11500		5 5	• • •	3.4 4.8	***	•••
213 2 2 3 4 51 6 7 8	3276 3 52 99 103 142 136 139 128 138	1181 17 37 41 51 49 49 49	1174 17 37 40 51 49 49 49	1171 17 37 40 51 49 49		1	7	0 0 0 0 0 0 0 0 0 0 0 0 0 0 0 0 0 0		* * * * * * * * * * * * * * * * * * *	865 16 37 47 42 40 46	15500 14000 13500 13500 14500	5.2 5.0 4.9 5.1 5.2 5.4 5.2	2 4 6 8	118	5.2 4.5	**** *** *** ***	24 1 1
10 11 12 13 14 15 16 17	41 79 72 42 74 1 265 322 2	14 30 30 14 27 102 124 18	14 30 30 14 25 101 124	13 30 30 14 25 101 124	1	2	2	0 0 0	0 0 0		26	14500 14000 16000 14500	4.9 5.2 5.5 5.3	96	96	3.9	•••	*** *** *** *** 2
20 21 22 23 24 25 26 27 28	53	14 21 23 20 20 21 18 20 20 23	21 23 20 20 20 20 18 20 20	19 19			1	0 0 0 0 0 0 0 0 0 0 0 0 0 0 0 0 0 0 0	• • •		22 19 18 11 18	1 18000 5 16500 9 15500 3 16500 7 17500 8 16500 8 16000 8 17000	55.55.55.55.55.55.55.55.55.55.55.55.55.	- 4			0 0 0 0 0 0 0 0 0 0 0 0 0 0 0 0 0 0 0	1
30 31 32 33 35 36 37 38	70	22 10 18 20 24 22 23	22 10 18 20 23 22 23 21	10 18 20 23 22 23		1	1				11 11 22 22	7 21000 8 17500 8 15000 2 15000 2 17500 2 18000 5 13000	5.4 5.4 5.4 5.7 5.7 5.7		2		1 0 0	1
40 41 42 43	12		19 5	5	• • •				:::	:::	1	3	6.0	: :				.1
214 2 3 4 5 6 8 9	**11 31 52 83 43 35 89	24 13 11 27 34	10 15 24 13 11 27	15 24 13 11 27 34		***	•••				10 2 11 2: 3:	7 18000 4 24000 1 19500 3 15500 0 14500 5 16000 2 16500	5.5 5.5 5.6 5.6 5.6 5.6 5.6		1			1
10 11 12 13 14	25 90 106 115 73	6 25 32 35 23	6 25 32 35 23	6 25 32 35 23							2 3 3	0 23000 3 2200	5.6 5.6 5.6 5.6	37	2			1

Table 2.—CHARACTERISTICS OF HOUSING UNITS, BY BLOCKS: 1960—Con.

				All housi	ng units	by condit	ion and p	lumbing					Осси	ibied you	sing units			
Blocks	701			Sound			Deteri	orating			Ov	ener occupi	ed	Ren	ter occup	ied		1.01
within consus tracts	Total popu- lation	Total	Total	With all plumb- ing facil- ities	Lack- ing some or all facil- ities	Total	With all plumb- ing facil- ities	Lack some facil With flush toilet	or all	Dilap- idated	Total	Average value (dollars)	Aver- age num- ber of rooms	Total	Average con- tract rent (dollars)	Average number of rooms	Occu- pied by non- white	or more per- sons per room
16 20 22 24 25 26 27 29	42 14 31 95 79 123 57 34 130	11 10 30 21 33 15 10 34 28	11 10 30 21 33 15 10 34 28	11 10 30 21 33 15 10 34 28			•••				11 *** 27 18 30 12 8 32 27	16000	5 · · · · · · · · · · · · · · · · · · ·	 1 2 3 2 2				• •
30 31 32	47 50 12	11 15 4	11 15	11 15	•••	• • •	•••	•••	•••	•••	11 15	16500 15000	6.0 5.6	•••	***	***	***	
216								,								!		
217 2 3 4 5 6 10	*5249 52 59 86 52 29 43 43 69	1672 17 22 21 19 9 11 17 20	1658 17 22 21 19 9 11	1656 17 22 21 19 9 11	2	3	3		•••	11	1520 17 19 21 18 9 10	19000 15000 16000 20000 21000 17000	5424599 *27 5555555 655	114	93	4.5	3 *** *** *** *** ***	
12 13 14 15 16 17 18 20	**17 61 62 67 72 54 60 68 64	1 20 18 21 20 24 21 22 26 27	20 18 21 20 24 21 22 26	20 18 21 20 24 21 22 26 27		* * * * * * * * * * * * * * * * * * *					19 17 21 19 19 18	16000 16000 17000 16000 15500 14000 15500	*5555544 445	1 4 2 6	76	4.2	1	
22 23 24 25 26 27 28 29	55 51 62 56 43 64 83 115	21 20 20 19 18 20 26 4 38	21 20 20 19 18 20 26	21 20 20 19 17 20 26							16 18 17 16 17 19 25	14000 17000 18000 18000 25000 27000	5.0 4.9 6.5 5.5 6.8 5.7 5.8	33	0 0 0 0 0 0 0 0 0 0 0 0 0 0 0 0 0 0 0			
32 34 35 36 37 38 40	36 48 61 62 261 61 57 73 58 25	14 19 23 23 83 19 21 19	21 19	14 19 23 23 83 19 21	1 0 0 1 0 0						14 17 20 20 78 18 21 19	26000 21000 13500 14000 16000 15500 16500	4.8 5.1 5.1 5.4 5.5 5.5	22	• • •			
43 44 45 47 50 51 52 54	83 78 47 79 33 73 71 52 68 72	27 25 14 21 9 19 20 22 23	19 20 22	25 14 21 9 19 19 20 22	• • •	• • •	•••	•••	0 0 0		25 20 14 20 8 17 18 19 22	14500 13500 14500 13000 13000 14500 15500	5.0 5.5 5.4 5.4 5.4 5.1	3 1 1 1	***			
55 56 59 60 62 64	62 61 55 308 123 69 51 55 72 66	18 17 20 85 39 20 18 22	20 85 39 22 18 18 22	18 17 20 85 39 22 18 18							18 17 20 72 37 21 17 18 20	20000 27000 21000 15500 14000 15500 16000	5.5 5.8 5.5 5.9 5.0 4.9 5.3 5.4	100	100	5.6		
65 66 68 70 71 73 75	48 89 13 7 29 13 5	16 27 4 37 12 16 3	16 25 5	16 25 		1	1		0 0 0 0 0 0 0 0 0 0 0 0 0 0 0 0 0 0 0	1	16	14500	5.3	2				

Table 2.—CHARACTERISTICS OF HOUSING UNITS, BY BLOCKS: 1960—Con.

	************			All housir	ng units	by condit	ion and p	lumbing					Occi	ipied hou	sing units			en Heritana
	ł			Sound			Deteri	orating			Ov	ner occupi	ed	Ren	ter occup	ied		
Blocks within census tracts	Total popu- lation	Total	Total	With all plumb- ing facil- ities	Lacking some or all facil- ities	Total	With all plumbing facilities	Lack some facil With flush toilet	or all	Dilap- idated	Total	Average vålue (dollars)	Average number of rooms	Total	Average con- tract rent (dollars)	Average number of	Occu- pied by non- white	or more per- sons per room
78 81 86 90 91 92 93	30 10 15 38 117 108 140 169	7 12 51 136 37 49 52	7 5 8 36 37 49 53	7 5 8 36 37 48 53 22		1	1		***	2	3 4 2 33 36 48 51	13000 13500 13000	4.56 4.56 4.66	4 1 8 2 1 1 2 2	:::	3.8		1 3 4 2 2
95 96 97 98 100	51 59 55 58 39 59	20 22 20 14 20	20 22 20 13	20 22 22 20 13 19	• • •	1		, , , , , , , , ,	***	1	18 22 21 19 13 16	13500 13000 13000	5.1 5.2 5.1 5.0 5.6	1 1 1 1 3	***	•••	• • • •	1
218 2 3 4 5 6 7 8	4648 32 28 76 76 64 69 63	1686 12 12 28 28 25 26 25 27 78	1673 12 12 28 28 24 26 25 27	1669 12 12 28 28 24 26 25 27	4	11	9	2	* * * * * * * * * * * * * * * * * * *	1	1313 12 11 25 25 19 25 22 20	14500 13500 13500 12500 13500	6.2 5.3 5.5 5.8 5.4 5.7 5.3	338 33 3 6 1 2 7	95	4.3		17
10 11 12 13 15 16 17 18	168 41 64 52 41 95 68 27 74	60 14 18 18 27 21 10 24 26	58 14 18 18 10 27 21 10 24 25	58 14 18 10 27 21 10 24 25	•••	2	2		0 1 0 0 1 0 0 1 0 0 1 0 0 1 0 0 1 0 0 1 0	•••	47 13 18 17 10 27 21 10 23 23	25000 25000 23000 24000 25000 26000 29000	7.7 7.1 6.6	1	105	5.1		
20 21 22 23 24 26 27 28 29	83 101 103 65 30 62 84 121 119	27 40 39 28 13 18 32 43 41 39	27 40 39 28 13 18 32 43 41	27 40 39 28 13 18 32 43 41		0 0 0 0 0 0 0 0 0 0 0 0 0 0 0 0 0 0 0		• • • •	***		20 40 38 28 12 18 29 40 38	20000 21000 21000 22000 17000 18500 19000	7.7 6.1 6.2 5.9 6.2 5.7 5.9 5.9	1 3		5.5		
31 32 33 34 35 36 37 38	135 88 104 126 58 66 71 64 72	45 30 34 39 18 21 22 22 22	45 30 34 38 18 21 22 22 22	45 30 34 38 18 21 22 22 22		1	1	* * * * * * * * * * * * * * * * * * *			43 30 34 37 17 21 19 21 22	26000 31000 31000 27000 25000 24000 23000 25000	7.7 7.8 7.3 7.0 7.0 6.7 7.3	3				1
41 42 43 44 45 46 47 48 49	77 65 98 90 97 104 87 138 143		23 22 35 40 40 39 37 50 55	23 22 35 40 40 39 57 50 52	3		2	2		***	21 21 30 29 32 34 23 21 26	19000 15500 17500 15000 14500 14500 14500	6.7 6.3 5.8 5.5 5.6 5.6	1 4 11 7 3 13 28 30	105 109 3 75 90	4.4 5.1 4.4 5.0		1 1 2 1 1 1 1 1 1 1 1 1 1 1 1 1 1 1 1 1
51 52 53 54 55	92 96 77 103 8		28 36	32 33 28 36 3	•••		1		***		21	13000	5 • 2 5 • 1 5 • 5	1 1 1 8 1 6 1 6 1 6 1 6 1 6 1 6 1 6 1 6	80	4.7 5.3 4.4	***	1
219 2 3 44 5 6 7	196 140 55 90 **84 63	40 14 34 20 24	1388 34 40 55 56 39 14 34 20	39 14 34 20 24		1					31 48 48 26 14 22 10	31000 28000 16500 16500 23000 19000 18500	7.7 8.0 6.0 6.0 7.2 6.0 5.8 6.1	10	1 146 5 109 106 1 179 1 100 9 2	5.4 5.9 6.0 5.9 6.0 3.9 4.1		1 1 2 2 1
11 12 13	67	23	21 23 17	23		• • •					10	15500	5.6	12	2 95	4.3		1

Table 2.—CHARACTERISTICS OF HOUSING UNITS, BY BLOCKS: 1960—Con.

				All housi	ng units	by condit	ion and p	lumbing					Occi	ipied hou	sing units			Videocrania
				Sound			Deteri				Ow	ner occupi			ter occup			
Blocks within census tracts	Total popu- lation	Total	Total	With all plumbing facilities	Lack- ing some or all facil- ities	Total	With all plumb- ing facil- ities	Lack some facil With flush toilet	orall	Dilap- idated	Total	Average value (dollars)	Average num- ber of rooms	Total	Average con- tract rent (dollars)	Average num- ber of rooms	Occu- pied by non- white	1.01 or more per- sons per room
14 15 17 18 19 20 21 22	37 56 69 48 44 27 54 71 57 **27	14 19 19 16 15 9 17 21	14 19 19 16 15 9 17 21	14 19 19 16 15 17 217 9					•••		6 15 17 15 12 9 11 14 8	19000 18000 19500 21000 25000 21000 16500 13000	5 6 6 6 6 6 6 5 •	7 32 1 3 6 7 8 8	118 114 112	5.6 6.0 5.7 6.0 5.5	***	*** 1 *** 1 *** ***
24 25 26 27 28 29 32 33 35	46 76 109 40 52 98 **31 33 37 74	21 26 34 17 16 31 8 11 17 21	20 25 33 17 16 29 8 11 17 21	20 25 33 17 16 29 8 11 17		1	2	*** *** *** *** ***		1	16 24 28 14 15 27 7 9 12 20	17000 25000 29000 21000 27000 24000 19500 20000 18500 24000	5.9 7.7 7.9 6.7 7.1 6.3 6.4 6.1	2 1 6 2 1 4 1 1 4	129	6.3		1
36 37 38 39 44 45 47 48	67 49 43 23 38 46 54 78 **114 **54	21 17 12 11 12 11 15 23	21 17 11 11 11 15 23	21 17 11 11 11 15 23		1	1	* * * * * * * * * * * * * * * * * * *		•••	19 16 10 8 11 10 14	16500 13000 16000 16000 16500	6.2 5.9 6.5 7.1 6.4	2 2 2 1 1 1 3 3 3 4 4 4 4 4 4 4 4 4 4 4 4 4 4		***	4 ••• 4 1 3	
50 51 52 53 54 56 56 58 61	**49 **21 **229 73 54 39 40 22	25 17 12 12 12 12	25 17 12 11 11 11	25 17 12 11 11 8		• • • • • • • • • • • • • • • • • • •	••• ••• ••• 1	* , , , , , , , , , , , , , , , , , , ,			23 17 11 11 10 7	17500 15500 15500 16500 16500 16000 18500	6.4 6.0 6.2 5.9	2	1	***	1 5 7 6 5	1
62 63 64 65 66 67 68 70	20 55 58 35 45 26 34 41 46	11 22 18 12 15 11 14 13	11 22 18 12 15 11 14 13	11 22 18 12 15 11 14 13		0 0 0 0 0 0 0 0 0 0 0 0				•••	11 18 17 11 14 11 10 11 11	14500 15500	5.9 5.6 5.4 6.0 5.4 5.7 5.8	1		***	44 9 2 5 1 5 5	1
75*** 76*** 77*** 78*** 80*** 81*** 82*** 83***	40 24 32 47 40 35 54 60 42	15 11 10 14 12 12 17 18		15 11 10 14 12 12 12 17 18			•••	•••		•••	12 6 10 10 12 12 11 16 18	12000 13500 15000 12500 14000 13500 12000 14000	5.2 5.8 5.7 5.8 5.8 5.6 5.6	4			11	1
85 89 90 91 92 93 95	29 75 74 **230 42 55 65 60 47	11 29 28 11 12 22 23	21 21 22 23	11 20 22 23	1	:::		• • • • • • • • • • • • • • • • • • • •	000		11 25 26 ••• 11 19 20 22 14	16000 16000 16500 17000	8.3 8.3 6.5 5.9 6.5				10	2
220 2 3 4 5 6 7 8	*4856 136 47 139 106 117 121 *122 72	1611 44 20 47 33 35 37 28	20 46 36 31 27 30 27	19 46 36 30 27 30 27	13	1 2 2 1 6	7 ••• 1 2 2 1 4	2		1	1096 36 14 38 23 25 24 29 20	27000 16000 18000 12000 10500 11000 12500	8.8 8.5 7.0 5.4 5.8 5.1 6.1	12	98 72 65 65 65 65	3.0 4.9 4.4 3.1 3.1	2 2 3 3 3 1	1 2 4
10 11 12 13 15 16	65 70 33 29 120 118 90	27 26 10 14 34 40 28	24 8 14 33 32	24 8 14 33 32		1 1 3	3	1	• • •	1		11000 9500 13000 11500 10000	4.3 4.8 4.7 5.7 5.6	1:	66	3.1 3.1 3.1 3.1	7 2	5

Table 2.—CHARACTERISTICS OF HOUSING UNITS, BY BLOCKS: 1960—Con.

		* 1207 (12	,	All housin	g units l	oy condit	ion and pl	umbing					Occu	pied hou	sing units			
Blocks			₁	Sound			Deterio				Ow	ner occupie	ed .	Ren	ter occup	ied		1.01
within census tracts	Total popu- lation	Total	Total	With all plumb- ing facil-	Lack- ing some or all facil-	Total	With all plumb- ing facil-	Lack some of facili With flush	or äll	Dilap- idated	Total	Average value (dollars)	Aver- age num- ber of	Total	Average con- tract rent (dollars)	Aver- age num- ber of	Occu- pied by non- white	or more per- sons per room
				ities	ities		ities	toilet	toilet				rooms	,,,,,,,,,,,,,,,,,,,,,,,,,,,,,,,,,,,,,	(40.114.0)	rooms		
18 19 20 21 23 24 25 26 27	121 *115 81 107 103 108 126 111 103	54 32 30 33 39 37 42 33 35	26 33	26 31	2	5 1 2 3 2 1	2	3		1	18 21 25 22 28 33 26 19 20	9500 8500	5.6 5.2 5.3 6.1	33 10 5 7 9 3 16 13	71 160 93 66	4.9 4.0 3.9	1 10 22 38 32 26	3114422
28 29 30 31 32 33 34 35 36	91 90 94 117 116 72 182 133 123	28 32 37 24 54 43	26 28 32 37 24 54 43	28 32 37 24 54 43				•••	0 0 0 0 0 0 0 0 0 0 0 0 0 0 0 0 0 0 0		20 18 13 21 46 29	10000 12500 11000 9000 10500 13500 11000	5.3 5.9 5.6 5.2 5.2 6.0 6.0	13 23 7 14	68 68 63 7 73 62 65 65 65	3.7 5.0 3.4 4.0 4.3 4.7 3.9	25 27 30 24 23 51 41	6 4 2 5 5 5 2 2 2 1 2 · · ·
38 39 40 41 41 45 47 48 49	106 105 107 97 73 42 35 *102	29 32 35 25 26 15 29	32 35 23 25 14 29	29 32 35 23 25 13 29 24	1	1	1		0 H 4		30 25 16 16	10000 11500 12000 25000 22000 10000 11000	6.2 6.0 5.6 7.8 6.8 5.7 5.9	1	7 78 76 76 76 76 76 76 76 76 76 76 76 76 76	5.3 5.5 3.8 4.2 3.5	1 4 9	2 1 2 2 3
51 52 53 54 55	68 67 73 72 131	23 28 24	23 28 24 46	23 28 24 46		• • •		•••		• • •	18 16 16	10500 9500 12500	5.9 5.5 5.5	2		4 4 6 4 4 6 4 4 6	23 22 24 39	1
221 1 2 5 6 8 9	34 182 175 244 248 201 225	56 56 56 66 66 66 66	11 55 55 67 67 64 65	11 56 55 65 66 64 65	2	3	2 2 4 4 1 3 3	0.00			44 44 36 4 56	7 10000 5 13000 6 14500 8 15500 1 13500 0 13500 5 14000 2 15500	5.0	2 2 2	9 8 9 9 7 7 9 8	5.0 6.0 5.0 5.0 5.0 5.0 5.0 5.0 5.0 5.0	7	2
10 11 12 13 14 15 17 18	148 178 154 199 104 89	3 4: 5 7: 7 7: 9 7: 9 3: 9 3:	2 45 5 75 7 75 2 32 2 29 3 48	41 50 73 75 75 22 29 46 41							3 3 3 1 1 1 2	2 19000 6 20000 2 20000 9 16500 9 17500 8 15000 8 14500	7. 7. 7. 6. 6. 6. 6. 6. 6. 6.	7 3 1 5 5 5 1 5 1 1 9 2 2	4 8 11 9 12 6 11 11 1 9 7 9 9 8	5 4. 7 4. 7 5. 6 5. 7 5.	B	
20 21 22 23 24 25 26 27	73 52 100 153 194	2 1 2 1 3 7 4 8 5	2 22 5 1! 1 26 5 4! 5 4!	2 22 5 14 6 26 5 45 5 45	3	• •	2 2				1 2 4	0 1250 5 ••• 9 1400 7 1700 2 1500 7 1650	6.0	0 1 6 1 4 1 9 1 7 1	9 11 2 8 8 1 8 6 9 12 9	5 5 4 5 5 5 5 5 5 5 5 5 5 5 5 5 5 5 5 5	6 8 9	
222 1 2 3 4 5 6 7 9	66 18 16 *22 13 10 10 13 8	6 2 6 2 6 2 1 7 1 3 4 4 7 9 4	9 20 5 5 7 7 6 3 7 9 3 3	9 29 50 66 66 36 9 20 9 36	3 · · · · · · · · · · · · · · · · · · ·		2				• 4 • 4 • 2 • 2 1	7 1100 8 1300 0 1400 2 1550	5. 00 5. 00 5. 7. 00 8.	2 9 1 9 1 1 1 1 2 9 1 1 2 1 1 2 1 1 2 1 1 2 1 2	1 0 17 2	5 5. 5 5. 3 3. 7 3.	25 8	
11., 12., 13., 15., 16., 17., 18., 19., 20.,	8 *23 · 22 · 18 · 23 · 20 · 19 · 5	8 2 5 5 8 5 4 7 1 7 5 2	6 2 5 5 6 5 7 6 6 7 6 6 2	6 20 5 5 5 7 7 8 6 6	545		1 3 4				34	5 2200 6 2200 6 1850 4 1600 8 1700 7 1250 1 1200 1050 2 2700	7. 00 7. 00 6. 7. 00 5. 5. 00 5.	2 1 2 1 2 2 2 2 2 2 2 2 2 2 2 2 2 2 2 2	17 10 17 9 13 10 30 9	50 5 40 5 50 5 5 5 5 5	8	

Table 2.—CHARACTERISTICS OF HOUSING UNITS, BY BLOCKS: 1960—Con.

				. 11											-			-
ı			ı — —		ng units	by condit	ion and p							·	sing units			
Blocks within census tracts	Total popu- lation	Total	Total	With all plumbing facilities	Lack- ing some or all facil- ities	Total	With all plumbing facilities	Lack some facil With flush toilet	or all	Dilap- idated	Total	Average value (dollars)	Aver- age num- ber of rooms	Total	Average con- tract rent (dollars)	Aver- age num- ber of	Occu- pied by non- white	t.01 or more per- sons per room
22	209	56	56	56		•••				•••	47	26000	7.8	8	152	6+9	•••	1
223 2 3 4 5 6 9	3536 54 76 77 111 93 90 85 82 27	1243 19 30 32 39 33 35 34 31	32 39 33	1238 177 29 32 39 33 35 34 31	3	2	2 1 1 1		•••		824 7 22 26 20 17 25 20 25	15500 15000 12500 12000 13000 17000 14500 15500 19000 25000	6.0 5.4 5.2 5.5 5.8 5.8 6.5 7.1	373 12 7 6 17 14 9	81 80 79 100 107 103	4.6	1	24
10 11 12 13 14 15 16 17 18	23 34 76 65 78 112 82 98 70 49	99 26 23 24 39 29 29 20 25 20		9 9 2 4 3 2 9 2 9 2 9 2 9 2 9 2 9 9 9 9 9 9 9 9		* * * * * * * * * * * * * * * * * * *		0 0 0 0 0 0 0 0 0 0 0 0 0 0 0 0 0 0 0 0	**** **** **** **** ****	* * * * * * * * * * * * * * * * * * *	9 19 19 15 20 23 28 19	19000 16500 18000 16500 12500	6.7 6.4 5.7	6 4 8 19 2 3	99 104	5.6 4.7		2
20 21 22 23 24 25 26 27 28	49 47 51 67 49 367 58 24 48	19 17 28 21 19 27 25 7	28 21 19 27	19 17 14 28 21 19 27 25 7		0 0 0 0 0 0 0 0 0 0 0 0 0 0 0 0 0 0 0				•••	16 4 7 7 15 17 17 17 5	13000	6.0 5.5 5.4 5.0	13 13 7 17 5 2 10 8	85 94 78 102 85 69	5.6 4.6 5.4 4.1 4.3		1 1 1
30 31 32 33 34 35 36 37	88 87 142 76 91 70 73 53 79	351 46 27 25 19 26 18 24	35 31 46 27 25 19 26 18 24	74 74 74 74 74 74 74 74 74 74 74 74 74 7	1	# q p			* * * * * * * * * * * * * * * * * * *	•••	21 26 22 16 21 16 15 12 18	11500 11000 13000 14500 18500 19500 18500 22000	5.2 5.6 6.0 6.4 7.0 6.8	20 10 4 20 5	90 83 84 118	5.2 5.4 5.7 5.3 6.5 6.2		1 1 1 1 1 1 1
40 41 42 44 45 47 48 49	81 67 38 77 109 109 100 93 91 55	30 20 11 22 24 38 37 37 37 23	20 11 22 24 38 37	30 20 11 22 24 38 37 34 37 23		0 0 0 0 0 0 0 0 0 0 0 0 0 0 0 0 0 0		•••	0 0 0 0 0 0 0 0 0 0 0 0 0 0 0 0 0	0 0 0 0 0 0 0 0 0 0 0 0 0 0 0 0 0 0 0	23 15 8 14 17 18 21 25	19000 16000 20000 15000 18000 13000 11500	7 · 1 6 · 5 6 · 6 6 · 1 6 · 2 5 · 8 5 · 4 5 · 4	20	112 7 114 9 97	5.4		1 1 3 3 3 4 4 4 4 4 4 4 4 4 4 4 4 4 4 4
224 3 5 6 7 9	3781 371 102 97 96 85 82 106 92	1343 138 37 34 36 36 34 37 35	37 34 35 36 33 37	36 33 37 34	3	33	1	1			66 34 31 32 29 31 31	13500 12000 11500 12000 12500 12000 11000	4.8 4.8 5.0 5.0 5.0 5.0 5.0 5.0	61	9:	2 4.4	5	2
11 12 13 14 15 16 17 18	90 105 101 96 110 111 129 114 249	38 41 36 86	37 37 37 38 41 36 81	37 34 33 37 35 41 36		233333333333333333333333333333333333333	2 3 3 2 3	• • •			36 36 35 35 35 65	11000 10500 10500 10500 10500 11000 11500	5.0 5.0 4.8 9.4.8 9.4.8 9.4.8 9.5.6 9.5.6	3	3 · · · · · · · · · · · · · · · · · · ·	3 4.		2 3 3 1 2
21 22 23 25 26 27 28 29 30	50 58 53	23 27 20 20 22 22	7 2 2 2 2 2 2 2 2 2 2 2 2 2 2 2 2 2 2 2	22 27 19 20 20 19 21 21 21 21			2				220	1 15500 5 13500 7 12000 8 10500 9 10500 9 10500 7 10000	5 · 5 · 5 · 5 · 5 · 6 · 6 · 6 · 6 · 6 ·	5 2 3 7 6 8 7	2 2			
32 33 34	54	1	6]] 1.	3] 13	5	• ! :	3	• • •		• •••	1	3 1250	0 4 • '	9	3			

Table 2.—CHARACTERISTICS OF HOUSING UNITS, BY BLOGKS: 1960—Con.

				All housir	ng units	by condit	ion and n	lumbing			<u> </u>		Oces	pied hou	sing unite			
	}			Sound			Deterio				Ow	ner occupi			ter occupi	ed		
Blocks within census tracts	Total popu- lation	Total	Total	With all plumb- ing facil-	Lack- ing some or all facil-	Total	With all plumb- ing facil-	Lack some facil	or all ities No	Dilap- idated	Total	Average value (dollars)	Average num- ber of	Total	Average con- tract rent	Aver- age num- ber of	Occu- pied by non- white	or more per- sons per
				ities	ities		ities	flush toilet	flush toilet				rooms		(dollars)	rooms		room
35, 36 37 38 40 41 42 43	77 47 39 55 64 50 76 66 59	24 18 14 21 27 19 29 32 23	23 21	22 18 14 21 26 19 27 32 23	1	2	2		*** *** *** *** *** *** *** ***		20 13 12 18 18 12 13 16 16	11000 9500	5.2 4.9 4.7 4.5 4.5 4.6	3 5 1 7 7 16 15 7 5	79 65 85 69 68 69	3.6 3.0 3.6 3.1 3.1 3.8	 	.2
45	21 11	8	8		:::	:::	:::	• • •	:::	:::	4	:::	:::		:::	:::	•••	
225 2 3 4 5 7 8 9	**3629 25 70 32 84 83 67 61 119 **1327	1163 6 19 12 29 24 23 25 26 400	3 15 9 22 15 19 25 26	963 3 15 8 22 15 19 24 26 398	28	154 33 3 6 7 2	100 2 1 3 6 7 2	2	15	18 1 1 2 2	525 3 14 11 15 19 20 23 74	10500 9000 11000 9000 8500 10500	4.8 5.0 4.7 5.0 4.6 4.7	598 2 5 1 12 4 3 5 5 321	70	3.8 4.2 4.3 4.6	8	86 3 3 5 1 1 2 8
10 11 12 13 15 16 17 18	99 83 99 108 68 89 40 97 101 51	20 26 28 32 27 27 16 31 32	23 29 19 18 10	20 23 29 19 18 9 16 7	1 3	55 3 8 9 6 12 23	4 3 6 4 6 12	1 2 3 2 4	24	2	19 21 19 26 22 17 12 11 16	8500 10500 8500 8000 9000 6000	4.5 4.6 5.0 4.5 4.8 4.7 4.5 4.2	1 9 6 3 9 2 16 14 8	79 67 61	4.4 4.5 4.6 3.8 4.1	***	32411332342
20 22 23 24 25 26 27 28	79 104 106 65 108 97 *99 125 54	29 43 25 28 29 33 44	36 28 21 31 26 29 32 14	24 34 28 21 31 25 29 32 14 8	1	3 6 3 7 7 3 5 5	2 6 3 3 5	20	1	1 1 2 1 1 1 1 1 1	12 9 20 14 20 19 21 18	8500 10000 10000 9500 10000 10500	4.1 4.3 5.0 4.7 4.6 4.9	16 30 13 8 18 18 9 10 19 41	76 72 71 78 155 80	3.4 4.2 3.6 3.7 4.0 3.8 3.6	•••	2432153725
30, 31	22 4	9			•••	5		•••	:::	··i	9	1		•••			:::	
226 4 5 9 10 11 12 13	5439 29 18 4 117 61 26 53 6 49	2212 9 6 2 32 19 9 18 20	9 5 32 19 9 18	32 19 18	1	20	j	2	* * * * * * * * * * * * * * * * * * *	2	.660 9 5 30 17 9 16	15000 15000 15000 13500	5.0 5.1 5.7 5.3	1			•••	1 1 1
15 17 18 19 20 21 22 23	80 41 164 48 62 67 95 1196 253 862	23 15 51 13 16 19 26 540 99	14 51 13 16 19 26 537	13 16 19 26 537 98	•••	3	3			• • • • • • • • • • • • • • • • • • • •	23 14 49 12 16 18 25 34	16000 18000 29000 28000 26000 16500	5.2 5.2 6.3 6.1 5.9	1 1 1 1 489 95	101	3.8	2	1 1 1 1 4 3
25 26 27 28 29 30 31 32 33	81 63 36 52 65	30 24 13 30 28 23 16 15 24 21	24 13 28 26 23 15 15 24	24 13 28 26 23 15 15		2 1	1	1	•••		28 22 10 16 24 19 11 13	12500 13500 11000 12000 10500 11500	5.1 5.0 5.1 5.1 5.2 4.7	12 3 2 3 2 4	63	2.6		1
35 37 38 39 40 41 42	218 132 26 61 25 30 26 47	343 118 74 9 20 12 11 8 18	118 74 9 20 12 10 8 18	118 74 9 20 12 10 8		1	1	000	• • •		16 8 5 4	12500 12500 10500 17000	5.3 5.1 4.5 4.4 4.4	112 74 2 4 3 6	105	3.3		2

Table 2.—CHARACTERISTICS OF HOUSING UNITS, BY BLOCKS: 1960—Con.

				All housin	g units	by conditi	on and p	lumbing			·		Occu	pied hou	sing units			
P) 1				Sound			Deterio	orating			Ow	ner occupi	ed	Ren	ter occupi	ed		1.01
Blocks within census tracts	Total popu- lation	Total	Total	With all plumb- ing facil- ities	Lack- ing some or all facil- ities	Total	With all plumb- ing facil- ities	Lack some of facili With flush toilet	or all	Dilap- idated	Total	Average value (dollars)	Average number of rooms	Total	Average con- tract rent (dollars)	Average number of rooms	Occu- pied by non- white	or more per- sons per room
45 46 49 50 51 52 54	71 153 44 52 36 48	19 10 13 10 19	•••	12 78 9 13 10		7	7	4 0 0 4 0 0 4 0 0 4 0 0 1 0 0 4 0 0 4 0 0	•••	•••	12 4 5 9 10 7	9500 6000 6000 6000 6000	4 · 8 5 · 2 5 · 2 5 · 0 4 · 9 5 · 4	6 3 3 3 2 2 2 2 2 2 2 2 2 2 2 2 2 2 2 2	• • • •	5.5		3 2 2 1
227 1 2 6 7 8	*424 74 37 *206 11 32 40 24	119 22 9 51 3 8 14	22	118 22 8 51 ••• 8 14		1	1		•••		104 19 9 47	18500 16000 16000 16000	5.7 5.4 5.6 6.5 5.0	4		4.5	* * * * * * * * * * * * * * * * * * *	5
305 2 4 7 8 11	457 121 114 109 15 29 23 22 24	119 29 31 28 3 6 6 7	6 9	119 29 31 28 6 6	:::	* * * * * * * * * * * * * * * * * * *		•••			116	20000 20000 19500 21000 20000 19500	5.7 5.6 5.8 5.5 6.0 5.6				0 1 0	
308 2 3	14 2 12	4 1 3		***	:::	:::	•••			•••		• • •			• • • •		•••	•••
309 2 3 4 5 6 7	3817 1008 143 46 954 56 63 88 191	256 15 15 20 43	257 37 16 254 15 15	42		2	•••				244 3 1: 24: 1: 2: 4:	7 14000 7 14000 2 14500 3 15000 5 17500 4 17500 0 17000	5.7 5.0 5.0 5.0 5.0 5.0 5.0 5.0 5.0 5.0 5.0		6 13	5-7		14 14 14 2 2
10 11 12 13 15 16 17	95 100 147 141 51 70 61 84 102	26 36 37 14 21 13 21	26 36 36 14 21 21 21 21	26 36 30 14 21 13 21							2 3 2 1 2 2 1 2 2 1	5 1650 4 1650 8 1600 4 1500 0 1600 2 1650 1 1550 9 1500	5 5 5 5 5 5 5 5 5 5 5 5 5 5 5 5 5 5 5	5	i ::			1 2 4
22 23 24		22	2 19	19				3	::	:	- 1		0 5.		2	• • • • • • • • • • • • • • • • • • • •		. 2
310 · · · · · · 2 · · · · 2 · · · · 4 · · · ·	27 124 119 109 82 245 126	20 20 20 65 32 24	7 27 26 26 26 26 27 27 28 28 28 28 28 28 28 28 28 28 28 28 28	27 26 26 26 32	77						22 22 23 33 22	7 1950 6 1700 6 1750	0 6. 0 6. 0 5. 0 5. 5 5.	77 79 35	3 2			34
10 11 12 13 14 15 16 17 18	98 101 51 145 92 91 86	21 21 21 21 21 21 21 21 21 21 21 21 21 2	24 24 25 25 25 25 25 25 25 25 25 25 25 25 25	21 21 21 21 21 21 21 21 21 21	3						2 2 2 2 2 2 2 2 2 2 2 2 2 2 2 2 2 2 2 2	1 1800 4 1650 1 1650 2 1700 2 1650 3 1600 2 1750 9 1550	5. 5. 5. 5. 6. 5. 6. 5. 6. 5. 5. 6. 5. 5. 6. 5. 6. 5. 6. 6. 6. 7. 7. 7. 7. 7. 7. 7. 7. 7. 7. 7. 7. 7.	4 6 6 6 6 6 6 6 6 6 6 6 6 6 6 6 6 6 6 6	2			2 1 3 1 1
20 21 22 23 24 25 26 27 28	130 120 75 124 130 82 25	20 20 20 20 20 20 20 20 20 20 20 20 20 2	0 30 8 26 9 29 2 32 1 2 6	30 20 20 20 20 20 20 20 20 20 20 20 20 20	0	2						1900 1800 1550 1500 1400 1400 1600 1650	50 5 00 5 00 6 00 6 00 5	5 2 6 0 4 1 2	2 2 3 1 1 1 1 1 1 1 1 1 1 1 1 1 1 1 1 1			3 1 1 1 3 3

Table 2.—CHARACTERISTICS OF HOUSING UNITS, BY BLOCKS: 1960—Con.

		-1015 II-100 F301		All housin	g units	by condit	ion and pl	umbing	1.41 - 11.51 - 12.51 -				Осец	pied hou	sing units		Control of the Contro	Approximation (graph)
ŀ				Sound			Deterio	rating			Ow	ner occupi	ed	Ren	ter occup	ied		
Blocks within census tracts	Total popu- lation	Total	Total	With all plumb- ing facil- ities	Lack- ing some or all facil- ities	Total	With all plumbing facilities	l_ack some facili With flush toilet	or all	Dilap- idated	Total	Average value (dollars)	Aver- age num- ber of rooms	Total	Average con- tract rent (dollars)	Average number of rooms	Occu- pied by non- white	1.01 or more per- sons per room
30 31 32 33 34 35 36 37 38	74 97 73 117 74 100 80 78 71	19 23 17 29 18 25 20 20 19 20	20 19	25 20 20 19					•••		17 22 16 29 18 24 19 16	17500 16000 15500 16500	5.3 5.1	2	***			1331222222
40 41 42 43 44 47 48 49 51	65 87 75 73 65 64 37 79 50 43	20 18 18 18 17 12 24 13	20 18 18 18 17 12 24 12	20 18 18 18 17 12 24 12		1	1	•••			20 19 17 17 17 15 10 22 12	16500 16000 16000 15500 16000 17000 19500 16000	5.6 5.4 5.1 5.1 5.4 5.4 5.5	•••	:::	***		1 2 1 1 1 1 1
402	6			• • • • • • • • • • • • • • • • • • • •	•••	• • •	•••	• • • •	***	:::	:::	:::	•••		•••	***	***	***
403 2 3 4 5 6 7	*5170 159 107 92 *901 113 139 155 111	38 27 24 265 27 36 41	37 27 24 264 27 36 41 29	37 27 24 262 27 36 41 29	5	2	2		0 0		1225 24 27 22 227 26 41 25	13000 12000 12500 13000 13000 11500 13000	5.1 5.0 5.0 5.1 5.0 5.0 5.3			***	.1	143 22 22 57 25 4
10 11 12 13 14 15 16 17	87 144 214 245 299 236 104 125 48	53 63 72 61 26 42	37 53 63 72 61 26 42	37 52 63 72 61 26 42					0 0 0		56 57 25 36	13000 13000 13500 13500 12500 12500 12500	5.2 5.3 5.1 5.1 5.4 5.0		111			157 112 123 22
20 21 22 24 25 26 27 28	173	30 39 12 23 16 35 41	30 39 12 23 16 35 41	30 38 12 23 16 34 41	1	• • •	• • •	0 0 0 0 0 0 0 0 0 0 0 0 0 0 0 0 0 0 0 0			29 12 22 14 31	12500 12500 12000 12000 12500 13000 13000	5 · 4 5 · 4 5 · 4 5 · 4 5 · 4 5 · 5 5 · 5 5 · 5 5 · 5		1			5 4 4
30 31 32 33 34 35 36 37	78 61 112 58 56 68	19 14 26 14 14 16 16 21	19 14 26 14 14 14 18	19 14 26 14 14 18 24		• • •		•••			112	7 13000 2 12000 4 13000 4 12500 7 12000 4 12000	5 · 5 · 5 · 5 · 5 · 5 · 5 · 5 · 5 · 5 ·	3	1			5 2 2 1 2
404 1 2 3 5 6 7 8	115 107 46 65 129 102	5 30 5 10 5 17 6 25 7 42 8 26	30 30 10 17 17 35 36 28 43	30 26 10 17 35 35 42 26		• • •					3 2 1 1 3 2 4 2	11500 11500 12000 7 12000 5 13500 6 14000 1 12500 6 11500	5.0 5.0 5.0 5.0 5.0 5.0 5.0 5.0 5.0 5.0	2	1			4 3 3 2 2 2 7 2
11 12 13 14 15 16 17 18	30: 4: 84: 100: 70: 116: 25: 27:	7 7 7 6 9 10 10 10 10 10 10 10 10 10 10 10 10 10	5 76 5 25 6 25 6 5 65	76 10 23 25 18 25 5 5 5 6 5 6 5							6 1 2 1 2 5 6	0 1200 9 1250 8 1250 8 1300 8 1300 4 1200	5. 5. 5. 5. 5. 5. 5. 5. 5. 5. 5. 5. 5. 5	1 1 1 1 1 2 2 2 2 2 2 2 2 2 1	5	7 4.:	5	16 3 10 8

Table 2.—CHARACTERISTICS OF HOUSING UNITS, BY BLOCKS: 1960—Con.

				All housir	ıg units	by condit	ion and p	lumbing					Occu	ipied hou	sing units			
Blocks				Sound			Deteri	orating			Ow	ner occupie	ed	Ren	ter occupi	ed		1.01
within census tracts	Total popu- lation	Total	Total	With all plumb- ing facil- ities	Lack- ing some or all facil- ities	Total	With all plumb- ing facil- ities	Lack some facil With flush toilet	or all	Dilap- idated	Total	Average value (dollars)	Average num- ber of rooms	Total	Average con- tract rent (dollars)	Aver- age num- ber of rooms	Occu- pied by non- white	or more per- sons per room
20 21 27 25 26 27 29	246 198 138 236 112 94 189 220 131	5 4 3 9 7 5 5 5 5 5 5 5 5 5 5 5 5 5 5 5 5 5 5	56 39 256 24 48 27 42	5 42 65 48 8 7 2 44 4 2 4 4 2 4		1	1				57 44 45 45 24 8 4 4 28 9	11500 12000 12000 12000 12000 12000 11500 12000 12000	0 NO 00 00 0 1 1 N	1 25 2 4 6 6 2 3	100	5.0	• •	11 89 85 26 14 59
30 31	201 92	47 24	46 24	46 24	•••			•••	:::	:::	43 22	11500 12500	5.0 5.3	4 2	:::	***	•••	7 2
405 1 3	5 2 3	2 1 1	***	•••	•••	•••	•••	•••	:::	•••	•••	• • •	•••	•••	:::	•••	***	:::
406 3 4 5 6 12	*5076 8 21 **243 **97 107 83 91 57 180	1454 20 10 55 50 28 20 50	31 30 28	1438 9 5 31 30 28 20 53	10	4	4		•••		1232 5 16 26 26 27 20 25	11500 23000 14000 13500 14500 15500 10500	4.0 5.6 4.7 4.5 5.0 2 5.0 2 4.4	193 5 16 4 2 1	239	4.0 4.4 4.8 3.5	1	172 1 6 1 1 8
14 15 16 17 18 20 21 22	124 134 104 91 83 123 170 135 55	33 36 30 27 27 37 47 38 15	33 36 30 27 27 27 37 47 38 15	33 35 30 27 27 37 47 38 15	1						29 33 30 23 26 32 39 31 12	10500 9500 9000 10500 9000 8500 9000 9500 9500	4.7 4.3 4.2 4.5 4.3 4.3 4.3 4.3	33.33.55.66.22.22	65 67 74	4.0	1	6 6 7 2 2 3 11 7 4 9
24 25 26 27 28 30 31 32	161 247 70 61 103 99 106 52 6 43	45 70 20 16 27 23 24 16 2	27 23 24 16	45 70 20 16 27 23 24 16					0 0		43 63 19 16 24 19 24	11000 11500 11000 10500	4.6 4.6 4.8 4.8 4.6 4.6 4.4		90	4.5		7 9 2 3 1 10 8 2
35 36 37 38 40 41 42 43	73 79 68 67 69 62 69 73	20 21 26 21 21 21 19 18 17 20	21 26 21 24 20 19 18 17	18 21 26 21 24 20 19 18 17	1	1				***	19 19 18 20 24 19 16 16	12000 11000 11500 11500 13500 14000 11000	4.6	2	171			2 2 4
45 46 47 48 49 50 51 52 53	87 73 73 72 88 91 110 101 99	21 27 26 24 27 28 30 32 34	30 32 34	21 27 26 24 26 28 30 31 30	1					:::	25 25 29 32 26	12500 11500 11000 11500 12000 12000 12500 9500	4.9 4.8 5.1 4.7 4.4 4.4		68	3.0		21 21 52 5
55 56 57 58 60 61 62	37 38 53 52 58 91 93 62 66	15 12 20 16 22 34 36 21	12 20 16 22 34 36	15 12 19 16 22 34 36 21	• • • •		•••	0 0 0 0 0 0 0 0 0 0 0 0 0 0 0 0 0 0 0	:::		13 10 20 27 27	11000 10000 11000 13000 11500 12000	4.4 4.9 5.0 4.8 4.7 5.2	5	86 86 1	4.0		1 2
407 2 3 4 5	2627 223 128 133 681 404 77 139	621 56 29 31 154 96 20 33	56 29 31 154 96 20 33	29 31 154 94 20 33	2				• • • •		54 29 30 148 86 20	11500 12000 12000 12000 12000 14000 14000	5.0 5.2 5.1 5.1 5.3		95	5 5 4 5	2	9 7 6 26 18 2

Table 2.—CHARACTERISTICS OF HOUSING UNITS, BY BLOGKS: 1960—Con.

				All I		ha garanta	1	mbin-	and the second				Ocer	pied hou	sing units		*****	
				All housin Sound	g units	by conditi	On and pl				Ow	ner occupie			ter occup			1.01
Blocks within census tracts	Total popu- lation	Total	Total	With all plumb- ing facil- ities	Lack- ing some or all facil- ities	Total	With all plumbing facilities	Lack some of facili With flush toilet	or all	Dilap- idated	Total	Average value (dollars)	Average number of rooms	Total	Average con- tract rent (dollars)	Average number of rooms	Occupied by non-white	or more per- sons per- room
9 10 11 13 14 15	129 133 105 105 165 74 17	34 29 23 23 36 18 4	29 23 23 36 18	34 29 23 23 36 18	2				•••	***	33 27 23 18 33 17	12500	N 12011 5.5.5.5.5.5.5.5.5.5.5.5.5.5.5.5.5.5.5	1 2 5 1 1	97		* * * * * * * * * * * * * * * * * * *	3 6 4 5 11 3
411 · · · · · · 2 · · · · 2 · · · · · 3 · · · ·	3186 44 211 82 88 99 114 162 71	12 74 31 31 32 37 49	11 64 30 23 27 34 43 24 23	11 61 30 23 27 34 43		136 1 10 1 6 5 3 6	2 1 6 5 3 6	25 1 .7	E	2	10 55 27 22 20 34 47	14000 9500 10000 9500 11500 13000 10500	4.8 4.7 4.7 4.3	12	5 59 6 69 7 79	3.5		112 5 1 4 2 2 3 1
12 13 16 17 18 20 21 22	92 92 93 84	25 10 11 13 13 13 13 13 13 13 13 13 13 13 13	5 19 0 9 0 28 0 30 1 30 0 30	19 7 9 28 30 30 30	2	1	1		•••		20 20 20 20 20 20 20 20 20 20 20 20 20 2	1 10500 8000 1 9500 8 10500 8 10500 7 9000	4 • 6 • 4 • 4 • 4 • 4 • 4 • 4 • 4 • 4 •		51 66 66 7 7 13 7 7	7 4.0	3	3
24 25 26 27 28 30 31 32	264 85 78 46 86 116	9 20 33 35 5 1 5 6 2 5 5 5 5 5 5 5 5 5 5 5 5 5 5 5 5 5	1 7° 15' 15' 15' 15' 15' 15' 15' 15' 15' 15'	777 19 22 22 13 14 15 23 25 25 25		113	12 7 11 4 4 7 5	7			1 7 1 1 2 1 1 1 1 1 1 1 1 1 1 1 1 1 1 1	1 9000 9 9000 7 10500 7 7500 6 6500 9 11000 7 10000	4 - 1 4 - 1 4 - 1 5 - 0 4 - 1 4 - 1 4 - 1	1 2 1 1 1 1 1 1 1 1 1 1 1 1 1 1 1 1 1 1	9 7 2 6 9 4 9 5 6 9 6	3. 3. 3. 4. 3. 3. 3. 3. 3. 3. 3. 3. 3. 3. 3. 3. 3.	77	862157453
34 35 37 38 40 41 42	34 44 12 4	9 2 9 1 7 4 6 1 2	8 1 7	3 8 3 43 0 10	3	2 2 5 5 6 6 6 6 6 6 6 6 6 6 6 6 6 6 6 6	5 1	• • •		2	1 1 3	6 7500 6 9500 1 6000 8 10000 2 10500	4 · · · · · · · · · · · · · · · · · · ·	1 1 1 1 1 1 1 1 1 1 1 1 1 1 1 1 1 1 1 1	5 6 7 7 4	8 3. 5 3. 7 3.	8	3 4 4 1
412, 1 2 3 4 5 6 7 8 9	2 1 6 7 6 8	4 5 3 1 7 2 7 2 6 2 2 2 2 3	9 5 5 1 1 1 1 1 2 2 2 3 3 3 3	9 3 5 1	5 1 1 0 4 4 8	4	2		2			00 850 2 9 600 44 950 7 750 24 950 9 900 24 950	4. 5. 4. 5. 4. 5. 5. 5. 5. 5.	8 4 8 2 1	6 36 10 7 2 5 4	17 4. 00 3. 59 4.	0 1 3	2 1 4 5 6 7 2
10 11 12 13 14 15 16 17 18	14 E	18 4 19 2 18 2 14 4 18 3 18 3 19 2 19 3 19 3 19 3 19 3 19 3 19 3 19 3 19 3	18 4 29 2 10 2 11 4 12 1 32 3 33 3	10 2	9 5 0 2 2 2	3 2	2	1				55 900 54 900 22 1150 20 1450 15 1000 12 1050 28 850 950 28 950 14 800	5 5 5 6 6 6 6 6 6 6 6 6 6 6 6 6 6 6 6 6	1 3 9 5 7 7	14 5 25 3 5 2	80 4	3	77
20. 21. 22. 23. 24. 25. 26. 27. 28.		57 91 55 04 34 20 26	13 27 27 26 38 38 32 34	.3 1 27 2 37 3 24 1 37 2 23 2 31 3	2 4 2 6 9 3 4 6 2 6 1 4 6 6 6 6 7 6 7 6 7 6 7 6 7 6 7 6 7 6 7	8	2 1 7 2 2	1 6 2 2 2	2		2	33 85C 9 65C 21 75C 14 70C 17 55C 22 65C 24 75C 27 70C 26 75C 19 100C	500 55 500 55 500 55 500 55 500 55	2 2 2 2 2 2 2 2 2 2 2 2 2 2 2 2 2 2 2 2	4 5 21 6 15 7 7 5 13	40 4 58 4 41 5 48 4 63 4 63 4 63 4 63 4	2 2 0 7 5 5 6 5	25 11 13 6 35 14 23 7 29 7 29 5 5 1
30, 31, 32, 33, 34, 35, 36,	10 10 11 11 11 11 11 11 11 11 11 11 11 1	96 77 02 96 71	33 60 60 40 36 25	33 2 56 5 56 5 36 25 2	56	1 10	4 3 3 10	4 3 3	1		1	27 950 23 950 44 800 48 850 28 850 25 90 17 80	500 4 000 4 000 4 000 4	2 .8 .8 .1	6 9 16 12 9 10 7	60 4 62 4 63 4 78 3 56 3 54 3	0 2 2 0	

Table 2.—CHARACTERISTICS OF HOUSING UNITS, BY BLOCKS: 1960—Con.

				All housir	ng units	by condit	ion and p	lumbing					Оссі	pied hou	sing units			
Blocks	Total			Sound			Deterio				Ow	ner occupie	ed	Ren	ter occup	ied		1.01
within census tracts	popu- lation	Total	Total	With all plumb- ing facil- ities	Lack- ing some or all facil- ities	Total	With all plumb- ing facil- ities	Lack some facili With flush toilet	or all	Dilap- idated	Total	Average value (dollars)	Aver- age num- ber of rooms	Total	Average con- tract rent (dollars)	Aver- age num- ber of rooms	Occu- pied by non- white	or more per- sons per room
38 39 40 41 42 43 44	77 88 76 97 113 130 131 129	27 27 26 30 27 37 46 32	27 27 24 26 22 29 29	26 27 23 21 22 27 25	1	24 5 8 15	2 2 5 1 5 7	2 2 6 10 8	1	2	20 21 18 18 23 22 21	9000 8000 8500 9000 7500 8000 7500	2 93 3 6 2 2 6 5 5 5 5 5 5 5 5 5 5 5 5 5 5 5 5 5 5 5	7 6 8 12 2 14 23	63 51 62 47 43	3.3 4.1 3.8 3.7 3.7	13 20 36 43 29	1 1 1 7 9 8
413 2 3 5 6 9	*2702 172 187 160 166 151 **113 177 *135 *205	778 423 435 57 58 52 55 42 45	222 14 15 30 1 7 5 2	205 13 14 26 1 7 5 2	17	511 28 20 13 56 44 26 53 44 44	357 18 8 10 29 40 19 35 32 35	153 10 12 3 7 4 7 18 10 9	1	45 8 14 1	372 23 32 17 22 28 11 20 28 28	6000 6000 5000 6500 6000 7000 8000 6500	95555455555555555555555555555555555555	354 16 9 38 14 23 21 32 11	49 52 53 83 56 60 49	3.8 3.0 3.4 4.2 3.5 5.0 3.7 4.0	317 38 38 47 22 1	161 10 14 13 13 8 3 7 7
10 11 12 13 14 15 16 17 18	96 261 115 122 227 172 90 85 43 25	32 33 35 60 57 30 30 20	11 28 14 16 23 35 10 10	10 25 14 15 20 33 10	13 20 20	15 34 15 19 30 20 20 20 20	9 25 14 17 15 15 15 15	6825 1225 7779	1	6 1 4 7 2	12 41 25 16 20 18 19 10	6500 6000 6000 6500 6500 5500 5500	555455545 55545554555455545554555455545	15 20 4 15 35 29 8 19 18	51 57 58 54 48 51	4.0 3.7 3.5 4.5 4.1 2.6	19 56 16 11 29 19	8 17 5 7 18 8 3
414 2 3 4 5 6 7	*2905 4 37 85 *119 **163 140 48 39 36	950 1 10 23 40 39 36 12 10	835 7 17 17 32 21 12 2 9	784 7 17 32 21 12 2 9	51	9 · 2 5 8 15 1 8 1 · • • • • • • • • • • • • • • • • • •	81 5 8 15 21 8	17		17 1 1 1 3 3 2	604 8 20 28 25 11 9	9500 6000 8000 8500 7000 7000 7000	5.7 4.8 5.6 5.6 5.8 5.8 5.8	328 ••• 2 3 12 13 9 1	59 67 59	5.2	***	66 *** 35 5 10 2 2
10 11 12 13 14 16 17 18	79 148 161 59 85 222 157 195 198 *193	25 47 53 28 65 57 68 70	20 45 53 20 27 61 56 62 55 70	25 430 52 52 55 55 45 46	4 2 2 6 12	5 2 1 1 3 13	5 2 1 1 1	3		3	20 45 47 19 13 32 30 35 36	8500 8500 9500 9500 8500 10000 8500 9000 9500	5.5 5.4 5.4 5.5 5.6 5.6 5.8	5 2 6 1 14 30 25 28 32 41	67 64 66 67 63	5.0 3.7 4.7 4.6 3.8 3.5		2 2 3 3 3 6 5 2
20 21 22 23 24 25	201 23 92 107 169 145	76 10 34 28 60 57	28	64 10 34 28 60 43	12	11		8	• • • •	•••	32 6 27 25 45 26	12500 12000 11500 11500	5.8 5.7 5.9 6.2 5.8 5.8	42 4 7 3 15 27	73	3.4	•••	2 1 3
415 4 5 6 9 10	**3888 89: 27 115 113 101 137 **94 47	619 34 13 42 38 34 51 30 19	7 ••• 8 2 5 35 25	309 4 *** 8 2 5 32 21 12	31 3 3 4 2	5	3 4	7 1 3 2	• • •	1	13 6 21 20 28 17	5500 4500 6500 6500 7500 9000 10500	5.1 5.6 5.6 5.9 4.9	14 17 5 34 12	56 48 7 63 63 7 63	3.3 3.9 4.2 4.8 3.2 2.7		6
12 13 14 15 16 17 18 20	44 147 133 122 108 78 70 75 56 **2087	17 522 52 49 31 22 16 18 21 9	41 47 43 18 12 3 5	17 38 46 36 16 10 3 5		6 13 12 8	3 8 6 9 10 6	3 2 4 1 2	1	:::	33 38 26 20 15 10 15	7500 8000 5500 5500 5000 6000	5.3 5.2 4.7 5.1 4.5 4.2 5.2 5.1	113 222 9 5 6	5 67 5 55 6 49 6 49 6 49	9 4.5 7 4.6 3.5 3.5 3.9 4.7 3.8		346667421
22 23 24 25	100 65 33 12	25 15 12 4	9 8 3	8 7 2	1 1	6 	3	1	1 3	3	10	5000 4000	4.2	1 4	3	: :::		6 2
416 2 3	*1790 107 119 122	574 35 40 33	35 40	469 34 40 29	46 1 •••	55	33			4	24 26	9000 8500	5.8 5.3	11	[54	3.7 6 3.6	7	2

Indianapolis, Ind.

Table 2.—CHARACTERISTICS OF HOUSING UNITS, BY BLOCKS: 1960—Con.

				All housir	g units	by condit	la bna noi	umbing					Ocen	pied hou	sing units			
				Sound	-		Deterio				Ow	ner occupi		·	ter occup	<u> </u>		
Blocks within census tracts	Total popu- lation	Total	Total	With all plumb- ing facil- ities	Lack- ing some or all facil- ities	Total	With all plumbing facilities	Lack some of facili With flush toilet	or all	Dilap- idated	Total	Average value (dollars)	Average number of rooms	Total	Average con- tract rent (dollars)	Average number of rooms	Occu- pied by non- white	1.01 or more per- sons per room
\$ 5 7 8 9 10 11 12	77 115: 417 51 89 118 155 151 138 *131	28 36 137 21 36 35 38 48 42	43 48	19 31 23 19 32 45	1 3 1	17 2 3 9 17 2	2 7 8	2.92		1	21 21 68 10 16 22 17 23 36	9000 8000 7000 9500 8000 7500 7000 7000	5.0 5.1 5.1 4.8 5.5 4.8 5.5		56 59 64 69 53 54	4.1 4.7 3.7 4.5	:::	1 7 20 1 2 7 12 9 2 5
417 1 2 3 4 5 6 7	2395 131 401 123 168 173 166 11 28	786 47 130 44 58 54 51 20	45 129 41 55 53 48	44 127 40 51 47 45	1 2 1 4 6 3	3	1 1 3	3	2	1	29 107 36 41 47 37	9500 9000 8000 8500 7500 7500	4.6 5.1 4.8 4.9 4.9 4.5 4.7	14	69 63 58 57 7 65	3.6 4.5 4.5 3.9 4.0 3.6	1	6 14 4 2 4 8
12 13 14 15 16 17 18 19 20	40 72 24 92 67 112 51	24 12 28 8 24 27 36	12 25 23 26 34	23 12 28 8 23 26 33	1	1 1 1	1	1		4 4 4 4 4 4 4 4 4 4 4 4 4 4 4 4 4 4 4 4	25 25 20 21 21 28 12 17	6500 11500 8500 10500 8000 8500 8500	4.6 5.3 4.7 5.2 5.6 5.0 5.0 5.0 5.0 5.0 5.0 5.0 5.0 5.0 5.0		1 66 65 65 65 65 65 65 65 65 65 65 65 65	5.2		2 1 2 1
22 23 24 25 26 27	105 60	36 36 20	36 35 20	36 35 20		1			• • •		29 26 13	9000 10000 10500	5 4 9 5 5 2 5 6 6 4 9		7 62 8 64 7 7 2 •••	2 4.6 9 4.6		
421 l				::	,				:::									
426 · · · · · · · · · · · · · · · · · · ·	*178 120 87 113 108 85 76	5 39 3 39 4 40 5 30 5 30	63 35 35 4 45 36 5 3 5 3 5 3 5 3 5 3 5 3 5 3 5 3 5 3	2 59 3 36 7 30 2 41 0 28	3		7 4 2 1 2 1 2 1	3 1 1			21	2 800 3 900 4 1000 5 800 6 950 0 850	5.3 5.5 5.6 5.6 5.6 5.6 5.6 6.6	5 2 1 1 2 2 7 2 1 1 1 1 2 1	3 5 2 6 3 5 7 6 3 6	6 4. 3. 3. 3. 3. 3. 4. 4.	5 6 6 6 6 6 6 6 6 6 6 6 6 6 6 6 6 6 6 6	3 3 1 2 7 4 1
10.00 11.00 13.00 14.00 15.00 16.00 17.00 18.00	35 55 55 55 55 64 56	3 1: 3 1: 5 1: 6 2: 7 2:	3 1 2 1 3 1 5 1 6 1	5 1 1 1 1 1 1 1 1 1 1 1 1 1 1 1 1 1 1 1	3 3 3 3 3 3 3 3 3 3 3 3 3 3 3 3 3 3 3 3	3	2 2 2				1. 1.	6 550 4 650	5 5 5 5 5 5 5 5 5 5 5 5 6 6 7 8 8 9	5 5 9 9 9 8 8	1 2 6 6 6 4 9 5 1 5 5	2 3. 4 4. 0 4.	3	1 1 3
21: 22: 23: 24: 25: 26: 27: 28: 29:	50 111 60 50 77 77 60 140	2 3 3 8 2 8 1 8 2 1 8 1 6 3 3 6 3 3 6 3 3 6 3 3 6 3 3 6 3 6 3	7 1 6 2 2 2 8 1 2 2 8 1 9 1	7 16 9 26 2 2 8 11 2 2 7 1 7 11 3 2	6 1 5 2 7 7	1	6	3			1 2 1 1 1 1 1 1 2 2 2	4 550 3 650 0 650 1 600 2 700	5 · 4 · 5 · 6 · 6 · 6 · 6 · 6 · 6 · 6 · 6 · 6	3 6 6 3 9 5	5 4 7 5 4 6 6 5 7 6	4 4 4 4 4 4 4 4 4 4 4 4 4 4 4 4 4 4 4	0 0 1 5 7 3 2 7	2 2 4 6 3
31 32 34 35 36 37 38 40 41	8 8 6 8 7 6 5 5 5	2 2 1 2 1 6 1 1 8 1 1 1 9 1 1	4 2 9 2 8 1 8 1 9 1 1 9 1	4 2: 0 2: 5 1. 6 1. 8 1.	0 2 8 3 5 4 4	22	3	2		14	4 2 5 1 3 1 1 1 1 2 3 1	2 550 1 750 2 700 3 650 6 600 3 650 4 650 9 500 2 350	00 4. 00 4. 00 4. 00 4. 00 4. 00 4.	8 9 8 4 2 4 4 2	12 4 7 5 2 3 4 4	3	4 3 7 6	3 44 3 3 E 7 7 4 7 7 7 7 7 7 7 7 7 7 7 7 7 7 7 7
42 43 44 45	5	5 2 3 1 7 2	2 2 2 1 0 2	0 1	5 1	5 5	4 2 2 		· · ·	• •	1	5 400 4 400 9 450 6 800	00 4.	1 2	4	13 3	7	6

Table 2.—CHARACTERISTICS OF HOUSING UNITS, BY BLOCKS: 1960—Con.

				All housi	ng units	by condit	on and pl	umbing					C	ccopied	housi	ng units	and Floring Total		
n]		Sound			Deterio	rating		,		wner occu	pied		Rent	er occupi	ed		1.01
Blocks within census tracts	Total popu- lation	Total	Total	With all plumb- ing facil- ities	Lack- ing some or all (acil- ities	Total	With all plumb- ing facil- ities	Lack some facil With flush toilet	or all	Dilap- idated	Total	Averag value (dollars	be	Tot	tal	Average con- tract rent (dollars)	Average number of rooms	Occu- pied by non- white	or more per- sons per room
47 48 49 50 51 52 54 55	74 76 53 117 99 102 118 136 117	24 25 20 39 37 37 45 37 18	32	31 37	1 2 4	1 7287 45 657	1 228 1255	1 22 2 2 1 4	0 0 0 0 0 0 0 0 0 0 0 0 0 0 0 0 0 0		2 2 2 2	80 80 85 85 80 85 80 75 75 90 80 75	00 4 00 4 00 4 00 4 00 4 00 5	.8 .7 .4 .9 .8 .9 .8 .9	4 3 6 13 6 11 14 17 9 8	84 59 54 65 66 62 59		• • •	1 21 5 4 3 3 4 2 1
57 58 59 60 61 62	*229 27 21 75 114 112	68 10 7 23 41 39	9 7 21 39	9 7 16 29	5 10		1	2	• • •		2	7 105 4 • 9 60 7 65	00 4	.7	17 2 2 12 12 16	58 61 50 63		2	1 **
427 2 3 4 6 7 8 9	1868 101 187 70 4 8 2 80 161	21	31	27	4	5 23 10	7 4 14	70 1 8 3		••	1 1 2 1 1 1 1 1 1 1 1 1 1 1 1 1 1 1 1 1	5 65 6 60 6 60 6 60 6 60	00 500	5.0	193 18 18 3 10 17 21	60 65 69 	3.4		2 12 2 7 10 8
11 12 13 14 15 16 17 18	59 91 70 44 52 66 60	20 11 20 11 30 20 20 20 20 20 20 20 20 20 20 20 20 20	1 1	5 14 5 5 5 0 10 7 1	1 1 1 1 1 1 1 1 1 1 1 1 1 1 1 1 1 1 1	12 10 11 11 12	8 6 6 8 9 8	2 2 2 2 2 2 2 2 2 2 2 2 2 2 2 2 2 2 2 2		1	1 1 1 1	3 65 7 70 2 60 9 75 4 70 15 70	500 500 500 500 500 500	4.6 5.4 5.9 4.8 6.2 4.9 4.5 5.7	5 10 5 7 8 5 16 9	55 50 48 72 64 85	3.6 3.6 3.6 3.6 3.6 3.6 3.6 3.6 3.6 3.6	1	7 4 2 1 1 12 2 1 3
21 22 23 25 26 27 28	111 6' 2:	1 1 1 2 2 2 1 2 1 2 1 1 2 1 1 1 1 1 1 1	1 8 7 7	50 00 00 00 00 00 00 00 00 00 00 00 00 0	93156	1	5 2 1 1 7 1 1 5 2		1 1 1 2 2	2 2 2 3	3 2 5 6 2 7	8 5 5 23 6 12 5 4	500	5.0 4.9 3.8 4.8 4.3	7 3 2 3 4 2 5	3	5 3.	2	1 10 6 1 2
501 9 13 14 15 17 18	19 14 8 9	2 5 7 1 7 7 5 8	7 1 2 5 5 5 5 5 5 5 5 5 5 5 5 5 5 5 5 5 5	7 3 5 5 1 7	7		9715	8 3	4	1		4 26 10 36 11 17 7 12 6 7 6 30 6	500 500 500 500 500 500 500	5.3 4.7 5.1 4.5 5.3 4.7 4.9 5.2	309 1 37 8 10 10	7 6 9 6 8 5 0 4	9 3. 9 4. 5 3.	6 0 8 8	1
21 22 23 25 26 27 28 29	11 P	8 8 7 9 12 17 35	28 32 16 20 16 24 30	22 30 16 20 16 20 30	37 21 30 15 17 15 20 •	1 3	6 2	3	1		1	16 10 13 10 16 11 14 11 15 15 15 16 40	500 500 500 500 500 500 500 500 5000	5.7 4.8 4.8 7.3 5.9 6.2 5.1 5.1 5.1	1	1 6 5 5 6 1 9 9 7	73 4. 55 2. 51 3 53 3 56 3	0	36 624 331 331 331 331 331 331 331 331 331 33
31 32 33 35 36 37 38 39 40	***	30 21 32 4	12 4 11 2 10 17	12 7 8 16 25 28	7 .	2 3 4 2]	2	2			8 6 8 5 16 25	5500 3000 4000 5500 8500 8500 8500	5.6 5.1 4.3 5.4 8.2 5.4 5.0		2	58 58 69 4	.8 .2	32 9 11 10 16 22 29 23
42. 43. 44. 45.	9 d 5 d	20 45 66 56 35	29 17 23 16 12		16 21 16	1 2					• • • •	10 1 13 15 1	9000 0000 8500 1000	5.3 5.3 5.3	• •	6 9	63 3 71 4	1.2 3.3 1.7	27 10 13 12 7
502 2. 3. 4.	**	66 2 23 26 28	207 9 13	206 2 13 11	12	1 .	•••	:: :				8 3	8500 5000 6000 5000	6.0 9.3 8.9 8.9		1 4			132 2

Table 2.—CHARACTERISTICS OF HOUSING UNITS, BY BLOCKS: 1960—Con.

Т				All bour	no priite	by candit	ion and pl	umbino						Occupio	ed hous	ing units	 		
				Sound	ng units	condit	Deterio		η		0	wner oc	cupied		Rent	ter occup	ed		1.01
Blocks within census tracts	Total popu- lation	Total	Total	With all plumb- ing facil- ities	Lack- ing some or all facil- ities	Total	With all plumb- ing facil- ities	Lack some (facili With flush toilet	or all	Dilap- idated	Tatal	Aver vali (doll	age ni ue h ars)	ver- ge um- oer of oms	Total	Avorage con- tract rent (dollars)	Average number of rooms	Occu- pied by non- white	or more per- sons per room
5 8 9 10 11	143 86 86 190 28	27 17 35 50	50	10 24 17 34 50	1	• • •	1	•••	• • •	u 40	1 2	5 20 5 20	5000 9000 2500 0000 0000	7.7 5.1 4.5 5.7 5.1 5.2	11 9 16 12	64 86 7E 71		14	12
503 2 3 4 5 6 7 8	1 1 56:	2 306 3 51 3 385 2 66 4 32 4 36	305 51 383 64 41 58 38	298 5 386 4 5 33	2 2 2 1		2	1				51 2: 16 1: 18 1: 27 1: 20 1: 5 1: 11 26 1:	2500 9000 3000 4500 2500 0500 9000 1000 8500	5.4.4 5.9 5.9 6.4 5.9 6.4 5.9 6.4 5.9	1544 266 35 357 35 22 50 26	10: 9: 11: 5: 7: 2: 10: 7: 6: 7:	3.4 3.4 3.4 2.9 5. 4. 7 7 9 4. 8	1 30 1 30 7 1 3 3	1 2 19 3 3 4 4 5 7 4 4
10 11 12 13 14 15 16 17	11 14 6 10 12 16 16 *14	8 39 0 86 9 24 1 33 5 3 1 4 4 4 6 5 2 11	5 35 6 85 22 2 29 8 36 7 47 2 47 4 50	3 8 2 2 2 3 4 4 5 7	2 2 2 2 2 2 2 2 2 2 2 2 2 2 2 2 2 2 2 2	3 3	1 1 1 1 1 1 1 1 1 1 1 1 1 1 1 1 1 1 1 1	5	• • •			17 13 15 15 26 1 25 29 21	8500 8500 1000 1000 10500 10500 12500 12500 18000	5.7 4.8 4.8 5.7 5.8 6.9 4.8	12 6: 1: 1: 2: 1: 3: 10 17	7 7 6 6 6 6 6 6 6 6 6 6 6 6 6 6 6 6 6 6	9 3. 4. 5. 7 3. 8 4. 9 4. 9 4. 9 4.	0 1 2 3 4 3 9 5 8 7 9 2 4 3 4 3 4 3 4 3 4 3 4 3 4 3 4 3 4 3 4	2 3 7 5 1 7 5 5 4 2 1 1 2 1
20 • • 21 • • 22 • • 23 • • 25 • • 25 • •	* 16 13 * 19	5 7 34 5 94 5	1 6' 1 4' 4 5	7 4 1 5 6 3	6	•	2 4 3	2 4 3 1 1				14	10000 9500 11000 10500 4500	5.6 6.2 5.6 5.9 5.0	12 4 2 2 1	1 6	18 2. 5 4. 68 4. 71 4. 72 3.	9 . 1	1 3 5 1 19 9 17 2 15 5
504 2 3 5 6 8 9 10		71 2 46 1 27 74 2 11 28 1 51 1	9 2 5 1 7 2 5 0 1 6 1	9 2	7 5 10 10 12		1	1			2	7 12 6 5 5 9	16500 20000 17000 12000 15500 14000 22000 17500	6.6 6.3 6.6 7.5 6.2 7.5 6.2 7.5 7.5 7.5 7.5 7.5 7.5 7.5 7.5 7.5 7.5		22 10 3 16 1	57 5	.9	1
12. 13. 14. 15. 16. 17. 18. 19. 20.	1	43 76 40 15 25 26 44 74	22 45 3 56 10	9 6 5 6 0 3	54 10 13	2	8	:: ::			2	21 9 14 21 24 10 7 18 13	18500 15000 12000 14000 17000 23000 25000 18000 18000	7.0 6.2 5.6 5.8 6.7 7.6 7.9 7.6		13 10 24 32	85 3 97 5 88 4 85 3	.6 .8 .5 .8	
28. 29 30	100	28 26 105 39 51 73 50	54 13 35 16 21 22 16 44	12 29 16	12 · 29 · 16 · 21 · 22 · 16 · 43 · ·		29	29				16 18 12 26 13 21 20 14 23	20000 18000 18000 18500 16500 18000 18000 14000	5.3 6.7 6.2 6.1 6.5	3 7 2 1 1 8 3	35 9 2 1 2	99	3.9	1
33 34 35 36 38 39 40 41	***	113 128 64 113 114 159 181 41 69 190	59 75 33 42 35 61 54 14 22	55 67 32 41 35 60 53 14 22 34	55 67 32 41 35 60 53 14 22		1	8 1 1 1 1 1 1 1 1 1 1 1 1 1 1 1 1 1 1 1	• • • • • • • • • • • • • • • • • • • •			15 8 17 28 37 33 9 15	14500 12000 12000 17000 14500 14500 14500 14500	6. 5. 6. 6. 6.	1 6 9 6 4 0 0	17 20 5 6 24	76 94 87 105 89 88 83 90	4.6 5.4 5.1 6.0 6.0	1 00
4: 4: 4: 5:		k114 .	57 27 35 20 18 121	29	34 23 23 29 16 18 118 28	1	30 34 4 6 4 	34 4 6 4				20 14 17 11 6 15 44 14	12000 14500 19500 15500 13000 16500 17500 27000	5. 6. 5. 7. 7. 8.	6 9 5 6 0 4	40 41 10 22 12 3 77 15 122		3.5 3.7 5.7 5.7 4.2 4.0	1 4 3
	1	3907 1 66	253 12 25	219 24	213	6	31	30	1		3	919 22	12000 13500		9 B	307 2	83	3.9	129 1

Table 2.—CHARACTERISTICS OF HOUSING UNITS, BY BLOCKS: 1960—Con.

				All housin	g units i	by condit	ion and pl	umbing					Occu	pied hou	sing units			
ъ.,	Ì			Sound			Deterio	orating			Ow	ner occupie	:d	Ren	ter occupi	led		1.01
Blocks within census tracts	Total popu- lation	Total	Total	With all plumb- ing facil- ities	l.ack- ing some or all facil- ities	Total	With all plumb- ing facil- ities	Lack some facil With flush toilet	or all	Dilap- idated	Total	Average value (dollars)	Average num- ber of rooms	Total	Average con- tract rent (dollars)	Average number of rooms	Occu- pied by non- white	or more per- sons per room
2*** 3*** 4*** 5*** 6*** 9*** 10***	66 82 69 64 40 58 113 105 95	4 050 2 50 2 50 2 50 2 50 2 50 2 50 2 50	22 29 25 21 15 22 41 43 34	22 29 25 21 13 22 43 43 35	2	2	2		•••		18 27 24 21 12 16 28 22 27	12000 11500	5.00 5.40 5.55 5.40 5.40 5.40 5.40 5.40	5 3 1 1 3 4 13 20 8	73 81	4.4 3.5 3.3 3.5 3.5	 	••
12 13 14 16 17 18 20 21	20 24 19 10 62 63 283 200 66 58	5 8 5 4 16 18 84 63 25	15 17 81 62 24	58 8 15 17 81 62 24 20		1 3	1 1 3	1	•••	1	44 6 11 13 66 48 16	10000 11500	4.2 4.7 5.1 4.8 4.9 5.0	9	71 78 78	3.9 3.7	2 9 6 12 3	
23 24 25 26 27 28 29 31 32	59 61 65 57 55 56 102 132 80	19 20 19 17 18 21 34 37 24	20 19 17 18 19 34 36 24	19 20 19 17 18 19 34 36 24		2	2		0 0 0 0 0 0 0 0 0 0 0 0 0 0 0 0 0 0	• • • • • • • • • • • • • • • • • • • •	17 20 18 15 17 3 19 24 23	14000 16000 13500 15500 13500	5.5	1 2 1 18 14 13	71 75 97	3.2 4.5	•••	- Line Control of the
33 34 35 36 37 40 41 42	71 161 167 114 106 40 79 65 82	12 21 17 21	46 52 29 30 11 19 16 23	24 46 52 29 29 10 18 16 23	1	1 1 1 2 1 1	1	0 0	* * * * * * * * * * * * * * * * * * *	1	18 39 45 15 15 17 13 12	11000 10500 9500 8000 7000 7000 10000	4.7 4.2 4.0 5.0 4.3 4.9	6 13 12 4 7	78 91 138 77 1 75	5.5 4.0 4.2 4.9	19 15 2 12 10	
44 45 47 48 49 50	60 99 64 71 69 103	29 22 25 21 21	27 22 25 25 21 29	20 26 22 25 21 29 24	1	3	2		•••	• • • •	22 18 17 18 19 17	10500 14000 13000 14500	5 • 4	1 2	82 7 75 2 87	4.3 3.6 3.3		
06 2 3 4 5 7 8		1 1 1 1 1 1 1 1 1 1 1 1 1 1 1 1 1 1 1	12 18 17 17 17 18 18 14 14 5 9	17 18 14 5	1	2	2				10 16 14 15 14 5	10500 14000 15000 15000 14000 15000 15000	4.5 4.6 4.9 4.8 5.1 5.4 4.9		2			
10	56 46 46 65 68 51	15 15 15 16 16 16 2	24 19 15 17 17 17 19 19 11	19 15 16 17 19 21	1	1	1	•••	:::		12	18500 20000 20000 19000 19000 19000 19500	5.5 5.9 6.1 5.5 6.1 7.0		3	7 3-8		
23 25 29 30 31 32 33	40 52 65 46 93 38	20 20 11 11 11 11 11 11 11 11 11 11 11 11 11	12 7 17 120 20 20 17 19 19 11	12 17 20 20 17 19		• • •		•••			120	11500 14500 15000 15000 15000 16500 16500 16500	4.5 5.6 5.1 5.1 5.1 5.1		2			
36 · · · · 37 · · · · 38 · · · · 39 · · · · 41 · · · · 42 · · · · 43 · · · · 44 · · · · 44 · · · ·	73 53 23 59 69 75	20 10 10 20 20 20 20 20 20 20 20 20 20 20 20 20	19 16 16 19 19 12 12 12 12 12 13	19 16 8 18 21 22 20	1						1:	15000 15000 15000 15000 15000 15000 15000	5.3 5.0 5.0 5.0 5.0 5.0 5.0 5.0	7	2			

Table 2.—CHARACTERISTICS OF HOUSING UNITS, BY BLOCKS: 1960—Con.

		T		A	ll housin	a unit-	hy con	lition	and ph	ımbine							Occu	pied ho	using	units			_	
			1		II housin Sound	g units	Dy con-		Deterio			7	-	Ow	vner c	ecupied				ccupie	d		1,01	_
Blocks within census tracts	Total popu- lation	Total			With all plumb- ing facil- ities	Lack- ing some or all facil- ities	Tota	p p	With all lumb- ing facil- ities	Lack some facili With flush toilet	or all	Dila idat	الم	Total	VB	erage lue llars)	Average number of	Total	tre	erage on- act ent	Average number of rooms	Occupied by non-white	or more per- sons per room	ľ
45 46 47 49 50 51 52 54	3	7 2 2 2 2 2 2 2 2 2 2 2 2 2 2 2 2 2 2 2	9 21 20 24 25 16 25 11 16	19 21 20 24 23 16 25 11	19 21 20 24 23 16 25 11 16			• • • • • • • • • • • • • • • • • • • •						18 20 20 24 22 14 23	22	12000 12000 14500 12500 13500 13500 13500 13500	4.8 5.2 4.8 5.4 5.2 5.2 4.9 4.9		1					2 3 1 1 1
55 56 57 58 59 60 62 63 67	1	79 71 59 37 54 59	14 23 25 25 25 26 46 28 21 20	14 23 25 25 26 46 28 25	14 23 25 25 25 26 46 28 25									2: 2: 2: 2: 4: 2: 1	3 4 4 4 4 0 5 7 9	13000 17000 16500 13500 13500 13500 12500 12500 13500	4 • 7 5 • 6 • 6 • 6 • 6 • 6 • 6 • 6 • 6 • 6 •		2112638	85	4.3	5		33 21
68 72 73 74 75 77 78 80		67 74 57	30 25 24 1 22 24 19 21 21	30 25 24 22 24 19 21 24			1					• • • • • • • • • • • • • • • • • • • •		22 22 11 11 22 11	21 23 18 16 21	13500 12500 12000 13000 13500 15000 15000	5. 5.	77116641	1 4 1 1 1 4 1 3					1 3 1 1 2
81 82 83 84 85 86 87 88 89	**	64 85 57 70 71 90 38 63 60	19 24 16 21 23 13 21 17 26	18 24 16 21 23 13 21 15 26	2 1 2 2 2 1 1	1		1		i			1		18 16 16 18 19 18 13 20 14 23	12500 14000 14000 14000 13000 13000 12500 16500	4555554455	9 1 3 0 1 7 8 9 3	5 324 123	93	4	7	• • • • • • • • • • • • • • • • • • • •	1 4
91. 93. 94. 95. 97. 98. 99. 100. 101.		86 115 109 120 115 71 52 59 37	24 38 35 38 34 26 19 12	24 37 35 38 34 26 19 10	3 3 3 3 4 3 2 1 1 1	7 5 8 4 6 9 2	1	1							21 30 32 37 32 41 19	16000 11000 12000 12000 11000 11500 11000 10500	4 4 5 4 4 5 5		2 6 5	7:	3	7	**	v •
1044 105- 106- 107- 108- 109- 110 111 112- 113	11 0 11 0 11 0 11 0 11 0 11 0 11 0	94 *83 92 83 105 146 189 199 172 181	26 22 27 26 33 48 55 48	26 22 23 26 33 46 56 55	23 23 23 23 24 25 25 25 25 25 25 25 25 25 25 25 25 25	23 • 25 • 25 • 25 • 25 • 25 • 25 • 25 •		4		4					24 22 24 21 33 45 48 51 44 41	1700 1650 1750 1750 1450 1400 1400 1400	5 4 5 5 6 6 6 7 7 8 8 8 8 8 8 8 8 8 8 8 8 8 8 8	.0 .1 .7 .8 .6 .8	2 35 5 8 4 3 7		44	0		••
115		133 84 56	39 23 15	3/ 2 1	1 :	21 .		2	1	2			::		36 20 12	1000 1050 1200	100	.7	3 1 3	•	••			••
3	5000 5000 5000 5000 5000 5000 5000 500	3027 358 106 88 76 29 46 43 77 37	884 118 33 28 25 8 16 10 17	1 1 1	5 1 3 8 3 8 3 0	26 22 8 13 10	21	60 3		2 2	6	4	• • • • • • • • • • • • • • • • • • • •		721 89 29 25 25 8 12 9	950 1150 1000 1000 1000 950 1150 1250	00 100	5.0 5.0 5.1 5.0 5.1 5.1	132 26 4 2		82	4.2	90	14
1 1 1 1 1 1	1 3 4 5 6 7 8 9 2	5 2 82 53 66 36 10 19 178 108	2 1 22 17 21 13 3 7 56	2	21	::	2		1	1			:	i	19 16 17 11 5 42 30	105 115 120 110 60 75	00	55.00 55.00 55.00 55.1 55.1 4.9	2 1 3 2 12		59 53	4.5 3.9	1 12	•
1	24	161 245	51 62		44 52	41 45	3 7		7 8	5	2	• • •	١.	2	35 41		500	4.6	18		55	3.8	20	

Table 2.—CHARACTERISTICS OF HOUSING UNITS, BY BLOCKS: 1960—Con.

				All housir	g units l	oy condit	ion and pl	umbing				100	Ocev	pied hou	sing units		2.0	
DI. A.				Sound			Deterio				Ov	vner occupi	ed	Ren	ter occup	ied		1.01
Blocks within census tracts	Total popu- lation	Total	Total	With all plumb- ing facil- ities	Lack- ing some or all facil- ities	Total	.With all plumb- ing (acil- ities	Lack some facili With flush toilet	or all	Dilap- idated	Total	Average value (dollars)	Aver- age num- ber of rooms	Total	Average con- tract rent (dollars)	Aver- age num- ber of rooms	Occu- pied by non- white	more per- sons per room
25 26 27 29 30 31 32	71 2 73 92 112 119 69 81 180 198	19 16 22 31 31 22 26 52	19 16 22 31 31 12 26 51	51		18					16 19 26 26 11 24 42	10000 9000 9000 9500 10000 8500 8500	4.3	2 3 3 4 4 1 2 7 6	79		13	4 · · · 5 5 3 7 5 1 127
35 36	109 96	35 28	28 24	51 58	3	7 4	7		4	:::	27			1	•	:::	7	6 5
508 2 3 7 8 9 10	3305 75 67 113 106 129 51 109 23	29	22 22 38 32 41 16	30 41 16 25	2	63 1 4 3	45	18			2: 3: 3: 2: 1:	12000 12000 11000 11000 1 8500 1 10000 8 8500	5.0 4.5 4.8 5.0 4.5 4.4 4.7	18	64	3.2	12	4 3 4 9 1
16 17 18 20 21 24 25	194 132 171 143 174 93 72	35 36 47 37 2	36 36 37 46 37 46 37 10 10	37 38 31 31 46 22 28	4 5		1 1 1	2			1 2:	7 9000 2 11000 8 10500 3 9000 1 5500 3 7000	4.9 5.3 4.7 4.2 4.2 5.3	2:	2 65 7 55 8 71 4 65 6 5	4 . 5 4 . 5 5 . 6 4 . 6 5 . 7 4	34 44 14	11 5 5 6 6 6 6 6 6 6 6 6 6 6 6 6 6 6 6 6
30 31 32 33 34 35 36 37 38	35 73 215 111 66 91 181 176	2 5 5 2 2 2 5 5 5 5 5 5 5 5 5 5 5 5 5 5	2 1 5 4 7 2 0 1 2 2 4 4 0 4	5 1: 7 44 6 2: 6 1: 2 2: 8 4: 5 4:	2 4	1	7 2 7 7 7 7 7 7 7 7 7 7 7 7 7 7 7 7 7 7	4			1 1 3 2 1	8 850 9 900 9 800 8 750 0 1100 7 1150 1 1100	5 5 5 6 6 6 6 6 6 6 6 6 6 6 6 6 6 6 6 6	5 1 5 1 6 1 1 1 1 1	4 55 55 1 55 57 67 6	5 4.0 6 4.1 7 4.7	1 6 5 2 3 1 1 1 8 1 9 2 2	5 2 4 9 8 8 3
40 41 42 43	6:	B 1 2 1 8 2	1 1 6 1 5 2	9 1 1 1 6 1 5 2 1 1	5		:				2	3 1200 1 1050 8 1000 0 850 9 2200	0 4 • · · · · · · · · · · · · · · · · · ·	5	7 6	в 9 5	3	•1
509 · · · · · · · · · · · · · · · · · · ·	10 12 9 12 11 9	5 6 6 4 3 5 5 5 5 5 5 5 5 5 5 5 5 5 5 5 5 5 5	3 2 6 6 4 7 3 5 5 5 5 5 5 5 5 5 5 5 5 5 5 5 5 5 5	2 6 6 7 3 3 6 9 2 3 5 5 5 5 5 5 5 5 5 5 5 5 5 5 5 5 5 5	1	222	2 5 5	3				18 1200 11 1650 4 1600 1250 13 1250 13 1150 12 1400 15 1500 14 1300	0 6. 0 6. 0 6. 0 6. 7. 7. 5.	7 4 4 5 2 3 3 3 3 3 3 3 3 3 3 3 3 3 3 3 3 3 3	2 • • • • • • • • • • • • • • • • • • •	9 4. 88 5. 7 5. 9 7 4. 9 7 4. 9 1 4.	4 6 4 2 5 4 6 6	2
11 12 14 15 16 17 18 20	8 8 13 15 10 13 19	8 3 3 6 4 4 8 4 8 2 2 4	14 3 122 3 17 4 18 3 13 4 18 4	31 3 35 3 36 4 37 3 41 4 21 8	1 7 7	2	1 1 1 2	3 1 1 1 1 2 2				50 1100 22 1200 20 200 32 1250 22 1050 24 1000 21 1150 117 1100 117 900 24 1050	5 5 6 6 6 6 6 6 6 6 6 6 6 6 6 6 6 6 6 6	5 7 6 4 0 3	9 11 21 10 22 13 8 20 66 29	76 54 73 34	2 5 5 4 -5 -7	•
21 22 25 26 27 28 29 30 31	14 10 12 18 9 11 **7	4 1 1 1 1 1 1 1 1 1 1 1 1 1 1 1 1 1 1 1	57 55 55 52 47 51	14 4 4 56 2 13 4 51 5 52 3 17 47	7 4 6 6 3 1 2 2 7 7 0 0 5 5		1 1	1			• •	22 1100 13 950 17 1055 15 1156 17 1150 11 11 1150 11 124 1100	00 5 00 6 00 5 00 5	8 1 8 5 9	29 15 24 34 20 31 29 22	54 5. 69 4. 74 5. 78 5. 79 5. 75 4. 91 4. 76 5.	·2 ·7 ·4 ·7 ·0 •0	1
510 2 5 4 5	*11 9 14	2 9 8	12 34 52	39 34 50 51	14	1		2				53 1100 15 1000 22 1300 20 1500 11 1200 11 2100	00 5 00 6 00 6	9 5 4	24 9 30 38	78 4 84 5 89 5 86 5	:7	45 1

Table 2.—CHARACTERISTICS OF HOUSING UNITS, BY BLOCKS: 1960—Con.

				All housin	g units l	oy conditi	ion and pl	umbing					Occu	pied hou	sing units			
DI-1-				Sound			Deterio	rating			Ov	ner occupi	ed	Ren	ter occup	ied		1.01
Blocks within census tracts	Total popu- lation	Total	Total	With all plumb- ing facil- ities	Lack- ing some or all facil- ities	Total	With all plumb- ing facil- ities	Lack some of facili With flush toilet	or all	Dilap- idated	Total	Average value (dollars)	Average number of rooms	Total	Average con- tract rent (dollars)	Aver- age num- ber of rooms	Occu- pied by non- white	or more per- sons per room
6 7 8 9 10 12 13 14	205 *192 *166 121 142 149 170 187 *86	65 52 48 38 36 39 48 56 40 50	32 47 49 40	44 40 37 31 31 47 48 40 47	16 5 8 4	5 7 3 1 5 6 1 7 · · · 3	562133177	2 3	***	1	20 24 25 13 23 11 22 21	9500 10500 8000 8500 9500 10000	6.1 6.3 5.7 5.9 5.4 5.9 6.0 5.8	40 27 22 22 24 24 31	57 61 66 72 67 70 62 70	3.9 3.1	52 42 34 25 31 35 44 47	10 77 27 77 5 10 4
16 17 18 19 20 21 22 23 24	148 84 127 131 *150 155 151 78 89	44 27 47 60 43 57 42 28 38	27 45 55 27 56 40 28 37	44 27 45 54 27 56 40 26 37 68	2	2 5 15 2	2 4 15 1 2	1	0 0 0 0 0 0 0 0 0 0 0 0 0 0 0 0 0 0 0		18 28 17 25 23 16	12500 11000 10000 10000 12000 12000 14000	6.6 6.1 5.8 6.5 6.6 6.6 6.8	30 19 6	77 84 72 77 80 107 80	5.0 4.3 5.7 4.6 5.1 5.1 4.7	1 1	1 1 2 2 5 2 3
26 27 28 29 31 32 33	96 193 171	74 93 33 63 47 37	193 126 73 91 28 62 35	125 61 75 25 53 35	•••	2	1 1 2 1 1 12	2 2		• • •	13 35 40 3 14 3 39 3 10	5 18500 5 10500 6 10500 4 8000 4 9500 4 9500 1 11000	7.4 6.0 6.4 6.6 7.3 6.5 6.0 6.2	114 37 41 22 11 22 2	1 134 B 112 7 67 6 67 6 67 6 67 6 68 6 68 6 68 6 68	4.48 4.34 4.5 4.5 4.7 4.7 4.7 5.6 3.6	27 57 73 27 53 44	3 5 11 13 3 4 5
36 37 38 39 40 41 42	100 49 32 34 74	33 20 13 13	30 18 13 8 7	30 15 13 8 24	3	1	2 1 5 5 3		• • •		2	4 9500 9 9500 9 9500 9 9000 2 9000	4.7 4.9 4.4 0 4.9 5.3		9 7. 6 5° 4 • • •	3.7	1:	1
511 2 3 4 5 6 7 8	189 109 108 81 89 85	56 53 33 34 54 55 57 26 36 37	5 5 3 2 3 2 7 2 7 2 8 6 2 9 6 7 3 4	58 31 26 28 29 26	1 1 1 1 1 1 1 1 1 1 1 1 1 1 1 1 1 1 1 1			37	• • • • • • • • • • • • • • • • • • • •		4 2 2 2 1 2	4 1000 9 950 5 1150 2 1050 5 1050	5.3 5.4 5.4 4.9 5.4 5.4 5.4 5.4 5.4	1 1 1 1 1 1 1 1 1 1 1 1 1 1 1 1 1 1 1 1	2 8. 5 7. 5 6. 6 6. 7 6. 7 7	4 4 6 2 4 6 5 3 6 8 4 6 9 4 6 2 4 6	50 50 20 20 20 20 20 20 20 20 20 20 20 20 20	2 2 2 2 2 2 2 2 2 2 2 2 2 2 2 2 2 2 2 2
10 11 12 13 14 15 17 18	13: 210: 110: 110: 12: 14: 10:	1 34 0 4 1 2 1 2 1 3 7 4 7 2	8 26 8 26 8 26 7 3 4 4 8 21	25 25 25 25 36 41 25 36 41	2 3 3 7 3 3 3 3 3 3 3 3 3 3 7		9 9 18 1 18 1 1				. 1 2 2 1 1 1 2 1	8 1000 9 950 5 850 7 950 4 750 6 850 7 700 1 850 850	0 5 6 6 6 6 6 6 6 6 6 6 6 6 6 6 6 6 6 6	7 1 6 2 7 1 8 1 5 2	1 6	05 · 6 8 5 3 · 4 · 5 · 3 · 4 · 6 · 6 · 6 · 6 · 6 · 6 · 6 · 6 · 6	9 4 2 3 5 2 2 3 4 7 2 2	5 5 5 5 5 5 5 5 5 5 5 5 5 5 5 5 5 5 5 5
20 21 22 23 24 25 26 27 28 29	15. 14. 2. 8. *14. 13.	2 3 4 4 7 2 5 4 8 3 1 3	9 2: 3 3: 5 2: 6 3: 6 2: 7 2:	2: 5 3: 4 2: 7 3: 4 2: 8 2:	5	1	6 16 8 11 11 11 11 11 11 11 11 11 11 11 11 1		1			19 1050 19 950 1050 1050 1050 1050 1050 1050 1050 1	5 · 6 · 6 · 6 · 6 · 6 · 6 · 6 · 6 · 6 ·	7 1 1 7 7 7 7 7 7 7 7 7 7 7 7 7 7 7 7 7	7 6 4 6 5 6 16 6 7 6	6 4. 5. 3 3. 8 4. 7 5.	1 3 6 4 0 2 1 4 0 3 2 2 6 3	5 2 5 5 5 5 5 5 5 5 5 5 5 5 5 5 5 5 5 5
30 31 32 33 35 36 37 38	12 10 11 16 16 17 26 ***********************************	1 4 6 3 8 2 3 4 5 4 9 4 2 7 3 5	0 3 3 3 9 2 1 3	5 3: 5 2: 7 2: 9 1: 7 1: 7 1: 7 3:	7 7 7 6 5	2 2 1	7 2 2: 3 1: 9 3:	7 1	66 22 4		3	19 800 22 850 19 1050 19 900 26 1000 20 900 25 1050 24 1100 18 950 23 1050	00 4. 00 5. 00 5. 00 5. 00 6.	7 8 2 5 7 2 0 3	15 6 14 6 10 6 15 5 21 10	54 3. 54 3.	0 3 8 2 8 3 9 4 4 5 8	7 9 4 7 7 1 0 6 6 1 3 2
40 41 42 43 445 46 47 48	**12 **12 6	3 2 3 2 3 3 52 4 66 4	16 1	1 2 6 5 2 1 7 7 7 1 3 3	7	1 1	1 7 8 2 1 9	1	1 1 2 2 2		1 8 1 12	11 950 25 1000 2 1000 11 1050 4 17 900 18 950 19 85	00 5 00 5 00 5	8 6 .5	9 34 19 18 12 28 21	550 4. 555 4. 579 3. 74 4. 54 3. 553 3. 56 4. 63 4.	3 1 9 5 1 1 9 2 1 1 18 3	9 9 10 8 7 7 6 6 5 1 1 1 3

Table 2.—CHARACTERISTICS OF HOUSING UNITS, BY BLOCKS: 1960—Con.

			N.C. MAJ. W. M.	All housir	ng units l	y condit	ion and p	lumbing					Occu	pied hou	sing units	att sage at the sage at		-014245
				Sound				orating			Ow	ner occupi	ed	Ren	ter occup	ied		1.01
Blocks within census tracts	Total popu- lation	Total	Total	With all plumb- ing facil- ities	Lack- ing some or all facil- ities	Total	With all plumb- ing facil- ities	Lack some facili With flush toilet	or all	Dilap- idated	Total	Average value (dollars)	Average number of rooms	Total	Average con- tract rent (dollars)	Average number of rooms	Occu- pied by non- white	or more per- sons per room
49	29	9	9	9	•••		•••	•••	•••	•••	2	•••	•••	7	68	4.3	8	ì
512 2 3 4 5 6 7 8	*5933 76 *211 109 112 198 202 146 35 40	1662 24 60 32 33 53 49 40 11	1308 21 55 25 25 25 27 29 5	1146 19 55 25 20 37 22 24 8	162 2 1 5 16 5	330 3 7 7 21 14 2	255 3 3 6 4 18 13 2	69 13 3	6	24 1 1 2	982 13 25 17 19 29 21 28 10	7500 10000 10000 7000 8500 8000 7000 8000 6500	5.666 5.87 5.85 5.85 5.85 5.84 5.85	632 9 35 15 13 22 27 12	53 57 58 59	4.5 4.4 4.3 3.4 4.4	1517 21 53 30 30 49 32 36 8	293 4 6 5 7 16 16 5 2
10 12 13 14 15 16 17	144 200 152 **188 153 150 95 67 89	39 41 43 41 40 43 31 27 27	37 29 26 26	36 34 27 36 29 26		26 14 1 12 6 2 1 1	1		0 0 0 0 0 0 0 0 0 0 0 0 0 0 0 0 0 0 0	1 5	25 27 21 25 28 23 15 15	10500 8000 11500 9500	6.2 5.9 5.5 6.1 6.0 5.1 5.7 5.5		55 56 51 131 81 67	3-8 4-6 4-8 4-2 4-7 4-4 5-7 4-3 5-2	35 35 39 39 42 31 26 27	3 3 10
20 · · · 21 · · · · 22 · · · · 23 · · · · 25 · · · · 27 · · · · 28 · · · · 29 · · · · 30 · · · ·	162 121 145 75 145 112 115 109 4	32	26 16 20 29 26 30 21	22 15 16 23 19 30 21	1 4 6 7	1 20 3 10 9 2 10	2 7 6 2 7	3		3	15 17 12 26 26	7000 7500 7000 6500 8500 7500	6.1 5.8 4.7 4.9 5.1 5.6	10	56 4 57 55	4 - 6 4 - 6 4 - 6 4 - 6 4 - 6 4 - 6 4 - 6	25 31 14 35 29 32 26	7 6 4 8 6 6 4
31 32 33 35 36 37 38 40	97 17 48 134 56 120 202 **149 169 *134	144 42 14 36 60 32	5 14 2 22 4 11 29 4 22 7 40	21 21 22 23 27 27 27 27 27	1 2 6 17 3	14 10 10	16	2 2 2 10	• • •	2	23 21 23 33	8500 6500 9000 7500 7500 7500	2.2 5.3 5.1 5.9 5.8 5.8 5.2 6.2	1:	5 5 5 5 5 5 5 5 5 5 5 5 5 5 5 5 5 5 5	2 4.2 1 4.3 4 4.3 6 3.4 6 4.3	14 36 14 36 4 5 4 5 4 5 4 5 4	1 5 5 7 16 8 9
41 42 43 44 45 46 47 48 49	161 *111 148 **66 12 40 157 88 87	33 46 20 13 52 53 53	3 20 31 31 32 41 35 31 31 32 31 32 31 32 31 32 31 32 32 32 32 32 32 32 32 32 32 32 32 32	1 1 2 7 1 2 7 1 2 7 1 2 2 1 2 1 2 1 2 1	5 4 7 7 5 5 5 6 6 6 6 6 6 6 6 6 6 6 6 6 6 6	13 12 2 4 10	1 1	1 3 3 4 4 4 4 4 4 4 4 4 4 4 4 4 4 4 4 4			20 2: 1 2: 2:	6500 7500 6000 7500 77000 7500 7500	5.3 6.0 5.1 5.2 5.2 5.4	2 2	2 4 5 5 6 · · · · · · · · · · · · · · · · ·	9 4.1	3 3 4 7 1 1 1 4 2 3 6 3	5 5 5 5 5 7 10 5 5 5 5 5 5 5 5 5 5 5 5 5 5 5 5 5 5
51 52			6 2°					1			2	550		1		7 4.		
513 2 3 4 5 6 7	7: 3: 14: 14: 14: 16: 7:	1 2 1 1 5 1 5 3 1 5 5 2	2 2 4 1 1 4 8 1 5 1 2 1	2 1 4 1: 5 2: 5 1: 9 1: 7 1:	7 5 3 3 8 17 5 · · ·	33	5 36 2 5 1	7 1	3	2	1 1 2 2 2 3 1 1	750 8 600 6 750 2 600 500	5.0 5.5 5.5 5.5 4.6 5.5	1 3 5 1 1 5 1 1 5 1 1 1 1 1 1 1 1 1 1 1	3 5 42 4 8 5 1 7 1 5 5 2	7 3. 1 3. 9 4. 14 3. 10 1.	7 2 1 5 5 8 0 5 4 2 2 · · · · · · · · · · · · · · · · ·	2 3 2 6 8 7 7 13 1 5 1 4 4
10 11 12 13 14 15 17 18	196 **11' 10' 15' 96' 20' 11' *21'	5 7 1 1 7 5 5 5 5 5 5 5 5 5 5 5 5 5 5 5	2 3 8 5 4 • 4	1 3 4 2 2 2 2 2 2 3 6	0 13 0 15 5 8 8 14	4 4 5 5 5 5 5 5 5 5 5 5 5 5 5 5 5 5 5 5	5 3	1 1 1 1 1 1 1 1 1 1 1 1 1 1 1 1 1 1 1 1		1	1 2 5 ·-	5 600 6 500 0 550 2 450 5 1050 0 600	0 5. 0 4. 0 5. 0 5. 0 5. 0 5.	4 2 1 1 4 3 5 1 8 3	4 L 66 5 5 L 7 5 5 L	18 3 - 19 3 - 16 4 4 - 19 3 - 17 4 - 18 4 - 19 3 - 18 4 - 19 3 - 18 4 - 19 3 - 18 4 - 19 3 - 18 4 - 19 3 - 18 4 -	9 5 4 1 5 5 5 6 6 6 6 6 6 6 6 6 6 6 6 6 6 6 6	9 21 7 10 2 3 5 2 4 6 4 2 3 3 5 20 6 11
514 1 2 5 6 7 8 9 10	6. 8 12 14. *14 • *14 • 5	2 2 2 2 5 5 6 4 8 1 1 2	7 1 7 2 7 3 8 5 3 3 7 1 2 2	4 1 5 3 8 5 9 3 7 1 0 2	4 2 6 7	1	362	5 1	7 1		2 2 3 1 1 1 2 3	5 950 67 1050 7 950 3 1050 22 900 4 1000 8 750 0 850 9 1000	5. 6. 6. 5. 6. 5. 6. 6. 6. 6. 6. 7. 7. 7. 7. 7. 7. 7. 7. 7. 7. 7. 7. 7.	7 1 5 1 5 7 1 2 3	8 8 0 2 9 3 2	57 4. 55 3. 50 3. 50 4. 53 4. 55 4.	4 22 25 25 24 4 1 1 2 2 2 2 2 2 2 2 2 2 2 2 2 2 2	10 127 14 2 15 4 15 37 16 2 16 2 16 2 17 37 18 3

Table 2.—CHARACTERISTICS OF HOUSING UNITS, BY BLOCKS; 1960—Con.

							,											bernettett.
ĺ				All housir	ng units	by condit	ion and p	lumbing	-				Occu	pied hou	sing units			
				Sound			Deterio	orating			Ov	ner occupi	ed	Ren	ter occup	ied		1.01
Blocks within census tracts	Total popu- lation	Total	Total	With all plumb- ing facil-	Lack- ing some or all facil-	Total	With all plumb- ing facil-	Some facility With flush	or all	Dilap- idated	Total	Average value (dollars)	Aver- age num- ber of	Total	Average con- tract rent (dollars)	Aver- age num- ber of	Occu- pied by non- white	or more per- sons per room
				ities	ities		ities	toilet	toilet				rooms			rooms		100111
12 15 21 22 23 24 25 26	159 80 98 79 60 58 37 52 64	58 29 38 31 24 21 23 25	53 335 29 24 20 18 21 21	50 23 33 26 22 19 18 21 20		5632	3 4 3 1 1 2 3	2 2 1			33 13 11 13 15 11 13	10000		25 15 27 17 8 9 6	58 72 58 60	4.8 4.4 5.7 3.2 5.1	58 28 38 30 23 20 19 22 25 4	2 2 2 1 1 1 1 1 1 1
33 36 37 38 39 41 43 44	645 **95 129 72 101 90 119 80 131	38	26 32 32 28 41	27 23 25 32 18 28	2 2 2 3 7 10	1 6 		 2 3	0 0 0 0 0 0 0 0 0 0 0 0 0 0 0 0 0 0	2	20 15 16 18 26 21 10	10500 12000 10000 9500 9500 9000 10500	5.5 5.5 5.3 5.6 5.3 5.0 5.1 4.7	14 12 12	58 50 59 38 58 40	3.9 4.6 4.3 3.3 4.0 4.5 4.1	36 30 30 32 38 28 43	3 6 1 7 2 4 3
46 50 51 52 53 54 55	127 *126	38 45 62 39	25 25 39 46 38	23 23 39 46 38	2 2		7 5 13	3	0 0 0 0 0 0 0 0 0 0 0 0 0 0 0	5	1 12 1 12 27	9500 10500 11000 7500 8500	6.0 6.1 5.7 5.3 5.3	2: 2: 3: 3:	56 56 56 56 56 56 56 56	4.5 4.4 3.8 3.4 4.4	40 41 35 44 58	7 5 6 4 11 2
515 2 3 4 5 6 7	146 35 *122 136	12 56 46 44 37 9	27 1 34 31 30 33 9	27 1 31 31 30 32 9	3	25 11 22 15 14 4	16 11 18 15 14 4	9 4 1			20	9500 7 10000 7 12500 8 10000 8 15500 2 17000	5.9 5.9 5.1 6.4 6.1 6.2	20 20 20 1	6 62 70 70 70 70 70 70 70 70 70 70 70 70 70	4.7 3.5 5.7 7.7 7.8 7.7 7.8 7.8 7.8 7.8 7.8 7.8 7	7 • • • • • • • • • • • • • • • • • • •	1 2 2 1 1
10, 11, 12, 13, 14, 16, 17, 18,	107 195 71 106 148 167 176	35 60 30 48 62 50 72	26 30 18 38 52 34 52	18 26 18 38 45 34	7	28 12 10 10 15 20	26 10 8 10 14 20	22 22 1		: ::	2 1 2 1 1 1 1 1 1 1 1 1 1 1 1 1 1 1 1 1	11000 11500 11000 9 10500 5 11500 4 10500 9 1050	5.6	2 4 2 2 4 3 3 1 4 1	1 60 5 100 6 8 5 7 7 7 4 7: 5 6 7	3.0 5.4.0 1.5.2 7.4.0 2.5.2 5.3 5.6 5.6	50 50	12
24 25 26 27 28 29 31 33	*235 *180 **192 **192	5 123 5 123 5 60 5 37 9 58	54 123 51 57 30 58	53 122 51 57 30	1	2	3 3	3			1 2 1	800 6 1550	5 · · · · · · · · · · · · · · · · · · ·	5 7 7 3 5 8 2 •	2 7 5 8 5 6 8 5 0 6 5 26	9 4.0 5 3.0 8 3.0 5 3.0	0 3 1 7 4 7 4 1	1 2 5 5 5 5 5 6 6 6 6 6 6 6 6 6 6 6 6 6 6
516	264 177 137 **116 **116 **189 **173	1 123 7 90 6 45 5 36 5 36 5 108	123 76 144 144 153 153	5 100 72 1 36 1 37 2 6	23 33 67 77 77 78 78 78 78 78 78 78 78 78 78 78	20	1 13 5 13 5 2 6 2 7 65	3 3 3 4 5 1 1 1 1		1	1 1 1 1 1 2 6	5 1000 2 1050 8 1000	5. 5. 6. 5. 6. 6. 6. 6.	4 7 8 5 5 3 5 4 5 7 7	5 6 7 7 7 5 6 6 5 6 6	6 3. 2 3. 1 3. 1 3. 5 3. 3 3.	3 3	1 1 1 1 1 1 1 1 1 1 1 1 1 1 1 1 1 1 1 1
10., 11., 12., 13., 14., 15., 16., 17.,	*18: 19: 22: 22: 19: 22: 21: 18:	3 76 7 76 9 76 2 8: 7 75 8 66	5 5 5 5 5 5 5 5 5 5 5 6 6 6 6 6 6 6 6 6	5 5 2 5 6 6 7 7 2 5 5 5 5 5 5 5 5 5 5 5 5 5 5 5 5 5	1 1 2 1 1 1 1 1 1 1 1 1 1 1 1 1 1 1 1 1	2: 1: 5: 7: 3: 3: 1:	2 4:	5 10 5 10 5 10 6 11			1 1 1 1 3 1 1 1 1 1 1 1 1 1 1 1 1 1 1 1	8 1500 5 1000 7 950 4 3 950 4 1000 0 700 3 1100 6 1150	5 5 6 5 6 5 6 5	6989432866	51 6 55 7 55 6 50 6 59 7 53 6	4 3. 0 4. 17 4. 18 3. 18 3. 19 4. 15 3. 17 3.	204991182	1 1 1 1 1 1 1 1 1 1 1 1 1 1 1 1 1 1 1
20., 21., 22., 23., 24., 25., 26.,	*23 *23 *14 *17 *20 *15	7 7 8: 5: 5: 5: 6 7: 7: 7: 7: 7: 7: 7: 7: 7: 7: 7: 7: 7:	7 3: 3 4 6 3: 9 1: 0 2:	3 19 7 3 8 3 9 1 9 2	7 8 1	4 7 4 5 5 2 4 5	1 2: 1 5: 4 2: 0 1: 1 3	1 1 1 1 1 1 1 1 1 1 1 1 1 1 1 1 1 1 1	3		3 5 2 1 2 1 4	5 1000 7 1000 850 27 700 6 600 6 1100	00 5 00 5 00 5	6 6 6 6 6 6 6 6 6 6 6 6 6 6 6 6 6 6 6 6	50 57 55 55 54	56 3. 59 3. 54 3. 53 2. 50 3. 50 3.	5 6 8 7 8 5 7 5	1 2: 4 2: 5 10: 6 1: 6 1: 7 1:

Table 2.—CHARACTERISTICS OF HOUSING UNITS, BY BLOCKS: 1960—Con.

#*************************************		?		All housir	ng units	by condit	ion and p	lumbing	<u>- </u>				Occu	pied hou	sing units	basadasa		THE PERSON NAMED IN
Dleale				Sound			Deterio	orating			Ow	ner occupio	ed	Ren	ter occup	ed		1.01
Blocks within census tracts	Total popu- lation	Total	Total	With all plumb- ing facil- ities	Lack- ing some or all facil- ities	Total	With all plumb- ing facil- ities	Lack some of facili With flush toilet	or all	Dilap- idated	Total	Average value (dollara)	Average num- ber of rooms	Total	Average con- tract rent (dollars)	Average num- ber of rooms	Occu- pied by non- white	or more per- sons per room
28 29 30 31 32 35 35 37	147 132 250 *205 *183 **184 236 *80 *138 68	64 60 109 88 82 78 115 38 64	47 6 109 87 9 4 115 38 56 42	43 64 91 66 94 72 25 48 42	18 21 43 13	16 54 1 72 74	16 38 1 58 47	16 14 27		1	17 18 21 10 11 9 17 8 13	9500 7000 7000 12000 16500 27000	7.4 5.2 5.7 6.1 5.6 5.6 4.8 6.2	38 33 76 72 60 61 85 29 38	70 77 65 67 65 73	3.5.7.5.7.2.2.8.6. 3.5.7.5.7.2.2.8.6.	1 12 51 4 5 5	6 5 10 15 6 9 14 4 6
38 39 40 41 42 44 45 46 47	123 25 *64 86 67 215 211 268 *204 *161	73 8 23 25 31 101 124 110 81	68 12 19 27 80 63 76 8	63 2 7 10 26 46 63 64 6	5659134	55 54 7 8 28 33	33 4 4 8 16 28 6	22 2 3 12 5		5 14 53 6 40 33	3 2 5 4 13 12 36 25 23	8500 7500 13000 9000	6.0 4.7 5.8 6.3 5.2	62 7 16 19 23 67 110 74 53	52 43 52 57 53 54 56	3.3	27 79 122 109 78	9
48 49 50	117 **77 54	35 24 20		20 14 5	3	4 7 9	4 5 8	2 1	***	 6	16 14 7	9000 6500 8000	5.6 5.8 5.9	14 10 13	57	4.4	30 24 20	
517 2 3 4 5 7 8	*9670 101 188 151 87 151 187 153 96 **70	3255 24 45 44 19 52 40 40 18	21 38 39 19 48 36 37	39 19 43 33 19	283 5 5 18 2	3 7 5 4 3	743 2 4 5 3 4	299	1	121	809 6 17 21 13 18 17 10 4	9500 7000 9500 9500 11500 10000 10500 8000	6.3 5.9 5.8 5.7 6.1 4.9	2081 16 24 19 6 30 22 25 14	49 56 65 73 67 85	5.0 4.8 5.2 3.5 3.8 4.4	14 29 27 10 13 33 25	7 13 6 4 7 16 10
11 12 13 15 16 17 18 20	177 207 153 *175 89 94 105 158 130 **124	41 601 61 42 53 50 41	48 61 65 43 29 52 54	40 54 59 29 29 45 51	8 7 6 14 7 3	11 1 4 17	5 9 1 3 16		0 0 0 0 0 0 0 0 0 0 0 0 0 0 0 0 0 0	1	27 16 10 21 10 17 12 18 12	17500 10000 9000 9000 10000	6.9 6.0 6.6 7.0 4.9 6.5 6.4 5.7 5.7	13 38 49 39 28 30 34 28 25	63 68 100 69 72 73 77 77	3.9 3.3 4.0 2.9 5.5 3.8 3.8	48 24 5	13 6 4 3 3 4 5
22 24 25 26 27 28 31	141 138 146 186 120 128 6 172 203 275	44 44 29 30 1 48	14 35 35 23 19 23	14 25 25 22 17 ••• 22 34	10 10 10 1 2	37 6 7 4 9 15 20	31 2 3 3 7 ••• 8	6 4 4 1 2 7	0 0 0 0 0 0 0 0 0 0 0 0 0 0 0 0 0 0 0	1 3 2 2 2 2 10 6	14 14 11	10000 10000 7000 6500 9000 8500	6.8 6.6 5.6 5.5 5.5		5 61 6 68 5 68 5 54	3+3 4+0 3+4 4+9 4+9 4+5	29 36 42 29 45	8 11 15 8 10
33 34 35 36 37 38 40 41	161 **110 108 *136 *80 - 293	92 82 40 45 46 34	90 82 84 84 85 84 84 84 84 84 84 84	80 81 38 45 6 41	10	2 32 23 2 28	30 23	2	1	67	21 12 3 11 9 4 13	9000 10000 9000 12500 12500	5.9 5.7 5.6 6.2 5.5	25 25 25 21 91	7 69 6 94 6 72 6 60 7 72 6 69	3.7 3.9 3.8 3.6 3.4 4.3 3.8 3.8		13 4 5 6 11 4 9
43 44 45 46 47 48 50 51	277 247 4 142 205 *270 *176	84 69 42 46 127 64	4 81 63 1 2 38 6 44 7 98	55 51 30 41 81	22 12 12 12 12 12 12 12 12 12 12 12 12 1	29 27 53	1 3 7 19	22 8	•••	7	12 12 12 16 18 12	9000 8000 8000 7000 9000 12000	5.6 5.1 6.1 6.6 6.1 6.7 6.1	55 45 25 15 84 45	5 5 5 7 7 7 7 7 7 7 7 7 7 7 7 7 7 7 7 7	3.5 3.6 4.6 2.9 3.6	5 74 6 46 5 45 6 47	22 15 8 10 17 9
53 54 55 56 58 60 62	*151 110 94 **239 *258 252 *207 256	41 52 116 86 95 77	5 12 17 55 350 55 8 57 56 47 47	10 21 10 21 46		1 42 2 32 3 55 6 61 6 87 7 24	31 22 16 55 54 58 12	11 10 19 27 7 29 5		17	1 1 1 1 1 1 1 1 1 1 1 1 1 1 1 1 1 1 1 1	10000 13500 13500 12500 10500 10500	6.2 5.7 5.8 4.8 5.6 6.4 6.7	30 30 30 88 60 76 50 42	7 7 7 7 8 6 6 6 6 7 7 7 7 7 7 7 7 7 7 7	3.7 3.7 2.6 3.7 3.7 3.7 3.7 3.7	7 4 6 6 7 4 6 6 6 6 6 6 6	13 2 7 9 5 14 1 18 5 33 9 12 7 18

Indianapolis, Ind.

Table 2.—CHARACTERISTICS OF HOUSING UNITS, BY BLOCKS: 1960—Con.

				All housi	ng units	by condit	ion and p	lumbing				T	Occi	pied hou	sing units		12. <u>14. 14. 14. 14. 1</u>	***************************************
Blocks	·			Sound			Deteri	orating			Ow	ner occupi	ed	Ren	ter occup	ied	Γ '	1.01
within census tracts	Total popu- lation	Total	Total	With all plumb- ing facil- ities	Lack- ing some or all facil- ities	Total	With all plumbing facilities	Lack some facil With flush toilet	or all	Dilap- idated	Total	Average value (dollars)	Aver- age num- ber of rooms	Total	Average con- tract rent (dollars)	Average number of rooms	Occu- pied by non- white	or more per- sons per room
518 2 3 4 6 7 8 9	*3498 8 102: *91 83 65 144 139 92 84	951 27 27 28 18 42 41 28 32	289 14 3 15 15 8	238 13 3 10 1 5 7	51 1 5	449 11 10 6 11 29 19	229 77 77 3 8 19 16 6	3 10 3	5	213 2 14 7 6 8 14 18 2	11 10 24 20 11	6500 8500 8500 6500 5500 5500 6500 6000	5.0 5.0 4.9 4.7 4.9 4.9	443 8 17 13 8 17 19	49	4.5 4.1 3.9 3.8	16 41 39 23	266 6 7 3 4 9
13 14 15 16 17 20 21 22	180 119 190 108 115 99 131 151 164	450 55 58 58 59 59 59 59 59 59 59	16 16 24 7 13 7 4 14 15	14 12 20 6 12 7 4 13	2 4 4 1 1 1 1 1 1 3	28 14 28 17 8 16 13 18 18	10 1 6 8 18	. 5	1 1 1 •••	1 4 13 6 16 6 3	10 20 16 19 15 19 22 18	6000 6000 5000 6000 5500 5500 6000	5.7 5.0 4.8 5.4 4.7 4.9 5.0	8 11 13	50 43 41 42 35 44 42	4.6 4.3 4.1 4.7 3.4 4.5 3.6 4.3	51 24 30 26 30 37	17 8 13 10 6 9 10 10
23 24 25 27 28 30 31 32	131 45 95 156 130 141 140 79 57	37 15 24 33 37 30 32 30 18	9 4 6 8 13 7 9 15 10 4	6 1 5 12 7 7 12 10 2	2 2 2 2 2 2 2 2 2 2 2 2 2 2 2 2 2 2 2 2	23 7 15 19 23 16 11 7 2	14 ••• 12 10 14 10 2			5 4 3 6 1 7 12 8 8	6 5 16 15 16 16	8000 5500 8000 5500 8500 6500 7500 6500 5000	5.3 5.9 5.4 5.4 5.4	19 5 16 16 19 13 15 7	36 38 40 52 49 44 40 25	4.2 3.5 3.4 4.9 3.5 4.1 3.9	11 21 32 34 29 31 24 20	12 5 12 10 10 12 4
34 35 36	116 156 15	41 35 2	6 9	6	•••	12 20	9 7	3 13	***	23 6	18 15	5500 6000		18 16				14
519, 2 3 4 5 7 8 9	*2931 83 40 48 **68 41 24 61 49	865 21- 14- 19- 14- 15- 8- 15- 14- 6-	569 18 8 14 12 12 4 5	485 16 8 12 10 12 1 10	84 2 2 2 3	188 3 5 4 2 1 3 5 5	78 2 3 1	69 2 2 2 2 1 3	41	108 1 1 2 1 5	470 13 7 11 12 8 5 3		4 • 2 4 • 6 4 • 4 4 • 2 4 • 5 4 • 6	299 6 4 5 2 5 3 12 3	51 51	4.1 3.7 3.6 4.2 4.8	643 2 4 10 7 6 3 13 8	193 8 3 3 5 5 1 4
11 12 13 14 15 17 18 19	43 12 51 85 8 1 19 59 27 27	711 20 22 17 10 16 11	11 2 11 16 22 12 9 10 5 8	9 29 16 22 29 14 7 14 7	2	2 5 1 3	2	3	1 1 1 1 1	2	9 24 13 2 1603 603	***	5.1 4.5 5.0	2 4 7 6 1 5 8	41 33 25 39	4.3 4.7 5.4	10 5 11 16 2 1 7 15	1
21 22 23 24 25 26 27 28 29	53 53 70 48 84 75 13 73 49 27	12 14 24 12 22 15 32 17	7 8 22 9 15 9 21 16	6 7 22 7 14 7 19	1 1 2 1 2	5422333			1	2 4 3	2 7 9 8 14 11 15		4.2 4.6 4.6 4.8	3 6	46 98 49 63	3.7	12 14 19 6 16 14	4
31 32 33 34 35 36 37 38 39	110 135 57 41 49 39 79 48 37 30	24 35 21 8 15 11 20 11 17	21 30 4 1 1 1 13 3 4 8	8 21 1 12 3 3	13 9 4 1 1	25828555462	2 1 1 2 2 1		1 4 1 3 1 2	1205654471	15 17 15 3 12 7 17 6 6	5000 5000 4000 4000 7500 7500 5500 8000	4.4	4 2 3 2 5 9	52 30 	4.1 3.5 3.4 3.0 4.9	23 29 18 7 13 10 19 10	4
41.,, 42.,, 43.,, 45.,, 46.,, 47.,, 49.,, 50.,,	**22 17 33 89 34 16 28 142	9 9 8 28 6 7 12 37	5 1 8 27 4 5 4 5 4 5	43 18 27 33 28 45	1 2 1 2	2648	1 4 3 1 4 2 2	12 12 12 12 12 12 12 12 12 12 12 12 12 1	1	2 1 1 1 2 5 6 1	5 4 1 8 18 2 10 5 4 6		5.6	8 3 5 1 29	31 66 46	4.0 4.0 3.8 4.0 3.7	8 26 6 7 11 34	2 6 1 1 1 3 3 3 3 1 1 1 1 1 1 1 1

Table 2.—CHARACTERISTICS OF HOUSING UNITS, BY BLOCKS: 1960—Con.

				All housin	g units l	y conditi	on and pl	umbing	· · · · · · · · · · · · · · · · · · ·				Осси	pied hou	sing units			
	,			Sound			Deterio	rating			Ow	ner occupio	d	Ren	ter occupi	ied		1.01
Blocks within census tracts	Total popu- lation	Total	Total	With all plumb- ing facil- ities	Lack- ing some or all facil- ities	Total	With all plumb- ing facil- ities	Lack some of facili With flush	or all ties No flush	Dilap- idated	Total	Average value (dollars)	Average number of	Total	Average con- tract rent (dollars)	Average number of rooms	Occu- pied by non- white	or more per- sons per room
53 54 55 56 57 58	32 61 61 101 70 60 58	7 20 19 23 20 17 22	4 11 12 12 12 14	3 10 9 9 6 10	1 12 56 45	2749621	2 7 4 4 1	toilet	toilet	1 24 22 1	6 11 14 19 14 11	10500 6500 5500 5500 5500 7000 7500	5.7 4.5 4.5 4.9 5.1	*** 65 4 45 9	49		6 16 19 23 18 16 8	2 6 2 7 5 2
520 3 4 5 7 8 9	*2408 **150 59 64 **98 67 45 77 49	654 11 16 20 27 26 16 17 19	496 11 13 20 21 7 8 7 6	381 11 10 20 16 6 4 6 3	115 5 1 4 1	140 3 6 19 8 7	34 • • • 2 • • • • 7 2 1 4 4	44 6 8 3	62 4 3 6 6	18	372 5 13 3 17 16 8 7 14	5500 3500 4000 5000	5.89 4.9 5.48 4.88 6.38 4.88	248 5 3 16 10 10 7 9	55 44 44 40 34	3.2 4.0 4.0 3.9 4.3 3.3	423 6 16 19 27 26 15 16	
115 12 13 14 15 17 19 20	76 58 67 52 75 61 7 14 7	19 14 18 17 22 16 2 3	3 5 19 16	1 19 16	4124	10 13 15 10 3	2	1	4 12 14 10	2	15 5 7 7 5 5	3500 6500 3500 10000	5.1 5.6 5.2 4.0	12	27 26 36 63 55	2.9 3.2 4.1	18 17 16 15	
23 24 25 26 27 28 29 31	86 127 14 16 174 66 124 94 *220	32 19 62	357 23 28 18 61	26 30 20 27 15	7 3 10	2	2	1		1	26 19 23 10	7000 6000 7000 7000 7500	5 · 1 5 · 1 4 · 9 5 · 1 5 · 5 5 · 5	14	45 45 66 7	4 - C 4 - C 4 - C 7 3 - 2	12	
34 · · · 35 · · · 38 · · ·	115 118 133	37	27	18	9			7	•		25 17 23	8000	5 • 6	1.6		3.6	3 32	2
521 2 3 4 5 6 8	244 235 210 203 152 35 50	70 75 64 55 10 10 10 10	65 67 63 63 63 63 63 63 63 63 63 63 63 63 63	66 66 63 56 23 24 29 25	2	2 7 1 3 12 6	2 7 1 3 11 6 6	1		5	52 55 36 21 11	8000 7500 8000 7000 7500 8000 8000	4.9 4.5 4.4 5.0 5.0	1	5 6 5 5 5 5 5 5 5 5 5 5 5 5 5 5 5 5 5 5	3.0 3.0 5.5 1 3.0 5.7 7 4.0 5 3.0	5	
10.00 11.00 12.00 13.00 14.00 15.00 16.00 17.00	86 137 94 42 41 91 134	5 2 5 5 5 5 5 5 5 5 5 5 5 5 5 5 5 5 5 5	B 10 D 3 4 22 3 3 4 10 B 22 9 10	2 22 7 6 6 16 2 19	1	114 14 6 6 8	11 14 7 5 5 7 7	1			7 1:55 3:55 1:55 1:55 2:55 2:55 2:55 2:55 2:55 2	7500 9 8000 6 8000 7 7000 6 5500 6 6000	5.3 5.3 5.3 5.7 5.7 5.6 5.6 5.6 4.8	3 1 1 1 1 1 1 1 1 1 1 1 1 1 1 1 1 1 1 1	2 6 5 5 5 5 7 6 5 5 5 5 5 5 5 5 5 5 5 5 5	3. 3. 4. 7. 3. 8. 3. 4. 9. 4. 9. 4. 9. 4. 9. 4. 9. 4. 9. 4. 9. 4. 9. 4. 9. 4. 9. 4. 9. 9. 9. 9. 9. 9. 9. 9. 9. 9. 9. 9. 9.	6	1. 4. 7
20 · · · · 21 · · · · 22 · · · · 23 · · · · 24 · · · · 25 · · · · 26 · · · · 27 · · · · 28 · · · · 29 · · · · 29 · · · · · 29 · · · ·	9: 10/ 4' 5: 12'	2 4 7 1 1 1 7 2 3	4 1 8 1 5 1 6 3 2 2	1 10 8 17 3 12 3 12 1 30 2 2							1 1 2 1 2 1 1 2 1 1 1 1 1 1 1 1 1 1 1 1	550 700 9 850 0 850 4 800 3 850	5.3	3 2 9 5 1 7	8 4 6 ••• 5 5 9 5 6 6	8 4. 9 3. 7 4. 7 5.	3 1 8 1 8 6	800
30 31 32 34 35 36 37 38	6: 7: 12: 8: 10: 7: 11:	2 2 2 2 3 3 8 2 2 9 2 3 3 1	0 1 3 2 2 2 6 2 6 2 4 2	7 17 17 17 17 17 17 17 17 17 17 17 17 17	3 3 3	5	5		5		1 1 1 1 1 1 1 2 1 1 1 1 1 1 1 1 1 1 1 1	750 750 750 750 750 5 600 9 750 8 600	5.4000000000000000000000000000000000000	4 9 1 4 4 7 1	7 6 8 4 9 5 7 5 4	0 4 0 5 8 3 8 4 0 4	7 4 9 2 9 1 2	2 2 8 6 0
40 41 43	12 8	6 3 4 2	9 3	8 16	2 9	2	Bl	1	7	1	1	8 600	0 5.	3 2 7	5 4 3 ••	8 4	4	7

Table 2.—CHARACTERISTICS OF HOUSING UNITS, BY BLOCKS: 1960—Con.

1	ļ			All housir	g units	by condit	<u>`</u>							pied hou				
Blocks within census tracts	Total popu- lation	Total	Total	Sound With all plumb-	Lack- ing some	Т1	With all plumb-	Lack some facili	or all	Dilap-	Ow	Average	Aver- age num-	Ren Total	Average con-	Aver- age num-	Occu- pied by	1.01 or more per-
			IOTAL	ing (acil- ities	or all facil- ities	Total	ing (acil- ities	With flush toilet	No flush toilet		lotal	(dollars)	ber of rooms	Total	rent (dollars)	of rooms	non- white	sons per room
522, 1 2 3 4 5 7 8	*2589 184 233 254 255 207 233 146 171 *158	848 61 77 76 80 74 80 48 70	80 74 16 5	465 61 74 69 80 70 14 5	11 ••• ••• 4 2	293 3 6 46 23 50 22	221 3 6 40 16 20	70 6 7 30 5	2	79 1 18 20 7	18	9000 7000 7000	5.5 6.2 5.3 6.4 5.2	34 37 40 43	61 60 61 62 54 63 54 55	4.6 4.3 4.4 3.9 3.7 3.8 3.5	***	107 6 4 8 8 5 9 13
10 12 13 14 15 16 17 18	14 128 83 51 10 127 149 *124	8 38 26 16 3 41 41 35 21	11 4 3 9 14	3 9 14 12		7 26 19 10 26 20 20	13 10 26 17	3	• • •	6 7 2 2	18 25 25 21	7000 7000 7000 5 6500 7000	5.3 5.8 5.4 5.2 5.2	12	3 44 3 49 5 59 4 48	4.1 4.8 3.5 4.3		3
523 1 3 4 5 6 7 8 9	*102	4 83 28 26 25 11	81 28 26 25 6	80 28 26 25 6	1	133					70 21 21 21	11000 11000 12000 12000 8000	5.0 5.0 5.0 5.0 4.6		0 64	4 4 6	10	15
11 12 13 14 15 16 17 18	68 88 94 49 141 26 63	25 28 31 15 24 7	25 20 29 15 24 7	25 18 29 15 24 7	2		1	14 1			1 20 10 2	8 8500 8500 7500 8500 1 9000 7 9500 3 9000	4 · 6 4 · 6 4 · 6 5 · 6 5 · 6 5 · 6	3 1. 5 1. 5 7 • •	0 68 5 69 7 7	3 4.3 3.8 3.8 4.1 4.1	3	• •
21	90 121 42 196 254 233 118	2 12 12 12 12 12 12 12 12 12 12 12 12 12	26 7 37 2 10 6 65 6 66 8 66 8 66	25 37 10 65 65 66 58 24	1	21					2 3 1 2 5 4 5 7 4	1 8000 8000 7 6500 0 7500 7 7500 7 7500 2 6500	4.1 0 4.1 5.0 5.0 5.0 5.0 5.0 5.0 5.0 5.0 5.0 5.0	2 7 7 9 9 4	7 7 8 6 6 15 3 8	2 3.9 4.1 7 4.1 7 4.1 7 4.1 7 4.1 7 4.1	2	
31 34 35 36 37 40 41 42	6: 8: 11' 5: 5: 11'	2 15 7 37 5 16 0 1	3 12 4 1. 8 2 1	1 2 5		1	5		22	1 1	3 1	0 550 8 550 0 500 4 600	5.00	0 8 1 1 1	: ::	7 3.	8 6 9	3
44 45 46 47 48 50 51 52	244	8 2 1 1 1 1 1 1 1 1 1 1 1 1 1 1 1 1 1 1	3 6 0 1 2 8 3 4 1	5 7 8 9 1 1 1	77		3	3	22	2	1 1	7 800 6 800 9 700 7 500 8 650 1 850 7 700 8 650	4.4.5.5.4.5.5.5.	8	1			
54 55 56 57 58	11 7	8 2 3 3 5 3	8 2 3 3	5 2: 3 3: 8 2:	5 2 6		2		2 • •		2 2	7 750 4 800 9 900 2 1000 9 1150	0 4.	8 7	3 4 2 9			•
529 2 3 4 5 6 7	9 5 8 8 8	7 1 0 2 9 1 9 2 7 2 6 2	2 1 5 2 7 1 6 1 9 2 9 2	2 3 6 1 9 1 2 9 2	2		2 17	5	1 2			1050 11 1250 15 1050 17 1050 19 1050 1100 26 1100 22 1050 1150	50 4 00 4 00 4 00 4	3 6 5 7	7 5	32 3	4	1

Table 2.—CHARACTERISTICS OF HOUSING UNITS, BY BLOCKS: 1960—Con.

1				All housir	ng units	by condit	ion and p	lumbing				and a see Alleria markets	Occi	ipied hou	sing units	***********	and the latest terms to the latest terms terms to the latest terms terms to the latest terms terms to the latest terms terms to the latest terms terms to the latest terms terms to the latest terms terms to the latest terms terms terms to the latest terms term terms terms terms terms terms terms terms terms terms terms term	en-Anna
				Sound			Deterio	orating			Ow	ner occupio	ed .	Ren	ter occupi	ed		1.01
Blocks within census tracts	Total popu- lation	Total	Total	With all plumb- ing facil- ities	Lack- ing some or all facil- ities	Total	With all plumb- ing facil- ities	Lack some of facili With flush toilet	or all	Dilap- idated	Total	Average value (dollars)	Average number of rooms	Total	Average con- tract rent (dollars)	Average number of rooms	Occu- pied by non- white	or more per- sons per room
9 10 11 12 13 14 15 16 17	106 85 93 210 111 93 110 102 73	27 26 30 62 30 29 28 27 28 31	27 24 30 58 30 28 28 27 28	27 24 36 50 50 28 27 28 31		2 4	2	# 4 0 4 0 4 0 6 0 6 0 6 0 6 0 6 0 6 0 6 0 6 0 6 0 6	1		26 24 25 51 30 25 26 26 26	11000 10500 10000 9500 11000 9500 11500 12000 11500	5.0 4.3 4.5 4.5 4.9 4.9	1 15 8 ••• 4 1	86	4.5	1	4 4 3 8 3 4 4
19 20 21 22 23 25 25 27 29	112 61 60 91 54 109 185 56 63	38 14 18 25 18 37 50 18 16	18 16	38 11 15 25 18 37 50 18 16		3			•••		10 11 16 24 17 35 48 16 14	10500 9000 9000 11500 11000 12500 11500 8500 7500	#.50 #.40 #.40 #.40 #.40 #.40 #.40	1 1 2 2	•••	4.0	**** **** **** **** ****	223
30 31 32 33 35 36 37 38	90 24 43 85 78 20 50 85 53	31 8 16 26 18 5 13 23 16	8 16 23 18 5 13 23	25 8 16 23 18 5 13 23 16	2	3	3		2		18 18 18 2 10 11 16 28	9000 10500 9500 10000 11500	3.6 4.6 4.3 5.2 4.3 4.5	8 16 7 3 3 12	78 70 58	3,5		7 2 5
40 41 42 45 45 46 47 48 49	72 39 66 38 100 101 34 43 53	10 30 38 12 17 20	5 24 10 30 38 12	5 24 10 30 37 12	:::	5	2	2			14 8 21 10 20 18 4 15	10000 11000 11500 10000	4.5	1 3 8 15	70 66 69	3.0		2 1 7 3 2
525 2 3 5 6 7 8	58	12 18 24 19 10	124 124 149 149 149 149 149 149 149 149 149 14	12 5 24 19 18 17	177	51		1 2	3		24 16 17 14	13500 12500 8500 11500 12000 12500 13000	4.6 4.8 4.8 4.3 4.8 5.0 5.1	11	48	3.4	17	1 8 2 3 1 2 3
11 12 13 14 16 17 19 20	122 122 82 55 57 47	20 20 20 10 10 10 10 10 10 10 10 10 10 10 10 10	46 46 49 49 49 49 49 49 49 49 49 49 49 49 49	46 49 26 20 21 16		• • •	1 9	•••			12 12 12 15	10000 9500 8500 110000 110000 110000	4.6 4.7 4.4 4.8 4.7 4.8	2 20 20 1 1 1 1 1 1 1 1 1 1 1 1 1 1 1 1	71 72 72 67 67 68 66 73	7 4.0 3.1 4.0 3.4 4.0	7 · · · · · · · · · · · · · · · · · · ·	3 1 3 1 2
22 23 24 25 26 27 28 29 31	**13 7:	1 1 2 2 1 2 2	3 3 3 4 4 1 3 8 7	1 12 15 15 15 15 15 15 15 15 15 15 15 15 15							25	15000 11500 14500 11000 11000	5.9 4.6 5.6 5.6 5.6 5.6 5.6	2 1	9 86	5 3.1 3 3.1	3	2
32 · · · · 33 · · · · 34 · · · · 35 · · · · · 37 · · · · 38 · · · · 39 · · · · 40 · · · · 41 · · · ·	3 4 3 3 4 5	7 1 1 1 7 1 4 1 2 2 9 4 5 3	4 1 4 1 3 1 8 1 0 0 7 3	1 1 1 1 1 1 1 1 1 1 1 1 1 1 1 1 1 1 1	4 · · · · · · · · · · · · · · · · · · ·		2 2				111111111111111111111111111111111111111	1 12500 5 13500 4 12500 3 12000 4 12000 4 9000 4 9000 4 9000	5.0 5.0 5.0 5.0 5.0 5.0 5.0 5.0 4.0 4.0 4.0	1 2 8 0 1 5 1	2 · · · · · · · · · · · · · · · · · · ·	6 4. 4 4. 6 3.	7	
42 · • • 43 · • • 44 · • • • 46 · • • 47 · • •	4 4 6 4	1 1 4 1 1 2	1 9 1 3 2 8 1	5 2 1 1 2 3 7 1 1 1 2 1 1 1 1 1 1 1 1 1 1 1 1 1 1 1	5		1				1	7 9000 3 10500 10500	5.0	4 6 0 1	1 6 7 3 7 5 6	3 3. 5 3. 1 3.	2	

Table 2.—CHARACTERISTICS OF HOUSING UNITS, BY BLOCKS: 1960—Con.

			·	All housir	ig units l	y condit	ion and pi	umbing					Оссі	pied hou	sing units		etannai D., byk	
				Sound			Deterio	rating			Ov	ner occupio	d	Ren	ter occupi	ed		1.01
Blocks within census tracts	Total popu- lation	Total	Total	With all plumb- ing facil- ities	Lack- ing some or all facil- ities	Total	With all plumbing facilities	Lack some facil With flush toilet	or all	Dilap- idated	Total	Average value (dollars)	Average number of rooms	Total	Average con- tract rent (dollars)	Average number of rooms	Occu- pied by non- white	or more per- sons per room
48 49 50 52 53 54 55 57	40 23 45 16 43 55 80 37 46	19 8 14 15 17 20 14	15 17 20 20	19 8 14 ••• 15 17 20 20 14				*** *** *** *** *** *** ***			17 . 7 14 	11500 14000 13500 12500 14500	5.5 5.6 5.1 5.2 5.3 5.8 5.2 5.5	:::		•••	* * * * * * * * * * * * * * * * * * *	1 2 3 1 1
58 59 60 61 52 64 65 67	43 38 41 57 48 54 54 33 26	16	16 24 20 19 14 12 8	16 24 20 19 14 12		1 1 4	1 1 4	4 4 4 4 4 4 4 4 4 4 4 4 4 4 4 4 4 4 4	0 0 0 0 0 0 0 0 0 0 0 0 0 0 0 0 0 0 0		14 13 13 13 16 16 13 6	13000 10500 10500 11000 9500 8500 5500	4.6	110	68 71	3.7		1 1 1 1 1 1 1 1 1 1 1 1 1 1 1 1 1 1 1 1
68 69 70 71 73 74 75 76	40 61 35 45 27 45 32 69 50	16 16 16 17 15 15 15 15 15 15	22 16 18 10 15 15 21	22 16 18 10 15 15 21		1 2		4 0 4 0 0 0 0 0 0 0 0 0 0 0 0 0 0 0 0 0			19	11500 12000 12500 12500 12500 11000 12500 7 12500	5.2 5.3 5.7 5.7 5.7 5.7 5.7 5.7		4 75	4-3		1
78 · · · · 79 · · · · 80 · · · · 81 · · · · 82 · · · · 83 · · · · 84 · · · · 85 · · · · 86 · · · · 87 · · · ·	43 45 32 58 47 55 30 27 41	15 12 21 20 25 15 15 16	15 12 21 20 25 15 12	14 12 21 20 25 15	1	•••					1:	11000 11500 14000 15000	5 · 1 5 · 2 5 · 2 4 · 6 4 · 6 4 · 7 5 · 2 4 · 7	3 3 7 7	5 67 8 76 9 76	4.4 4.6 4.6 3.8 3.8	3	1
88 89 90 91 92	48 45	20 20 20 7 10	10 10	10		1		1	::		1	9500 7 12000	5.4	5	2 3 6 7 1 8	4	2	
526	149 120 15 154 141 141 141	5 4: 6 4: 1 5: 4 4: 2 4: 3: 8 1: 6 5:	19 2 3 4 5 3 4 4 3 4 4 3 6 3 6 3 6 3 6 3 6 3 6 5 7 8 8 8 8 8 8 8 8 8 8 8 8 8 8 8 8 8 8	2 36 3 36 3 36 3 36 3 36 3 36 3 36 3 36	1 12 13 14 1 2 1 1 2 1 1 2 1 1 1 1 1 1 1 1 1 1	18	1 1 1 1 1 1 1 1 1 1 1 1 1 1 1 1 1 1 1				2 2 1 1 2 2	7 700 2 950 6 700 2 800 0 800 7 800 3 800 1 850	5.4.5.5.5.4.4.	1 2 5 1 2 2 0 2 1 6 5 3	6559 6659 6659 6659 6659 6659 6659 6659	3. 4. 2. 3. 3. 4. 3. 4. 4. 4. 5. 3.	2	7 5 7 10 8 6
12 13 14 15 16 18 19 20 21	8 10 11 11 3 3 *15 9	9 3 1 4 2 3 6 4 8 1 2 5 2 3	4 34 2 42 8 25 2 26 5 11	3: 2: 3: 3: 3: 3: 3: 3: 3: 3: 3: 3: 3: 3: 3:	3 3 3 3 3 3 3 3 3 3 3 3 3 3 3 3 3 3 3		3 1	33	2		2 2 1 1 2 1 1 1 1 1	4 850 1 1000 0 900 8 1150 7 1100 5 850 9 900 7 850	5.5.5.5.5.4.5.	350662		1 4. 2 3. 1 3. 7 4. 6 3. 0 4. 6 3. 7 3.	3 8 5 4 7 7	1 1 5 2 2 1 6 1 1 3 3 4 1 1 1 3 1 1 1 1 1 1 1 1 1 1 1
23., 24., 25., 26., 27., 28., 29., 30., 31.,	7 6 16 14 16 15 13 12	0 2 9 5 6 4 5 5 8 4	3 2 5 2 0 5	2 2 2 5 4 5 5 7 7 4 4	5 1 7 7		2					5 1050 17 1100 34 1000 1200 1100 1100 15 900 18 950 19 700	555555555555555555555555555555555555555	1 5 9 4 2 4 4	8 7 15 7 15 6 24 7 27 6 20 6 18 7	7 4 4 4 4 4 4 4 4 4 4 4 4 4 4 4 4 4 4 4	8 8 3 3 3 5 5 5 5 5 5 5 5 5 5 5 5 5 5 5	2
33 34 35 36 37 38 39 40 41 42	14 14 14 14 14 14 14 14 14 14 14 14 14 1	5 4 4 4 8 5 4 2 64 4 94 2	8 3 6 4 3 8 2	3 4 4 4 6 2 4 6 3 3 8 2	3 1 5 3 	1 1	4 3 2 1 2 3	2	2 2 2 2 2 2 2 2 2 2 2 2 2 2 2 2 2 2 2 2			14 900 51 900 26 950 29 1000 28 900 332 1050 25 950 21 1000 25 1150	00 5 00 5 00 5 00 5 00 5 00 5	2 2 3 6 8 6 8 7	12 20 22 10 13 9	57 4. 59 4. 50 4. 56 4. 71 5. 52 4. 57 5.	4	1 2

Table 2.—CHARACTERISTICS OF HOUSING UNITS, BY BLOCKS: 1960—Con.

	***************************************	8721597411A259215	33####################################	All housit	ng units l	y condit	ion and pl	umbing				_n	Occu	pied hou	sing units			
	Ì		et de transfera startenersia	Sound			Deterio	rating			Ow	ner occupi	ed	Ren	ter occup	ecl		1.01
Blocks within census tracts	Total popu- lation	Total	Total	With all plumb- ing facil- ities	Lack- ing some or all facil- ities	Total	With all plumb- ing facil- ities	Lack some of facility With flush toilet	r all	Dilap- idated	Total	Average value (dollars)	Average number of rooms	Total	Average con- tract rent (dollars)	Average number of rooms	Occu- pied by non- white	or more per- sons per room
43 44 45 46 47 48 49 50 51	49 172 184 173 174 179 *152 150 122	14 57 53 55 62 53 48 48 40	46 44 44	44 42	1 2 1 3	5 2 4 2]	1	***		8 34 33 31 31 27 30 27 23	9500 8500	6.0 5.4 5.7 5.9 6.0 5.3	5 22 23 27 25 18 17 23	68 69 72 59 73 72 119	5.0 3.9 5.0 4.8 5.4	***	3 5 8 3 7 4 1 5 6 2
53 55 56 57 59 60 61 62	119 17 33 48 61 67 84 43	32	5 10 21 16 22 31 15 12	5 10 21 15 21 29 15 10 10 21 10 21 21 21 21 21 21 21 21 21 21 21 21 21	1 2 2	1	ļ	2	0 0 0 0 0 0 0 0 0 0 0 0 0 0 0 0 0 0 0		15 11 12 14 4 4	9500 8000 11500 8000 9500	5.0 4.9 4.9 6.3 4.8 5.1	1	60 60 60 61 7 69 61 7	4.7 4.6 4.5 3.9 4.4 4.7		3 2 1 1 1 1 1 1 1 1 1 1 1 1 1 1 1 1 1 1
64 65	58 61 62	22	19	19		3	H	***	• • • •		12	10000	5.3		B 65	5 - 3	5	1 1
527 1 2 3 4 5 6 8 10	55 54 55 55 55 55 55 55 55 55 55 55 55 5	20 11 3 20 44 2	3 1: 3 1: 5 1: 2 2: 6 2: 0 3	5 13 1 16 2 17 1 17 1 17 1 17 1 17	5 5 5 1 1 1 2 3 3 1 2 3 7 3 3 3 3 3 3 3 3 3 3 3 3 3 3 3 3 3	42	5 33 1 33 3 3	8 1 1 6			1 1 2 3 1 1 1 2 1 1 1 1 1 1 1 1 1 1 1 1	7 7000 7 6000 8 6500 7 750 5 900 0 800	5.5 5.0 5.0 5.6 4.6 6.4 5.6 4.7	2 1 1 1 1	5 6 8 5 6 6 4 1	4 · 6 7 · 4 · 6 9 · 5 · 5 1 · 4 · 6 9 · 4 · 6 5 · 3 · 6	2 2 3 3 3 4 4 4 4 4 4 4 4 4 4 4 4 4 4 4	3 15 5 6 6 7 14
11 12 13 14 15 16 17 18	19: 6: 15: 9: 19:	8 5 7 2 2 5 1 5 5 8 5 5 5 6 5 6 6 6 6 6 6 6 6 6 6 6 6	7 4 6 2 5 5 5 5 5 5 5 5 5 5 5 5 5 5 5 5 5 5	61 57 64 67 62 49 62 49 79 90 35 52 22	7 4 1 1 6 9 8 3 5 5 5 6 6 6 6 6 6 6 6 6 6 6 6 6 6 6 6		5 4 3	1 2 1			4 4 4 2 3 3 2 3 1	4 1000 700 6 850 2 900 7 800 8 950	5.5000000000000000000000000000000000000	3 3 2 2 2 2 3 4 1 1 5 2	0 5 4 6 7 7 4 10 6 6 3 6 4 11 7 6 6 6 6 6 6 6 6 6 6 6 6 6 6 6 6 6 6 6	4 4 4 5 4 5 4 5 4 5 4 5 4 5 6 4 6 6 6 6	2 1 6 7 4 9	
22 23 24 25 26 27 28 29	19 19 10 18 5 8	73 5 5 6 6 6 6 6 6 6 6 6 6 6 6 6 6 6 6 6	19 # # # # # # # # # # # # # # # # # # #	7 4 13 4 10 4 19 1 15 2	5852685409	1	751111111111111111111111111111111111111	1			1 22 1 2 1 1 1 1	3 1000 7 850 7 900 0 950 0 950 9 1150 0 1000 7 950 8 1250	5. 0 5. 0 5. 0 5. 0 5. 0 5.	4 1 1 1 1 1 1 1 1 1 1 1 1 1 1 1 1 1 1 1	50 6 23 6 10 6 7 6 7 8	4 4. 2 4. 0 4. 7 4. 0 3. 8 3. 10 3.	9 9 9 6	
32 33 35 36 37 38 40	11 10 16 16 11 17	8 0 1 6 8 6	56 16 16 15 15 15 15 15 15 15 15 15 15 15 15 15	36 3 26 2 46 2 29 2 57 2 57 4	16 6 19 18	9	4 5 1 2 1	1 2 3	1		5 4 2 3	8 1100 8 1200 8 1200 8 900 7 750 11 700 15 800 12 800	500 5 00 5 00 5 00 5 00 5	4 5 8 8 6 3 5	12 26 14 16 29 27	59 4. 74 5. 88 4. 70 4. 58 4. 59 3. 54 3. 58 3.	2 0 9 4 1 7 9 3	
42 43 44	• •	sol :	23	22 :	20	1 2 1	1	2		••	••	7 1000 12 1000	00 4	7	14 1	32 4	-8	
528 · · · · · 5 · · · 6 · · · 7 · · · 8 · · · · 9 · · · · 10 · · · 11 · · ·	*379	94 10 11 15 15 17 17 18 19 19	67 6 726 30 12 25 38 24 25	98 6: 7 22 28 8 24 34 15	35 6 7 22 28	2 6	2 3 1 4 8 3 3	5 3	1 1 4 3		1	41 65 6 70 8 75 15 55 8 555 16 55 15 75 15 75 15 75	55 55 44 44 55 55 55 55 55 55 55 55 55 5	2 1 8 9 9 7	1 18 14 4 9 20 9	61 4 64 4 58 3 53 3 52 4 59 3	.5	05 2
12., 13., 14., 15., 16., 17.,	1	56 59 73 57	15 40	5 1 14 7 16 19 5	5 1 7 5 15 19 5	7 2 1	6 6 3 22 17 2	5 4 2 17 16 2	5 4 5 5 1		5	5 55 12 35 8 55 16 65 25 70	00 5 00 4 00 4 00 4 00 4	.4 .3 .9 .8 .4	5 12 7 24 10	53 3 41 3 62 4 45 3 60 4	.8 .1 .7	8 23 15 35 27 3

Indianapolis, Ind.

Table 2.—CHARACTERISTICS OF HOUSING UNITS, BY BLOCKS: 1960—Con.

			· va	All !				1 *		THE PROPERTY OF	- Anna Hart	pto describe the sec-						name and the
İ	-			All housir Sound	ng units	by candit	on and pl				0	ner accupie			sing units			
Blocks within census tracts	Total popu- lation	Total	Total	With all plumb- ing facil- ities	Lack- ing some or all (acil- ities	Total	With all plumb- ing facil- ities	Lack some facili With flush toilet	or all	Dilap- idated	Total	Average value (dollars)	Aver- age num- ber of	Total	Average con- tract rent (dollars)	Aver- age num- ber of rooms	Occu- pied by non- white	1.01 or more per- sons per room
20 21 22 23 24 25 26 29	49 89 101 52 24 249 156 120 93	18 28 31 13 7 72 49 36 26	16 22 26 3 4 56 37 28 14 7	15 21 25 3 54 36 21 14 7	1 1 2 1 7 7	2 65 7 12 8 12 3	2 54 2 · 57 503	5 6 5 3 2		3 3 7	13 15 12 5 6 44 31 12 22	7000 7500 7000	5.7 4.6 4.5 4.5 5.4 5.4	4 13 17 7 1 27 16 21 4	63 48	4.3	7 11 5 17	1 6 6 4 2 15 7 11 4 2
31 32 34 35 36 37 38 39	*233 95 114 141 192 166 227 242 **52	54 24 35 43 54 62 50 77	28 17 38 39 22 42	12 23 13 34 36	2254	24 8 7 22 12 16 16 24 2	18 6 3 9 10 15 10 17	6 2 4 13 2 1 6 7	4 0 0 0 0 0 0 0 0 0 0 0 0 0 0	7 12	10 14 33 24 23	8000 5000 6000 7000 6500 5000	4.7 5.4 5.7 4.7 5.9	23 24 19 33 22 30	60 60 51 63 63 69	4.4 3.9 4.0 4.9 3.4	22 14 9 4 3	10 18 14
529 • • • • • • • • • • • • • • • • • • •	57 125 148 69 24 17	25 9 4 43	13 11 29 19 6 1	4 6 15 16 3	9 5 14 3 3 1	233	120	111		15	12 12 12 12 12 12 12 12 12 12 12 12 12 1	5000 5000 5000 5000 5000 5000 5000	4.6 5.1 5.0 5.5 4.6	10 21 18 10 5	53 2 41 95 32 32 34 45	4.4 2.6 4.8 3.8	22 14 44 31 22 9	9 9 4 2
11 12 13 14 15 16 17 18 20	44 51 194 131 51 *130 76	17 13 41 28 20 40 18	4 3 12 9 10 20 12 28	4 3 5 8 8 16	7 1 2 4	10 5 12 4 12	7	1		2		4500 4500 4500 4500 4000 6500 6500 6500	5 - 2 4 - 8 5 - 2 4 - 8 5 - 2 4 - 8 5 - 2 6 - 0	23	7 55 5 48 5 49 6 42 1 41	3.6 4.0 4.0 3.2 4.4	12 11 139 25 14 15 15 15	4 7 20 12 3 7 5
21 22 23 25 26 27 28 29 30	169 21 127 160 26 147 179 216	62 736 54 41 51	19 13 14 10 11 11 13	13 1 6 12	1	12 33 3 22 36 28 33 13	11 3 13 24 12 23	22 9 11 16 10	• •	10	20 3 5 1 7 7 20 5 20 20	6000 6000 6000 9 4500 5000	5.4 5.4 5.6 5.6 5.6 5.6	2 1 1 3 3 3 3 3 3 3 3 3 3 3 3 3 3 3 3 3	9 37 7 41 3 45 6 38 6 49 4 50	7 4.5 7 4.6 9 4.5 9 4.0 9 4.0	5 30 5 30 5 35 5 50	10 3 5 9 11
530 1 2 3 4 5 6 9 10	72 261 160 71 66 107 155	23 49 36 24 5 7 36 37 36 37	5 15 26 3 26 4 11 5 2	20 20 11	6 6 6	23 13 15 16	12 5	111		1	1 1 1 1 1 1 1 1 1 1 1 1 1 1 1 1 1 1 1 1	5 500 6 550 9 450 5 5 50 9 450 8 550	5.00	1 3 3 1 1 1 1 1 1 1 1 1 1 1 1 1 1 1 1 1	5 5 5 7 4 6	7 4.5 5.6 4.6 9 4.6 3.6 3.6 3.6	7 10 1 40 0 36 7 20 9 16 0 3	20 20 17 15 14 15 14 15 14 15 14 15 14 15 14 15 14 15 14 15 14 15 15 15 15 15 15 15 15 15 15 15 15 15
12. • 13. • 16. • 17. • 18. • 19. • 22. • 26. • 27. • 28. •	137 5 33 5 5 8 8 7	7 4 5 5 5 5 5 5 5 5 5 5 5 5 5 5 5 5 5 5	1 17 2 4 8 15		1 1 1	2				1	1	7 500 2	0 5	0 1	5 4	6 3. 9 3. 2 5. 8 4. 9 2.	7 32	2 10
30 31 32 33 35 35 37 38 39	120 120 120 130 131 131	36 66 37 99 41 11 18 11 77 41 99 55	8 30 7 33 2 38 8 1 3 1; 3 30 5 4° 9 56	5 32 3 36 3 36 2 12 5 32 7 3 4	2 4 3 • • • • • • • • • • • • • • • • • • •		5	3			1 2 2 2 1 3 1 2 1	9 900 750 850 4 800 3 5 950 8 950 950 8 800	5. 0 5. 5. 5. 4. 6. 5.	8 1 9 1 7 1 8 9 2 1 3	.6 7 4 8 6 27 6 50 6	4 3. 2 4. 4 4.	981 8251	
40 41 42 43 45	10:	2 4 8 2 6 4	0 3º	2 2 2 2 2 2 2 2 2 2 2 2 2 2 2 2 2 2 2 2	3 11	1	B	2	5	:	1 1	5 600 6 750 3 550 20 600	0 4. 0 5.	8 2 1 4 3	6 5 25 5	0 4. 2 3. 8 3. 8 3.	5 7 3	

Table 2.—CHARACTERISTICS OF HOUSING UNITS, BY BLOCKS: 1960—Con.

				All housir	g units	oy condit	ion and p	lumbing			34-7-5-75-1-1-1-1-1-1-1-1-1-1-1-1-1-1-1-1-		Occu	pied hou	sing units			
1				Sound			Deteni	rating			Ow	ner occupi	ed	Ren	ter accup	ied		1.01
Blocks within census tracts	Total popu- lation	Total	Total	With all plumbing facilities	Lack- ing some or all facil- ities	Total	With all plumb- ing facil- ities	Lack some facil With flush	or all ties No flush	Dilap- idated	Total	Average value (dollars)	Average num- ber of rooms	Total	Average con- tract rent (dollars)	Aver- age num- ber of rooms	Occu- pied by non- white	or more per- sons per room
531 2 3 4 5 6 7 8	*6151 74 184 *218 290 238 218 265 119	1915 18 18 49 94 67 59 58 33	1134 53 6 19 6 13 13	858 5 6 18 6 4 13 2	276	479 7 23 28 66 37 31 14	351 7 20 24 61 31 26 18 2 7	toilet 127 3 4 5 6 5 3 12	toilet	302 6 25 15 9 24 24 24 16	501 120 21 19 14 18 29	7000 8000 7500 5000 7000	5.8	1196 28 26 70 47 40 26	56 55 69 56 56 56	5.6 4.5 4.3 3.7 3.3 3.8 4.5	44 85 55 53 55 29	437 14 11 17 22 15 18 9
11 12 13 15 16 17 18 19	112 208 221 **242 *262 117 109 66 66 *146		1	6 34 39 28 36 4	5 28 43 8	13 15 24 14 29 15 13	15 9 6	4 9 12 ••• 4 3	000	12 1 3 15 17 6 14 33	27 12 16 23 17 12 11	8000 7500 6500 5500 6000 5000	6.3 6.0 6.6 5.8 5.8 5.6 5.8	59 56 47 17 16 21	5 61 61 55 57 44 44 44 44 44 44 44 44 44 44 44 44 44	3.9 3.1 2.8 3.9 4.1 4.9 4.7 4.7	50 66 41 70 34 28 18 17 36	12
21 22 23 24 25 27 28 29	61 *210 285 **164 **142 **152 28 52	55 124 41 27 29 16 30	34 101 40 18 18 16 30	66 27 14 15 7	35 13 13 9 5	1 11	1	13			10	9500 10500 7 8000 4 7 7500	3.9 5.2 7.6 6.4	36 90 30 10 22 1	5 5 6 6 5 5 5 1 4 4 4 • •	5 4.3 2.8 3.4 5 3.6 2 3.6 2 4.6 5 4.6	9 49 73 73 7 21 2 27 2 15 2 17 1 14	14 31 9 8 8 3 4
31 32 33 35 35 36 37 38 39 40	59 18	51 11 50 50 20 50 50 50 50 50 50 50 50 50 50 50 50 50	1 51 1 50 1 50 1 50 1 10 1 10 1 10 1 10	51	1 16		7	5				8000 9500 5 11500 3 + + + + + + + + + + + + + + + + + + +	5.9	3 3 4 1 1 5 5 3 5 5 5 5 5 5 5 5 5 5 5 5 5 5 5	2 6 8 7 7 6 5 9 6 7 5 8 6 6	3.1 3.1 2.1 66 2.1 99 2.1 4.9 5.3	3 20 4 3 4 12 9 2 5 4 6 1	24 6 8 5 5 1 1 1 1 1 1 1 1 1 1 1 1 1 1 1 1 1
41 42 43 44 45 47 48 50	20 7 9: 9: 2: 5:	1 8 7 3 5 3 1 2 3 1 4 1	4 86 2 3 2 2 6 2 8 1	0 6: 2 2: 5 1 1: 8 2:	1 1: 5 1: 7 :	5	6 2	2	5		1	0 600 0 850 4 7 1 2 5 6 600	6.0	2 6 2 1 2 2 4 7	1 6 3 5 8 5 7 9 6	: ::	8 6 6 1 2 3 9	2 6 2 3 6
52	7'	9 5	3 5	5	1	2	• ••	• •	· ··	• •	' ''	' ''	1 "	• 5	51	2 2 •		
532 • • • • • · · · · · · · · · · · · · ·	20° 18 22° 22° *12° *26°	7 6 7 6 7 7 4 9 16 7	8 1 1 2 3 8 1 4 1 5 4 16	5 6 1 7 1 2 1 2 7 7 6 7 7 7 7 7 7 7 7 7 7 7 7 7 7 7 7	5	6 4 4 7 8 2 8 2 	9 5 8 3 1 3 0 1	2 1 6 1 1 5 5 5 5 5 5 5 5 5 5 5 5 5 5 5 5	7 2 0 0 0 0 0 0 0 0 0 0 0 0 0 0 0 0 0 0		2 1	3 1050 7 850 7 850 9 900 9 1400 3 1300 12 1150	4. 4. 5. 5. 6. 6.	9 5 8 4 2 2 8 2 1 3	59 12 13 13 24 31	70 3. 66 3. 70 3. 70 3. 74 2. 59 2. 552 2. 558 3.	7 4 8 2 2 4 9 • •	4 19 1 16 6 14 9 10 1 7 6 20 5 2
10 12 13 14 15 16 17	18 25 *29 17 24 23 19	5 9 14 6 14 9 11 8 11 8 11 8	9 9 9 9 9 9 9 9 9 9 9 9 9 9 9 9 9 9 9	8 5 9 5 9 5 9 5 9 6 9 6 9 6 9 6 9 6 9 6 9 6 9 6 9 6 9 6	8 1 3 0 6 2 6 1 1 6 1 6 1	6 1 5 9 4 7	3 7 7 9 2	3 3 4 4 7 2	3 3 2		8	6 44 900 44 650 21 900 12 951 10 850 16 900 15 850 17 1000	00 4. 00 5. 00 6. 00 5. 00 5. 00 5.	9 5 0 5 5 5 7	56 52 39 32 61 54 29	70 4 60 4 63 3 63 3 62 3 66 3 57 3 62 3	2 5 -1 4 -7 5 -8 1	9 10 23 11 25 37 14 59 25 18 21 12 15
20., 21., 22., 23., 24., 25., 26., 27., 28., 29.,	*19 *22 * *25 * *25 * *26 * *25	109 14 104 14 107 16 103 16 102 11 103 16	74 7 13 13 10 4 12 4 59 16 17 11	11 12 10 12 19 12 17 15	55 1 53 58 27 479 54	4 2 8 1 3	50	30	2		3	7 1400 9 1150 10 • 7 8 •	500 5 500 5 500 5 500 5 500 5	.8 1 .9 1 .1 1 .4 1	45 13 26 34 43 91 99 84 45	61 2 62 2 62 3 70 3 66 3 65 2 68 3 67 2	.9 .7 .2 .2 .1 .9 .2	17 1: 11 1: 7 1: 11 1: 12 1: 6 2: 24 2: 118 2:
30 31 32 33	14	14 1:	36 (8 :	59	6	68	13 •	•	:: :		10 75 3 •	00 4	6 1	50 06 74 13	56 2 80 2	.3	2

Table 2.—CHARACTERISTICS OF HOUSING UNITS, BY BLOCKS: 1960—Con.

				All housir	ng units	by conditi	on and pl	umbing			-		Оссі	apied hou	sing units	And a few serious page	No. of Control of Cont	Alexander and the second
				Sound			Deterio	orating		autoriteraturalistic and est	Ov	vner occupi	ed	Rei	ter occup	ied		1.01
Blocks within census tracts	Total popu- lation	Total	Total	With all plumb- ing facil- ities	Lack- ing some or all facil- ities	Total	With all plumbing facilities	Lack some of facili With flush toilet	or all	Dilap- idated	Total	Average value (dollars)	Average number of rooms	Total	Average con- tract rent (dollars)	Aver- age num- ber of rooms	Occu- pied by non- white	or more per- sons per room
35 36 37 38 40 41 42 43	116 *127 *276 183 1155 67 *152 70	64 27	118 73 41 38 69	29 33 72 63 23 34 51 25 7	26 26 46 10 18 18 15 25 8	8 2 14 3 10 14	***************************************	8 1 9 5 12		1	6 9 14 4 3 2 6 7	12500	5.3 6.4 4.9 5.5	75 31 29 51	74 61 65 68 66 67 64	2.4 3.2 2.7 2.7 2.8 3.0 2.7 2.5 3.2	37	12
45 46 47 48 49 51 52 53	81 142 88 63 *78 **186 99 116 **152	86 48 40 38 43 72 54	62 27 24 31 36 49 47	46 18 13 20 29 31 39	11 11 7 18 8	3	6 7 13	55 32	0 0 0 0 0 0 0 0 0 0 0 0 0 0 0 0 0 0 0				7.65 5.68	3 2 2 5 3	6 66 6 68 6 68 6 68 6 68 6 68 7 60 6 68	2.8 2.9 3.5 2.3 3.4 3.1 2.6	1	•
55 56 57 58 59 60 61 62 63	110 142 *237	136 41 5 65 6 65 7 146	128 16 24 64 5 5 7 8	116 11 24 60 52	12 5 4 6	23 9 1 5	5 1 5 ••• 1 12	3	000	•••		7	5.2	1 11 2 2 2 2 4 5 5 13	6 5: 4 56 7 50 9 70 5 5:	2+5 2+6 3+1 2+6 2+6 2+6 2+6 2+6 2+6 2+6	3	1 1
65.,, 66.,, 67.,, 68.,,	*13! **49	5 4; 9 19 2 19	4	5	1	7 36 15 18 67	30 11 6	6 4 12				5 10500 6 3	7 .:	2 3	9 6 3 8 7 6 5 5 2 4	2.9		i
533 · · · · · · · · · · · · · · · · · ·	25 *21 *14 *14 *19 **38 5 **14	1 14 3 11 6 7 1 5 9 9 9 22 9 5 8 7	1 137 1 109 5 72 6 42 7 97 3 189 1 51	97 90 90 90 42 39 75 165 51	40 19 31 32 22 24	16	7	29			1 1 1 2 2 1 1 1 1 1 1 1 1 1 1 1 1 1 1 1	7 17500 9 14500 4 19500 0 11000 2 12500 6 17000	5.00 6.00 6.00 6.00 6.00 6.00 6.00 6.00	8 10 6 8 8 5 1 18 2	0 6 3 7 0 5 9 8	9 2.0 9 2.0 9 3.0 4 3.0 2 2.0 6 3.0	77	1 1
10 11 12 13 14 15 16 17	* 12 3 * 8 * **11 • 26 32	2 6 2 1 2 2 5 5 5 1 12 8	9 60 0 5 8 7 7 4 • • • • • • • • • • • • • • • • • •	2 2 2 2 2 2 2 2 2 2 2 2 2 2 2 2 2 2 2	3 32 16 17 7	20 20 20 20 20 20 20 20 20 20 20 20 20 2	17	12 13 15 15 15 15 15 15 15 15 15 15 15 15 15		# 1	1 1		0 3.	7	14 7	8 2. 5 2. 7 3. 6 4. 6 3.	8 2 2 3 4 4 4 4 4 4 4 4 4 4 4 4 4 4 4 4 4	1
20., 21., 22., 23., 24., 25., 26., 28.,	**13 **12 **11 **11 **11 **11	7 3 7 2 6 12 4 7 6 8 2 1 7	0 20	20 7 1 9 44 7 7 2 1 1 6 3 1	7 107	10 65 65 65 67 7	1 1 1 1 2 3 3 3 3 3 3 3 3 3 3 3 3 3 3 3	2 2!		0 4 6 5 6 7 6 7 6 7 6 7 6 7 6 7 6 7 6 7 6 7	4		0 6	7	75 9 21 5 63 8 44 8	6 4. 7 3. 0 2.	2 2 2 2 2 2	1 1 1 5 5 5
32, 33, 35, 36, 37, 38, 39, 40,	**25	57 1 25 1 50 4 2 6 53 9 47 4 24 15 78 39	3 6 0 1 1 1 1 9 9 9 9 1 1 1 1 1 1 1 1 1 1 1	5 2 	3 1 1 5 4 8 9	1 1	8 40 40 40 60 70	1 1 1 1 7 7 9	5	* * * * * * * * * * * * * * * * * * * *	2	2	3	1 1 3	14 29 92 38 47 67	55 3. 51 1. 55 3. 78 2. 78 2. 79 2.	1 1 1 1 1 1 1 1 1 1 1 1 1 1 1 1 1 1 1 1	2 4
43, 44, 45, 46, 47, 48, 49, 50, 51,	*1: *** *** *** 2: 1: *** 2: 1: ***	7 54 12 56 10 57 5 15 60 19 64 11 70 19	4	3 10 6 8 9 3 •4 19 2 12	2 1 7 1 4 2 4 7 4 2	1 1 9 5	1 3	8	2			3	300 4		96 90 37 93 26 83		17 16 16 16 11 15	1 2

Table 2. — CHARACTERISTICS OF HOUSING UNITS, BY BLOCKS: 1960—Con.

]	· . · · · · · · · · · · · · · · · · · ·		All housin	g units	by condit	ion and p	lumbing	4				Oces	ipied hou	sing units			
Blocks				Sound			Deterio	rating			- O _W	ner occupi	ed	Ren	ter occup	ied		1.01
within census tracts	Total popu- lation	Total	T'otal	With all plumb- ing facil- ities	Lack- ing some or all facil- ities	Total	With all plumb- ing facil- ities	Lack some facil With flush toilet	or all	Dilap- idated	Total	Average value (dollars)	Average number of rooms	Total	Average con- tract rent (dollars)	Average number of rooms	Occu- pied by non- white	or more per- sons per room
54 55 57 58 60 61 62 63	16 55 227 *93 .69 61 116	9 172 172 56 88 2	150 1 1 32 65 88	149 1 1 11 65 88	21	22 3 3 24 3	2	16 22 21 2 2 2 2 2 2 2 2 2 2 2 2 2 2 2 2	•••	16	1 3	0 0 0 0 0 0 0 0 0 0 0 0 0 0 0 0 0 0 0		7 132 17 4 32 45 88	64 41 45 58	2.0	116 20 2 1	1 9 4 1 5
65 66 67 68 70 72 74 75	59 119 52 **20 218 210 13 472	51663 345 250 160 160 160 160 160		44 60 7 102 138	7 6 15 8 12	10	4	9	1	1	3 5 11 11 2	9000	2.8	25	65 45 62 69	2.6	5 5 9	1 3 2 12 4
78 79	11	5 3		:::	•••		:::	. 5		•••			***			:::	•••	***
534 2 3 5 6 7	**3185 181 46 144 255 *390 7 73 80	1049 76 35 48 113 122 3 31 24	50 18 35 24 82 15	285 50 18 28 22 68	93 7 2 14 6	379 26 12 13 88 33	3 9 64	203 2 9 3 24 15	1	292 5 1 7 13 6	12 4 18 18 40	11000 7000	5.6 6.5 6.1	56 20 28 83 75	56 45 51 47 48 37 48	3.8 2.4 3.0 2.8 3.4	68 24 46 101 115 30 22	22 26 •••
10 · · · · · · · · · · · · · · · · · · ·	72 19 22 52 **360 7 **34 39 2	1	3 13 28 3	1 1 4 28	29		:::	3	3	3	i		6.0		5 52 8 1	3.2 4.5 2.9	15	1 2
31 32 33 34 35 40 41	9 15 46 16 47 79 79 86 14	10 20 23 23 20 6	2 9 7	5	2 9 2 4 17	10	1 1 1	7 4 8 6 8 10	1	7 4 2 4 6 12 20 2	12	4500 5000	5.3	16	5 36 5 36 5 38 6 38 7 35 7 35	3 3 2 3 5 5 5 5 5 5 5 5 5 5 5 5 5 5 5 5	10 10 19 22 20 18	2 4 1 2 5 7 9
43 44 45 46 47	*479 63 111 101 90 35	30 39 48 31	3 3	3 2 3 1		16 10 36 10	39	16 7 24 6	3	11 27 9	14	5500 4500 8000	5.1 4.6 4.5	2! 2 3:	5 4: 5 4: 2 4:	3.2 3.3 3.3 3.3	2 33	5 12 5 5
535 2 3 6 12 13 14 15	96 73 152 24 109 57	29 18 38 26 16	38 38 38 35 31 35	38 2 2 2	2	10	2	1	2	10 15 22 12	36	9500 11500 3 4500 5 5500 5 11000	5.0		2 4 4 3 7 2 7 4 4	1 4.6 9 4.6 9 4.6	2 2 2 2 3 3 7 2 2 1 1 1 5 5 5 5 5 5 5 5 5 5 5 5 5 5 5	6 6 3 4 4 2 21
17 18 19 20 21 23 24 25	184 182 33 27	31 21 32 34 34 45 46	1 2 4 2 2 4 5 4 5 6 6 6 6 6 6 6 6 6 6 6 6 6 6 6 6	2 1 1 1 2 4 5 1 6	2	15	3	15		13 13	20	3500 9 1250 9 1250 1250 1250 1050	5.8 0 5.0 0 5.2 0 5.3 0 5.3	1 1 2 2 2 3	3 3 3 4 3 6 3 1 4	5 4	5 2: 5 1: 5 2: 5 3: 2 2: 6 4:	13 7 7 12 6 9 5 11 1 1
27 28 29 30 31	94 39 239 *72	103	20 9 103 48	103					• • •		20	1150	5.0	9	4 9	0 4.	0 8	5 9 1 7 5

Table 2.—CHARACTERISTICS OF HOUSING UNITS, BY BLOCKS: 1960—Con.

				All housi	ng units	by condit	ion and p	lumbing	···				Occı	apied hou	sing units			
D) .				Sound			Deteri	orating			Ov	ner occupi			iter occup			
Blocks within census tracts	Total popu- lation	Total	Total	With all plumb- ing facil- ities	Lack- ing some or all facil- ities	Total	With all plumb- ing facil- ities	Lack some facil With flush toilet	or all	Dilap- idated	Total	Average value (dollars)	Average number of rooms	Total	Average con- tract rent (dollars)	Average number of rooms	Occu- pied by non- white	I.01 or more per- sons per room
33 34 35 36 37 38 40 41	109 171 **94 54 17 100 85 146 68 *174	36 60 27 27 6 43 26 532 532	18 29 42 32 20 44 8	12 13 4 1 21 12 32 32	6 16 11 8 12 6 1	15 18 3 11 6 9	0 75127 N N55	7 1 4 4	•••	5 8 7 3	17 17 5 6 2 23 11 23 3	8000 7500	5 4 5 6 · · · · · · · · · · · · · · · · · ·	16 42 22 15 4 17 15 28 19	61 43	4.8 3.8 3.2 4.4 3.9 4.3	33 59 27 21 6 39 26 51 22	4 10 4 2 1 1 2 4 2
43.1. 48.1. 45.1. 46.1. 48.1. 49.1. 50.1. 51.1.	75 125 2391 49 48 114 57 81 *141	28 47 747 22 22 37 24 24 32	5 22 745 5 18 13 19 27		7 1 1 4	18 14 18 11 5	19 9 2 13 1 8 3 2 10 17	4 11 5 13 10 8 3 4	•••	5 4 3 1	5 12 12 3 15 9 6 21	7500 6500 10000 8500	4.8 5.6 3.2 6.1 4.6 6.5	727 21 18 18 15		4.1 3.4 3.5 3.1 4.2 4.0 4.5	27 44 739 21 21 33 24 24 38 31	2 7 194 2 1 5 2 4 3
53 54 55 56 57 58 60 61	132 82 **101 201 176 24 38 17 20 *101	47 27 27 90 77 12 22 9 10 32	38 12 1	31 8	7 4	31 15 7 26 64 4 13 8 9	17 12 6 9 24 ••• 10	14 2 1 17 40 4 3 7 8 2	1	15 12 20 26 18 8 1 1 23	10 10 12	5500 9000 8500	5.2 5.1	12	53 52 72 72	3.8 4.3 2.8 3.6 3.0 2.6 3.6 4.0 3.6	12 20 9 9	100 25 15 100 1100 1000 1000 1000 1000 1
536 2 3 4 5 6 7 8	*3966 62 20 34 61 141 83 53 47	1180 24 8 11 20 47 23 20 16 26	956 2 ••• 11 19 45 20 20 24	930	26		132 5 2 1 2	50 3 2	3	39	779 10 7 7 6 28 14 16	9000 5500 4500 10000 9000 10500 12000	5.1 4.2 4.0 4.6 4.8 5.1 5.2 5.2	325 11 4 14 18 7 3	67 70 73 76 72	4.3 3.7 4.1 4.0 5.0	18 14 14	183
114 13 14 15 20 21 22	64 64 610 11 16 **217 171 61 68 82	19 21 173 4 3 51 48 22 21 21	51 45 22 21	19 21 101 101 43 44 22	5 8 1	55		6	1	12	16	9000 10000 6500 8500 8500 9500	4.9 5.1 4.7 4.8 5.4 4.7	46 46 47 17 10	62	4.0	11 11 97	42 42 16
25 26 27 28 30 31 32 33	66 122 148 130 152 *198 25 *86 46	23 42 39 44 45 55 7 21 15 42	37 39	37 39 34 36 6 15	1	• • •	2 4 7 13 1 2	6	* * * * * * * * * * * * * * * * * * *	1	30 7 12	9500 9500 9500 8500 8000 6500 7500	4.8 5.1 5.3 5.4 5.7 5.4 5.9 4.8	8 4 9 16 21	63 59 66	3.6 3.8 4.3	30 21 25	1 4 5 6 4 8
35 36 37 38 39 40 41 42	114	2 33 36 52 42 40 41 23	26 39 42 38 35 22	38 42 38 35	2	2 6	2 2	4	4 0 0 0 0 0 0 0 0 0 0 0 0 0 0		10 19 27 27 28 35	8000 9000 8000 9500 9500	4.8 4.9 5.2 4.8 5.5	15 17 13 11	60 68 71 67 68	4.7 4.5 4.2 3.8 3.6	14 19 11 21 27	6 6 6 6 6 6 6 6 6 6 6 6 6 6 6 6 6 6 6 6
537**** 1 *** 2 *** 3 *** 4 *** 5 *** 6 *** 8 *** 18 ***	73 82 33 48 69 *84	11 14 20 17 4	13	7 25 8 12 12 7	15	10 3 3 2 5 10	2 2 2 5 8	1	18 2	1	14 5 8	6000 6500 7000 6000 5500 7500	4.9 5.0 5.5 6.2 5.2	14 5 4 11	55 55 56 69 56	5.3 4.2 4.6 4.8 5.3	2	63
19 20 21 22 23	25 26 90	7 8 31 11	7 8 30 11	7 8 28 11	2	1	1		•••		19 19	7500 7000 7000 6500	5.2 4.8 5.2 4.7	11	5 55	4.8		1 3

Table 2.—CHARACTERISTICS OF HOUSING UNITS, BY BLOCKS: 1960—Con.

ing and a second second to the second		(Approxime the property)		All housin	ig units l	oy conditi	ion and p	lumbing				·	Occu	pied hou	sing units			
n, (Î		ng abidable na anakana anagama.	Sound		and the second second	Deterio	orating			Оw	ner occupio	d [Ren	ter occup	ed		1.01
Blocks within census tracts	Total popu- lation	Total	Total	With all plumb- ing facil-	l.ack- ing some or all facil-	Total	With all plumb- ing (acil-	Lack some of facili . With flush	or all	Dilap- idated	Total	Average value (dollars)	Average number of	Total	Average con- tract rent (dollars)	Aver- age num- ber of	Occu- pied by non- white	l.01 or more per- sons per
24 · · · · 25 · · · · 28 · · · · 34 · · · · 36 · · · · 37 · · · · 38 · · · ·	84 **35 16 101 69 100 148	23 10 15 34 17 20 39	23 15 15 19 11 22	23 9 11 14 7 10 22	ities	1 14 8 7	ities	toilet	toilet	5. 2.5	11 6 26 11 13	7500 6500 5500 7000 8000 6000	4.1 5.7 4.7 4.0 5.8 5.3	11 15 7 5 7 17	47 • 52 54	5.4 1.3 4.3 3.8 3.6 3.9	20	4 1 6 7 9
538 2 3 4 5 7 8	*4022 26 36 85 72 113 488 322 204 65	1200 9 14 28 19 27 138 88 65	812 9 9 21 16 18 108 74 37	84	163 5 2 9 24 24 18 17 3	248 • • • • • • • • • • • • • • • • • • •	137 2 7 1 2 3	106 2 1 6 7 12	5	140 3 4 3 16 12 14	35	10000 7500 6000 7000 7000 6500 7000	5.1 4.7 4.7	501 5 5 10 6 9 75 50 26	42 39 56 29 57 48	4.4 5.0 3.6 4.5 3.7 3.9	26 18 26 32 33 40	2 3 3 9 26 25
10 12 13 14 15 16 17 18	77 74 76 72 86 *112 *136 92 135 65	34 22 25 27 35 37 27 27 28	10 7 23 17 22 30 20 23	18 13 22 28 19	2 1 2	13 2 6 10 7 7 11	2 6 5 5 7 8	5		3	13 16 22 18 24 20 20	4500 7500 6000 7500 5000 7000 6500	5.1 4.8 5.1 5.2 5.2 5.2	16	49 49 49 49 49 49 49 49 49 49 49 49 49 4	4.4 4.4 5.0 3.9		3 2 5 5 5 5 5 7 11 3
20 21 23 25 25 27 28	28 85 118 67 107 129 121 61 275	8 26 28 18 1 31 35 31 20 80	12 11 22 14 18	10 9 20 10 18	2 2 4	18 9	49 2 5 7 6	8 4 3 4 10 3			1 1 1 1 1 1 1 1 1 1 1 1 1 1 1 1 1 1 1	5000 4500 4500 5000 5000 5000 8500	4.5 4.7 4.5 5.1 5.8 5.7 5.0	12	9 41 9 91 9 45 4 56 9 56 9 37 2 4	3.6 4.5 4.5 4.5 5. 3.6 2. 2.6 7. 4.5	5	7 6 18
30 31 32 33 34 36 37 38	123 50 55 15 38 30 2 3 7	14 7 11 10 1 1	10	22 5 5	2 5	7 4 3 1 2	3 1	j ī			5 5 5 5 5 5 5 5 5 5 5 5 5 5 5 5 5 5 5 5	4000 4500 4500 4500	4 . 4 4 . 4 5 . 2		5 32 5 4 7 4 4	3 3.4	2	
40 42 43 44 45 46	2 32 61 67 56 71 134	24 27 25 31	20 21 31	17	3 3	1					2 1	850 9 600 6 750 5 500	5.8 5.2 5.3 5.4	1	7 3 8 6	6 3.4 5 4.1 7 4.1	0	
539 · · · · · · · · · · · · · · · · · · ·	**3754 **1354 *88 152 61 27 53 55 27 **18	74 29 44 19 9 14 21	11	5 72	2 1 2 2 3 3 3 3 3 3 3 3 3 3 3 3 3 3 3 3	25	5 6 6 6 6 6 6 6 6 6 6 6 6 6 6 6 6 6 6 6	20	2	2	6 1 1 1 1 2 2	1150 600 750 8 800 5 700	5.00 5.00 5.00 5.00 5.00 5.00 5.00 5.00	6 2 2 0 0 0 0 0 0 0 0 0 0 0 0 0 0 0 0 0	7 6 2 6 5 9 4 4 6 4 4 6 4	2 3. 4. 4. 7. 2. 7. 7. 7. 7. 7. 7. 7. 7. 7. 7. 7. 7. 7.	9 2 4 1 1 5 5 1 1 1 1 1 1 1 1 1 1 1 1 1 1 1	1 1 1 1 1 9 9 4 4 6 6
20 22 23 24 26 29 30 31	27	53 41 125 11 14 7 25 40	12 12	5 2 3 3 12 3 5 5 7 1 1 7 7 1 7 7 7 1 7 7 7 7 7 7 7 7	77 23 44 22 33 44 44 44 44 44 44 44 44 44 44 44 44	2 10	7 1 2 2 2 2 2 2 2 2 2 2 2 2 2 2 2 2 2 2	2	5 22		2 1	9 800 3 7 1050 4 2 9 550 4 1 450	0 4.0	6 11	59 55 51 5 7 7 4 7 9 4 1.9 5 1.9 5 7 5	1 2 3 4 8 3 5 8 3 5	9 2 1 1 1 9 1 1 8 1 9 3	2 1 2 1 2 0 3 0 6 1
33 34 35 36 37 38	70 130 92 *210	10 44 16 37 16 56	1	7 0 5 4 1 3	5 1 1 2	1 3 3 1 1 1 1 1 1 1 1 1 1 1 1 1 1 1 1 1	3 0 3 1	0 1 5 1 6 2	2	2	1 1 2 2	9 700 5 700 1 500 0 600 2 650 5 450	4. 0 5. 0 5. 0 5.	0 7 • 1 6 8	5 30 15 25 5	18 4 26 4 50 3	2 9 16 2 4 13	9 5 9 1 9 1 1 1 1 1

Table 2.—CHARACTERISTICS OF HOUSING UNITS, BY BLOCKS: 1960—Con.

				All housir	ng units	by condit	ion and pl	umbing	21,00- <i>1</i>				Осеч	ipied hou	sing units	arive backer		Aug and Aug
				Sound			Deterio	rating			Ov	vner occupi	ed.	Ren	ter occup	ied		1.01
Blocks within census tracts	Total popu- lation	Total	Total	With all plumb- ing facil- ities	Lack- ing some or all facil- ities	Total	With all plumb- ing facil- itics	Lack some of facili With flush toilet	or all	Dilap- idated	Total	Average value (dollars)	Average number of rooms	Total	Average con- tract rent (dollars)	Average number of rooms	Occu- pied by non- white	or more per- sons per room
540 · · · · · · · · · · · · · · · · · · ·	*3849 1 56 83 74 77 143 *84 109	1377 4 26 28 29 25 43 29 42 30	566 21 1 20 32	328 10 14 29	238	544 ••• 17 21 3 2 9 10 17	1	347 1 17 18 7	5	267 7 28 1 40	385 4 1 4 19 13 19	6500 7000 6000	5.6 6.1 5.5 5.4	838 20 26 28 20 21	43 42 50 42	3.3 3.7 4.7 4.1	25 42	241 263 412337
10 13 14 15 16 17 18 19	*134 **60 44 28 18 38 50 **75 86	11	16 27 1 1	21 11 5 1 1 4 8		5 23 1 1 9 5 22 9	19 1 1 5 ••• 5	5 2 4 17 8	* * * * * * * * * * * * * * * * * * *	25 25 25 13	7 1 3 2 7 4 5 7	6000	6.4 6.1 5.0 6.0 4.6 7.3	16	51 38 46 59 84 73 55	3.6 2.9 1.9 2.5 3.4 3.0 4.2	18 23 15 8 18 20 10	44 44 17 17 17
21 22 23 24 25 27 28 29	74 **89 54 *180 70 53 257 *83 221 207	20 54 23 13 80	12 13 34 21 6 44 16	10	12 2 26 6 26	12 27 20 2 7 33 6 19	2 1 8 2 3 10	8 10 10 4 23 6 15	• • •		11223	7 8500 2 9000 2 6500 6 6000 8000	5.0 6.3 6.5 7.0 5.5	20 1	7 54 44 45 51 54 54 45 45 45 45 45 45	3.9 3.7 4.5 3.9 3.9 3.9 4.3	13 20 51 23 13 67 22 64 44	3 9 3 5 15 8 18 20
31 32 33 34 35 36 40 42 43	137 79 49 8 2 30 11	24 4 1 11 4 1 37	16 23		8 6	25	7	5 3 1 19			1	7 8500 1	5.	2	1 45 0 64 8 47	1 - 9 2 - 8 7 2 - 4	27	4
44,,, 45,,, 46,,, 47,,, 56,,,	*195 234 *92	63 75 25	29 18	9	9	13	15	18 33 8		1	2 2	2 6500	4.0	3 2	6 4: 1 4: 3 4:	3 3.6 5 3.9 7 3.1	53 58 7 24	17 19 7
541 • • • • • 6 • • • 6 • • • 6 • • • 10 • • • 13 • • • 20 • • 21 • • • 22 • • • 22 • • • • 6 • • 6 • • 6 • 6	86 30 46 46 11 **18	115 40 18 3 5 6	114	26	14	18	1 1 1 1 1 1 1 1 1 1 1 1 1 1 1 1 1 1 1 1	5 4 4			2	1		1	9 8 8 5 8 5	1 1.12 1.15 5.15 5.15 3.15	5 5 6 8 6 8	4
26 27 28 29 31 32 35 36	**36 10 67 98 108 34 64	17 17 18 18 18 18 18 18 18 18 18 18 18 18 18	19	35	10	13 26 39 80 36	5 12 4 5 25 5 80 5 35			3	2	1		33 66 77 22 23 13	1	4 2. 4 2. 2. 2. 2. 2. 2. 2. 2. 2. 2. 2. 2. 2. 2	2	1 1 1 2 2 1 1 1 1 1 1 1 1 1 1 1 1 1 1 1
38 39 43 46 47 50 51 52	34 27 **124 115 117 117 119 119 119 119 119 119	1 14 14 15 15 15 15 15 15 15 15 15 15 15 15 15	25 7 3 4 1 1	28	3	10	7	100		1 1 3	2 B 4 7	2		2	76 7 14 9 17 5	7 2.	9 11 3 4 5 5 5 6 6 6 6 6 6 6 6 6 6 6 6 6 6 6 6	1 1 2 4 5 5 2 2 3
56 60 65 69 70 74 81 82	**3 3 5 5 6 12 2	9 16 5 36 6 36 9 46 7 45	7 36	3	5	2. 4. 4.	4 4 2 2 1 6	2 2 1	7		.0	2			11 7 27 4 133 4 11 6 37 5 17 6	7 3. 1 3. 1 3. 1 4. 2 2. 2 2. 2 2. 2 2. 3 3.	3 1 7 0 8 4 3 1 3 3	2 1 6 2 6 4 7

Table 2.—CHARACTERISTICS OF HOUSING UNITS, BY BLOCKS: 1960—Con.

				All housir	ng units l	oy condit	ion and p	lumbing					Ocei	pied hou	sing units			gwwaa a
				Sound			Deteri	orating			Ov	ner occupi	ed	Rer	iter occup	ied		1.01
Blocks within census tracts	Total popu- lation	Total	Total	With all plumb- ing facil- ities	Lack- ing some or all facil- ities	Total	With all plumb- ing facil- ities	Lack some facil With flush toilet	or all	Dilap- idated	Total	Average value (dollars)	Average number of rooms	Total	Average con- tract rent (dollars)	Average number of rooms	Occu- pied by non- white	or more per- sons per room
84 85 87 92 93 97 102 109	**44 **20 55 280 449 78 96	19 MM MO 20 20 20 20 20 20 20 20 20 20 20 20 20	250 392 52 58 9	99 392 25 53 9	151 27 5	12 43	20	23	•••	7	23		1.2	16 38 245 362 52 58	50 87 103 68 97	2.6 1.7 1.1 1.7 3.5		25 56 60 2.55
110 111 112 123 125 126 129	**60 **88 **101 12 *103 7 66 **10 19	33 37 55 8 73 5 5 53	4 38		38	31 23 53 72 1 15 12 21	27 10 39 12 7	60 1 8		2 14 2 8					5 57 5 61 5 60 5 60	2.1 3.5 2.0 1.2 1.0 1.8	34 34 8 47 1	13
131 137 139 147 149	**13 20 11 2 5 26	20 11 1	11	11	:::	20	14		• • •		2			20	9 90	1.0		
542 · · · · · 2 · · · · 2 · · · · · 4 · · · ·	*5508 96 14 2 36 31 108 45 24	41 5 17 42 54	39 5 1	39		1022 1 3 7 17 29 50 16	14 20 41	3		13	1	5500	7.0	2:	6 62 4 62 5 63 7 60 5 40 0 43	2 2.8 3.0 4.4 3.0 3.0	1 1:	3
11 12 13 14 15 18 20 21	124 119 42 32 173 48	150 150 150 150 150	13 16 16 14 14 15 14 15 14 15	145	6	17 14 18 20	11	3 3 4		13 22 19			7.6	13	1 4 4 6 6 6 6 6 6 6 5 5 5 6	7 3. 5 3. 1 2. 0 4. 1 1. 1 1. 7 1.	9 1	12 12 3 1 2 2 4
23 24 26 27 28 29 31 33	40 54 77 68 163 164 88 **125	2 2 2 3 5 5 8 5 5 5 5 1 5 5 5 5 1 1 1 1 1 1 1 1	3 18 3 18 8 23 8 2	3 14	9	15 47 64 26	27	20 1 1 7 20 1 4 4 40 5 1		12	7 7 7 7 7 7 7 7 7 7 7 7 7 7 7 7 7 7 7 7	3 2 3 4 4 3		2 1 2 4 6	4 6 4 6 5 5 2 4 6 4	8 4. 3. 2. 2. 2. 2. 2. 3. 2. 3. 3. 3. 3. 3. 3. 3. 3. 3. 3. 3. 3. 4. 4. 4. 5. 5. 5. 5. 5. 5. 5. 5. 5. 5. 5. 5. 5.	29 46 77 39 1	1 11 6 6 21 8 13 7 2
35 36 37 38 39 40 42 44 45	**97 47 55 17* 34 11°	7 2 7 2 7 3 8 4 2 9 10 2 8	1 1 1 1 5 5 5 5 0 9: 6 7' 5 1 1	1 1 2 1 1 3 8 7 2 0	1 · · · · · · · · · · · · · · · · · · ·	30	21 21 21 21 21 21 21 21 21 21 21 21 21 2	5 1 3 7 2 1 3 3	2 2 3 0 7	2	B	2	6.	2 2 2 2 2	59 7 .8 5 .87 4 .82 3 .24 4	4 3.	1 0 0 0 1 6 3	4 9 3 2 1 2 2 17
46 47 48 49 50 51 53 54 55	*70 8: 10 1: **6: **17: 9	6 4 5 5 6 1 5 1 3 8 7 9 23	8 1 8 5 6 3 8 7 4 21	5 1 1 1 3 8 2 6	1 199	2 3 1 3 3	2 2 2 3 3 1 2 3 3 4 4 4 4 4 4 4 4 4 4 4 4 4 4 4 4 4	7 8 0 3 1 1 2	5	2	2 9	2 2 2 1		4 4 4 4 4 4 4 4 4 4 4 4 4 4 4 4 4 4 4	10 5 12 4 19 5 6 •• 26 3 32 7	51 2. 51 2. 55 3. 55 3. 50 2. 70 2. 51 1.	8 0 1 7 0 2	2 4 6 3 3 5 5 3
56 57 58 59 60 61 64 65	**12 10 20 **9 2 2	9 4 1 4 5 10 4 5 6 2 7 6 9 4	7 1 3 8 1 1 2 4 1 8 3 4 1	5 1 1 1 3 1 5 3	8 1 1 8 3 1 5 5 1 1 1 1 1 1 1 1 1 1 1 1 1 1 1 1	1 1 1 2 2 4 4 3 · · · 3	5 177 135 1	2 1 6 1 3 4 1 2 2	3 5 4 4	1	5 1	2 550	30	3 6	27 71 36 21 11 61	52 2 49 2 57 2 50 2 51 2	9	122211

Indianapolis, Ind.

Table 2.—CHARACTERISTICS OF HOUSING UNITS, BY BLOCKS: 1960—Con.

	minimus samps as a	icanole tropica (Table 1984)		atunaucommun	entrare exemples of the			THE PERSON NAMED IN COLUMN										
. 7946 			grissburg them a margarys see	All housir	ng units	y condit	ion and pl	umbing					Occi	upied hou	ising units		,	
Br. a.				Sound			Deterio	rating		-	Ow	ner occup	ed	Rei	nter occup	ied	1	1.01
Banche workers removes tracte	Total popu- lation	Total	Total	With all plumb- ing facil- ities	Lack- ing some or all facil- ities	Total	With all plumb- ing facil- ities	Lack some o facili With flush toilet	rall	Dilap- idated	Total	Average value (dollars)	Average number of rooms	Total	Average con- tract rent (dollars)	Average number of rooms	Occu- pied by non- white	or more per- sons per room
58 70 71 72 73 79 80 84 85	11 17 49 139 36 6 **38 59 38 26	21	4 2	7 44 1	20	23	42	3	0 0 0 0 0 0 0 0 0 0 0 0 0 0 0 0 0 0 0 0	39	1			1 2 4 1 5	7 44 9 52 2 5:	2.0 1.6 2.1 1.9 1.9	1 1 1 5	.4 21 .7
58 90 93 95 97 90 100 102	90 45 18 49 45 20 20	58 16 45 37	1 4 3	5	16 44 37	41		41 ••• ••• 2 7 16						1 4	.5 3 15 2 37 3	7 1.5 2 1.6 7 1.5 5 1.6	5 1 2 5 0	
543 2.44 3.44 8.44 9.44 11.44 12.44 13.44 14.44	38 28 28 33 31 91 92	2 2 1 3 4 5 5 3 4 3 4 3 4	5	14	1 · · · · · · · · · · · · · · · · · · ·	20	20 5 3 5 5 2	5	•		5 54	2	5.	2	22 9 4 25 8 41 32 59	53 4. 54 4. 56 3. 53 2. 59 2. 54 3.	7	1 2
16:00 17:00 18:00 22:00 23:00 25:00 27:00 28:00 29:00 30:4	15: 15: 2 8 3: 9	6 1 2 4 7 8 2 0 1 1 2 1 9	5 2 8 • • • • • • • • • • • • • • • • • • •	1 2	5	2	.			1	6 5 2	•	00 4 00 3 00 5 00 5	8 3	8 30 1 12 5 18 65 10 5	44 3 1 5 5 3 5 4 5 5 5 5 6	.8 .9 .6 .6 .1 .2 .1	1 1 1
31 32 33 34 35 36 38 40	13 13 14 16	3 7 1 12 12 15 2 18 2 2 3	2 .	:: ::	7	66.77 11 33	5 2 1 5 8	6 10	22 5		5 22 3	2 18 3 6 50 17 55	00 5 00 5 00 5	• 1	4 11 1 4 23 16 58	47 4 37 4 51 2 30 1	.4	2
45 45 46 48 49 50 51		51 58 72 52 15	55 7 25 20 12 57	16 13 16 5	3	1 2 1	5 5 17 1	3144	1 1 1 1 1 1 1 1 1 1 1 1 1 1 1 1 1 1 1 1		15	1 50 2 10 60 9 31 5 41 18 61	500 6 500 7 500 5		15 24 1 11 8 7 13	47 2 48 3 44 3 71 5 47 43 4 45 4	5.7 5.0 5.3 1.1 1.6	2 3 14 3 1 8 11 + • • • • • • • • • • • • • • • • •
54. 55. 56. 57. 58. 59. 60. 61. 62.	• • • • •	67 69 45 5 7 68 30	28 33 22 2 2 4 20	8	7 9	1 5	15 1 21 2 7	0 7	8		3 5 7	943	500	5.1		46 53 43 48 50 34 62	3.8 4.8 3.8 3.8 3.8 3.8 3.8	1
65. 66. 67. 68. 69. 70. 71. 72. 73.		48	21 15 5 23 22 12		H		5 7 4 18	4 15 3 3	3		12 8 5 12	2 1 1 1		5.5	12 18 8 3 17 10 11 7	39 44 47 37 46 42 41	5.1 4.1 3.7 3.8 3.4 3.3 3.8	2
78 79	*1	73 180 43 10	26 43 23	12 5 7 2	7 .	1	9 37 16 5	5 31 8 5	6 8		5			6.0	19	60 49 41	4.0 3.0	

Table 2.—CHARACTERISTICS OF HOUSING UNITS, BY BLOCKS: 1960—Con.

				All housin	g units	by condit	on and p	lumbing					Осет	ipied hou	sing units			
	ľ		.,	Sound			Deterio	orating			Ov	vner occupi	ed	Ren	ter occup	ied		1.01
Blocks within census tracts	Total popu- lation	Total	Total	With all plumbing facilities	Lack- ing some or all facil- ities	Total	With all plumb- ing facil- ities	Lack some of facili With flush toilet	or all	Dilap- ida ted	Total	Average value (dollars)	Average number of rooms	Total	Average con- tract rent (dollars)	Average number of rooms	Occu- pied by non- white	or more per- sons per room
544 2 3 6 7 8 9 13	*4714 174 80 48 133 164 138 133 230 139	1457 625 20 46 42 46 45 53	979 38 14 1 29 21 26 32 34 22	850 24 12 1 19 17 20 21 18 20	129 14 2 10 4 6 11 16	396 13 7 7 10 14 17 9 8	28 653 4 55 5 5 10 2 8 6 6 6 7 7 7 7 7 7 7 7 7 7 7 7 7 7 7 7	110 7 2 4 6 9 12 4 3	1	82 9 4 12 7 7 3 4 11	12 7 4 23 20 20 19	6000 5500 5000	5.0 4.9 5.1 5.6	18 24 24	29 46 38 44 45 42 52	4.3 4.4 3.9 4.4 4.3 3.7 4.4	1 9 4 8 33	9
17 19 25 27 28 29 30	103 3 164 132 178 119 116 228 116	29 1 43 34 62 40 41 57 34	16 13 20 36 33 11 15	13 20 33 33 11	3	12 37 21 39 4 8 46 19	8 46 15	4		6	16 13 17 17 17 17	6500 7500 6500 10000 11000 8500	5.3 6.2 4.9 6.1 6.1 5.7	21 19 39 21 23 35	53 62 63 65 65 65	4.6 5.6 3.2 3.8 5.1	16	16 6 4 15 5
35 37 38 39 40 41 42 43 45	68 131 255 54 185 82 93 43 58	49 21 25 15 17	53 19 34 14 14	25 50 18 26 13 9	3 1 8 1 5	11	10 15 3 9 4 5	5 1 6 4	•••		22	7000 9500 9500 9500 8000 7500 8500	7.1 7.1 6.7 5.8 5.0 6.1	2; 44 1, 2 2, 1 1, 2 1, 1	4 6: 2 6: 5 6: 5 6: 7: 5 7: 5 7:	9 4.5 5 5. 9 4.6 5 4.5 2 3. 9 4.6 3.5 9 5.6	5	6 13 2 11 8 12 2 4
46 47 48 49 50	*105 *258 *359 241 135	106 132	100 100 100	56 91 99 65	15	23	13		***		1	6500 7 5500 3 5500 3 11000	5.8 6.0 3.1	3 4° 5 8 7 10° 4 5	7 64 3 74 5 5	4 4. 0 3. 4 2. 3 2.	1 3 8	23 28 15
545 2 3 5 6 8	234 35 16	30 30 30 30 30 30 30 30 30 30 30 30 30 3	7 1 2 3 5 5 7	7 25 5 25 6 5 7 7 8 7	7	20	20	5 1			2 2 2	8 750 7 750 7 900 7 900 5 1050	5.00 6.00 6.00	27 7 24 9 4 2	7 1 4 6 5 5 6 6 6 4 • • • • • • • • • • • • • • • • • • •	0 1. 2 4. 7 3. 6 4. 8 4.	0 8 7 5 3	1 3 13 6
10 12 13 14 15 16	*150 *150 *100 *22! *21	5 8 5 5 4 6 7 5 1 5 5 1 5 5 1 5 5 1 5 5 1 5 5 1 5 5 1 5 5 1 5 5 1 5 5 1 5 5 1	1 1 8 5 5 5 4 4 5 7 7 5 5	3 1; 8 8; 5 5; 4 4; 3 4;	7 3 4 3 7 3 1			1			1 4 • 2 • 1	7 0 800	5. 6. 6. 6. 5. 5. 5.	3 1 2 4 1 3 6 3 8 4 8 4	0 6 5 6 1 8 3 5 1 6 4 6	2 4. 7 5. 6 8 4. 8 4. 5 4. 5 4.	9050	4 7 2 3 5 3 15
20 · · · · 21 · · · · 22 · · · · 23 · · · · 25 · · · 26 · · · · 27 · · · · 28 · · · · 28 · · · · · · 28 · · · ·	*15' *16' 4' 6' *15.	4 6 5 4 1 1 5 5 5 7 6	0 4 5 4 1 2 1 9 5 5 5	0 2 3 4 1 5 1 9 1 4 4 3 3 8 3	2 14 5 2 3 7 7 7 1 5 2	3 2 5 1 2 • • • • • • • • • • • • • • • • • • •	6	2 8	3		1 1 1 2 2 1	7 750 600 5 800 6 800 9 800 3 700 8 700 6 650	0 4 5 0 5 0 5 0 5	8 2 1 6 8 0 7 2 1	9 6 2 8 8 32 22 6	77 2. 58 3. 51 4. 56 3. 72 5. 54 3. 58 3. 58 3. 57 4. 52 3.	6 4 4 4 4 4 4 4 4 4 4 4 4 4 4 4 4 4 4 4	3 6 6
547 • • • • • • • • • • • • • • • • • • •	21 27 11 11 8 7	9 8 3 9 0 3 3 2 8 3 1 1	2 7 8 8 3 2 9 3 5 1	5 6 8 5 1 5 1 1 1 1	8 3 2 1 9 9 5 1	1 1 2	5 1 1 1 2 2	2				77 800 89 750 86 750 950 15 850 19 800 21 850 10 850 10 850	5 5 5 6 5 6 5 6 6 5 6 6 6 6 6 6 6 6 6 6	6 7 1 7 4 3 2	20 58 13 16 9	70 5- 52 5- 54 4- 55 3- 72 4-	. 1 . 1 . 8 . 4	1 19
10 11 12 13 14 15 16	*33 32 27 18 24 57 29	4 9 5 7 8 6 7 7 7 15 3 8	3 9 4 5 0 2 6 9 15	90 97 58 5 67 6 64 14 76 6	0 · · · · · · · · · · · · · · · · · · ·		3 1 2 5	1 2 5 4 8	2	1		950 45 750 53 800 28 750 34 800 45 850 41 800 42 750 43 650	00 5 00 5 00 5 00 5 00 5	6 5 6 6 8	45 20 28 36 03 38	63 4 66 5 66 4 84 5 62 4 62 4	.4 .2 .7 .5 .6	1 3 3 1 1 1 1

Table 2.—CHARACTERISTICS OF HOUSING UNITS, BY BLOCKS: 1960—Con.

				All housin	ıg units	by condit	ion and p	lumbing					Occu	pied hou	sing units			
Blocks	Total			Sound			Deterio				Ow	ner occupie	d	Ren	ter occup	ied		1.01
within census tracts	popu- lation	Total	Total	With all plumb- ing facil- ities	Lack- ing some or all facil- ities	Total	With all plumb- ing facil- ities	Lac) some facili With flush toilet	or all	Dilap- idated	Total	Average value (dollars)	Average number of rooms	Total	Average con- tract rent (dollars)	Aver- age num- ber of rooms	Occu- pied by non- white	or more per- sons per room
548	*3600 339 368 450 113 *102 104 114 91	1107 115 112 130 31 30 35 40 36	1053 112 100 126 29 30 28 40 32 40	1027 111 97 125 29 28 39 39	26	52 32 4 2 7	48 3 11 4 2 7		•••	2	628 75 75 57 29 24 29 23	9500 9500 9500 10000 9500 9500 10000 8500	55549997086	436 35 35 69 2 4 10 10	67 75	4.6 5.1 3.2 4.0 4.2	***	117 8 12 17 1 1 4 2 2
10 11 12 13 14 15 16 17 18	*175 252 225 163 172 158 *56 112 137 162	54 76 78 47 48 46 15 38 38 47	53 75 72 42 48 46 11 38 38 47	46 69 71 40 48 46 11 38 38 47	7 6 1 2	1 1 5 4 4	1 1 5 4 4 		0 0 0 0 0 0 0 0 0 0 0 0 0 0 0 0 0 0 0 0	1	21 32 42 23 24 19 6 25 27 27	8500 9000 10500	5.47 5.47 5.49 5.57 5.57 5.57 5.57	29 32 22 24 25 10 11 19	67 64 65 60 60 64 58	4.6 4.6 5.2 5.1 4.5 4.2 4.9 5.4	***	50 66 77 44 8
549 2 3 4 5 7 8 9 10 12 14	*2442 125 142 138 *184 *184 340 209 201 137 92	850 168 481 511 564 115 69 46 30 324	16 48 48 15 16 103 67 58 423 235	655 155 348 177 155 163 67 58 423 333	28	143 65 238 20 122 9 4 7	12 2 9	7	**** **** **** **** **** **** **** **** ****	10013	423 7 23 28 27 33 6 5 75 41 30 22 19	9000 9500 10500 10000 9000 8500 10500	29888057235 39-198 544555555 545-198	33	64 57 69 56 60 72 60 72 60 72 60 72 60 60 72 60 72 60 72 60 60 60 60 60 60 60 60 60 60 60 60 60	4.398831-506 9554-506 4	. 1	46
16 · · · · · · · · · · · · · · · · · · ·	185 113 93 164 *4976 285	90 40 25 49 1630 87	68 35 24 49 1083 71	50 35 24 49 1051 71	32	16	22 5 1 434 13	71		42	15 20 14 19 755	9000 9000 9500 11500 8500 7500	5.4 5.5 5.8 5.4 5.3	66 19 10 29	61 61 61 61 61 61 61 61 61 61	2.6 5.3 5.1 4.6	1	
24 3 4 5 6 7 8 9	75 176 89 *100 *111	62 70 24 52 33 30	45 62 24 52 32 30	52 45 62 24 50 32 28	2	17 8	15 7	1 3 2 1	0 0 0 0 0 0 0 0 0 0 0 0 0 0 0 0 0 0 0		28 30 30 12 26 15 20	7500 9000 11000 7500 10000	5 · 5 5 · 9 5 · 3 5 · 2	30 31 21 11	6 6 6 6 6 6 6 6 6 6 6 6 6 6 6 6 6 6 6	1 4.5 2 5.5 7 4.5 9 4.5 2 5.0	5	
10	229 224 204 *198 207 201 305 296	72 68 65 63 65 76 116	68 30 29 21 32 76 111 80	30 29 21 32 69 101 73	7	36 41 33 4 25	2 35 31 35 22 ••• 4	3 5 6 11		1	29 46 43	9000 7000 8000 8500 8500 9500 9500	5.2 5.5 5.1 5.1 4.9 5.7	3 3 2 3 4 6	7 70 3 65 3 65 3 66 3 66 3 66 6 66	0 4.6 4.6 4.6 4.6 4.6 4.0 4.0 4.0 4.0 4.0 4.0 4.0 4.0 4.0 4.0	2	1
20 21 22 23 24 25	273 224 223	67 69 77 64	22 17 28 16	22 17 28 16		60 47 48 35	54 44 46 34	6 3 - 1	• • •	13	33 37 36	8500 10000 9500	5.7 5.9 5.6 5.6	3 3 2	2 6 4 6	6 4. 5 3.9 9 4.5	5	
551 2 3 4 5 7 8 9	169 165 139 167 167 157 8	57 54 55 54 54 63 7 59 59 54 59 54 54 54 54 54 54 54 54 54 54 54 54 54	45 42 43 36 46 6 9 42 42	45 39 38 36 44 6 9 38 42	35 5 2	9 11 9 25 7 30 11	9 11 9 20 6 30 4	5		22	31 37 31 37 37 37 37 37 37 37 37 37 37 37 37 37	10000 10000 9500 9500 9500	5.7	2 2 2 3 1 1 1	4 5 7 6 5 6 5 6 6 6 6 6	7 4.1 4.1 97 4.1 5.0 5.5 4.1	7	
10++- 12++ 12++ 14++ 15++- 16++	12 12 105 *210	33 1 7 1 41 5 39 0 83	33 7 41 39 83	33 7 39 39 83	2						21 29 22 24	9000 8000 10000	5.0	1 1 1 1 1 1 5		4 4.	3	

Table 2.—CHARACTERISTICS OF HOUSING UNITS, BY BLOCKS: 1960—Con.

				All housir	g units l	by condit	ion and pl	umbing					Occu	pied hou	sing units			
Blocks				Sound			Deterio				Ow	ner occupi	ed	Ren	iter occup	ied		1.01
within census tracts	Total popu- lation	Total	Total	With all plumb- ing facil- ities	Lack- ing some or all facil- ities	Total	With all plumb- ing facil- ities	Lack some of facili With flush toilet	or all	Dilap- idated	Total	Average value (dollars)	Average number of rooms	Total	Average con- tract rent (dollars)	Aver- age num- ber of rooms	Occupied by non- white	or more per- sons per room
18 19 20 21 22 23 24	180 160 165 151 194 234 248 309	62 53 58 58 66 70 108 106	57 52 58 58 66 61 98 78	56 524 57 62 618 78	1	5 1 9 10 28	5 1 9 6 23	4 5			20 27 38 29 29 28 45	11000 8500 9000 8000 10000 8500	6.55.47.644 6.55.55.55.55.55	37 22 15 27 35 34 60 46	66 71 69 74 62 66	3.6	1	4 74 155 28
552	2120 184 95 94 99 128 3 72 161	795 73 40 41 39 45 1 19 66	5 49	635 66 40 35 18 49 58	11 4	144 3 6 26 12 17 6	142 3 6 25 11 17	2		1	459 36 26 24 28 29 13 38	10000 10500 11000 10500 10500 8500	5.0 5.2 4.9	308 36 12 16 11 14 6	64 67 64 62 73	4.0 4.0 3.9 4.7 3.9 4.5 4.5		40 2 2 3
10 11 12 13 14 15 17	159 142 242 89 141 104 100 58	62 56 90 34 43 33 23	54 82 34 42 22 24	58 54 79 34 42 21 24 10	1	4 2 8 17 8 13	2 17 8 13	•••	***	1	42 43 44 20 22 21 8	11000 10000 11000 10500 10000 13000	5.1 5.0 5.1 5.0 5.4 5.5	11	71 72 75 66 71 71 66 66	4.7 4.3 4.8 4.1 4.4 4.6 3.8		3
553 2 3 4 5 6 7	3500 147 158 152 144 168 163 163	36 66 70	60 56 56 50 60 37 63	67	1	117 2 1 1 3 2 78	2 1 1 3		0 0 0 0 0 0 0 0 0 0 0 0 0 0 0 0 0 0	1	25 32 34 32 60 27 43	12500 12500 12000 12500 11000 11000	5.4 5.3 5.1 5.4 5.4 4.8	17	77 70	4 4 5 4 6 5 4 6 7 4 6 5 4 6 5 4 6 5 4 6 5 4 6 5 4 6 5 6 6 6 6		42 1 2 1 2 1
10 12 13 14 15 16 17	210 219 79 71 126 148 119 130 115	76 33 31 41 50 48 49	5 64 2 31 31 40 0 47 3 46 5 44	64 31 31 40 47 46 44		8 12 1	12 1 3 3 2		0 0 0 0 0 0 0 0 0 0 0 0 0 0 0 0 0 0	• • •	32 28	10000 9000 10500 12500 12000 12000 15000	5.2 5.4 5.3 5.5 5.5 5.5 5.5 5.6	10	6 7 9 6 7 9 6 7	4 4 5 7 4 6 5 4 6 5 6 5 6 5 6 5 6 6 5 6 6 6 6 6	77	2
20 21	137 129					:::		:::	:::	:::	31							
554	167 285 136 230 168 142 101 *188	5: 8: 4: 6: 4: 3: 6:	5 55 5 83 2 42 5 42 9 45 9 46 6 6 6	53 82 40 51 43 43 60	2 2 2 2 2 2 2 2 2 2 2 2 2 2 2 2 2 2 2 2	16	18 6				36 56 22 3 44 42 21	11000 11000 11000 11200 11500 11500 11500 11500 11500	5 · 4 5 · 9 5 · 9 6 · 9 7 · 9 8 · 9	1 2 3	8 8 7 7 8 7 8 10 4 •• 7 4 •• 7	4 4.5 5 4.6 8 4.6 8 4.6 4 4.6 4 4.6	6	8 2 4 1 3 1 5 5
10 112 12 13 14 15 16 17	150 220 176 *154 163 *138 131 172	6 6 6 5 5 4 4 6 5 5	5 63 9 67 0 66 53 43 6 66 5	5 65 5 44 5 56 6 56	3 6 6 6 6 6 6 6 6 6 6 6 6 6 6 6 6 6 6 6			2			3 3 3 3 3 3 3	1 1000 950 0 1000 4 1200 2 1150 2 1200 1 1200	5555565555	3 3 3 3 5 2 9 1 1 1 5 5 1 5 1 1 5 5 1 1	3 7 6 7 7 6 8 7 6 7 6 7 7 7 6 8	2 4.	7 6 6 6 5 3 3 2 8	4 3 4 2 2
21 22 23 24 25 26 27 28 30	100 100 190 152 161 137	3 6 5 10 2 8 7 4	2 6; 2 5; 9 10° 6 8° 9 7° 9 4° 7 1	5 5 5 10 8 7 4 1 1 1 1 1 1 1 1 1 1 1 1 1 1 1 1 1 1	6						1 1 3 3 1	4 6 1800 0 1650 9 1200 2 1050 2 1200 2 1200	5. 5. 5. 5. 5. 7. 7. 7. 7. 7. 7. 7. 7. 7. 7. 7. 7. 7.	6 3 3 7 6 6 1	2 6 10 10 15 16 17 17 17 17	7 2.	5 0 2 5 9 0 7 8	1 2 1 5 5 3
555 1 2	60) 2		1	3	•	B (6] :	2	•	5 128	5 900	0 4 •	4	7 7	0 3.	0	

Indianapolis, Ind.

Table 2,—CHARACTERISTICS OF HOUSING UNITS, BY BLOCKS: 1960—Con.

				All housir	ng units	by condit	ion and pl	lumbing		A Yer Messa Sa			Occu	ipied hou	sing units			
D) .				Sound			Deterio	orating			Ow	ner occupi	ed	Ren	ter occup	ied		1.01
Blocks within census tracts	Total popu- lation	Total	Total	With all plumb- ing facil- ities	Lack- ing some or all facil- ities	Total	With all plumb- ing facil- ities	Lack some facil With flush toilet	or all	Dilap- idated	Total	Average value (dollars)	Aver- age num- ber of rooms	Total	Average con- tract rent (dollars)	Average number of rooms	Occu- pied by non- white	or more per- sons per room
3.4.5 4 5 6 7 10 11 12	13 9 7 81 67 43 115 90 97	7 3 24 20 12 39 31 27	24 20 12 38 29 27	6 24 20 12 36 29 27	2	1	1	• • •	0 0 0 0 0 0 0 1 0 0 0 0 0 0 0 0 0 0	1	6 22 17 11 24 20 27	11500 12500	4.4	23 11 12 9		3.8	****	22425
14 15 16 17 18 20 21 22 23	66 121 138 101 80 53 51 371 130	18 17 109 4	34 42 30 25 18 17 99	34 42 30 25 18 17 99		* * * * * * * * * * * * * * * * * * *	9				18 33 37 28 23 17 17 54	12500 11500 10500 12000 11500 10000	4.7 4.4 4.5 5.0 4.8 4.1	52	74	3.9		1 5 2 2 1 14
24 25 26 27 28 29 30 32 33	45 99 78 140 15	27 16 24 25 35	25 27 16 24 25 35 31	27 16 24 25 35 2	1	2		0 0 0 0 0 0 0 0 0 0 0 0 0 0 0 0 0 0 0 0			34	11500 12500 12000 13000 13000 14000 14000	5.23		1 2 1 2 2	3.2		3 3 3 1 6 2 6
36 - 11 38 - 1 - 1 39 - 1 - 1 40 - 1 41 - 1 42 - 1 43 - 1 45 - 1 45 - 1	109 97 67 74 62 68 70	28 32 17 26 20 23 22	27 16 26 20 20 22 21 21	27 32 16 26 20 23 22		• • •					2:	1 12000 1 11000 6 12000 3 12500 9 10000 2 10000 1 10000	5 4 5 4 5 4 5 4 5 4 5 5 6 6 6 6 6 6 6 6		5 5			
\$7 48 49 50 51 52 53 54 55	67 118 106 81 90 72	25 25 25 25 26 26 26 26 26 26 26 26 26 26 26 26 26	26 29 29 21 28 21 24 29 29 29	26 29 31 31 21 29 28	2						22222222	7 1050 7 950 0 900 5 1000 7 1050 2 950 6 900 7 800	4 · · · · · · · · · · · · · · · · · · ·	5 6 8 8 1 1 9	1 6 6 1 1 1 1 1 1 1 1 1 1 1 1 1 1 1 1 1	9 3.0		
57., 59., 60., 61., 62., 63., 64., 65., 66.,	6 34 10 13 55 86 66 8	7 19 4 3 1 39 5 1 8 20 5 1	9 19 7 37 9 39 7 11 0 20	7 3° 3° 3° 3° 3° 3° 3° 3° 3° 3° 3° 3° 3°	7		1				1 2 1 2	6 1000 2 6 1050 3 1250	0 4 5 4 5 4 5 4 5 4 5 4 5 4 5 4 6 5 4 6 6 6 6	8 7 3 8 8	2 55 5 2	7 3. 8 3.	5	5
68. 69. 70.	3	9 1	0 10) 10)		•		• •	• • • •	· 1	6 1100 900 8 800	0 4.	9	- 1			•
556 1 1 1 2 1 3 1 4 1 5 1 6 1 7 1 8 1 9 1	7 2 5 15 15 11 11 11 11 11 11 11 11 11 11 1	8 2 3 4 7 5 7 3 6 4 9 1	6 2: 8 1 2 4	2 2: 3 4: 5 2: 4 3: 7 1:	2	1 1	1 8 7 6	4 9 4 3 4	2 4 4 2 1		1 1	8 1250 5 1100 7 1 850 1 600 4 700	0 6 0 4 0 5 0 5	6 1 8 9 1 6 2 3 1 2 3 4 9 1 1	7 7 7 11 5 5 27 5 21 6 5 10 5 10 5 10 5 10 5 10 5 10 5 10 5	34 3. 39 4. 33 3. 35 4.	9374	
10, 12, 13, 14, 15, 16, 17, 11, 19,	12 5 12 12 19 11 15	7 3 6 2 0 3 2 6 7 5 3 3	2 2 3 3 3 4 5 5 5 6 4 2 6 6 2	1 2 5 3 9 1 2 3 9 5 2 5 8 2	1 5 9 9 0 7 6	2	8 4 1 6 7 5 5	6 . 4	2		1 1 2 2 2	88 800 44 850 88 1150 66 850 80 800 22 850	00 4 00 5 00 5 00 4 00 4	8 3 6 5	5 6 26 17 14	32 4. 77 4. 72 3. 56 3. 55 3. 55 3. 55 4.	.7 .0 .4 .0 .2 	*
21 22				1 2			1 2	1 2				13 750		.5	I	59 4		

Table 2.—CHARACTERISTICS OF HOUSING UNITS, BY BLOCKS: 1960—Con.

Т		Trapentul al		All housin	g units l	oy condit	ion and p	lumbing					Occi	ipied hou	sing units			
	Ì			Sound			Deteri				O	vner occupi	ed	Ren	ter occup	ied		1.01
Blocks within census tracts	Total popu- lation	Total	Total	With all plumbing facilities	Lack- ing some or all facil- ities	Total	With all plumb- ing facil- ities	Lack some facil With flush toilet	or all	Dilap- idated	Total	Average value (dollars)	Average number of rooms	Total	Average con- tract rent (dollars)	Average number of rooms	Occu- pied by non- white	or more per- sons per room
23 24 25 26 27 28 29 31	43 52 170 122 110 75 69 81 66 4	17 21 59 43 33 27 23 23 23	13 16 37 37 33 26 22 29	13 15 36 28 32 22 21 26 23	11091	1 22 17 5	1 2 15 4	2		3 3 5 5 1	12 15 18 21 15 20	8000 9000 8000 9500 9000 10000 7 7500	4.7 5.1 4.4 4.9 4.9 5.0	27 15 7	49 52 58 74 64 52 55	3.7 4.1 3.6 4.0		4
33 34 35 36 37 41 44 45	43 66 89 124 20 62 71 10 29 30	9	31 36 20 27	23 31 36 6 19 27	1	3	1 2	•••		1	1 2 3	7 10500 10500 1000	4.4 4.6 4.5 5.7 4.5 4.5 4.5 4.5 4.5 4.5		6 62 2 54 1 1 55	4 4.0		25
557 2 4 5 7	*3934 551 73 76 89 215 137 208	1247 175 25 25 36 66 66	999 156 22 25 35 35 35 35 35 35 35 35 35 35 35 35 35	9 18 14 20 18 77 27 38 47 40 43 4	74 15 3 2 2 3 3 3 7 3 7 2 7 2 7 2 7 2 7 2 7 2	236	16	75 6 2 1 1 2 2 2 1 1 2 2 2 2 2 3 3 1 2 2 3 3 1 2 3 3 1 2 3 3 1 2 3 3 3 1 2 3 3 3 3		1	9 76 3 12 1	0 650	0 4.5 0 4.5 0 5.6 0 5.6 0 5.6 0 5.6	9 43 9 5 7 1 5 1 2 3 2 2 9 2	1 56 8 55 7 56 8 55 0 55 1 5	8 4. 4. 4. 9 3. 5. 5. 4. 8 4. 7	9 6 20 0 3	177 24 1 5 3 12 4 10
10 11 12 13 14 16 17 18	101 116 116 120 *120 *120	3 5 3 3 3 4 3 5 7 7	2 2 2 3 4 5 5 4 5 5 4 5 5 4 5 5 6 6 6 2	7 2 1 1 1 1 2 2 3 3 0 2 3 3 4 2 3 3	73 99 85 56 11	20 1 1 3 5 5 5 5 5 5 5 5 5 5 5 5 5 5 5 5 5	1	4 5 1 6 6 8 4 4			4 6	950 7 950 7 650 7 650 6 750 6 750 6 60 6 60 6 60 6 60 6 60 6 60 6 60 6	00 4. 4. 5. 5. 4. 4. 5. 4. 4. 4. 4. 4. 4. 4. 4. 4. 4. 4. 4. 4.	7 8 2 6 1 1 2 1 2 1 5 1 5 1 5 2 · ·	4 6	7 4. 7 3. 8 3. 4. 1 4. 14. 2 4.	9 7 4 6 6 3 3	5 12 9 3 8 2 8 3 5
20 21 23 24 25 26 30	10 12 16 10 4 8	1 3 0 3 3 7 2 9 1 5 2 4 3	7 3 6 3 7 4 8 2		5 4 ••	2 6 2 8	2 4 5 2 4	1 3 4	1		2	51 950 29 900 29 800 50 650 24 600 15 750 18 500 5 650	00 4 · 00 5 · 00 4 · 00 4 · 00 5 · 00	4 6 3 5 8 8	7 6 7 6 16 7 5 5	6 4 4 6 1 6 1	1 3 8 3	1 6
1 4 5 6 7 8 10	. 11 . 7 . **3 . 6 . 1	9 4 2 2 2 2 7 2 1	12 33 24 9 20 26 18	22 1 21 1 8 2 2 7	8 8	4 1 5 6	1224715.6453	2 7 1 8	6 2	2	8 8 3 3	50 500 13 700 13 600 14 45 2 8 400 10 500 11 700 24 400	500 5.00 5.00 5.00 5.00 5.00 5.00 5.00	0 9 4 1 3 9	25 18 8 7 12 14 7 15 16	52 3 43 4 54 4 55 4 44 4 28 1 42 4 9 5 80 3	7 2 2 6 9 9	11 162 7 6 3 1 1
14 15 16 17 18 21 22 23 24 25	17 20 19	4 50 52 51 4 4 55	43 49 40 5 15 3 7	39 18 11 11 	2 2 5	1 2 2 2	1 4 6 16	20 20 1 1 4 5	3		14 5 3 14	8 35 5 65 5 40 13 40	00 6 00 5 00 5 00 4 00 4 00 4	9	12 17 20 2 6 2 5	48 4 39 4 43 4 40 2 4 43 3	.8	10 10 15 11 11 3 5
26. • 27. • 28. • 29. • 30. •	15 12 13	96 99 10	32 42 3	25 32	3 20 23 25	7 2 7	10 22 7 10 ••	4	6	٠٠٠ -	2 3	•••	00 4 00 4 00 4	• 7	22 6 18	50 3 52 4 58 4	.3	1 17 12 7
559 1 2 3 4 5	27 17 26 *29	74 74 52	71 45	70 92	48 37 63	16 7 7 25	6 1 5 1	4 1 3 1	2		2	39 75 28 60 50 60 49 65	00 6 00 5 00 5	•7 •1 •3 •3 •7 •6	35 27 14 22 34	73 1 59 3 53 4 73 3	3.4 1.0 3.5	1 195 1 12 1 15 1 16

Indianapolis, Ind.

Table 2.—CHARACTERISTICS OF HOUSING UNITS, BY BLOCKS: 1960—Con.

1	*****	1		All borr	sine ur	its by c	onditie	on and pl	umbing						()cc upiec	d housi	ng units				
			I	Sound	sug un	uy c	.marate 16	Deterio					Ow	ner occi	pied		Rent	er occup	ied		T	1.01
Blocks within census tracts	Total popu- lation	Total	Total	With all plumbing facil- ities	ing son	re ill il-	otal	With all plumb- ing facil- ities	L.a som	cking e or all cilities No flus toil	ide	lap- ated	Total	Averaç value (dollar	1 1	n- ir f	otal	Average con- tract rent (dollars)	Average num ber of room	r W	ccu- nied by non- rhite	or more per- sons per room
6 7 8 9 10 11 12 13	27 27 12 20 20 15	44 65 74 6 6 6 4 4 4 4	5 64 7 8 7 7 6 4 3 5	1 6 1 6 1 6 5 9	57 50 56 55 50 55 50	5 3 4 18 12 11 9 3 2 3	3 1 1 3 1 4 5 1	2 1 1 1 2 2 1		2			38 36 28 49 45 23 39 37 23	60 70 65 75 70 70	00 !	5.5 5.3 5.8 5.7 5.4 6.1 5.7 6.3 5.6	22 24 7 34 32 20 23 24 20 55	!	34 3 3 3 4 3 5 4 5 5 5 5	0 50 45 25 26 66		11 4 3 12 15 4 9
16 17 18 20 21 22 23 24 26	12	47 47 49 49 49 49 49 49 49 49 49 49 49 49 49	6 4 4 7 7 2 7 2 7 4 6 6 6 1	6 8 0 1 0 7 3 5 6	37 44 36 33 65 25 25 22 14 14	1 2 12 7 6 5 2 1 1 2 2	3 2 1 1			2			4	8. 8. 9. 9. 8. 9. 9. 9. 9. 9. 9. 9. 9. 9. 9. 9. 9. 9.	000 500 500	5.4 5.5 5.5 5.5 5.5 5.5 5.5 5.5 6.5 5.5 6.5 6	17 21 24 12 27 13 17 15 7	7 7 6 5 5 8 6	42004777991	3.6 3.8 3.8 3.8 4.5 3.9 4.6 4.2		7 11 6 3 10 7 2 1 3 2
28.4 550 2 3 4 5 6 7 8	*30 *** 1 1 *1	52 105 70 24 1 79 41 33 33 89 33	66 6. 14 • 12 • 13 • 15 • 16 •	2 12 26 32 31 5	20 00 2 27 13 14 24 5	232 15 13 18 7	25 332 332 325 17 25 10	12 12	9711	299 199 24 164	5	92 14 40 1	34 1 1 1	088663545	500 500 000 500 000	5.0 5.1 5.1 5.1 4.7 5.0 8.2	620 620 48 24 35 21 10	5 5 6 6 6 6 6 6 6 6 6 6 6 6 6 6 6 6 6 6	200	3-13-145499	51	
10. 11. 12. 13. 14. 15. 16. 17.	***	103 178 158 163 1 79	60 44 80 61 1 15	35 19 65 30 4 24 47 47 25	10 18 39 89 16 35 31 15	25 1 26 41 1 8 12 16 10	22 21 36 1 2 3 1	5 1 5 1 7 4 9 0	0114295008	12 14 26 5 5 4 10 20 9	• • •	3 1 4 1 9		4 8 7 32 34	5500 7000 7500 7500 7500 4500 4500	3.9 6.6 4.9 5.9 4.6 5.1 4.7 4.2 4.5	2 3 3	695794329	57 55 55 56 56 56 56 57 57 57 57 57 57 57 57 57 57 57 57 57	3.2	• • • • • • • • • • • • • • • • • • •	13 14 25 9 10 1 1 17 21 9
20. 21. 22. 23. 24.		16 76 135 119	6 25 40 49 2	5 11 18 31	3 9 14 23	2 4 8	1	3 .9 .6	8 7 8	5 12 8	• • • •		2	12 25	5500 5500 6500	4.8	3		59 38 50	3.6		7 19
2 7 8 9 10 11 12	1 4 4 4 4 4 4 4 4 4 4 4 4 4 4 4 4 4 4 4	115 128 16 51 38 11 20	33 28 4 14 11 2 9	264	238	26	• •	1 1 1	1 1 1 1 1 1 1 1 1 1 1 1 1 1 1 1 1 1 1 1	11			7	24 8 4 3 3	B000 7000	5.7		10	51 42 55 41 46 38	4.3 4.1 4.2 4.1 4.4 4.4		
19 15 17 18 19 20 21 22	3 3 3 3 3 3	18 132 103 10 113 143 75 14 78		30 35 6 15 30 13 6	26 34 5 13 26 13	1 2 4	:	8	5 5 5 6	3	4 * 1 4 * 1 6 * 1 7 * 1 7 * 1 8 * 1		1 1 7 2	16 17 13 20 5	7000 8500 7500 7500 5500	5.7 5.7 5.7 5.8	•		45 58 32 60 50 64	4.6 4.6 5.6 4.6 4.6	1	0 0 0 0 0 0 0 0 0 0 0 0 0 0 0 0 0 0 0
2: 2: 2: 2: 2: 3:	5 7 8 9 0	81 19 38 41 50 95	25 15 10 11 14 26	25 15 7 8 14 26	21 15 7 8 13 26	1		3	1 3	2				5 2 2 1	11000	5-2		16 15 8 8 12 16	51 58 43 49 61 65	4. 2. 5. 4.	5 4 8	
	8 9	*1596 49 6 5 13 45 **388 17 11 72	466 19 1 2 8 43 10 10 28	59	22	37		18	35	91	0 4 0 4 0 4 0 4 0 4 0 4		80 8 4 10	117	4500 4500			259 10 8 40 10	50 45 48 51 40	2.	4 0	12 10

Table 2.—CHARACTERISTICS OF HOUSING UNITS, BY BLOCKS: 1960—Con.

				All housin	g units l	oy condit	on and pl	umbing	2 d. 27 va				Осси	pied hou	sing units			
				Sound			Deterio	rating			Ov	ner occupi	ed	Ren	ter occupi	ed		1.01
Blocks within census tracts	Total popu- lation	Total	Total	With all plumbing facilities	Lack- ing some or all facil- ities	Total	With all plumbing facilities	Lack some of facility With flush toilet	rall	Dilap- idated	Total	Average value (dollars)	Average number of rooms	Total	Average con- tract rent (dollars)	Average numaber of rooms	Occu- pied by non- white	or more per- sons per room
17 18 19 20 21 23 25 27 28	63 17 27 27 102 83 24 11 123	27 10 4 25 19 5 4 30	22 6 7	2	20	5; 7 19 12 5 25 3	10 7 3	2 3 8 5 2	1	3	2 5 16 14 4	4000 4500 5000	5.0	23 1 6 5 1	46 33 48	4.2	•••	4 1 8 5 1 10 2
30 31 43 45 46 47 48 49	11 30 37 **149 54 10 42 6	5 8 43 1 78 13 1 4 10 2	2	•••		2 7 17 2 7	•••	3	•••	59 11	15	6000	5.9	28	89 44 5 5 5 6	2.4	1	9 3
53 56	**1454	18	15:	115	8	398	130	268	:::	143	8	5 450	5.0	49	5 55	3.1	4.	75
1 4 5 10 11 21 21 34	**246 37	21	20	15	5	50	1	7 49 7 8	• • •	10	3			3	1 30 1 30 9 3 8 45	7 4-7	7	1
42 43 49 50 51 102 103 104	5: 5: 4: 2:	7 5 5 5 5 5 5 5	8 25 5 1 · · · · · · · · · · · · · · · · ·	1 1 1 2 2 2 2 1		31	48	38		2	9	1	0 4	57	1 7 5 5 5 5 5 5 5 5 5 5 5 5 5 5 5 5 5 5	1 1.3 1.3 1.3 1.4	6 0 0 0 0 0 0 0 0 0 0 0 0 0 0 0 0 0 0 0	5524
107 108 111 112 113 114 115 116	7 2 7 5 3 1 *11	155 2 1 1 9 1 6 4 9	8 5 4 3 4 7	2 1	2	1 1 1	4 6 8 0 7		5 3 4 5		7 5 2 8 2	0 350 9 350 1 350 350 3 350 3 450 1 9 6	500 500 500 500 500 500 500 500 500 500	7	3 22 4 5 4 18	4 3 4 2 4 4 4 4 4 4 3 3 3 3	7 1 3 1 5 6 6 6 6 6 6 6 6 6 6 6 6 6 6 6 6 6 6	17
118 119 120	. 4	3 3	1	3∥	3	•	7	1	1	•	1	5	. 5	.6	5 5	50 4	8	4
564 • • • • 1 • • 2 • • 4 • • 5 • • 6 • • 8 • • 9 • • 10 • • 10 • •	*10 12 12 2 2 2 3 13 4 2 5 6	2 2 2 2 2 2 2 2 2 2 2 2 2 2 2 2 2 2 2 2	28 2 51 2 8	17 a	4 5 3 4 3 9 2	3 2 3 3 1 7 6 3	1	3 1 2	3	5 7		2 18 35	00 4	.2	9 7 2 4 8 7	52 4 27 3 38 4 27 4	.8 .3 .1 .1	8 8 3 15 16 3
12 13 14 18., 19 20 21 30 33	15 *21	22 34 32 37 22 37 20 30	1 7 13 1 39	6 8 9	5 3 2 5	1 12	1 4 25 32	3	5 6	1 1	5 1	1 3 1 22 55 18 60 26	00 5 00 4 00 5	.2 .7 .7	4 11 4 10 15 37 33	36 4 39 3 444 3 51 3 50 3	·2 ·7 ·9 ·9	2 1 2 2 7 16 13
35., 36., 37., 38., 39., 40.,	10 10 10 11 11	56 15 47 55	44 31 43	21 19 29 23	17 19 29 21	2	23 8		4 .		4 2 6 18 15	31 60 19 45 34 60 29 55 21 55	00 5 00 5 00 5 00 5	.9 .1 .2 .0 .1 .0	13	51 3 51 4 56 3 57 3 48	3.9 3.9	11 5 4 1 9

Indianapolis, Ind.

Table 2.—CHARACTERISTICS OF HOUSING UNITS, BY BLOCKS: 1960—Con.

								- war war war war war war war war war war		-100 W -T-							واستيدا مرسان والسو	
		———— —	r		ng units	by condit	ion and p								sing units			
Blocks within census tracts	Total popu- lation	Total	Total	Sound With all plumb- ing facil- ities	Lack- ing some or all facil- ities	Total	With all plumbing facilities	Lack some facili With flush toilet	or all	Dilap- idated	Total	Average value (dollars)	Aver- age num- ber of rooms	Total	Average con- tract rent (dollars)	Aver- age num- ber of rooms	Occu- pied by non- white	1.01 or more per- sons per room
565111111 2000 3000 5100 6000 11000 12010	*2416 430 420 80 31 33 58 83 87 80	816 143 19 39 15 15 16 30 30	30 30	118 16 19 10 11 14 30	11 3 9 1 3 2		50 4	41 10 8 3	0 0	1	505 77 5 10 2 3 14 28 30	8500 8000 10000	5.4 4.4 4.2 4.4		60 52 64 64	4.2 2.8 2.6 2.8 3.8	• • • • • • • • • • • • • • • • • • • •	69 151 33 22 2
15 17 18 20 21 22 23 24 25	64 67 37 24	27 22 11 15 27 22 12	21 21 11 15 21 22 23 33	21 21 11 15 24 22 22 33		3 1 3 3 3 4 4 4 4 4 4 4 4 4 4 4 4 4 4 4	3	•••	4 1 0 0 1 0 0 0 0 0 0 0 0 0 0 0 0 0 0 0 0		1	9500 12000 11500 11500 11500 11500 11500	4.3 4.4 4.7 4.7 4.7 4.7 4.7 4.7 4.7 4.6	1	1 7	3 4 6 4 3 4 5 3 6 1 3 6	3	1 1 1 1 1 1 1 1 1 1 1 1 1 1 1 1 1 1 1 1
26 27 28 29 30 31 32	100 151 79 155 127	37 45 30 31 31 31 31	20 30 10 14 3 3 3	29 26 11 21 21 21 21 21 21 21 21 21 21 21 21	3 2 3 3 3 3 3 3 3 3 3 3 3 3 3 3 3 3 3 3	15		5 8		•	2 1 2 2 2	8000 3 6000 2 6500 3 9500 1 7500	5 · 5 · 5 · 6 · 5 · 6 · 5 · 6 · 6 · 6 ·		9 1 9 7 4 6 5 4 6 7	6 4. 9 4. 3 3. 2 3. 4 4.	7	2 6 5 2
556 2 3 4 5 6 7 8 9	146 156 6. 100 116 118	5 4: 5 5: 5 2: 9 3: 5 5: 8 5:	2 3 1 4 1 1 1 7 2 8 1 8 1	1 1 1 1 1 1 1 1 1 1 1 1 1 1 1 1 1 1 1	B 8 8 8 8 8 8 8 8 8 8 8 8 8 8 8 8 8 8 8	5 3 5 40 5 4 1 11 5 11 2 2	29 21 1 1 5 4 6 1 6	1 19		2	2 2 2 3 4 4 5 1 1	• • • •	4. 00 5. 00 5. 4. 5. 5. 5.	7 2 3	7 19 33 5 11 9 20 4 18 6	9 4.	0 6 5 5 5 5 5 5 5 5 5 5 5 5 5 5 5 5 5 5	9 8 6 2 11 12 16
12 13 14 15 18 24 25 26	21 14 13 14 23 14 14 15	5 7 4 1 1 5 6 8 4 2 7	1 1 1 1 1 1 1 1 1 1 1 1 1 1 1 1 1 1 1	1 1 2 2 1 4 1 6 2 1 2	9 2 5 1 8 1 8 1	1 2 2 2 3 3 5 3 3 3 4 4 4 4 4 4 4 4 4 4 4 4 4 4	5 1: 1 1: 2 1: 2 1: 4	7 2 2 2 1 1 1 1 1 1 1 1 1 1 1 1 1 1 1 1	5	1	7 1 2 6 2 6 6 6 6 6 6 6 6 6 6 6 6 6 6 6 6	3 500 6 700 3 550 0 650 4 650 8 650 12 600 ••• 750	555555555555555555555555555555555555555	601596	35 5 20 5 19 6 34 5 33 11 20 5	1 4	9 0 7 2 9	18 9 6 14 18 8
27. 28. 30. 31. 32. 33. 37. 38. 39.	9 5 11 15 15 10 10 10 10 10 10 10 10 10 10 10 10 10	8 2 2 2 8 3 6 4 6 2 4 90 2	9 2 0 1 8 3 7 4 2 2 3 4	2 2 9 1 0 2 0 2 0 3 5 1 15 2	2 0 5 7 1	9 5 7 7	7 7 7 3 2	6	5		1	25 550 3 700 9 1050 12 50 32 550 600 15 600 7 400	00 6 00 5 00 5 00 5 00 5	5 2 2 2 2 2 2 2 2 2 2 2 2 2 2 2 2 2 2 2	14 7 24 13 •••	52 3 53 4	5 0 2 8 4 4 5	122
9. 5. 6. 7.	11 12 14 15 15 15 15 15 15 15 15 15 15 15 15 15	12 2 35 1 10 4 52 1 53 2 36 3	18 2 18 2 19 18 19 18 19 18 19 18 18 18 18 18 18 18 18 18 18 18 18 18	.5 .7 .7 .7 .3 .44 .1	1 9 7	4 1 1 5 1 5 1 1 3 2 2 2 2 4	1 8 2 1 1 3 1 2 2 3 3 2 2 3 3 2 2 3 3 3 2 2 3 3 3 3	6 1 2 1 4 3 2 2 1 1 2 2 1 1 2 2 1 1 2 2 1 1 2 2 1 1 2 2 1 1 2 2 1 1 2 2 1 1 2 2 1 1 2 2 1 1 2 2 1 1 2 2 1 1 2 2 1 1 2 2 1 1 2 2 1 1 1 2 2 1 1 1 2 2 1 1 1 2 2 1 1 1 2 2 1 1 1 2 2 1 1 1 2 2 1 1 1 2 2 1 1 1 1 2 2 1 1 1 1 2 2 1 1 1 1 2 2 1 1 1 1 2 2 1 1 1 1 2 2 1	5		2 3 4 2 3 2	89 500 11 500 1 7 550 2 • 14 450 23 500 33 4550	00 6 00 5 00 5 00 5	3	15 9 26 12 15 29 27	49 4 67 5 137 3 46 3 39 3 44 3	.5 .6 .4 .3 .8 .7	2 10 9 6 4 1
13 14 15 16 17 18 19 20	1 1 1 1 1 1 1 1 1 1 1 1 1 1 1 1 1 1 1	13 65 61 77 77 90 72	33 20 16		3 · · · · · · · · · · · · · · · · · · ·	3 1 2 1 1 2 2 2 2 2	75 53 10 12 11 120 15 8	4 1 3 1 4 5 6 10 1	5 0 6		1 1	8 351 9 40 8 35 13 35 13 60 18 40 10 45 8 45	00 4 00 5 00 5 00 5 00 4 00 5 4 00 5	9 2 9 8 2 7 4	12 10 6 7 6 7 11 8 8	51 4 39 2 31 3 49 5 50 3 45 4 39 3 50 3	.4 .8 .2 .7 .2 .9	14 10 9 14 6 6 8 3 4 1 3 10 10 10 10 10 10 10 10 10 10 10 10 10
26 27 26 29	7 7 7 7 7	93 46 44 04	12 26	15	4 3 10	6 13	4 10 15 12 6 10	2 7 8 1 7	8 8 4 5		7	4 50 7 45 4 55	00 4 00 5	•7	5 12 11 18 7 11 12	42 41 50 49 50	5.6 5.1 5.6	2 1

Table 2.—CHARACTERISTICS OF HOUSING UNITS, BY BLOCKS: 1960—Con.

				All housir	ng units	by condit	ion and pl	umbing					Occu	pied hou	sing units			
Blocks	m .		1	Sound			Deterio				Ow	ner occupio	d	Ren	ter occup	ed		1.01
within census tracts	Total popu- lation	Total	Total	With all plumb- ing	Lack- ing some or all	Total	With all plumb- ing	Lack some of facili With	or all ties	Dilap- idated	Total	Average value	Aver- age num- ber	Total	Average con- tract rent	Aver- age num- ber	Occu- pied by non-	or more per- sons
				facil- ities	facil- ities		facil- ities	flush toilet	No flush toilet			(dollars)	of rooms		(dollars)	of rooms	white	per room
32, 33 34 35 36	95 116 122 101 64 68	22 27 32 26 21 21	9 22 14 22 18 15	6 20 12 16 17	3 2 6 1 2 6	13 5 18 4 3	7 4 9 4 2 6	6	• • • • • • • • • • • • • • • • • • •	• • •	5 22 20 16 10	5500 5500 6500	5.0 5.2 6.7 5.6 5.0	16 4 10 9 7 5	55 45	5.2	5 1 15 7	11 7 9 5 7
38 39 40 41	81 121 143 134	23 32 28 42	13 24 15 33	7 14 11 24	10 4 9	10 7 12 9	4 2 6 4	6 5 6 5	•••	1	13 20 10 12	6500 4500	5.4 5.5 5.9 5.1	9 10 16 26	41 52	4 - 1 4 - 8	22 30 16 27	7 11 14 8
42 43 44 45	107 89 95	32 35 27	17 14 3	12 14 3	5	14 21 20 7	7 13 14 5	7 8 6 2	•••	1 4 4	12 13 7 2 3	3500 6500	6.0 4.3 4.3	20 17 17 9	56 46 43	2.6 4.1	4 2 6 4	5 7 8 6
46 47 48 49	19 91 **76 41	11 7 20 18 14	7	155	2	5 17 10 8	15 3 6	2 1 2 7 2	•••	2 1 1	3 2 3 6	5500	4.8	17 13 6	53	3.9	2	1 8 6 1
568 1 2	2543 153 172	771 45 51	42	22 34	82 7 8	100 16 7	7 5	35 9 2 2	• • •	5	16	7000 7000	5.4 4.9 5.8 4.6	25 28	55	4.0	• • • •	113 10 11 9
3 4 5 7	182 98 73 69 25	66 28 43 25 7	24 43 25	21 41 18 4	7	12	2	3	•••		110	7500	5.5 4.2	17 36 14	43 45 59 63	5.2 3.0 3.3	• • • •	6 1 3 1
9	30 114 152	9 31 46	6 26	5 22	4	3 5 10	5		• • • • • • • • • • • • • • • • • • • •		15	7000			66	1	•••	5
14 15 16	49 94 98 114	17 30 29	15 28 23	22	3 6 4	1 4 4	1		• • •		13	7000 6000 6500	6.3	16	5 50	3.8		4 4 6
17 18 19 20	106 153 64 72	33 41 16 20	24 29 16	16 26 16	8 3	12	5	4			10	6500 7000 6000	5.2 5.4 5.7	3	547	3.9 1 5.1		7 7 3 3
24 25 26	34 10 22	6 4	6	6		•••					-	,	• • •		5 4			
27 28 29 30	123 140 107 123	32 37 30	30 33 29 40	29 33 27 40	1	2	4	• • •	•		20	7000 7500 5500 7500	5.5 5.4 5.4	1	2 7 6	7 4.4	3	1 1
569	*3519		24	24	• • •	•••	•••	•••	•••	•	1	7000	5.4	1 42	5 5	7 4.4		144
1 2 3 4	55 96 231 90	19 34 79	16 34 77	17 31 71	1 3						1 2 1 5	2 6500 1 6500 7000 4 7000	5 · 1 4 · 6	1 3 2 1	4 5 3 5	B 4.1	8 7 2	10
5 6 7 9	73 25 48 95	27 17 38	27 27 16 34	23 5 14 32	2 2	1	3	1			:	5500 7500	5.4	1 2	3 · · 4 5 6	1 4. 0 2.	5	1 2
11	278 **145 132	36	20	17	2 3	11	2 8		::	:	2 1	4 9000 B 8000	5.0	5 1 B 2	9 6 8 5 9 5 7 5	3 4.	3	7 5
13 14 15 16	98 137 149 147	56 46 42	2 2 2 2 2 2 2 2 2 2 2 2 2 2 2 2 2 2 2	22 30 30 27	2	17 16 13	7 13		::	1	1 3	0 6500 3 7000 0 7000	5.	7 2 7 1 7 1	8 4 2 4 0 6	5 4. 6 3. 2 3.	3	5 6
17+++ 18+++ 19+++ 20+++	28 150 231 21	8:	57 L 78	7 52 3 70	2 5		3	3	::	: ::	. 3 5		5.	1 2	3 6	7 3.	9	10
21 22 23	66 52 81	20 10 28	15	15	5 2					: ''	1 1	9 650	5.	7	5 6 8 13	8 2. 6 4. 2 3. 7 4.	9	. 2
24 25 26 27	29 96 37	10 21 11	10 7 27 2 1	26	5	::					2	6 800 2 750 8 500	5 · 5 ·	9	2 5 3	4.	6	4 2
29 30 32	181 163	4"	5 5: 7 4:	3 3	7 6	5 3	4	2	2 ••	• ••	. 2		0 4.	4 1	7 5		2	?
33 34 35 36	#90 65	2:	7 15 5 27 5 27	1 1 2	5 6	5	2	1			: 1	4 650 9 800 8 600 3 700	0 6. 0 4. 0 5.	0 7 6 1	.0 5	9 4.	7	4
37 38						3	8		8			5 700 2 500				2 2		

Indianapolis, Ind.

Table 2.—CHARACTERISTICS OF HOUSING UNITS, BY BLOCKS: 1960—Con.

				All housii	ng units	by condit	ion and p	lumbing	nenimentalia.				Осс	upied hou	sing units			
Blocks	gr s			Sound			Deteri	orating	A MARKET AND AND AND AND AND AND AND AND AND AND		Ov	vner occupi	ed	Ren	ter occup	ied		1.01
within census tracts	Total popu- lation	Total	Total	With all plumb- ing facil- ities	Lack- ing some or all facil- ities	Total	With all plumb- ing facil- ities	Lac some facil With flush toilet	or all	Dilap- idated	Total	Average value (dollars)	Aver- age num- ber of rooms	Total	Average con- tract rent (dollars)	Average number of rooms	Occu- pied by non- white	or more per- sons per room
570 2 3 4 5 6 7	*7908 *165 51 188 232 198 271 120 68 114	2491 77 15 61 71 68 81 36 24	1908 53 4 31 51 36 53 16 8	1787 48 44 28 44 32 36 14 8	121 5 7 4 15 2	455 19 7 26 19 30 23 19	347 17 5 16 18 25 15 14 8	105 12 10 15 8 5	3	12544 - 25 - 466	1387 18 5 33 40 23 53 19 15	8000 5000 4500 7500 9500 9000 7000 7000 8000	5.4.4.5 5.4.5.5.5.5.5.5.5.5.5.5.5.5.5.5.	1011 49 9 27 29 38 26 14 8	5 0 2 2 1 5 2 8 7 3 5 6 7 5 7 5 6 7 5 7 5 6 7 5 7 5 7 5 7 5	05559472197	5	322 22 3 6 11 13 12 3
10 11 12 14 15 16 17 18	90 3 **86 117 296 280 182 155 28	29 1 24 43 79 89 49 55 10	10 15 34 46 45 18 16 9	13 28 43 43 16 16 9	2 . 2 6 3 2 2	17 8 7 29 23 8 20	11 5 6 24 20 6 18	6 . n 15 n 2 2	•••	2 2 2 2 2 2 2 2 2 2 2 2 2 2 2 2 2 2 2	13 13 21 50 42 18 19 6	7000 7500 7000 6500 8500 7000 10000	4	15 11 20 28 39 27 33 3	57 50 59 48 75 57 60	3.8 4.5 3.4 4.1 3.9 3.4 4.0		5 4 6 21 15 18 4
21 22 23 24 25 26 27 28 29	134 116 272 *267 116 114 111 91 54	42 39 80 87 35 35 32 17 33	38 26 52 75 26 33 28 28 17	38 24 50 72 26 33 28 28 17 30	22 2 3	38 23 129 25 4 • • • 1	20 12 9	3	•••		21 20 42 46 24 26 25 6	10500 8500 9000 8500 8500 8000 8000 8500	550555555555555555555555555555555555555	20 18 37 40 11 8 4 7 11	65 67 68 56 62 55 65 78	######################################		55114244
31 32 33 34 35 36 37 38 39	90 112 85 46 90 103 107 *155 105	28 35 22 11 38 31 26 44 32 42	28 33 21 11 38 31 26 44 31	28 300 8 33 27 24 43 43	54 22 1	2	2	**** *** *** *** ***	•••		18 20 11 7 14 13 17 23 21	10000 6500 7500 2000 7600 9500 8500 8000	5.009 4.70 4.09 4.00 5.00 6.13	10 15 10 4 24 18 19 19	59 94 58 62 57 58 70 67 63	4 4 4 4 4 4 4 4 4 4 4 4 4 4 4 4 4 4 4	* * * * * * * * * * * * * * * * * * *	1 5 6 4 3 1 7 2
41 42 43 45 45 46 47 48 49	176 *122 122 131 159 33 99 143 270 247	56 37 38 43 48 11 26 39 96 88	51 37 38 43 43 41 25 31 96	4977 577 446 729 95	2 1 2 4 3 2 1 4	5 1 8	1 8	1		**************************************	47 26 31 24 20 5 17 20 60	7500 8000 8500 8500 8500 8000 7500 9000 8500 7500	77773445 5555555555555555555555555555555	8 6 16 27 6 9 19 33 27	582 556 556 556 556 556 556	4.8 4.7 4.4 4.4 4.3 3.7 4.0 4.4		35439 • 7864
51 52 53 54 55 58 59 60	148 137 114 116 117 168 134 150 133 129	39 39 39 39 45 39 47 50 43	37 34 27 38 35 35 39 25 30	37 33 26 33 30 35 28 20 31	1 1 5 5 1 5	2 5 5 1 4 0 10 22 18 11	6 8	15 4 14 12		***	30 26 16 19 23 32 21 23 22 22	8500	55.677.90080 55.55.4.55.4.5	7 13 16 19 15 12 18 23 14	53 59 47 50 52	4.8 4.8 7.6 5.7 4.0 3.1 4.9		4483184663
571 2 3 4 5 6 7	*4371 *203 *157 233 171 *197 122 142 163 186	1357 57 57 43 79 61 55 46 43 56	948 53 42 74 53 52 38 37 36	8451 4451 448 549 249 243 37 37	103 2 1 6 1 3 12 5	367 22 1 5 8 3 8 19	282 113 25 55 11	84 1 2 6	,	42	761 29 25 31 29 34 14 24 36	7500 7500 9000 8000 8000 7500 12500 6500 7000	55.03.18.1452 55.55.55.555555555555555555555555555	518 28 16 437 27 19 28 16 18	60 63 61 55 65 60 58 52	4.1 4.6 5.0 3.6 3.6 4.1 3.0 4.0 4.0 4.5	47 .2	179 7 5 13 8 4 4 4 2 8
10 12 13 14 15 17 20	27 98 44 **40 115 62 130 157 25 27	9 30 13 40 20 44 45 7	40 7 16 10 19 22 6	40 7 16 10 19 21 5	 1 1 2	50 6 20 10 22 21	9 6 18 10 20 19	2 3	1	3	7 21 7 15 17 31 30 6	6000 7000 7000 7500 7500 8000 7000 7500 6500	55.95 18327	295		4.7 4.4 4.3 4.1 4.8	• • • • • • • • • • • • • • • • • • •	152 622721
22 23 24 25	37 70 68 32	10 26 21 12	5	8 9 4 11	2 1	14 13 1	9	3	•••	3	7 11 10 10	6500 6500 6500 9000	5.4 4.7 5.3 4.5	2 13 8 1	56 52	4.4 3.8	1	1 2 4

Table 2.—CHARACTERISTICS OF HOUSING UNITS, BY BLOCKS: 1960—Con.

=				All housir	ng units	by condit	ion and p	dumbing					Occi	ipied hou	sing units			
Blocks	Total			Sound			I	orating			Ou	ner occupie	ed	Ren	ter occup	ied		1.01
within census tracts	papu- lation	Total	Total	With all plumb- ing facil- ities	Lack- ing some or all facil- ities	Total	With all plumb- ing facil- ities	some facil With flush toilet		Dilap- idated	Total	Average value (dollars)	Average number of rooms	Total	Average con- tract rent (dollars)	Average number of rooms	Occu- pied by non- white	or more per- sons per room
26 27 28 31 32 33 34 35	79 299 116 217 151 98 92 33 165	25 95 95 95 45 27 11 55 9	15 58 33 42 31 20 20 4 24	15 569 326 17 14 23 2	12 12 15 10 10	10 35 16 14 3 7 53 2	10 32 13 12 3 2 5 23	32 32 5		6 1 2 8 3	18 69 21 33 34 15 19 7 38 6	7000 7000 7000 7000	5 44 55 54 55 4 5 44 55 54 55 4	7 28 13 25 29 8 6 3	54 62 61 54	5.6 4.7 4.6 4.3 4.1 4.3	2.5	164 77 32 14
38 41 43 44 45	25 210 77 247 33	6 73 32 65 13	2 48 27 35 12	2 25 25 29 12	23 2 6	1 25 5 27 1	1 10 4 11	15 1 16 1	•••	3	3 18 19 36	8000 7000	4.3 5.6 4.8 5.1	2 40 8 25 2	50 57 49		2 17	3 23 3 15
572 3 4 5 6 7 8 9	*6463 51 109 160 152 151 21 113 177	1980 16 32 39 46 48 5 22 48 46	1590 111 25 27 35 42 2 8 5	1447 10 24 24 32 38 2 8 4	143 1 1 3 3 4	310 2 5 11 11 6 12 27	243 1 4 100 100 3 *** 111 19	66 1 1 1 1 3 		80 3 2 1 3 2 16	1059 11 19 27 25 29 4 9 27	7500 6500 7000 6500 8000 8000 6500 5000	5.3 4.2 5.6 5.9 5.6 5.7 5.2 5.1	825 10 12 19 16 1 13 20	32 60 54 54 61 51	4.0 5.2 4.5 4.6 4.1 4.4 4.8	174 1 5 3 44	248 3 5 9 2 5 2 10 6 8
11 12 13, 14 15 16 17 18	199 117 134 98 147 159 102 147 177	54 402 335 51 36 54 52	54 40 42 33 55 50 36 56 47 32	41 33 41 27 49 49 55 59 44	13 7 1 4 8 1 17 3	1	2	1			20 25 29 17 26 20 17 22 20	7500 7000 8000 7000 8500 7500 6500	5.2 5.5 5.7 5.6 5.0	30 13 13 27 28 13 26 26	59 66 61 59 66 58 58	4.3 3.6 3.1 4.5 5.0 3.8 5.3	1	11 55 55 3 3 68 2
21 22 23 24 25 26 27 28 29	145 120 119 231 156 165 184 217 *356 *126	39 41 41 67 48 59 54 65 113	37 41 41 67 48 54 46 55 91	34 41 33 66 44 44 37 54 82 28	3 8 1 4 10 9 1	2 4 6 10 20	1 1 6 5 18 7	5 2	1	1 2	24 25 23 30 13 25 34 33 64 23	7500 7500	4.6 5.1 5.2 6.5 5.4 5.5 5.8	14 12 34 26 30 15 30 41	59 45 65 59 59 59 65	4-4 4-1 4-6 4-1 4-7 4-6	26 18	4 8 11 4 6 8 6
32 33 35 36 40 41 42 43	58 64 21 16 264 49 136 171 90 85	17 17 64 75 13 59 51 27	15 17 28 11 24 50 31 27	14 17 23 11 22 44 31 27	5 2 6	35 214 8	1 22 22 13 6	13		12	14 11 3 41 8 28 23 18	5500 6500 7000 8000 9000	5.5 4.5 5.3 5.7 4.7	10 32 13	46	4.0 4.0 3.8 4.9	3 4 5	5 8 2
46 47 48 49 50 51 52 53 55	11 176 102 96 82 88 86 81 10	6 52 30 30 27 29 23 29 3	21 22 19 25 21 14	6 27 19 21 18 23 20 13	2 1 1 2 1 1	24 6 6 8 4 2 10	4 8 4 2 8	2	0 0 0 0 0 0 0 0 0 0 0 0 0 0 0 0 0 0 0		13 21 15 16 14 13	9000 7000 8500 9000 9000 9500	4.9 5.9 4.7 4.9 4.6 5.5	10	47 51 47 67 57 57	4.3 4.0 4.1 3.9 4.4	11	6 5 3 2 3 4 1
57 58 59 60 61 62	*105 73 94 58 68 9	31 26 27 13 18	28 26 20 8 12	28 26 20 6 11	2	3 7 5 4	7 5 4	•••	***	2	23 25 16 9	8500 9000 8500	4.4 4.8 5.2 4.6	1	56	4.5		4 3
573 2 3 5 6 7 8 9 10	*3897 8 38 127 45 57 **26 40 144 657 200	1135 1 20 34 9 12 6 5 46 200 58 3	42 192 58	843 10 14 2 42 42 192 58	26	162 21 11 5 44 13 8	2 10 2 2 4 8	1	25	57 44 44	9 14 3 11 3 4 4	7000 5500 3500	5.4	4: 190	65 60 60 65 60 60 60 60 60 60 60 60 60 60 60 60 60	4.4 4.5 4.5 4.6 4.6 4.6	12 12 19 19	10 4 4 2 4 13 45

Indianapolis, Ind.

Table 2.—CHARACTERISTICS OF HOUSING UNITS, BY BLOCKS: 1960—Con.

-															was signing			
				All housis	ng units	by condit	ion and p	lumbing					Occu	pied hou	sing units			
Blocks within census tracts	Total popu- lation	Total	Total	With all plumbing facilities	Lack- ing some or all facil- ities	Total	Deterion With all plumbing facilities	Lack some facil With flush toilet	or all	Dilap- idated	Ow Total	Average value (dollars)	Aver- age num- ber of rooms	Ren	Average con- tract rent (dollars)	Average number of rooms	Occu- pied by non- white	1.01 or more per- sons per room
14 15 16 17 18 20 21 23	400 29 32 44 91 203	14 13 74 123 8 8 15 31 53	7 3 72 123 2 13 3 18	6 2 72 123 1 123	1 1 1 3	6 7 2 2 2 1 7 20 6	2 2 2 3 16	5	1 5 1 2 1 2	1 3 ••• 4 6 1 21 15	8 5 10 5 6 6 2 14 30	6000 5000 7000 9000 5000 4000 4000 7500	4.3 5.3	6 8 51 110 2 2 13 14 21	31 75 73 *** 59	5.5 3.8 4.0 3.8 3.7 4.4	14 13 61 115 8 15 28 51	4 5 14 28 1 2 8 13 3
24 25 26 28 29 30 31 32 33	134 70 130 97 17	3 34	17 12 27 20 4	4 8	1 2	2 10 10 7 6 2	9 6 5 4	2 2 2 3		7	26 14 32 20 6		4.55 4.57 4.65 4.66	4 6 6 2 6	72 64 55	3.7	19	15 5 4 5 1
36 37 38 39 40 41 42 43	8 111 92 83 106 88	3 30 29 30 29 25 27	26 28 30 29 25	1 26 24 30 29 25 25	4	6	4 2 1	1		2	24 28 27 24 25	10000 9500 11000 9500	4.4 4.4 4.6 4.4 4.5	1 5 2 2 1	• • • •	3.6		7 5 2 4 3 6
574 2 3 4 5 6 7 8 9	19 142 89 46 51 59	8 42 22 16 16 19 20	5 18 7 2 4 11	16 7 2 4 10	2	3 24 14 10 12 8 16	21 11 9 10 5 9	2 3 1 5	2	1	36 16 11 16 15	9500 7000 6500 5500 7500 8000 5500	4.5 4.4 4.2 4.8 5.9 5.0 5.1	11	82 51 40 41	4+0 4+2 ++2 ++4 4+4 4+4	15 18 16 23	10 8 3 3 3 3
11 12 14 15 16 17 19 20 21 22	54 28 61 35 252 171 18	19 13 16 11 72 55 8	1 2 3 11 30 42 6	1 2 3 11 30 41 6 4	1	13 41 10 2 4	4 8 10 38 8	2 1 2 1			11 10 14 11 15 15 15 15 15 15 15 15 15 15 15 15	4000 8500 7000 9000 8500 7 11500 3 13000	5.0 4.4 4.2 4.7 5.1 5.1 5.2	13	22	3.4	18	10 5
576 1 2 3 4 5 6 7 8	56 22 64 80 75 75	149	1277 42 13 6 17 20 21 22 24	1257 42 13 6 17 20 21	20	58	1	0 0 0			10 10 10 10 10 10 10 10 10 10 10 10 10 1	11000 7500 10000 11000 10500 9 10500 9 9500	4.7 4.5 5.2 5.1 4.4 4.4 4.1	1		3.5		6 3 1 1 6 1 4
10 11 12 13 15 15 16 17 18	109 77 137 129 68 99	20 20 20 27 45 46 46 46 46 46 46 46 46 46 46 46 46 46	20 7 37 3 28 7 37 6 41 8 213 6 15	26 26 28 39 41 213 26	3 · · · · · · · · · · · · · · · · · · ·	2 8		0 0 0 0 0 0 0 0 0 0 0 0 0 0 0 0 0 0 0		1	2 2 2 3 2 3 2 3 1 1 1 1 1 1 1 1 1 1 1 1	7 9500 10500 2 10500 7 9500 8500 8 10500 11000	4.60 4.60 4.60 4.60 4.60 4.60 4.60 4.60	13	7 4 8 8 0 19	4 3.5 8 3.5 9 4.6 9 4.6 8 4.6	8	3 4 1 3 17 2 2
20 21 22 23 24 25 26 27 28 29	55 66 10 66 10 67 7 **16	1 1 1 1 1 1 1 1 1 1 1 1 1 1 1 1 1 1 1	16 13 18 18 18 18 18 18 18 18 18 18 18 18 18	15 18 18 26 18 18 18 18 18 18 18 18 18 18 18 18 18	5						1 1 2 1 1 2 2 3	5 1000 1150 7 1100 0 1150 6 1050 5 1150	4.4 4.5 4.5 4.5 4.6 4.6 4.6 4.6 4.6 4.6 4.6 4.6 4.6 4.6	7	5 6	1 4.	6	1 2 2 2 4 7
30. 31. 32. 33.	5: 11 2	6 19	B 16	16	5	• :				: .,	1 1 26	7 1350 6 2200	0 4.	3	3 1 2 8 7		: ::	. i

Table 2.—CHARACTERISTICS OF HOUSING UNITS, BY BLOCKS: 1960—Con.

				All housi	ng units	by condit	ion and p	umbing					Ocei	ipied hou	sing units			
	ŀ			Sound			Deterio	orating			Ov	vner occupi	d	Rer	ter occup	ied		1.01
Blocks within census tracts	Total popu- lation	Total	Total	With all plumb- ing facil- ities	Lack- ing some or all facil- ities	Total	With all plumbing facilities	Lack some facili With flush toilet	or all	Dilap- idated	Total	Average value (dollars)	Average number of rooms	Total	Average con- tract rent (dollars)	Average number of rooms	Occu- pied by non- white	or more per- sons per room
34 35 36 37 38 40 41 42	43 12 62 144 18 49 30 35 18	15 14 41 41 46 10 57	8 30 40 10 17 23	6 3 3 3 3 9 1 7 2 2	2	3122	1 1 1 3	1	1	4 2 2 1 3 2 1 3	36 10 5	8000 10500 9500 6500	4.3 4.9 4.7 4.5 5.4 4.6	3 4 4 1 1 1 1 2	0 0 0 0 0 0 0 0 0 0 0 0 0 0 0 0 0 0 0 0	***	100 100 100 100 100 100 100 100 100 100	3 3
44 45	36 85	8 25		3 9	3	3 7	3	1	3	6			4.5	4	:::	***	9	7
577 · · · · · · · · · · · · · · · · · ·	*6249 213 75 241 82 106 58 42 243	36 16 16	542 30 42 12 14 13 16	47 28 37 11 13 13	1 1 2 9	297 9 1 32 11 22 3	∥ 8	66 3 16 3 8	14	1	50 27 42 15 10 10	7 8500 7 8500 8 8000 6 6000 7 7500 1 8000 7 8500	4.8 4.6 5.0 4.9 5.1 4.9	30	53 55 55 55 55 55 55 55 55 55 55	4.9 3.6 3.6 4.2 4.8	5	222 11 14 5 5 3
10 · · · · 11 · · · · 12 · · · · · 13 · · · · · 14 · · · · 15 · · · · · 16 · · · · 17 · · · · · 18 · · · · 19 · · · · · 19 · · · · · · 19 · · · ·	101 86 142 139 **82 153 107 99	27 45 25 45 25 25	26 40 50 25 43 27 31	22 35 50 50 24 50 70 25 40 25 25 25 26 26 27 28 28 28 28 28 28 28 28 28 28 28 28 28	1 3 2		4	1	•••		2:	2 8500 7 8500 8 10000 5 8000 1 9500 3 9000	5.2 5.5 5.5 5.6 5.6 5.6 5.6	11 2	5 56 5 65 6 70 9 49 6 59	3.8 3.8 3.3 3.3 3.3 4.8 3.7 3.6 5 5.5 5.5	1	2355165938
20 · · · 21 · · · · 22 · · · · 22 · · · ·	285	2:	7 35 2 70 3 24 5 27 6 20 6 10	2 2 2 2 2 3 9	5 5 1 1 2 1 1 1 1 1 1 1 1 1 1 1 1 1 1 1		2	2			1 2 2 4	8 9000 2 8500 1 9000 1 9000 1 9500 8 9000	5.0 5.0 5.0 5.0 5.0 5.0 5.0	3 3 3 3 0 0 0 1 5 5	5 6 6 6 6 6 6 6 6 6 6 6 6 6 6 6 6 6 6 6	7 4.6 7 4.6 9 4.6	5	1 8 1 1 2 4 7
30.,. 31 32 33 34 35 36 37 38	156 207 215 159 81 *226 123	7 9 4 2 2 3 7 4 4 4	8 3: 2 8: 3 7: 3 7: 5 7: 6 4: 3 2:	5 3 6 7 8 7 8 2 0 7 1 3 6 2	3 7 8 6 2 9 1		1 1 1 1 1 1 1 1 1 1 1 1 1 1 1 1 1 1 1 1			1 1	3 3 5 5 5 5 2 3 1 2 2 4 2 3	6 800 2 1050 8 950 4 800 1 650	4. 5. 5. 5. 5. 5. 4.	7 1 8 3 5 1 1 1 1 1 9	4 6 6 7 7 7 6 8 5 5 4 6 6 3 3 7 4	1 4. 7 4. 9 4. 2 4.	1	6 4 3 10 4 3
40 41 43 45 45 47 48 49	7: 7: 7: 9: 11: 10: 3:	8 1 4 2 2 2 3 4 4 2 2 1 1	0 5 4 9 3 1 3 5 1 9	7 2 6 1 8 4 3 5	5 5	1 1 1 2 1 1	5 11 4 11 0 11 9 11 8 3	3 3 3 3 3 3 3 3 3 3 3 3 3 3 3 3 3 3 3 3	5	1 3 6	2 2 2 2 2 2 2 2 2 2 2 2 1 2 2 2 1 1 1 1	8 850 9 700 850 3 850 6 800 6 800 7 750 8 950 1000	5.00 4.00 4.00 4.00 3.00 5.00 5.00 5.00 5.00 5.00 5.00 5	7 1 1 0 0 1 0 0 6 7 7 5 9 5	5 4 8 5 4 ••	4 3. 5 3. 7 4. 0 4. 0 5.	8 6	2 8 1 1 1 1 1 1 1 1 1 1 1
578 4 7 8 9 10 11 12	13 11 10 14	15 9 4 0 9 4 4 5	4 2 4 7 3 3 3 3 3 3 3 3 3 3 3 3 3 3 3 3 3 3	9 3 9 3 5 3 5 3 13	3	5 6 6 1	8 1 4 5 7	5	3		1	28 600 27 650 24 600 31 750 12 750 22 800	5.00 5.00 5.00 5.00 5.00 5.00 5.00 5.00	2 8 6 6 6 7 7	17 13 12 9 18 6	54 34 50 34 53 44 51 4 52 36	5	7 2 3 4 5 5 2
14 15 16 17 18 20 21 22	7. 8 5 13 14 15 10	3 2 3 1 3 5 5 5 5 5 5 5 5 5 5 5 5 5 5 5 5 5	23 3 3 4 19 2 38 5 88 5 88 4	11 2 12 3 14 2 14 2 14 2 14 2 14 4 14 2 15 4 16 4 17 4 18 7	2	4 1	1 2 5 4 6 3 4	1 4 4 4 6 3	1			24 750 16 900 17 700 8 950 13 800 29 850 25 950 27 1000 32 1000	55 50 50 50 50 50 50 50 50 50 50 50 50 5	9 5 6 5 5 6 6	5 14 6 20 25 22 7	52 4. 50 3. 55 5 58 4 65 4	13 13 13 13 13 14 15 16	1 1 1 5 2 4

Indianapolis, Ind.

Table 2.—CHARACTERISTICS OF HOUSING UNITS, BY BLOCKS: 1960—Con.

		,		All housir	ng units	by condit	ion and p	lumbing	XV-AUG-TENNAM	,		Charles Paper and	Oce	upied hou	sing units		*********	
				Sound			Deteri				Ov	vner occupi		·	iter occup			
Blocks within census tracts	Total popu- lation	Total	Total	With all plumb- ing facil-	Lack- ing some or all facil-	Total	With all plumb- ing facil-	Lac some facil With	or all ities No	Dilap- idated	Total	Average value (dollars)	Aver- age num- ber of	Total	Average con- tract rent	Aver- age num- ber	Occu- pied by non- white	1.01 or more per- sons per
				ities	ities		ities	flush toilet	flush toilet				rooms		(dollars)	rooms		room
24 25 26 28 29 30	145 78 86 117 121 124 72 117	48 27 35 31 38 27 38	36 22 30 35 30 35 27	29 22 29 35 30 34 26 37	7	12 5	4 5 1 1	.8	***		22 14 20 27 26 22 14	9000 10500 11500 13500 15000 11000 12000	5.3 6.5 5.4 5.8 5.9 5.9 5.9	25 13 10 8 5 16 13	50 101 62 64 66 75	7 8 6 4 4 4 5 5 5 5 5 5 5 5 5 5 5 5 5 5 5 5	• • • • • • • • • • • • • • • • • • •	5 105 85 44
32	120 *84	33 29	33 27	27	***	2	i	1	• • •	• • • •	27 21	15500 11500	6.0	6 8	64	5.5 3.9	• • •	5 1
34	95 75	32 26	27 17	13	4	5 8	5 4	4	***	1	17 7	6500 8000	5•3 5•3	12 18	59 57	4.2 3.6	•••	2
579 5 7 8 9 10 11 12	*4184 249 43 16 118 67 91 75 63	1530 110 16 41 21 33 25 20	1428 110 14 39 20 32 18 20 20	1402 110 14 39 20 31 18 20	26	87 2 2 1 1 5 2	2 1 1 4	10	3	15	1071 11 34 18 15 15 14	11000 12500 11000 8500 7000 8500 10000 9000	5.1 5.4 4.9 5.6 6.0 5.5 4.9	428 105 5 6 3 18 9	81 99 61 50 60 53 62	44.0	2	74 3 2 4 1 1 3 3
14 15 18 24 25 26 27 28	75 56 21 6, 127 76 68 42 34	25 20 9 47 47 12 24 27 13	24 17 9 43 23 23 13	24 17 9 43 23 23 13		1 2 4 4 1 4	4	1		1	16 16 9 40 20 19	8500 8500 12500 10500 10500 12500 11500	4.8 4.6 5.3 5.3 5.2 5.3 5.5 4.7	9 4 5 7 2 2	82	4.1 5.8 4.3		52 2
30 31 32 34 35 36 37 38	79 121 66 126 143 4 36 66	28 44 7 25 43 63 1 13 28 30	25 40 7 24 42 57 ••• 13 28	25 39 7 23 39 57 ••• 12 28	3	3 4 1 1 4	1 4	1	•••	2	23 36 5 19 32 14 10 26 24	9500 10000 10500 10000 11000 18500 13000 12000	4.8 5.0 4.4 4.5 4.7 5.3 5.4 4.9	5 6 2 6 10 48 3 2	73 67 94	3.6 3.3 3.7 3.5 3.9		22 2 2 2 2 2 2 2 2 2 2 2 2 2 2 2 2 2 2 2
40 42 43 44 45 46 47 48	68 86 73 85 115 82 89 87 98	26 27 21 29 43 30 30 31 32		29 43 29 29 30 32	3	1 1 1 1 1	1 1 1 1 1				25 27 15 23 21 28 30 27 28 16	11500 12500 11500	5.5 5.1 5.3 5.2 5.3 5.1	3	61	4.6		1 1 2 1 1 1 1 1 1 1 1 1 1 1 1 1 1 1 1 1
51 52 53 55 56 57 59	6 17 28 54 56 80 77 59 70 93	3 11 9 27 20 28 31 21 24	4 9 27 20 28 31 21	9 27 20 28 31 21		7			1		3 8 26 20 24 29 20 22 23	11500 9000 10500 12500 11000 12000	4.5 5.0 5.0 4.8 5.2 4.6	1 1 4 2 1 1	***	3.7		1 1 1 3
61 62 63 64 65 67 68 69	99 555 102 10 6 34 *63 75 46	30 21 29 3 1 9 17 23 19	18 24 9 16 19	16 24 9 14 17	2 2 1	12 3 5	2 5 1 2	1	***	2	17 25 ••• 5	9500 10000 10000 10500 10500	4.7 5.1 4.8 5.0 5.0	4 8 3 3	51	***		5 1 2 4 4 4 4 4 4 4 4 4 4 4 4 4 4 4 4 4 4
71 72 73 74 75 76	60 27 73 12 20 116	23 9 24 4 9 51	9 24 •••	9 24 •••		1 2	:::	1	1	1 2	19 7 20 ••• 8 22	9500 11000 9500	4.9 4.6 4.1	4	• • • •	3.3	•••	1
580 · · · · · · · · · · · · · · · · · · ·	*2684 113 11 105 56 *98	778 42 4 35 26	40 33 14	40 33 14	- 44	182 2 1 10 4	1 2	1			25 4	5000 5500	5.3	30 8 17	54 48 36	3.6 4.8 3.2	2	124 5 4 5

Table 2.—CHARACTERISTICS OF HOUSING UNITS, BY BLOCKS: 1960—Con.

				All housin	ng units	by condit	ion and p	umbing					Осси	ipied hou	sing units			
Blocks				Sound			Deterio				Ow	ner occupio	:d	Ren	ter occup	ed		1.01
within census tracts	Total popu- lation	Total	Total	With all plumb- ing facil- ities	Lack- ing some or all facil- ities	Total	With all plumb- ing facil- ities	Lack some facili With flush toilet	or all	Dilap- idated	Total	Average value (dollars)	Average number of rooms	Total	Average con- tract rest (dollars)	Average number of rooms	Occu- pied by non- white	or more per- sons per room
6 7 9 14 15 17 18 20	92 110 64 54 36 222 93 182 162	26 25 20 14 10 55 44 45 29	23 21 10 58 7 26 40 2	22 20 8 57 7 24 26	1 12	1 4 10 2 9 1 26 38 2 23	1 4 10 1 20 31	1	1	12 1	18 3 11 6 6 40 16 32 21	5000 5500 3500 4500 4500 4500 6000 7500	4.7 4.1 4.7 6.3 4.9 4.6 5.7 5.1	7 20 8 8 4 19 15 28 19	57 56 47 60 38	4.55.05 4.19 4.19 4.15	•••	5 6 4 12 4 9 6
24 · · · 25 · · · 26 · · · · 27 · · · · 28 · · · · 29 · · · · 30 · · · · 32 · · · · 33 · · · · 34 · · · ·	27 10 13 **155 32 72 45 32 9	6 15 12 22 13 8	6 14 9 8 3	2	2 6 3 3	1 1 1 8 9	2	1	1 8 7 4	1	4 3 9 7 15 6 4	9500 5000 4000 3500	6.0 4.0 3.6 3.8	2 5 3 6 6	58	4.6 3.5 4.0	. 1	2 1 3 3 7 4 3
35 36 37 38 39 40 42 43 44	112 35 262 2 2 61 29 2 22 30 27	10 80 1 19 9 1	75 13 3	10 71 10 3	•••	1 5 5 4	2	3 3 1 2	3 2	1	34 72 62 9 2	5500	4.9 5.6 5.3 4.9 6.8	17	68	4 · 1 4 · 8	• • •	4 5 2
48 49 50 51	34 44 32 67	13	13	13	***	1	1	•••	•••	•••	13 11 16	13000	5.1 5.0 4.9 5.7	• • • •		5.2	•••	1 1
581 2 3 4 5 6 7 8	125 131 177 154 76	16 15 15 16 17 18 18 18 18 18 18 18 18 18 18 18 18 18	19 38 43 39	1 17 32 42 30 17	2 6 1 5	6 10 11 2 7 8	4 10 9 1 6 6	2 1 1		3	22 23 27 22 10 26	5000 7500 7500 8500 9000 8500 9500	5.1 5.0 5.5 5.3 5.4 5.2 5.1	22 21	56 56 57 57 56 65 57 67 57 67	3.2 3.3 4.2 3.8 4.6 4.6 7 3.8		194 3 6 4 6 9 4
11 12 13 14 15 16 17 18 20	151 125 124 135 105 160 131	46 45 46 40 56 57 57 58 58 58 58 58 58 58 58 58 58 58 58 58	20 20 21 37 36	2 39 7 21 19 1 21 7 30 8 11	4 3 6 1 7 15	11 19 10 11 10	2 5 15 9 7	6 4 1 4 1 14	***		20 20 20 20 20 20 20 20 20 20 20 20 20 2	7000 6500 7500 7500 7500 7500	4.7 5.4 5.3 5.4 5.2 5.4	7 20 1 10 3 11 4 11 2 20 5 21	6 6 6 6 7 7 7 8 8 8 8 8 9 6 8 8 8 8 8 8 8 8 8 8 8 8 8	7 3.7 3.7 3.7 3.7 3.7 3.7 3.7 3.7 3.7 3.7	7	11 4 7 4 4 9 7
22 24 25 26 27 28 29 30	147 120 105 169 130 130 1 124	7 45 5 36 6 36 7 49 7 36 4 41 1 34 8 35	3 16 3 16 3 29 4 4 36	20 30 11 20 21 41 32 20 41 32 20 32 32 32 32 32 32 32 32 32 32 32 32 32	5 5 5 5 5 5 5 5 5 5 5 5 5 5 5 5 5 5 5 5	13	15	2 5 3 1 2			21 21 22 22 22 22 22 22 22 22 22 22 22 2	9500 5500 5500 6500 7500 8 7500 2 6000	5.1 5.2 5.2 4.9 5.2 4.9 5.2 4.9 5.2 4.9 5.2	2 1 1 2 1 1 5 5 2 1 1 2 1 1 2 1 1 1 1 1	2 6 4 7 4 6 6 7 6 3 6 5 5	1 4. 6 4. 1 3. 3 3. 4. 7 4. 3 3.	1 10 1 2: 20 1 2: 5	6 5 9 7 4
32 33 34 35 36 38 40 42	792	2 32 32 32 33 33 34 35 35 35 35 35 35 35 35 35 35 35 35 35	2 2 2 2 2 2 2 2 2 2 2 2 2 2 2 2 2 2 2	2 1: 1 1: 5 1:	2 1		3	1 1 1 1 1 1 1 1 1 1 1 1 1 1 1 1 1 1 1			2:	4 6500 2 6000 7 5500 9 8000	5.0	2 2 2 9 6 6 6 6 6 6 6 6 6 6 6 6 6 6 6 6	4	3 4. 9 4. 3 3. 2 3.	0	4 5 7 4 • • • • • • • • • • • • • • • • • • •
601 2 3 4 5 6 8	12/4:56	4 4 5 1: 5 1: 5 1: 5 1: 5 1: 5 1: 5 1: 5	3 1 3 1 3 1 3 1 3 1 3 1 3 1 3 1	9 4 3 1 8 1 9 1 1 1 8 1	8						1 1 1	7 1550 0 1600 8 1650 8 1650 8 1650 1 1150 8 1000	5. 5. 5. 5. 5. 5. 4. 4.	222	1 1 1 2	0 0 0 0 0 0 0 0 0 0 0 0 0 0 0 0 0 0 0		2

Indianapolis, Ind.

Table 2.—CHARACTERISTICS OF HOUSING UNITS, BY BLOCKS: 1960—Con.

					ng units	by condit	ion and p	lumbing					Осез		aing units			
Blocks	i			Sound		~Т	Deterio				Ov	rner occupi	ed	Ren	ter occup	ied		1.01
within census tracts	Total popu- lation	Total	Total	With all plumb- ing facil- ities	Lack- ing some or all facil- ities	Total	With all plumb- ing facil- ities	Lack some facil With flush toilet	or all	Dilap- idated	Total	Average value (dollars)	Average number of rooms	Total	Average con- tract rent (dollars)	Aver- age num- ber of rooms	Occu- pied by non- white	or more per- sons per room
10 11 12 13 14 15 17	53 53 57 72 55 57 32 57 32 34	15 15 15 18 15 14 8 9	8	14 13 14 14 18 14 14 14		2	2			1	13 7 15 15 17 13 13 8 8	13500 13500 11500 12500 13000 10000 11500 14000 16500	9 6 1 9 8 8 1 3 9 8 4 4 5 4 4 4 5 5 5 5 5	2 6 1 1 1 1	103	4.3	# # # # # # # # # # # # # # # # # # #	2 11 12 4 3 1
20 21 22 23 24 25 27 28 29	62 58 81 78 24 140 62 79	17 15 20 20 10 42 18 21 24	17 17 15 20 20 10 42 18 21 24	17 17 15 20 20 10 42 18 21							16 15 11 20 16 9 24 11 19	16000 15000 14500 16000 16000 11000 11000 12500	555555555555555555555555555555555555555	3 3 9 4 2 2	•••	5.4	0 % 0 0 0 0 0 0 0 0 0 0 0 0 0 0 0 0 0 0 0	2 1 1 5 1 1 7
30 31 32 35 36 38 39 40	89 4 16 77 4 50 25 11 245 239	22 2 3 19 2 14 13 5 70 78	70	6	•••	7	1 2	1	2	6 13 9 5	10		5.6 6.5 3.5 4.9 5.1 3.5	1 6 5 1	59	4.7 3.6	10 12 11 4	4 3 6
42 44 45 46 47 48 49 50	23 177 12 65 68 50 69 32 738	17 18 13 20 10	15 15 10 17 8	53 5 11 8 11 6	4 2 6 2 8	2 3 3 2 2	3 1 2	0 0 0 0 0 0 0 0 0 0 0 0 0 0 0 0 0 0 0	2	1			4.6 4.5 4.4 4.5 4.4	48 1 3 3 3 2 10		4.0	0 0 0 0 0 0 0 0 0 0 0 0 0 0 0 0 0 0 0	2 4 2 41 1
52 53 54 56 57 58 59 60	27 53 53 55 86 95 53 54 76	23 25 25 21 21 23	11 12 23 25 25 21 21	11 12 23 25 25 21 21 21	4 * * * * * * * * * * * * * * * * * * *	2	2	9 0 0 0 0 0 0 0 0 0 0 0 0 0 0 0 0 0 0 0	0 0 0	2	11 18 23 22 20 19	14000 12500 12500 14000 14000 13500 14000	4.9 5.0 4.7 5.0 4.8 4.8 5.1	1		***	**** **** **** **** ****	2 4 1 2 3
62 64 65 66 69 70 71	14 21 16 34 38 46	10 25 5 3 11 12	6 1 1 1 6 9	5 1 1 6 7	1	1	2			2 4	10 10 11	5000 5000 7000	3.8 4.1 4.6	2 1		***		1 2 1 2 4 2 1
73 74 75 76 77 78	52 46	15 15 24 17	12 12 15 11	12 11 14 11	1	5 3	1 5 3	• • •		4	15 13 12 13 17	8000 8000 7500 10000	4.7 4.5 4.6 4.5		63	3.7	• • • •	2
602 1 2 3	25 1428	17 426	16 422	16	2		2	1			365	14000	5.0 5.2	1	84	5.8		33
603 2 3 4 5 6 9	1115 561 208 114 107 174 97 95	298 149 53 31 29 45 28 28	298 149 52 31 29 45 28 28 28	298 149 52 31 29 45 28 28 28							298 139 47 11 27 44 28	13500 13000 12500 12500 13500 12500 12500 12500	5.1 5.0 4.8 4.5 5.0 5.1 4.8 5.1	18	1 109 3 92 4 4 4 4 4 4 4 4 4 4 4 4 4 4 4 4 4 4 4	4.4		22 13 5 5 6 3
10 11 12	65	20	20	20	• • •	• • •	• • • •		• • •	• • • •	18	11500	4 • 2	2] 1		•••	• • • •	1

Table 2.—CHARACTERISTICS OF HOUSING UNITS, BY BLOCKS: 1960—Con.

	41-51-41-41-4	***************************************		All housin	ng units	by condit	ion and p	lumbing		**			Ocei	ipied hou	sing units			
n				Sound			Deteri	orating			Ov	ner occupi	ed	Ren	ter occup	ied		1.01
Blocks within census tracts	Total popu- lation	Total	Total	With all plumb- ing facil- ities	Lack- ing some or all facil- ities	Total	With all plumb- ing facil- ities	Lack some facili With flush toilet	or all	Dilap- idated	Total	Average value (dollars)	Average number of rooms	Total	Average con- tract rent (dollars)	Aver- age num- ber of rooms	Occu- pied by non- white	or more per- sons per room
13 14 15 16 17 18 20 21	93 110 104 375 112 114 170 388 197	34 34 33 180 37 33 50 120 61 72	33 34 33 180 37 33 50 120 61 72	33 34 33 180 37 33 50 120 61 72		1	1		•••		32 27 12 29	11500 11500 12500 11500 13000	4 . 25 4 . 35 4 . 50	2 2 5 167 23 3 47 110 59 63		4.0 5.9 4.1 4.0 4.0 4.0	1	1 3 24 2 12 17 6 7
23	*478 3	150 2	150	149	1	• • •	•••	•••	•••	•••	121	13500	5.3	•••			•••	12
607 2 3 5 6 7	2159 51 93 120 76 69 45 77 76	763 188 46 22 173 24 29	734 18 38 46 24 22 17 23 24 29	717 18 38 46 24 22 17 23 24 29	17	24	14	10	•••	5	601 11 37 44 16 21 16 22 23	15500 23000 19500 22000 12500 20000 15500 14000 17500	6.2 5.9 5.0 5.6 5.8 5.8	147 7 1	73 61 	4-1 4-3 5-2	88	40-2
10 11 12 13 14 15 16 17	30 21 2 79 71 81 64 91 85	11 8 10 29 20 20 20 20 20 20 20	11 8 30 29 30 28 31 30	11 8 30 29 30 28 31 30 34		* * * * * * * * * * * * * * * * * * *		•••		•••	11 8 27 26 24 21 27 25 28	14000 16500 17000 18000 13500	5.0 4.5 5.0 5.4 5.1 5.1	3	89 88	3.4		1 1 3
20 21 23 25 26 27 29	122 95 104 86 39 31 44 188 61	38 34 44 33 11 10 15 60 16 4	38 34 43 33 11 8 9 46 15	38 34 43 32 11 6 9 40 8	2	1 2 6 13	1 6 5	1		1	30 20 23 21 6 8 7 43	14000 14500 14000 16500 8500 8500	5.8 5.2 5.4 6.7 5.8 6.3 4.9 5.0	14 19 12 5 2 7 15 4	81 64 85 40 46	3.9 3.3 4.3 4.0 3.7 4.0	2 6 14 46	2 8 4
608 2 3 5 6 9	1352 44 151 134 122 210 54 198 127 39	411 15 44 36 36 60 55 36 13 39 447	390 15 42 36 35 60 16 55 36 13	385 15 42 36 35	5	18	3	1	4	3	359 15 42 36 35 43 14 52 35 13	12000 11500 11500 11500 12000 12000 12500 13000	4.33 4.32 4.46 4.46 4.45 4.13 4.14 4.18	47	106	4.6 5.8 4.2 3.2	* * * * * * * * * * * * * * * * * * *	35 5 5 2 2 2 1 7 7
609 3 4 5 7 8	*6279 2 31 21 8 19 39 22 13	2107 1 10 8 3 7 12 4 5	2075 10 7 5	2068	1	29	27	•••	2	1	1607	13000 13000 13000 13000	4.9 4.9 5.1 5.8 4.8	446	98	4 • 1	3	126
10 12 13 14 15 16 17 18	176 22 69 83 93 51 59 75 172 143	46 23 22 31 18 18 19 50 52	8 22 21 30 17 18 18	46 82 21 30 17 18 49 52		1 1 1 1 1	1 1 1 1 1 				43 47	11000 11500 12500 12000 13500 14500 11500	4 · 1 · 4 · 6 · 6 · 6 · 6 · 6 · 6 · 6 · 6 · 6		92	4 + 0		1 2 1 2 9
21	30 37	13	6	6		6			1	. 1	. 9	7500	4.4	1 1	2			

Indianapolis, Inc.

Table 2.—CHARACTERISTICS OF HOUSING UNITS, BY BLOCKS: 1960—Con.

	***************************************			All housi	ng units	by condi	tion and p	lumbing			Y SAN LANGE COM		Осс	upied hou	ising units	en d Tay yang pa	W-8811 75 11 W. 16	Tanan and Salahara
Blocks				Sound			Deter	orating			Ov	yner occupi	ed	Rei	iter occup	ied		1.01
within census tracts	Total popu- lation	Total	Total	With all plumb- ing facil- ities	Lack- ing some or all facil- ities	Total	With all plumb- ing facil- ities	some	king or all lities No flush tollet	Dilap- idated	Total	Average value (dollars)	Average number of rooms	Total	Average con- tract rent (dollars)	Aver- age num- ber of rooms	Occu- pied by non- white	or more per- sons per room
23 24 25 26 27 28 29 30	16 25 31 20 21 21 35 25 27	7 8 9 6 7 5 10 9 6 4	8 6 7 5 10 9	7 8 8 6 7 5 10 9	4 2 0 0 0 0 0 0 0 0 0 0 0 0 0 0 0 0 0 0 0	1	1	•••			5 8 9 4 7 5 9 5 5 5 • • • •	12500 16000 18500 16000 15500	5.0 5.6 5.4	1 2 1 1	•••	• • • • • • • • • • • • • • • • • • • •	0 0 1 0 0 0 0 0 0 0 0 0 0 0 0 0 0 0 0 0 0	2 1
33 34 35 36 37 39 40 41	27 10 25 55 96 147 79 163 108 136	4470220 50050 4823 433	32 50 26 48	50 20 32 50 26 48 32 43	1	•••	•••	•••	***		6 18 30 43 23 46 29 40	11000 11000 11000 14000 15000	4.7 4.2 4.1 4.1 4.0 5.0 5.2	1 2 2 5 2 1 2	84	4.0		2 1 2 5 4 5 2
43 44 45 46 478 49 50 51	58 88 140 75 13 8 11 16 4	210 42 24 35 5 10	42 24 5	21 30 42 24 5	•••			•••	***		17 30 39 23 4	11000 13500 12000 12000	4.2 4.7 4.4 4.2	2		* * * * * * * * * * * * * * * * * * *	.1	1 2 6 4
53 54 55 56 57 60 61	28 39 31 33 32 21 18 16 33 29	6 11 12 10 7 6 8 8	10 6 6 7 8	6 11 12 10 6 6 7 8 10 8		1	1		•••		49108765695	15500 13500 16500 12000 15000 14000	5.3 5.3 5.3 5.3 5.4 5.4 5.4	2 2 1 2 2 1 1 2 1 1 1 1 1 1 1 1 1 1 1 1		***	.1	1 1 2 1
63 64 65 66 67 70 71 72	20 152 196 32 19 107 21 23 28 55	8 68 72 14 5 49 8 6 11	48 72 14 49 8 6 9	49 68 72 14 5 49 8 6 9		1	1		•••	1	3 2 3 4 1 6 6 9	25000	5.8 5.0	3 65 70 10 1 48		4.0 4.0 3.2 3.9		1 4 1 1
76 77 80 81 82 83 84 85	**129 2 83 116 191 177 189 86 84 97	41 22 41 68 64 60 30 30	68 64 60 30 30	40 22 41 68 64 60 30 30		1	1	0 0 0 0 0 0 0 0 0 0 0 0 0 0 0 0 0 0	:::		28 19 35 55 57 49 23 30	21000 20000 19500 19500 16000 18000	4.7 5.2 5.1 5.5 5.6 5.3	11 3 6 11 6 11 7	71 102 108 79	1.5 4.7 5.1 4.8 4.9		2 3 3 1 1 1 1 1
87 88 90 91 93 94 95	117 88 40 48 123 48 53 46 170 53	43 31 15 16 42 19 19 15 70	43 31 15 15 42 19 19 15 69	43 31 15 15 42 19 19 15 69		1	1		***		36 29 14 16 41 18 15 15 4	20000 24000 24000 19500 22000 23000 28000	5.3 5.6 5.6 5.1 4.9 5.0	7 2 1 1 1 1 1 1 1 6 5 1	96	4.6		1 1 1 2 1
97 98 99 100 101 102 103 104 105	87 44 42 126 31 45 40 40	29 14 19 15 42 12 15 17 16 8	29 14 19 15 42 12 15 17 16 8	29 14 19 15 40 12 15 17	2				•••		29 12 18 14 32 6 9 13	25000 24000 22000 23000 21000 19500 14500 13500 13000	5.6	10 56 4	97 106 111	4.5 4.8 5		2
610 2 3 4	2722 99 4 104 34 46	1023 34 1 40 12	12	1017 34 40 12	1	5	•••	.1	•••		892 34 40 11 19		5.7 6.2 5.8 5.7 5.9	114	86	4.6	***	17

Table 2.—CHARACTERISTICS OF HOUSING UNITS, BY BLOCKS: 1960—Con.

				All housir	or units	av condit	ion and p	umbing			-a. a. 0. o. o. o. o. o. o. o. o. o. o. o. o. o.		Occi	mied hou	sing units			
				Sound			Deterio				Ow	ner occupi			iter occup			
Blocks within census tracts	Total popu- lation	Total	Total	With all plumb-	Lack- ing some or all	Total	With all plumb-	Lack some facili	or all ties	Dilap- idated	Total	Average value	Aver- age num- ber	Total	Average con- tract	Aver- age num- ber	Occu- pied by non-	nore more per- sons
				ing facil- ities	facil- ities		ing facil- ities	With flush toilet	No flush toilet			(dollars)	of rooms		rent (dollars)	of rooms	white	per room
6 7 8	46 43 51 85	19 19 19 31	19 19 19	19 19 19	:::	• • •	•••	• • •	•••	• • •	19 18 19	17000 16000 17000 20000	5.6 5.6 5.6	7	104	***	:::	***
11 12 13	55 45	24 20 24	31 24 20	31 24 20		• • • •	• • •	• • •	•••	•••	23 20 17	18500 16500	5.3 5.2	4	104	4.6	• • •	***
14 15 16	62 74 47	24 24 20	24 23 19	24 23 19	***	1 1	1	• • •	•••		21 14 9	15000 16500 10500	5.2 5.3 4.4	10	98 67	5.0	***	2
17	46 50	24	24	24 20	•••		•••	• • •	•••	•••	16 20	12500 17500	5.1		77	3.8	•••	
20	61 59 46	24 22 17	24 22 17	24 22 17	•••	•••	:::	•••	***	:::	22 20 15	18500 20000 20000	5.5 5.6	1		•••	•	
21	55 43	20 20	20	20 20	•••	• • • •		•••	• • • •		16 20	21000 15000	6.3 5.2		• • •	• • • •	:::	:::
24 25 26	43 47 50	19 20 20	19 20 20	19 20 20		•••	• • •	• • •	***	***	19 20 19	16000 16000 16500	5.5	• • • •				***
27	42 34	18	18 13	18	•••	• • •	•••	•••	•••	•••	18	18500			•••	•••	•••	
30	27 37	12 13	12 13	12 13	:::	•••	***	•••	•••		12 12	18000	6.0	• • •		:::	***	
31 32 33	33 38 40	12 15 16	12 15 16	12 15 16		***	• • •	•••	• • •	• • •	11 15 15	17000	5.5 5.2	•••		***		
34 35 36	43 43 189	17 19 65	17 19 64	17 19 64	• • • •	1	:::	•••			13 15 59	19000	5.4	1 3	• • •		•••	
37	62	28 18	28 18	28	•••	•••	•••	•••	•••	***	13	11500	5.2	3	• • •		• • • •	•••
38 39 40	50 78	15 29	14 29	18 13 29	1	1		.1	•••		12 24	11000	5 • 4 5 • 6			• • • •		
41 42 44	95 66 90	36 19	19	36 19 31		•••		• • •	• • •		20 18 26	13500	5.7	1 :				
45 46 47	51 57 59	13 20 20	13 20	13 20		• • •	•••	•••	• • •		13 16 18	27000	8.6	1 :		• • •		• ••
48	69	22	22	22	•••	•••	•••	•••	• •••	•••	22	19000	6.1	•••	' '''	•••	•	**
49 50 51	56 64 56	20 23 17	19 23 17	19 23 17			:::	•••			17 21 15	18000	5.9)		• • • •	• • •	·
611	*4809 98	1800 28		1547 25 23	21	228 3		10		4	26	15500	5.7	'	1		• • •	-
2 3 4	83 90 69	24 27 23	25 18	25		2 5		1		• • • •	20 25 20	14000	6 • 4		2	• • • •		: ::
5	65 113 88	25 32 27	24 25	24 23	2	1 7 3	1 6	•••		:::	20 21 21	15000	6.3	1	6	5.0		:
7••• 8••• 9•••	119 63	39 24	39	36	3		• • • •	•••			27	14500	6+6	i i	7	7 3.5	• • •	
10	50 97	17 30	16	16		14	14	1		• • •	20	17000	6 6 4	1 1		2 4 .	7	•
13 14 15	86 74 63	30 27 21	26 16	26 16	• • •	1 1 5	1				27	14500	5.7	7	5 8	B 4.8	3	
16 19 20	68 124 119	19 58 65	54	54		4	4		• • •	•••	12	23000	5 • 8	3 4		5 3.7	7	
21	26 261	72	∥ 8	l e		52	∭ . 3					2100	6.	3	2	• •••	• • •	: ''
23 24	162 115		49	49		41		1	***	• • •		1050	7.0	2	9 7	4 4 - :	B	•
25 26 27.,.	108		40			• • •	•••		•••		23	1750	6 - 8	B 1	5 7	2 4.1	el •ı ••	<u>.</u>
28	120 199	41 101 42	41 99	41 99		2		. 1		:	25	1400	5.8	9 7	5 7	2 3.	5	1
30**** 31*** 32***	118 44 54	13	9	9		3	4		•••	• • •	1 1:	1350	5 .!	5	2 9 8			•
33 34	162 292	78 148	148	146			И				10	6 1350	5.	7 13		8 3.	5	•
35 36 37	124 **67	57 17 17	57 17	57 17					::	• • • •	1		0 6•	5	9 7 6 7 4 7		3	• •
38 39	107 **108	59 31	59 30	59 30						: ::	1 1	1350 1150	6.	2 1	4 7	7 2.	2	:
40 41 42	65 142 28	33 44 11	43	43	• • •	,	. 1		• • •	• ••	. 2	7 1000 4 950 8 1050	0 6 • 1	0 1		3 4.	3	:
43	1		1 .	l .		1	16		1	1	3 7	4 1050	0 5.			1 4.		•

Indianapolis, Ind.

Table 2.—CHARACTERISTICS OF HOUSING UNITS, BY BLOCKS: 1960—Con.

	<u></u>	vanus odliklad		All housir	g units	by condit	ion and p	lumbing		,,,,,,,,,,,,,,,,,,,,,,,,,,,,,,,,,,,,,			Occı	ipied hou	sing units			
				Sound		**************	Deteri	orating		-	Ow	ner occupi		<u> </u>	ter occup			
Blocks within census tracts	Total popu- lation	Total	Total	With all plumb- ing facil- ities	Lack- ing some or all facil- ities	Total	With all plumb- ing facil- ities	Lack some facil With flush toilet	or all	Dilap- idated	Total	Average value (dollars)	Average number of rooms	Total	Average con- tract rent (dollars)	Average number of rooms	Occu- pied by non- white	or more per- sons per room
45 46 47 48	100 84 **189 69	30 35 48 22	25 34 38 15	25 32 38 15	2	5 1 10 7	5 1 10 7	***	***	***	19 10 36 20	10500 12500 10500 10000	5.9 6.5 5.4 5.7	11 23 11 2	75 74 80	4.7 3.2 4.4	•••	1 2 .2
612 2 3 4 6 7 8 9	*5015 83 140 150 70 53 162 53 267 237	1553 27 430 29 18 56 20 88 79	1489 25 35 47 26 18 54 20 87	1462 25 35 44 26 18 54 20 87 75	27	9 155 2 . 12	29	16	4	15	1143 226 18 14 15 45 63 57	10500 8500 9000 11000 12000 13000 14500 15000 11500	5.8 5.8 5.0 6.2 4.6 5.7	378 4 17 31 15 2 9 7 24 20	87 74 ••• 90 84	4.4	21	128 1 3 5 1
11 12 13 14 16 17 18 20	75 **146 120 96 **207 174 181 81 104	22 51 40 34 25 46 47 28 37	27 37	22 41 39 31 25 43 47 27 35 26	5	5 1 3	3	1	1		18 26 22 17 32 33 27 26 25	15000 13500 13000 12500 12000 12500 12000 11500 11500	6.8 6.1 6.2 6.4 5.4	4 22 11 8 8 13 14 10 3	64 79 82 75 69	6.0 4.9	474 474 474 474 474 474	2 1 2 4 3 2 2 2 2 2 2 2
22 23 25 25 27 28 29 31	253 123 79 61 21 41 14 70 97 104	84 37 33 17 6 8 3 29 33	29 31	74 37 33 17 6 3 29 31	1	1	1		000	3	62 34 22 11 3 8 21 28 29	9000 11500 11500 11500 4500 9500 9000		21 10 6 2	78 72	4.3 3.4 4.5 3.9 4.8	3	8 3 1 2 1 3
32 33 34 35 36 38 40	107 68 18 41 7 16 8 9 48 68	3 14	26 5 14	5 14	3	3	:::	1				10500 10500 10500 4000 5500	4.7		71	3.2	6	
43 44 45 46 48 49 50 51	51 126 150 56 39 13 63 22	48 17 12 3 8 21	35 48 17 12 6 21	35 48 17 12 6 21		1		1			15 12 16	9000 9000 9000 10000	4.2 4.3 4.4 4.1 4.6 4.3	4 1 1 5 5	61	6.2		35 24 2 12 12
53 54 55 57 58 59 61 62	58 54 67 55 53	18 17 16 18 18 18	18 17 16 18 18 18	18 17 16 18 18 18	0 0 0 0 0 0 0 0 0 0 0 0 0 0 0 0 0 0	1					18 15 15 17 17 15 14 12	9500 9500 11000 10000 10500 10000 9500	4.87 4.55 4.24 4.55 4.64 4.55 4.66					2 2 4 1 1 1
63 65 66	16	3	• • • •		,	• • • •		• • •	• • • •		· •::		1 :::		2	• • • •		***
613 2 3 4 6 7 8 9	199 112 148 103 53 78 99	55 37 48 31 16 24 32	55 36 46 31 16 24 33 16	55 35 48 30 16 24 33	1						25 45 29 15 29 14	11500 10500 11000 11000 11000 11000	4.8 5.1 4.9 4.4 4.1 4.3 4.6 5.1			B 4-5		834322216
10 11 12 13 14	70 89 54 54	20	20 20 20 7 17	20 20 20 17		• • •					20 20 18	11500 11000 11500	4.4		1			1

Table 2.—CHARACTERISTICS OF HOUSING UNITS, BY BLOCKS: 1960—Con.

		**************************************		All hous	ing units	by condit	ion and p	lumbing					Оссі	ipied hou	sing units			
ום				Sound			Deteri	orating			0.	vner occup	ed	Ren	ter occup	ied		1.01
Blocks within census tracts	Total popu- lation	Total	Total	With all plumb ing facil- ities	ing	Total	With all plumb- ing facil- ities	Lack some facili With flush toilet	or all	Dilap- idated	Total	Average value (dollars)	Average number of rooms	Total	Average con- tract rent (dollars)	Average number of rooms	Occu- pied by non- white	or more per- sons per room
614	60 60	19		Ш	8	1 1	1	• • •	•••	::				1	:::	•••	•••	3
802 3 4 5 6 7 8 11	599 130 23 55 44 46 78 19 90 38	7; 5;	14	1	544366244366944	25 25 5 13 4	19 1 3 2 2 2 7	1	26		1 2 1 1 1 7 2 1 1 1 1 1 1 1 1 1 1 1 1 1	7000 6500 5500 3 10000 3 5000 5 6000 5 500 3 750	4.5 4.6 5.0 5.0 5.0 4.8 4.0 5.0 4.8	142	60	3.9		29 6 2 2 3 3 5 1 4
803 2 3 5 6 7 8	133 135 37 40	100 20 35 36 1 1	5 10 6 2 7 1 6 1 1 2	4 16 68 9 69 2	26 7 19 16 8 12	1 1 1 1 1 1 1 1 1 1 1 1 1 1 1 1 1 1 1 1	1 1 1 1 1 1 1 1 1 1 1 1 1 1 1 1 1 1 1 1	1 1			9 2 4 3 5 2 1	1 1150 6 1250 8 1200	5.2 5.5 5.5 4.5 4.5 4.5 5.5	1 1 1 1 1 1 1 1 1 1 1 1 1 1 1 1 1 1 1	1 8 5 1 5 1 5 1 5 1 6 1 1 1 1 1 1 1 1 1 1 1	3.4.	5	14 2 3 7 9 2
11 12 13 14 15 16 17 18 20	2 9' 8' 13' 1 1 1 17	1 7 7 2 7 1 1 1 1	5992 444	3 7 8 37	34 3 17 14 36 37 6	1	93	• ••			2 2 2 2 2 2 2 2 2 2 2 2 2 2 2 2 2 2 2 2	• •	0 4 4 6 6 6 6 6 6 6 6 6 6 6 6 6 6 6 6 6	5 6 0 1	6 6	7 3.	2	1 4 4 6 6
21 22 23 24 25 26 27 28 29	10 5 8 5 6 4 5	9 7 5 6 9 3	50 21 17 21 12 15	19 30 17 16 15 18 7 8 15			i	1	1 2	2 2 2 3 4 2	2	100 26 1050 14 950 17 750 14 650 17 650 6 700 8 700 15 550	4 · · · · · · · · · · · · · · · · · · ·	7 6 5 4 5 7 9 6	1 3 4 4 1 2 4 6 1 3	35 4		2 2 2 2 2 2 2 2 2 2 2 2 2 2 2 2 2 2 2 2
31 32 33 34 35 36		1 14 15	21	21 11 14 18 99	18 11 6 15	3 8 3 10	1 1			1 1	3	13 85 11 70 14 50 14 75 36 75	00 5 00 4 00 4	5 5 7	2 5	15 4	. 2	
805 2 3 4 5 6 7 8	**1	10 1 92 10 • 54	00 32	88 25	23 18 19	2	8 6				4	56 120 88 130 22 105 10 115 15 105 14 135 19 130 12 115 22 120	00 5 00 5 00 5 00 5 00 5	2 9 4	8 10 14 11 5 8	61 4 51 2 76 3 66 4 65 4 74 4	.6 .8 .6	3
11. 12. 13. 14. 15. 16. 17. 18.		10 65 35 71 52 56 40 73 52 67	21 14 29 17 19 16 22 19 22	18 11 24 16 18 16 20	18 11 22 16 18 16 20 17	2	2 2 5 1 1 1	3 1 1	2		1 1 1	14 135 12 135 21 110 16 105 15 110 15 105 17 130 14 120	00 5 00 5 00 5 00 4 00 4 00 5	.4 .4 .9 .2 .2 .5	7 1 6 1 3 5 5 5	70 3	• 5	
2 3 4 5 6	```	18 23 221 65 54 29 32 22 11 8	72 24 16 8 10 7 25	6 6 6 23 16 5 10 7			6	5	1 1		2	52 115 15 95 13 126 6 106 9 105 5 136	500 5 500 5 500 5 500 5 500 5	.2 .4 .3 .5 .7 .3	2 17 7 3 2 1 2	58 66	5.7	

U.S. CENSUS OF HOUSING: 1960

Series HC(3)-155

CITY BLOCKS

Muncie, Ind.


Prepared under the supervision of WAYNE F. DAUGHERTY, Chief Housing Division



U.S. DEPARTMENT OF COMMERCE Luther H. Hodges, Secretary

BUREAU OF THE CENSUS

Richard M. Scammon, Director (Front May 1, 1961) Robert W. Burgess, Director (To March 3, 1961)





BUREAU OF THE CENSUS

RICHARD M. SCAMMON, Director (From May 1, 1961) ROBERT W. BURGESS, Director (To March 3, 1961)

A. Ross Eckler, Deputy Director
Howard C. Grieves, Assistant Director
Conrad Taeuber, Assistant Director
Morris H. Hansen, Assistant Director for Statistical Standards
Charles B. Lawrence, Jr., Assistant Director for Operations
Walter L. Kehres, Assistant Director for Administration
Calvert L. Dedrick, Chief, International Statistical Programs Office
A. W. von Struve, Acting Public Information Officer

Housing Division-

WAYNE F. DAUGHERTY, Chief
DANIEL B. RATHBUN, Assistant Chief
BEULAH WASHABAUGH, Special Assistant
MILTON D. LIEBERMAN, Chief, Coordination and Research

Decennial Operations Division—GLEN S. TAYLOR, Chief Electronic Systems Division—Robert F. Drury, Chief Field Division—Jefferson D. McPike, Chief Geography Division—William T. Fax, Chief Population Division—Howard G. Brunsman, Chief Statistical Methods Division—Joseph Steinberg, Chief

Library of Congress Card Number: A61-9347

SUGGESTED CITATION

U.S. Bureau of the Census. U.S. Census of Housing: 1960. Vol. III, Gity Blocks.
Series HC(3), No. 155.
U.S. Government Printing Office, Washington, D.C., 1961.

For sale by the Superintendent of Documents, U.S. Government Printing Office, Washington 25, D.C. or any of the Field Offices of the Department of Commerce – Price 25 cents.

Muncie, Ind.

Table 1.—CHARACTERISTICS OF HOUSING UNITS, FOR THE CITY: 1960

Subject	Number	Percent	Subject	Number	Percent
All housing units	22,331	100.0	Occupied housing units—Con.		
CONDITION AND PLUMBING			COLOR	{	
Sound With all plumbing facilities Lacking some or all facilities Deteriorating With all plumbing facilities Lacking some or all facilities Lacking some or all facilities With flush toilet No flush toilet Dilapidated	1,149 3,351 2,406 945 795	81.7 76.6 5.1 15.0 10.8 4.2 3.6 0.7 3.3	White	19, 333 1, 597 18, 518 2, 412	92.4 7.6 88.5 11.5
Occupied housing units	20,930	100,0	Owner occupied	5.2 3.7	
TENURE			VALUE AND RENT	j	
Owner occupied	13,184 7,746	63.0 37.0	Average valuedollarsdollarsdollarsdollarsdollars	10,600 53	

NOTE .-- On the map for Muncie approximately 1,370 blocks are identified.

Table 2.—CHARACTERISTICS OF HOUSING UNITS, BY BLOCKS: 1960

120 To 10				All housin	ng units	by condit	ion and p	lumbing			AND DESCRIPTION OF THE PERSON	***************************************	Occu	pied hou	sing unita			promocessoris.
				Sound			Deteri	orating			Ov	ner occupi	ed	Ren	ter occup	ied		1.01
Blocks within census tracts	Total popu- lation	Total	Total	With all plumb- ing facil- ities	Lack- ing some or all facil- ities	Total	With all plumbing facilities	Lac some facil With flush toilet	or all	Dilap- idated	Total	Average value (dollars)	Average number of rooms	Total	Average con- tract rent (dollars)	Average number of rooms	Occu- pied by non- white	or more per- sons per room
1	*2130 68 14 36 152 56 118 36 8 47	1418 50 12 12 68 26 73 20 6	888 45 10 10 47 6 38 4	596 16 10 10 31 6 38 2	292 29 16	519 52 20 20 35 16 53	274 5 1 20 16 35 7 4	243	1	11	171 9 5 2 13 14 6 1	10500 7000 11000 9500 5500 7000	5.47 5.70 5.2 5.2 5.3	1003 34 5 9 49 66 14 5	47 33 52 63 66 49 59 46 56 42	2.6 1.4 3.4 3.2 4.3 2.7 2.4 3.9	7	43 2 2 2
13 14 15 16 17 19 20 21	29 **39 8 35 51 43 40 43 8	20 29 21 25 7 21 32 7	10 7 20 20 7 17 4	8 6 20 20 7 17 4	1	10 6 19 1 5 4 28	5 6 7 1 5 12	12 12 4 16	4	3	3 6 9 5	9000	4.8 5.7 9.0	16 14 10 19 6 14 28	42 30 45 58 53 49 46	3.5 3.0 1.9 3.8 3.9 3.2 3.1 2.8	***	1 1
24 25 26 27 29 30 31	30 35 7 43 14 11 **51 31 16	25 20 39 13 60 20 17 9	17 8 17 17 17 17	17 8 17 11 15 8	62	8 12 22 13 60 3	8 11 2 7 3 3	20 6		•••	3	4 0 0		22 16 32 9 32 16 10 8	61 55 44 29 27 88 58	2.7 3.5 3.0 3.2 1.8 3.6 2.9 3.0	2	1
34 35 36 37 39 40 42 45	40 68 18 16 5 33 37 18 49 34	21 50 14 16 28 25 16 99 30	20 45 1 11 7 16 96 28	20 37 1 7 7 15 24 28	4 1 72	15 13 16 17 18	1 5 8 6 15	13 8 11 .3			2 4 1 1 6	23000	5.0	15 45 12 13 19 18 10 46	60 64 33 30 47 52 43 45	3.1 2.4 2.0 2.5 2.3 3.2 3.6 1.8	1 · · · · · · · · · · · · · · · · · · ·	3
46 47 48 49 51 52 53 55	26 **59 2 8 37 75 79 54 27	28 11 11 22 41 17 57	22 18 •• 11 17 32 14 3	18 18 11 17 4 11 3	28 3	5006 26 16 5	5 5 16 14 7	25 10 4 9	•••	· · · · · · · · · · · · · · · · · · ·	5 6 2 3 8 8 3	•••	8.0	14 11 6 17 56 26 10 10	40 89 37 49 45	3.5 1.5 3.5 3.5 2.7	***	1 2 4 2 2 1
56 57	29 25	21 18	21 17	20 8	1 9		***	•••	:::		2	:::	:::	16				1

Table 2.—CHARACTERISTICS OF HOUSING UNITS, BY BLOCKS: 1960—Con.

				All housin	g units b	y conditi	ion and pl	umbing					Occi	ipied hou	sing units			
Blocks				Sound			Deterio				Ov	vner occupi	ed	Ren	ter occup	ied		1.01
within census tracts	Total popu- lation	Total	Total	With all plumb- ing facil- ities	Lack- ing some or all facil- ities	Total	With all plumb- ing facil- ities	Lack some of facility With flush toilet	räll	Dilap- idated	Total	Average value (dollars)	Average number of rooms	Total	Average con- tract rent (dollars)	Aver- age num- ber of rooms	Occu- pied by non- white,	or more per- sons per room
58 59 61 62 63	86 24 45 **72 2 9	44 7 43 38 1	37 5 42 38	25 4 5 .14	12 1 37 24	6 2	3 1	3 1 	• • •	1	6 1 1 2	8000	4.8	32 6 34 29	41 52 45 35	2.7 3.7 1.6 2.2	***	2 2 •••
2 1 2 3 4 5 6 8 9	*4598 36 104 45 127 70 25 113 113	1697 10 30 16 37 30 11 39 36 36	1370 4 29 13 28 29 2 34 30	1268 4 29 12 28 29 2 33 29 30	102	307 1 3 9 1 9 5	233 6 3 9 1 8 5 6	74	0 0	20	644 5 19 4 13 15 3 18 18	6500	5.8 7.2 5.5 5.5 5.3 5.9 5.7 6.4	904 4 9 12 20 12 7 18 15	53 56 74 57 57	4.9 2.8 4.4 3.9 2.6 3.7		165 2 6 5 1 2 5 5
11 13 14 15 16 17 18 20 24	106 132 135 117 32 34 41 43 37	11 17 1	29 26 43 37 12 11 13	29 26 38 35 12 9 11	5 2 2 2	11 15 3 7	11 11 3 7	4		1 2		6000 8500 8000 9000	6.0 6.1 6.2 5.6 5.4	22 21 2 8 11	52 58 63 64 45	4-8 3-8 3-4 3-6 4-2		4
26 27 28 30 31 32 34 35	15 179 15 30 40 82 74 82 89	68 4 8 10 26 28 37 27	8 9 19 17 26	15 26 15	3 1 2	11 7 11 7 11 7	10	7		2	35	8 6000 8 8 8 8 8 8 8 8 8 8 8 8 8 8 8 8 8 8	5.6 6.3 5.7 6.2 6.5	15	6 6 6 5 5 6 6 6	4 4 5 4 6 4 6 4 6 4 6 4 6 4 6 4 6 6 4 6	5 3 3 1 5	2 2 2 3 1
37 38 39 40 41 42 43 45	82 25 10 39 78 34 46	28 13 5 21 41 22 26	18 12 5 21 40 9	18 9 5 21 24 6 14		6 9 1 1 13 9 5	9 1 1 8 7	5			1	1 1000 1 1000 1 1000 7 900	6.4	11 3 1 1 3 1 7	9 4 7 3 1 5 9 5 1 5 5 2 5	6 4.8 9 4.5 5 2.5 5 2.5 5 2.5 7 2.5	B	
47 48 49 50 51 52 53 54 56	32 43 43 91 58 28 **132	2 14 2 13 2 20 3 22 3 13 2 51	13 11 20 24 16 3 45 20 16	11 11 13 21 11 7 6 44 20	2 7 3 7	4	94 44	.2	• • •		1 1 2 1	6 850 9 850 7 1000 0 800 9 550 7 650	5 · · · · · · · · · · · · · · · · · · ·	1 1 1 1 2 8 3 4 3 1	542 55 44 67	3 3. 9 3. 9 3.	4	7
57 58 59 60 61 63 64 65	***44 6! 10: 5: 3: 6: 5:	4 2: 5 36 3 39 3 2: 5 17 6 11 5 1:	3 36 3 36 3 37 3 23 4 14 3 9	19 36 36 36 36 36 36 36 36 36 36 36 36 36	3		7	. 1		• • • • • • • • • • • • • • • • • • • •	2	4 3 7 7 7 7 7 7 7 7 7 6	0 7. 0 6. 0 6. 0 6. 0 6.	0 2 1 6 4 1 4 8	8 5 9 5 4 6 5 5		2 11	· · · · · · · · · · · · · · · · · · ·
67 68 69 70 71 73 74 75	. 4 . 4 . 3 . 7 . **3 . 7	2 1 9 1 1 2 3 1 9 2 6 2 5 1	0 7 1 1 1 1 6 2 8 2 2	3 1 2 1; 1 16 3 2; 8	2 1		7 4 8 3 2	1			1	2 500 8 800 9 550 6 4 13 750	50 5 00 5 4 5 5 5	1 4 4 8 8 8	2 7 8 7 19 4 8 7	39 44 54 44 55 34 43 34 59 44	1 1 1 7 7 7 7 7 7 7 7 7 7 7 7 7 7 7 7 7	3 3 6 11 2 11 3 11 11 11 11 11 11 11 11 11 11 11 1
78 79 80 81	: 4	3 2	4 1	5 9 1	5 · · · · · · · · · · · · · · · · · · ·	· · ·		i	.	: ::	1			3	3 .	57 2	9	•
3 1 4 5	. 6	6 1	3 125 8 1 0 4	7 1	4	3	6	3	3 :	:: ''	'i	47 650 10 450 8 400	00 6	5	4 .	:: :	::	22 22

Muncie, Ind.

Table 2.—CHARACTERISTICS OF HOUSING UNITS, BY BLOCKS: 1960—Con.

				All housi	ng units	by condi	tion and p	lumbing			r		Оссі	ipied hou	sing units			111-11/11-20-2
D11				Sound	T		Deteri	orating			Ow	mer occupi	ed	Ren	ter occup	ied		
Blocks within census tracts	Total popu- lation	Total	Total	With all plumb- ing	Lack- ing some or all	Total	With all plumb- ing	Lac some facil		Dilap- idated	Total	Average value (dollars)	Aver- age num- ber	Total	Average con- tract rent	Aver- age num- ber	Occu- pied by non-	or more per- sons
				facil- ities	facil- ities		lacil- ities	flush toilet	flush toilet			(donara)	rooms		(dollars)	rooms	white	room
6 7 8 9 10 11 12 13 14	39 1 24 29 32 53 70 39 61	15 12 17 14 15 21 11 20 18	14 12 10 10 15 16 7 12	6 7 7 10 15 16 7 11	5 3	1 6 1 5 3 8 3		.1	1 1	3	6 7 8 7 8 11 7 6	5 * 000 0 0 0 0 0 0 0 0 0 0 0 0 0 0 0 0	5 65.7 5.4 6.5 5.6 5.6	9 · 4 8 6 6 7 4 9 5	33 40 40 51 40 38	3.6 3.8 3.5 5.0 5.2 5.2 5.2	14 11 16 13 13 15 11	2 4 2 3 2
16 17 18 29 21 22 23 24 25	61 *63 57 1 53 61 44 49 39	17 21 23 20 16 20 15 23 11	15 21 22 16 19 10 22 10 8	12 19 18 16 18 10 19 10	3 2 4 1 3	2	2		***	1	7 12 11 *** 8 9 9 10 7	6500 -0000 0500 -0000 4500000 4500000 5555	5.5 5.5 5.0 5.0 5.0 6.7 6.0 6.0 6.0 6.0 6.0 6.0 6.0 6.0 6.0 6.0	10 6 10 8 9 6 11 2	42 44 44 43 42 42 42	4.4 3.7 3.8 4.4 3.6 3.2	14 17 15 9 16 13	212.255242
26 27 28 29 30 31 32 33 34	25 57 45 113 59 37 55 19 63 46	10 18 12 34 21 12 14 10 18 17	10 18 11 29 20 11 12 9 7	9 15 9 25 20 11 11 8 6	1 3 2 4	1 3 1 2 1 9	1 2 1	1 2 		2 1	4 7 3 17 15 8 6 10 8	55 -00 -00 -00 -00 -00 -00 -00 -00 -00 -	5.0 6.3 5.6 4.1 5.8 5.5 6.1	3992435279	50 29 41 29	000 400 400 400 400	3 2 10 2 5 8 5 15	1 5 2 7 1 1 5 1 3
36 37 38 39 40 41 43 44 45	36 41 **35 75 140 136 20 72 109 81	13 17 14 19 40 40 6 36 33	11 13 10 13 39 40 6 36 26 18	11 13 8 10 39 39 4 36 19	2 3	2 2 3 1	2 2 1 1		1	4 2 3	11 8 7 8 1 1 3	4500 4500 4500 4500	5.5 6.0 5.6 5.0 5.6 6.9	28 51 39 38 36 30 13	42 34 37 38 39 39	3.8 4.9 3.8 3.1 3.1 4.5 2	12 16 12 19 40 39 4 36 30	15 10 10 10 12 7
47 48 49 50 51 52 53 54 56	51 **88 79 41 77 **61 90 14	20 19 22 26 18 23 14 32 6	15 16 18 25 17 21 11 30 6	12 13 16 23 16 20 10 19 4	3 2 2 1 1 1 1 2 1	4 1 3 1 1 2 2 3 2	1	2 3 1		1 22 1	15 15 15 17 17 18 18	4500 6500 6500 76500 5500 5500 5500	06978482 655655452 45	4 6 6 13 6 5 13 2	34 49 37 42 35 38	4.2 3.2 3.5 4.2 4.8 4.2	18 18 16 13 12 11 7 3	1 1 1 3 5 4 4
57 58 59 60 62 63 64 65	47 42 59 46 38 45 44 44 42	11 12 15 15 15 12 12 13 18 21	11 12 15 15 2 1 6 4	9 10 12 11 3 2 6 3 7	2 2 3 4 1	12 10 12 12 12 12 16	12 10 10 10 11 7		*** *** *** *** *** *** ***	***	9 7 9 13 10 4 7 6	4500 6000 5000 7500 5000 7000 6000	5.09 5.8 5.4 6.2 6.2 6.2	2 4 2 2 4 7 6 10 14 9	*** *** *** *** 56 48 44 48	3.7 3.8 3.6 2.6 3.7	9 11 4 7 2 2 3	1214224545
67 68 69 70 71 72 73 74 75	42 9 54 44 39 37 96 62 53 48	21 18 16 8 16 28 22 18	16 1 10 4 10 18 14 12	16 1 10 4 3 4 10 18 14 10		5 4 8 12 5 18 4 4	52 40 55 12 16 4	2 2 4 2		*** *** *** *** *** *** ***	6397682169	10000 7000 7500 9500 8000 8000 8000	5.1.064.07.2	14 29 82 76 123	55 49 50 59 45	3.9	7 3 3	1 3 2 2 2 2 1
77 78 79 80 81 82 84 88	53 54 42 25 44 61 **52 61 5 **14	14 12 11 10 13 13 18 3	14 12 11 10 12 11 17	12 12 11 9 12 10 13	1 4	1 2	1		1		11 8 10 7 8 9 5	6000 7500 7000 4500 8000 8500 8500	6.34 6.34 5.49 5.49 5.49 5.49 5.49 5.49	3 4 1 1 4 3 10	41	4.6	3 8 11 8 12 8 15	1 4 1 1 2 3 4 4
90 91 92 93 94 95	54 57 53 45 36 20 51	15 15 13 10 11 8 16	13 14 13 10 10 6	13 11 12 10 10 6	3 1	2 1 2 2	1 2 2		2	1	6 9 7 9 7 9	6000 5000 7000 7500 9000 11500 8500	6.5 5.1 5.1 6.0 5.1 5.7 5.2	7 4 4 3 2 1 5		4.4	13 8 10 4 .1	2 4 3 2 1

Table 2.—CHARACTERISTICS OF HOUSING UNITS, BY BLOCKS: 1960—Con.

				All h	ousing	units b	y conditi	on and pl	umbing	-					Occu	pied hou	aing un	its		741407	
Б				Sou			п	Deterio	rating				Owne	er occupie	d	Rei	iter occ				1.01
Blocks within census tracts	Total popu- lation	Total	Tota	plu i fa	all imb- ng icil-	Lack- ing some or all facil- ities	Total	With all plumb- ing facil- ities	Lack some of facili With flush toilet	rall	Dilap- idated	Tota	1	verage value dollars)	Average num- ber of rooms	Total	Avera con- trac rent (dolla	ge t	age um- ber	Occu- pied by non- white	or more per- sons per room
97 98 99 100 101 102 103 104 105	38 31 48 46 45 37 35 42 56	16	1 3 1	35 53 84 10 00 35	3 5 7 4 11 10 10 13 13	2	13 6 9 8 1 2 3 3	747781233	6 2 2		•••		4 8 5 7 9 12 10 14 8	7000 8000 9500 12500 12500 10000 8000	4.9 5.4 5.2 5.7 5.9 5.9 5.0 5.0	9 2 7 10 5 3		47 58 56 48	2.9 4.0 3.1 5.2	14	3 1 5 3 2 1
107	37 46			15	14	1 1	1	1	:::	:::			11	7500 5500	5.3			35	2.4	7	2
2 3 5 6 7 8 9 10	33 44 79	11 12 12 12 12 12 12 12 12 12 12 12 12 1		36 2 3 2 29 56	1057 2 3 2 29 56	79	263	208	54	1	***		4 1 8 2	7000	5.1	1 1 1 2 4	62093	46 37 40 42 36 39 38 32 44	3.8 4.2 1.8 3.6 3.6 3.6 3.6 3.6 4.0 3.6	10 2 10	185 2 2 2 1 2 3 4
13 14 15 17 19 20 22 23	10°	3 7 7 2 0 8 6 2 3 4	2 3 1 6 8 0	32 31 4 2 4 3	32 31 1 4 2		1 3 5 4 8	1 5 4 5	3		1	456 +0 •56	8 9 4 5 10	5000 4500 5000	5.0	2 2 2 2 2 2 2 2 2 2 2 2 2 2 2 2 2 2 2 2	7 .2 .3	35 37 31 25 37 43	4.3 4.0 3.7 4.3 3.2 4.4 4.7 4.9	24	7 7 1 1 2 4 4
25 26 27 29 30 31 32 33	5 2 3 4 3 10 4	7 2 5 7 1 2 1 3 1 8 2 9 1	2087768464	4 14 3 17 16 48 24 15	4 14 12 16 42 23 8	5 6 2 2 2		7	2				13 10 2 5 7 19 6 5	9000 8000	5. 4. 5. 4. 6. 6.	77	6 9 5 7 2 2 3 1 2 8 7	60 47 47 51 49 57 58 54	3.7 3.4 2.8 3.7 3.9 3.4 3.4 3.4		1 3 1 4 2 2
35 36 37 38 40 41 42 43	2 3 4 7 6 4 3 3	4 1 7 1 2 2 7 2 6 1	6325428509	26 12 9 15 16 20 17 10 6	21 12 9 13 16 18 16 10 6			7	5		•	• •	6 7 6 12 10 10 11 4 7 2	8000 9500 11500 7500 9000 8500 8000	5. 5. 5. 5. 5. 6. 6. 6.	3 8 9 6 2 5	15 6 3 14 12 6 10 2 15	44 48 52 57 57	3.3 4.8 3.5 3.7 3.7 2.6	3 5 7 3	2
45 46 47 49 51 55 56		56 50 52 53 10	12 17 18 5 19 26 7	11 9 5 4 8 10 2	11 8 3 3 8 8 8		1 2 1 1 2 2 .	83 64 1 9 6	6 3 2 4 1 9 4	2		5 9 2 9 2 10 6 5	5 10 4 11 9 2 14 18 3	650 400 450	0 5 4 5 5 4 6 6 6 6 6 6 6 6 6 6 6 6 6 6 6	0 9	5964624743	45 52 59 31	••	7	3 3 3 3 3 3 3 3 3 3 3 3 3 3 3 3 3 3 3 3
58 59 61 62 63 64 65 66		62 40 77 10 43 39	4 29 16 16 21 4 15 16 17	26 14 11 13 10 12 13 10	22 13 10 12 11 13	2	1 1 1 1 1 1 1 1 1 1 1 1 1 1 1 1 1 1 1 1	2 2 3 6	1 2 1	5	i	2 2	23 8 10 7	800 550 550 750 700	00 4 00 5 00 4 00 5 00 6 00 6	.8 .0 .4	6 7 3 13 11 4 6 2	33 46 38 59	5. 4. 3.	7	5 3 2 5 5
68 70 71 72 73 74 75 76	1 1	47 44 37 19 31 43 65 25 118 55	56 57 56 58 10 14 20 12 35 20	47 48 56 54 8 13 16 7 32	44 52 48 13 14 14 15	3 8 8 6	6	4 2 1 3 5 2	2	1 2		1 7	34 30 29 26 10 13 20	856 906 5 706 5 706 5 706 5 706 75 5 50	500 5 500 5 500 4 500 4 500 4	.6 .2 .1 .1 .8 .7 .9	18 20 24 29 4 7 6 13 6	57 55 52 50 50 50 50 50 50	3.	4 .7 .2	4 6 2 3 2
78. 79. 80.	••	24 26 153	9 10 49	6 7 32	i '	5 7	• •	3				5		5 75 6 40 5 65	00 4	.2	3 4 13	6		•• •	1

Muncie, Ind.

Table 2.—CHARACTERISTICS OF HOUSING UNITS, BY BLOCKS: 1960—Con.

			- 1	All housir	ng units	by condit	ion and p	lumbing					Occi	ipied hou	sing units			
D) J				Sound			Deteri	orating			Ov	ner occupi	ed	Rer	ter occup	ied		1.01
Blocks within census tracts	Total popu- lation	Total	Total	With all plumb- ing facil- ities	Lack- ing some or all facil- ities	Total	With all plumb- ing facil- ities	Lack some facil With flush	or all ities No Ilush	Dilap- idated	Total	Average value (dollars)	Average num- ber of rooms	Total	Average con- tract rent (dollars)	Average number of rooms	Occupied by non- white	or more per- sons per room
							<u> </u>	toilet	toilet				aproximate up manifesta		e Philippia Shaker II halibber			
81 82 83 85 85 87 89	59 23 78 39 47 44 49 48 25	18 8 23 16 17 14 18 32 9	16 12 16 16 14 16 13 19	15 11 16 16 12 14 10 18 7	1 2 2 2 3	24 11 25 10 1	247.1.2291	3	***	3	13 5 12 12 11 10 13 14 25	8000 8500 5500 8000 9000 9000 6500 7000 6500 7000	0458700000	3 2 10 4 5 4 4 2 4	53	3.7 4.8	***	N-15 1 N.4
91 92	53 34	16 14	14 5	14	:::	2 8	2 8	***	***	···i	11 7	7000 6000	4•8 4•7	5 7	44 40	4.4 3.6	•••	1
5 4 5 6 7 9 10 11	5367 28 32 39 55 97 60 47 44 51	1701 111 118 17 34 25 14 16 15	1318 11 2 6 18 22 11 5	1207 111 6 18 20 111 5	111	341 11 13 11 16 3 7	248 9 7 6 13 2 3 2 3	85 1 6. 5 3 .1	8	42	1027 9 10 3 14 11 7 10	7000 7500 6000 6500 7500 9000 7500 6500	4.8 5.0 5.3 4.7 6.0 5.1 6.5	575 10 2 7 13 16 10 7 5	50 41 41 43 50 47 57 51	3.8 2.9 3.3 3.2 3.6 3.7 3.4 2.8	1	267 1 7 6 1
13 14 16 17 19 20 21 23	30 459 42 45 44 78 8	1 10 11 10 17 15 20 22	6 7 3 9 15 13	6 7 3 9 14 13 16	1	522	522		•••	1 6	8 7 7 7 15 11 15	6500 8000 4000 4000 9000 9000 6500 6500	4.6 4.7 4.1 4.9 4.6 5.0 4.7	3 3 3 3 2 4 5	***	4.6 5.2	* * * * * * * * * * * * * * * * * * *	1 2 2 5 1
24 25 26 27 29 30 32	78 91 87 84 44 31 28 45	27 26 28 25 15 13 11 11	16 19 12 15 7 6	14 19 12 10 7 5	2 5 1	10 7 16 10 8 7	9 5 12 9 8 3	1 2 4 1 1 2 2 3		1	19 15 11 16 8 3		• • • •	7 11 16 9 5 8	56 52 45 57 57 66	3.1 3.9 4.1 3.2 4.2 4.0 3.6 3.0 2.8		573531
34 35 36 37 38 40 42 44	848 8165 457 551 99 40	328 44 14 20 16 49	14 25 39 14 8 14 15 4	12 25 37 14 7 13 15 4	2	18 3 4 12 6 4 2	3 8 6 4	. 6	* * * * * * * * * * * * * * * * * * *	2	16 12 24 10 15 14 10	7000 8000 7000 5500 8000 6500	5.0 4.5 4.9 5.0 4.8 5.2	1	57 43 53 60 50	3.1 3.8 3.9 2.7 3.0 3.8		4 6 2 2 3
45 46 47 48 50 51 53 54	74 58 50 67 52 49 86 36 35	25 20 16 22 19 20 25 12 17	15 18 15 21 17 18 15 8	15 18 15 21 15 17 15 8	2 1	10 2 1 2 2 10 4	1 2 1 10	11 11 11 11 11 11 11 11 11 11 11 11 11		***	18 13 11 18 14 11 14 8	8500 8000 6500 5500 8000 6500	5.0 4.7 4.4 4.6 4.6 5.5	6 4 4 5 8 10	57 54 44 60	3.5 4.2	***	2 3 1 1 4 3 1 2 2
55 57 58 59 60 61 63 64	13 17 54 86 70 84 58 97	3 5 19 18 28 22 24 22 23	19 13 28 18 20 19 19	18 11 26 18 20 19 19	1 1 2 2 2	1 5 4 3 3 4 7	1 3 2 3	1 1 1 1 1 1 1 1 1 1 1 1 1 1 1 1 1 1 1 1	* * * * * * * * * * * * * * * * * * *	1	2 13 12 11 15 15 16 14	7500 4500 7000 6500 6500 7000	5 · 1 5 · 4 4 · 8 4 · 7 4 · 5 4 · 8	13	50 43 43 48 55 56	4.8 4.1 4.7 4.4	***	66443
65 66 67 70 71 73 74	103 53 63 41 38 58 60 64 50	27 15 2 17 14 19 22 19 22	14 11 21 9 14 16 21 18 22	14 11 11 9 14 16 20 18 22	1	12 4 5 2		1	1	1 3	9	7000 7500 9000 7500 7500 7500	4.5 4.6 4.4 4.9 4.3 4.6		5 35 7 62 5 50	3.0		5
76 78 79	91 16 87	26 6 26	26 6 26	23 6 25	 1		:::		***			• • • •			5 5:		• • • •	**:

Table 2.—CHARACTERISTICS OF HOUSING UNITS, BY BLOCKS: 1960—Con.

			# # APP R ***	All housin	g units l	oy conditi	on and pl	umbing					Осси	pied hou	sing units			
m. ,				Sound			Deterio	rating			Ow	ner occupie	d	Ren	ter occup	ed		1.01
Blocks within census tracts	Total popu- lation	Total	Total	With all plumb- ing facil- ities	Lack- ing some or all facil- ities	Total	With all plumbing facilities	Lack some of facili With flush toilet	or all	Dilap- idated	Total	Average value (dollars)	Average number of rooms	Total	Average con- tract rent (dollars)	Average num- ber of rooms	Occu- pied by non- white	or more per- sons per -room
80 81 82 83 84 85 87 88	56 28 29 32 93 11 99 75 39	16 11 11 12 27 28 18 10 20	16 10 8 12 23 28 18 10	16 10 7 10 23 27 18 10	1 2	2 4	1	3	0 0 0 0 0 0 0 0 0 0 0 0 0 0 0 0 0 0 0	1 1	9 7 8 11 22 23 18 10	6000 7500 6500 7000 6500 11000 10500 11500 6500	4.1 5.1 5.6 4.9 4.6 4.8 4.9 4.7	731144	53 72 	4.3 5.0	0 0	3 2 2 6
91 92 93 94 95 97 98	31 30 44 26 51 19 53 36 60 47	11 10 14 11 17 4 18 9		8 8 10 7 15 11 3 13	2 1 2 2 1 . 4 5 5 2	2 2	1		1	1 1 2	6 7 7 7 6 4 10	5500	44.590 . B . B 4 . B . B . B . B . B . B . B .	5 4 6 3 7 ••• 9 4 6 3	50 49	3.6 4.3 4.4 3.8 4.2	***	2 1 3 1 4
101 103 104 105 106 108 109	58 60 34 39 36 49 101 79 67	11 9 10 14 36 21	19 11 9 10 13 36 21 21	10 31 16 17	7712135542	1	2	2	1	•••	9 13 5 5 3 17 14 14	4500 4000 5000 6500 5000 5500	4.2 4.5 3.8 4.8 4.8 4.6 4.1 4.8	66 66 5 4 4 10 15 77 5	51 57 44 44 39	3.3 4.2 3.4 3.7 4.0		6
112	23	4	•••	•••	•••		•••	•••	•••	•••	•••	• • • • • • • • • • • • • • • • • • • •	•••	•••	· ···	• • • •	•••	• • • • • • • • • • • • • • • • • • • •
5 2 3 4 5 7 8	85 58	20 19 50 38 26 29	15 8 38 37 19 26	15 7 35 37 19 26		203 *** 5 10 12 1 7 3 6	11 7 1 6	43 1 1 2	1	•••	24	8500 11000 7 9500 10500	5.8 5.7 5.4 5.9	1.4	7 80 3 47 5 50 6 50 7 6	4.3 4.6 3.8 4.2 3.4 4.2		2 2 3 1
10 11 12 13 15 17 18 19	37 101 60 30 50 54 31	23 50 26 11 23 20 15 20 15 20 20 20 20 20 20 20 20 20 20 20 20 20	21 47 21 11 23 20 20 15 27	15 41 20 11 23 20 15 23	6 6 1	3	5	.1	000		1		6.0 5.2 5.8 6.0 4.5 6.3 5.1	1	5 5 6 5 5 6 6 5 6 6 6 6 6 6 6 6 6 6 6 7 7 6	2 2 3 5 4 4 5 4 5 5 4 5 5 5 5 6 5 6 5 6 6 6 6		2 3 2 4 1 1 6
21 22 23 24 25 26 27 28 29	80 131 66 73 105 82 238	51 52 53 53 53 54 54 55 54 55 54 54 54 54 54 54 54 54	7 43 7 23 2 32 5 32 5 45	5 16 5 29 2 29 2 32 1 2 32 6 6	9 4 2 5 4 4 4	14	7 14 3 3 2 2 4 3				1 1 1 1 1 4 2	8 13500 0 9000 0 12000 1 7000 4 6500 0 7000 3 5500	5 · 6 · 7 6 · 7 6 · 6 · 7 6 · 6 · 7 6 · 6 · 7 6 · 7 6 · 7 7 8 · 7 8 · 7	2 3 1 2 1 1 1 2 1 2 1 1 2 1	9 5 5 5 5 6 6 2 9 4 4 4 5 8	5 3. 5 3. 2 3. 9 4. 6 3.	2 · · · · · · · · · · · · · · · · · · ·	3 2 1 1 6 1 10 2
31 32 33 34 35 36 37 38	91 19' 19' 84' 70' 66'	3 3 7 7 7 7 7 7 7 7 7 7 7 7 7 7 7 7 7 7	5 29 5 39 6 53 1 14 5 19 5 19 5 23	2 2 4 5 5 5 5 5 5 5 5 5 5 5 5 5 5 5 5 5	7 3 5 5 7 5 5 7 5 5 6 6 6 6 6 6 6 6 6 6 6 6	2 1!	7 10	17	2	1	1 1 1 1 1 1 1 1 1	8 7500 1 10500 2 10500	5 5 5 5 5 5 5 5 5 5 5 5 5 5 5 5 5 5 5	3 1 5 3 3 3 1 1 5 1 5 1 1 1 1 1 1 1 1 1	2 4 8 4 9 5 1 12 7 6	9 4. 0 3. 6 3. 2 3. 6 4. 0 3.	60824450	21 55
41 42 43 44 45 46 47 48 49 52	2 4 6 5 1	2 6 0 4 8 2 2 2 2 3	1 8 1 2 0 6	6 8 8 8 8 6 2	5 5 5 5 5 5 5 5 5 5 5 5 5 5 5 5 5 5 5 5	2 1	2 1		2		1 7 2 5	5 600 7 500 9 600 4	0 5.0 0 5.0 0 5.0	77 3 16	3 4 10 5	3 3.	1 4	
53 55	.		1				II .					6 650			2	- 1		

Muncie, Ind.

Table 2.—CHARACTERISTICS OF HOUSING UNITS, BY BLOCKS: 1960—Con.

				All housin	ng units	by condi	ion and n	lumbing	en en en en en en en en en en en en en e		alla distraction and a		Осеі	pied hou	sing units	Copyrigately Copyrigate	072 <u>121000000000000</u>	
			***************************************	Sound			Deteri	orating	****		Ov	vner occupi	ed	Rei	iter occup	ied		l
Blocks within census tracts	Total popu- lation	Total	Total	With all plumb- ing	Lack- ing some or all	Total	With all plumb- ing	Laci some facil	or all ities	Dilap- idated	Total	Average value	Aver- age num- ber	Total	Average con- tract	Aver- age num- ber	Occu- pied by non-	1.01 or more per- sons
Berney and a page of the same and an			- Makanyakhi da n _{Ma} nakhi dan b bi	facil- ities	facil- ities	a an accommunity of the second second second second second second second second second second second second se	facil- ities	With flush toilet	No flush toilet		Annual or and a second second second	(dollars)	of rooms	nden innersødder, skenistrat	rent (dollars)	of	white	room
7 2 3 4 5 6 9	**3441 79 52 45 473 *73 17 31 2 **39	1217 31 19 19 22 21 7 11	998 29 19 19 22 21 7	991 29 19 19 22 21 7	7	193	190	.3	0 0	26	700 19 11 16 11 12 4	15000 12000 12000 13000 13000 16000	5.8 5.9 5.6 6.2 6.0 5.7	472 12 8 2 7 8 2 2	66 66 71 57 60	3.6 3.6 4.5 3.4 4.6	3	37
11 12 13 15 16 17 18 19	31 69 62 **59 28 **56 27 **69 61 **74	11 27 22 6 15 17 9 12 31	11 27 22 4 14 17 9 12 30 8	11 27 22 4 14 17 9 12 30 8		2	2		0 1 0	1	8 24 24 9 7 9 10 11	15000 29000 25000 13500 14000 18500 21000 28000	6.8 5.4 5.7 6.3 6.2 7.2	3 1 1 5 10 18 4	76 68	3.0		1
21 22 23 24 25 26 27 28 29	38 32 35 42 39 46 67 60 47	16 12 13 14 14 14 19 31 20	16 112 14 14 14 19 31 19	16 9 12 14 14 14 19 31 18	2	1	1	* ; * * * * * * * * * * * * * * * * * *	0 0 0 0 1 0 0 1 0 0 1 0 0 0 0 0 0 0 0 0	***	8 9 7 6 9 10 23 13	18000 13500 11000 13000 12500 11500 14000	6.3 5.9 5.9 5.7 6.8 5.5 5.6 5.6 5.6 6.2	8 5 7 4 5 9 4 7	72 53 63 58 51 ••• 66	3.4 3.6 4.1 3.8 3.7 5.3 3.5		2
31 32 33 35 36 37 38	50 **55 46 **42 **37 45 **94 **47 12 **65	23 18 20 11 11 14 30 19 5	23 18 18 11 11 30 14 5	23 18 18 11 11 11 30 14 5		2	2 3 5		**************************************	***	16 10 6 5 4 11 21 6 3	16500 15000 25000	5.7 6.05 5.4 5.8 6.13 6.4	68 12 6 6 2 9 12 15	74 70 92 72	3.3 3.8 3.5 4.0 4.3 2.8 3.6	2	1 1 1
41000 4300 4300 4500 4500 4600 4700 4800 4900 5000	**38 **57 **58 37 **96 35 536 315	12 10 20 33 15 30 15 13	12 8 18 33 15 15 15 12 15 15 15	12 8 15 33 15 30 15 12 13	3	2 2	2 2 2	*** *** *** *** ***	*** *** *** *** ***	***	3 5 7 6 10 26 12 7 9 5	11500 11000 18000 15000 15000 14000	5.4 4.7 5.1 5.4 5.0 5.0 5.0 5.0	9 5 12 27 4 3 6 3	66 62	2.3 5.0 3.0 2.5 2.7	***	1 3
51 52 55 58 59 60 61	23 42 36 12 *85 53 38 **71	9 14 14 2 31 18 16 15	9 14 14 ••• 23 4 7 4	9 14 14 ••• 23 4 7 4		8 14 8 9	13 7	1	•••	1 2 1	5 11 10 28 6 8 9	11500 11500 11500 9000 9500 13500	6+2 5+2 6+1 +++ 5+4 5+7 5+4 7+0 5+6	4 3 4 3 12 7 6 8	60 69 66	4.2 3.4 3.7 3.0		
64 65 66 67 69 71 72	**36 45 23 31 86 18 31 61 **48 29	11 18 9 17 31 10 13 26 11	4 13 11 24 7 9 12 5 4	4 13 11 24 7 9 12 5		4 5 5 6 6 2 3 8 6 12	55662386	**************************************	* * * * * * * * * * * * * * * * * * *	3 1 1 1 1 6	7 11 7 3 27 5 10 9 5 4	13500	5.59 5.04 5.04 5.74 5.74	2 7 23 4 4 25 15 12	65 68	2:6 3.5 1 3.7 2.3		3
74 75 76 77 79 80	28 32 34 111 47 37 6	12 12 10 51 14 11	3 3 28 5 1	3 3 27 5 1	1	9 9 7 23 9 4	9 7 22 9	1	***	6	6 4 5 25 8 7	13500	4.7 6.8 5.3 5.3	5 8 5 26 6 3	56 57 59	3.6 3.5 4.6 3.8 4.3		3
8 2 3 4 5 8 9 10	**6093 **128 **61 4 **986 23 12 43	1522 12 11 2 9 4 11	1479 12 11 9	1470 10 11 9	9 2	40	33		3	3	1164	***	5.4	296 7 5	191 73 107	4.6	.4	71

Table 2.—CHARACTERISTICS OF HOUSING UNITS, BY BLOCKS: 1960—Con.

T				All housin	g units l	by condit	ion and pl	umbing					Оссі	ipied hou	sing units			
				Sound			Deterio	orating			Ov	ner occupi	ed	Ren	ter occup	ed		1.01
Blocks within census tracts	Total popu- lation	Total	Total	With all plumbing facil-ities	Lack- ing some or all facil- ities	Total	With all plumbing facilities	Lack some of facili With flush toilet	or all	Dilap- idated	Total	Average value (dollars)	Aver- age num- ber of rooms	Total	Average con- tract rent (dollars)	Average number of rooms	Occu- pied by non- white	or more per- sons per room
12 13 14 15 17 18 20 21	64 29 17 23 42 42 *210 94 72 50	19 8 7 6 12 57 24 21 16	18 7 6 12 56 24 21 16	18 8 7 6 12 56 24 21 16		1	1		* * * * * * * * * * * * * * * * * * *		16 8 7 6 12 51 22 19 14 8	23000 29000 29000 34000 34000 24000 16500 21000 19500	6.8 7.8 7.1 5.1 5.4 5.4 5.4 5.4	3 3 2 1	•••			1 ••• ••• 3 1
23 24 25 26 27 28 30 31	35 25 57 49 48 68 51 39 44	12 13 15	10 9 13 12 14 17 12 13 15	15		•••		0 0			6 4 11 10 12 16 12 13 14	14500 13500 12500 36000 30000 32000	5.0 6.5 6.1 6.3		70	2.4	***	1 1 1 1 1 1 1 1 1 1 1 1 1 1 1 1 1 1 1 1
36 37 38 39 40 41 42 43 44	**42 37 **41 **54	8 11 2 11 11 11 7	11 11 11 11 7	11 11 11 11 7		1 7			•••		11 11 6	17000 18500 16500 17000 14000	5 · 8 5 · 9 7 · 0 5 · 0 7 · 3	1	3	3.	2	• • • •
47 48 49 50 52 53 54 56	**55 25 26 26 26 26 27 27	5 12 5 2 5 5 5 5 5 5 5 5 5 5 5 5	11 11 6	111 111 6	1		1				2.	11000 16000 12000 12000 12000 12000 15000	5 · 9 6 · 9 6 · 9	3 3 7 3 3 5 7 5 5 5 5 5 5 5 5 5 5 5 5 5	1			1
58 · · · · 59 · · · · 60 · · · · 62 · · · · 63 · · · · 64 · · · · 65 · · · · 66 · · · · 67 · · · · · 67 · · · ·	2 5 5 21 3 4	7 1 1 1 1 1 1 1 1 1 1 1 1 1 1 1 1 1 1 1	5 1 1 1 5 5 5 5 5 1 1 5 5 7 1 2 2 2 2 2 2 2 2 2 2 2 2 2 2 2 2 2 2	5 11 15 55 55 12 15 15 15 15 15 15 15 15 15 15 15 15 15	5			3	• • • • • • • • • • • • • • • • • • • •		1 1 5 1 1 1 2	7 2200 6 1850 5 1700 8 1700 2 1950 0 1850 2 1650	5.0 5.0 5.0 5.0 5.0 5.0 5.0 5.0 5.0 5.0	4 22 1 1 9 6 0	2		* * * * * * * * * * * * * * * * * * * *	1 6
68 70 71 72 73 74 75 76 78	. 2 . 5 . 3 . 4	1 4 7 9 1 0 1 4 1 4 1 4 1	7 2 · · · 9 1 1 5 1 2 1 3 1 1 9 1 1	7 8 4 1 0 3 1 8 1 1 1	7 B B 4 9 3 8		1 2 2	1			1 1	2 1200 1 1100 4 1350 6 850 8 1250 3 1150 1 1350	4. 5. 5. 5. 5. 5. 5. 5. 5. 5. 5. 5. 5. 5.	8 4 0 3 0 7	5 4	.6 4.6 .3 4.6 .6 3.6 .8 4.6	6	2
79 80 81 82 83 84 85 87 88	5 2 13 **9	0 8 5 5 2 4 1	4 2 1 2 6 2 2 5 4 2 2 1 8 1	4 2 1 2 6 2 7 5 8 1	1 6 2 4 0 8		1			1	1	1 1100 2 1250 4 1350 6 1100 36 1300 9 750 6 1250	00 5 00 5 00 5 00 6 00 4	2 7 2 6 0 2 5	6 4 3 1	54 3	8	
90 91 92 93 94 95 96 98		11 18 25 11 14 14 15 13 15 11	7 1 3 1 0 1 2 1	2 1 7 1 3 1 0 1 2 1									00 5 00 5 00 5		8 8 6 2 3	80 3 71 3 60 4	.0 .8 .0	
100 • • 101 • • 102 • • 103 • • 104 • • 105 • • 106 • 106 • 10		10	4 3 8	В	8			:: ::				11 190 7 210	00 5	2	3			

Table 2.—CHARACTERISTICS OF HOUSING UNITS, BY BLOCKS: 1960—Con.

				All house	ug vitanto	124 · 6 2 1 8 1 1 1 1 1 1 1 1 1 1 1 1 1 1 1 1 1				1		to the transfer the state of the same to	Oces	upical hau	sing units		y	,
Blocks	Total		i z	2		,		irating Lad			Ou	etter evenpi	rd	Rei	iter occup	ied		1.0
within consus tracts	expu- lation	Total	Tretail	Matte all pateriols ring the st attra	lask magner mangner ma	lottel	With all plants mg facil tres	Some facil With Bush Gulet	or all	l blap ulated	Total	Average value (dollars)	Aver- age num- ber of rooms	Total	Average con- tract rent (dollars)	Average number of rooms	Occu- pied by non- white	or mor per son per roor
107 110 111 112 113 114 115 116	2 9 51 35 30 39 26 32 51	1 2 1 4 1 1 1 1 1 1 1 1 1 1 1 1 1 1 1 1	14 10 11 11 0	14 14 10 21 11 9 8	6 0	4	# * * * * * * * * * * * * * * * * * * *	* 4 * 8 * 9 * 4 * 9 * 9 * 9 * 9 * 9 * 9 * 9 * 9	*** *** *** *** *** *** ***		13 10 11 9 7 5	14500 14500 15000 12000 11000 10500 10000	5.5 5.1 4.9 4.6 5.2	1 1 2 3		1 1 1 1 1 1 1 1 1 1 1 1 1 1 1 1 1 1 1 1		
118 119 120 121 123 124 125 130	77 3 40 40 43 46 12 26 3	22 1113 13 14 10 5 7 11 15 15 11 15 15 16 16 17 17 18	22 11 13 14 10 9	22 11 13 14 10 5	*** *** *** *** ***	* * * * * * * * * * * * * * * * * * *	**** *** *** *** *** *** *** *** *** ***	0 0	*** *** *** *** *** *** ***	***	16 11 12 9 3 6	10000 14000 12000 9000 13500 7500	4.7 5.1 5.2 4.4 5.7 4.8	6 3 2 1 2 1	82 75	4.2		
132 133 134 135 138	43 17 21 11 10	18 6 7 4 3	18	17 5	1 1 1 1	* * * \$ * * * * * * *	5 0 0 . 0 0 0 0 0 0 0 0 0 0 0 0	***	* * * # * * # * *	***	6 6 70	8000 12500 12500	4.7 5.5	7	74 • • • • • • •	3.1	•••	
1 2 3 5 6 7	**4831 *143 *143 180 430 51 44 29 57 *1065	1118 16 47 49 135 18 12 10 16 318	1108 16 49 133 18 12 10 10 518	1107 16 43 49 133 18 10 16	1 1 1 1 1 1 1 1 1 1 1 1 1 1 1 1 1 1 1	# * * * * * * * * * * * * * * * * * * *	## ## ## ## ## ## ## ## ## ## ## ## ##		*** *** *** *** *** *** ***	2	961 12 37 45 110 17 10 16 260	21000 13500 14000 17500 22000 19000 16000 25000 16500 17500	55.4249055.79	112 2 5 4 4 1 2	90 79 	4.7	* * * * * * * * * * * * * * * * * * *	
10 11 12 13 14 15 16 17 18	**708 9 18 20 43 20 106 22 22 61	1 7 6 13 6 32 5 7	7 0 13 5 32 5	7 6 13 6 32 7	* * * * * * * * * * * * * * * * * * *	* * *		**************************************	6 6 6 6 6 6 6 8 6 6 8 8 6 8 8 6 8 8 6 8 8 6 8 8 6 8 6	*** *** *** *** *** *** ***	7 5 12 6 30 5 6	38000 34000 38000 42000 37000 42000 38000 19500	7.1 7.0 8.7 8.8 6.8 9.2 7.0	1 1 1 1 1 1 1 1 1 1 1 1 1 1 1 1 1 1 1 1	0 0			
20 21 22 23 24 25 26 27 28 30	51 34 38 87 28 5 5 9	16 10 11 24 29 10 4	15 10 11 24 29 10	16 10 11 24 29 10	* * * * * * * * * * * * * * * * * * *	* * * * * * * * * * * * * * * * * * *	0 0 0 0 0 0 0 0 0 0 0 0 0 0 0 0 0 0 0	* * * * * * * * * * * * * * * * * * *	*** *** *** *** *** *** *** *** ***	****	10 9 10 20 29 7	21000 15000 15000 15500 15000 15000	5.8 5.2 4.7 5.2 4.9 5.0	6 1 1 4 4	103	4.2		
31 32 33 34 35 36 37 38 39	6 39 25 18 3 8 24 87 70	2 10 9 4 1 3 8 25 20	10 8 8 25 20 6	10 8 29 20	* * * * * * * * * * * * * * * * * * *	* * * * * * * * * * * * * * * * * * *		* * * * * * * * * * * * * * * * * * *	1 5 4 1 7 7 1 0 8 1 1 4 2 0 7 2 1 7 1 7 7 1 7 7 1 7 7 1 7 7		10 6 5 22 19 6	15500 11500 11500 15500 19500 42000	5.2 4.8 4.4 5.0 5.7 6.2	2 3 3	* * * * * * * * * * * * * * * * * * *			
41 42 43 44 45 46 49 50	11 4 24 29 41 **241 **211 53 27 39	3 17 9 12 18 5	7 9 12 18 5	7 9 12 ••• 18 5		* * * * * * * * * * * * * * * * * * *	* * * * * * * * * * * * * * * * * * *		* * * * * * * * * * * * * * * * * * *		6 8 10	38000 33000 32000 32000 42000 42000 30000	8.3 6.8 6.9 5.3 7.4 6.0	1 1 4		***		
52 53 54 55 56 59 60 61	24 16 21 21 42 9 27 49 34 66	9 6 7 8 15 2 8 15 15	9 6 7 8 15 	9 6 7 8 15 8 15 9							9 5 7 8 14 ••• 7 14 9	30000 39000 35000 37000 40000 16500 15500 15000	6.1 7.2 5.9 6.4 6.6 5.1 5.2 5.1	1		****		

Table 2.—CHARACTERISTICS OF HOUSING UNITS, BY BLOCKS: 1960—Con.

-			,,,,,,,,,,,,,,,,,,,,,,,,,,,,,,,,,,,,,,	All housin	g units	by conditi	on and pl	umbing					Oceu	pied hou	sing units		Crass	a, n dy arawal i n
	ľ			Sound			Deterio	rating			Ow	ner occupio	ed	Ren	ter occupi	ed		1.01
Blocks within census tracts	Total popu- lation	Total	Total	With all plumbing facilities	Lack- ing some or all facil- ities	Total	With all plumb-ing facil-ities	Lack some of facili With flush toilet	or all	Dilap- idated	Total	Average value (dollars)	Average number of rooms	Total	Average con- tract rent (dollars)	Average number of rooms	Occu- pied by non- white	or more per- sons per
63 64 65 66	32 24 2 37	10 7 1 11 3	10 7 11	10 7	•••	•••	• • •		***	• • • • • • • • • • • • • • • • • • • •	10 7 11	31000 21000 27000	5.8 5.1 5.3	•••	***	•••	•••	*** i
10 2 3 4 5 6 7 8	*3653 106 83 90 173 50 65 78 46 86	1218 27 21 26 56 18 21 24 19 28	1147 26 21 26 56 18 20 21 18 25	1138 26 21 26 56 18 20 21 18 24	9	58 1	50	6	2	13	960 222 205 252 152 19 22 152	11500 11500 13000 13500 13000 16000 6500 8000 8500	5.0044257055 5.55.554.55 4.55	204 5 1 2 2 2 4 7	71 86	4.2 4.8 		73 5 2 1 3 2 3
10 12 13 14 15 16 17 18	65 104 74 64 22 53 80 73 29	23 39 23 21 9 17 24 23 7	23 36 23 20 8 17 24 21 7	23 36 23 20 8 17 24 21 7		3	2 1 1 1 2 2 2 2				21 30 21 17 7 17 22 21 7	8500 8000 10000 9000 10000 11000 8000 11500 8500	4.4 4.4 4.6 4.6 4.9 4.9 4.5 4.5	2 6 2 3 1		4.7	***	2 2 3 1 2 2 1 3
20 21 22 23 25 26 27 28	126 24 70 77 93 71 147 55 47	36 9 23 32 29 21 53 22 16	9 23 29 26 21 51 21	30 22 29 26 21 50 21	1	3 2 2 1 1 1 2	2 2 1 1 1 2			1 1 1 1 1 1 1 1 1 1 1 1 1 1 1 1 1 1 1 1	31 7 21 25 22 18 47 15 12	7000 9000 8000 9500 16500 11000 10500 11000	4.6 5.1 4.8 4.6 4.7 5.4 5.1 5.2 4.7	22 22 6 7 3 5 4 5	64	4-1		7 2 1 2 3 3 4 1 1
30 31 32 33 34 36 37 38	52 35 45 32 27 45 54 42 29	15 13 14 8 16 18 19	14 13 14 8 16 18 19		1	3	3				12 10 13 13 6 16 15 17	13000 10000 16500 19000 18500 16000	5.3 5.0 4.8 5.1 5.3 4.6 5.1	1 2 2 2 2 2 2 2 2 2 2 2 2 2 2 2 2 2 2 2	70	1 24 0 24		
40 41 42 43 45 46 47 48	29 67 35 41 40 47 37 24 49	24 11 14 18 15 15	20 11 14 17 15 14 12	20 11 14 17 15 14 12	• • •	3	1		0 0 0	1	14 11 13	9000 9000 10500 10500 10000 21000	5.2 5.1 5.3 4.8 5.1 4.9 5.3		55	5 4 1		2
50 · · · 51 · · · · 52 · · · · 52 · · · · 54 · · · · 55 · · · · 55 · · · ·	38 **278 35 25	12 14 83 12 11 11 13	2 12 3 66 2 10 9 9 1 11	12 13 65 10 11	1	14 2	1 13 2		4 0 0	3	1139	1 13000 10500 15500 15500 12500 14500 14500	5.2 5.1 5.8 4.9 6.0 5.9 5.2 4.4	3	77 77 12	4.	1	4
60						,									1 ::			
11 2 3 4 5 6 7 8	146 106 257 28 62 70 54	38 37 33 11 22 23 31 12 13 15	3 38 38 38 38 38 38 38 38 38 38 38 38 38	37 25 65 10 11 12 14							2 2 1 1 1 1 1 1 1 1 1 1 1 1 1 1 1 1 1 1	9500 10000 7 7000 8 8500 5 5500 7 7000	5 4 5 5 1 5 1 5 1 5 1 5 1 5 1 5 1 5 1 5	1	7 2	B 3.	7	6 1 8 3 5 4
10 11 12 13 14	13 36 10 83 33	1 1 3 3 3 3 2 2 4 4 4 4 4 4 4 4 4 4 4 4 4 4	7 37 2 19 3 7	1 3			3	3 0 0			3 2	9 1300 1 1350	0 4.9 0 5.1 0 4.8		2	7 4.	2	3

Muncie, Ind.

Table 2.—CHARACTERISTICS OF HOUSING UNITS, BY BLOCKS: 1960—Con.

	T		gennesiikeelikee	All Land		bu cardi	ion and	lunhier	and the state of the state of		KUMPATHAMASA.		()cri	ipied hou	sing units	namena Da Shi	200 ST-1810000	
				All housir Sound	ig units	ny conait	ion and p Deterio				Ov	ner occupio		·	ter occup	ied		1.01
Blocks within census tracts	Total popu- lation	Total	Total	With all plumb- ing facil- ities	Lack- ing some or all facil- ities	Total	With all plumb- ing facil- ities	Lack some facili With flush toilet	or all	Dilap- idated	Total	Average value (dollars)	Aver- age num- ber of rooms	Total	Average con- tract rent (dollars)	Aver- age num- ber of rooms	Occu- pied by non- white	or more per- sons per room
17 18 20 21 22 23 24 25	33 152 98 93 68 68 90 139 83	9 35 25 25 17 17 27 35 24 15	7 35 25 25 17 17 12 19 21	7 35 25 25 17 17 12 17 21	2	1 8 9 3	8 7	*** *** *** *** *** 1	1	1 7 7	7 31 24 23 15 16 21 20 21	5000 8500 8500 7000 7000 5500 6500 13500	3.7 4.9 5.7 5.7 5.8 4.8 5.4 5.4	2 4 1 2 2 1 1 1 2 1	47	4.2		44 23 1 20 10 10 15
27 28 29 30 31 33 35 36	74 62 43 15 23 18 60 90 100	22 20 16 5 8 6 17 32 34 8	22 20 16 2 8 5 16 28 31 8	22 20 16 2 8 5 15 27 30 8	···· ··· ··· ··· i	1 1 4 3	3		1 2	*** *** *** *** *** ***	22 18 15 5 7 5 14 24 25 8	13000 18000 22000 8000 12500 11500 9500 9500	4.1 5.1 4.9 4.9 4.9 4.9 4.9 4.9 4.9	1 1 1 3 8	51 46	4.1	100	1 2 2 1
38 39 40 41 42 43 44 45 47	16 25 5 82 69 24 32 62 84	5 7 3 21 20 8 13 18 31	5 6 13 18 8 13 18 31 21	5 6 13 18 13 18 31 20	1	1 7 2		1 2	2	1	3 6 13 15 7 12 18 25	22000 25000 24000 13500	4.5 4.2 4.7 6.4 6.2 5.4 4.8	5	47	4.0		1 6 4
48 49 50 51 52 54 59 60	38 52 118 19 32 53 26 100	1	5 13 16 2 21	8 14 28 5 11 16 20	1	3 9	3 9 1 1 1 3		7	1	99 16 31 5 11 17	8000 8000 8500 5000	4.3 4.4 4.8 4.2 5.4	12 6	51 62 75 50	3.7 5.5 4.5		2 1 2 2 2 2 2 2 2 2 2 2 2 2 2 2 2 2 2 2
62 63 64 65 67 68 70	49 29 36 141 41 51 232 **16	15	15 7 12 45 12 18 94	15 7 12 44 12 18 92		22 23 33	1 1 1 3				12 5 37 11 14 60	11000 10000 10500 10500 10500	5.3 5.1 5.3	30	54 54 6 6 62	3.8 3.9		2
72 73 74 75 76	31 15 39 71 40 60	13 4 17 30 16	13 15 29 16	13 15 29 15	1	2	1	•••	***	• • • •	18	9000 10500 20000	6.2			3.6		1 !
12 4 5 6 11 19 20 21	*3238 351 8 16 13 12 4 19	82 1 4 4 6 2 5	82 4 3	82 3	1			2				2		70	33	4-3	7 9 7 9 1 1 1 1 1 1 1 1 1 1 1 1 1 1 1 1	34
23 24 25 26 27 28 30 31	41 48 27 22 44 27 28 39	111 77 112 113	6 4 9 7 7 7 7 5 6 6	5 2 5 7 6 4 4 6		1 1 1 1 1 1 1 1 1 1 1 1 1 1 1 1 1 1 1 1	1 1 1 4 4 4 4 4	2		22		44 7 3500 6 5500 4 4 9 5000 5 5000	4. 5. 4. 5. 5. 5. 5.	7	4 6 3 4 1 ••	5 3.4	B	33 33 34 35 35 35 35 35 35 35 35 35 35 35 35 35
33 34 35 36 37 38 40 41	22 23 31 45 **37 29 52	10 10	3 5 5 1 11 7 2 9 3 12	10 5	5	1	1 3 2	2	1	1		4 400 5 400 700 8 700 6 700 4 6 6 600 7 550	5.005.005.005.005.005.005.005.005.005.0	23090		3 4.	0 1	

Table 2.—CHARACTERISTICS OF HOUSING UNITS, BY BLOCKS: 1960—Con.

	· · · · · · · · · · · · · · · · · · ·			All housin	g units	by condit	ion and p	lumbing		· · · · · · · · · · · · · · · · · · ·	******		Occu	pied hou	sing units	P. W. T. Pan e		
ъ.				Sound			Deteri	orating		,	Ow	ner occupi	ed	Ren	ter occupi	ed		1.01
Blocks within census tracts	Total popu- lation	Total	Total	With all plumbing facilities	Lack- ing some or all facil- ities	Total	With all plumb- ing facil- ities	Lack some facil With flush toilet	or all	Dilap- idated	Total	Average value (dollars)	Average number of rooms	Total	Average con- tract rent (dollars)	Average number of rooms	Occu- pied by non- white	or more per- sons per room
43 45 46 47 48 50 51	33 47 17 18 22 39 7 15 5	85.68494734	3 10 4 4 9	3942	2	5503	35 22	2	1 1 0 0 0 0 0 0 0 0 0 0 0 0 0 0 0 0 0 0	1	6 13 4 4 8	4000 5000 7000 9000	4.5 5.2 4.3 4.7	2 2 1 4	•••	****	7 14 5 5	3
53 54 55 56 57 59 64 65	38 43 45 29 50 52 25 26 24 38	10 12 8 15 14 8 13 9	9 8 6 4 13 14 7 11 8 10	8764226569	1 1 2 1 6 2	2 6 4 2	2 2 2 2	22	1 2 1 1	1	6 7 7 5 12 11 2 9 5 6	6000 4000 5000 6500 5000 6000	5.7 5.0 5.0 5.1 5.3 6.2 6.0 5.7	4353325433	29	4.6	10 10 12 8 13 13 7 9	2 2 3 3 3 2 3 3
66 67 68 69 71 71 72 74 75	42 37 26 20 20 22 37 29 27 30	12 12 9 3 6 8 8 9	8 11 9 6 3 4 7 5 7	499 • 334 757	3	21 5 4 2 2 3	2 2 2 2 1	3	1	2	598.654669	5500 6500 7000 5000 6500 5500	6.2 5.1 5.6 6.3 3.8 5.5 5.5 5.9	4 3 1 2 3 3			9 12 7 6 7 4 9 8	3 1 1 2 2 1
76 77 78 80 82 83 84	16 23 20 22 18 33 61 35 111 26	7 6 7 9 3 9 16 11 26 8	5 9 16 11 25	3 1 4 5 9 16 10 25 8	2	1	2 1 1	1	1	2	35 6 5 8 13 8	7500 8000 9000 9000 6000	4.4 6.0 5.4 4.3 4.8 4.8	3 1 3 3 1 2 2 14 6	41		6 2 7 .7 	1 1 4 2
86 87 88 90 91 92 93 94	18 12 30 35 49 14 16 37 33	4 3 10 10 16 5 5 10 10	8 10 14 2 2 5	8 10 11 2 2 4 4	3	2 2 3 5 5	2 1 2 1	1 2	4		6 7	3500 5000	***	2 4		***	3 2 10 9	2 3
96 97 98 100 101 102 103 104	4 14 15 40 23 34 61 25 32 26	8	5 2 10 15 9	5 1 5 8 9 4	7	•••• ••• i	1	1		1	9 4 5 7	5000 6500 5500	5.8 4.6 5.3 4.7		31	4.6	15	1 1 1 2
106 107 108 109 113 114	7 53 30 21 108 108	13	13 2 23 29	9 1 19 29		4		•••			11 28	5500 6000 8500	6.5	12	3	4.6	10	5 2 5
13 2 3 4 6 7 10 11	*5351 41 15 55 8 46 113 **6	5 13 2 14 41 41	8 8 10 39	1412 8 7 10 35	1	2 4 3 1	3			5	30	6000 8500 6000	5.0 5.7 5.1 4.8	6	2	4.0 5.5 5.5		2 2 2 5 5 3 2
13 14 15 16 17 18 20	*72 35 161 214 20 111 34	19 14 50 75 7 42	13 12 50 50 75 4 1 32	10 47 71 31	4 2 3 4 1	5	2	3			19 1 15 1 38 49	6000 65 4500 7 6500 8 6500 9 10000 1 10000 1 10000	5.4 5.1 5.0 4.4 4.6 5.0 5.0	2	5 41 3 5 3 5 3 5 7 6	7 4.9 4.0 9 4.0 5 3.0	5 1	1 4

Muncie, Ind.

Table 2.—CHARACTERISTICS OF HOUSING UNITS, BY BLOCKS: 1960—Con.

				All housir	ng units	by condit	ion and p	lumbing					Occi	ipied hou	sing units			
	į			Sound			Deterio	orating			Oy	vner occupi	ed	Ren	ter occup	ied		1.01
Blocks within census tracts	Total popu- lation	Total	Total	With all plumb- ing facil- ities	Lack- ing some or all facil- ities	Total	With all plumb- ing facil- ities	Lack some facil: With flush toilet	or all	Dilap- idated	Total	Average value (dollars)	Average number of rooms	Total	Average con- tract rent (dollars)	Average number of rooms	Occupied by non-white	or more per- sons per room
22 23 25 26 27 28 29 30	59 40 35 45 31 25 135 125 90	19 11 12 12 6 9 8 43 36 30	12 5 11 7 4 1 43 36 29	2595514069 452	2 2 1	64.5252	63	.1	2	1 2 1	7 5 10 9 4 5 6 35 33 24	6500 6000 6000 3500 6000 7500 9000	5.45 5.8 5.8 4.8 4.8 4.8 4.8 5.8	12512142725	49 44 54	3.5	6 1	5 4 3 2 2 1 4 7
32 33 34 35 36 39 40 41	33. 80 247 57 13 10 50 **26	12 29 79 18 4 5 22 9	12 9 78 15 5 15 5	12 9 28 75 15 10 5 16	3 2 5	3	442				10 6 24 63 13 5 9 8 5	8000 10000 10000 8500 7000 6500 6500 4500	4.3 4.6 4.7 4.7 4.7 5.2 4.9 4.9	1 3 4 15 4 	51 54 50	3.2		3 2 9 1 4
43 45 46 47 48 50 51	36 42 29 16 43 91 76 42 114 221	15 11 9 7 14 28 29 14 35	12 8 9 4 13 20 29 12 31 68	9 8 9 4 13 18 28 11 31 65	2 1	3 2 1 1 8 2 1 9	2 1 4 2 1 8	4	•••	2	9 8 5 7 14 22 114 28	7500 6500 7500 9500 7500 9500 7500 10500 8000	5.13 4.8 4.7 4.9 5.6 5.6	4 4 7 12 4 20 10	57 55 55 54 55	3.9 4.3 4.5 3.7		242555558
53 54 55 57 58 59 61 62	91 142 164 35 58 81 74 83 67	25 49 46 13 17 21 24 21 29	21 48 46 13 17 21 24 24 21	21 47 44 13 17 20 24 24 21 26	1 2	3	2		1	1	20 41 37 5 12 15 18 15 18 22	7500 10000 10000 8000 8500 7000 8500 6500 8500	4.680696654 5.4.6966540 4.6540	5 7 9 8 5 6 6 7 2 5	57 58 84 55 57 54 57	3-2 4-6 4-6 3-3 3-6 4-7 3-7 4-1	**** **** **** **** ****	637243352 1
63 64 65 66 67 69 70 71	93 120 70 28 70 61 79 67 66 70	28 31 21 8 23 19 25 20 21 20	27 30 15 8 18 17 25 20 18 20	25 30 14 8 16 15 25 20 18	2 2 2	1 4 4 2 2	1 2	3	1	1	20 27 17 3 15 14 23 14 16	8500 7500 8000 7500	4.9 4.8 5.2 4.3 4.9 4.3 5.1 4.6 5.1	7 4 2 4 6 4 1 4 3 6	47	4.0		374 322 322 324 2
73 74 75 76	56 71 4 445	16 22 1 116	16 20 115	16 18 115	2	2	1	1	***	:::	13 15 7	9000 7500 8500	4.7 4.7 4.3	3 7 105	51	3.9 3.8	2	43
14 9 10 11 12 13 14 15	3093 3 55 182 225 168 61 53 51	926 1 23 62 71 53 20 15 17 37	612 5 9 8 11 8 0 10 22	604 5 9 8 11 7 8 10 21	1	257 14 36 52 32 11 6 6	14 35 50 30 10 6	18	1 1	4 17	689 10 29 36 34 14 11 14 30	7000 6000 6500 5500 8500 6500	4.6 5.0 4.8 4.6 4.0 3.8 4.7 4.6	204 ••• 9 26 33 17 4 4 35	73	3.9 3.6 3.7 3.8 3.3		131 3 10 14 12 4 2 2 7
17 18 19 20 21 23 24 25	122 40 422 53 71 108 61 73 51 93	36 13 112 16 22 23 15 22 15 25	12 11 100 10 16 16 6 17 14 25	12 10 98 9 15 16 6 17 14 25	1 2 1 1	20 2 10 6 6 21 9 5	2 8 6 5 12 9	7	1 2	1	24 10 89 12 19 16 12 21 8	7000 9000 7000 6500 9000 7500 8500	4.7 4.9 4.9 5.1 4.4 4.2 4.6	20 20 2	53 49 61	4.5 4.3 3.1 4.0 4.5		5 10 4 3 4 5 4 3 2
27 28 29 30 31 32 33 34 35	83 119 61 38 68 48 82 78 66	26 31 20 17 13 22 9 24 22 22	26 31 20 16 11 21 23 23 22 22	26 31 19 16 11 21 5 23 22 22 26	1	1 1 2 1 3	1 2 1 3		0 0	1	24 30 16 15 13 21 8 22 19	11000 11000 10000 9000 8000 6500 8000 8500	4.9 4.7 4.9 4.6 4.1 4.6 4.0 4.3	1 1 1 1 2 3 4				232

Table 2.—CHARACTERISTICS OF HOUSING UNITS, BY BLOCKS: 1960—Con.

				All housir	g units	by condit	ion and p	lumbing	navaka nilaini				Occu	pied hou	sing units	Bangar, present	-	
				Sound			Deterio	orating			Ow	ner occupio	······		ter occup	ied		
Blocks within census tracts	Total popu- lation	Total	Total	With all plumb- ing facil- ities	Lack- ing some or all facil- ities	Total	With all plumb- ing facil- ities	Lack some facil With flush toilet	or all	Dilap- idated	Total	Average value (dollars)	Average num- ber of rooms	Total	Average con- tract rent (dollars)	Average number of rooms	Occu- pied by non- white	I.01 or more per- sons per room
38 39 40	113 128 44	32 38 11	32 38 11	32 38 11	•••	••••	•••	•••	***	•••	27 35 10	10500 10500 11000	4.6 5.0 5.1	5 2 1	73	5.0	•••	3 1 3
15 2 3 4 5 6 7 8 9	*4773 86 24 65 58 *** 17 34 53	1469 23 7 32 15 15 12 15 16	1212 14 6 21 6 10 14	1173 14 6 17 6 8 8 14 12	39	186 7 1 11 5 2	129 5 10 3 2	34	23	71 2 4	1033 8 4 5 7 6 10	8000 7000 4500 8500 8000 7500	4.6 6.3 3.8 5.9 5.7 4.9 5.7	369 12 3 22 6 2 2 4 8	55 46 53 59 •••	3.8 3.8 2.8 3.3	1	232
11 12 13 14 15 16 18 19	21 34 42 70 162 73 34 148 169	9 11 15 22 42 20 11 48 47 49	9 10 15 11 36 11 11 48 46	11 11 48	3	1 9	3	5	1	3 5	6 7 13 10 26 12 7 41 39	11500 12500 8000 5000 7000 6000 9000 9500 9000	4.7 5.07 4.8 4.8 4.4 4.4 4.4 4.4 4.4 4.4	2 4 2 10 16 8 4 6 8	60 46 51	3.1 3.9 3.1 4.0 4.6	1	1 9 11 6 4 13
21 22 23 25 26 27 28 32	50 106 105 100 58 96 9 18 53	15 32 31 25 15 26 9 9	14 32 31 25 15 26 9 9	14 32 31 25 15 26 9 9	1	1	1	***	***	***	15 25 18 19 8 13 4 1 8	9500 9000 8000 8500 7500 8500 7000 9000	4.3 4.3 4.4 4.5 4.6 4.6	77 133 6 6 13 2 6 5	65 63 67 62	4.0 4.2 4.2	***	2 2 2 3
34 35 36 38 39 40 41 42	99 119 90 89 22 33 *546 45 54	32 33 30 25 10 7 155 14 16	31 33 30 25 2 4 109 7 10	31 33 30 25 3 102 3	2 1 7 4	36	11	7	2	8 1 10 7	28 27 25 21 4 7 117 5	8500 8500 7500 7500 7000 7000 5500 8000 8500	4.3 4.6 4.4 4.5 4.0 4.4 4.5 5.0	4 6 4 5 31 7 4	59 35 46 44		* * * * * * * * * * * * * * * * * * *	2 4 2 3 3 5 6
44 45 46 47 48 49 50 51 52	13 47 60 36 32 170 39 112 43	5 14 14 13 11 51 11 33 14	1 7 8 10 7 48 7 28 8	1 77 79 77 44 77 28 8		4 74 1 1 2 4 55 2		1 1 1 1 1 1 1 1 1 1 1 1 1 1 1 1 1 1 1 1	1	2 2 3 1	3 7 14 7 9 37 .8 21 12	7000 6000 6000 6000 7500 6000 6500 7000 6500	6.0 5.0 4.6 4.3 4.4 4.4 5.0 4.6 4.3	2 7 ••• 4 1 9 2 9	41 58 47	4.0	***	5 1 1 9 3 4 3
54 55 56 57 58 60 61 62	43 42 40 35 **60 27 17 36 46 50	12 12 20 10 6	9 6 14 6 5 11	9 6 10 6 5	4	5 4 1 3	1 3 4 4 1 2 3	1 1 1 1 1 1 1 1 1 1 1 1 1 1 1 1 1 1 1 1		2 1 1 2 1	8 10 6 4 6 13	7500 7500 7500	4.3 4.9 4.5 4.7 5.5 4.8 4.6	2 3 4 15 6 	56 47	3.0 4.8	***	1
64 65 66 67 68 70 71 72	38 55 72 50 107 95 16 42 58 64	12 16 24 15 34 27 4 12 20	8 18 13 33 27 12 20 17	8 18 13 33 27 12 20 17	***	4 6 5 2 1	1	2	000	1 2 1	15 12 29 25 12 14	7000 7000 7000 8500 11500 11500 9500	4.9	2 4 6 2 4 1	72	3.8	***	44324
74 75 76	31 48 33	11 15 12	15		:::				***	:::	7 14 11			1				1
16 2 3 4 5 6	*4210 35 43 34 23 26 40 36		11 11 15	12 12 11 11	***	2 2 2	2 2	•••	• • •	3	5 12 9 7 10	8000 8500 8500 11000 9000	5.0 4.9 4.9 5.5	4	52	4.7	• • •	1

Muncie, Ind.

Table 2.—CHARACTERISTICS OF HOUSING UNITS, BY BLOCKS: 1960—Con.

				All housic	ng units	by condit	ion and p	lumbing					Occi	ipied hou	sing units			
				Sound			Deteri	orating			Ov	vner occupi	ed	Ren	ter occup	ied		1.01
Blocks within census tracts	Total popu- lation	Total	Total	With all plumbing facilities	Lack- ing some or all facil- ities	Total	With all plumb- ing facil- ities	Lack some facil With flush toilet	or all	Dilap- idated	Total	Average value (dollars)	Average number of rooms	Total	Average con- tract rent (dollars)	Average number of rooms	Occu- pied by non- white	or more per- sons per room
8 9 10 11 13 14 15 16	16 203 61 46 81 37 236 29 78 39	7 60 18 19 21 12 74 12 25	6 35 6 12 9 8 52 11 22 13	6 35 6 9 7 49 11 20	3	14 10 5 37 17	18 2 4 5 15 12	4 2 2	6	1 2 1 7 1 5	6 33 9 8 15 8 49 10 13	8500 6500 6500 5500 5500 6000 6000 10000 7000	4.9 4.8 5.6 4.5 4.5 5.5 5.5 5.5	24 8 7 6 4 18 2 12 2	42 30 62 42 47 51	3.9 3.8 3.9 4.0 4.2		12 4 2 4 1 12 •••
19 20 21 22 23 24 25 27 29	66 43 15 33 43 45 10 25	22 18 3 15 16 22 17 4	20 15 13 9 19 15	20 14 13 9 19	1	23 27 3 2 2	2 2 2 6 3 2 2	1			14 10 13 10 14 11	8500 11000 7000 8000 9000 7500	4.9 4.7 5.2 5.2 4.9 4.8	6 6 3 2	44 *** *** 58 ***	3.7		1
30 32 33 34 35 36 37	67 34 53 74 25 95 53 47 81	22 13 18 21 128 16 18 27	17 9 16 15 6 16 13 10 15 7	16 8 15 15 6 15 11 9	1 1 1 2 1 2 1 1	3315 252 84	2 3 1 4 2 4 1 8	1 ••• 1 ••• 1 •••	•••	2 1 1 3 7 1	17 9 15 17 5 16 8 13 14	5500 5500 6500 5500 5500 7000 7000	4.4 4.5 4.5 4.8 4.8 4.9 4.7	5334496263	46 47 52 58	4.0 4.9 4.7 3.5		3 1 3 1 4 4
40 41 42 43 45 46 47	27 32 58 45 58 29 48 59 52	9 13 22 16 11 8 17 19 20	8 11 17 16 5 4 7 13 12 6	8 9 16 16 5 4 5 13 10 6	2	1 1 5 4 4 6 6 3	1 2 5 6 2	1 2	2	2 4	2 8 12 13 9 5 10 15 12 5	4500 4000 5000 7000 6500	4.6 4.8 5.2 5.2 4.7 4.7 4.6	6 3 5 3 2 3 6 2 7 1	62	3.0 4.8 3.7 3.1		3 1 2 2 7 3 1 3 2 1
50 51 52 54 55 56 57 59	72 38 80 33 18 **55 52 59 32	19 14 23 14 7 13 17 20 9	5 8 9 5 2 11 17 19 8	44 8 9 5 2 10 15 19 8 7	2	8 4 12 4 2 2 1 1 1	4 7 2 2 1	2	***	6 2 2 5 3	10	5500 5500 5000 5000 6500 7000 8000 7500	4.1 3.8 4.2 3.7 4.8 5.4 4.8 5.1 5.8	55 66 32 35 92 6	40 44 40 55 59	4.0 3.0 3.7 3.8 4.1		5 5 6 2 2 1 1 2 3
60 62 63 64 66 67 68	27 56 37 28 52 44 65 45 32	9 13 14 11 14 15 19 17 13	11	8 3 14 11 10 16 17 12	2 2	1	1	1 2 2	•••	:::	10 8 10 5 10	4500 8500 8000 7000 6500 8500 7500	4.8 5.0 4.8 5.4 5.4 5.1	4 4 4 3 4 10 9 7 4 2		4-1 3-9 3-7		3 5 2 2 2 1
71 72 73 74 75 76 77 78 80	10 61 50 24 29 36 26 10 41	2 16 16 8 7 11 10 2 16	7 9 7 4 7 5	12	1	2 3 2 3	2	.1	. 1	1 1 1 3	10 14 6 5 8	4000 4000 5500 4500 5000 6000	4.6 4.5 4.5		38 54	3.4 3.4 4.2		212 25
81 82 83 84 85 86 87 89	42 65 3 8 10 1 51 90 93	1 3 1 18 23 24	16 22 24	16 16 22 24		2	2	4 0 0 0 0 0 0 0 0 0 0 0 0 0 0 0 0 0 0 0	• • • •		13	8500 11500	5.7 5.3 4.9 4.9	44 44 42 55	51	4.2	* * * * * * * * * * * * * * * * * * *	1 2 2
91 92 93 94 95 96		16 7 6	13 11 16 7 6	13 11 16 7	• • • •			***	• • • •		10	12000 12000 12500	4.6 4.6 4.9	1	•••	• • • •		1 2 1

Table 2.—CHARACTERISTICS OF HOUSING UNITS, BY BLOCKS: 1960—Con.

2700312337-0341443-04143317-2				All housin	g units	by condit	ion and pl	umbing					Occu	pied hous	ing units			
				Sound			Deterio	rating			Ow	ner occupie	ed	Ren	ter occupi	ed		1.01
Blocks within consus tracts	Total popu- lation	Total	Total	With all plumb	Lack- ing some	Total	With all plumb-	Lack some facili	or all	Dilap- idated	Total	Average value	Aver- age num-	Total	Average con- tract	Aver- age num- ber	Occu- pied by non-	more per-
30:00 a bis World Contratalangs and			Total	ing facil- ities	or all facil- ities	10141	ing facil- ities	With flush toilet	No flush toilet		7014.	(dollars)	ber of rooms	Total	rent (dollars)	of rooms	white	per •room
19	523	158	158	158							141	16000	5.2	15	104	4.8	.,,	9
1	18	5	5	5	***			***	• • •		5	15000	5.6	***	•••	•••		•••
2 3	48 47	12	12	12			:::	.,.	• • • •		12	15500 22000	5.2	· · · · · ·				
4	55	15	15	1.5				• • •	• • •	•••	15	14000	5.1	• • •	•••	•••	•••	1
5	34	11	11 15	11	***	• • •	• • • •				11	13000	4.9 5.4		1 :::			1
6 7	36	10		10				• • • •			9	19000	5.7	'i	• • •	•••		1
8	28	9	9	9	•••		• • • •	•••	•••		8	20000	5.4	1 1	***	•••		• • • • • • • • • • • • • • • • • • • •
9	17	5	5	5	•••	• • •	• • • •	•••	•••	•••	2	• • • •	•••	3	•••	•••		'
10	20	6	6	6					•••	•••	.4			2		•••	.,.	1
11	31	12	12	12		• • •		•••	•••	• • • •	11	16000		1	•••	•••		•••
12	29				•••	• • •		• • • •	•••	•••	10		4 · 8	3				1 "2
13	46							:::		- :::	ii	14500		1 3				
15	27						:::	:::			9							1

U.S. CENSUS OF HOUSING: 1960

Series HC(3)-156

CITY BLOCKS


South Bend, Ind.


Prepared under the supervision of WAYNE F. DAUGHERTY, Chief Housing Division



U.S. DEPARTMENT OF COMMERCE Luther H. Hodges, Secretary

BUREAU OF THE CENSUS
Richard M. Scammon, Director (From May 1, 1961)
Robert W. Burgess, Director (To March 3, 1961)







BUREAU OF THE CENSUS

RICHARD M. SCAMMON, Director (From May 1, 1961) ROBERT W. BURGESS, Director (To March 3, 1961)

A. Ross Eckler, Deputy Director
HOWARD C. Grieves, Assistant Director
Conrad Taeuber, Assistant Director
Morris H. Hansen, Assistant Director for Statistical Standards
Charles B. Lawrence, Jr., Assistant Director for Operations
Walter L. Kehres, Assistant Director for Administration
Calvert L. Dedrick, Chief, International Statistical Programs Office
A. W. von Struve, Acting Public Information Officer

Housing Division-

WAYNE F. DAUGHERTY, Chief
DANIEL B. RATHBUN, Assistant Chief
BEULAH WASHABAUGH, Special Assistant
MILTON D. LIEBERMAN, Chief, Coordination and Research

Decennial Operations Division—Glen S. Taylor, Chief Electronic Systems Division—Robert F. Drury, Chief Field Division—Jefferson D. McPike, Chief Geography Division—William T. Fay, Chief Population Division—Howard G. Brunsman, Chief Statistical Methods Division—Joseph Steinberg, Chief

Library of Congress Card Number: A61-9347

SUGGESTED CITATION

U.S. Bureau of the Census. U.S. Census of Housing: 1960. Vol. III, Gity Blocks.
Series HC(3), No. 156.
U.S. Government Printing Office, Washington, D.C., 1961.

For sale by the Superintendent of Documents, U.S. Government Printing Office, Washington 25, D.C. or any of the Field Offices of the Department of Commerce - Price 30 cents.

Table 1.—CHARACTERISTICS OF HOUSING UNITS, FOR THE CITY: 1960

Subject	Number	Percent	Subject	Number	Percent
All housing units	42,656	100.0	Occupied housing units—Con.		
CONDITION AND PLUMBING			COLOR		
Sound With all plumbing facilities Lacking some or all facilities Deteriorating With all plumbing facilities Lacking some or all facilities With flush toilet No flush toilet Dilamidated	4,474 3,531 943	87.3 84.2 3.2 10.5 8.3 2.2 2.2 0.1 2.2	White	3,161	92.3 7.7 91.8 8.2
Occupied housing units	40,993	100.0	Owner occupied. Renter occupied. VALUE AND RENT	5.5 3.9	:::
Owner occupied	30,853 10,14 0	75.3 24.7	Average value	11,900 64	

NOTE .-- on the map for South Bend approximately 1,940 blocks are identified.

Table 2.—CHARACTERISTICS OF HOUSING UNITS, BY BLOCKS: 1960

				All housir	ig units	by condit	ion and p	lumbing					Occu	pied hous	sing units			
				Sound	2417 (MELINIO MINAS - 47)		Deteri	orating	, out-only sensity reprint and di-		Ow	ner occupi	:d	Ren	ter occup	ed		1.01
Blocks within census tracts	Total popu- lation	Total	Total	With all plumbing facilities	Lack- ing some or all facil- ities	Total	With all plumbing facilities	Lack some facil With flush toilet	or all	Dilap- idated	Total	Average value (dollars)	Average number of rooms	Total	Average con- tract rent (dollars)	Average number of rooms	Occu- pied by non- white	or more per- sons per room
\$8-1 2 3 4 5 7	2952 86 8 14 62 22 201 89	797 22 1 3 18 8 62 24 22 23	763 22 17 7 60 24 22	762 22 17 6 60 24	1	34 1 1 2	28	6 • • • • • • • • • • • • • • • • • • •			619 22 16 75 24 21	14000 14500 9500 9500 12000 11500 13500	55	150	•••	4.3	1	134 1 ••• 3 2 5 3
10 11 12 13 15 16 17 18	85 133 157 12 *** 88 147 64 74 81	24 37 44 5 1 22 37 16 26 21	23 24 37 44 5 22 37 16 26	23 24 37 44 5 •••• 22 37 16 26				4	0 0		23 36 44 5 21 34 16 20	12500 13500 14000 14000 13500 14000	4.7 5.1 5.0 7.6 5.1 5.2 5.4	.1	0 0 0	***		1 4 4 5 1 2 3
21 22 23 24 25 25 35 36	122 42 46 80 35 348 204 107 141	79 54 32 42	63 47 32 42	36 10 12 21 10 63 47 32 42 22		16 7	1 1 16 7		0.00		32 32 32 22	14000 9000 9500 10500 19500 18000	5.0 5.3 4.7 5.0 4.3 5.0 5.1	59	75	4.5		2 2 2 40 20 2
38***	153 99	37 24		37 24	:::	:::	•••	:::									1	I
58-2:000 2:00 2:00 3:00 4:00 5:00 6:00 7:00 8:00 9:00	4789 2 29 21 37 12 13 36 27	1358 1 8 7 10 5 5	1293 8 7 9 4 7	1285 8 7 9 4 4 7	8	1	1	1		4 4 4	10	21000 17000 13500 13500 10000	5.3 4.9 5.3 5.4 5.3		2			1 1 1 4 2
10 11 12 12 13 15 16 17 18	56 80 168 73 44 28	16 19 25 42 20 11	16 17 24 40 17 10	16 17 23 40 17		2 2 2 2 2 2 2 2 2 2 2 2 2 2 2 2 2 2 2 2	1 1 2 2				1 2: 3:	15500 7 14500 5 19000 8 9500	4.5 5.9 4.6 7 7 8 9 9 9 9 9 9 9 9 9 9 9 9 9 9 9 9 9	5	4 1 1			4 1 9 2 3

Table 2.—CHARACTERISTICS OF HOUSING UNITS, BY BLOCKS: 1960—Con.

				All housir	ng units	by condit	ion and p	lumbing					Оссі	ipied hou	sing units			
Blocks	Total			Sound			Deteri	orating			Ov	ner occupie	ed .	Ren	ter occup	ied		1.01
within census tracts	popu- lation	Total	Total	With all plumb- ing facil- ities	Lack- ing some or all facil- ities	Total	With all plumb- ing facil- ities	Lacl some facil With flush toilet	or all	Dilap- idated	Total	Average value (dollars)	Average number of rooms	Total	Average con- tract rent (dollars)	Average number of rooms	Occu- pied by non- white	or more per- sons per
20 21 23 24 25 26 27 28	14 8 87 9 15 12 13 22 66 118	6 273 4 2 4 6 8 3 0	27 6	27 6 16 27	12	1	1	• • •		1	5 23 4 16 26		5.2 4.6 5.0 4.7	*** 4 *** 1 2			1	2 2 9
31 32 34 35 36 37 39	110 113 109 84 74 45 33 79 71 69	29 35 27 23 23 14 9 20 20 20	34 26 23 23 14 9 20	28 34 26 23 23 14 9 20 20 20		1 1 1 		•••			26 33 25 21 21 11 8 19 20	11500 16000 19500 23000 26000 27000 24000 20000	4.8 4.8 5.7 6.1 6.9 7.2 6.8 6.3 6.2	3 1 2 1 2 1	***	***	***	5 2 3 1 1 1 1 1
41 42 43 44 45 46 48 49	93 88 123 82 87 29 13 23 37 30	22 32 22 21 8 4 6 12	22 32 20 20 8 5	21 22 32 20 20 8 *** 5		1	1 1 1 1 1			1 1 2	21 22 32 19 19 7	11000 10000 11000 8500 8500 5500	5.6 5.0 5.1 4.6 4.7 5.0 4.9 4.9	1 2 1 1 2 3		***	12 7	1 2
51 52 53 54 55 56 57 58	24 32 93 55 65 91 101 129 108 70	8 8 24 18 18 25 26 30 29 23	6 24 17 18 25 26 30	7 6 24 17 18 25 26 30 29 23		1		1		•••	5 6 23 17 16 24 25 29 26	8000 8000 8500 10500 10500 11500 10000	4.0 5.0 4.5 4.6 5.1 5.3 4.9 5.0	22 1	***	•••	1	2 2 2 4 4 2 5 2 1 8 2 2 2 4 4 2 5 1 8 2 2 2 4 4 5 5 1 8 2 1 8 2 1 8 2 1 8 1 8 1 8 1 8 1 8 1
61 62 63 64 65 67 69	87 60 28 29 33 25 76 75 28 102	27 18 10 14 9 10 23 19 9	9 14 9 9 23 17 9	27 18 9 14 9 23 16 9	1	1	1	1			25 16 7 10 8 7 22 13 9	12500 9000 10000 13000 7000 10500 8500	5.2 5.6 5.1 5.3 5.9 5.0 5.5 5.8 6.0	22 22 44 11 11 11 11 11 11 11 11 11 11 11 11	0 0 0 0 0 0 0 0 0 0 0 0		0 0 0 0 0 0 0 0 0 0 0 0 0 0 0 0 0 0 0 0	1 2 2
71 72 73 74 75 76 77 78 80	106 87 91 111 105 90 63 74 86 78	28 27 28 29 30 24 20 25 26	27 28 29 30 24 20 20 22	28 27 28 29 30 24 20 20 22 25			***					11000 11500 9500 11000 11000 8000	5.2 4.7 5.3 5.0 5.3 4.8 4.6 4.7	1 4	• • •	:::		2 4
SB-3 5 6 7 8 10	4025 30 21 159 98 115 45 68 55	1235 76 26 49 32 34 14 22	7 6 24 49 32 34 14 22	1158 76 24 49 32 34 14 22		61	2			• • • •	7 5 23 43 28 31 11	34000 29000 21000 9000 8500 8500 8500	6.7 6.6 5.9 4.5 4.3 4.2 4.2	5 2 2 2 4	75	4.0		5 1 5
14 15 17 18 19 20 21 22	110 88 120 86 121 184 209 159 140 75	3063 349 39 63 63 523	26 34 23 39 63 63 52								33 38 61 59 51	13500 14000 13000 17000 14000 13500 13500	5.6 5.5 5.0 5.5 5.2 5.1 4.9	1 2 3			101 101 101 101 101	1 3 1 3 2
24 25 26 27 28 29	131 135 72 26 199 57	39 34 20 9 58 20	34 20 9 58	20 9 58	***	•••	•••		•••	• • • •	31 19 9 50	11500 11500 10500 13500	5.3 5.4 4.7 5.3		• • •			4 2 4

South Bend, Ind.

Table 2.—CHARACTERISTICS OF HOUSING UNITS, BY BLOCKS: 1960—Con.

				All housi	ng units	by condit	ion and p	lumbing			Service of the servic		Ocei	ipied hou	sing units			
Blocks	77 1			Sound	r	August - 1 Mars Mars - Mars and annual and	Deteri	orating			Ov	ener occupi I	ed	Ren	ter occup	ied		1.01
within census tracts	Total popu- lation	Total	Total	With all plumb- ing facil- ities	Lack- ing some or all facil- ities	Total	With all plumb- ing facil- ities	some	cing or all ities No flush toilet	Dilap- idated	Total	Average value (dollars)	Average number of rooms	Total	Average con- tract rent (dollars)	Aver- age num- ber of rooms	Occupied by non- white	or more per- sons per room
30 31 32 34 35 36 37	85 54 93 134 140 124 98 72 20	24 19 26 54 55 28 25 5	24 19 25 33 30 33 27 23	24 19 25 33 30 33 27 22 5	1	1 1 2 2	1 1 4 2	•••	•••	1	22 16 21 29 25 28 23	19000 14500 10500 9500 9000 10000 17500 18000	5 5 5 5 4 5 5 5 5 5 5 5 5 5 5 5 5 5 5 5	1 2 5 5 7 6 4	87	4.8 5.0 5.1 5.0	1	1 1 1 5 7 2 2
40 42 43 44 45 46 47	123 70 6 78 52 76 96 76 21	29 19 16 33 31 36 4	24 19 21 9 27 16 19 4	24 19 21 9 27 16 19 4		5 4 6 5 12 12 2	5 3 5 5 12 8 2	4	1	2 1 1 3 5	20 17 22 10 27 24 14	11000 10000 7000 8000 7000 8500 6500	5.1.90 5.4.90 5.4.6 5.4.6	9 2 5 5 2 4 18 2	121	5.0 4.2 5.0	***	1 1 2 2 2
50 52		6 3	,		***			•••	•••		•••	:::	***		:::	***	:::	•••
SB-4 2 3 4 5 6 7 8 9	*3815 160 141 140 157 153 172 144 158 54	1197 51 49 52 52 44 43 43	1169 51 49 52 52 44 48 43	51 49	9 i 1	27	23			1	1053 47 44 49 48 38 47 41 39	10000 9500 9500 9500 10500 10000 9000	4.9 4.9 4.9 5.2 4.8 5.1	129 4 4 2 4 6	73	4.5	2	90 2 3 1 3 4 7 5 8
11 12 13 14 15 16 17 18	77 68 44 84 69 63 90 87 67	19 19 16 29 20 26 24 21 15	16 19 16 29 20 19 26 24 21	29 20 19 26 24 21	•••	3	3		114	1	14 17 14 27 20 17 25 22 21	9000 10000 10000 10500 13000 13000 9500	4.8 5.3 5.1 4.7 5.1 4.8 4.2	1 1 1 1	• • •	4.8		2 2 2 2 2 2 4 2
21 23 24 25 26 27 28 29	63 34 14 35 74 65 87 73 77 78	21 10 53 23 26 28 26 26 27	21 10 5 13 22 26 26 24 27	5 13 22 22 26	•••	 1 4 2	1 1 2 2	•••	110	0 0 0 0 0 0 0 0 0 0 0 0 0 0 0 0 0 0	21 10 5 12 20 20 23 21 24	19000 17000 11500 12000 10000 2000	5.2 5.8 5.2 4.7 5.1 4.9	1 1 6 5 2	61 75	4 · 0 4 · 4 5 · 4	1 1 1	1
31 32 33 34 35 36 37 38	77 66 72 85 **23 **72 94 92 99	27 26 26 26 1 19 29 28 26 36	27 26 25 26 19 29 28 26	25 26 19 29 26 26	2	1	* * * * * * * * * * * * *	***	0 0 0 0 0 0 0 0 0 0 0 0 0 0 0 0 0 0			9500 9500 9500 10500 11500	5.3 5.0 5.2 5.8 5.8 5.8	1 1 1 1 2 2				2 2 2 2 2 2 2 2 2 2 2 2 2 2 2 2 2 2 2 2
41 42 43 44 45 46	93 65 41 28 72 80 59	28 21 17 9 23 23	28 17 11 9 22 23	17 9 9 22 22	2	***	1		:::	• • •	10	10000	5.7 5.9 5.8 5.8	12	68 65 70 8	3.1 5.4 4.2	1	1
SB-5 2 3 4 5 6 7 8	*3052 37 38 68 26 66 77 51 71 42	989 11 12 25 10 21 21 19	942 11 12 25 10 21 21 19	11 12 25 10 21 21 19	•••	32		• • • •			11 11 22 10 16 16 16	16500 11000 14000 20000 14500 17000 13000	5.1 4.9 5.0 5.4 6.1 4.9 5.1				2	
11 12 13 14	48 64 117 81 57	14 19 34 28	14 19 34 28	14 19 34 27		***				•••	13 19 34 25	11000 13000 12000 14500	4.9 4.7 5.2 5.1		• • • •			1

Table 2.—CHARACTERISTICS OF HOUSING UNITS, BY BLOCKS: 1960—Con.

				All housin	g units l	sy condit	ion and p	lumbing					Осси	pied hou	sing units			
D. 1				Sound			Deterio	orating			Ov	ner occupi	ed	Ren	ter occup	ied		1.01
Blocks within census tracts	Total popu- lation	Total	Total	With all plumb- ing facil- ities	Lack- ing some or all facil- ities	Total	With all plumb- ing facil- ities	Lack some facili With flush toilet	orall	Dilap- idated	Total	Average value (dollars)	Average number of rooms	Total	Average con- tract rent (dollars)	Average number of rooms	Occu- pied by non- white	or more per- sons per room
16 17 18 20 21 22 24 25	67 52 13 30 55 19 28 42 36	22 26 6 7 19 6 11 12 26	12	22 26 6 7 19 6 11 12 12 26		•••		•••			21 14 7 14 6 11 11 11 25	10000 9500 13000 11500	5.3 4.9 5.0 5.4		72			2
26 27 28 30 31 32 33 34 35	107 60 54 20 13 18 69 89 98	34	15 10 5 8 21 34	15 10 5 8 21 34 29	***						29 18 15 9 3 8 18 30 27	12500 10000 9000 8500 10500 12000	4.6 4.8 4.0 4.9 4.8 5.3		2			3
37 38 39 40 412 43 45 46	49 66 79 33 29 55 64 **76	15 24 31 9 7 14 17 24	15 15 24 31 6 6 14 15	15 15 24 31 6 6 13	1	3	3 1 2	•••	000		39 14 10 23 30 14 11	9000 9000 9000 7 7500 7 7500 10000 5 7000 5 8500	4.16 4.6 4.7 5.5 5.7 5.8 5.8	3	2	B 4.0	1	1 1 2 2 2 2 3 4 3 2
48 49 50 51 52 53 54	108 96 47 87 92	25 29 16 29 32	23 23 25 25 25 25 25 25 25 25 25 25 25 25 25	21 23 16 19 20	2 2 2 2 1	2	5	1	• • •		1 2 1 5 2 1 1 1 1 1 1 1 1 1 1 1 1 1 1 1	7500 6500 9 8500 9 8500 4 8000	6.0 6.0 5.0 6.0 5.0 5.0 5.0	1 3 8 1 7 6		3 5. 3 5. 2 4. 6 3. 2 4.	1 8 8 2	17 4 4 9 4 4 2
SB-6 2 3 4 5 6	56 75 138 77 75 95 64	2 2 2 2 4	7 1 2 2 3 5 2 6 4 2 7 2 5 2 5 2 5 2 5 4 4 4 4 4	7 17 21 25 26 26 25 25 25 25 25 25 25 25 25 25 25 25 25	5						1 3 2 2 2 2 2	5 1050 9 1250 5 1150 1 1200 4 1250 0 1250	5. 0 5. 0 5. 0 5. 0 6. 0 6.	5 1 8 8 9 4 0 3	2 2 1 1 1 1 1 1 1 1 1 1 1 1 1 1 1 1 1 1		3	3 2 1
10 12 13 14 16 17 18	8: 8: 6: 13: 11:	2 2 3 3 4 4 3 4 4	8 2 5 2 5 2 7 3 0 3 8 3	7 2° 3° 5° 5° 5° 5° 5° 5° 5° 5° 5° 5° 5° 5° 5°	7		3	3			22 22 11 22 11 22 11 22 11 22 11	8 1000 3 1200 8 1150 5 1000 6 800 2 1000 4 850 77 950 0 900	6 5 5 5 5 6 6 6 6 6 6 6 6 6 6 6 6 6 6 6	3 8 7 3 5 6	7 5 4 10	57 30 57 50	7	1 1 2
21 22 23 24 25 27 28 29 30	10 11 5 4 2 8	3 3 8 6 7 7 3 3 3 3 3 3	7 3 9 3 7 2 1 2	8 3 3 4 5 5 5 8 5 5 5 5 5 5 5 5 5 5 5 5 5 5 5	4 7 6 1 5 8 5		3 1 1	3 3 2				800 800 850 850 850 850 66 12 700 900 8 1000	00 5 00 6 00 6	3	9 14 6 15 6 19	66 4 58 3 67 4	100 .88	12 22 22 22 22 22 22 22 22 22 22 22 22 2
31 32 33 34 35 36 37 38 39	13 9 11 13 12 13 13 8	4 5 6 3 8 4 6 4 7 4 2 3 6 2	4 4 7 4 7 4 2 2	9 4 9 3 4 4 4 4 5 2 9 1	9 3 4 3 6 7		1 4 3 4 6 4	1 4 3 4				24 850 28 750 22 8552 27 750 33 750 32 750 28 800 21 751	00 6 00 5 00 6 00 6 00 6	.7 .0 .3	17 15 13 9 12 18 11 7	64 4 64 4 69 3 51 4 62 4 67 3 61 4 68 3	.8 .9 .8 .7 .3	1 2
41 42 43 44 45 46 48	6 11 12 15 12 6	0 2 0 4 0 5 2 6	8 2 4 4 1 5 3 5	5 2 2 3 0 4 6 5 7 4 2 2	9	4	16	3	1		1 1	10 90 14 75 17 75 16 85 29 95 24 80 12 80	00 5 00 6 00 6 00 5 00 5	.8 .8 .0 .3	9 23 31 27 24	70 3 65 3 60 3 64 4 60 3 71 4	.7 .7 .0	1

South Bend, Ind.

Table 2.—CHARACTERISTICS OF HOUSING UNITS, BY BLOCKS: 1960—Con.

				All housin	ng units	by condit	ion and p	lumbing					Occi	ipied hou	sing units			
г.,				Sound			Deteri	orating			Ow	ner occupi	ed	Ren	ter occup	ied		1.01
Blocks within census tracts	Total popu- lation	Total	Total	With all plumb- ing facil- ities	Lack- ing some or all facil- ities	Total	With all plumb- ing facil- ities	Lack some facil With flush toilet	or all	Dilap- idated	Total	Average value (dollars)	Average number of rooms	Total	Average con- tract rent (dollars)	Average number of rooms	Occu- pied by non- white	or more per- sons per room
49 • • • 50 • • • 51 • • • • 53 • • • 54 • • •	136 66 24 54 66 60	52 34 11 21 34 26	46 32 11 19 34 23	46 32 11 17 34 21	2	6 2 2 2	i	1	***		23 16 6 12 6	9500 9500 10000	6.48 6.88 5.85 5.5	22 18 5 7 26 17	66 57 72 57 71 63	3.9 3.1 5.0 3.6 3.8 4.8	***	2
SB-7 2 3 4 5 6 7 8	*3290 11 20 50 69 49 72 57 61	1309 6 17 22 16 24 23 19 24	1255 6 17 22 16 24 23	1196 6 17 22 16 22 23	59	32	23			22	558 16 20 15 21 12 16	12500 8500 12500 13000 14000 11500 12500 17500	6 * 8 8 5 6 6 6 6 7 7 8 0 7 7 7 7 7 7 7 7 7 7 7 7 7 7 7 7	681 2 1 2 8	77 59	3.6 4.4	2	43 1 2 2 2 2 1
10 11 12 13 14 15 16 17	76 126 79 52 102 **143 37 *181 43	18 44 30 16 65 16 81 11	18 440 45 45 45 45 45 45 45 45 45 45	18 44 30 16 41 65 16 80	4	1	1	• • • •	•••		16 29 19 11 23 26 8 31 10 23	13000 12000 9000 7000 10500 9500 9000 11500 21000	6.96 6.11 6.11 6.11 6.11 6.11 6.11 6.11	2 120 100 5 20 37 7 44 1	75 66 48 60 88 56 68	4.8 4.4 4.6 3.2 3.3 3.7 3.6	1	2 1 2 2 1 2 4
20 22 25 27 28 29 31	*120 **88 *82 162 142 54 **35 143 134 77	39 26 69 17 18 3 65 58 35	39 244 645 144 688 555	39 23 55 15 14 62 57	19	2 5 2		5	***	4	20 10 33 8 9 17 14 18	17000 17000 10000 7000 14500 11500	7.4.83	17 15 33 5 9 40 36	79 *** 65 61 *** 64 74 55	4.3 4.5 5.0 5.9 4.43		2 3 1
33 34 35 36 37 38 39 40 41	88 91 58 **265 56 128 **83 **47 26	37 36 28 143 43 60 42 34 27	35 35 28 141 26 57 23 14 27	35 31 28 140 21 43 19 16 12	. 4 . 1 5 14 7 7 2	2 1 2 1 3	1 2 3	1	0 0 0 0 0 0 0 0 0 0 0 0 0 0 0 0 0 0	1 16 1	18 18 9 3 10 22 7 7 2		6.4 6.1 7.9 6.3 5.7 8.0 7.1	17 17 19 137 16 37 31 24 10	56 51 47 74	3.7 4.6 2.9 4.0 3.2 2.0 2.7 4.3	1	1 +8
SB-8 2 3 5 6 7	*2394 **77 49 44 30 37 14 1 2	740 17 14 12 9 11 5 1	5	711 17 14 12 9 11 5	7	18			0 0 0 0 0 0 0 0 0 0 0 0 0 0 0 0 0 0 0	***	644 17 14 11 7 11 5			***		5.2	***	28
10 11 12 13 14 15 16 17	119 81 82 140 85 100 24 69 16	788 25 413 76 20 50 51 20	36 28 25 41 23 35 9 20 5	36 28 25 41 23 34 9 20 5		1	1	• • • • • • • • • • • • • • • • • • • •	* * * * * * * * * * * * * * * * * * *			23000 17500 15000 13500 13000 25000 16500	5.4 6.1 6.0	22 23 23 23 24 24 24 24 24 24 24 24 24 24 24 24 24		***	•••	2
20 21 22 23 24 25 26 27 28	29 40 47 20 48 43 57 30 40	8 10 16 7 14 13 29 13 11	8 10 16 74 12 20 13 18	8 10 16 7 14 12 20 13 9		1	1		0 0 0 0 0 0 0 0 0 0 0 0 0 0 0 0 0 0 0	•••	16 7 14 13 18 10	23000 18500 29000 28000 27000 16500 17500	7.5 5.3 5.6 5.4 5.2 5.0 4.8 5.4	3				3 2
30 31 32 33 34 35 36 37	23 19 39 52 86 76 135 98	97 711 14 30 28 43 28 8	97 113 30 28 40 28 8	9 7 11 13 27 27 40 28 8	1	1	1			•••	13 20 19 35 26	28000 28000 18500 13000 12000 12500 16000	7.4 7.7 6.8 6.5 5.3 5.5		93	4.8 4.3 5.3		1 1 5

Table 2.—CHARACTERISTICS OF HOUSING UNITS, BY BLOCKS; 1960—Con.

				All housir	g units	by condit	ion and p	lumbing					Occu	ipied hou	sing units			
Blocks	_ [Sound			Deteri	orating			Ov	ner occupie	ed	Ren	ter occupi	ied		1.01
within census tracts	Total popu- lation	Total	Total	With all plumb- ing	Lack- ing some or all	Total	With all plumb- ing	Laci some facil	or all ities	Dilap- idated	Total	Average value	Aver- age num- ber	Total	Average con- tract	Aver- age num- ber	Occu- pied by non-	or more per- sons
				facil- ities	facil- ities		facil- ities	With flush toilet	No flush toilet			(dollars)	of rooms		rent (dollars)	of rooms	white	per room
39 41 43	57 76 151 *96	18 23 38 25	18 22 37 25	18 22 35 25	2	1	1	•••	***	1	18 22 35 24	24000 25000 16000 20000	5•5 7•0 7•1 7•8	 1 3 1	•••	***	*	••
5B-9	*4773 21 36 70 **56 55 50 52 39	1642 7 22 16 10 22 14 16 10	2 5 21 14 15	1172 6 11 2 5 21 14 15 10	59	299 1 3 3 1	254 1 3 3 1	65	* • • • • • • • • • • • • • • • • • • •	112	953 9 10 4 15 13 14 10	14000 4500 11000 14500 18000 20000	5.9 7.3 5.2 6.2 5.9 6.8 7.8	596 4 ,13 5 6 4 1 2	36 58 65	4.2 1.0 5.6 4.8	157 2 12 4 3	• • • • • • • • • • • • • • • • • • • •
10 12 13 14 15 16 17	57 49 *85 53 36 74 67 54 92	15 25 19 10 20 26 23 17 26	19 25 18 6 5 18 8	10 19 25 18 6 5 16 8 10	2	5 1 2 8 5 14 4 12	8 4 14 4	1	0 0 0 0 0 0 0 0 0 0 0 0 0 0 0 0 0 0 0	7 3 1 2 4	14 19 14	9500 7500 8000 5500 9500 8500 7500	5.7 5.6 5.1 5.5 5.6 5.6 5.6	44 67 1 2 5 5 6 6	56 66 63 62 73		6 7 8	•
20 21 22 23 24 25 26 28	64 *68 59 33 85 98 46 81 72 93	25 20 17 14 29 29 16 31 22	20 17 9 19 6 7		3	2 4 10 18 8 7	3 10 17 8 6	1	0 0 0 0 0 0 0 0 0 0 0 0 0 0 0 0 0 0 0	1 5 1 13		9500 14000 12500 7000 7500 10500 7000 6500	5.7 5.7 6.4 6.2 5.9 6.5 5.7 5.2 5.2	655148448515	57 57	5.0 4.5	10011	
30 31 32 33.,. 34 35 37 38	75 74 105 118 71 72 34 49 63 76	27 24 33 26 26 20 12 17 19	25 19 18 9 13	19 16 9	2	15 9 7 6 5 2 3 4	7 4 6 5 2 3	2	•••	5 4 1 20 2	18 16 16 17 11 9	9500 7000 5000 5500 7500 7500 6500 9000	6.3 5.0 6.3 6.1 6.2 6.3	3 3	69 49 46 59 59 50 50 50 50 50 50 50 50 50 50 50 50 50	4.0 4.5 6.5 5.0	1 8 13 5 2 2	•
40 41 42 46 46 48 49 50	**10 100 53 10 28 27 60 101 68 90	21	16 1 8 13 22 20	13 22 20		4 3 7 32 3 4 8	3 2 3 4 6	4 30 2	•••	1 1 2	13 17 10	9500 7500 7500 9500 7500	5.8 7.3 5.5 6.6	15	5 65 7 52 34 36 36 52 52 52 52 52 53	1.1 4.5 4.1	1	
52 53 54 55 56 59 60 62	101 **56 22 26 63 60 67 88 61	9 11 1 31 20	12 3 3 25 11 20 26	11 2 3 25 8 19 26	3 1	8 3 6 8 6 4 4 3	3 6 6 2 3 4 2	2 4 1		5	12 12 15	5 15000 5 5 5500 6 8000 7000	5.6 5.3 6.0 5.7	21	45 48 48 48 47 47 62 47	5 5 5 5 5 5 5 5 5 5 5 5 5 5 5 5 5 5 5	3	
63 64 65 66 68 69 70 71	92 71 68 24 93 75 50 49 53	28 22 9 29 22 27 22 24	17 22 9 28 22 27 22	16 21 9 27 22 27 17 21	1	1	1	***	• • • •		18	9000 8000 9000 11500 17000 12000	6.3 6.0 5.9 6.2 6.3 5.4	21	5 58 5 119 5 81 6 72 4 89 5 60	4 · 6 4 · 6 4 · 6 4 · 6 4 · 6 7 · 4 · 6 7 · 4 · 6 7 · 4 · 6 7 · 4 · 6 7 · 6 7 · 7 · 7 · 7 · 7 · 7 · 7 · 7 · 7 · 7 ·	3	
73 75 77 78 79	53 122 66 140 109	24 31 24 51 47	29 22 49	27 22 45	***					1 2	18	7000 4 8000 2 6000	6.0 5.1 5.5	1:	5 55 6 63	5 4 4	1	
SB-10 2 3 4	*4812 57 176 75 39	1458 11 51 20	8 47 14	8 46 14	i	179 2 1 5	1 3	1		1	1	6000 1 10500 7 7000	5.1 5.4 5.5		6 66	3 4.5	2	7

Table 2.—CHARACTERISTICS OF HOUSING UNITS, BY BLOCKS: 1960—Con.

	Ī			All housin	g units l	oy condit	ion and pl	umbing					Occu	pied hou	sing units	9 <u>11 - 18 - 18 - 18 - 18 - 18 - 18 - 18 </u>	#0.000 mm. T	
DI .				Sound		······································	Deterio		an tara a tara da manada tara da man		Ow	ner occupie	d	Ren	ter occup	ed		1.01
Blocks within census tracts	Total popu- lation	Total	Total	With all plumb- ing facil-	Lack- ing some or all facil-	Total	With all plumb- ing facil-	Lack some facili	or all	Dilap- idated	Total	Average value (dollars)	Average number of	Total	Average con- tract rent (dollars)	Aver- age num- ber of	Occu- pied by non- white	or more per- sons per room
5	89 97 106	23 30 38	15 23 34 15	ities 14 20 30	ities	6 6 2	ities 4 6	flush toilet 2	toilet	2 1 2	14 24 30	4500 6500 7000	4.2 5.1 5.2	8 5 6	48 50	4 • 8 4 • 6 4 • 7	22 26 15	5 3 4
7 8 9 10 11 12 13	56 28 **80 25 **55 72 23	15 9 7 13 22	15 9 7 11 19	15 9 7 11 19 7		238	2 3 8	***		•••	15 9 6 6 18 3	11500 16000 22000 14000 8000	5.6 6.8 6.7 5.7	1 6 4 5	73	2.0	2	2 1
15 16 17 18 20 21 22 23	203 48 48 64 79 74 33 64 123	59 12 17 23 26 12 27 39	52 11 17 23 21 25 7 27 27	51 10 16 23 21 25 7 27 27 29	11 11	7 1 1 1 5 10 18	7 1 1 1 1 4	1 3 7	* * * * * * * * * * * * * * * * * * *		46 10 15 21 19 21 8 9	8500 9500 8500 11000 9500 8500 10000 12500 7500	5445556655 544556655	13 2 1 1 3 4 17 12 15	55 65	5.8	15	77 44 11
26 27 28 30 31 35 35	97 70 69 61 53 95 36 23 79	18 24 24 21 20 28 14 11 28	9 12 17 19 17 27 11 11 28 21	12 16 19 16 27 11	1	8 12 6 1 2 1 2		2 2 1	**** **** **** **** **** **** ****	1 1 1 1 1	14 20 23 21 17 26 12 10 27	6500 8000 8000 8500 7000 11000	5.9 5.7 5.1 5.3 4.5 4.5 4.3 4.1 4.4 4.8	4 3 1 2 2 2 2			15 20 18 15 5 25	1
38 39 40 41 42 43 44 45 47	68 48 39 43 51 57 90 98	24 22 15 18 18 14 24 26 30	24	15 18 16 13 21 11	,,,	2 14	12 12			1	20 21 11 14 12 17 20 17 21	7500 7500 6500 6000 7000	5.1 4.7 4.8 4.8 5.0 5.8 5.3 5.4 5.9	3 1 7	7 58	3.7	4 8 8	••
48 49 50 52 53 54 55	80 **237 23 26 52 52 67 57 61 62	18 23 21 19	14 9 11 11 9 21 18	14 9 11 11 7 21 18	2		2 2 7 7 2 3				11122220	9500 9500 9500 7000 6000 8000 10000	6.0 5.7 6.3 5.4 5.8 6.0		5 65 75 1	4.0		
59 60 61 63 64 65 66	62 65 50 56 **55 24 35 106 34 **39	19 16 20 18 8 9 31	18 16 20 17 8 8 29	18 16 20 17 8 8 29							1:	19000 18000 19000 11000 10000	6.3 5.7 5.5 5.6 5.7 6.1		1 7 196 6 8	7 5.7		
69 70 71 72 73 74 75	21 82 52 60 73 45 53	11 36 17 14 24 19	30 16 11 24	27 27 26 16 24 24 15 17	2		1 3	3			1 1 2 1	7000 16500 16500 19500	5.5 5.5 5.5 5.6 5.6	7 1. 5 1. 5 1.	4 0 1 2 2	5.6		
SB-11 2 3 4 5 6 7	103 90 95 91 612	24 24 24 150	21 21 21 21 21	2 2 2 2 2 2 2 2 2 2 2 2 2 2 2 2 2 2 2 2							2 2 1 1 2 1 3	6 14000 0 13500 1 11500 3 11500 9 11500 7 1600	5. 5. 5. 5. 5. 5. 5.	2 1 1 2 2 1 1 1 5 5 5 6 6 6 6 6 6 6 6 6 6 6 6 6 6	3 1 2 1 4 4 1 9 12	2 5.		
10 11 12 14 15 16	104 107 63 15 53 80	20 27 15 16 16 16 16	20 20 20 20 20 20 20 20 20 20 20 20 20 2	5 2! 7 2' 5 1! 6 1!	5 1						1	5 2000 5 1650 5 1500 5 2200 4 1750 9 1800	5.005.005.00	2 2 2 4				

Table 2.—CHARACTERISTICS OF HOUSING UNITS, BY BLOCKS: 1960—Con.

				All housir	g units	by condit	ion and p	lumbing					Occu	pied hou	sing units			
Blocks				Sound		7	Deteri				Ow	ner occupie	d	Ren	ter occup	ied		1.01
within census tracts	Total popu- lation	Total	Total	With all plumb- ing facil- ities	Lack- ing some or all facil- ities	Total	With all plumb- ing facil- ities	Lack some facil With flush toilet	or all	Dilap- idated	Total	Average value (dollars)	Average number of rooms	Total	Average con- tract rent (dollars)	Average number of rooms	Occu- pied by non- white	or more per- sons per room
19 20 21 23 24 25 26 28	125 86 82 119 38 50 22 167 51	53 22 22 50 13 14 6 50 16		31 22 29 13 14 50 16	1				•••		31 21 22 29 11 13 5 44 16	15000 14000 13500 15000 12500 14000 10500 21000 13000	10000 184 55555445502	2 1 1 1 1 1 4	0 0 0 0 0 0 0 0 0 0 0 0 0 0 0 0 0 0 0			3 1 4 1 1 2
29 31 32 34 35 37 38	30 57 60 27 9 28 21 62 12	8 17 18 9 4 10 6 16 4 35	18 8 10 6	8 17 18 8 10 6 16		0 q 0	•••	•••	•••		7 16 17 8 9 6 14	21000 18000 18000 23000	5.9 5.2 5.4 5.2 5.7 5.4	1	0 0 0 0 0 0 0 0 0 0 0 0 0 0 0 0 0 0		0 4 4 9 7 8 8 8 9 8 7 8 8 7 8 8 7 8 8 7 8 8 7 8 8 7 8 8 7 8	1 1
40 41 42 43 45 46 47 48	69 90 88 154 106 58 101 42 217	17 24 36 27 16 23 13 49 28	24 24 36 27 16 23 13	17 24 24 36 27 16 23 13 49 28		0 0 0 0 0 0 0 0 0 0 0 0 0 0 0 0 0 0	1	•••		***	16 21 24 35 26 15 22 11 44 27	13500 13500 13000 14000 15500 17500 20000 17000	5.1 5.0 5.1 5.0 5.1 5.9 6.0 5.8	i		***	1	2 2 2 5 3 1
50 51 52 53 54 56 57 58	116 95 92 96 126 121 94 36 44	27 25 25 29 32 22 12 13 8	25 25 29 32 22 12	26 25 23 25 29 32 22 12 13 8			1				24 21 25 28 31 22 12	14000 13000 13500 21000 22000	6.2 5.8 5.9 5.1 4.9 4.7 5.6 4.9	•••				4 1 4 4 3
60 61 62 63	18 62 2 28	6 25 3 7	25	6 24 ••• 7	1	•••	•••		***	***	5 14 •••	16500	5.4 7.0 7.0	•••			• • •	1
SB-12 2 3 5 6 7	*3021 77 34 59 154 *161 193 121 212	823 19 8 12 33 35 47 27 65	19 8 12 33 35 46 27 65			1	1	0 0 0 0 0 0 0 0 0 0 0 0 0 0 0 0 0 0 0	0 0 0		7777 18 77 11 30 33 46 25 61	16000 16000 16000 15000 13500 13500 13500 22000	6.0 6.4 6.5 6.1 5.8 5.7 5.6				0 0 0	
10 11 12 13 14 15 17 18	59 75 7 12 28 47 19 110 89	27	29 8 13 5 33 27	13 5 33 27		0 0 0			0 0 0		11 30 25	22000 15500 15000 18500	5.3 5.1 4.9					1
20 · · · · 21 · · · · 22 · · · · 23 · · · · 24 · · · · 26 · · · · 27 · · · · 28 · · · · 29 · · · ·	72 29 46 196 197 123 9 48 38	11 15 46	11 15 46 27 46 35	11 15 46 26 46 35		* * * * * * * * * * * * * * * * * * *	000	0 0 0 0 0 0 0 0 0 0 0 0 0 0 0 0 0 0	•••		15 46 27 44 32	39000 5 34000 6 14000 7 15500 4 15500 2 15500	6.1 6.2 5.7 5.7 5.6 5.7					23
30 31 32 33 34 35 37 38	49 41 41 51 52 48 51 104	30	13 12 16 15 14 15 16 30	13 12 16 15 14 15 16		• • •		0 0 0			12 14 15 16 16 16 16 16 16 16 16 16 16 16 16 16	2 34000 2 28000 4 19000 5 18500 2 26000 4 29000 5 27000	6.8 5.5 5.8 6.1 5.8 5.9		2			

South Bend, Ind.

Table 2.—CHARACTERISTICS OF HOUSING UNITS, BY BLOCKS: 1960—Con.

				All housin	ng units	by condit	ion and p	lumbing		3/50/2000			Occi	pied hou	sing units	10 - 10 - 10 - 10		EL-148-700000
pıı				Sound	- Andrew Madelan		Deteri	orating			Ow.	ner occupi	ed	Ren	ter occup	ied		1.01
Blocks within census tracts	Total popu- lation	Total	Total	With all plumb- ing facil- ities	Lack- ing some or all facil- ities	Total	With all plumb- ing facil- ities	Lac some facil With flush toilet	or all	Dilap- idated	Total	Average value (dollars)	Average number of rooms	Total	Average con- tract rent (dollars)	Average number of rooms	Occu- pied by non- white	or mare per- sons per room
S8-13 2 3 5 6 7	2084 16 60 78 45 22 80 193 111	645 173 146 244 404 404	635 57 23 14 64 54 40	633 5 17 23 14 6 24 54 39	2		2	1		5	622 5 17 23 14 6 23 53 38	14000 23000 16590 21000 28000 28000 22000 11500 24000	0 0 0 0 0 0 0 0 0 0 0 0 0 0 0 0 0 0 0	10	95	5.0	2	42 2 1 1
10 11 12 13 14 15 16 17	17 47 78 101 48 32 129 588 77 40	5 18 26 14 11 45 179 20	5 15 18 26 14 11 45 179 20	5 15 18 26 14 11 45 179 20		•••		•••			5 15 18 25 14 11 45 171 19	25000 24000 25000 22000 21000 19500 14000 3500 15500	00055554454	1	•••			28 31
20 21 22 23 24 25 28 29 30	24 16 13 36 32 23 50 32 26 13	8 5 11 10 8 23 11 4	7 5 2 9 10 8 23 8 11	7 5 2 9 9 8 23 8 11	1	1	1	1	•••	1 1 2 1	8 5 3 10 10 8 22 8 9	5500 5500 10000 13000 20000 10500 20000 19500	3.4.3.6008 4.5.6008 4.5.5.5 5.5.5	1	•••		1	1
SB-14 2 3 4 5 6 7	*4489 59 36 68 53 44 231 258 92	1615 14 14 23 12 13 76 179 31	1564 14 13 23 12 13 75 178 28 31	1555 14 13 23 12 13 75 178 28 31	9	48 1 1 3	42 1 1 3	6	•••	1	1152 13 13 18 11 6 4 1 25 28	9000 12500 17000 14500 12500 17000 8500 7500	4.8 4.8 5.0 4.3 4.9 5.0	420 1 ••• 2 1 7 72 170 6 3	84 *** 88 88 97 53	4.1 4.1 4.0 3.8 4.2	2	63.226422
10 11 12 13 14 15 16 17	90 84 69 81 79 88 88 92 100	30 316 227 26 29 35 34 34	28 28 24 25 27 35 34 34 34	28 28 23 24 27 34 34 34	1	2 2 1 3 1 2	2 2	1 1 1		1	25 29 21 20 21 26 33 31 33	7000 8000 8000 7000 8000 7500 8500 8500	4.7 4.4 4.9 4.8 4.5 4.3 4.4 4.3 4.4 4.1	5 1 2 4 3 1 3 1	66	4.4		41113332116
20 21 22 23 24 25 27 28	73 84 76 75 63 74 67 81 76 89	267 267 265 265 268 268 268 268 268 268 268 268 268 268	84 26 26 28 28 28 28 28 28	28 24 25 22 28 29 28 29 28 28 28 28	1	2 1 4 7 3	1 6 3	1	•••	•••	22 21 25 26 22 24 25 27 27	7500 7000 8000 8000 8000 9000 9500 10500	4.6 4.8 4.5 4.5 4.4 4.7 4.8		•••	4.5		1
30 31 32 33 35 36 37 38	73 72 87 89 78 84 86 67 73 66	31 24 28 30 28 29 30 37 22	514 28 28 27 29 20 30 20 20	31 24 28 26 27 29 26 30 27	2	2 1	2 1 4				25 26 23 24 23 27 25 24 16	9500 9500 8000 8500 9500 8000 8000 9000	4.9 5.1 4.9 4.9 4.6 5.1 4.8 4.9 6.0	5 4 5 4 3 6	70	5.0	***	3
40 41 42 43 45 46 47 48	75 74 92 **110 64 72 71 70 71 89	26 32 26 25 28 29 31	25 30 26 26 25 28 26 29 31	25 30 32 26 26 25 26 26 29	2	1 1				•••	21 24 24 19 23 20 21 24 26	11000 8500 9000 9500 9500 13000 12000	5.5 5.5 5.6 5.8 5.4 5.5	10 6 2 5 2 7 5 2 5	70 151 61 72 65	3.7 4.4 4.6 4.4		1 1
50 51 52	96 72 70	30 27 23	29 24 21	29 24 21	•••	1 3 2	2			•••	24	8500	5.3	1 3	5	• • •		1 1 4

Table 2.—CHARACTERISTICS OF HOUSING UNITS, BY BLOCKS: 1960—Con.

		<i></i>			g units	by condit	ion and p							·	sing units			
Blocks within census tracts	Total popu- lation	Total	Total	Sound With all plumb- ing	Lack- ing some or all	Total	With all plumb- ing	Lack some facili	or all ties	Dilap- idated	Total	Average	Average	Total	Average con- tract	Aver- age num- ber	Occu- pied by non-	1.01 or more per- sons
				facil- ities	facil- ities		facil- ities	flu-h toilet	No flush toilet			(dollars)	of rooms		rent (dollars)	of rooms	white	room
SB-15 2 3 4 5 7 8	*4165 68 56 65 73 60 71 39 115	1512 26 31 24 25 25 23 14 36	1319 15 25 18 18 21 22 11 35 16	1286 15 25 17 18 21 22 10 34	1	149 95 55 63 12 1	140 855 6 2 1 2 1	9	•••	44 2 1 1 1 1	1130 19 15 19 14 17 21 9 26	9500 7500 8000 7500 8000 11000 10000 10000	9052119824 55555555555555	313 59 4 11 7 2 4 9	58 61 67 ••• 58	4.0 3.2 4.1 4.0 5.3	2	72 1 2 1 4
10 11 12 13 14 15 16 17 18	**69 75 53 62 63 77 *70 13 60 56	17 25 23 21 30 26 28 6 18 21	17	17 21 21 27 26 25 6 17	2 3 1	1	1			1	14 15 15 15 16 19 18 6 12	10000 12000 11000 11500 10000 10000	6.0 5.6 5.3 5.3 5.8 4.8 5.0	3 10 7 6 14 6 8	118 57 59 44 73 72	5.3		2 2
20 · · · 21 · · · · 22 · · · · 24 · · · · 25 · · · · 26 · · · · 29 · · · · 30 · · · · 31 · · · ·	55 63 71 187 26 3 10 80 76	24 26 24 67 12 1 5 28 27 26	23 58 11 *** 4 22 22	17 24 23 57 11 • 4 16 22 24	1	7	3 3	•••		2		10000 8500 8000 10000 10000 8000	5.6 5.7 5.3 4.6 4.7 5.2 4.9	232	74 80 61 47	4.2 3.3 3.8 2.5		7
32 33 34 35 36 37 39 40	61 77 83 69 75 72 64 85 75	26	31 26 42 26 25 26 25 21	24 31 26 42 26 25 24 25 19	2 2 2	1	1	3		3	21 25 25 16 16 23 14 21	10000 10500 10500 9000 9500 8500	5.2 5.4 4.9 5.7 5.6 5.4 5.2 5.9 6.0	10	78 69 69 69 68 68 65	4.0	4 4 4	1 •••• 2 2 ••• 1 2
43 44 45 46 47 48 50 51	84 71 63 56 69 56 56 28 2	23 24 23 23 21 23 11	19 16 20 13 19 18 8	17 8	1	6 4 5 2 8 2 4 2	4 4 2 8 2 4 2		• • • • • • • • • • • • • • • • • • • •	1	19 22 19	8500 8500 9500 8500 8500 8000 10000	4.9 5.0 4.9 5.1 5.3 5.8 5.4		2	4.2 4.2		:::
53 54 55 56 57 58 59 60	56 67 82 97 114 95 75	18 24 27 37 43 34 20	16 15 23 27 36 36 22 16	16 15 23 27 36 22 13	3	11	2 7 4 6 4 11	1			2 20 20 20 20 20 20 20 20 20 20 20 20 20	9000 9500 9000 9000 9000 4 8500 5 6500 L 8500	4.9 4.9 4.9 5.1 4.9 5.1 4.8		3 6 6 7 4 7 4 1 1 3 3 5 8	7 4 4		2 2 2 1 1 3 4 2
63 64 65 66 67 68	37 28 85 53 58	12 29 22 22	12 8 27 16 1 15	12 8 27 16		2 5 4	2 2 5		• • •		1 2 1 1 3	1 10500 5 11500 9 11000 6 7500 8 8000	5 · 8 5 · 8 9 · 9 9 · 5 · 1	32	3 1 2 6 6 3 3	5 3.	7	
58~16 2 3 4 5 6 9	81 60 63 1 55 63 **63	23 16 16 19 15	23 16 15 17 17 13 18	23 16 15 17		2					1 1 1	1 17000 6 18000 5 16000 7 15500 7 1250 7 1850	5.5	3	2 2 1 1		•	
10 11 12 13 14 15 16	75 59 31 34 **94 **36	17 11 11 11 11 11 11 11 11 11 11 11 11 1	21 17 11 11 11 20 38 9	21 17 11 11 35							1 1	3300 7 3600 1 3600	7 · · · · · · · · · · · · · · · · · · ·	1 0 6 2 4	1 11	5 3.	6	

South Bend, Ind.

Table 2.—CHARACTERISTICS OF HOUSING UNITS, BY BLOCKS: 1960—Con.

20.700.20.000				All housing	ng units	by condit	ion and p	lumbing					Occi	pied hou	sing units			
				Sound				orating			Ow	ner occupi			iter occup	ied		1.01
Blocks within census tracts	Total popu- lation	Total	Total	With all plumbing facil-ities	Lack- ing some or all facil- ities	Total	With all plumb- ing facil- ities	Lack some facil With flush toilet	or all	Dilap- idated	Total	Average value (dollara)	Aver- age num- ber of rooms	Total	Average con- tract rent (dollars)	Average number of rooms	Occu- pied by non- white	or more per- sons per room
19 20 21 23 24 25 26 27	64 48 41 42 40 33 45 *180 143	16 14 13 13 11 14 52 47	16 14 13 14 13 11 14 50 47	16 14 13 14 13 11 14 50 47		2	2	0 0			16 13 12 14 12 11 14 45 43	24000 18500 28000 34000 16500 25000 25000 17000 23000 29000	3 188179338 6 65 65 55 6 67	1 5 3		5.0		1
29 31 32 33 34 35 36 38	65 47 145 46 37 55 46 16 110 78	16 14 16 9 21 12 4 36 25	16 14 16 9 21 12 35	16 14 41 16 9 21 12							15 13 39 14 9 19 12 •••	38000 32000 24000 32000 34000 34000 32000 22000	8.5 6.7 78.0 7.2 6.4 6.1	1 1 2 1 2		**** *** *** *** *** *** ***		1
39 40 42 43 45 46 47	154 203 137 40 19 128 118 212 107 39	49 51 45 14 7 30 30 30 36 36	49 51 45 14 7 30 50 50 36 18	49 51 44 14 7 30 29 62 36 18	1					4 4 4	46 50 45 14 7 30 30 58 33	19000 18500 19500 27000 27000 31000 32000 16000 16000	6.0 6.3 5.8 5.7 6.4 6.0 5.7	3		***		1 33
49 50 51 53 54 55	108 115 105 54 5 52 100	35 35 14 21 35 1	39 35 35 14 21 35	39 35 35 14 ••• 21 35		•••	•••	000 000 000 000 000	***		36 34 32 13 20 32	15000 17500 16000 13000 14000 15000	5.8 6.3 5.8 5.8 5.1 5.1	3 1 1 1 3	***	***	***	2
SB-17 2 5 7 10	*2688 47 15 22 15 133 2 3 77 86	1123 3460 14661 235 45	656 19 5 42 19 21	593 12 5 35 17 21	63 7	372 15 5 8 4 23 32 18	304 35 6 4 21	68 12 2 2 2 18		95 1 2 5 1	409 3 1 19	10000 11000 7000	6.0 6.6 6.1 5.0	589 27 5 8 7 42 	56 48 55 67 59 52	3.6 2.1 4.8 3.6 3.4 3.6 2.8 3.5	52	2
13 14 15 16 19 20 21	109 91 86 144 61 24 47 108 70	56 40 40 50 8 16 33 29 32	28 17 28 55 20 7 13 23 18	7 13 23	***	16 22 12 4 ••• 1 3 10 11	1 8 11	4 4 1 2 2	***	12	22 11 16 24 14 5 10 12 12	6000 5500 10000 12000 12500 9000 9000 8000 8000	5.5 5.6 5.8 6.5 6.2 6.2 6.7 5.8	26 23 21 32 6 3 5 19 12	58 55 55	3.7 3.2 3.5 3.9 6.3 4.4 4.4 4.3	2	1 4 2 3 1 3
23 24 25 26 27 28 30 31	74 79 **84 20 **33 52 **135	33 40 59 12 14 44 7	19 16 43 1 11 2 1	1	10	14 17 7 2 9 28 3	7 2 9 23	5 2		7 6 1 3 15 4	20 3	5000 6000		18 23 34 5 7 18 3	48 62 39 48 51	2.9 4.6 6.6 3.9	1 1 4 1	1 5 1 2 7 1
33 34 35 36 37	186 134 *292 25 40 109	67 51 113 8 20 43	53 35 89 8 14 24	85 8 14	4	13 13 24 6 18	24	2	•••	1 3	44	7000 6500	5.8		59 57 54	3.4	• • • • • • • • • • • • • • • • • • • •	11 1 1 3
SB-18 2 3 4 7 8 9	18	615 30 9 12 1 8 13 14 18	8 12 ••• 8 13	8 10 14 1	30 2 3	1	1			•••	1			13 14 18	51 57 77 55 66 41	1.0 3.4 4.5 2.4 1.8 1.1	1	27

Table 2.—CHARACTERISTICS OF HOUSING UNITS, BY BLOCKS: 1960—Con.

POLICE 1100	17-27-17-17-17	. 14		All housir	g units	by condit	ion and p	lumbing					Осси	pied hou	sing units			
Blocks				Sound			Deterio	orating			Ow	ner occupie	ed	Ren	ter occup	ed		1.01
within census tracts	Total popu- lation	Total	Total	With all plumb- ing facil- ities	Lack- ing some or all facil- ities	Total	With all plumb- ing facil- ities	Eack some facili With flush toilet	orall	Dilap- idated	Total	Average value (dollars)	Average number of rooms	Total	Average con- tract rent (dollars)	Average number of rooms	Occu- pied by non- white	or more per- sons per room
13 14 15 17 19 20 22 25	1 38 70 62 10 4 13 20 88 68	1 37 602 52 9 18 85 45	37 25 52 9 1 7 18 7	36 2 29 9 1 7 9	1 23 23 9	35 4 2 78 6	1 2 2 6	76	2		1 1 2		5.2	7 60 52 7 18 85	78 49 79 75	1.1 1.1 1.5 2.6 3.1 1.1 2.5	2	2
30 32 33 34 36 37 38 40 41	27 4 **51 38 2 44 10 67 **78 22	13 4 6 35 2 19 5 46 34 9	24 9	10 3 17 15 8	11 1 3 9 1	2 24 9 1 26 10	1 2 5 1 1	1 22 4 25 9	•••	1	2 1 2 5 4	17000	6.6	13 6 35 17 4 43 29 5	41 37 51 45 43	2.2 2.7 1.1 3.6 2.6 1.9 3.2	l	2 2 2
SB-19 2 3 5 6 9	*3385 8 49 139 **93 37 14 93 255	1473 2 22 63 30 12 8 38 95 47	17 47 21 7 7 7 34	1082 16 47 21 7 6 33 75	95	281 55 16 9 4 3	8 4	48 1 1 2		15 ••• ••• 1 1 1 2 2	574 10 19 18 6 7 14 51	22000 10500 8000 7000 8000 10500 8000	6.4 5.8 5.9 6.2 6.9		77 69 56 55	4.1 3.9 3.9 5.7 3.8 4.5	1 10	58 1 3 1
10 12 13 14 15 17 17	34 101 130 48 71 94 119 169 77 333	17 24 36 48 54 23	35 49 16 22 27 45 47 20	14 35 47 16 22 27 45 47 19		1 3 2 1 2 9 2 7 3	2 1 2 8 2 6 3	1		1	11 21 31 13 19 24 35 42 14	10000 10500 9500 9500 8500 6500	6.0 6.4 6.1 6.2 6.6 5.6	16	68 69 77 64 68 68 59	4 · 8 4 · 2 5 · 6 5 · 6 5 · 6	1	2
21 22 24 25 26 27 27 30	154 146 34 *73 18 10 14 99 119 **342	62 15 35 9 6 5 109 98 176	40 14 21 4 6 5 109 81 126	14 20 4 6 5 36 77 123	73	19 20 1 14 5	20 1 11 5	3		•••	4 8	14000	5.3	4 1 2 9	1 86 1 70 5 5 6 6 6 6 7 7 5 5 5 5	4.0 3.9 4.0 2.6 3.0 5.6 1.0		, 2
32··· 33··· 34···	*199 119	77	53	53		10 24	13	11			28	9500	6.5	4	3 5	3.1	3 1	9 5
SB-20 2 3 4 5 7 8	*3844 **98 81 77 93 116 147 92 91	57 47 39 39 48 45 33	57 47 38 38 46 39 20	50 42 38 37 41 34 18	7 5 1 5 5 2	1 1 1 1 1 1 1 1 1 1 1 1 1 1 1 1 1 1 1	1 1 2 3 10	3			10 10 2:	14500 5 14500 5 10500 1 11000 2 5500 5 11500	7.7 7.2 0 6.7 0 6.4 0 6.4	7 3 2 2 4 2 5 2 1 2	9 7: 5 6: 1 6: 0 6: 1 6: 9 4: 2 6:	2.1 2.1 3.1 4.1 7 3.1 4.1 7 4.1 4.1 7 4.1 4.1 4.1 4.1 4.1 4.1 4.1 4.1 4.1 4.1	79	1 1 1 1 7 2 4
10 11 12 13 15 16 17 18	109 57 113	37 30 28 23 28 28 28 27	37 25 3 19 3 24 3 12 4 14 5 22	36 29 16 21 24 12 14 20		10					2: 2: 3: 1: 1: 1: 2: 1: 5: 1:	B 9000 2 10500 1 7500 B 7500 9 9000 7 5000 9 5000	0 6.0 0 6.0 0 7.0 0 6.0 0 5.0 0 6.0	5 3 4 7 4 1 1 1 9	8977655698445	8 4. 9 3. 5. 1 3. 4. 4. 4. 4.	6 · · · · · · · · · · · · · · · · · · ·	7 ··· 2 2 3 4 4 7 0 ···
20 · · · · 21 · · · · 22 · · · · 23 · · · · 24 · · · · 25 · · · · 26 · · · · 27 · · · · 28 · · · · 29 · · · ·	***93 87 106 51 125 59	25 24 30 40 20 19	25 23 23 23 24 25 24 26 27	25 22 18 23 24		111111111111111111111111111111111111111	1 10 5 10 1 10 1 10 7		5		1 4 1 1 3 2 1 1 2	7 750 5 800 5 850 8 550 4 550 2 700	0 6. 0 7. 0 6. 0 5. 0 6. 0 5.	1 1 57 1 00 2 8 2 1 9 8 1	9 3 5 4 60 4 7 5 9 6	3 4. 2 6. 7 4. 2 3.	3 0 1 8 9 1 1 9	5 3

South Bend, Ind.

Table 2.—CHARACTERISTICS OF HOUSING UNITS, BY BLOCKS: 1960—Con.

				All housi	ng units	by condit	ion and p	dumbing	747-0-74-1-4	1011, 111			Occi	pied hou	sing units			ngter er dans
Blocks				Sound			Deteri	orating			Ov	ner occupi	ed	Rer	iter occup	ied		1,01
within census tracts	Total popu- lation	Total	Total	With all plumb- ing facil- ities	Lack- ing some or all facil- ities	Total	With all plumb- ing facil- ities	Lac some facil With flush toilet	or all	Dilap- idated	Total	Average value (dollars)	Aver- age num- ber of rooms	Total	Average con- tract rent (dollars)	Average number of rooms	Occu- pied by non- white	or more per- sons per room
30 31 32 34 35 36 37	91 **76 *83 67 81 19 162 108 123 **176	35 16 24 33 27 49 25 36	35 16 20 33 8 6 3 2 24 16	31 16 18 32 5 5 3 1 16	4 2 1 3 1	16 14 14 12 12 15	3 11 23 2 8 14	1 5 21 10 4		22	19 5 11 10 4 *** 9 8 22 29	6500 10500 9000 11500 5500 5500 6500	4.7 7.85 6.4 6.14 65.4 55.8	16 11 13 23 20 7 37 17 13	51 39 60 52 47 52 45 58 45	3.8 6.1 4.1 3.1 4.3 4.4 4.5 4.4 4.0 5.2	6 . 4 . 5 5 0 3 4 5 4 5 1 5 1 5 1 5 1 5 1 5 1 5 1 5 1 5	4 27 .5 .7 87 5
41 44 45	*158 74 44	43 26 12	17 24 5	9 15 4	8 9 1	26 2 7	10	16 2 6	•••	• • •	10 11 8	7000 9500 7500	5.9 6.0 6.8	31 13 4	43 49	4.6 5.2	39 16 9	11 3 1
SB-21 2 3 4 6 7 10 11	*4326 79 83 74 77 27 23 25 20 45	1282 28 28 27 7 11 6 7	1014 20 28 28 27 6 11 4 6	922 18 28 28 27 4 11 4 6	92 2 2	186	136	50	1 * 1 * 1 * 1 * 1 * 1 * 1 * 1 * 1 * 1 *	82	943 186 265 255 5 4 4 9	7000 8000 7500 8000 7500 10500	0.79 5.50 5.50 5.60 6.00 6.00 6.00 6.00 6.00	302 4 2 1 2 2 5 2 3	55 *** *** 56 ***	4.2 5.2	627 6 3 7 2 2 5 5	138
13 14 15 16 17 18 20 21	64 45 25 81 75 **61 195 99 **75	17 13 9 30 27 18 55 30 19	12 13 9 29 12 17 29 28 19	11 13 28 12 12 28 28	1 1 5 1	1 10 10 21 21	1 1 9 14 2	1 1 7	•••	5 5	9 12 8 26 20 13 37 25 15	5500 8000 7000 7500 6000 7000 6000 7000 9500	5.55.55.55.55.55.55.55.55.55.55.55.55.5	8 1 6 4 17 4	46	4.3	10 5 4 8 10 28 10 2	51.122822
23 24 25 26 27 28 29 30 31	54 44 64 80 112 94 80 166 148	18 17 15 128 26 29 24 15 15	18 15 15 19 20 27 19 48	17 15 15 18 25 25 18 45	1 5 1 2 1 1 3	2 2 5 7 3	2 1 5 6	1 			153 117 173 22 21 24 44	7000 6000 8500 7000 6000 7000 9000 7500 7500	0552094982 6666656566	3241546366	40 85	4.0 3.3 4.8 3.3	1 2 2 10 7 14 12 22 5	
33 34 35 36 37 38 40 41	71 29 101 133 83 44 26 8 5	22 129 33 17 9 7 4 3	8 7 21 26 5 5 6 · · · 7	77 213 23 4 5 6	3 1	10 5 6 4 1	8 1 5 3 4 1 1	2 4 1 2 3 3		2 4 6	15 6 24 21 9 6 6	6000 10500 7000 8000 7000 6000 5500	4.825577 6.5577 6.5555 6.5555 6.5555	7 5 4 12 8 2	55 31 62 56	4.62 5.5 4.8 	17 5 18 28 14 5 2	5 3 3 4 2 2 1
43 44 45 46 47 48 50 51	20 **38 26 9 49 63 92 *69 **51	6 11 7 4 14 26 22 23 16	3 10 4 6 10 15 16	3 6 2 6 10 14 15	1	3 2 1 2 9 3 6	3 1 2 4 2	1 1 1 5 1 2		1 1 2 2 3 6	6 7 4 6 11 18 15 14	5000 5500 7000 6000 5500 6500 6500	6.4 6.3 6.8 6.8 6.8 6.8 6.8 6.8 6.8 6.8 6.8 6.8	3 1 3 8 6 9	46 54	3.4 4.3 2.8 3.0	5 8 6 3 10 9 15 20	1 3 1 1 6 4
53 54 55 58 59 61 63 64	17 59 **74 67 37 3 51 54	4 10 12 15 11 1 11 15 24	8 11 13 10 	8 10 13 10 10 10	1 2 2	11 11 11 11 11 11 11 11 11 11 11 11 11	1 2 3	1 1 1 1 1 1 1 1 1 1 1 1 1 1 1 1 1 1 1 1		1	6 12 12 8 11 9	7500 6000 6000 5500 8000 6500 6500	5.0 5.5 5.5	33 22	56	4.7	5 8 14 9 5 14 20	32 52 52 33 4
66 67 68 72 74 75 76 78	99 **62 133 31 34 43 36 60 85 **62	27 14 38 9 7 8 9 25 29 18	244 366527073 90	203 304 52 74 33	4 1 6 2 16 4	2 3 2 6 5 13	2 2 5 9 5			2 9 10	18 12 30 6 4 4 7 7 9 16 5	7000 5500 6000 5500	5.9 6.3 6.5 6.1 5.7 5.8 6.6	11	54 ••• ••• 44 58 60	5.3	25 16 10	2

Table 2.—CHARACTERISTICS OF HOUSING UNITS, BY BLOCKS: 1960—Con.

				All housin	g units l	oy conditi	on and plu	ımbing					Occu	pied hou	sing units			*************************************
Blocks within	Total popu-			Sound With	Lack-		Deterio With	Lack some c		Dil	Ov	ner occupio	Aver-	Ren	ter occup	Aver-	Occu- pied	1.01 or more
census tracts	lation	Total	Tota!	all plumb- ing facil- ities	ing some or all facil- ities	Total	all plumb- ing facil- ities	facili With flush toilet		Dilap- idated	Total	Average value (dollars)	nge: num- ber of rooms	Total	con- tract rent (dollars)	age num- ber of rooms	by non- white	per- sons per room
81 82 83	82 17 18	29 4 6	25 • • • 6	20 •••	5	4 · • ·	3	1	•••	•••	15	7500	6.1	13	• • •	3,9	16	2
SB-22 2 3 5 6 7	*4197 52 92 86 122 104 104 109 87	1307 19 31 30 42 34 37 36 27	1037 14 23 26 36 27 31 21 24 27	947 13 20 22 31 21 21 21 24 25	90 1 3 4 5 6 10	234 5 8 4 6 7 6 8 3	197 5 7 2 5 4 5 8 3	36. 22. 1. 3. 1.	1	36 7	1018 12 23 24 26 23 24 19 21	7500 7500 8000	5.7 5.7 5.7 6.4 6.4 6.1 5.9 6.4	231 6 7 5 10 11 11 13 5	47 37 39 33 30 56	4.2 4.8 3.9 3.8 4.6 4.6 2.5 4.4 4.6 5.0	26	111 1 2 1 4 3 3 4
10 11 12 13 14 15 16 17	127 80 50 72 69 56 82 96 85	31 36 17 21 25 20 25 25 28 26	16 18 24 19 25 23	30 29 12 17 22 19 25 23 24	174122	1 1 1 1 1 2	1 1 1 1 1 1 1 1 1 1 1 1 1 1 1 1 1 1 1 1		•••	2		9000 6500 10500 8000 9500 10000 10000	4.9 4.7 4.9	8 17 4 3 4 4 3 4 4 4 4 4 4 4 4 4 4 4 4 4 4	38		1	5 1 2 1 2 4 2 5
20 21 22 23 24 25 27 28	68 68 108 **64 93 85 86 103 112	24 33 17 29 28 28 29	19 22 17 26 24 26 18	27	1 2 5 3 6 5 2	2 5 11 3 2 2 11 4	2 7 1 2 2 11 4	2	* * * * * * * * * * * * * * * * * * *	2	1 5 2 5 2 5 2 5 2 5 2 5 2 5 2 5 2 5 2 5	8 8000 7500 8 8000 6 7000 6 6500 7000 4 6500 7000	5.3 6.0 6.1 6.4 6.3 6.3		3	6.0		2 1 2 2 2 3 3 3
30 31 32 33 35 36 37 38	125 101 48 8 43 769 97 117	32 16 2 15 26 21 27 33	23 11 10 16 13 19	11 10 16 13 17 21	2 2		4 5 6 7 7 6	2 1 1 3 1			2 1 2 2	7000 65 7000 8 8000 7500 7000	5.5 5.5 6.0 6.5 5.2 6.3 5.9		6 4; B 3.	4.3		1 1 1 2 2
40 · · · 41 · · · 42 · · · · 43 · · · · 44 · · · · 45 · · · · 46 · · · · 47 · · · · 48 · · · · 49 · · · ·	75 66 68 77 81 82 83	2 2 2 2 2 2 2 2 2 2 2 2 2 2 2 2 2 2 2	14 17 18 18 18 18 18 18 18 18 18 18 18 18 18	12 17 19 16 19 16 17	1	24 44 66	9 4 1 2 3 6 7 5				1 2 1 2 2 1	9 8500 0 8000 7 9500 4 6500 2 1000	5.6 5.1 5.1 5.1 5.1 6 7 7 8 8 8 8 8 8 8 8 8 8 8 8 8 8 8 8 8		2	8 4.	0	1 · · · · · · · · · · · · · · · · · · ·
50 51 52 53	42	2 14	4 9		3 1		5 5		:		: 1		0 4.0	5	• • • •	: ::	: ::	• • • •
SB-23 2 3 4 5 7 8	8: 100 131 121 19' 6: 100	2 30 8 30 7 5 6 1:	1 20 4 30 0 20 1 50 3 1 3 2	20 21 31 32 33 34 35 36 41 11 11 11 11	3 2 3 3 3 3 3 3 3 3 3 3 3 3 3 3 3 3 3 3		1 1 1 1 1 1 1 1 1 1 1 1 1 1 1 1 1 1 1 1				• 1 • 2 • 2 • 3 • 3 • 4 • 5 • 6 • 7 • 7 • 8 • 8 • 9 • 1 • 1 • 1 • 1 • 1 • 1 • 1 • 1 • 1 • 1	3 650 700 00 700 600 77 650 1 600 8 700 11 1000 7 650	0 4. 0 4. 4. 0 4. 4. 0 4.	3 2 3 3 2 7 7	5 5 6 5 6 6 7 4 6 6 7	50 4	0 1 2 2 2 2 4 4 4 4 4	4 275 9 8 5 8 9 11 10 14 2 10 2 9 0 5
10 11 12 13 14 15 16 17	8 8 6 5 6 4 8	7 1 2 1 1 1 1 4 1 4 1 2 2 2	6 1 7 1 1 4 1 1	6 1 6 1 1 1 1 1 4 1 8 1	6		4 13 4 3 7 6		1		3 1	1	00 4 • 00 4 • 00 5 • 00 4 • 00	• • • • • • • • • • • • • • • • • • •	16 2	16 4. 15 4. 50 3.	8	16 6 9 7 7 15 6 17 2 11 1 1 1 1 1 1 1 1 1 1 1 1 1 1 1 1
20 · · · · 21 · · · · 22 · · · 23 · · · 24 · · · 25 · · · 26 · · · · 26 · · · · · · · · · ·	5 3	7 1 0 4 8 3 7 1	6 1 8 1 •• 3 9 1	5 1 6	3	2	1	2	2		1	7 700 7 650 7 650 14 800 12 700	00 5 00 5 00 5	3	5 1 10 3	58 4	7	11 5 12 3 8 1 16 4 1 1

South Bend, Ind.

Table 2.—CHARACTERISTICS OF HOUSING UNITS, BY BLOCKS: 1960—Con.

1	more and the second			All housin	g units	by condit	ion and pl	umbing					Occu	ipied hou	sing units			
				Sound			Deterio				()w	ner occupio	d	Ren	ter occup	ed		1.01
Blocks within census tracts	Total popu- lation	Total	Total	With all plumb- ing facil- ities	Lack- ing some or all facil- ities	Total	With all plumb- ing facil- ities	Lack some of facili With flush	or all ties No flush	Dilap- idated	Total	Average value (dollars)	Aver- age num- ber of rooms	Total	Average con- tract rent (dollars)	Aver- age num- ber of ruoms	Occu- pied by non- white	or more per- sons per room
27 28 29 30 31 33 34	112 *79 61 64 67 74 55 62 83	34 19 18 17 19 23 13 16 19	25 14 12 3 7 2 4 3 8 7	25 120 127 27 24 3 8 5	22 1	635 666 67 1156	5 225566843	toilet	toilet	3 2 1 8 6 15 2 2 6	26 15 13 15 15 11 11 12 12	6500 5000 5500 5500 5500 4000 5000 6500 4500	5.08 5.08 5.08 5.08 5.08 5.08 5.08 5.08	3 3 3 2 2 3 11 2 6 6	47	3.2 3.7 4.2	19 15 14 12 11 20 11 14 18	5 5 5 5 4 6 4 6 7 5
37 38 39 40 41 42 43	50 143 116 76 122 54 76 103	17 29 22 21 28 14 22 40	9 3 1 11 9 2 20 23 39	9 3 10 9 2 19	1 1 4	8 24 18 10 18 11 2	17 10 9 16 8 2	57 8 . 23	1	23	13 17 11 17 20 5 13 17	8000 8000 8000 5000 6000 5500 6000 7500	4.9 4.6 4.8 4.6 3.9 5.4 4.8 4.1	3 12 10 3 6 8 8 8	48 49 61 62	3.9 4.2 4.0 3.9 4.0 4.0	12 29 21 19 25 13 12 21 17	2 14 13 4 13 5 6 13
SB-24 2 4 5 6 7 8	*4092 66 56 41 69 76 69 69 82	1170 22 20 15 20 20 19 20 22 21	1134 22 20 15 19 17 17 18 20	1132 22 20 15 19 17 17 18 20	2	33 1 2 2 2		2		1	1037 22 15 14 16 17 17 18 20	9000 11000 10500 11000 9500 7000 7500 7000 8500	4.7 5.0 4.5 4.5 4.3 4.4 4.4 4.4	104	***	4.2	3	166 3 7 4 2 3
11 12 13 14 15 16 17 18	87 85 87 69 138 92 95 97 96	24 28 24 19 36 28 28 27 27	23 28 24 19 34 28 28 28	23 28 24 19 34 28 28 28		2	2	***			24 28 22 15 31 21 24 22	10000 10000 9500 9500 7500 7500	5.0 4.9 4.7 4.6 4.9 4.1 4.1 4.4	4 6 6 6 6 6 6 6 6 6 6 6 6 6 6 6 6 6 6 6	58	2.7		2222928675
21 22 23 24 25 26 28 29	111 73 74 74 91 86 176 108	27 22 27 25 27 28 49 27	27 20 26 24 27 24 49 26	27 20 26 24 26 24 49 26 23	1	2	4	1			26 22 24 22 26 20 49	10000 9000 9000 10000 8000 9000 11000 9500	4.6 4.7 4.8 4.7 4.4 5.3		69			212229475
31 32 33 34 35 36 37 38	70 178 185 181 209 86 72 123	54 56 56 22 20 34	48 54 55 56 22 20 33	56 22 20 33 18		1	1				52 2 10 3	9500 9500 9500 1 9500 1 10000 6 10000 2 10000	4.5 4.5 4.6 5.0 4.6 4.6 4.6	5 5 5 5 5 5 5 5 5 5 5 5 5 5 5 5 5 5 5 5		4 4 4 4 4 4 4		10 3 2 4 1
41 42 43 44	141 70	36	35 20	35 20				:::			1	B 8000	4+!	5	2	: ::		10
\$B-25 2 3 5 6 7	247 162 165 260 199 182 168	66 427 65 55 41	42 47 65 55 40 40	65 42 47 65 55 40							64 33 3	9000 9500 9500 9500 91000 91000 81250	4. 4. 4. 4. 4. 4. 4.	11254559		8 4.	3	18 12 8 13 10 17 6
10 12 13 14 15	133 166 88	2 34 3 42 3 27	21 34 2 41 7 27	21 34 41 27							1 3 4 4 2	1 1050 1 1100 0 1000 6 1000 5 1000	0 4. 0 4. 0 4.	4 6 4	2 2 2 1			10
SB-26 1 2 3	207	5	7 17	17	7	: ::	: ::	: ::	: ::	: ::	: 3	1 1200 6 1450 9 1300 8 1350	0 5	0	13	00 4	2	6

Table 2.—CHARACTERISTICS OF HOUSING UNITS, BY BLOCKS: 1960—Con.

	***************************************	Terror Colombia		All housin	g units l	y condit	ion and pl	lumbing	- <u> </u>				Occu	pied hou	sing units	- Jungaya - Astron		
				Sound			Deterio	orating			Ow	ner occupio	ed l	Ren	ter occup	ied		101
Blocks within census tracts	Total popu- lation	Total	Total	With all plumb-	Lack- ing some or all	Total	With all plumb-	Lack some facili	or all	Dilap- idated	Total	Average value	Aver- age num-	Total	Average con- tract	Aver- age num- ber	Occu- pied by non-	or more per- sons
				ing facil- ities	facil- ities		ing facil- ities	With flush toilet	No flush toilet			(dollars)	ber of rooms		rent (dollars)	of rooms	white	per room
5 6 7 8 9 10 12 13	131 84 75 148 150 103 78 55 169 176	40 26 20 42 36 27 17 15 50 40	40 26 20 42 36 27 17 15 50 40	40 26 20 42 36 27 17 15 50 40							37 20 17 40 33 26 16 13 44 39	17000 14500 14000 16000 15000 14000 15000 14000 13500	5.1 5.0 5.1 5.1 5.0 4.8 5.0 4.7 5.0	3 3 1 1 1 5	•••	•••		2 2 1 1 6 2 5 5 5 9
15 16 17 18 21 22 23 24	161 108 150 167 206 127 192 202 186 117	46 27 41 43 56 29 51 52 43	43	46 27 41 43 56 29 51 52 43 26				•••		•••	44 40 39 54 28 47 44 34	12500 11500 11500 11000 11500 12500 9500 10000 10000	4.8 4.8 5.8 5.8 4.7 4.7 4.7 4.7	2 3 1 4 1 2 7 9	76 77			1545778978
26 · · · · 27 · · · · 28 · · · · 29 · · · · 31 · · · · 32 · · · · 33 · · · · 35 · · · · 35 · · · ·	99 46 111 92 162 95 88 87 51	40 26 28 30 20	12 26 23 40 26 28 30	26 12 26 23 40 26 28 30 20				•••			24 10 21 19 36 25 27 29 19	10500 9500 9000 9500 9500 11500 12000	4.3 4.2 5.1 4.4 4.5 4.3 4.5 4.5 4.5	2 2 5 3 4 1 1	76	***		54 55 55 22
38 39	9			:::	•••	:::	:::		:::	:::			:::		t	:::	• • • • • • • • • • • • • • • • • • • •	:::
SB-27 2 3 4 5 6 7	121 25 48 34 67 66	67 39 16 15 9 24 17 39	57 32 16 13 9 19 17 24	50 27 8 11 9 19	3 8	161 8 7 2 5	3	2	•••		1 50 21 4 12 5 17	6500 6500 7500 75500 6000 6000	5.7 5.6 6.9 5.4 5.5 5.8	2	45 5 5 5 5 7 7 7 7 8 8 8 8 8 8 8 8 8 8 8	5.2	1 6	7 4 1 3 3
14 15 16 17 18 20 21 22	166 68 58 46 140 288 158	52 16 19 16 16 16 16 16 16 16 18 18 18 18 18 18 18 18 18 18 18 18 18	19 7 10 6 43 55 11 12 13	5 21 52 10	4 1 22 3 5 5	21 1 8 3 13 7 12	6 3 9 4	15		1	2 2 1 2 1 2 1 2 1 2 1 2 1 2 1 2 1 2 1 2	5000 4 5000 2 4500 5 6500 7 5000 4 5500	6.4 5.6 5.8 6.8 5.5 6.0	2. 3. 2. 1.	7 76 3 45 3 66	3-5 7 4-6 4-6 5 3-5 2 4-6 4 5	38 31 33 34 35 36 36 37 38 38 38 38 38 38 38 38 38 38 38 38 38	3 12 5 1 5 1 7
24 25 26 27 28 30 31 32	116 101 **82 121 59 44 296	35 32 21 40 20 40 20 40 84 84	33 32 1 17 2 34 1 19 3 16 4 72 5 55	24 26 16 28 19 13 58	9 6 1 6 3 14 4	6 1 1 1 1 1 1 1 1 1 1 1 1 1 1 1 1 1 1 1					2: 2: 3: 1: 1: 1: 1: 6: 4:	7 6500 5 5500 8 7000 0 6000 4 7500 1 7500 5 6000 7 6500	5.4 5.8 5.4 7.0 5.8 5.4 7.0 5.8		8 2 7 4 2 •• 8 5 4 •• 6 4	7 4 3 5 5 5 4 9 4	5	2
34 35 41 42 44 45 46	100 27 8: 8: 79	25 7 12 5 2 1 2 2 2 3 19	2 11 2 16 7 16 9 15	11 11 11 11 11 11 11 11 11 11 11 11 11	3 3 3 3 2 11		5	2			8 1 6 1	5 6500 6 7500	0 6.1	1	3 3 5 6 6 6 4 5 5	4. 4. 4. 9. 4. 3. 2.	1 1	: ::
SB-28 2 3 4 5 6 8 9	81 9 6 22 24 33 37	2 20 20 20 20 20 20 20 20 20 20 20 20 20	5 25 4 2 1 8 9 8 9 8	2 2 2 2 2 3 3 3 3 3 3 3 3 3 3 3 3 3 3 3				2			1	6 850 750 750 7 600 8 800 5 900 7 900 8 700	0 5.0 0 5.0 0 5.0 0 5.0 0 5.0 0 6.0	4 5	2	0 4.	6	
36 37 39 40	2	4 : 3 1:	2 1	i i		••	: ::	:	i ::	: ::	: "	1	0 4.	8	4		: ::	:

South Bend, Ind.

Table 2.—CHARACTERISTICS OF HOUSING UNITS, BY BLOCKS: 1960—Con.

			т <u></u>		ng units	by condi	tion and p	olumbing		F			Occi	upied hou	eing units			
Blocks within census tracts	Total popu- lation	Total	Total	With all plumbing facilities	Lack- ing some or all facil- ities	Total	With all plumbing facilities	Lac some facil With flush toilet		Dilap- idated	Ov Total	Average value (dollars)	Average number of rooms	Rer Total	Average contract rent (dollars)	Average number of rooms	Occupied by non-white	1.01 or more per- sons per room
41 42 43 45 46 47 48 49	65 10 33 62 36 46 58 80 96	20 4 8 22 9 13 18 23 28 20	18 16 8 13 16 23 27 20	18 8 16 8 13 16 23 26		2 2	6 1 2				17 8 16 8 13 15 20 24	8500 7000 6500 10000 8000 7500 8500	9 ·87455558	2 4			1 1	2 • 22 42 545 4
51 52 53 54 56 57 58 59	57 95 74 72 41 28 89 62 40 67	18 29 21 22 14 13 27 27 15 23	18 27 20 22 13 11 19 24 12	18 26 19 22 13 10 19 24 11	1 1 1 1	2 1 2 8 2 3 3	. 21.128233			1	17 29 21 19 14 10 17 10	9000 9500 9000 11500 6500 7000 8000 7500 8000	4455555555	1 3 7 13 3 5	60 53	4.9 3.8		2 1 2 2 1 2
61 62 63 64 65 67 68 69	71 92 140 31 22 21 24 47 53	28 31 35 7 6 7 8 13 14 5	26 31 35 5 6 5 7 13 14	25 31 35 5 6 7 13 14 3	1	2 2 1	2 1	1			24 27 34 5 6 5 7 12	9000 9500 10000 6500 10000 7000 6500 8000 9000	5.3 5.1 4.8 5.4 4.7 4.4 4.9 4.2 4.7	4 3 1 2 2 1 1 1			2	1 1 8 2 2 2 1 4 2 2
71 72 73 74 75 76 78 79	9 29 14 7 6 2 6 7 25	3 8 4 2 1 1 2 3 6	7	7				0 0 0 0 0 0 0 0 0 0 0 0 0 0 0 0 0 0 0			6	13000	4.5 	2		***		2
81 82 83 85 86 92 93	17 22 16 15 14 4 13	85 65 4 14 3	8355	5	2	2	1	0 0 0 0 0 0 0 0 0 0 0 0 0 0 0 0 0 0	* * * * * * * * * * * * * * * * * * *	***	3535	7000	4.6 4.6	2		***	•••	1
SB-29 3 4 5 6 7 9	*4976 6 53 31 71 62 39 76 92 110	1797 20 8 26 20 12 27 26 31	1441 18 8 25 14 12 27 23 23	1225 7 13 6 12 20 21	216 6 1 12 8	324 1 6 	226	97		32	852 11 8 15 7 4 15 12	5000 5500 6000 5500 6000 5000 6000	0 * 5 9 0 4 * 5 N 8 8 8 8 8 8 8 8 8 8 8 8 8 8 8 8 8 8	799 6 7 10 8 12 12 15	55 51 49 57 56 51 51	3.9 4.5 4.1 3.6 4.5 5.1 4.5 4.3	253 3 4 6 8 9 12	175 2 1 2 7 3 1 6
11 12 13 14 15 16 17 18 19	166 231 57 24 47 185 **78 147 205	53 69 30 11 21 56 17 61 75	34 53 25 4 5 14 16 48 58	28 46 23 4 12 12 32 43 54	6 7 2 2 1 2 4 16 15	15 13 5 7 15 34 1 13 17	7 5 4 14 26 1 5 6	8 8 7 7 *** 8	1	1 8	17 27 4 12 17 10 13 34 28	6500 7000 11000 6500	6.0 6.7 6.7 6.7 6.5 6.7	27 36 28 7 8 35 7 43 40 35	44 50 51 50 45 58 58 49 49	4.6 3.6 3.1 2.7 4.1 4.1 4.4 4.2 3.2 4.2	19 24 4 6 8 27 6 3 12	7 16 2 1 11 3 6 7
21 22 23 24 25 26 27 28 29	115 117 67 115 143 73 54 92 7	38 24 27 47 44 28 21 36 9	18 15 21 19 26 21 13 29	16 14 21 18 24 19 13 25	2 1 2 2 4	18 8 6 26 18 6 8 7	11 5 4 17 17 3 5 6	7 3 2 9 1 3 3 1		2 1 2 1	10 14 13 10 21 17 14 24	5500 6500 8000 6500 6500 6000 5500 7000	5.000076 6.005 5.77 5.4	22 9 11 30 22 9 10	54 52 53 56 52 54 57	4.2 5.4 3.9 3.7 4.1 4.3 3.6	5 12 6 8 1 7 1 2	7 8 5 8 2 1 1
31 32 33 34 35 36 37	41 66 99 **83 108 43 193 89	13 22 45 34 45 17 75	11 20 38 31 40 16 72 40	11 20 35 26 34 13 58 28	5 6 3 14 12	2 1 7 3 5 1 3 5	2 1 5 3 3 1 2	2 2	•••	1	9 18 15 13 14 10 35 20	10500 9000 8500 8000 7000 6500 7000	5.7 13.29 5.50 5.50 5.50 5.50 5.50 5.50 5.50 5.5	4 3 25 15 26 5 33	58 54 58 57 56 60	3.4 4.1 4.0 4.4 3.8	1 9	1 2 3 1 2 2

Table 2.—CHARACTERISTICS OF HOUSING UNITS, BY BLOCKS: 1960—Con.

				All housin	g units	by condit	ion and p	lumbing					Occu	pied hou	sing units			
DII.				Sound			Deterio	orating			Ow	ner occupi	ed	Ren	ter occup	ed		1.01
Blocks within census tracts	Total popu- lation	Total	Total	With all plumb- ing	Lack- ing some or all	Total	With all plumb- ing	Lack some facil	or all	Dilap- idated	Total	Average value (dollars)	Aver- age num- ber	Total	Average con- tract rent	Aver- age num- ber	Occu- pied by non-	or more per- sons
				facil- ities	facil- ities		facil- ities	flush toilet	flush toilet			(donara)	of rooms		(dollars)	of rooms	white	room
39 40 41	110 103 33	54 37 10	38 37 10	23 24 10	15 13	15	10	5	•••	1	17 9 4	7500	5.4 5.3	28 25 6	55 56 58	3•3 2•8 4•3 4•0	1 1 5	6 11 1 7
42 43 45	*126 8 63	33 1 26	16 ••• 24	16 23	1	15 ••• 2	13		•••		15 ••• 14	7000	6.5	16	53 55	4.0 4.8	11 ••• 2	2
47	58 40	26 23	21 18	11 15	10 3	4 5	4 5		***	1	11	9500 7500	5•7 6•6	15 10	61 61	2•1 3•6	1	1
48	106 59 53	39 27 23	37 26 23	37 24 21	2	1	1	•••	•••		18 16	8500 9000 10500	6.3 5.4 5.6	19 10 8	61 62 71	4.2 3.6 5.5	•••	•••
51 52	70 89	30 31	30 31	27 31	3	• • •		• • •		•••	21 22	9500 11000	5.4 6.1	7 9 5	53 60	3.7	***	1 3
53 54 55	85 110 92	30 34 31	27 29 31	27 29 31	• • • • • • • • • • • • • • • • • • • •	5	5			•••	22 25 23	11000 11000 9500	6.0 6.2 5.3	5 8 8	71 62 77	5.0 3.8 4.8	***	"i
56 57	72 66	29 28 24	28 28	28 28	•••	1	1	•••	:::	•••	23 22	10000 9500	5.7 5.5	5 4	:::	4.6		
58	73 B	3	22	22	***			:::	:::	•••	20	8500	5.5		:::	***	***	
61	73 82	20 31		18 25	3	2	2 2	•••	:::	· · · i	16 17	8500 8500	5•4 5•6	11	73	4.1	:::	3
SB-30	*3908 70	1376 27	1011 27	980 27	31	307	287	20	:::	58	959 14	9000 8500	5.7 5.5	359 13	62 53		6	- 65 1
2 3	**27 96 99	4 27 37	27 37	26 36	1		• • • • • • • • • • • • • • • • • • • •				24 28	8500 9000	5.5	3		4.5	***	3
5 7 8	78 90 75	32 26 27	32 26 27	28 26	4	***	:::	:::	:::	:::	22 20	9000 8500	5.5 5.9	9	56	4+1 3+8	:::	2
9	66 87	26 34	26 33	27 23 33	3	:::	1			• • •	21 17 18	9500 9500 8500	6.0	9	62	3.0		•••
11 12 13	89 76 124	32 28 48	28 27 12	24 26	4	4	1	4	:::		17	8500 7500		13	59 79	5.0		4
14	89 61	33 31	11 7	12 9 7	2	17 12 20	16 10 19	1 2 1		19 10 4	18 23 15	7500 7000 8500	5.5	26 8 12	61	4.9		3
16 17 18	79 75 3 7	33 27 9	16 10 5	16 10	***	17 12	17 12	:::		5	18 10	8500 8000	6.4 5.6	15 16	60 70	3.7		3
20	25 36	14	10	10	:::	2 5 3		2		2 1	5 2 10	7000	5.4	7	44	4.6		i
22	79 95	26 30		10	:::	14 17	14 15	2	:::		18	8000 7500	6.1		54			. 2
24 25 26	81 41 86	21 15 34				14 3		1			17 10 20	6000 6500 7000	6.4	5	59			• • • •
27	93 44	31 16	15	31 15		''1		:::	• • •		20 13	7000 8000	5.5 5.3	8 2	64			5
29 30 31	25 101 131	30 30	12	1 11	i i	14			***	4	26 28	8000	6.0	3				2
32 33 34	46 51 84	17 16 30	13	13			3	•••	• • •		14 15 18	11500	5.7	1		• • •		• • • •
35 36	43 98	12 32	20	9 20	:::	12	12		•••	• • • •	31	10500	5.6	1	2	• • •	• • •	3
37 38 39	120 102 62	33 34 23	33	33		15	1	•••	•••		30 27 19	11500	5 • 5		77	4.5	1	ւ 1
40	58 53	25 22	23	23		2	2	• • •	• • •	• • • •	18	7500	5.7	' 4		***	• • •	. 3
42 43 44	79 60 48		16	16			10	• • •		• • •	17	9000	5.6	· 9	9 48	3 3.8	3	• • • •
45 46	79 16	34 5	23	23 5	***	8	8		•••	. 3	15	7500	6.1	. 12	2 67	7 4.4	:	: ::
49 50 51	49 27	22	10				10		•••		1 9	8000	6.1	10		4.0	٠,	• • • •
52 53	50 61	17	6	6	• • •	11	9	2	• • •	• • •	14	7000	5.9) :	3	• • • •		•
54 55	46 82	25	17	17		7	7		•••	. :	. 21	7500	5.3	5 4	• • •	• • • •		•
56 57 58	65 74 99	34	24 33	22	2		•••		• • •	• • • •	20	9500	5.6	5 4	4	• • • •	• • • •	• -
59 60	98 59 42	2.3	18	32 17		1 5	3	2	:::		32	11500	5.5	5	1		: ::	
61 SB-31	*4961								-						2 6			
1	19 118	11 45	10 38	10 36	2	1 7		:::				9500	6.3	1	7 8'	7 3.3	3	•

South Bend, Ind.

Table 2.—CHARACTERISTICS OF HOUSING UNITS, BY BLOCKS: 1960—Con.

		And the second second second second		All housi	ng units	by condit	ion and p	lumbing					Осеч	pied hou	sing units			
EN I	:			Sound			Deteri	orating	~		Ov	mer occupi	ed	Ren	ter occup	ied	-	LNI
Blocks within census tracts	Total popu- lation	Total	Total	With all plumb- ing facil- ities	Lack- ing some or all facil- ities	Total	With all plumbing facil-ities	Lac some facil With flush toilet	or all	Dilap- idated	Total	Average value (dollars)	Average number of rooms	, Total	Average con- tract rent (dollars)	Aver- age num- ber of rooms	Occu- pied by non- white	or more per- sons per room
5 6 7 8 10 11 12 13	79 185 67 70 93 55 148 66 63 76	30 62 22 26 27 58 21 16 21	17 55 10 10 22 21 30 7 13	17 54 10 10 22 19 29 7	2	13 10 9 4 67 11 27 12 5	12 5 10 3 6 22 11 25	1		223	14 48 13 13 23 15 40 14 13 18	9000 9500 8000 7500 10000 7000 7000 7500	1527827686 6555565555	15 13 97 30 15 5 3	91 66 123 65 109 52 49	4.83 4.83 3.760	* * * * * * * * * * * * * * * * * * *	312212
15 17 18 19 20 21 22 23	55 **61 93 69 37 50 95 69 21	16 17 27 26 18 15 28 22 8	13 17 27 22 12 15 27 19 8	137 127 222 125 126 19 10	1	3 4 6	3 4 4 1 3		2		16 16 17 15 13 13 21 19 8	9500 9500 9500 7000 6500 8000 7000 6500 8000 7500	5.1 5.42 5.49 5.49 4.99 4.97 4.55 4.65	10 7 1 2 5	68 58 74	5.1		1 4 1 2 4 2
25 26 27 28 30 31 32 34	54 68 58 57 61 59 44 54	20 21 14 10 20 20 16 15 16 26	20 19 14 10 19 18 16 12 16	20 18 14 10 19 18 16 12 16	1		2		4 · · · · · · · · · · · · · · · · · · ·		18 20 13 8 19 18 12 13 12 23	8500 7500 9000 9500 10500 8500 10500 8500	7.179.10.78.70 455.45555555	1 1 2 1 2 4 2 4 3			1 0 0 1 0 0 1 0 0 1 0 0 1 0 0 1 0 0 1 0 0 1 0 0	1 2 1 2 2 1
36 37 38 40 42 43 45	29 88 57 125 72 72 67 30 28	8 27 25 43 24 26 23 10 11 24	7 26 22 39 24 22 17 9 11	7 26 22 38 24 22 17 11 21	1	1124	11223	1	*** *** *** *** *** ***	1	6 22 20 33 19 23 18 7 9	11000 11000 9500 10500 12500 8000 9500 10000 8600 7600	5.000000000000000000000000000000000000	25495 • 4224	77	4.8 3.1 5.8		1112
46 47 48 49 50 51 52 53 54	39 **82 88 70 83 49 107 24 58	19 24 26 27 26 19 31 16 24	17 24 26 27 25 18 30 8 16 22	17 23 26 27 25 18 30 8 16 22	1	2 1 1 	2				16 23 23 26 24 17 27 8 14 21	8000 8500 8500 9500 10000 10000 8500 9000 9000	11505 45.55 45.55 45.45 44.54	2 1 3 1 2 1 3 2 2 2 2 2 2 2 2 2 2 2 2 2				1 3 2 1 1
56 57 58 59 60 62 63 64	68 120 100 68 45 51 39 58 63	24 39 42 26 17 21 16 14 23 18	21 35 36 21 15 14 13 21 16	21 34 36 21 15 19 14 13 22 16	1	24581818	2 4 4 2 1 2 1 1	1	* * * * * * * * * * * * * * * * * * *	1 3 1	18 29 32 25 14 20 13 20	9000 9500 8000 8500	5.745 5.45 4.514 4.67 4.67 4.67	5 10 8 3 2 1 2		3.6		1 1 1 5
66 67 68 69 71 72 73 74	66 83 50 70 44 83 55 52 49 23	25 27 17 26 16 25 13 14 20	25 27 17 26 16 22 12 14 19 8	25 27 17 26 16 22 12 14 19 8		3 1 1 2	3 1				25 16 25 15 22 11 12 19	10500 11500 13500 7500 10500 11500 12000	5.0 4.7 4.3 5.0 4.8 5.1 5.2 5.1	1 1 1 1 3 2 2 2 1 2				1 3
76 77	56 96	24 41	18 33	18 33	:::	3 7	3 7	***	***	3			5.3 5.3	3 17	60	4.1	:::	1
SB-32 1 2 3 4 5 6 7 8	*5472 99 81 93 40 21 18 41 72 86	1555 22 25 27 9 6 7 15 20	1551 22 24 27 9 6 7 15 20 30	1550 22 24 27 9 6 7 15 20 30		3	3			1	1430 21 22 24 9 6 3 13 20 29	13000 13000 14500 18000 18000 13500 14500	5.0 5.4 5.8 5.8 5.9 5.0 9	2 2	***	5.3		51 2 3 1 2
10	101 71 45	33 25 15	33 25 15	33 25 15	•••	• • •	:::		•••		30 22 15	19500	5.8 5.5 5.7	2	• • • •	***	:::	***

Table 2.—CHARACTERISTICS OF HOUSING UNITS, BY BLOCKS: 1960—Con.

T		promote state .		All housin	g units l	oy conditi	on and pl	umbing			20-20		Occu	pied hou	sing units			
Blocks	_			Sound			Deterio				Ov	ner occupi	ed	Ren	ter occupi	ed		1.01
within census tracts	Total popu- lation	Total	Total	With all plumb- ing facil- ities	Lack- ing some or all facil- ities	Total	With all plumb- ing facil- ities	Lack some of facili With flush toilet	or äll	Dilap- idated	Total	Average value (dollars)	Average number of rooms	Total	Average con- tract rent (dollars)	Average number of rooms	Occu- pied by non- white	or more per- sons per room
13 14 15 17 18 19 20	62 43 24 33 51 66 18 92 137	19 14 11 9 14 18 4 26 38 26	19 14 11 9 14 18 26 38 26	19 14 11 9 14 18 26							18 14 11 7 14 18 21 34	13000 13000 21000 28000 19500 30000 17500 15000	5.45 6.08 6.6 5.5 5.4 5.6	1 2 2 4 4 3	•••		•••	2 3 2
23 24 25 26 27 29 30 31	185 54 58 159 70 171 46 45 22	49 16 15 42 22 44 13 11 6	14 42 22 44 13	22 44 13 11 6	1	1	1				22 44 13	14500 16500 17500 22000 39000 35000 34000	5.7 7.0 7.0 6.0 8.0	1			•••	2
33 34 35 36 37 38 40 41	17 33 27 11 23 38 20	88 8 2 5 12	10 8 8 5 12	10 8 8 8							1	33000 40000 32000 42000 5 42000 5 39000	7.1 7.9 7.6 10.2 7.8 7.7			***		***
43 44 45 46 47 49 50 51	113 61 *64 86 52 47 34	35 19 19 20 15 22	35 19 19 20 15 22 11 32	35 19 19 20 15 22 21 21 32							3: 1: 2: 1: 1: 2:	5 18500 5 16500 8 20000 5 22000 5 21000 2 22000 9 24000	5.6 5.3 6.0 6.3 6.1 6.2 6.4 6.4		2			1
53 54 55 56 57 58 60 61	*122 *122 67 11 38 50 48	25 12 18 18 18 18 18 18 18 18 18 18 18 18 18	3 18 3 18 3 18 3 18 3 18 3 18 3 18 3 18	3 13 29 3 16 9 16 9 10 10 11							1 2 1 1 1	2 2800 8 3800 8 4200 • 3000 0 3700 4 2600 5 2900	0 6.3 7.4 0 8.8 0 6.4 0 6.4	3 4 2 1	1			
63 64 65 66 67 68 70 71	7 36 17: 96 10: 10: 12:	7 2 1 5 5 5 5 5 5 5 5 5 5 5 5 5 7 5 7 5 7	2 2 1 5 5 5 3 5 9 4 3 3 3 3 3 3	20 21 41 54 55 55 57 57 58 58 59 59 59 59 50 50 50 50 50 50 50 50 50 50 50 50 50	3						22 23 44	1 3200 8 3200 0 3600 4 1400 6 1550 5 1500 5 1450 6 1400 8 1300	0 7. 0 5. 0 5. 0 5. 0 5. 0 5.	1 1	2			1
73 74 75 76 77 78 80	11° 12° 50°	2 3 3 3 3 1 5	4 2 3 4 3 1 8 1 5 · ·	4 2/ 2 3/ 4 3/ 5 1/ 8 1	3						3	1300 1350 1350 1350 1350 1350 1350 1350	0 5. 0 5. 0 4. 0 5.	1 0 0 8	• •			1
SB-33 2 3 4 5 6 7 8	. 4 10 7 8 7 6 4 5	7 1 9 3 0 2 7 2 1 2 1 2 6 1	3 1 4 3 2 2 9 2 3 2 2 2 7 1	1 1 3 2 2 8 2 1 2	1 3 2 8 0 1 5	1 2	2 1	2 1 2 1				54 1250 128 1200 22 1450 28 1450 19 1150 115 1250 115 1250 115 1150	00 5 00 6 00 6 00 5 00 5	7 4 0	2 5 1 3	4	8	50
11 12 13 14 15 16 17	6 9 9 8 5 7	4 2 2 3 1 2 9 3 7 1 6 1	1 1 2 2 4 2 1 2 9 1 7 1		7 9 4 8	:	3	3			• • • • • • • • • • • • • • • • • • • •	19 1150 19 1050 30 1200 23 1355 31 105 31 105 117 125 16 135 30 115	00 5 00 5 00 5 00 5 00 5	2	2			

South Bend, Ind.

Table 2.—CHARACTERISTICS OF HOUSING UNITS, BY BLOCKS: 1960—Con.

			The state of the same and the s	All housi	ng units	by condit	ion and p	lumbing				North Control of the	Оссі	ipied hou	sing unita			
Blocks				Sound			Deteri	orating			Ov	ner occupi	ed	Ren	iter occup	ied		1.01
within census tracts	Total popu- lation	Total	Total	With all plumb- ing facil- ities	Lack- ing some or all facil- itics	Total	With all plumb- ing facil- ities	Lac some facil With flush toilet		Dilap- idated	Total	Average value (dollars)	Aver- age num- ber of rooms	Total	Average con- tract rent (dollars)	Average number of rooms	Occu- pied by non- white	or more per- sons per room
19 20 21 23 24 25 26 27	36 70 34 50 67 64 12 44 61 59	14 23 16 16 25 19 6 16 22 20	12 15 16 23 17 14 22 17	12 22 15 16 23 17 2 14 22 17	•••	211.2241.3	2 1 1 1 2 1 4 1 1 3	1		1	12 21 12 13 20 15 3 8 14 18	11500 11500 9000 12000 11000 9000 8500 10500 9500	544555 · 455	1232541782	71 68	3.4 3.4 4.1 4.8		2 2 1 1
29 30 31 32 34 36 37	52 47 78 23 89 51 32 89 22 83	20 16 28 8 31 17 10 30 7 26	19 15 28 28 16 8 24 7 26	19 15 28 28 16 8 24 7 26	•••	2 1 2 6	2 1 2 6	0 0 0 0 0 0 0 0 0 0 0 0 0 0 0 0 0 0 0	***	1	16 16 27 8 28 15 10 27 7 23	9000 9500 11000 13500 11500 16500 18000 11500 19500	8856771495 4445556555	3 2 3		***		2
39 40 41 42 43 45 46 47	43 57 65 50 33 42 44 62 72	15 19 21 20 13 17 17 22 22	15 19 20 17 12 16 17 19 22	15 19 20 17 8 16 17 19 20	4	3	1 3 1 	*** *** *** *** *** *** ***	*** *** *** *** *** *** ***	1	15 19 21 13 8 11 13 20 20	15000 9000 10500 9000 6000 10500 9000 11500	5554465455	75 32 22 21	63 67	3.7	***	1 1 1
49 50 52 53 54 55 56 57	47 47 91 7 43 89 53 81 44 45	15 14 25 2 14 26 20 23 16	15 14 23 14 26 20 23 15	15 14 23 14 26 20 23 15		2	2			•••	15 14 24 14 25 20 23 15	19500 18500 11500 22000 16500 19000 17000 10500 8000	5555 · · · · · · · · · · · · · · · · ·	1	58	4+3		1 1
59 60 61 65 67 68 69 70	72 52 32 37 41 54 64 80 66 83	22 19 9 12 16 17 21 23 19	21 19 5 12 15 17 19 23	21 18 5 12 15 17 19 23 19 26	1	1 2	1 2 1	**** *** *** *** *** ***			18 16 10 10 17 18 23 19	11500 10500 6000 12500 8500 10500 11000 16500 21000	5.185.61 4.5.61 4.5.5.4.5.5 4.5.5 4.5.5	4 3 2 5	62	4.6		1 1 1 2
72	27	9	8	8	•••	1	1	•••	•••	,,,	8	26000	6.0	1	•••	•••	•••	•••
58-34 2 3 4 5 6 7 8	*4636 37 73 102 57 59 115 84 97 63	1469 12 26 31 15 16 36 23 29 21	1136 2 11 8 1 4 16 7 13 18	1114 2 11 8 14 14 7 13	22	298 9 15 20 12 7 15 16 16	266 9 14 19 10 6 12 16 16	32		35 1 3 2 5 5	1166 10 20 22 10 7 23 13 20	8000 4500 6000 5500 7500 7500 8000 7000 9500	5.6 5.6 6.2 6.0 7.3 6.1 6.2 5.6	262 2 5 9 4 8 13 10 7 5	53 52 53 62 49 52 53	4.1 5.0 4.2 3.0 3.5 4.0 4.4	122 4 3 13 9 15 18 11 2	133 1 2 5 4 5 4 5 1
11 12 13 14 15 16 17 20	58 55 46 52 76 84 53 94 89	24 19 21 17 26 31 22 27 27	12 14 6 9 11 13 4 15 18 42	11 14 6 9 10 13 4 15 18 39	1	12 5 15 16 18 12 5	12 5 11 7 13 13 13 10 4	4 1 2 3 5 2		2	13 15 13 15 20 20 11 14 18 34	6500 7500 6000 5500 6500 6500 7000 7000	5.6 6.4 6.7 6.13 5.8 6.3 5.9	8 4 4 1 6 11 11 12 7 6	52 45 51 58	4.3 4.7 3.7 3.3 3.8 4.4 4.0	1 6 10 1 11 5	2 2 7 4 3
22 23 24 25 27 28 29 30	123 146 **108 89 **6 30 95 79	43 40 29 26 8 27 25 4	40 32 25 24 8 27 22	37 31 25 24 8 26 22	1	38 22 2	38 22 2			2	35 35 24 21 7 25 20	7000 7500 8000 8000 10500 9500	6.0 5.9 5.9 6.0 5.1 6.9 7.3	8 5 3 4 •••• 2 5	59	2.9	•••	2 4 1 1 3 2
32 33 34 36	60 32 11 54	22 12 4 21	19 12 •••	19 12 19	•••	3	1	2	***		19 12 18	8000 8000 9000	6.3 5.3 5.4	3		:::	•••	1 1

Table 2.—CHARACTERISTICS OF HOUSING UNITS, BY BLOCKS: 1960—Con.

				All housin	g units	by condit	ion and p	lumbing	-				Occu	pied hou	sing units			
	Ì			Sound			Deterie	orating			Ow	ner occupio	ed	Ren	ter occupi	ed		1.01
Blocks within census tracts	Total popu- lation	Total	Total	With all plumb- ing	Lack- ing some or all	Total	With all plumb- ing	Lack some facil	or all ities	Dilap- idated	Total	Average value	Aver- age num- ber	Total	Average con- tract	Aver- age num- ber	Occu- pied by non-	1.01 or more per- sons
				facil- ities	facil- ities		facil- ities	With flush toilet	No flush toilet			(dollars)	of rooms		rent (dollars)	of rooms	white	per room
37 38 39 40 41 42 43 45	39 105 42 101 73 25 40 95 95	10 28 14 34 22 93 34 34 23	9 28 14 26 16 83 134 34 34	9 28 14 26 16 13 30 32	4	7 5 1	1 7 5 1		•••	1	8 26 13 27 18 9 11 29 33	11500 9500 8000 8000 8000 8000 7500 8500	4.9 4.1 5.6 5.9 5.1 4.8 5.0 6.1	2 2 1 5 3 1 5		4.0	1 4 6 1 4 6 1 4 6 1 4 6 1 6 6 1 6 6 1 7 7 8	2 7 3 1 1 4 2
47 48 49 50 52 54 55	36 *176 48 99 86 90 93 93 74	15 56 15 29 23 29 20 29 23	15 49 13 24 22 29 20 27 20 29	23 21 29 30 27 20	1 1 1 1 	7 25 1 2	5 2 4 1	1		3	11 33 11 20 27 28 25 20 26	8500 7000 5500 8000 8000 9000 8500 7500	55.03.07.01.75 55.755.455.5555555555555555555555555	3 20 3 7 2 1 2 3	52	4.0	1	5 4 3 1 3
57*** 58** 59** 60** 62** 63** 64** 65** 66**	50 53 36 20 54 68 96 87 48	16 15 12 6 13 19 27 26 16	16	12 10 4 13 15 24 26		1 3 2 2 3	1 3 2 2 3			1	14 15 9 6 13 18 26 24 16	14500 14500 8500 9000 9000	5.4 4.9 4.8 4.3 5.0 5.1 4.8 5.0 4.4	3		4.2	3	1 3 2 3 3 2 2 2
68 70 71 72 73	18 15 15 11 60	6 5 4 4 15	5	5	:::	•••	•••	***	•••	•••	14	8500	:::	•••		***	•••	2
10	48 7 99	1229 1 33 200 23 18 1 34	26 50 23 18	26 50 23 18	3	7 150	7 150	111			26 51 23 16	12500 10000 17000 15000	5.0 4.7 5.0 5.6	145	5 48	4-7	* * * * * * * * * * * * * * * * * * *	2 31 2
11 12 13 15 16 17 18	79 85	11 19 21 23 27 27	12 11 19 21 23 27 27	11 19 20 23 26 26 167	1 1 1 2						2	11500 11000 21000 18000 19500 5 19500 6 14000	4.7 6.5 5.3 5.0 5.0 5.0 4.9	14	1			1 2 1 3 38
21 23 24 25 26 27 28 29	106 145 101 115 82	35 36 36 32 45 33 36	35 36 36 38 45 30 36 36 36 36 36 36 36 36 36 36 36 36 36	35 39 36 32 45 33 36 31							3 3 3 2 3 2	11000 10500 11000 2 •• 7 10500 9 11500 8 12500	4.9 9.0 5.1 4.7 9.0 4.7 9.0 9.0 9.0 9.0 9.0 9.0 9.0 9.0 9.0 9.0	2	2 2 9 6 7 8 4 3	5 3.4	9	2 4 2 2 2 2 2 2 2 2 2 2 2 2 2 2 2 2 2 2
31 32 34 35 36 37 38 40	136 80 118 127 81	39 24 29 36 22	25	39 39 39 20 29 30 29 30 20 20 20 20 20 20 20 20 20 20 20 20 20							3 2 2 3	6 1150 1 1050 6 1000 1 950 2 1100	5.0 0 4.0 0 4.0 0 5.0 0 5.0	77	2 3 3 2			
42 43										- 1						1	3	

U.S. CENSUS OF HOUSING: 1960

Series HC(3)-157

CITY BLOCKS

Terre Haute, Ind.


Prepared under the supervision of WAYNE F. DAUGHERTY, Chief Housing Division



U.S. DEPARTMENT OF COMMERCE Luther H. Hodges, Secretary

BUREAU OF THE CENSUS

Richard M. Scammon, Director (From May 1, 1961) Robert W. Burgess, Director (To March 3, 1961)





BUREAU OF THE CENSUS

RICHARD M. SCAMMON, Director (From May 1, 1961) ROBERT W. BURGESS, Director (To March 3, 1961)

A. Ross Eckler, Deputy Director
Howard C. Grieves, Assistant Director
Conrad Taeuber, Assistant Director
Morris H. Hansen, Assistant Director for Statistical Standards
Charles B. Lawrence, Jr., Assistant Director for Operations
Walter L. Kehres, Assistant Director for Administration
Calvert L. Dedrick, Chief, International Statistical Programs Office
A. W. von Struve, Acting Public Information Officer

Housing Division-

WAYNE F. DAUGHERTY, Chief
DANIEL B. RATHBUN, Assistant Chief
BEULAH WASHABAUGH, Special Assistant
MILTON D. LIEBBERMAN, Chief, Coordination and Research

Decennial Operations Division—GLEN S. TAYLOR, Chief Electronic Systems Division—Robert F. Drury, Chief Field Division—Jefferson D. McPike, Chief Geography Division—William T. Fay, Chief Population Division—Howard G. Brunsman, Chief Statistical Methods Division—Joseph Steinberg, Chief

Library of Congress Card Number: A61-9347

SUGGESTED CITATION

U.S. Bureau of the Census. U.S. Census of Housing: 1960. Vol. III, City Blocks.
Series HC(3), No. 157.
U.S. Government Printing Office, Washington, D.C., 1961.

Table 1.—CHARACTERISTICS OF HOUSING UNITS, FOR THE CITY: 1960

Subject	Number	Percent	Subject	Number	Percent
All housing units	25,799	100.0	Occupied housing units—Con.		
CONDITION AND PLUMBING	:		COLOR		
Sound	19,348	75.0	White	22,914	94.6
Sound With all plumbing facilities	17,624 1,724	68.3	White Nonwhite.	1,316	5.4
Lacking some or all facilities Deteriorating With all plumbing facilities	4,574	6.7 17.7 10.4	PERSONS PER ROOM		
Lacking some or all facilities	1,896 812	7.3 3.1 4.2	I.00 or less I.01 or more	22,141 2,089	91.4 8.6
No flush toilet	1,084 1,877	7.3	AVERAGE NUMBER OF ROOMS		
Occupied housing units	24,230	100,0	Owner occupied.	5.0 3.9	:::
TENURE			VALUE AND RENT		
Owner occupied	16,951 7,279	70.0 30.0	Average valuedollarsdollarsdollarsdollars	8,400 49	

NOTE .-- On the map for Terre Haute approximately 1,690 blocks are identified.

Table 2.—CHARACTERISTICS OF HOUSING UNITS, BY BLOCKS: 1960

				All housin	ng units	by condit	ion and p	lumbing					Occu	ipied hou	sing units			
Blocks		··········		Sound			Deteri	orating			Ov	vner occupi	ed	Ren	ter occup	ied		***************************************
within block number- ing areas	Total popu- lation	Total	Total	With all plumb- ing facil- ities	Lack- ing some or all facil- ities	Total	With all plumb- ing facil- ities	Lack some facil With flush toilet	or all	Dilap- idated	Total	Average value (dollars)	Aver- age num- ber of rooms	Total	Average con- tract rent (dollars)	Average number of rooms	Occu- pied by non- white	1.01 or more per- sons per room
A	*7794 49	2478 16		1332	121	668	382	60	226	357	1906		4.6 4.9	416 2	38	4.0	128	348
2 3 6	5 2 19	1 5	***	***		•••	• • • •	***	•••	• • • •	• • • • • • • • • • • • • • • • • • • •	• • • •		•••	***	***	• • •	***
10	26 78 2	7 26	. 5 15	5 14	1	2	2	.1	4	2	5 21		4.4	2	:::	***		. 5
12 13	139 12	36 7	36 6	34	2	1		•••	•••	:::	31	12500			•••	5.4	• • •	3
14 15 16	14 63 11	6 19 2	6 19	6 19	• • •	• • •	•••	•••	•••	• • • • • • • • • • • • • • • • • • • •	18		3.8	1	***	***	• • •	3
17 18 19	30 3 17	2 8 1 6		7	2	1	1	• • •	•••	***		5500	• • •	***	***	***	• • •	2
20 21 22	8 8 10	2			***		• • •	• • •			,,,				***	•••	• • •	•••
23	13	4			•••	2	•••	***	2	***	4	•••			•••	•••		2
25 28 29	25 44 58	8 14 14	6 14	14 14	2	2	1	***	1)e 12 14	4500 14000 13500	5.2	• • •			• • •	1 1 .2
30 31 32	52 44 57	14 12 14 7	14	14 12 14	* * *	• • •					12 13	12500	5.3			•••	• • • •	1 2
33 34 35	19 37 41	12 10	7 12 10	12	1 ••• 1	• • •	***	***		•••	10	17500	4.7	1	•••	• • • •		2
36 37	29 35	. 8 13	8 13	13	***			•••		:::	10	12000	4+6		• • •		:::	2
38 39.,. 40	26 42 45	13	13	13 14	***	* * *		***		•••	12	15000	5.2		2			2
41 42.,. 43.,.	47 37 41	10	10	10 9	***			***			1	15000	5.3					1 2
44 45	55 13	4	•••	14	• • • • •	• • •		***	***	•••	•••	•••	•••	• • •	i			•••
46 47 48	8 23 18	2 6 8		*** 5	2	1		1		• • • •	1	5	4.4	1	2			3
49 50 51	5 25 34	8 2 6 10	9	5 7	***	1		1		1		5000	4.2		2			1 3
52 53 54	19 12 8	3 4	6		***	•••	• • •	***	• • • •		• •							
55 56,,,	19	4	5	5		• • •	•••	•	• • •	•		3						1
57	22	5	() 4	2	2					. 1	. .	4		ų.	1	• • • •		4 4

Table 2.—CHARACTERISTICS OF HOUSING UNITS, BY BLOCKS: 1960—Con.

				All housin	ng units	by condit	ion and pl	umbing					Öccı	pied hou	sing units		te de amo	
Blocks				Sound			Deterio	rating			Ow	ner occupi	ed	Ren	ter occup	ed		1.01
within block number- ing arcas	Total popu- lation	Total	Total	With all plumb- ing facil- ities	Lack- ing some or all facil- ities	Total	With all plumb-ing facil-ities	Lack some of facili With flush toilet	or all	Dilap- idated	Total	Average value (dollars)	Average number of rooms	Total	Average con- tract rent (dollars)	Average number of rooms	Occu- pied by non- white	or more per- sons per room
58 59 61 62 63 64 65 66	2 4 15 34 37 66 165 107	11 21 52 30 2	10 11 21 51	21 51	• • •	1 3	2	•••	· · · · · · · · · · · · · · · · · · ·	* * * * * * * * * * * * * * * * * * *	10 10 20 45 25	15000 12000 10000 9500	5 · 1 4 · 8 4 · 2 4 · 7	7 2	61	4.6	0 0 0 0 0 0 0 0 0 0 0 0 0 0 0 0 0 0 0	1 3 9 .5
68 69 70 71 72 75 76 77	1 6 7 9 13 99 3 38 51	33 33 2 13	14	11	1	12	12	•••		7	23	8000 6500	5.2 5.2		51	3.1		6
79 80 81 82 83 84 85 87	36 36	13	22 23 3	8 8 4 5 4 5 5 5 5 7 4	3	2 2 3 3 4 4 4 4 4 4 4 4 4 4 4 4 4 4 4 4	2	• • • • • • • • • • • • • • • • • • •	2		1 10	4500 5000 5000 5000 6000 6000	4.5 4.6 4.6 4.6 3.6 4.6	5 1 1 2 5 1	2	• ••		22
89 90 91 94 95 96 97	10: 4: 1: 3: 5: 5:	3 1 2 2 2 3 4 1 1 1 1 2 2 1 1 1 1 1 1 1 1 1 1 1 1 1	1 10	† †		1	7 3 3 3 5 5 5 5 5 5 5 5 5 5 5 5 5 5 5 5	5		1	2 1	2 4500 7 5000 8 450 9 450 2 500	4.00 4.00 4.00 4.00 4.00	5	6 3 1 4 4 4 4	6 4.	5	1 1 2 3 6
100 101 103 104 105 106 108	2° 3-4-4-4-4-3-3-3-3-3-3-3-3-3-3-3-3-3-3-3	7 6 9 1 0 0	9	2 2 6 9 5 5 5 6 2	2			22 21		2	2 1 5 1 2 1 4 1	7 500 8 450 0 500 5 500 6 550 8 450 0 500 4 ••	0 4.	4 0 1 5 3 1	221	•		22 1 4 4 1 3
114 117 118 120 123 124 127 129	1 4 2	6 9 8 2 7 2 8 2 1	1	8 3		2 1	15		1	1	3 1	3	0 4	6 2	1	37 2		2
131 132 135 134 136 137 138 139	2 2 5 5 3 3 6 6 1 3 3	1 4 5 6 1 6 1 8 1 8	8 8 2 1 8 1 5	6 5 2 4 1 4 8	5244	•	3 5 4 6 2 2	3 · · · 2 · · · · · · · · · · · · · · ·	1		1 1 4 4 2 5	66 600 77 900 8 400 7 350 9 600 8 500 10 600 8 350	00 4 00 5 00 5 00 5 00 4 00 4 00 4 00 4	7 0 3 6 6 6 3	2 2 4 8 1 3	18 - 3		1 1 1 1 3 2 4 3 1 1 1 2 1 2 1 2 1 2 1 2 1 2 1 2 1 2 1
141 142 143 144 145 146 147 148	3 4 3 3 2 4 1	4 1 1 1 17 1 10 1 18 9	8	7 5 8 8 6 1 2	5 7 6 5 1	2 1 2 1	6	1	1	1	1 2 2 4 2 1	3	00 4 00 4 00 4	3 8 4	345232	20 3		6 1 2 2 2 2 2 2 2 2 2 2 2 2 2 2 2 2 2 2
151 152 153 154 155 156	. 2	16 1 12 1 14 1	4 0 0 9 4	8	8	2	6 8		2	i :	3		00 4 00 3 00 4		5 4 1	4		9

Terre Haute, Ind.

Table 2.—CHARACTERISTICS OF HOUSING UNITS, BY BLOCKS: 1960—Con.

				All housi	ng units	by condit	ion and p	lumbing		******			Occi	upied hou	sing units	2300 II II - 1000	**************************************	nangari sam.
Blocks				Sound		Ĺ	Deteri	orating			Ov	ner occupi	ed .	Ren	ter occup	ied		1.01
within block number- ing areas	Total popu- lation	Total	Total	With all plumbing facilities	Lack- ing some or all facil- ities	Total	With all plumbing facilities	Lack some facil With flush toilet	or all	Dilap- idated	Total	Average value (dollars)	Average number of rooms	Total	Average con- tract rent (dollars)	Average number of rooms	Occu- pied by non- white	or more per- sons per room
159 160 161 163 163 164 165 166	28 30 38 **33 2 21 26 19 6	1.2 1.4 1.3 9 2 4 8 7	1 2	2 1 2	1	8	2 3	0 9 9 0 0 0 0 0 0 0 0 0 0 0 0 0 0 0 0 0	2	4 8 11 1	8 7 11 6	3500 3500 3500 5000	4.3 4.1 3.6 6.2 	1 2 2 2 2 2 2 2 2 2 2 2 2 2 2 2 2 2 2 2	0 0	5.0	373	3131
169 170 171 172 173 174 175 176 177	21 5 7 39 16 21 8 27 19 36	834 1168 4679	1	1	1 2	22 2 2 2 4	3 2 1 1	1	1 2 2	855 454	7 10 4 5 8	4000 4000 4000 3500	4.6 4.3 4.4 4.4 4.4	1 1 2 2		***		1
180.,. 181 182 183 184 185 186 187 188	20 22 56 49 51 57 60 67 46	67 16 122 14 20 18 11 8	8	7 2 3	1 2 ••• 5	1 1 8 2 3 2 9 2 3	1 6 2	1	1 5 1 2 2 3	3 7 1 8 8	3 5 8 10 9 8 13 14 8	3500 3500 3500 4000	4 • 1 4 • 7 5 • 0 4 • 6 4 • 5 4 • 6	2 8 2 6 7	18	3-3 4-0 4-1	5 2 10 4 5 11 7	3 5 5 5 5 5
190 191 192 193 194 195 196 197	13 4 102 98 88 38 14 102 61	44 24 25 25 25 21 21	15 5	38 14 5	1 1	5	5 11	0 0 0 0 0 0 0 0 0 0 0 0 0 0 0 0 0 0	2	1 5	24 30 35 11 1 25 17	7000 7000 4500	4.9 4.6	12	62	3.8	• • •	4 2 1
200 201 202 203 204 205 206 207 208	86 88 74 109 25 52 **8 38 91	26 27 37 32 12 18 15 22	2 32 32 22 10 14 •••	28 18	4	23 17 3 10 13	14 3 .6 1 1	5 1 2 2	2	1 8 2 1 1 1 1 6		4000 5000 5000 4000 6000 7500	4.3 4.9 5.6 4.7 4.9			2 · 8 · 4 · 3 · · · · · · · · · · · · · · · ·		5 4 3 2 2 2
210 211 212 213 214 215 216 217 218	29 17 27 22 52 50 50 18 20	95 78 16 15 16 10 8	2 ••• 1 4 2 1	•••		3	11 . 7	.1	•	2 4	1	3500 4000 5000 4000	4.0 4.0 3.0 4.0 4.0	5	2			3 1 3
220 221 222 223 224 225 227 228 229	44 16 37 23 33 37 24 31 29	18 72 12 7 11 12 10 14 7	1 5 2 5 1	1 5 2 5 1	•••	5 5 7 9	2 2 7	.1	2	1 2 4 4 4 4 4 4 4 4 4 4 4 4 4 4 4 4 4 4		55000 55000 4000 55000 55000 55000	7 4 • 1 • 1 • 1 • 1 • 1 • 1 • 1 • 1 • 1 •	5 5 5 5 5 5 5				3
230 · · · · 231 · · · · 232 · · · · 233 · · · · 235 · · · · 236 · · · · 237 · · · · 238 · · · · 240 · · · ·	29 61 41 76 50 52 21 47 8	11 16 12 25 16 14 14 14 14	11 22 15 16 5	14 11 22 15 16 5			4	0 0 0 0 0 0 0 0 0 0 0 0 0 0 0 0 0 0 0			1 1 1 1 1 1 1	12000 110000 115000 12000 6 11500 8 7000 4 10000	5. 4. 4. 4. 4. 4. 4. 4. 4. 4. 4. 4. 4. 4.	2	2			1
241 242 243 245 246 247	34 23 4 8 12 24	10 7 14 3 6	3	1	2	3	1	1	• •			5	4.	7				2

Table 2.—CHARACTERISTICS OF HOUSING UNITS, BY BLOCKS: 1960—Con.

				All housir	ng units	by condit	ion and p	lumbing				, ,,,,,,,,,,,,,,,,,,,,,,,,,,,,,,,,,,,,	Occu	pied hou	sing units	· · · · · · · · · · · · · · · · · · ·	-	
Blocks				Sound			Deterio				Ow	ner occupi			ter occupi	ed		10:
within block number- ing arcas	Total popu- lation	Total	Total	With all plumbing facilities	Lack- ing some or all facil- ities	Total	With all plumbing facilities	Lack some facil With flush toilet	or all	Dilap- idated	Total	Average value (dollars)	Average number of rooms	Total	Average con- tract rent (dollars)	Aver- age num- ber of rooms	Occu- pied by non- white	1.01 or more per- sons per room
249 250 252 253 255 257 258 260	25 13 26 27 11 15 16 13	75682 2 12466	•••	1 1 4 6	1	2	1 2 3 3	1	3		6 • • • • • • • • • • • • • • • • • • •	3500 6500 7000	4.3 4.7 5.1	3			• • • • • • • • • • • • • • • • • • •	
262 263 264 265	46 32 23 41	16 9 9 15	. 8 8	11 8 8 11	1	4 .1 1 4	3 1 1 3	1	1	• • •	12 7 8 11	7000 6500 5000 6000	4.6	2 2 1 4		•••	• • •	3
B 3 4 5 6 9	*13805 5 5 297 2 13 9 7 7 31	1 112 112 8 4 2	91	3509 70 70 8	482	816 9	435	188	193	304	2959 81 4	7000 6000 6500 12500	4.4	1815			27	396
11 12 13 14 15 16 17 18	67 37 32 13 67 111 95 29 21	13 7 5 21 32 32	11 7 4 21 32 32 10 6	32 31	1 1 1	1 2 1 	1	0 0 0 0 0 0 0 0 0 0 0 0 0 0 0 0 0 0 0	1		13 11 6 2 21 32 28 10	12500 13000 10000 13500 4000	5.3 4.3 4.9 4.8 4.8	3	5 0 0 0 0 0 0 0 0 0 0 0 0 0 0 0 0 0 0 0			3 1 3 2 2 2 1
21 22 23 24 25 26 27 28 29	30 37 2 2 2 10 8 7 18 19	12 1 1 2 2 2 6	7	6	2	3 5	1	2	2		6	4000	5.0		2			
33 34 35 36 37 38 40 41	2 4 10 **32 2 55 54 64 76	7 1 21 22 23	5 7 21 20 23 29	20 23 27	2	• • • • • • • • • • • • • • • • • • •		0 0 0 0 0 0 0 0 0 0 0 0 0 0 0 0 0 0 0			11 22 22 22 22	9000 9000 9000 9000 8000	4 • 7 4 • 8 4 • 8 4 • 8 5 • 6		i	3.5		
43 44 45 46 47 48 49 50 51	16 31 36 43 45	9 13 7 10 13 15	9 13 7 10 13 15 15	9 13 7 10 13 15			* * * * * * * * * * * * * * * * * * *	000	• • •		12	11500 21000 18500 18500 29000 222000 10500	5.9 6.1 6.7 7.0 5.6		1			
53 54 55 56 57 59 60 61	40 36 65	15 17 23 20 15 15 17	15 15 23 19 15 15	11 15 20 17 15 15	2	1	2				111111111111111111111111111111111111111	9500 4 8500 5 6000 6 6500 4 7500 7 7500 5 8500	5.5 5.5 5.5 5.6 5.6 5.6 5.6		• • • •	3.	2	
63 64 66 67 68 70 71 72 74	40 58 59 16 44 60	12 16 14 19 22 5 17 23	12 16 14 19 22 5 17 23	12 16 14 18 22 5 15 23	1	• • • •	0 0 0 0 0 0 0 0 0 0 0 0 0 0 0 0 0 0	0 0 0 0 0 0 0 0 0 0 0 0 0 0 0 0 0 0 0			111111111111111111111111111111111111111	18500 14500 15000 15000 16000	5.5 5.5 5.6 5.6 6.6 7.6	77	9 6	4.0	3	

Terre Haute, Ind.

Table 2.—CHARACTERISTICS OF HOUSING UNITS, BY BLOCKS: 1960—Con.

				All housin	g units	by condit	ion and n	lumbing					Occi	pied hou	sing units			
Blocks	•			Sound	<u> </u>		Deterio				Ow	ner occupi	ed	Ren	ter occupi	ed		
within block number- ing areas	Total popu- lation	Total	Total	With all plumbing facilities	Lack- ing some or all facil- ities	Total	With all plumb- ing facil- ities	l_nel some facil With flush toilet	Dr n!!	Dilap- idated	Total	Average value (dollars)	Average number of rooms	Total	Average con- tract rent (dollars)	Average number of rooms	Occu- nied by non- white	f.01 or more per- sons per room
75 76 77 78 80 81 82 83	39 70 22 35: **44 46 93 81 69	15 25 16 16 22 32 41 25 32	15 25 11 16 14 21 32 41 25 30	15 25 9 15 15 16 52 57 24 30	21 11 5	2	2	0 0	•••	•••	9 18 9 8 12 25 21 21 24	7000 10500 9000 6000 8000 8000	5.4	6 7 2 7 6 10 6	46		4 0 0 0 0 0 0 0 0 0 0 0 0 0 0 0 0 0 0 0	1 1 1 2
85 86 87 88 90 91 92 93	93 **128 78 24 61 96 59 66 5	200 A 200 A	17 18	29 26 15 3 13 12 15	1 1 5 4 5	3 6 3 5 11 13	4		5	1 3 2	21 20 21 5 12 24 6	5500 5000 4000 3500 5000 4000	5.7 4.5 3.8 4.3 4.4	7 10 10 11 11 11 11 11 11 11 11 11 11 11	56 63 27 25	3.0	0 P 0 0 B 0 P 0 0 P 0 0 P 0 0 P 0 0 P 0 0 P 0	
95 96 97 100 101 102 103	41 28 41 52 60 53 61 **43	20 19 20 21 20 21 20	3 17 18 20 21 25	20 21 17 11	8	44	3 1 1	.1 .0.0 .0.0 .0.0 .0.0 .0.0	33		7 5 9 15 17 11 17	10500 8500 8000 7000 6000 6500	7.4 6.5 5.6 5.6 5.6 4.6 4.6	20	52	4.0		
105 106 107 108 110 111 113 114	39 **62 53 10 10 67 67 68 62 31	20 20 21 30	15 1 1 9 11	15 1 9 11 19		7 5 8 8	4 4 4 4 4 4 4 4 4 4 4 4 4 4 4 4 4 4 4				11	6500 5000 6000 6500	5.4	1	2 27 55 7 55 8 54 9 9	5.0 5.0 3.7 4.5		
117 118 119 120 121 122 123 125	24 24 47 47 48 59 48 59	13	15 13 16 16	3 5 14 10 11 12 3	1 1 1 1 1 1 1 1	10			10			5500 4500 5 5000 5 3500 6 350	0 4 · · · · · · · · · · · · · · · · · ·	5 2 5 5 5 5 5 5 5 5 5 5 5 5 5 5 5 5 5 5	2 2 2 2 2 2 2 2 2 2 2 2 2 2 2 2 2 2 2 2	4.4		
127 128 129 130 131 132 134 135	79 96 30 54	15 16 19 25 33 10 17	15 19 20	12 14 19 20 16		1	111	3				1 1000 5 1000 8 700 4 600 7 700 2 650 6 750	5.00 5.00 5.00 4.00 5.00 5.00 5.00 5.00	8 1 7 3 1 1 1 1 3	3 5 5 5 5 5 5 5 5 5 6 6 1 4	3.4		
137 138 139 140 142 143 144	84 105 28 82 **177 80 105	25 34 41 15 36 42 49	1 5 1 5 2 5 3 9 4 9	22 22 38 48 27 69 27 69 28 28 28 28 28 28 28 28 28 28 28 28 28			8	5		1 1	7 2 2 1 2 2 3 2 2 3 2	2 450 9 500 5 1050 9 700 1 650 7 650	000000000000000000000000000000000000000	6029	77 22 55 56 55 56 66 6 6 6 6 6 6 6 6 6 6 6	8 4.05 3.08 3.00 3.00 3.00 3.00	5	
147 148 149 152 155 156 157 158	47 35 30 84 51 23 **30 *123	15 15 25 26 10	2	2 10		1	2 5	2	2	1 1 4	1 1	7 750 2 550 7 600 9 500 9 800 6 5 600 11 750	0 4- 00 4- 00 4- 00 4- 00 5- 00 5-	8 N N 6 5 B 0 8 4	15 5	7 3.	223	
160	19 57 56 80 53	20	11	5 17 B 18 1 20	3		N 17 17 17 17 17 17 17 17 17 17 17 17 17	3	1		1	8 650 1 650 9 600 6 650 8 650	00 5 00 5 00 4	1	8 4 4 8 2	4 4. 3 5. 19 5. 2 5.	0 0 0 0 0 0 0 0 0 0 0 0 0 0 0 0 0 0 0 0	

Table 2.—CHARACTERISTICS OF HOUSING UNITS, BY BLOCKS: 1960—Con.

3		all tare to the second		All housir	g units	by condit	ion and p	umbing			- House		Occı	ipied hou	sing units			
Blocks				Sound			Deterio	rating			Ow	ner occupi	ed	Rer	ter occup	ied		1.01
within block number- ing areas	Total popu- lation	Total	Total	With all plumbing facilities	Lack- ing some or all facil- ities	Total	With all plumb- ing facil- ities	Lack some of facili With flush toilet	or all	Dilap- idated	Total	Average value (dollars)	Average number of rooms	Total	Average con- tract rent (dollars)	Aver- age num- ber of rooms	Occu- pied by non- white	or more per- sons per room
167 168 169 171 172 173 174 175 176	88 30 7 45 22 34 86 90 64	26 12 4 24 24 27 36 24	16 5 7	14 5 15 7 24 16 22	1	5 6 3 1 3 10	5 4 1 1 2 1 4	1 .3	1 2 1 1 3	3 1 5 3 4	16 9 17 4 7 18 15	4000 5500 4500 5500 4500 6000	5.2 5.3 5.3 5.0 5.6	17	3 40 5	3.9		7 .1 1 2 5 3
178 179 180 181 182 183 184 185	56 94 23 26 53 65 89 84 91	28 32 8 12 25 24 32 28 21	30 7 6 15 22 21 27 21	26 21	1	1 2 15 8 2 10		1 		2	15 16 16 15 17 18 18 18	5500 6000 6500 4500 7500	4.8 4.6 5.2 4.7 5.2 5.2	1	7 36 9 37 4 49	4+7 4-1 3-1 5 4-1	7	1 3 1 1 2 6 5
188 190 191 192 193 194 195 196 197	78 41 44 79 53 56 133 *110	11 13 29 24 20 55 37	11 12 26 20 15	11 12 24 19 13	2 1 2	1 3 4 3 9	1 2 2 2 4 4 1 5 5	1			22 10 10 11 11 12 13 11	500 6000 5000 5500 4 4500 1 7500 7 8000	5.4 5.4 5.5 5.5 5.5 5.6	1 1 2 1 1 5 1 5 1 5 1 5 1 5 1 5 1 1 1 1	4 · · · · · · · · · · · · · · · · · · ·	3 4. 3 3. 3 3.	8	2 1 1 2 3 2 5 2
199 · · · 201 · · · 202 · · · 203 · · · 205 · · · 206 · · · 207 · · · 208 · · · 209 · · · · 209 · · · · 209 · · · · 209 · · · · · 209 · · · · · 209 · · · · · 209 · · · · · 209 · · · · · · 209 · · · · · · · 209 · · · · · · · · · · · · · · · · · · ·	5 63 112 61 145 42 65 **46	36 31 20 60 20 21	25 29 11 12 14 14 16	23 28 10 35		11	1	1 7 2 3 3 3	••	1	2 2 1 1 1 1 1 1 1 1 1 1 1 1 1 1 1 1 1 1	0 650 9 650 9 600 9 600 9 500	5.0 5.0 5.0 5.0 5.0 5.0 5.0	2 2 8 1 0 1	6 2 2 8 4 0 0 6 6 7 3	0 3. 8 3. 7 3. 9 3.	80515160	7
210 211 212 213 214 216 217 218 219	30 81 39 115 74 26	20 10 20 20 20 20 20 20 20 20 20 20 20 20 20	19 19 19 19 19 19 19 19 19 19 19 19 19 1	19					• •	77.	3 2 6 1	9 350 3 400 6 350 4 • • • • •	4. 4. 3. 4.	6 1	5 8 2 2 2 7 1 1 2 4 4 4 4 4 4 4 7 5 5	9 5. 2 3. 7 3.	7 9	5 5 5 5 5 5 5 5 5 5 5 5 5 5 5 5 5 5 5 5
221 · · · · · 222 · · · · · 223 · · · · · 224 · · · · · 225 · · · · · 227 · · · · · 229 · · · · · 229 · · · · · 229 · · · ·	8 5 5 6	2 2 2 2 2 2 2 2 2 2 2 2 2 2 2 2 2 2 2 2	3 35 7 25 1 1 1 2 1 7 1 1	1 1 2 2 2 2 2 2 3 3 1 1 3 4 1 1 1 1 1 1 1 1 1 1 1 1 1 1		1 10	5 5 5 5 5 5 5 5 5 5 5 5 5 5 5 5 5 5 5 5	2		1	1 1 7 1 1 4 1 3 1 1 1 1 1	1 500 4 500 7 750 7 750 2 450 8 500 8 500 8 500	5.55.55.44.4	31943894	17 27 28 17 8 8 4 4 4 4 4	5	60000	3
231 232 233 234 236 237 238 239	16 76 **44 33 36 36	3 1 1 5 5 5 5 5 5 5 5 5 5 5 5 5 5 5 5 5	5 1 2 9 9 6 1	1 10	5 1/4	1	7	2 1	2	3	1 2	6 500	50 5 00 5 00 5	0000	3 · 4 9 · 3	3 3 3 3 3 3 3 3 3 3 3 3 3 3 3 3 3 3 3 3	2 7	3 3 2 2
244 245 246 247 249 250 251 252	10 33 22 33 44 20 *10	1 1 1 1 1 1 1 1 1 1 1 1 1 1 1 1 1 1 1	1 6 7 1	5 5 5 5 1	2 2 2 2 4 1	7 1 3 1 1 1 1 4	1 56 1 1 1 1	1 4 2	1 2	3	1 5 1	7 350 2 6 4 3 8 500 12 600	300 500 500 500	8	7 9 10 9 41 22	14 3 51 2 71 2 48 4 73 3 75 3	7 -3 -4 -4 -3 -1 -8	3
254 · · · · 255 · · · · 258 · · · · 259 · · · · 262 · · · · 263 · · · · 265 · · · ·	4 6 **4 3	2 2	5 2	B 3 1' 9 8	6 1 7 8 6	2 6 1 2	7 6 5	2	2 1 1 1	3 3 1 2	2 2 2 2	8 40 8 35 14 40 8 35 14 40	00 6- 00 5- 00 4- 00 5-	. 1	14 15 6 4	39 2 46 3 49 4	.2	

Table 2.—CHARACTERISTICS OF HOUSING UNITS, BY BLOCKS: 1960—Con.

	T.			All housir	g units l	y conditi	on and pl	umbing		*****			Occi	ipied hou	sing units			
Blocks	-			Sound			Deterio				Ov	vner accupi	ed ·	Rer	iter occup	ied	The second second	1.01
within block number- ing areas	Total popu- lation	Total	Total	With all plumb- ing [acil- ities	Lack- ing some or all facil- ities	Total	With all plumb- ing facil- ities	Lack some to facili With flush toilet	or all	Dilap- idated	Total	Average value (dollars)	Aver- nge num- ber of rooms	Total	Average con- tract rent (dollars)	Average number of rooms	Occupied by non-white	or more per- sons per room
267 268 270 271 271 272 273 274 276	117 36 **102 *136 **67 44 *90 7	51 441 71 14 20 43 7	14 3 7	26 14 33 38 14 3	8 2 7 27 27	7 1 5 17 34	2 1 2 8 17	3 11	1 6	10	10	4000	4.7 4.5 6.0	10 31 58	60 3 43 57 5 3 5 3	3 3.3 2.9 2.9 2.9 3.4 3.3	1	25
279 282 283 284 285 286 287 288 289	1 19 13 1 158 **114 **127	30 10 10 6 9 24 72 32 51 17	3 46 32 49	48 17	6	5 2 1 3 26	26 26	• • •		18	3	2 1 1 9 11500 2 8 8500	6.	6 22	1 1 1 7 8	8 2.6 9 2.6 6 4.8	6	1
291 292 293	**76 85 51		19	۹ ,	10	3 7 8	3 4 1	3 7	•••		5 1	9 350		1 1	9 3	5 2.4	6 .	7 5
C	*10926 1 25 34 36 37 30 31 25	10 12 12 12 12 12 12 12 12 12 12 12 12 12	7 12 12 12 12 12 12 12 12 12 12 12 12 12		1 2 2		:::	136	245		1 1 1	7 650 0 750 0 550 0 700	4. 4. 4. 4. 4. 4. 4. 4. 4. 4. 4. 4. 4. 4	1 6 5 7 7 3	1 2 1 1 1 1 1 1 1 1 1 1 1 1 1 1 1 1 1 1			1 2 1 2 1 1
11 12 13 14 15 16 18 19	51 31 36 50 61 47 57 92 44	1 1 1 1 1 1 1 1 1 1 1 1 1 1 1 1 1 1 1	1 1 1 1 1 1 1 1 1 1 1 1 1 1 1 1 1 1 1	2 1 7 1 7 1 7 1	7 2 5 5 5 1	5	72 211127655	2		1 2 2 3	1 1 1 1 1 1 1 1 1 1 1 1 1 1 1 1 1 1 1 1	9 450 9 550 9 450 14 450 14 450 14 450	00 4 00 5 00 4 00 4 00 5 00 4 00 4	294665259	15 2 10	5.	2	1 2 2 3 6 5 5 5
21 22 23 24 25 26 27 28 29	2° 6 44 54 55 5 6	1 2 2 2 5 1 5 1 1 5 1 1 1 1 1 1 1 1 1 1	1 1 1 1 1 1 1 1 1 1 1 1 1 1 1 1 1 1 1	1	2 6	2	2 2 2 2 2 2 2 2 2 2 2 2 2 2 2 2 2 2 2 2	1	1	1	2	11 450 14 550 13 600 11 500 12 750 15 650 16 700 11 500	00 5 00 5 00 5 00 5 00 5 00 5	2 1 1 2 2 8	6 6 7 1 2 15	37 2: 49 2: 41 4: 30 1:	8 6	
32 33 34 35 36 37 38 40	4 7 2 3 1 4 2	1 2 1 9 1 8 7 1 0 3 1	478 477 8 4 1	6 3 9 5 1 7 4	3 7 5	2 2 3 1 1	8 3 4 5 1 6 1	6 3	1	1 2 . 1 3	1	11 35 12 35 20 35 7 40 11 45 5 40 13 35 5 50 11 70 12 80	00 4 000 4 000 4 000 4 000 4 000 4	.1 .8 .7 .6 .3 .0 .2 .4 .7	2 1 2 2 2	* • • • • • • • • • • • • • • • • • • •	7 0 7 0 7 0 7 0 8 0 9 0 0 0 0 0	16 10 16 5
42 43 45 46 47 48 49 50	1 3 2 2 2 2 2 1	4 1 7 1 1 4 1	2 1 7 0 7 7	0 5 7 5 7 5 7	2 6 5 6 4 6	4	2 2 3	1 3	1	1 1 2	•••	12 60 11 50 6 55 7 65 3 6 13 55 12 45 17 60	00 4 00 4 00 4 00 4 00 4 00 4	9 5 1 .5 .5	1 2 1 3 1			
53.+ 54 55 56 57 59 60 61		14 13 13 14 15 15 15 15 15 15 15 15 15 15 15 15 15	9 1	8	16 8 12 10 21 5	2	13426	2 1 14 12 4	1 1 1 1 5	1 4 5 2	3	15 65 8 45 16 55 12 45 22 40 16 35 17 50 9 90 17 35	500 1 500 1 500 1 500 1 500 1 500 1 500 1	1.1 1.5 1.5 1.5 1.5 1.1 1.6 5.1 5.1	454568455	39 29 29	1 · 2 1 · 2 1 · 1	24 22 14

Table 2.—CHARACTERISTICS OF HOUSING UNITS, BY BLOCKS: 1960—Con.

1				All housis	o unite	by conditi	on and n	umhina		*****	1			Осси	pied hou	sing units			10-40-4 1
Blocks				Sound	ig dints	by conditi	Deterio		.		C	Owner	г оссиріе			ter occup			1,01
within block number- ing areas	Total popu- lation	Total	Total	With all plumb- ing facil- ities	Lack- ing some or all facil- ities	Total	With all plumbing facilities	Lack some facili With flush toilet	or all	Dilap- idated		. •	verage value dollars)	Average number of rooms	Total	Average con- tract rent (dollars)	Aver- age num- ber of rooms	Occupied by non-white	or more per- sons per room
65 66 67 68 70 71 72 73	65 57 10 57 61 81 114 73 35	32 19 4 18 23 24 35 24 12	13 12 16 14 11 12	10 15 14	2	52 2 3 1 24 12 11 7	12		• • • • • • • • • • • • • • • • • • • •	2	44499	23 15 16 13 14 27 19	6500 4500 5000 5500 5500 5000 4500 7500	4.7 4.7 5.1 5.1 4.8 4.8 4.8		4	4.2 3.7 4.6		1 2 6 5 1 2 3
75 76 77 78 80 81 82 83	100 68 **98 62 74 63 29 53 65	23 22 21 25 11 26 24	9 7 8 15 15 15 15 15 15 15 15 15 15 15 15 15	97 6 14 16 18 13 23	1 1 1	11 6 4 2 3 1	3 1 1		••	1	1 1 1 2 2 2 2 2 2 2 2 2 2 2 2 2 2 2 2 2	24 20 16 13 17 20 9 16 16 14	5500 5500 4500 5500 6000 5500 5500	4.5 5.5 4.8 5.0 4.6 4.6	••	45 45 7 3 3 · · · · · · · · · · · · · · · · ·	3.	7 7 7	5 .5
85 86 87 88 90 93 94 95	50 35 35 36 11 27 23		1 10 5 11 5 10 10 10 11	5 1	77		2		T .	3	1 6 4	12 8 11 12 9 5 5 3 8	5000 5500 3500 4000 4000	5 - 1 5 - 4 - 6 6 - 4 - 6 7 - 6 8 -		• ••			2 1 4
97 98 100 101 102 103 104 105	2: 2: 4: 5: 7: 8:	5 5 6 1 6 1 2 3	7 4 7 2 8 7 1 8 1 1 8 2 2	5 6 3 1 0 6 6 2 8	6	1	2 2 2	2		1 3 2 .	1 2	5 5 14 11 23 24	4000 7000 5000 4000 5500	4.00 4.00 4.00 4.00 4.00 4.00 4.00 4.00	8 2 1 0 7	2	7 3-	77.2	6 1 2 2 1 6 1 3
107 108 109 110 112 114 115 116	6 1 10 10 16 6 8 8 5 6	9 2 2 3 5 4 2 2 0 3 1 2 9 2	4 2 1 2 8 3 0 1 0 2 2 0 1	0 2 6 2 9 3 9 1 6 2	0 - 6 - 8 8 4 9 9	1 1 2	7 9 1	8 1 1	2	3	4	20 26 41 15 26 10	650 700 600 550 450 450	5.5.5.5.4	9 . 2 . 4 5 2 2 7	5 2	52 4	5	# # 8 2 2
118 119 120 121 122 123 124 125 126	4 2 4 1 5 5 3 5 5 3	7 1 0 2 1 1 1 5 3	6 7 8 5 8 2 0 4	1 2 7 5 5	1	1 4 4 3 2	5 7 0 6 6 5 2	923	1 2	3 7 5 4	2 2 3 6	12 14 6 9 6 8 7 10 6 8	400	0 4 0 4 0 5 0 5 0 5 0 4 0 4 0 4	25.2.35.44.77.1	5 6 1 2 2 3	28 4	0	7411523552424
128 130 134 135 136 137 138 139	22 22 28	16 13 14 19		4 4 5 3 7 5	2 2 7 4	3 2 3 1	3 2 4 6 2 5 5	1 3 1 4 2 2	1 1 1 1 1 1 1 1 1 1 1 1 1 1 1 1 1 1 1 1	2232 2	5	4 6 6 4 5 6 10	450 450 450 450	00 4 00 4 00 5 00 4	. 2 . 5 . 6 . 5	1 3 4 6 1 2 4	16 3	.5	2 2 5 2 5 2 5 5 5 5 5 5 5 5 5 5 5 5 5 5
141 142 145 145 146 146 147 148 149		11 20 22 54 55 59	14 8 41 17 18 15 36	8 7 35 17 17 15 27	6 35 17 17 14 26	1	5	3	2	1	1 2 4 1	17 11 2 37 12 14 9 22 21 24	456 555 606 656 656 456 456 456	00 4 00 6 00 6 4 00 00 4 4 4	.9 .7 .1 .3 .8 .6 .7	5 4 5 11 6 4	53 45 37	3 · 8 4 · 3 4 · 2	1 2 5 5 4 1 1 4
151 • · · · · · · · · · · · · · · · · · ·		25 36 92 70	8 26	8 20	7 20 24 5	1 .	4 2 18	1 2 15 2	. 1	2 4 3	2	22 21 20 17 6	50 45 65 7 50 5 35	00 4 00 5 00 4	•6 •4 •7 •2 •9	8 4 3	50	4 - 4	4 1 3 3 4 2 2

Terre Haute, Ind.

Table 2.—CHARACTERISTICS OF HOUSING UNITS, BY BLOCKS: 1960—Con.

	****			All housin	ng units	by condit	Adrian de Laguese An	lumbine		•			Occi	ipied hou	sing units	Thom:		
Blocks				Sound		,	Deteri				Ow	ner occupi			iter occup			
within block number- ing areas	Total popu- lation	Total	Total	With all plumb- ing	Lack- ing some or all	Total	With all plumb- ing	Laci some facil	or all ities	Dilap- idated	Total	Average value	Aver- age num- ber	Total	Average con- tract	Aver- age num- ber	Occu- pied by non-	1.01 or more per- sons
				facil- ities	facil- ities		facil- ities	With flush toilet	No flush toilet		***************************************	(dollars)	of rooms	W yaar 100 - 100 T	rent (dollars)	of rooms	white	per room
158 • • • • 159 • • • • 160 • • • • 161 • • • • 163 • • • 165 • • • 166 • • • 167 • • • •	85 64 86 74 39 95 86 93 89	24 25 32 25 14 26 32 27 31 32	3 111 30 24 14 18 19 14 20	3 11 30 23 14 18 17 14 19	1	214 22 64 14 81 12	1 3 10 6	3 1 ••• 2 2 2 2 1	1 1 2 2	5	18 20 26 20 13 20 22 19 15 26	5000 5500 6500 7500 6500 5500 5000 5500	4.6 4.8 5.5 5.4 4.7 5.7	6 2 5 5 4 8 8 1 2 5	56 36	4.5 4.8 3.6 4.4 5.4 4.0 4.0 4.0 4.0	.1	42122221
168 169 170 171 172 173 174 175 176	58 93 87 37 78 80 99 69 72 86	22 30 27 14 23 33 27 25 21 32	18 14 19 14 23 13 3 11	15 14 17 14 22 13 2 3	2	4 14 7 20 24 22 10 28	20 17 10	1 3 ••• 4 4 2 ••• 6	2	2	15 25 19 14 19 29 18 17 19	5000 4500	5.0 4.8 5.6 4.4 5.3	67	45 54 94	3.6 3.9 4.8 3.0		2 3 3 3 4 4 3 4 4
178 179 180 181 182 185 186 187	106 49 26 63 100 52 68 35 43	380 203 203 203 203 204 205 205 205 205 205 205 205 205 205 205	13 21 13 13 13 13	4 17 13 21 18 12 13 9		33 1 7 11 5 11 3	1 7 8 4 8 3	6	2	1	26 15 7 20 18 15 19 7	7500 5000 6000	5.5 5.7 5.1 4.9 5.5 5.1 6.1		66	3.4 3.5 4.4 4.0 4.1		3 1 5 1 1
188 189 190 191 192 194 195 196	72 100 62 60 59 26 87 58	22 41 18 17 24 11 27 26 20	29 16 13 20 6 9	18 26 15 13 19 4 6 1	2 3 2 3	3 12 2 4 2 4 13	1 4 2	2	77	2 1 1	14 23 12 13 14 14 14	6000 6000 5500 5500 4000 4000	4.6 5.3 5.4 5.4 5.0 4.7 4.7	10	5 51 2 ••• 6 46 1 •••	3.6 5.6 3.3 4.3 3.8	3 9 23	4 2 1 2 3
199 200 201 202 203 205 206 207	38 39 44 26 23 57 14 55	14 16 12 10 9 10 22 6 17	7 8 6 3 11 3	1 6 8 4 3 ••• 7 2 14	2 ••• 4 1	9 8 2 3 3 7 7 2 3 3 3 4 4 4 4 4 4 4 4 4 4 4 4 4 4 4 4		2	2 2 2 2 2 2 2 2 2 2 2 2 2 2 2 2 2 2 2 2	. 1	12 6 7 14 16 16	5000 4000 4500 3500 3500 3500 5500	4 • 6 4 • 7 4 • 7		2 2 3 3 1 1 2 2 2 7 1 1 1 1 1 1 1 1 1 1 1 1 1 1	3.3	2 9	
210 211 212 213 214 215 219 220 221	25 +54 15 57 92 60 11 18	5 7	16 11 30 21 5 7	11 30 21 5 7	* * * * * * * * * * * * * * * * * * *			• • •			2 20	9500 9500 7 9000 9 8500 5 12000 7 10500	5.5	5	2			
222 223 224 225 226 227 228 229	67 71 73 57 53 47 51	25 22 29 22 22 18 22 7	22 28 22 21 18	22 28 22 21 18 18	• • •						21	11500 11500 11500 8500	4.1 5.5 5.5 5.5		9 8	3.7	1	**;
D	*1 29 41 92 53 39 45 39 137 82 27	14 14 51 29	19 10 9 13 7 26 20	144 9 8 12 7 24		1	1	3	1	5	1 2 1 1 2 2 2 2 2 1 1 1 1	0 450 1 400 5 500 9 550 3 + 4 6 450 7 350 4 350	4. 4. 5. 5. 4. 5. 4. 5. 4. 5. 4. 5. 4. 5. 4. 5. 4. 5. 4. 5. 4. 5. 4. 5. 4. 5. 4. 5. 4. 5. 4. 5. 4. 5. 4. 5. 4. 5. 4. 5. 4. 5. 5. 4. 5. 4. 5. 4. 5. 5. 4. 5. 5. 4. 5. 5. 5. 5. 5. 5. 5. 5. 5. 5. 5. 5. 5.	4 5 6 8 1 1 5 8 1 3 8 1 3 8	9 4 5 3 9 3 4 1 3 9 3 3 1 9 3 3	1 3.6 1 4.5 5 4.5 4 4.5 6 3.6 3.7	5	# # # # # # # # # # # # # # # # # # #
10 11 12 13 14 15 16	78 92 62 34 75 72 16	28 25 14 28 24	15 11 9 16	15 8 12	5 • • • • • • • • • • • • • • • • • • •	1	2 1	2	2		2 5 1 2 1 2 1	2 400 6 400 2 500 3 450 3 550 4 50	0 5. 0 5. 0 5.	2 2 2	2	1 4. 1 4. 5 5.	7 14	

Table 2.—CHARACTERISTICS OF HOUSING UNITS, BY BLOCKS: 1960—Con.

				All housi	ng units	by condit	ion and pl	umbing					Оссі	ipied hou	sing units	i		20
Blocks				Sound		<u> </u>	Deterio			٠.	Ow	ner occupi	ed	Rer	iter occup	ied		1.01
within block number- ing areas	Total popu- lation	Total	Total	With all plumb- ing facil- ities	Lack- ing some or all facil- ities	Total	With all plumb- ing facil- ities	Lack some of facili With flush toilet	or all	Dilap- idated	Total	Average value (dollars)	Aver- age num- ber of rooms	Total	Average con- tract rent (dollars)	Average number of rooms	Occu- pied by non- white	or more per- sons per room
18 19 20 21 22 24 25 27	59 74 12 70 69 42 67 54 49	2 2 1 2 1	4 2 4 1 2 1 7 1 4 1	B 165 5 23 4 24 2 12 7 15	1	2774	2 3	1	0 0 0 0 0 0 0 0 0 0 0 0 0 0 0	2	17 18 5 24 19 11 15 10	6000 7000 6500 10000 7500 6000	5.4 5.5 5.5 5.6 5.6 4.6		5 2 4 3 7 7 4 4 2	4 . 6	15	1 2 2 2 1
28 29 30 31 32 34 35 36	52 70 **37 64 1,2 31 156 **23	2 1 2 1 5	6 2 1 1 2 1 1 2 2 2 2 2 2 2 2 2 2 2 2 2	9 4	7	1 2 2 2 2 2 2 2 2 2 2 2 2 2 2 2 2 2 2 2	1 2 2 2	•••	•••	1	21	5500 5500 5000 5000 5000 5000 5000	4.0 5.0 4.0 5.0 5.0 5.0 5.0	5 2	2 3 5	3 3	2	3
38 39 40 41 42 43 44 45 46	80 *80 *80	2 2 2 2 2 2 2 2 2 2 2 2 2 2 2 2 2 2 2 2	6 1 9 2 9 7 17 22 19	4 2 5 1 4 1 0 1 9 1	7 6 6 6 6 6 6 6 6 6 6 6 6 6 6 6 6 6 6 6	14 12	1 1 1 1 1 1 1 1 1 1 1 1 1 1 1 1 1 1 1	33	3		1 1 1 1 1 1 1	3 3500 6000 4 450 7 450 6 550 9 500 7 500	5. 5. 5. 5. 5. 5. 5. 5. 5.	5 6 1 1 7 1 1 1 1 1	5 5 .1 3 .3 2 7 3	4 4.	60924604	1 2
48 49 50 51 52 54 55 56	6· **7' 6· 6. 5 2	6 2 2 3 3 0 3	21 29 16 17 7 18	10 12 1 1 1 1 1 1	5 1 5 9 2 5 1 7	2 2 1	2 6 6 6 5 5 7 4				1 1 1 3 3 3 1	1 700 5 600 2 750	0 6 0 5 0 5 0 5 0 5 0 5 0 5	4 5 5 0 6 7 4 0	12 9 4		8 2 0	8
58 59 60 61 63 64 65 66	5 1 8 4 4 4 2 5	6 2 3 3 0 5 1 0	25 6 32 32 18 14 27	21 2 6 32 3 18 9	1 6 1 5	2	2 2 8	2 2			1 1	8 600 5 650 5 550 4 850 3 700 6 5 8 800 7 750	565 45 55 55	8 7	15 4 7 9 16	57 566 4 61 4 47 3	1	
68 70 71 72 73 74 75 77 78	- 4 - 10 - 10 - 4 - 4 - **5	0 9 0 1 1 7	4 27 43 28	6 43 25 31 19	8 6 50 25 25 26	•	86	5	6	1	1 2 7 6 3	16 60 5 60	00 4 500 5 00 5 00 4	.6	6 20 20 20 22 19	86 4 45 4 40 3 40 3 7 3 7 3 41 3	640	2
79 81 82 83 85 86 87	5 12	56 18 12 19 13 12 19	24 19 23 22 20 49 4	20 10 23 19 13 41	18 20 10 10 23 16 13 13 17 21	3		2 4 7	2 1 1 1 1 1 1 1 1 1 1 1 1 1 1 1 1 1 1 1	1	1	12 65 15 65 11 55 22 70	500 5 500 5 500 5 500 5	.9 .5 .5 .5 .6 .9 .1	9 11 10 7 7 22	58 3 52 3 53 3 47 3 48 3 70 3	9 7 8 3 4 5	•••
89., 90., 91., 92., 93., 94., 96., 97., 98.,		58 71 76 56	16 22 23 11 11 24 11 11 11	22 23 26 11 11 24 11	22 23 26 11 11 24 11							16 135 20 140 17 180 22 160 10 165 10 150 21 170 9 175 11 170	00 5 00 5 00 5 00 5 00 5	.6 .6 .6 .8 .3	2 1 2		5.0	
99 100 101 102 103 104	30	1 00	13 09 10 15 13 27	13 09 10 15 13	10 15 13		••				3	12 170 13 140 01 230 7 160 14 180 11 230 13 165	000 4	5.3 1.5 5.9 5.1 5.8	2			1

Table 2.—CHARACTERISTICS OF HOUSING UNITS, BY BLOCKS: 1960—Con.

	Î			All housir	ng units	by condit	ion and pl	lumbing				V V	Осси	pied hou	sing units	a calebrate state Aware conce	Printer Transco	<u></u>
Blocks				Sound				orating ·			Ov	vner occupi	ed .	Rer	ter occup	ied		1,01
within block number- ing areas	Total popu- lation	Total	Total	With all plumb- ing facil- ities	Lack- ing some or all facil- ities	Total	With all plumbing facilities	Lack some facili With flush toilet	or all	Dilap- idated	Total	Average value (dollars)	Average number of rooms	Total	Average con- tract rent (dollars)	Average number of rooms	Occu- pied by non- white	or more per- sons per room
106 107 108 109 110 113 116 117 118	46 58 57 38 154 32 70 57	20 16 24 13 60 9 24 24	20 16 15 24 13 52 7 24 21	20 15 15 24 13 52 7 24 20	1	8 2	8 8 2	* * * * * * * * * * * * * * * * * * *		0 0	22 11 34 23 15	20000 15500 18500 22000 14500 15500	5.8 6.4 5.7 6.5 5.1 5.5 5.3	12 29 1 22 22 3	88			1 1 5 1 2
119 120 121 123 124 125 126 127	47 56 36 54 69 53 49	16 23 12 21 8 27 33 27 17	16 21 12 21 8 27 33 27 17	16 21 12 21 8 27 33 27 17		2					11 16 18 18 25 31 25 14	19500 18500 17000 16500 18500 17500 16500	4.8 4.5 4.6 5.4	2 2	92	4.8		1
129 130 131 132 133 134 135 136	37 63 68 64 54 39 30 62	19 20 13	19 21 25 19 20 12 13	12	2			0 0 0 0 0 0 0 0 0 0 0 0 0 0 0 0 0 0 0	000		15	21000 17500 17500 17500 17500 12500 11000	6.3 5.9 6.7		22			1 1 1 2 4
139 140 141 142 143 144 145 146	49 41 55 46 53 50 72 47	20 23 44 22 26	13 14 14 3 24 10	15	3		5 5 5 5 5	2 1 1 . 1		12	1 1 1 7 1 1 1	5 6000 5 6500 6 5000 6 4000 6 4500 7 4500 8 1000	5.4 5.1 4.5 4.4 5.0 4.7 5.0	1	2 4 9 3 6 2	5 4.5 5 3.5 5 3.4 8 3.5 8 5.6		1 4 4 1 2 2 3
149 150 151 152 153 154 156 156	69 56 72 66 55 45 32 72 36	24 24 26 20 23 12 28	18 22 19 18 22 10 22 10 28	16 22 16 21 22 10			2				1 1 2	1 10500 7 5000 3 5500 1 7500 7 7000 1 8000	5 2 5 4 5 6 4 5 6 6 6	1 1 1 1 1 1 1 1 1 1 1 1 1 1 1 1 1 1 1 1	8 4 5 6 5 5 5 5 6 6 6 6 7 7 5	7 3 4 4 5 1 5 4 4 4 4 4 4 4 4 4 4 4 4 4 4 4	2	2 2 1 1 1
160 161 162 163 164 165 166	48 81 73 76 13 **13 45 63 54	2! 2! 2!	24 25 25 3 3 18 3 18	25	3						2 2 2 1 1 1 1 1 1	2100	5.50	1 1 3 				
170 171 172 173 174 175 176 177	8 12 81 65 51	2 2 1 1 1 1 1 1 1 1 1 1 1 1 1 1 1 1 1 1	9 19 6 12 3 22	2 2 2 1 1 1 1 2 2 2 2 2 2 2 2 2 2 2 2 2	77		2	2		2	1	•	5. 0 5. 4. 0 4. 5. 5.	9 2 6 9 3 3	: ::			1 1 1
180 181 182 183 184 185 186	78 55 **7! **42 84 9 86 11	2 2 5 1 5 2 3 4 3 5 6 7 3 3	7 2: 2: 2: 2: 2: 2: 2: 2: 2: 2: 2: 2: 2:	5 2 1 5 5 2 6 1 1 5 5 1 1 5 5 1 1 1 5 5 1 1 1 1 1 1	6	2 1 1 1	1 2 1 1 0 1 6 1 7	1 2 1 8 0 0	3	2	12398	1250 1700 17 900 11 500 23 750 19 600 24 650 24 650 450 19 450	5. 5. 6. 6. 6. 6. 6. 6. 6. 6. 6. 6	9 6 1 2 3 3 5 6	7 17 10 10 9	11 4. 72 4. 31 3. 37 3. 35 4. 29 4. 27 3.	505333177	3 1 7 3 9 6 6 3
190 191 192 193 194 195 196 197 199	12 110 9 6 70 100 4	7 3 5 3 1 2 6 3 6 3 6 1 7 3	6 1 4 1 1 1 1 0 4 3	4 1 9 8 1 6 1 7 1 9 3	9 7 2 5 9	• 1 1 1	50 6 1 55 9 1	1 1 8 1 8	1 2	2 1 4 2 1	15 10 5	8 500 24 400 20 400 20 550 20 500 17 500 19 400 7 1050 23 850 22 900	00 4 00 5 00 4 00 5 00 4 00 6	5 1 7 6 9	10 16 3 8 10 3		0 1 8 2 9 3 1 4	

Table 2.—CHARACTERISTICS OF HOUSING UNITS, BY BLOCKS: 1960—Con.

-	T	T			A 11 h	ita l	مال سمد سانه	ion and pl	walia.			and the second s		Once	uiod hau	sing units			
	Blocks			•	Sound	5 units	y conait	Deterio				Ov	vner occupi			ter occupi	ed		
	within block number- ing areas	Total popu- lation	Total	Total	With all plumb- ing facil- ities	Lack- ing some or all facil- ities	Total	With all plumb- ing facil- ities	Lack some facili With flush tailet	or all	Dilap- idated	Total	Average value (dollars)	Average number of	Total	Average con- tract rent (dollars)	Average number of rooms	Occu- pied by non- white	or more per- sons per room
·	201 202 203 204 205 206 209 210 211 212 213 214 215 217 218 217 222 223 224 225	711 622 766 833 544 499 455 511 314 31 666 455 500 132 210 210 210 219	9 11 9 6	18 38 60 9 10	10	•••	54	4			1	222 211 222 222 223 224 144 144 144 144 145 145 145 145 145 14	12000 115000 9500 115000 115000 115000 114000 14000 15000 190000 190000 190000 14500 14500 14500 14500 14500 14500 14500 14500	5.0083001 5.45.8301 5.65.250 6.13555555 6.4 6.4	1 1 1 1 1 1 1 1 1 1 1 1 1 1 1 1 1 1 1 1	64	•••	0 0 0 0 0 0 0 0 0 0 0 0 0 0 0 0 0 0 0	1 1 1 1 2
	2	11	24 27 42 14 47 58 6 1 7 1 1 1 1 1 1 1 1 1 1 1 1 1 1 1 1 1	1800 - 27	1611 122 123 124 125 126 126 126 126 126 126 126 126 126 126	5 2 9 5 1 7 7 7 1 7 7 1 8 8 7 7 1 1 8 8 7 7 1 1 2 2 2 3 3 3 3 3 3 3 3 3 3 3 3 3 3 3	830 1 188 447 47 47 47 47 47 47 47 47 47 47 47 47	3916 6 6 6 5 5 2 5 4 4 4 5 5 2 5 4 4 4 5 5 5 2 5 4 5 4	11	2 - 1	111111111111111111111111111111111111111	1	2 75006 6000 4500 6000 6000 6000 6000 6000	555555555555555555555555555555555555555	12.55.5.12.11.11.12	514 515 515 515 515 515 515 515 515 515	7428	2 1 1 1 1 1 1 1 1 1 1 1 1 1 1 1 1 1 1 1	2 1

Table 2.—CHARACTERISTICS OF HOUSING UNITS, BY BLOCKS: 1960—Con.

Manage a september 1980 Manage			Necessaria de la composición del composición de la composición de la composición del composición de la composición de la composición del composición de la composición de la composición de la composición de la composición de la composición del composición del composición del composición del composición del composición del composición del composición del composición del composición del com	The same of the sa	g units	by condit	on and pl						Осси	pied hou	sing units			
Blocks within	71			Sound		II	Deterio				Ow	ner occupio	ed	Rer	iter occup	ied		1.01
block number- ing areas	Total popu- lation	Total	Total	With all plumb- ing facil- ities	Lack- ing some or all facil- ities	Total	With all plumbing facilities	Lack some of facili With flush toilet	or all	Dilap- idated	Total	Average value (dollars)	Average num- ber of rooms	Total	Average con- tract rent (dollars)	Average number of rooms	Occupied by non-white	or more per- sons per room
104 105 106 107 108 110 111 112	182 121 29 **49 45 66 **52 **57	55 125 125 125 125 125 125 125 125 125 1	69 31 33 26 29 25 17	17	16 10 12 2	114 8 8 22 9 5 17	6421225	7	5 7 4 1	1	40 18 2 4 8 5 10 4 5	•••	4.9 5.2 5.5 4.2 5.0 7.2	32 28 18 32 19	39 31 31 54 48 53 53 71 55 49	3.5 3.9 5.3 2.9 3.2 3.7 3.6	1	• •
114 115 116 119 120 121 123	71 42 6 39 56 28 47 49 *101	24059 1552 1552 1460 150	8 7 2 2 2 2 4 47	4 2 2 2 1 1 1 4 4 5	14	14 6 2 5 19 14 12 3	6	45 · 2 · 65 · 2	6 2 3 3 8	2	5 6 5 7 8	4500 3500 4000 5500 6000	4.4 5.4 6.4	1: 3: 3:	2 24 3 12 5 16 5 30 1 26 0 36 3 32 7 3	3.8 2.8 3.7 5.8 3.7 5.8 4.9 4.9	10 16 5 7 5 1	• 1
125 126 127 128 129 130 131 132	103 165 197 121 161 161 165 176 176 176 176	85 96 62 59 51 200 12	89 86 53 53 25 14 18	79 80 55 42 20 12 17	6 8 7 11 5 1	 6	7 3 6 2 2	1 3 2 4	• • • • • • • • • • • • • • • • • • •	4	25 10 14	8500 8000 5500 4500 7000	5.8 5.0 5.0 5.5 5.5 5.5 5.9	5 2 3 1 1	7 6: 9 5: 6 5: 0 4: 4 2: 8 2: 5 3: 5 5:	5 3.4 7 3.7 3.7 3.7 4.2 4.2 5 4.2 5 4.6	11	
135 136 137 138 140 141 142 143	77 642 429 422 458 57 708 6495	23 20 5 16 27 15 11 21	23 20 5 16 25 15	2 5 5 5 5 5 5 5 5 5 5 5 5 5 5 5 5 5 5 5			4	2	1		12	6500 11500 20000 15000	6.5	1 1 2 1	0 5 2 6 7 7 3 9 0 6 6 9 4 4	2 4.6 9 2.6 5 2.6 3 4.6 1 4.6 7 3.6	3	
145 · · · · · · · · · · · · · · · · · · ·	91 77 49 48 43 60 60 448 31 47	33 22 29 22 27 29 22	5 2 9 20 29 21	17 24 21			1 1 2 7	2		25	5 10	7 5500 9 5000 9 6000 9 5500 1 1500 1 12500 1 9500	4.6 3.6 5.5 5.5 6.6 6.6	2 1 1 1 1 1 2 2 2 2 2 2 2 2 2 2 2 2 2 2	2 1 0 1 3 2 7 4 4 6 3 6 8 9	5 3. 3. 4. 3. 3. 3. 5. 5. 4.	1 20 2 1 3 7 7	B
155 · · · 156 · · · · 157 · · · · · 159 · · · · · 160 · · · · 162 · · · · 162 · · · · 164 · · · · · 164 · · · · · · · · · · · · · · · · · · ·	55 55 55 56 57 56 57	16 12 16 20 23 16 17	13 18 23 19		3				•••	2	1 1 1	450 350 9 1050 7 1200 6 550 6 650	0 4.1 0 6.1 0 7.1 0 7.1 0 7.1	5 5 0 1 4 1 8	0 5 4 6 8 5 9 5	8 3.4.4.4.4.4.4.4.4.4.4.4.4.4.4.4.4.4.4.4	8 4 1 6 7	
165 166 167 168 169 170 1712 173	116 127 121 126 156	42 61 38 36 65 65 18 11 7	35 46 35 66 16	2 6 11 1 1 1 1 1 1 1 1 1 1 1 1 1 1 1 1 1	8 8 1 5 9		2		• • • • • • • • • • • • • • • • • • • •	1	3 3 4 2 2 2 2 3 1 1 2 2 2 3 1 2 2 3 1 2 2 3 1 2 2 3 1 2 2 3 1 2 2 3 1 2 2 3 1 2 2 3 1 2 3	1 750 0 750 3 1650 8 1750 9 1050 4 850 8 750 9 600 2 550	5. 5. 7. 6. 5. 5. 7. 6. 5. 5. 7. 6. 7. 7. 7. 7. 7. 7. 7. 7. 7. 7. 7. 7. 7.	8 8 7 6 5 9 8 0 9	9 4 4 4 13 6 10 11 11 11 11 11 11 11 11 11 11 11 11	4	1 1 4	
175 176 178 180 182 182 185	54 44 51 44 45 47	5 15 6 16 8 17 9 16	1	3 1 1 7 1 1 9 1 1 0 0 1 0 0 1 1 0 0 0 1 1 0 0 0 1 0 0 0 1 0 0 0 1 0 0 0 1 0 0 0 1 0 0 0 0 1 0	77 75 77 78 77	1	2	1		1	5 1	4 450 0 400 8 400 5 500 3 650 4 650 3 800 3 700 6 350	5.00 5.00 5.00 5.00 5.00 5.00 5.00 5.00	141269150	13	67 5 27 4	5	7 3
186 · · · · · · · · · · · · · · · · · · ·	5: 6: 5: 4: 5:	5 16 5 16	2 2 1	6 8 1 7 1	8 8 7	4	1 2 2	2		4		8 350 0 650 4 850 3 800 12 800 13 600	00 5 00 5 00 5 00 5	0 5 9	3 11 6 9 1	42 5	6 3	•

Table 2.—CHARACTERISTICS OF HOUSING UNITS, BY BLOCKS: 1960—Con.

				All housin	g units b	y conditi	on and pl	umbing					Оссі	ipied hou	sing units		- 	
Blocks				Sound			Deterio	rating			Ov	ner occupi	ed	Rer	iter occup	ied		1.01
within block number- ing areas	Total popu- lation	Total	Total	With all plumb- ing facil- ities	Lack- ing some or all facil- ities	Total	With all plumb- ing facil- ities	Lack some of facility With flush toilet	rall	Dilap- idated	Total	Average value (dollars)	Average number of rooms	Total	Average con- tract rent (dollars)	Average number of rooms	Occu- pied by non- white	or more per- sons per room
193 194 195 196 197 198 200 201	32 38 52 45 45 47 65 70 **123	13, 16, 16, 18, 16, 17, 34	16 16 14 16	4 6 9 14 12 14 16	2 1 2 5 2 4	N 51 6 5 4 20 1 . 5	1 1 2 1 2	1 2 1	2 5 1	1	10 18	3500 4000 7000 6000 7000 7000	4.9 4.4 5.3 4.9 5.6	2		4.3		
203 204 205 206 207 208 210 211	89 95 50 96 96 46 33 38 112	33 35 35 36 31 36 31 44 31 44 22	23 10 23 12 11	23 8 19 4 1 1 1	2 4 8	* 655 55 42 22 5 ° •	6 4 2 1 4 2 9	3 1	3	1	7 20 1 20 5 5 20 5	7 9500 8 6500 4 5500 4 4500 7 7500 6 8500	5.0	5 1		4	7	2 2
213 214 215 216 217 218 219 220 221	*71 51	1 15 15 16 17 17 11 16 17	2 1: 1 2: 1 1: 2 1: 3 1: 5 1:	7 27 1 17 1 20 1 18 2 18 5 18	2 2 1 3	2	2	0 0 0 0 0 0 0 0 0 0 0 0 0 0 0 0 0 0 0	0.00		1 1 1 1 1 1 1 1 1 1 1 1 1 1 1 1 1 1 1 1	1 8500 9500 4 7500 3 8500 6 6000 8 700 3 6500 2 450	5 5 6 5 6 5 6 5 6 5 6 5 6 5 6 6 5 6	4 1 5 5 7 6	7 6 6	3. 4.	1	2 1 1 2 3
223 · · · · 224 · · · · 225 · · · · 226 · · · · 227 · · · · 228 · · · · 230 · · · · 231 · · · · 232 · · · · · 232 · · · · · 232 · · · ·	3: 5: 3: 2: 2: 5:	2 1: 5 1: 7 1: 8 1: 6 1: 0 1:	5 1 4 1 5 1 6 1 7 1 6 1	5 15 6 6 9 8 1 1	5 4 5 4 7 1 1 5	3 2 5 2	1 1			1	5 1	8 500 1 450 8 450 3 350 1 350 7 •• 9 650 6 600 2 700 5 700	44444455	8 5 7 1 8 1 8	5322		0 0 0 0 0 0 0 0 0 0 0 0 0 0 0 0 0 0 0	1 5 9 2 1 4 1 1 1 1 1 1 1 1 1 1 1 1 1 1 1 1 1
233 234 235 236 237 238 240 241	7 2 7 10 10 **5	0 1 5 3 8 1 8 2 9 3 2 1	8 1 1 3 1 1 8 2 6 3 8 1	7 10 1 3 1 1 8 20	1		5	5 3 1			1	6 700 1 900 1 1300 9 1200 1150 1150 150 16 16 16 600 4 • •	0 6 0 5 0 5 0 6 0 7	2 8 8 4 1 8 7	20 13 2 • • • • • • • • • • • • • • • • • • •	2 3	7 3 4 5 7	1 1
F*************************************	1 2 1 4 2	1 9 9 0 7 1 9 1	4 4 6 5 4 1 1 7	6 1 1 1 1 2	6		1	1		3			00 4	6	1			•••
10 11 12 13 14 15 16 17 19	1 1 3 20 10	0 10 11 11 13 15 17 19	3 3	2 .7 .6 .3 .7 .7 .8	8 1 3	5	6	2	2	2		9 500 61 750 25 950 16 700 7 750	00 4 00 5 00 5 00 5	2	1 8 7	38 3	6 . 1	1 5 2
21 22 24 25 26 27 28 29	2 2 2 4 4 4 5 5	34 3 22 1 20 58 2 46 1 8	50 9 2 2 5 4 5 6	10 1 9 20 2 15 1 1 21 2	50905		2	2				18 75 15 70 12 65	00 5 000 5 000 5 000 5 000 5 000 4	•6 •2 •4	6 2	58 3 57 5 40 4	.4	1 1 1 1 1 1 1 1 1 1 1 1 1 1 1 1 1 1 1
31 32 33 34 35 37	3	19 50 2 19	6 1	6	4 1 5 2 7	8 1 1	2	2		1	1 1 5 5 2	10 60 2 5 6 50 13 45	00 5 00 4 00 5	.9 .6 .8 .3	10	27 4 25 4		1

Table 2.—CHARACTERISTICS OF HOUSING UNITS, BY BLOCKS: 1960—Con.

				All housir	o unite	by condit	ion and n	lumbing					Oces	unied hou	sing units		CVANDERICS	Transport A
Blocks				Sound	ag dilles	ny condit	Deterio				Ow	ner occupi			iter occup			
within block number- ing areas	Total popu- lation	Total	Total	With all plumb- ing facil- ities	Lack- ing some or all facil- ities	Total	With all plumb- ing facil- itics	Laci some facil With flush toilet	or all	Dilap- idated	Total	Average value (dollars)	Average number of rooms	Total	Average con- tract rent (dollars)	Aver- age num- ber of rooms	Occu- pied by non- white	I.01 or more per- sons per room
39 40 41 42 43 44 45	1.3 2.5 5.5 2.6 1.0 3.0 2.7 2.8 3.0 4.0	9 77 33 12 6 9 12 13 15	77 77 12 6 9 12 12 14	6 11 6 9	1	1	1	9 4 4 4 4 4 4 4 4 4 4 4 4 4 4 4 4 4 4 4	1	1	1 7. 8 6 8 10 11 11	6500 8500 7500 10000 10500	5.8 4.5 4.3 5.4 5.1	3			0 0 0 0 0 0 0 0 0 0 0 0 0 0 0 0 0 0 0	1
49 50 51 53 54 56 57	53 24 38 52 54 56 *44 8 17 25	20 18 17 18 19 14 4 7	9 18 17 18 19 14	9 18 17 18 19 13	1	0 0 0 0 0 0 0 0 0 0 0 0 0 0 0 0 0 0		* * * * * * * * * * * * * * * * * * *	1 0 0 0 0 0 0 0 0 0 0 0 0 0 0	•••	13 8 15 17 14 16 12	10500 9000 6500 8000 10500	5.4 5.4 4.8 5.2 5.1 5.3	2	62	5.3	1	1 1
59 60 61 63 65 65 67	41 45 38 30 4 27 86 92 73	10 2 11 28	10 11 21 26	18 8 10 8 7 14	1 3 14 12		1	* * * * * * * * * * * * * * * * * * *	4 4 4 4 4 4 4 4 4 4 4 4 4 4 4 4 4 4 4 4	· · · · · · · · · · · · · · · · · · ·	12 15 8 7 16 20	11000 10500 9500 6000 3500 3500	5.5 6.5 5.7 4.4 4.1 4.5		20	3+6		57 42
70 71 72 73 74 76 76 78	28 18 27 29 45 54 33 **46	7 13 12 13 17 11	13 11 17 11 12	4 13 11 17 11 12		1	1	* * * * * * * * * * * * * * * * * * *		2	7 3 11 9 12 14 11 6 10	9500 8000 10500 10500 9500	5.1 5.9 5.9 5.5 5.5 5.5	-	25	•••	• • •	1 1 1 1 1 1 1 1 1 1 1 1 1 1 1 1 1 1 1 1
80 81 82 89 90 92 93	84 666 20 27 3 12 76 57 23	6 7 2 4 24 20 7	20	20 5 7 23 19	1	1		• • •			21 16 8 6 17 10 7	10000 6500 11000 9000 10000	4 + 8 4 + 7 4 + 7 4 + 7 4 + 7 4 + 7		6 63	4.2		2 3 1 3 2 1
95 96 97 98 100 101 102 103	37 41	25 9 14 19 15 8 13	14 15 12 12 12 12 12 12 12 12 12 12 12 12 12	24 9 14 19 11 7			1				10	8000 9500 8 10500 8 8500 6 8000 6 8000	5 · 5 · 5 · 5 · 5 · 5 · 6 · 5 · 6 · 6 ·	3	1 66 58 58 58 58 58 58 58 58 58 58 58 58 58	4.3		3
105 106 107 108 110 112 113	47 32 16 10 7 27 29 27 29	1.0 44 8 1.1		2		3	5 3			1		7500	50 50 50 50 40 40		1			1 1 2
115 116 117 119 120 121 122 123	35 32 23 24 33 39 21	11 6 11 15 6		5 1 1 1 1 1 1 1 1 1 1 1 1 1 1 1 1 1 1 1	3						1	7 350 8 450 6 500 6 650 5 550 1 650 5 400 9 500 5 350	555544554	0 3 3 2 8 7 0 6	2 2	3 4-6	3	1
125 126 127 128 130	39 34 37 24 21	11	1		7	5						9 500 8 450 7 500 6 500 7 500 7 450	0 5. 0 4. 0 4. 0 5.	1		8 3.	6	1 4 1

Table 2.—CHARACTERISTICS OF HOUSING UNITS, BY BLOCKS: 1960—Con.

tin time and a second particles	Made drong recessions		kina a andaga panangan	All housin	g unital	by conditi	ion and pl	umbing				-	Oaci	nied bow	sing units			- Mile
Blocks	1	r (Pilor Bresslesse) (Billioners on conse	**************************************	Sound			Deterio				Ow	ner occupie		·	ter occupi	ed		
within block number- ing areas	Total popu- latun	Total	Total	With all plumb- ing facil-	Lack- ing some or all facil-	Total	With all plumb- ing facil-	Lack some of facili With	or all	Dilap- idated	Total	Average value (dollars)	Aver- age num- ber of	Total	Average con- tract rent (dollars)	Aver- age num- ber of	Occu- pied by non- white	1.01 or more per- sons per
132 134 134 138 139 140 141 142	13 18 18 22 1 58 11 24	10 10 10 10 10 10 10 10 10 10 10 10 10 1	57 77 8 17	ities 4 5 6 6	ities	2	ities	toilet	toilet	1	66 47 7	3500 6500 8500	5.1 5.1	2	62	100ms	0 0 0 0 0 0 0 0 0 0 0 0 0 0 0 0 0 0 0	1 1 1 1 1 1 1 1 1 1 1 1 1 1 1 1 1 1 1
145 145 146 147 147 151 153 156	24 25 25 26 27 27 26 27 27	55.22 105.44 55.84 105.44 55.84 56.8	4 5 11 2	11 5 11 2	•••	1	2	•••	2	100000000000000000000000000000000000000		8500 3500	4.4	5	14	•••	•••	
158 159 160 161 162 164 165 166	23 11 10 24 40 31 12 18 15	6 10 1 6 3 6	5 6	8 4 4 4	1	1	1	* • • • • • • • • • • • • • • • • • • •	1	5		5500	4.8					
168 169 170 171 172 174 174 176	12 27 20 15 18 19 20 14 5	11 7 4 9 8 6 5 2	6 4 8	6 4 7	1	1	1	0 0				8000 8000	5.7		22		• • •	
179 * # * 180 * * * 181 * * * 182 * * * 185 * * * 186 * * * 189 * * 189 * * 189 * * 189 * * 189 * * 189 * * 189 *	7 13 12 20 22 8 41 14 32	5 6 8 12 8	5 5 6	13	1		, a a	* • • • • • • • • • • • • • • • • • • •			1	4	5.4.3 4.3		2			
191 192 193 196 197 198 201 203	32 12 8 23 37	10	9		2						1	9 3500 6 7000	4.5		2			
205 207 208 210 211 212 213 214	26 26 25 41 37	20 11 20 16 16	120	19 9 11 5 4	1 1 2						1 1 1 2 2 2	8 850	5.00 4.00 4.00 4.00 5.00	5 6 6 7	5 4	6 2.	4	
217 218 219 220 221	36 36 63	1 20	1		7		1	2		2	3 7 8 1		0 3.	8 6 9		3,	0	
G	26 28 59 36 67 31	1 1 1 1 1 1 1 1 1 1 1 1 1 1 1 1 1 1 1	7 7 17 11 11 12 23	14	3					1	1 1 2	950 9 800 8 1000 6 1050 0 1950 23 1300 8 800 9 700 13 1150	4.4.5.5.5.4.5.5.	8	1 2 4			

Table 2.—CHARACTERISTICS OF HOUSING UNITS, BY BLOCKS: 1960—Con.

	ralkon, rocari	·····		All housin	ng units	by condit	ion and p	lumbing					Occi	ipied hou	sing units			
Blocks				Sound				orating			Ov	vner occupi			ler accup		Γ	
within block number- ing areas	Total popu- lation	Total	Total	With all plumb- ing (acil- ities	Lack- ing some or all facil- ities	Total	With all plumb- ing facil- ities	Lac some facil With flush toilet		Dilap- idated	Total	Average value (dollars)	Aver- age num- ber of rooms	Total	Average con- tract rent (dollars)	Average number of rooms	Occu- pied by non- white	or more per- sons per room
10 12 13 14 15 16 17	43 75 31 33 50 49 36 45 68	250 105 107 107 104 144 149	13 23 10 14 15 17 5 3	13 23 10 14 13 16 5 3	2	NETRWESTO	2 3 1 1	2	1 1 2 4 2 1	2 6 10 22	13 24 9 15 13 14 7 11	11500 8000 9500 9600 8000 7000 5000 3500 3500	5.0804 5.04 5.55 5.44 4.7	1 1 4 3 2 7	18	4.6	1 10 14 21	3
20 21 22 23 24 25 26 27 28	41 37 41 40 47 29 40 56 38 28	1705 15 1405 15 105 153 153	2 3 7 11 10 14 19 12	1 2 5 11 10 14 19 12	1 2	N 50 8 5	1 1 5 5 7 2	1	24	12 15 2	6 13 11 12 8 13 22 14	3500 4000 5500 8000 7000 8000 8500 9000	4.7 4.9 5.4 5.4 4.6 4.6	99 14 22 13 1	13	3.1	15 10 .3	• •
30 31 32 33 34 35 36 37	38 31 22 61 41 51 58 45 58	NOONOOTH THE	13 9 6 21 10 19 20 19 20 5	13 6 21 10 18 22 19 20 5	1	2 2	2 2	* * * * * * * * * * * * * * * * * * *	•••	1	11 85 18 10 19 22 18 17 5	11000 10500 9500 16000 16500 10000 11000 12000 11500	5•2 4•6 4•8 5•1	22 3 2	0 0 0 0 0 0 0 0 0 0 0 0 0 0 0 0 0 0 0	0 0		
40 41 42 43 45 46 47 48	15 43 52 78 67 67 65 72 58 43	37 15 22 24 23 24 23	10 11 23 22 24 23 24 23	23 22 24 22 24 23 16	1	7,	7 4	• • • • • • • • • • • • • • • • • • • •		* * * * * * * * * * * * * * * * * * *	15 15 15 15 15 15 15 15 15 15 15 15 15 1	9500 12000 13500 15500 14500 14000 15000 14000 9000	**************************************	2 2 3 2 2 1 5 5		5 · 2		**
50 51 52 53 54 55 57 58	32 36 43 35 18 11 34 41	13 14 11 9 6 5 10 14 12 8	13 10 9 6 5 8 11	13 10 8 6 5 8 2	1	1 1 2 2	1	***	3	1	11 11 7 6 5 5 8 7	10000 9000 8000 5000 7500 5500 4500 4500	5.47 5.47 5.47 5.46 4.49 4.47	2 3 3 3 3 4 5 8 8 8		3.6	22 22 8 11 6	
60 61 62 63 64 65 66 68	17 32 44 63 82 52 58 48 97 81	6 12 16 23 31 15 15 20 35	4 6 9 6 2 19 34 29	4 2 5 5 3 1 15 34 27	2 1 4 3 1 4 4 2	10 67 10 23 15 13	1 1 7 3 5	1 3 1	1 5 6 9 13 11 8	1 2 3 4 2	2 8 5 16 18 7 10 15 16 25	3500 4000 4000 4000 3500 4500 7500 9500	4.3 4.0 5.3 5.9	11 12 6 4 4 18 5	23 86 • • • • • • • • • • • • • • • • • • •	2.9 4.0 3.8 4.0	5 10 16 22 26 9	•
71 72 73 74 75 76 77 78 80	76 50 56 39 33 33 55 34 68	25 22 20 14 16 12 18 14 21	24 16 12 13 10 11 16 11 21 27	24 16 12 13 10 11 15 11 21 27	1	1.68 1.55 1.23 ***	157	.1	1	1	21 21 15 12 14 10 17 11 17 21	10000 8500 8000 11500 7500 12000 11000 11000 9000	5.4 5.3 5.2 5.8	4 1 2 1 1 3 3 6	 	***		2 1 1 1 1 1 1 1 1 1 1 1 1 1 1 1 1 1 1 1
81 82 83 84 85 86 87 89	56 76 17 19 25 98 85 49 30 25	23 7 8 12 37 31 16 11 8	23 21 7 8 12 36 31 10 10	23 21 7 8 12 36 30 10	1	2	2	•••	1		16 22 6 5 11 33 17 13 8	9500 11000 15000 8000 13500 9500 14000 13500	5.5 4.7	5 1 3 4 12 3	63	3+0 4+3		
91 92 93 94 95 96	49 34 41 40 43 60	19 16 17 17 16 20 20	14 12 14 13 12 19	11 11 11 11 8 17	3 2 4 2 2	5 3 2 2 4 1	3	. 1	2 2 2	1 2	13 11 13 13 14 18 17	5000 5000 4500 5500 5000 6500 7500	4.2 3.9 4.6 5.1	2	•••	 	1 0 0 1 0 0 1 0 0 1 0 0 1 0 0	3 3 • • •

Table 2.—CHARACTERISTICS OF HOUSING UNITS, BY BLOCKS: 1960—Con.

		All housing units by condition and plumbing										Occupied housing units								
Blocks within block number- ing arcas	Total popu- lation		Sound Deteriorating								Owner occupied Renter occupied								1,01	
		Total	Total	With all plumb- ing facil- ities	Lack- ing some or all facil- ities	Total	With all plumbing facilities	Lack some of facili With flush toilet	or all	Dilap- idated	Total	Aver val (cloll	rage ue ars)	Average number of	Total	Average con- tract rent (dollars)	Aver- age num- ber of rooms	Occu- pied by non- white	or more per- sons per room	
98 99 100 101 102 103 104 105	40 77 130 79 70 72 45 91 31		33 37 22 19 28 5	36 22 19	1	2 1 8 11 8	1 1 8 8 7	2		1	5	23 56 20 15 15 1 23 13 16 9	7500 7500 9500 8500 8500 8500 5500 4000 4500	4.8 5.0 5.1 5.4 4.7 5.2 5.3 5.4 5.4	100 22 24 55	62	3.8	3	6	
108 109 110 111 112 114 115	23 26 18 17 22 25 21 15	8 13 14 16 16 16 16 16 16 16 16 16 16 16 16 16	1 2 3 3 3 3 3 4 3 7	1		12 5 3 2 2 1 4 12	4 3 2 2 1 2 7	2	••	1 1	N5069637	363255 48	3500 3500 4000 5000	5.2 4.3 3.8 4.9 4.9	ı	1	5 4.6	9	1 .	
120 121 122 123 124 125 126 127 128	7. 7° 61 125 44 9:	2 2 2 3 3 5 4 5 5 4 5 5 5 4 5 5 5 6 5 5 6 5 6 5 6	6 2 2 2 3 3 4 3 2 3 3 2 3 2 3 2 3 2 3 2 3	2 2 3 3 3 3 3 3 3 3 3 3 3 3 3 3 3 3 3 3	2						1 1 1 2	11 28 7	6500 7000 6000 8000 10500 7500 7000	5.0 5.2 4.6 4.8 4.7 5.4 4.6	•	7 4 6 6 6 1 2 2 4 3 3	7 4 3 4 5 5 6 6 6 6 6 6 6 6 6 6 6 6 6 6 6 6 6	7	2 3	
130 131 132 133 134 135 136 137	3 6 4 3 3 1 2 2	8 1 4 1 4 1 6 1 2 1 8 1 5 1	4 1 9 1 0 1	3 1 7 1 5 1 2 1 4 1 9 8	3644249809		3	2	1	2	• • • • • • • • • • • • • • • • • • •	12 8 8 11	7500 6000 7500 8500 10500 12000 7500 10000 5000	4 • 5 4 • 6 5 • 0 4 • 5	5 5 5 5 5 5 5 5 5 5 5 5 5 5 5 5 5 5 5 5	2 2 2 1 1 1 1 1 1 1 1 1 1 1 1 1 1 1 1 1			3 3 3 3 3 3 3 3 3 3 3 3 3 3 3 3 3 3 3 3	
140 141 144 145 146 147 149 150	2 4 3	4 1 7 1 2 1 6 1 5 5	.0 .5 .2 .3 .4 .5 .7	2	2		6 8 7 •	5	-1	3	557	13 10 11 8 9 9	5000 4000 4000 3500 3500 6000 6500	4	2		2	6	111 3	
152.• 153.• 154.• 155.• 156.• 157.• 158.• 159.• 160.•	4 2 2 2 2 2 2 2 2 2 2 2 2 2 2 2 2 2 2 2	13 19 22 26 31 24	11 16 11 9 16 8 15	11 16 18 19 15 8 15	0 1 5 8 9 5 8 8	1	1	3			2	9 13 10 14 7 14 19	6000 8500 6000 9000 8000 9500 15000	4. 4. 4. 4. 4. 4. 4. 5. 4.	9329	2 2 1 1 1	*** **********************************		1 1 1 1 1 1 1 1 1 1 1 1 1 1 1 1 1 1 1 1	
162 163 164 165 166 167 168 169 170	. B	29	5 9 7 11	12	5 9 7 11 12 27 6	8	9	6		3		55 55 55 8 214 67 8	1450 1100 1200 1050 1150 750 600 800	5 4 4 5 4 4 4 4 4 4 4 4 4 4 4 4 4 4 4 4	6 8 6 7 2	2 5 4 2 3 1 1	76	3-8	2	
172 173 174 175 176 177 178 180		21 15 36 29 48 51	12 10 20 18 18	9 14 12 10 20 17	11 10 17 17 17	1 1 1	1			1	1	11 9 5 10 9 19 16 15 19	650 750 650 550 1150 1350 1400 1750	0 0 0 0 0 0 0 0 0 0 0 0 0 0 0 0 0 0 0	5 .0 .9 .3 .4 .4	1 2 1 2 2 2				
182 • 183 • 184 • • 185 • • 186 • • 187 • • 188 • 188 •		78 76 52 99	7 12 20 23 16 27 22	20 23	12 20 22					1	3	5 12 18 22 14 22	1400 1600 1400 1350 1350 1050	50 4 50 4 50 4		• • •	• • • •		* * * * * * * * * * * * * * * * * * *	

Table 2.—CHARACTERISTICS OF HOUSING UNITS, BY BLOCKS: 1960—Con.

Blocks within block number- ing areas	Total popu- lation	All housing units by condition and plumbing										Occupied housing units								
			Sound			Deteriorating					Owner occupied			. Renter occupied				1.01		
		Total	Total	With all plumb- ing facil- ities	Lack- ing some or all facil- ities	Total	With all plumb- ing facil- ities	Lacking some or all facilities		Dilap- idated	Total	Average value	Aver- age num-	Total	Average con- tract	Aver- age num-	Occu- pied by	or more per-		
								With flush toilet	No flush toilet		Total	(dollars)	of rooms	IOTAL	rent (dollars)	ber of rooms	non- white	sons per room		
189.,.	75	23	51			2	2		•••		22		5•4	•••	.,.	•••	.,,	2		
190	35	14	13 22	13 22	***	1	1	* * *	• • •		12	18500		1 2	***	• •••	• • • •	2		
191	71 60	24 24	16	16	• • •	2	1	• • •	1	5	21 21	21000 14000		2	1	***	• • •	2		
193	107	37				•••	ا ا			5	35			2			• • • •			
194	. 6						1			,				•••			.,.			
195	7	3 3 4				• • •			***			•••	•••							
196	11	3	•••	• • • •	•••		•••					•••	***	***	•••					
197	12			• • • •	***	• • •	• • • •		• • •	•••	***	• • •	***	• • •		***	•••	• • •		
198	20	6	6	6	***	•••	• • • •	* • •	***	***	6	8500	4.8	• • • •		•••	•••	•••		
199	23	8	B	8			٠				В	9000	4.5	.,.	.,.		.,,	1		
201	8	2									l									
202	1	1	•••					• • •		• • •	110	,,,	8.8.2			.,,		1 .		
208	48	16	14:	14	***	1	1		***	1	14	11500	4.3	1	***	***		1 1		
209•••	16	4			•••	• • •	•••	•••	•••	• • •	3			• • •	•••	•••	• • • •			
210	13	4			• • •	• • •	if .		• • •	•••		• • •			***	• • • •	***			
211	27	10			1	• • •	•••	• • •	•••	•••	9	9000	5	1	:::	• • • •	***	,		
213	17	5	3 3	3	***	1		. 1	• • • •		4	٠:::	1 :::	! :::	1	***		i		
214	10	3	3	2				• • • • • • • • • • • • • • • • • • • •			;;;	•••	•••		•••	:::				