
Block Statistics

DURHAM, N.C. URBANIZED AREA



J.S. DEPARTMENT OF COMMERCE BUREAU OF THE CENSUS

A UNITED STATES

)EPARTMENT OF COMMERCE PUBLICATION

at OF COL

HC(3)-166

U.S. DEPARTMENT OF COMMERCE

Maurice H. Stans, Secretary James T. Lynn, Under Secretary Harold C. Passer, Assistant Secretary for Economic Affairs

BUREAU OF THE CENSUS

George Hay Brown, Director Conrad Taeuber, Associate Director David L. Kaplan, 1970 Census Coordinator

HOUSING DIVISION Arthur F. Young, Chief

ACKNOWLEDGMENTS – Many persons participated in the various activities of the 1970 census. Primary direction of the program was performed by Conrad Taeuber, Associate Director for Demographic Fields, assisted by David L. Kaplan, 1970 Census Coordinator, and in conjunction with Joseph F. Daly, Associate Director for Research and Development, William I. Merkin, Associate Director for Administration, John W. H. Spencer, Associate Director for Data Systems, and Edwin D. Goldfield, Assistant Director for Program Development.

This report was planned and written in the Housing Division under the supervision of Arthur F. Young, Chief, by Aaron Josowitz, Assistant Chief, Nathan Krevor, Chief, Coordination and Research Branch, and Paul F. Coe.

The Statistical Methods Division was largely responsible for developing new procedures to obtain a more accurate count of housing units. This work was supervised by Joseph Waksberg, Division Chief, Morton Bolsen and Walter M. Perkins. Assistant Division Chiefs, and Barnett Denton and Charles D. Jones.

Geographic plans and procedures were developed in the Geography Division under the supervision of William T. Fay, Chief, and Robert C. Klove and Gerald J. Post, Assistant Division Chiefs, with the assistance of Robert E. Durland, Margery H. Eliot, and Jacob Silver. Data collection activities were administered by the Field Division, Paul R. Squires, Chief, and Richard C. Burt and Dean H. Weber, Assistant Division Chiefs, with the assistance of John Kuntz and Stanley Matchett, as well as the directors of the Bureau's regional offices.

Systems and processing procedures were developed in the Systems Division, Sol Dolleck, Chief, under the direction of Morris Gorinson, Assistant Division Chief. Florence Wright assisted by Orville M. Slye, was responsible for the clerical procedures and Roger O. Lepage, assisted by John Murphy, Jr., C. Eden Moody, and Judith E. Jones, was responsible for the computer programing.

The manual processing and microfilming of the questionnaires were performed in the Jeffersonville Census Operations Division, under the supervision of Joseoh F. Arbena, Chief, and Robert L. Hagan, Population and Housing Census Operations Manager, assisted by Charles L. Adams and John C. Campbell. William L. Pangburn supervised the microfilming operation.

FOSDIC and computer processing were performed in the Processing Division under the supervision of M. Douglas Fahey, Chief, and E. Richard Bourdon and James W. Shores, Assistant Division Chiefs. Development of the automatic microfilming equipment was directed by Anthony A. Berlinsky. Publications planning, editing, and printing were performed in the Administrative and Publications Services Division, Cecil B. Matthews, Chief, under the direction of Raymond J. Koski, John F. Lanham, Jr., and Gerald A. Mann.

Robert B. Volght, Special Assistant in the Office of the Director, and Sherry L. Courtland made many important contributions to the planning and coordination of the 1970 census program.

SUGGESTED CITATION

U.S. Bureau of the Census Census of Housing: 1970 BLOCK STATISTICS Final Report HC(3)-166 Durham, N.C. Urbanized Area

U.S. Government Printing Office Washington, D.C., 1971

For sale by the Superintendent of Documents U.S. Government Printing Office Washington, D.C. 20402, or any Department of Commerce Field Office.

Price \$1.75

1970 CENSUS OF HOUSING

Block Statistics

DURHAM, N.C. URBANIZED AREA

CONTENTS

		Page
	List of HC(3) Block Statistics Reports	п
	Introduction	IV
	Facsimiles of Questionnaire Page and Respondent Instructions	x
TA	BLES	
1	Characteristics of Housing Units and Population, for Places of 2,500 Inhabitants' or More: 1970	N.C.—1
2	Characteristics of Housing Units and Population, by Blocks: 1970	N.C2

Maps identifying the blocks covered herein are included in or accompany this report.

LIST OF HC (3) BLOCK STATISTICS REPORTS

The specific names listed below each State refer to urbanized areas; "Selected Areas" refer to other areas of the State which have contracted with the Census Bureau to provide block statistics.

eport	A	Report number	Area	Report number	Area	Report number	Area
umber	Area	1011041	7.02				
	ALABAMA	36	Hartford	69	Decatur		MARYLAND
	Diversity where	37	Meriden	70	Joliet	106	Baltimore
1	Birmingham	38	New Britain	71	Peoria	107	Selected Areas
2	Gadsden	39	New Haven	72	Rockford	1.07	DEFECTED ATOUS
3	Huntsville	40	Norwalk	73	Springfield		
4	Mobile	41	Stamford	74	Selected Areas		
5	Montgomery	42	Waterbury				MASSACHUSETTS
6	Tuscaloosa			1	INDIANA		
7	Selected Areas			1		108	Boston
			DELAWARE	75	Anderson	109	Brockton
	ALASKA	43	Wilmington	76	Evansville	110	Fall River
		40	winnington	77	Fort Wayne	111	Fitchburg-Leominster
8	Selected Areas			78	Indianapolis	112	Lawrence-Haverhill
			DISTRICT OF COLUMBIA	79	Lafayette-West Lafayette	113	Lowell
	ARIZONA	1	187 L.*	80	Muncie	114	New Bedford
	ANIZUMA	44	Washington	81	South Bend	115	Pittsfield
9	Phoenix			82	Terre Haute	116	Springfield-Chicopee-Holyok
10	Tucson			83	Selected Areas	117	Worcester
11	Selected Areas		FLORIDA				
• •		45	Fort Lauderdale-Hollywood		IOWA		
		45	Jacksonville		IUWA		MICHIGAN
	ARKANSAS	40	Miami	84	Cedar Rapids		MICHIGAN
12	Fort Smith	47	Orlando	85	Davenport-Rock Island-Moline	118	Ann Arbor
13	Little Rock-North Little Rock		Pensacola	86	Des Moines	119	Bay City
14	Pine Bluff	49		87	Dubuque	120	Detroit
	Selected Areas	50	St. Petersburg	88	Sioux City	121	Flint
10	Selected Areas	51	Tallahassee	89	Waterloo	122	Grand Rapids
		52	Tampa	90	Selected Areas	123	Jackson
	CALIFORNIA	53	West Palm Beach	1 30	DEIECTED ATOUS	124	Kalamazoo
		54	Selected Areas		KAN040	125	Lansing
16	Bakersfield				KANSAS	126	Muskegon-Muskegon Heights
	Fresno		GEORGIA	91	Topeka	127	Saginaw
18	Los Angeles-Long Beach			92	Wichita	128	Selected Areas
19	Oxnard-Ventura-Thousand Oaks		Albany	93	Selected Areas		
	Sacramento	56	Atlanta	93	Selected Aleas		
21	Salinas	57	Augusta				
	San Bernardino-Riverside	58	Columbus		KENTUCKY		MINNESOTA
	San Diego	59	Macon	1		129	Duluth-Superior
	San Francisco-Oakland	60	Savannah	94	Lexington	130	Minneapolis-St. Paul
25	San Jose	61	Selected Areas	95	Louisville	131	Selected Areas
	Santa Barbara			96	Selected Areas	131	Selected Aleas
27	Simi Valley		HAWAII				
28	Stockton			1	LOUISIANA	1	
29	Selected Areas	62	Honolulu				MISSISSIPPI
		63	Selected Areas	97	Baton Rouge	100	Dilaul Culfmont
	COLORADO			98	Lafayette	132	Biloxi-Gulfport
	BOEDINADO		IDAHO	99	Lake Charles	133	Jackson
30	Colorado Springs		IDANO	100	Monroe	134	Selected Areas
31	Denver	64	Boise City	101	New Orleans		
	Pueblo	1	-	102	Shreveport		MISSOURI
	Selected Areas	1	ILLINOIS			1	Kanana Olta
		1	ILLINUIS		MAINE	135	Kansas City
	CONNECTICUT	65	Aurora-Elgin	1		136	St. Joseph
	CONNECTICUT	66	Bloomington-Normal	103	Lewiston-Auburn	137	St. Louis
34	Bridgeport	67	Champaign-Urbana	104	Portland	138	Springfield
34 35	Bristol	68	Chicago-Northwestern Indiana	105	Selected Areas	139	Selected Areas

Report number

MONTANA

- 140 Billings
- Great Falls 141
- Selected Areas 142

NEBRASKA

Area

- 143 Lincoln
- 144 Omaha Selected Areas 145

NEVADA

146 Las Vegas 147 Reno

NEW HAMPSHIRE

- 148 Manchester
- 149 Selected Areas

NEW JERSEY

- 150 Atlantic City
- 151 Trenton
- 152 Vineland-Millville
- 153 Selected Areas

NEW MEXICO

154 Albuquerque 155 Selected Areas

NEW YORK

156	Albany-Schenectady-Troy
157	Binghamton
158	Buffalo
159	New York-Northeastern
	New Jersey
Part	1 - New York City
Part	2 – New York Portion
	Outside New York City
Part	3 - Northeastern New Jersey
160	Rochester
	O

Syracuse 161

- 162 Utica-Rome
- 163 Selected Areas

NORTH CAROLINA

205

206

207

Pittsburgh

Reading

Scranton

- 164 Asheville
- 165 Charlotte
- 166 Durham

	Report number	Area	Report numbe
		7.000	
	167	Fayetteville	208
	168	Greensboro ,	209
	169	High Point	210
	170	Raleigh	1
	171	Wilmington	1
	172	Winston-Salem	
	173	Selected Areas	211
		NORTH DAKOTA	
	174	Fargo-Moorhead	
		OHIO	212
		UHIU	
	175	Akron	214
		Canton	215
	177	Cincinnati	ſ
	178	Cleveland	1
	179	Columbus	216
1	180	Dayton	217
	181	Hamilton	1 217
	182	Lima	
1	1 183	Lorain-Elyria	
1		Mansfield	218
	185	Springfield	219
ļ	186	Steubenville-Weirton	220
Ì	187	Toledo	221
	188	Youngstown-Warren	222
	189	Selected Areas	
		OKLAHOMA	
	190	Lawton	223
	191	Oklahoma City	224
1	192	Tulsa	225
	193	Selected Areas	226
		ODECON	228
		OREGON	229
1	194	Eugene	230
	195	Portland	231
	196	Salem	232
	197	Selected Areas	233
		PENNSYLVANIA	235 236
	198	Allentown-Bethlehem-Easton	237
	199	Altoona	238
	200	Erie	239
	201	Harrisburg	240
	202	Johnstown	241
	203	Lancaster	242
	204	Philadelphia	243
1	205	Dittahurah	1 744

port mber

- 208 Wilkes-Barre 09 York
- 10 Selected Areas

RHODE ISLAND

Area

Providence-Pawtucket-11 Warwick

SOUTH CAROLINA

- 212 Charleston 213 Columbia
- Greenville 14
- Selected Areas 15

SOUTH DAKOTA

- 216 Sioux Falls
- Selected Areas 217

TENNESSEE

- 218 Chattanooga
- 219 Knoxville Memphis
- 221 Nashville-Davidson
- 222 Selected Areas

TEXAS

223 Abilene 224 Amarillo 25 Austin 26 Beaumont 27 Brownsville 228 **Corpus Christi** 29 Dallas 230 El Paso Fort Worth 231 232 Galveston 33 Harlingen-San Benito 234 Houston 235 Laredo 236 Lubbock McAllen-Pharr-Edinburg 237 238 Midland Odessa 239 40 Port Arthur 241 San Angelo San Antonio 242 243 Sherman-Denison 244 Texarkana 245 **Texas City-La Marque**

Tyler

246

number Area 247 Waco 248 Wichita Falls

Report

249 Selected Areas

UTAH

- 250 Ogden Provo-Orem 251
- 252 Salt Lake City

VERMONT

253 Selected Areas

VIRGINIA

- 254 Lynchburg
- Newport News-Hampton 255
- 256 Norfolk-Portsmouth
- Richmond 257
- 258 Roanoke
- Selected Areas 259

WASHINGTON

- 260 Seattle-Everett
- 261 Spokane
- 262 Tacoma 263
 - Selected Areas

WEST VIRGINIA

- 264 Charleston
- 265 Huntington-Ashland
- 266 Wheeling
- 267 Selected Areas

WISCONSIN

- 268 Green Bay
- 269 Kenosha
- 270 Madison
- Milwaukee 271
- Racine 272
 - Selected Areas 273

WYOMING

274 Selected Areas

PUERTO RICO

- 275 Mayagüez
- 276 Ponce
- 277 San Juan
- 278 Selected Areas

INTRODUCTION

GENERAL	١V
Urbanized areas	IV
Maps and block identification	IV
Content of the tables	v
Symbols	v
Data collection procedures	v
Processing procedures	VI
DEFINITIONS AND EXPLANATIONS OF SUBJECT CHARACTERISTICS	VI
Self-enumeration and census questionnaire	VI
Comparability with 1960 data	VI
Total population	VII
Housing units and group quarters	VII
Year-round housing units	VII
Occupied housing units	VII
Race	VII
Tenure	VIII
Plumbing facilities	VIII
Units in structure	VIII
Persons per room	VIII
Average number of rooms	VIII
Average value	VIII
Average contract rent	VIII
One-person households	VIII
With female head of family	VIII
With roomers, boarders, or lodgers	ıx
ACCURACY OF THE DATA	IX
Editing	ix
Block number check	IX
FACSIMILES	x
Questionnaire page showing	~
roo-percent nousing questions	х
Respondent instructions for the 100-percent housing questions	XI

GENERAL

This report presents statistics from the 1970 census, by blocks, on general characteristics of housing units and population. Legal provision for this census, conducted as of April 1, 1970, was made in the Act of Congress of August 31, 1954 (amended August 1957), which codified Title 13, United States Code.

This report series contains 278 reports (as listed on page II). Most of the reports (236) relate to a specific urbanized area, as well as to some nearby contiguous territory included for reasons explained below in the section on "Urbanized areas." The remaining reports (42) relate to other types of areas (e.g., smaller cities, counties, etc.) where local authorities contracted with the Census Bureau to collect, process, and publish the data on a block basis. In 1960, a similar contractual technique was utilized but the basic block statistics program was limited generally to cities of 50,000 inhabitants or more (i.e., the built-up fringes around the cities were not covered).

A major portion of the information compiled from the 1970 Census of Housing will appear in Volume I, Housing Characteristics for States, Cities, and Counties. For a description of Volume I, as well as other elements of the data dissemination program of the 1970 Population and Housing Census, see the "Publication and Computer Summary Tape Program" statement at the end of this report.

Urbanized areas.---An urbanized area consists of a central city, or cities, and surrounding closely settled territory. The central city must have reported a population of 50,000 or more in 1960, in a special census conducted by the Census Bureau since 1960, or in the 1970 census. Under certain circumstances, "twin cities" with a combined population of 50,000 or more form the basis of an urbanized area. More detailed information on the criteria used to designate urbanized areas and determine their boundaries appears in the 1970 Census of Housing HC(1)-A reports and the 1970 Census of Population PC(1)-A reports.

As suggested by the rules above, the urbanized areas ultimately used in the tabulations of the 1970 census could not be completely recognized or defined until the final population counts were available. Since the precise delineation and numbering of blocks is quite costly and is therefore done only for areas where block statistics will be prepared, a preliminary determination of each urbanized area was made prior to the actual enumeration. The preliminary boundaries were purposely drawn somewhat beyond the anticipated final boundaries because the information on density of settlement was not yet available. Thus, for virtually all urbanized areas, there is some immediately adjacent territory for which the information was collected on a block basis. Because the extra cost of tabulating and publishing the block data for this type of territory is comparatively minor, data for blocks outside urbanized areas appear in the reports for those areas. On the other hand, block data are generally not provided for urbanized areas which are recognized for the first time in 1970.

Maps and block identification.—The maps included with these reports identify the location and number of each block and the boundary and number of each census tract or block numbering area.

A block is usually a well-defined rectangular piece of land bounded by streets or roads. However, it may be irregular in shape or bounded by railroad tracks, streams, or other features. The block is the specific numbered area as shown on the map.

Census tracts are small areas into which large cities and metropolitan areas are divided for statistical purposes. Tract boundaries are established cooperatively by a local committee and the Bureau of the Census and are generally designed to achieve some uniformity of population characteristics, economic status, and living conditions. Initially, the average tract had about 4,000 residents. Tract boundaries are established with the intention of being maintained over a long time so that comparisons may be made from census to census.

In untracted places, block numbering areas are used. They are established by arbitrarily dividing the city along major streets, railroads, or other physical boundaries to facilitate numbering the blocks in groups of fewer than 1,000. The boundaries of block numbering areas have no statistical significance but are merely for convenience in mapping and tabulating.

In numbering the blocks, a separate series is used for each census tract or block numbering area. Thus, the location of each block for which data are presented is determined by referring both to the block number and the census tract or block numbering area. In some cases, a city or other political boundary divides a block. The data shown are for the block represented by the land area as bounded and numbered on the block map.

The block number was assigned to each block on a map suitable for block numbering, prior to the enumeration. In some instances, the map was several years old and did not recognize construction of new streets or disappearance of others. Insofar as possible, the map was corrected for changes that were discovered prior to enumeration. In other cases, it was not feasible to make corrections. Hence the map does not always reflect the blocks as they existed on the ground at the time of the enumeration. For example, a block as shown on the map may have been divided into two blocks. The housing units in the newly subdivided blocks would be assigned the one block number shown on the map even

though two blocks existed at the time of enumeration. On the other hand, two blocks as shown on the map may have been merged into one. In the enumeration, the intent was to identify which housing units were physically located in each of the two former blocks and assign the respective block number to each portion, even though only one block existed at the time of enumeration.

Content of the tables.—In the urbanized area block publication program, table 1 summarizes the statistics for each place of 2,500 inhabitants or more and table 2 contains the statistics for the individual blocks summarized to the tract or block numbering area. In the contract block program, one table provides statistics for individual blocks as well as summaries for each tract or block numbering area and each place or area.

In some instances, the blocked area excludes a part of a tract or excludes the rural portion of an extended city (a city having one or more large portions, usually at the boundary of the city, with relatively low population density). Therefore, the tract and place totals cover only the blocks included in this report.

Block identification, total population, and total year-round housing units are shown for every block containing living quarters. For some blocks, the table shows total population but no housing units because all the people live in group quarters. For other blocks, the table shows housing units but no population because all the units are vacant. Blocks (or tracts) with no year-round housing units and no population are shown on the map but do not appear in the tables.

Symbols.—Percents which round to less than 0.1 are not shown but indicated as zero. A dash "-" repre-

sents zero. Three dots " . . . " indicate that the data are being withheld to avoid disclosure of information for individual housing units, or that the base for an average, percentage, or ratio is too small for it to be shown. The symbol '#'' next to a block number indicates that contract rent was allocated for 20 percent or more of the renter-occupied units. The dagger symbol (†) identifies blocks for which tabulations are not available because of processing errors. If there are any such blocks in the area covered by this report, population and housing unit counts for these blocks are presented on page XII; the summary figures for places and tracts (or block numbering areas) include data for these blocks; i.e., the totals contain the above-mentioned counts as well as imputed data for the various characteristics.

Data collection procedures. — The 1970 census was conducted primarily through self-enumeration. In 1960, self-enumeration was first introduced on a nationwide scale as a substitute for the traditional census direct interview.

A census questionnaire was delivered by postal carriers to every household several days before Census Day, April 1, 1970. This questionnaire contained certain explanatory information and was accompanied by an instruction sheet; in certain areas with comparatively large proportions of Spanish-speaking persons, a Spanish version of the instruction sheet was also enclosed.

In the larger metropolitan areas and some adjacent counties, altogether containing about three-fifths of the population of the United States, the household was requested to fill out and mail back the form on Census Day. Approximately 87 percent of the households did so. The mailedback forms were reviewed by the census enumerator (or, in some localities, a census clerk) and if the form was determined to be incomplete or inconsistent, a followup was made. The bulk of these followups were made by telephone, the rest by personal visit. For the households which did not mail back their forms, a followup was also made, in almost all cases by personal visit and in the remainder by telephone. Vacant units were enumerated by personal visit.

For the remaining two-fifths of the population, the household was requested to fill out the form and give it to the enumerator when he called; approximately 80 percent did so. Incomplete and unfilled forms were completed by interview during the enumerator's visit.

Three types of questionnaires were used throughout the country: 80 percent of the households answered a form containing a limited number of population and housing questions, and the remainder, split into 15percent and 5-percent samples, answered forms which contained these questions as well as a number of additional questions.

The subjects covered in this report are those which were collected on a 100-percent basis. That is, the questions for these subjects appeared on all three questionnaires, the 80percent, 15-percent, and 5-percent forms.

Processing procedures.—The 1970 census questionnaires were specially designed to be processed by FOSDIC (Film Optical Sensing Device for Input to Computers). Respondents and enumerators (and for some few items, census clerks) marked the answers in predesignated positions which could be "read" by FOSDIC, from a microfilm copy of the questionnaire, onto computer magnetic tape.

The tape containing the information from the questionnaires was processed on the Census Bureau's computers through a number of editing and tabulation steps. One of the end results of this operation was a computer tape from which the tables in this report were prepared on a cathode-ray-tube phototypesetting machine at the Government Printing Office. Another end result was the summary tape which is available for purchase, as described in the "Publication and Computer Summary Tape Program" statement at the end of this report.

DEFINITIONS AND EXPLANATIONS OF SUBJECT CHARACTERISTICS

Self-enumeration and census questionnaire .- As stated in the introductory text of this report, the 1970 census was conducted primarily through self-enumeration. The response, therefore, was based principally on the questionnaire and its accompanying instruction sheet. Furthermore, census takers were instructed to read the questions directly from the questionnaire in their telephone and personal visit interviews. The questionnaire page containing the housing questions asked on a 100-percent basis and the page of the respondent instruction sheet which relates to these questions are reproduced on pages X and XI, respectively. The definitions and explanations given below for each subject are, to a considerable extent, drawn from various technical and procedural materials used in the collection of the data. This material helped the enumerative personnel to understand more fully the intent of each question and thus to resolve problems or unusual cases. Also included is certain explanatory information to assist the user in the proper utilization of the statistics.

Comparability with 1960 data.—Although the 1970 data are generally comparable with the data collected in 1960, certain changes have been introduced. The 1960 inquiry regarding owner occupancy has been subdivided to show a separate category for cooperatives and condominiums in 1970. The 1960 question on cooking equipment was broadened to cover "complete kitchen facilities" in 1970; i.e., an installed sink with piped water, a range or cookstove, and a mechanical refrigerator. On the other hand, the 1960 question on "condition of housing unit" (i.e., sound, deteriorating, or dilapidated) was eliminated because of serious problems with response reliability.

There have also been changes in the scope of some of the tabulations. Data on characteristics of housing units are limited in 1970 to yearround units because of the difficulty of obtaining reliable information for vacant units held for migratory labor or for seasonal occupancy. Moreover, the total counts of housing units given in this report for each block. tract or block numbering area, and place or area are limited to yearround housing units. (Counts of the total housing inventory, including vacant units held for migratory labor and seasonal occupancy, are given for census tracts in series PHC(1), and for States, cities, and counties in series HC(1)-A and HC(1)-B.)

The tabulations on value and contract rent refer to slightly different sets of housing units in 1970 than in 1960. Summarized generally, the difference is that the 1970 data exclude units on places of 10 acres or more whereas the 1960 data exclude units on farms; more specific information can be obtained by comparing the rent and value definitions in the present report with those in 1960 Census of Housing Volume I. Separate figures are shown in this report for occupied units with Negro head of household. In 1960, this type of tabulation related to the total of all household heads other than white; Negro household heads constituted 95 percent of this total in 1960 for the Nation as a whole, but this proportion varied widely among areas.

Total population.—The total population is the count of all persons living in the block including those in group quarters. The population for each block is subdivided into the following groups expressed as percent of the total population: Negro, in group quarters, under 18 years, and 62 years and over.

In accordance with census practice dating back to 1790, each person enumerated in the 1970 census was counted as an inhabitant of his usual place of residence, which is generally construed to mean the place where he lives and sleeps most of the time. This place is not necessarily the same as his legal residence, voting residence, or domicile. In the vast majority of cases, however, the use of these different bases of classification would produce substantially the same statistics, although there may be appreciable differences for a few areas.

Implementation of this practice has resulted in the establishing of residence rules for certain categories of persons whose usual place of residence is not immediately clear. Furthermore, this practice means that persons were not always counted as residents of the place where they happened to be found by the census enumerators. Persons without a usual place of residence were, however, counted where they were enumerated. Detailed information on residence rules is given in the 1970 Census of Population PC(1)-A reports.

Housing units and group quarters.— All living quarters are classified in the census as either housing units or group quarters. Usually, living quarters are in structures intended for residential use (e.g., a one-family home, apartment house, hotel or motel, boarding house, mobile home or trailer, etc.). Living quarters may also be in structures intended for nonresidential use (e.g., the rooms in a warehouse where a watchman lives), as well as in tents, caves, old railroad cars, etc.

A housing unit is a house, an apartment, a group of rooms, or a single room occupied or intended for occupancy as separate living quarters. Separate living quarters are those in which the occupants do not live and eat with any other persons in the structure and which have either (1) direct access from the outside of the building or through a common hall or (2) complete kitchen facilities for the exclusive use of the occupants. The occupants may be a single family, one person living alone, two or more families living together, or any other group of related or nonrelated persons who share living arrangements (except as described in the next paragraph on group quarters). Both occupied and vacant housing units are included in the housing inventory, except that mobile homes, trailers, tents, etc. are included only if they are occupied.

Group quarters are living arrangements for institutional inmates or for other groups containing five or more persons not related to the person in charge. Group quarters are located most frequently in institutions, boarding houses, military barracks, college dormitories, fraternity and sorority houses, hospitals, monasteries, convents, and ships. A house or apartment is considered group quarters if it is shared by the person in charge and five or more persons unrelated to him, or if there is no person in charge, by six or more unrelated persons. Information on the housing characteristics of group quarters is not collected in the census.

Year-round housing units .--- Data on housing characteristics in the 1970 census reports are limited to yearround housing units; i.e., all occupied units plus vacant units intended for year-round use. Vacant units intended for seasonal occupancy and vacant units held for migratory labor are excluded because it is difficult to obtain reliable information for them. In this report, the housing unit counts are also limited to year-round units. Counts of the total housing inventory, however, are given for census tracts in series PHC(1), and for States, cities, and counties in series HC(1)-A and HC(1)-B.

Occupied housing units.—A housing unit is classified as occupied if a person or group of persons is living in it at the time of enumeration or if the occupants are only temporarily absent, for example, on vacation. However, if the persons staying in the unit have their usual place of residence elsewhere, the unit is classified as vacant.

A count of vacant year-round units may be derived by subtracting the sum of owner- and renter-occupied from the total number of year-round units. The count of vacant year-round units thus obtained includes units for sale or rent, units sold or rented but not yet occupied by the new owner or renter, units held for the occasional use of the owner, and units held off the market for other reasons.

Race.—The classification by race shown for occupied housing units refers to the race of the head of the household occupying the unit. Units with Negro heads of household are shown separately as percentages of owner- and renter-occupied housing units. The concept of race as used by the Census Bureau does not denote clear-cut scientific definition of biological stock. Rather, the data represent essentially self-classification by people according to the race with which they identify themselves.

Tenure.—A housing unit is "owner occupied" if the owner or co-owner lives in the unit, even if it is mortgaged or not fully paid for. A cooperative or condominium unit is "owner occupied" only if the owner or coowner lives in it. All other occupied units are classified as "renter occupied" including units rented for cash rent and those occupied without payment of cash rent.

Plumbing facilities. --- The category "with all plumbing facilities" consists of units which have hot and cold piped water inside the structure as well as a flush toilet and a bathtub or shower inside the structure for exclusive use of the occupants of the unit. "Lacking some or all plumbing facilities" means that the unit does not have all three specified plumbing facilities (hot and cold piped water, as well as flush toilet and bathtub or shower inside the structure), or that the toilet or bathing facilities are also for the use of the occupants of other housing units.

Units in structure.—Statistics on the number of housing units in a structure are presented in terms of the number of units in one-unit structures and in structures of 10 or more units. The data on units in 10-ormore-unit structures, however, are based on responses to the inquiry on number of units at the building address (item A on facsimile of questionnaire), and therefore, may be understated in blocks containing structures with two or more addresses.

Persons per room.—"Persons per room" is computed by dividing the number of persons in the unit by the number of rooms in the unit. The category "1.01 or more persons per room" indicates an average of more than one person to a room. The figures are shown separately for all occupied units and for occupied units with all plumbing facilities.

Average number of rooms.—Rooms to be counted include whole rooms used for living purposes, such as living rooms, dining rooms, kitchens, bedrooms, finished recreation rooms, family rooms, etc. Not counted as rooms are bathrooms, porches, balconies, foyers, halls, half-rooms, kitchenettes, strip or pullman kitchens, utility rooms, unfinished attics, basements, or other space used for storage.

The average number of rooms (arithmetic mean) was computed by dividing the sum of the rooms for each tenure group by the number of owner- or renter-occupied units, respectively. The questionnaire contained a terminal category of "9 rooms or more." For purposes of the computation, the terminal category was given a mean value of 10. As a result, 10 rooms is the arbitrary maximum average which could be obtained for any block.

Average value.—Value is the respondent's estimate of how much the property (house and lot) would sell for if it were for sale. Value data are limited to owner occupied one-family houses on less than 10 acres, without a commercial establishment or medical office on the property. Cooperatives, condominiums, mobile homes, and trailers are excluded from the value tabulations.

The average value (arithmetic mean) was computed by dividing the sum of the values by the number of owner-occupied units for which value is shown. Value was reported in class intervals, the lowest and highest intervals being "Less than \$5,000" and "\$50,000 or more," respectively.

For purposes of the computation, the midpoints of the intervals were used except that a mean of \$3,500 was assigned for values less than \$5,000 and a mean of \$60,000 was assigned for values of \$50,000 or more. As a result, \$3,500 is the arbitrary minimum and \$60,000 is the arbitrary maximum average which could be obtained for any block. Average value is rounded to the nearest hundred dollars.

Average contract rent.---Contract rent is the monthly rent agreed to, or contracted for, regardless of any furnishings, utilities, or services that may be included. Contract rent data exclude one-family homes on a place of ten acres or more. The average contract rent (arithmetic mean) was computed by dividing the sum of the rental amounts by the number of renter-occupied units for which cash rent was paid; units for which no cash rent was paid were excluded from the computation. Contract rent was reported in class intervals, the lowest and highest intervals being "less than \$30" and "\$300 or more," respectively. For purposes of the computation, the midpoints of the intervals were used except that a mean of \$25 was assigned for rents less than \$30 and a mean of \$350 was assigned for rents of \$300 or more. As a result, \$25 is the arbitrary minimum and \$350 the arbitrary maximum average which could be obtained for any block. Average contract rent is rounded to the nearest dollar.

One-person households.—The data in this column refer to the number of housing units occupied by only one person.

With female head of family.—Housing units are occupied by either "families" or "primary individuals." The term "family" refers to the head of the household and all (one or more) other persons in the household related to the head by blood, marriage, or adoption. If nobody in the household is related to the head, then the unit is not occupied by a family but by a "primary individual."

A housing unit occupied by a "family" may or may not contain persons unrelated to the head of the family, such as roomers, boarders, servants, etc.

The category "female head of family" comprises all housing units occupied by families with female heads regardless of their marital status. Included are female heads of families with no spouse and female heads of families whose husbands are living away from their families, as for example, husbands in the Armed Forces living on military reservations.

With roomers, boarders, or lodgers.— This column refers to the number of housing units containing one or more roomers, boarders, or lodgers. Not included as "roomers, boarders, or lodgers" are foster children or wards, servants who live in, companions, and partners.

ACCURACY OF THE DATA

Editing .--- Human and mechanical errors occur in any mass statistical operation such as a decennial census. Errors during the data collection phase can include failure to obtain required information from respondents, obtaining incorrect or inconsistent information, and recording information in the wrong place or incorrectly. Errors can also occur during the field review of the enumerator's work, the clerical handling of the guestionnaires, and the various stages of the electronic processing of the material. Careful efforts are made in every census to keep the errors in each step at an acceptably low lovel. Quality control and check measures are utilized throughout the census operation. As was done for the 1950 and 1960 censuses, evaluative material on many aspects of the 1970 census will be published as soon as the appropriate data are accumulated and analyzed. A major concern in the evaluation work is to ascertain, insofar as possible, the degree of completeness of the count of both population and housing units.

The objective of the processing operation is to produce a set of statistics that describes the Nation's housing as accurately and clearly as possible. To meet this objective, certain unacceptable entries were edited.

Whenever information was missing, an allocation procedure was used to assign an entry, thereby eliminating the need for a "not reported" category in the tabulations. The assignment was based on related information reported for the housing unit or on information reported for a similar unit in the immediate neighborhood. For example, if tenure for an occupied unit was omitted but a rental amount was reported, the computer automatically edited tenure to "rented for cash rent." On the other hand, if the unit was reported as rented but the amount of rent was missing, the computer automatically assigned the rent that was reported for the preceding renter-occupied unit.

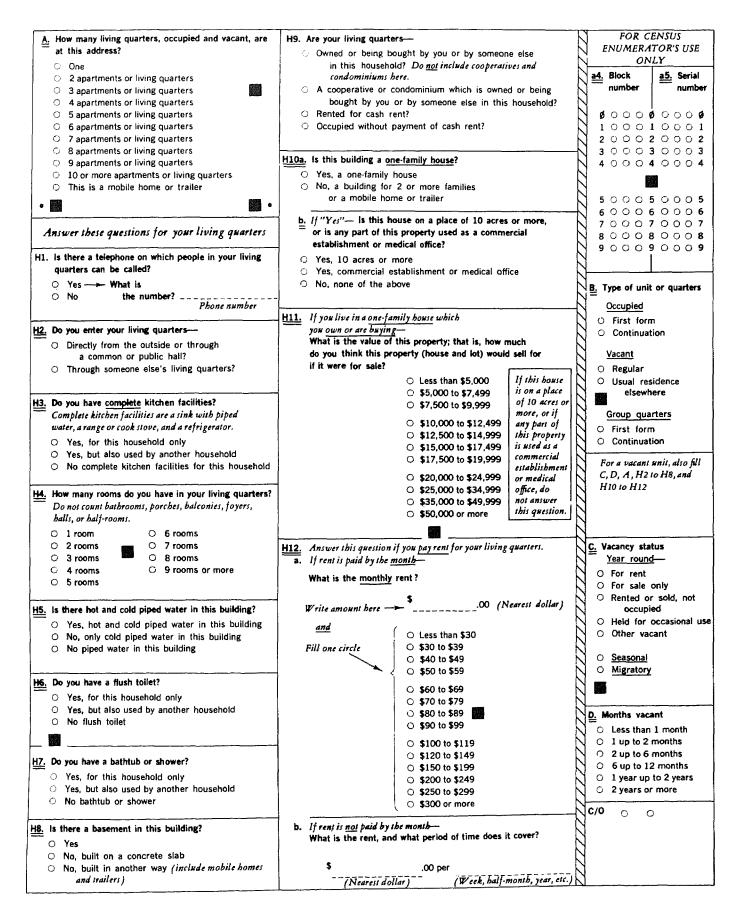
A similar procedure was used when the information reported for an item was inconsistent with other information reported for the unit. For example, if a housing unit was enumerated as having no piped water but having both a bathtub (or shower) and flush toilet for the exclusive use of the occupants of the unit, the computer edited water supply to "hot and cold water," a category considered to be consistent with the reported bathing and toilet facilities. Specific tolerances were established for the number of computer allocations that would be permitted. If the number of corrections was beyond tolerance, the questionnaires in which the errors occurred were clerically reviewed. If it was found that the errors resulted from damaged questionnaires, improper microfilming, faulty reading by FOSDIC of undamaged questionnaires, or other types of machine failure, the questionnaires were reprocessed.

Block number check .---- Through a detailed edit accomplished largely on the electronic computer, most of the errors in reporting block numbers were corrected. A control tape was created, listing the block numbers shown on the map for each enumeration district and each census tract. In certain large metropolitan areas, the control tape also contained the serial numbers assigned to each housing unit in the block. For each questionnaire, the computer compared the serial number and/or the block number, the enumeration district, and the census tract to the control tape. When an inconsistency was detected or when the block number on the questionnaire was blank, the computer changed the block number or assigned a number that was consistent with the control tape.

Specific tolerances were established for the number of block number changes and reassignments that would be permitted for each enumeration district. If the number was bevond tolerance, a clerical review was performed. In the clerical review, the enumerator's records were examined for comments and explanations, the addresses of the housing units involved were checked with the map, and block numbers were assigned as appropriate. Clerical review was required also when the control tape contained block numbers which were not reported by the enumerator.

INTRODUCTION—Continued

FACSIMILE OF QUESTIONNAIRE PAGE SHOWING 100-PERCENT HOUSING QUESTIONS



INTRODUCTION—Continued

FACSIMILE OF RESPONDENT INSTRUCTIONS FOR THE 100-PERCENT HOUSING QUESTIONS

- A. Mark only one circle. This address means the house or building number where your living quarters are located.
- H1. Mark Yes and enter telephone number, even if the telephone is in another apartment or building.
- H2. Mark the second circle only if you must go through someone else's living quarters to get to your own.
- H3. The kitchen sink, stove, and refrigerator do not have to be in the same room.

Also used by another household means that someone else who lives in the same building, but is not a member of your household, also uses the equipment. Mark this circle also if the occupants of living quarters now vacant would also use the equipment.

- H4. Count only whole rooms used for living purposes, such as living rooms, dining rooms, kitchens, bedrooms, finished recreation rooms, family rooms, etc. Do not count kitchenettes, strip or pullman kitchens; utility rooms; or unfinished attics, basements, or other space used for storage.
- H5. Mark hot water even if you have it only part of the time.
- H6, H7. See instructions for H3 for meaning of Also used by another household.
- H8. A house has a basement if there is enclosed space in which persons can walk upright under all or part of the building. A house on a concrete slab has no basement and no air or crawl space below it. A house built in another way is one directly on the ground or resting on a foundation or posts to provide crawl space.
- H9. Owned or being bought means that the living quarters are owned outright or are mortgaged. Also mark Owned or being bought if the living quarters are owned but the land is rented.

Mark **Rented** for cash rent if any money rent is paid. Rent may be paid by persons who are not members of your household.

Occupied without payment of cash rent includes, for example, a parsonage, a house or apartment provided free of rent by the owner, or a house or apartment occupied by a janitor or caretaker in exchange for services.

- H10. A commercial establishment is easily recognized from the outside; for example, a grocery store or barber shop. A medical office is a doctor's or dentist's office regularly visited by patients. If your house is on a place of 10 acres or more and also contains a commercial establishment or medical office, mark Yes, 10 acres or more.
- H11. Include the value of the house, the land it is on, and any other structures on the same property. If the house is owned but the land is rented, estimate the combined value of the house and the land.
- H12. Report the rent agreed to or contracted for, even if the furnishings, utilities, or services are included.
 - a. If you pay rent by the month, write in the amount of rent and fill one circle.
 - b. If rent is not paid by the month, answer both parts of b. For example, \$20 per week, \$1,500 per year, etc.
- H13. If exact costs are not known, estimate as closely as possible. Report amounts even if bills are unpaid or are paid by someone else. If the bills include utilities or fuel used also by another apartment or a business establishment, estimate the amounts for your own living quarters. If gas and electricity are billed together, enter the combined amount on the electricity line and bracket ({) the two utilities.

CORRECTION NOTE

(The revisions described below are not reflected in the tables of this report.)

The following figures refer to blocks in Durham County for which tabulations are not available (see explanation of dagger symbol (†) on page V of text):

page v or c	ext /.		¥
Block		Population	Year-round housing units
Tract 2	Block 217	36	18
	Block 218	77	30
	Block 219	101	67
	Block 301	41	9
	Block 302	54	21
	Block 304	43	30
	Block 305	64	27
	Block 306	43	22
	Block 307	2	2
	Block 308	37	16
	Block 309	39	19
	Block 310	72	23
	Block 311	64	27
	Block 313	16	9
	Block 314	32	13
	Block 315	86	38
	Block 316	23	12
	Block 317	17	15
	Block 318	51	27
	Block 319	54	27
	Block 320	41	20
	Block 321	73	31
	Block 322	25	12
	Block 323	55	20
	Block 324	3	1
Tract 18.01	Block 115	54	18
	Block 116	41	14
	Block 117	19	5
	Block 118	78	26
	Block 119	4	1
	Block 120	13	4
	Block 121	29	9
	Block 123.	22	11
	Block 201	74	24
	Block 202.	24	6
	Block 203	9	3
	Block 205	8	6
	Block 207	55	13
	Block 208	42	13
	Block 209	104	27
	Block 317	22	6
	Block 318	45	12
	Block 319	284	79
	Block 321	20	5
	Block 324	15	3
	Block 325	12	4
	Block 903	70	22
	Block 904	50	15
	Block 905	21	8
	Block 931	72	22
	Block 932	20	8
	Block 933	4	2
	Block 934	535	157
	DTOCK 204	000	207

In Durham County tract 1, a portion of the data shown for block 603 refers to block 301. The corrected population and year-round housing unit counts for these two blocks are: block 301--305 and 88 and block 603--51 and 17.

In Durham County tract 18.03, the data shown for block 905 and a portion of the data shown for block 104 refer to tract 20.04, blocks 105 and 104, respectively. A portion of the data shown for tract 18.03 block 105 refers to block 907. In tract 18.03, the data shown for block 951 (which is nonexistent) refer to block 948. In addition, the data shown for tract 20.04, block 905 (which is nonexistent) refer to block 105. The corrected population and year-round housing unit counts for these blocks are: tract 18.03, block 104--35 and 12, block 105--42 and 12, block 907--124 and 31, and block 948--14 and 5; and in tract 20.04, block 104--277 and 94 and block 105--52 and 16.

In Durham County, the data shown for tract 20.02, block 913 (which is nonexistent) refer to tract 20.01, block 913. The corrected counts for block 913 are 349 population and 123 year-round housing units.

In Durham County tract 2, the counts for omitted block 312 are 1 population and 1 year-round housing unit.

Table 1. Characteristics of Housing Units and Population, for Places of 2,500 Inhabitants or More: 1970

North Carolina

_
text]
see
оls,
γmbo
ofs
ling
reor
pug
Ic.)
ہ ت
erag
, 0
rcent
(per
uret
Ē
rived
r der
e for
wm base fai
fi u fi
nini
For
its.
ĩ
sing
hou
tory
igra
E Ta
Vacan
pug
D0
0502
RT 51
vacon
vde v
exclu
-
Date

		Percen	Percent of total population	aopulation		Year-round housing units	nousing units		ļ			i	!		Occupied	Occupied housing units	15						
2112					 		Units in –	1			Owner				Ϋ́	Renter			1.01 or more tersons per room	re Dom			1
Places						Lacking		Struc- tures		Lacking some					Lacking some		verade			4trA	-		With room-
	-		5	Un 62	52	or all		oţ		or all	Averoge				-		con-		d	~		emale t	oard-
	Total		graup	Ę	12	plumbing		10 or		plumbing	number	Average	Per.	ā				Per-					ers,
	populo		duar-	8			struc	more		focili-	oţ	value	Cent			of		Cent			house-		5
	UQIE	negro	Ters ye	SI	er (0101			stinu	10101	ties	100115	dollars)	Negro	Total		-		Negro	Total				dgers
																				$\left \right $			Γ
Durham	95438	65	8	29 12	12 31725	5 939	20036	2413	13597	304	5.9	17900	24	16500	564	4.1	79	42	264]	2498	5675	4439	1388

			ent of to			·····	ir-round h									Occupie	d housin							
Blocks								Units	in			Owner					Renter			per	r more sons room			
Biocks Within Census Tracts	Total popu- lo- tion	Ne- gro	In group quor- ters	Un- der 18 years	62 years and over	Total	Lock- ing some or ull plumb- ing facili- ties	One- unit struc tures	Struc- tures of 10 or more units	Total	Lack ing some or all plumb- ing facili- ties	Aver- age num- ber of rooms	Aver- age value (dol- lars)	Per- cent Negro	Total	Lack- ing some or all plumb- ing facili- ties	Aver- age num- ber of rooms	Aver- oge con- tract rent (dal- lars)	Per- cent Negro	Total	With all plumb- ing facili- ties	One- person house- holds	With female head of family	With room- ers, board- ers, or lodg- ers
101 102 103 104 105 106 107 108 109 110 111 112 113 114 115 116 201 202 203 206# 207 208 209 210 214 215 216 217 218 219 220 221 222 223	7444 200 23 51 32 45 55 117 45 52 25 42 15 29 78 11 4 5 5 40 15 25 50 8 51 117 45 5 40 15 26 99 92 50 38 51 127 46 15 1133 52 50 15 117 45 51 129 29 50 29 51 129 29 51 129 29 51 129 29 51 129 29 51 29 29 51 29 29 51 29 29 29 51 29 29 29 20 20 20 20 20 20 20 20 20 20 20 20 20	5 		31 255 24 22 8 11 27 29 25 387 388 200 9 20 30 40 415 216 26 39 37 30 8 40 44 423 24 39 37 30 8 8 40 44 42 23 24 35 37 30 8 20 52 38 37 38 20 52 53 20 53 20 53 20 53 20 53 20 53 20 53 20 53 20 53 20 53 20 53 20 20 53 20 20 20 20 20 20 20 20 20 20 20 20 20	10 25 20 4 4 33 19 14 6 7 6 13 21 8 36 50 20 10 20 10 20 10 20 10 20 10 20 10 20 5 5 20 4 4 4 4 33 5 11 4 6 5 5 20 4 21 5 5 5 5 21 5 5 5 5 5 5 5 5 5 5 5 5 5	2667 6 8 9 211 12 4 19 17 40 14 5 2 13 6 9 26 7 2 1 5 2 13 6 11 38 16 12 15 36 12 12 36 12 12 36 12 12 13 5 2 1 13 14 14 15 15 16 17 17 17 17 17 17 17 17 17 17 17 17 17		1988 6 8 9 21 11 12 17 40 14 5 3 8 4 7 3 8 4 7 3 12 13 40 14 15 13 40 14 15 13 40 14 15 13 40 12 13 40 14 15 13 40 12 13 40 12 13 40 12 13 40 12 13 40 12 13 40 12 13 40 12 13 40 12 13 40 12 13 40 12 13 40 12 13 40 12 13 13 40 12 13 13 13 13 12 12 13 13 12 12 13 13 12 12 13 13 12 12 13 12 12 13 12 13 13 12 13 13 12 13 13 12 13 13 13 13 13 13 13 12 13 13 13 12 13 13 12 13 13 12 13 13 13 13 13 13 13 13 12 13 13 12 13 13 12 13 13 12 13 13 13 12 13 13 15 15 15 15 15 15 15 15 15 15	315	1464 6 7 17 8 11 14 19 11 19 13 5 7 7 4 3 3 4 4 9 18 10 27 10 27 10 20 27 10 20 27 10 20 27 10 20 27 20 27 20 20 20 20 20 20 20 20 20 20	5	5.5 5.6 5.1 6.0 5.2 5.8 5.2 5.7 5.7 5.7 5.7 5.7 5.7 5.7 5.7 5.7 5.7	14700 13100 13100 13000 14000 13600 13700 12900 20800 13800 13700 13800 13800 13800 13800 13800 1300 1000 1300 1300 1300 1000 1300 1000 1300 1000 1300 1000 1000 1500 1500 1500 1500 1500 1500 1500 1500 1500 1500 1500 1500 1500 1500 1500 1500 1500 1500 1500 11400 15100 11400 11400 11400 11400 11400 11400		1145 17 3 3 1 3 4 6 3 2 1 3 4 6 3 2 1 3 4 6 3 2 1 3 4 6 3 2 1 3 4 6 3 2 1 3 4 6 3 2 1 3 4 6 3 3 1 2 1 3 4 6 3 3 4 6 5 7 1 1 2 1 3 6 3 1 1 2 1 3 6 3 1 2 1 3 6 3 1 2 1 3 6 3 1 2 1 3 6 3 1 2 1 3 6 3 1 2 1 3 6 3 1 2 1 3 6 3 1 2 1 3 6 3 7 - 2 6 9 4 1 5 7 8 8 3 - 2 6 9 4 1 5 7 8 8 3 6 3 7 - 2 6 9 4 1 5 7 8 8 2 1 1 3 6 3 7 - 2 6 9 4 1 5 7 8 8 2 1 3 7 - 2 6 9 4 1 5 7 8 8 2 1 3 7 - 2 6 9 4 1 5 7 8 8 2 1 3 7 - 2 6 9 4 1 5 7 8 8 2 1 3 7 - 2 6 9 4 1 5 7 8 8 2 2 1 8 7 8 8 8 7 8 8 8 7 8 8 8 7 8 8 8 7 8 8 8 7 8 8 8 8 8 8 7 8 8 8 8 8 7 8 8 8 8 8 8 8 8 8 8 8 8 8		4.4 	104 - - - - - - - - - - - - - - - - - - -	6	113 	112 	$\begin{array}{c} 372 \\ 2 \\ -5 \\ 2 \\ -5 \\ 2 \\ -5 \\ 2 \\ -5 \\ 2 \\ -5 \\ -5$	307 	39
301 305 305 307 307 308 309 310 310 311 313 313 314 313 315 314 316 317 317 318 318 319 321 321 322 322 401 402 403 404 404 404 405 404 406 404 407 408 408 404 414 414 415 414 416 501 502 505 503 506 504 505 505 506 510 512 511 514 516 516 517 518	303 2 45 40 80 105 100 42 26 71 36 73 52 86 146 54 141 54 155 86 86 146 54 145 54 145 54 155 86 86 146 54 145 54 155 86 86 146 54 155 155 100 125 126 146 145 155 100 125 126 146 146 145 155 126 146 146 145 146 145 155 166 146 146 146 146 147 155 166 146 146 147 155 166 146 146 146 147 155 166 146 146 147 155 166 146 146 147 155 166 146 147 155 155 166 146 147 155 155 155 155 146 147 155 155 155 155 166 146 147 155 155 155 155 155 155 146 147 155 155 155 155 155 155 155 15		4	 43 220 34 38 28 29 23 38 29 23 38 29 23 38 29 23 36 30 29 23 36 30 29 21 24 26 	7 18 9 6 10 12 13 10 4 6 6 2 8 4 6 6 12 3 10 4 7 11 7 7 7 7 7 7	87 16 16 16 10 20 10 20 10 20 10 20 10 20 20 10 20 20 20 20 20 20 20 20 20 2		02 6 16 14 29 35 10 20 10 26 20 10 26 20 10 26 20 10 26 20 10 26 20 10 26 20 10 23 10 23 10 26 20 10 26 20 10 26 20 10 26 20 10 26 20 10 26 20 10 26 20 10 26 20 10 26 20 10 26 20 10 26 20 10 26 20 10 20 10 26 20 10 26 20 10 26 20 10 26 20 10 17 80 10 9 13 43 6 10 9 13 43 6 10 17 80 10 10 17 80 10 10 17 80 10 10 10 17 80 10 10 10 10 17 80 10 10 10 10 17 80 10 10 10 10 10 17 80 10 10 10 10 10 10 10 10 10 1	2	12 10 19 30 11 9 22 18 7 24 20 30 30 13 8 9 6 11 8 9 6 11 8 9 6 11 8 9 6 11 8 9 6 11 8 9 6 11 8 9 6 11 12 22 18 10 19 22 18 7 24 20 30 31 18 9 6 11 8 9 6 11 8 9 6 11 8 9 6 11 8 9 6 11 8 9 6 11 8 9 6 11 8 9 6 11 8 9 6 11 8 9 6 11 8 9 6 11 8 9 6 11 8 9 6 11 8 9 6 11 8 9 6 11 8 9 6 11 8 9 6 11 8 9 6 11 8 9 7 33 3 29 3 10 7 6 9 11 13 13 12 9 11 15 15 15 16 16 17 17 17 15 16 17 17 15 15 16 16 17 17 17 17 17 17 17 17 17 17			112600 12600 13100 12600 14500 13700 11700 16000 13600 14700 16800 16500 12600 1		3577215411223243440 16447768153663152.741642340 16447068153663152.741642340 1832		.	89 87 <				$\begin{array}{c} 1 \\ 2 \\ 5 \\ 3 \\ 4 \\ 1 \\ 3 \\ 2 \\ - \\ 1 \\ 5 \\ 4 \\ 1 \\ 2 \\ 4 \\ 1 \\ 3 \\ 1 \\ 3 \\ - \\ 2 \\ 1 \\ 1 \\ 2 \\ 2 \\ - \\ 1 \\ 7 \\ - \\ - \\ - \\ 8 \\ 2 \\ 2 \\ 1 \\ 3 \\ 5 \\ 2 \\ 1 \\ 2 \\ 3 \\ 6 \\ 2 \\ 3 \\ 2 \\ 1 \\ 8 \\ 8 \\ 1 \\ 3 \\ - \\ 2 \\ 1 \\ 1 \\ 2 \\ 2 \\ - \\ 1 \\ 7 \\ - \\ - \\ - \\ - \\ - \\ - \\ - \\ - \\ -$	$\begin{array}{c} & & & \\ & & & & \\ & & & & \\ & & & & \\ & & & & \\ & & & & \\ & & & & \\ & & & & \\ & & & & \\ & & & & \\ & & & & \\ & & & & \\ & & & & \\ & & & & \\ & & & & \\ & & & & \\ & & & & \\ & & & & \\ & & & & \\ & & & & \\ &$	- - - - - - - - - - - - - - - - - - -

(Data exclude vacant seasonal and vacant migratory hausing units. For minimum base for derived figures (percent, average, etc.) and meaning of symbols, see text)

		1		al popul			r-round h						igures (p	ercent,	average,	etc.) ond Occupie	meaning d housin		Dols, see	e lext]				
Blocks								Units	in		.	Owner					Renter	<u></u>		per	or more rsons room			
Within Census Tracts	Total popu- la- tion	Ne. gro	in group quar- ters	Un- der 18 yeors	62 years ond over	Total	Lack- ing some or all plumb- ing focili- ties	One- unit struc- tures	Struc- tures of 10 or more units	Totol	Lack- ing some or all plumb- ing facili- ties	Aver- age num- ber of rooms	Aver- age value (dol- iars)	Per- cent Negro	Total	Lack- ing some or all plumb- ing facili- ties	Aver- age num- ber of rooms	Aver- age con- troct rent (dol- lors)	Per- cent Negro	Total	With all plumb- ing facili- ties	One- person house- hoids	With female head af family	With room- ers, board- ers, or ladg- ers
601# 602# 603 605 605 606 608 609 610	77 62 53 53 54 75 71 36 67 53			20 31 25 36 33 33 37 28 22 28	20 15 19 6 4 7 7 8 12 21	33 21 18 17 17 22 23 16 24 20		25 21 16 17 17 22 23 16 24 20		19 13 10 11 16 17 19 11 16		5.3 5.5 6.0 5.9 5.9 5.6 5.9 5.5	11800 11400 11800 11700 12100 12600 14600 14100 12700 14100		14 8 6 1 5 4 3 6 4		4.1 5.1 4.8 5.2 5.8 5.5	89 89 84 95 83 		 	1 1 - 1 - 2	10 2 3 - 3 3 5 4	3 4 3 1 2 3 1 2 1 3	2
611 613 613 615 616 617 618 619 621 621	58 47 222 70 49 55 37 63 89 35 6			17 26 23 26 18 32 26 14 24 21 14	26 6 23 10 20 12 20 27 19 14 23 67	24 16 9 25 22 16 22 17 22 41 12 41	1	24 16 9 25 22 16 17 17 20 15 12		18 13 8 22 19 15 17 12 15 13 7	1	5.6 5.5 5.1 5.5 5.1 5.5 5.1 5.5 5.4 4.8	14100 15300 15500 14700 13200 17600 14200 15300 12800 10800 13000		4 3 1 3 1 5 5 7 28 5	····	4.2 4.2 4.6 5.0 3.7 5.4	 86 75 78 78 86		1 1 1 1 2		2 - 1 3 1 3 4 1 12 -	3 1 3 1 2 5 2 - 4 7 3	2 1 1 1 1 1 1 1 1 1 1 1 1 1 1 1 1 1 1 1
2 106 107 119 113 114 115 116 117 118	2711 37 99 11 35 120 21 14 54 69 63	15		24 30 9 23 18 43 29 35 29 22	17 3 15 55 23 17 14 21 13 17 13	1100 11 34 6 13 54 6 7 17 22 23]4 	692 11 21 6 11 46 6 17 20 23	86	518 7 19 3 8 39 6 5 13 17 15	4 1 - - - - - -	5.9 5.4 5.5 5.2 6.5 5.6 7.6 6.9	15900 8000 10800 13200 21900 17300 32900 18100 18600	541111111	511 4 15 3 4 13 - 1 4 5	10	4.2 5.1 4.4 5.4 5.0	90 72 87 123 94	18	38	35	2227 5 2 11 1 2 2 3	98 3 - 2 3 1 - 1	46 - - 1 - 1 1
119 120 201 202 203 204 205 206 208 208	42 159 82 7 18 39 109 55 37 22	13 	13	36 28 23 6 33 26 11 30 27	2 15 21 86 22 10 6 13 14 5	12 58 33 4 8 15 35 25 13 8		12 48 25 9 17 18 10		12 35 17 8 14 7		6.6 6.0 5.4 6.7 6.6 4.6	22700 19300 11200 11200 11200 15600 11500 13300		23 15 7 9 21 10 6 7		4.9 4.7 3.6 4.1 4.8 4.1 5.2 4.3	126 81 56 68 96 88 90 78	30 - - - - - - - - -	1 1 3 1	1 1 3 1	11 4 1 4 2 4 3	- 2 3 2 2 1 2 2 1 2	1 1 1 2 -
210 211 212 213 214 215 216 217† 218†	6 56 64 95 124 98 25 1 1	14 	- - - - + + +	50 16 34 31 34 42 20 † †	16 20 13 13 13 11 16 1 1	3 24 22 24 43 31 12 †	1 - - 6 1 - t t	16 15 18 16 15 4 † †		14 9 12 9 1 1 1 1	- - - - t t	5.4 5.5 6.0	15400 8400 11000 8800 15800 t t	- 14 - 67 - 33 t t	9 13 12 30 20 7 1 1		3.8 4.5 3.4 4.5 3.4 4.5 5.3 t t	84 61 72 62 71 78 t t	- 58 23 75 11 † †	2 4 10 5 7 7	··· 2 4 8 5 -+ + + +	4 1 12 6 2 1 1	2 6 4 5 7 2 † †	
219† 301† 302† 305† 306† 308† 309† 310†		, † † † † † † † †	+ + + + + + + + + +	• † † † †	, + + + + + + + + + + + + + + + + + + +	† † † † †	† † † † †	† † † † † †	+ + + + + + + + + + + + + + + + + + +	*****	, † † † † † † †	† † † † † †	, † † † † † † † † † †	**********	+ + + + + + + + +	, † † † † † † †	*****	* * * * * * * *	****	- 1 2 2 2 2 2 2 2 2 2 2 2 2 2 2 2 2 2 2	*******	, † † † † † † † †	, † † † † † † † † †	***
3111	T T T T T T T T T T T T T T T	1 1 1 1 1 1 1 1 1 1	1 † † † † † †	" † † † † † † † † † † † † † †	, , , , , , , , , , , , , , , , , , ,	, † † † † † † † † † †	***	, † † † † † † †	* * * * * * * * * * * *	* * * * * * *	, 	, † † † † † † † †	, † † † † † † † † †	1 1 1 1 1 1 1 1 1 1 1 1 1 1 1 1 1 1 1	· + + + + + + + +	, † † † † † † † †	, † † † † † † †	 	1 1 1 1 1 1 1 1 1 1 1 1 1 1 1 1 1 1 1	† † † † † †	† † † † † † †	- † † † † † † † † †	, † † † † † † † † †	, † † † † † † † † †
3231 324†	† †	† †	† †	t t	† †	† †	t t	† †	T T	† †	1 1	t t	ť	Ť	† †	† †	† †	t	1	† †	† †	1	† †	Ť
3.01	2981 23 180 21 32 188 172 9 30 44 73 66	46 		29 30 26 5 25 29 18 33 27 27 32 21	13 4 12 43 13 6 4 - 7 9 15 24	1179 7 67 13 14 68 78 3 14 17 27 24	32	511 3 41 3 4 58 14 5 13 18 18	42 - - 41 - -	303 2 39 6 1 22 11 3 6 11 14	5	5.2 5.0 4.9 5.4 5.0 5.1	11600 13400 11000 13500 9800 9400 14700	38 - - 5 - 33 73 57	815 5 28 7 13 45 64 10 11 15 9	22	3.8 4.8 3.9 3.5 4.4 4.1 4.0 4.0 4.0 4.0 4.0	71 82 81 80 72 81 113 72 49 73 73	42 - - - - - - - - - - - - - - - - - - -	128 3 - 1 3 - 1 2 2	125 	265 1 12 6 4 6 12 2 3 8 1	190 2 7 3 7 3 3 2 3	59 1 1 2 3

BLOCK STATISTICS

			ent of to			r		iousing u								Occupie	d housing							1
Blocks								Units	in			Owner					Renter			per	r more sons room			
Within Census Tracts	Total popu- la- tion	Ne. gro	in group quar- ters	Un- der 18 years	62 years and over	fotal	Lack- ing some or all plumb- ing facili- ties	One- unit struc- tures	Struc- tures of 10 or more units	Total	Lack- ing some or all plumb- ing facili- ties	Aver- age aum- ber of rooms	Aver- age value (dol- lars)	Per- cent Negro	Total	Lock- ing some or all plumb- ing facili- ties	Aver- age num- ber of rooms	Aver- age con- tract rent (dol- lars)	Per- cent Negro	Total	With all plumb- ing facili- ties	One- person house- holds	With female head of family	With room- ers, board- ers, or lodg- ers
115 116 117# 118 119 120 201 202 203# 204	140, 55 49, 32 1 34 8 51 153 16	100 91 100 59 	16	41 29 41 16 53 13 33 41 56	13 11 6 25 6 25 2 11 6	48 20 15 11 8 5 20 57 4	5 - - - - - - - - - - - - - - - - - - -	19 4 11 8 2 2 6 14 		14 1 4 7 2 2 3 4 	1	4.4 5.9 	9700	100 57 	33 18 11 4 3 17 50	4 - 	3.2 3.2 3.9 3.5 4.2 3.6	45 46 38 62 57	100 89 100 100 - 18 76 	15 5 4 - 3 - 12	13 5 4 - 3 - 11	13 1 3 3 3 4 18	11 7 3 3 2 	1 1 - - - 2 3
205 #	73 90 98 85 102 80 63 142 67 81	100 100 46 49 95 96 95 67 -		40 38 39 33 40 39 37 30 15 25	8 12 10 5 17 11 18 10 25 19	25 31 35 29 36 29 20 60 29 31	- - 2 3 1 1 - -	18 11 13 15 21 16 17 9 13	-	10 7 7 10 6 9 8 7 6 12		4.9 5.4 3.9 4.9 6.0 4.9 4.6 5.4 5.8 7.0	7600 9800 7300 11400 12000 11100 9200 6700 15000 14000	100 100 71 40 83 89 88 88 86 -	13 24 26 19 28 17 12 48 22 17		3.9 3.1 4.2 3.7 3.5 4.0 3.5 3.7 3.8 4.6	60 56 71 59 52 53 49 70 71 82	100 100 27 42 100 100 100 56 6	6 9 5 3 9 6 4 8 2 -	6 9 5 3 9 6 4 8 2 -	6 7 8 7 9 4 2 13 6 7	8 7 3 6 8 7 5 17 1 5	1 4 1 1 1 1 3 1 4
302 303 304 305 306 307 308 309 310 311 312	80 98 75 100 88 38 - 69 72 80 23	50 87 88 51 13 8 8		23 29 15 33 16 - 23 7 18 4	18 9 27 14 8 21 - 13 21 19 52	40 36 32 42 37 16 1 35 38 41 15	- - - 3 3 - - 3 3 - - - 3 3 - - - 3 3 - - - 3 - - 2 - 1 - - 4 - 1 - - 1 - - - - - - - - - -	13 15 21 15 12 6 13 6 11 4		9 8 11 3 8 1 4 5 11 6	- - - - - - - - - - - - - - - - - - -	5.3 5.5 5.6 5.4 5.8 6.8 7.8	12500 10400 7700 10100 13000	38 82 50 	29 24 20 37 25 15 22 27 27 9	- 1 - 2 3 2 1 3 1	3.4 4.1 3.2 3.1 3.9 4.3 4.3 4.3 3.5 3.6	67 79 55 48 70 67 92 105 75 104	46 90 89 36 - 14 7 -	3 4 3 8 3 1 1 -	3 4 3 8 3 1 - 1 -	14 6 7 14 10 5 11 11	2 8 7 12 6 2 4 2 4 3	2 2 2 3 1 4 5 3 1
3.02 101 102 103 105 106 107 108 109	3695 20 47 44 36 28 10 26 105 80	3		22 25 26 23 19 14 - 19 31 25	19 15 14 19 21 10 12 8 14	1580 6 17 12 10 5 9 36 27	22 - - - - - - 2	848 3 17 12 10 5 9 26 27	204	677 1 15 15 11 10 4 8 22 22	9 	6.6 6.5 6.7 6.5 6.2 6.5 6.2 5.9	20000 25900 19300 20800 26600 26600 18600 16000	1	835 5 2 1 - 1 1 14 5	12 	4.2 4.0 - 4.6 5.4	100 85 78	4	28 1 - - - - 2 -	26 - - - 2 - 2	399 1 3 4 2 2 - - 6 1	146 1 1 1 - - 1 3 2	94 2 - - - 2
110 111 112 113 114 115 116 117 118 119	56 50 48 58 60 24 57 28 43 47			34 20 13 22 20 13 28 7 28 34	20 38 44 17 28 21 14 39 40 26	20 21 23 24 22 12 17 11 17 17	- - -	20 17 21 22 20 12 17 11 17 17		15 12 15 18 17 10 16 10 15 17		6.5 5.4 6.0 6.1 6.8 6.9 6.9 8.1 7.5 7.1	19800 13900 14300 17500 18800 25800 24700 35800 26300 24700		4 7 5 1 1 1	- - - 	6.0 5.0 4.7 5.4 	91 86 75 				2 4 6 7 5 3 	3 2 4 4 1 1 3 2	
120	37 34 32 70 74 42 67 157 114 86		-	27 25 20 15 14 16 31 34	27 21 28 24 16 26 18 6 6 9	14 10 11 28 29 18 36 78 46 33	1 	14 10 11 25 26 17 20 17 22 11		12 8 20 23 16 11 4 16 10	1	6.5 7.1 6.9 7.5 6.2 6.8 4.8 5.7	23000 23300 26400 22800 16900 19600 15300 18600 18600		2 2 3 7 6 2 24 72 26 20	···· - - - - - - - - - - - - -	5.1 4.3 4.1 4.1 4.4 3.9	113 108 110 107 104 77				1 2 2 4 6 14 19 6 3	2 3 2 3 4 8 2 11 4 11	1 2 2 2 7 1
210 211 212 213 214 215 301#	87 23 61 97 82 93 55 39 34 21			29 13 23 22 17 39 15 28 18 10	15 35 10 1 15 15 15 13 27 62	36 11 28 36 39 31 21 13 13 9		18 9 13 8 16 29 18 6 10 9		11 6 8 5 14 21 15 4 9 8		5.2 5.5 5.0 4.4 5.3 6.8 7.6 8.1 6.8	12200 13300 19800 13100 15200 22700 18000 20800		5 8 4 1		4.3 4.3 4.2 4.2 7.2 5.6 4.6 	87 102 133 87 119 126 96 102			1	8 2 8 5 7 8 4 2 3 1 6	2124121-2	
304	53 71 128 95 65 170 3 59 86 122	12 61 29 - 3 1		19 21 12 39 32 21 24 15 16	38 17 23 13 9 5 12 27 31	27 29 72 32 27 72 2 24 48 53	1 - - 3 - - - - - - -	19 21 17 10 5 19 8 21 21	- 40 - 26 13 11 -	17 20 15 6 7 5 17 21	1	8.1 6.9 7.0 4.3 5.2 4.9 5.2 5.7 7.5	21000 20800 17800 11300 17500 6700 13300 19900	17 67 	6 9 55 21 64 18 21 29 29	2	3.8 4.6 3.9 3.6 4.3 4.1 3.9 3.6 4.1 4.7	102 96 76 55 93 126 124 122 102 93	- 15 52 10 - - 6 5 -	7 1 2 2 2		6 31 10 8 7 7 12 16 9	2 3 9 2 4 12 1 2 7 3	- 2 2 2 2 2 2 2 2 2 2 2 2 2 2 2 2 2 2 2
314 315 316 317 319 320 321 322	74 12 96 186 4 83 51 61	1 - 11 -		20 25 28 10 23 8 -	16 33 34 18 16 39 71	33 4 45 122 3 32 40 10	1 	4 22 18 24 5 5	13 72 22 2	4 23 7 21 2 5	···· - - - - - - - -	7.9 6.6 7.5 8.6	25300 14400 19500		29 21 105 11 32 5		4.7 4.8 3.4 5.1 3.3 4.2	93 100 95 105 97	10			19 61 10 22 1	5 4 3 - 4	48 8 2 1

(Data exclude vacant seasonal and vacant migratory housing units. For minimum base for derived figures (percent, average, etc.) and meaning of symbols, see text)

	<u> </u>	1	ent of tot	~				ousing u								Occupi	ed housir							
Blocks								Units	in –			Owner					Renter			per	or more sons room			
Within Census Tracts	Total popu- la- tion	Ne- gro	in group quar- ters	Un- der 18 yeors	62 years and over	Total	Lock- ing some or all plumb- ing facili- ties	One- unit struc- tures	Struc- tures of 10 or more units	Total	Lack- ing some or all plumb- ing facili- ties	Aver- oge num- ber of rooms	Aver- age value (dol- lars)	Per- cent Negro	Total	Lock- ing some or all plumb- ing facili- ties	Aver- age num- ber of rooms	Aver- age con- tract rent (dol- lars)	Per- cent Negro	Total	With all plumb- ing facili- ties	One- person house- holds	With female head of family	With room- ers, boord- ers, or lodg- ers
323	104	3	7	23	18	42	2	14	-	15	2	7.3	24900	-	25	-	4.8	93	-	-	-	12	6	4
4.01 104 109 110 111 112 113 114	3260 228 70 19 35 52 51 56 68 68		4 3 - - - - - -	25 27 24 16 20 27 31 20 19 33	17 15 11 26 11 10 4 14 25 12	1209 86 25 7 15 20 17 30 25 22	8	1033 84 25 7 15 20 17 13 25 22	4	845 67 21 7 11 14 15 8 19	2	5.2 5.6 6.1	17500 16400 13300 17300 15700 12300 12600 16800 16700 18800		327 17 3 - 4 5 22 6 4	6 	4.6 4.9 5.4 4.0 5.2	93 100 130 		20 1 2 - 1 - -	20 1 2 - 1 - -	188 16 2 - 1 1 14 1 2	122 5 3 1 3 2 1 5 1 4	35 1 - - - - 1
116 117 118 119 120 123 124 125 201 202	62 80 89 277 76 22 53 19 39 23	-		31 13 33 31 40 28 26 28 26 28 22	15 28 15 6 4 27 2 - 10 35	21 33 31 92 20 10 18 6 12 9		21 33 31 92 20 8 18 6 12 9		20 28 22 63 18 9 18 5 12 9		5.3 4.9 5.3 6.0 7.4 6.7	18300 14900 13000 12300 20000 22500 21300 29100 32800		- 8 27 2 1 - 1 -		5.1 4.6 	93 95 -			- 1241	1 3 4 7 - 2 - - 1	2 4 9 1 - - 1 1	
203 204 205 206 207 208 209 210 211 212	116 22 30 60 68 65 61 29 34 44			26 32 33 25 26 23 7 18	13 27 20 17 13 23 15 41 38 14	45 8 10 23 28 26 24 16 15 17	1 	35 8 10 23 28 26 24 15 17		30 8 10 19 21 20 24 14 12 16	1	6.8 6.8 5.9 6.1 6.0 6.1 5.6 6.8	22100 24100 21400 17100 15500 16100 16800 17800 17100 21600		14 - - - - - - - - - - - - - - - - - - -	1	4.9 - 5.2 5.8 -	161 		1		8 1 3 4 5 7 1	6 1 1 4 3 1 -	1 - - 2 1 - - -
213 214 216 217 218 219 220 221 222 223	46 36 29 39 55 68 89 109 76 59		- - - 95 11 10	22 25 28 31 25 25 36 12	41 47 24 15 20 22 24 2 12 20	17 15 12 15 20 23 29 4 28 24	- - - - - - - - - - - - - - - - - - -	17 13 12 14 18 23 29 13 8		14 13 10 12 16 18 26 5 7		5.9 6.1 6.3 6.6 6.2 6.8	16000 16000 19600 23100 18600 18600 18600 13300		2 2 2 3 5 3 19 17	···· ··· ··· ··· ··· ··· ··· ··· ··· ·	 7.8 4.5 3.4	71 72				1 3 3 2 2 3 6 7	2 1 2 1 3 2 5	1 - - 1 2 - 4 2 1
301 302 303 304 305 307 308 309 310 310 312	14 28 76 101 95 44 80 86 63 7			14 7 20 23 24 21 15 16 19 29	7 36 21 32 16 25 35 24 27 -	7 15 39 49 34 18 36 43 25 3	- - - - - - - - - - - - - -	3 9 13 29 28 15 26 26 12		1 10 14 14 20 14 26 25 11		5.4 6.9 6.2 6.9 5.8 6.3	15600 11900 17700 15900 15700 14700 14500 17100		5 25 28 13 9 16 12	-	3.2 4.6 3.6 4.5 5.9 3.9 3.7 4.4	93 93 72 77 110 84 83 80 				1 7 15 14 2 1 9 10 3	1 8 4 - 5 4	- 1 3 4 2 2 - - 1
313 314 315 316#	24 40 6 76			42 28 67 41	4 18 	6 13 1 22	- - -	6 13 21	- - 1	4 9 15	···· - 		23100 35400		2 3 7	···- ··	 4.1	58		ī 2	ī 2	î 		- 1
4 02 101 102 104 105 106 106 107 108 109 109 110 111 113 114 115 116 116 117 118 120 120 120 121 121 122 123 124	2948 65 31 68 103 70 61 67 83 96 47 61 92 51 54 68 62 47 51 54 68 62 47 51 54 62 47 51 54 62 47 51 52 32 32	2)		24 20 7 37 22 23 12 12 18 19 24 23 33 40 18 24 23 340 18 24 23 18 14 25 29 19 30	177 299 36 16 14 14 23 33 24 29 19 17 8 11 26 19 10 24 20 21 25 21 25 21	1233 33 17 250 34 29 34 36 47 17 27 37 37 21 23 30 24 25 25 23 22 21 18	21 1 - - - - - - - - - - - - - - - - - -	643 13 12 14 22 8 21 22 8 21 22 18 16 11 15 9 14 18 19 18 18 17 8 9 9	125	396 9 7 15 7 15 18 18 12 10 7 12 10 7 15 15 18 14 12 5 4 4		5.1 5.3 5.3 5.4 5.3 5.5 5.8 5.4 5.3 5.8 5.4 5.3 5.8 5.4 5.0 4.6 7.1 4.6 5.3	10100 10400 10400 9900 10700 11400 12700 10200 10500 10500 10500 13300 4800 9800 7300 7300 7700 11300	8 	780 23 94 30 23 10 11 14 23 26 5 5 13 26 13 26 13 26 13 26 13 26 17 18 4 10 17 18 4 10	8 1 - - - - - - - - - - - - - - - - - -	3.4 3.8 3.8 3.4 3.4 4.1 3.7 3.0 5.3 3.4 5.1 8 9.2 7.8 2.4 2.3 8 2.4 2.3 8 2.4 2.3 8 2.4 2.4 2.3 8 2.4 2.4 3.4 3.4 3.4 3.4 3.4 3.4 3.4 3.4 3.4 3	761 697 677 8223 866 796256 697 6058 86 5709 747 709747	19 	120 3 -4 2 2 1 -3 1 7 1 -2 2 4 1 3	1183 - 422 - 1 - 3 - 13 - 71 - 22	314 11 4 14 8 9 14 5 5 5 4 6 4 6 9 9 3 2	138 1 4 6 5 2 5 1 4 - 5 6 4 3 - 3 2 4 4 1 4 2 2	71 22 1 3 - 21 - 1 1 - 22 - 1 - - 1 2 - - - 1 2 - - - -
201 202 203 204 205 211 213	65 35 26 14 7 47 15 18	6 27 		22 29 12 7 13 33 33	17 14 39 21 29 34 27 17	19 13 11 7 3 20 6 6		12 9 7 7 20 6 1		2 5 2 2 15 6 -		5.2 4.3 5.2 -	9300 8100 7200		17 8 9 5 4 - 6		4.8 4.6 3.1 4.4 4.0	79 55 46 49 47	6 - - - -	2 1 1 1 1	2	2 4 3 3 2 1	2 2 - - - 2	2 1 - 1 - 1

BLOCK STATISTICS

DURHAM URBANIZED AREA N.C.-5

		Perc		otal popu		T		nousing u		T			<u> </u>				d housing							
Blocks								Units	in ~			Owner					Renter			per	or more sons room			
Within Census Tracts	Total popu- lo- tion	Ne- gro	In group quar- ters	Un- der 18 years	62 years and over	Total	Lack- ing some or all plumb- ing facili- ties	One- unit struc- tures	Struc- tures of 10 or more units	Total	Lack- ing some or all plumb- ing facili- ties	Aver- age num- ber af rooms	Aver- age value (dol- lars)	Per- cent Negro	Total	Lack- ing some or all plumb- ing facili- ties	Aver- age num- ber of rooms	Aver- age con- tract rent (dol- lars)	Per- cent Negro	Tatal	With all plumb- ing facili- ties	One- person house- holds	With female head of family	With room- ers, board- ers, or lodg- ers
214 215# 217# 218 219 220 221 222 301	31 39 55 40 53 35 33 37 89 35	10 		36 33 26 5 13 23 38 36 37	23 5 20 33 25 17 46 11 16 9	12 15 17 17 25 12 17 12 25 15		8 10 17 17 17 10 17 5 13 2		6 4 13 12 15 5 14 2 8 1	- - - 1 	4.7 4.8 4.8 5.0 5.4 5.4 4.3	8300 9300 8100 9700 10300 9300 9700	- - 7 - 75	6 10 4 5 10 7 3 10 17 13		3.3 3.7 5.2 3.4 5.0 3.4 4.4 3.5	53 56 75 48 81 42 48 62	17 - - 10 - 80 94 15	2 2 2 2 3 4 8 3	2 2 2 2 2 3 - 4 7 3	4 3 6 3 8 3 2 6	 2 3 3 - 3 7 	-
303	38 136 139 21 25 79 35 36 60 86	34 11 4 5 46 100 100 100 93		29 14 10 16 17 23 19 32 37	11 6 5 10 6 17 7 9	15 71 8 15 41 13 15 20 21		5 5 6 2 14 4 5 12 17	9 60 33 - 13 9 - - -	3 	···· ···· ····				12 68 66 7 13 32 12 12 12 13 19		3.5 2.7 3.2 5.4 1.7 3.2 4.0 3.6 4.0 4.7	103 113 110 123 92 97 71 63 67 63	25 13 3 - 100 100 100 79	3 8 5 - 1 3 - 1 3 6	3 8 5 - 1 3 - 1 3 5	4 23 25 2 10 12 2 3 3 4	 3 6 - 4 2 2 3 5	 3 7 3 3 2 - 2 -
314 315 316 317	4 17 147 7	88 85 -		47 42 14	10 29	2 5 37 3	 1 	30 30	···· - - ···	1 3	···· ···· ····	···· ···	· · · · · · · · · ·	···· ··· -	4 34	···· ···-	 4.1	 51 	 79 -	2 11	 2 11 	1 5 	 10 	 1 3
5	4404 2 17 23 28 64 9 41 10 114 49 9 14 16 20 78 77 134 109 54 28 27 151 114 109 54 28 27 105 56 60 62 28 45 62 28 112 205 66 62 28 45 40 41 112 28 57 60 62 28 45 40 40 28 57 60 62 28 45 40 40 40 40 40 40 40 40 40 40	$\begin{array}{c} 57\\ \cdot & \cdot & \cdot \\ 12\\ 4\\ -\\ -\\ -\\ -\\ -\\ -\\ -\\ -\\ -\\ -\\ -\\ -\\ -\\$	4	28 24 22 21 42 22 21 42 22 21 42 22 21 42 22 21 42 22 29 20 35 31 35 5 6 18 29 7 30 31 8 40 7 7 5 6 17 36 8 40 7 7 8 20 7 5 5 6 17 36 8 40 7 7 8 20 7 8 20 7 8 20 7 7 8 20 7 7 8 20 7 7 8 20 7 7 8 20 7 7 8 20 7 7 8 20 7 7 7 8 20 7 7 7 20 20 20 20 20 20 20 20 20 20	$\begin{array}{c} 16\\ 12\\ 4\\ 4\\ 11\\ 0\\ 3\\ 11\\ 5\\ 10\\ 11\\ 2\\ 77\\ 7\\ 2\\ 24\\ 11\\ 12\\ 77\\ 7\\ 2\\ 24\\ 11\\ 12\\ 77\\ 7\\ 2\\ 24\\ 11\\ 12\\ 20\\ 3\\ 25\\ 14\\ 13\\ 18\\ 8\\ -\\ 5\\ 5\\ 6\\ 17\\ -\\ 16\\ 7\\ 6\\ 12\\ 12\\ 25\\ 5\\ 6\\ 17\\ 19\\ 27\\ 25\\ 13\\ 16\\ 18\\ 16\\ 12\\ 19\\ 27\\ 25\\ 13\\ 16\\ 18\\ 16\\ 12\\ 19\\ 12\\ 22\\ 4\\ 8\\ 11\\ 10\\ 10\\ 10\\ 10\\ 10\\ 10\\ 10\\ 10\\ 10$	$\begin{array}{cccccccccccccccccccccccccccccccccccc$	$\begin{array}{c} 35 \\ \vdots \\ - \\ - \\ - \\ - \\ - \\ - \\ - \\ - \\ -$	745 54 106 14 13 24 155 262 56 107 43 139 138 86 12 5356 72 10 159 135 121 895 124 177 157 121 132 10 131 121 132 10 131 132 10 131 132 10 131 132 10 132 132 132 132 132 132 132 132	203 	273	5	6.6 5.6 5.7 5.7 5.7 5.2 5.2 5.8 4.9 5.6 5.2 5.4 5.0 5.5 5.6 5.7 5.5 5.6 5.7 5.7 5.2 5.4 5.0 5.7 5.5 5.6 5.7 5.7 5.7 5.7 5.7 5.7 5.7 5.7 5.7 5.7	12400 	48 - <t< td=""><td>$\begin{array}{c} 1\ 297\\ & \ddots\\ & 7\\ 13\\ 9\\ 7\\ 17\\ & 14\\ & \ddots\\ & 300\\ 15\\ 6\\ 4\\ 21\\ 6\\ 4\\ 11\\ 34\\ 37\\ 7\\ 8\\ 8\\ & \ddots\\ 339\\ 233\\ 300\\ 14\\ 125\\ & \ddots\\ 339\\ 20\\ 15\\ 12\\ 20\\ 61\\ 15\\ 16\\ 16\\ 23\\ 39\\ 29\\ 61\\ 23\\ 39\\ 29\\ 61\\ 23\\ 39\\ 29\\ 61\\ 22\\ 12\\ 20\\ 12\\ 12\\ 20\\ 12\\ 12\\ 12\\ 12\\ 12\\ 12\\ 12\\ 12\\ 12\\ 12$</td><td>25 4 1 2 1 1 2 1 1 2 1 1 2 1 1 2 1 2 1 2 1 2 1 2 1 2 2 2 2 2 2 2 2 </td><td>3.9 3.2 5.4 5.5 5.1 4.1 4.0 5.0 4.3 4.9 3.4 4.1 4.0 5.0 4.3 3.4 3.4 3.4 3.4 3.4 3.4 3.5 5.0 4.3 3.5 5.4 5.4 5.5 5.1 4.1 4.0 5.0 4.3 3.4 4.3 5.0 4.3 3.4 4.3 5.0 4.3 3.4 4.3 5.0 5.4 5.4 5.5 5.1 7.1 7.5 4.5 5.5 7.1 7.5 7.5 7.5 7.5 7.5 7.5 7.5 7.5 7.5 7.5</td><td>65.:593 939 95 449.:53 53 53 547.:56 55 43 1533 866 53 49.:61 62 600 57 88 66 57 95 11 5.:55 54 49.:61 22 53 55 54 49.:61 22 55 55 54 49.:55 55 55 54 49.:55 55 55 55 54 49.:61 55 55 55 55 55 55 55 55 55 55 55 55 55</td><td>533 144 8 - - - - - - - - - - - - -</td><td>204 - 1 - 7 - 7 - 7 - 7 - 7 - 7 - 7 - 7</td><td>199 </td><td>470 </td><td>259 1 1 - 1 2 1 - 1 - - - - - - - - - - - - -</td><td>122 : : 3 : : 3 : : 3 :</td></t<>	$\begin{array}{c} 1\ 297\\ & \ddots\\ & 7\\ 13\\ 9\\ 7\\ 17\\ & 14\\ & \ddots\\ & 300\\ 15\\ 6\\ 4\\ 21\\ 6\\ 4\\ 11\\ 34\\ 37\\ 7\\ 8\\ 8\\ & \ddots\\ 339\\ 233\\ 300\\ 14\\ 125\\ & \ddots\\ 339\\ 20\\ 15\\ 12\\ 20\\ 61\\ 15\\ 16\\ 16\\ 23\\ 39\\ 29\\ 61\\ 23\\ 39\\ 29\\ 61\\ 23\\ 39\\ 29\\ 61\\ 22\\ 12\\ 20\\ 12\\ 12\\ 20\\ 12\\ 12\\ 12\\ 12\\ 12\\ 12\\ 12\\ 12\\ 12\\ 12$	25 4 1 2 1 1 2 1 1 2 1 1 2 1 1 2 1 2 1 2 1 2 1 2 1 2 2 2 2 2 2 2 2 	3.9 3.2 5.4 5.5 5.1 4.1 4.0 5.0 4.3 4.9 3.4 4.1 4.0 5.0 4.3 3.4 3.4 3.4 3.4 3.4 3.4 3.5 5.0 4.3 3.5 5.4 5.4 5.5 5.1 4.1 4.0 5.0 4.3 3.4 4.3 5.0 4.3 3.4 4.3 5.0 4.3 3.4 4.3 5.0 5.4 5.4 5.5 5.1 7.1 7.5 4.5 5.5 7.1 7.5 7.5 7.5 7.5 7.5 7.5 7.5 7.5 7.5 7.5	65.:593 939 95 449.:53 53 53 547.:56 55 43 1533 866 53 49.:61 62 600 57 88 66 57 95 11 5.:55 54 49.:61 22 53 55 54 49.:61 22 55 55 54 49.:55 55 55 54 49.:55 55 55 55 54 49.:61 55 55 55 55 55 55 55 55 55 55 55 55 55	533 144 8 - - - - - - - - - - - - -	204 - 1 - 7 - 7 - 7 - 7 - 7 - 7 - 7 - 7	199 	470 	259 1 1 - 1 2 1 - 1 - - - - - - - - - - - - -	122 : : 3 : : 3 : : 3 :

(Data exclude vacant seasonal and vacant migratory housing units. For minimum base for derived figures (percent, average, etc.) and meaning of symbols, see text)

				tal popul	1	_		iousing u			base for		igures (p	ercent,	uverage,		meaning ed housir		DUIS, SH		<u>-</u>			
Blocks								Units	in			Owner					Renter			per	or more 'sons			
Blocks Within Census Tracts	Total popu- la- tion	Ne- gro	In group quar- ters	Un- der 18 years	62 years and over	Total	Lack- ing some or all plumb- ing facili- ties	One- unit struc- tures	Struc- tures of 10 or more units	Total	Lock- ing some or all plumb- ing focili- ties	Aver- oge num- ber of rooms	Aver- oge value (dal- lars)	Per- cent Negro	Total	Lock- ing some or all plumb- ing facili- ties	Aver- age num- ber of rooms	Aver- age con- tract rent (dol- lars)	Per- cent Negro	Totol	room With all plumb- ing facili- ties	One- person house- holds	With female head of family	With room- ers, board- ers, or lodg- ers
516 517	137 27	100 70	-	29 26	13 11	48 12	1	31 9	-	14 3	-	5.1	8800	100 	33 8	1 1	3.4 4.5	42 53	100 63	7 -	7 -	13 3	8 -	2 -
6 101 102 103 104 105 106 107 108 109	4615 103 63 49 25 337 9 59 45 44	1 7		29 17 33 22 36 18 22 22 18 43	11 10 2 6 - 44 34 24 11	1821 46 23 22 9 165 3 22 20 12	9	1114 10 9 4 1 28 20 12	339 21 	853 7 5 2 1 20 21 17 10	2	8.1	27900 10200 18800 38400 35700 27000	-	819 38 18 19 7 127 1 1 2	6 	4.5 3.9 4.5 3.8 4.4 4.1	132 129 103 104 111 133 	2	33 1 1 1 1	33 - 1 1 - - - - -	280 8 2 6 1 34 3	99 5 2 1 12 12 1 1	75 6 2 - 1 13 1 - -
110 111 112 113 114 115 116 117 118 119	182 154 106 14 172 35 54 90 40 34	6		25 27 19 36 24 17 33 26 33 15	6 10 15 7 17 29 4 18 20 24	70 62 53 5 61 16 20 40 12 16	4 1 1	20 44 19 5 41 9 10 22 12 12		13 35 12 4 28 7 2 17 10 13		6.7	22200 26100 19900 11500 9800 11600 25000 25300		55 25 35 1 31 9 17 19 2 3	3	4.0 4.0 3.6 4.3 4.2 3.1 4.7 	118 99 109 68 66 88		4 1 1 4 1 -	4 - 1 1 1 4 1 -	10 11 14 1 8 7 7 6 -	5 2 1 8 3 1 3 -	6 1 7 - - 2 - -
120 121 122 123 201 202 203 204 204 205 204 205 206	30 26 110 33 202 18 1 91 33 45			13 42 36 36 17 39 46 36	3 4 12 15 11 28 10 9 7	14 7 38 11 69 11 32 11 15		14 7 38 11 62 2 2 26 11 15		9 6 23 11 46 2 2 26 10 14		4.4 9.2 5.6 7.3 6.7 7.5 6.7 6.3	13300 35800 15200 37700 27400 34400 31900 24600		3 15 19 9		4.8 4.2 3.0 4.4	106 83 100 117	20			1 3 2 9 7 7 1 2	 5 3 - 	- 2 1 - 1 -
207	528 70 117 35 79 133 13 47 8 15	4	6	22 40 31 23 19 41 8 38 25 40	10 1 9 15 10 39 2 7	304 20 40 18 34 41 6 17 3 4	1	91 18 31 32 39 3 17	171	44 34 20 2 15 23 4 6		5.5 5.9 5.3 5.6 7.3	14300 17500 12600 16800 18100 18300 		173 6 19 14 17 17 2 9	1	5.1 6.0 4.7 3.4 4.0 5.7 5.4	192 86 105 80 131 117	5	2 3 1 1 2	2 3 1 1 2	41 7 6 7 5 1 2	14 1 4 - 2 - 1	9
221 301 303 304 305 306 307 308 309	62 45 73 48 41 38 94 60 36 93			31 31 38 29 37 43 42 58 46	23 18 33 15 7 5 6 2 - 5	20 17 31 15 14 10 22 17 7 23		20 11 28 15 14 10 22 17 7 23		13 8 25 13 10 20 14 7 22		8.1 9.0	13800 14300 26600 32000 32900 39700 41600 47900 47500 47200		79621 -23 1		5.3 4.9 4.8	118 86 105 - -				23521	321	1 3 - 1 2 - - -
310	40 87 22 86 24 32 223 60 68 73			35 36 46 24 25 50 23 33 40 48	10 10 10 13 13 13 12 6 1	13 24 6 30 11 7 99 21 20 18		13 24 30 10 7 53 21 20 18		13 23 6 30 7 6 40 20 19 15		7.8 5.1 9.2 7.4 6.7 7.3	40800 45000 43300 32300 18200 40800 32300 32100 40200 55300	+	1 - - - - - - - - - - - - - - - - - - -		4.0					2123	- - 1 - 6 3 1 2	- - - 7 - - -
912 913 918 920	7 12 6 36			29 8 50 17	14 17 33	2 5 1 15	··· ~ ···	5 3		5 13	···- - 		23800 31500		···· ···· 2	··· <u>-</u> ····	··· <u>-</u>	····		···· ···		2	···i ···-	
7 101 103 104 105 106 106 108 111 112 113 202 204 206 206 208 209 211	2484 6 13 29 15 17 4 11 5 4 35 78 21 17 28 28 81 51 50 29 48	12 100 85 24 33 		27 67 39 14 53 6 20 31 28 24 32 14 19 55 28 41 21	19 39 31 - 24 - - - 21 38 12 14 32 22 8 8 24 21	917 4 13 6 8 1 3 2 3 6 32 8 6 11 15 29 13 20 11 19	30 - 3 1 1 4 1 1 -	770 8 3 1 6 25 1 5 9 6 10 7 12 11 14		595 4 2 4 6 - 3 5 4 11 3 10 10 8 8	13 	6.3 5.0 6.2 5.0 8.4	29000 13500 8300 10000 26700 11300	3	279 3 6 2 23 8 3 4 11 18 8 10 1	15 	4.7 5.1 4.0 4.7 4.3 3.5 3.6 5.0 4.3 4.4	84 49 73 67 132 59 54 68 109 87	25 22 - 4 - 18 28 .10 27	37 1 3 1 3 3 1 1 3 3	33	149 5 5 5 3 1 1 6 7 2 3	85 3 2 3 1 1 2 2 4 2 2 4 2 2 4	34 1 2 4 - - 3 1 1 2

BLOCK STATISTICS

DURHAM URBANIZED AREA N.C.-7

	Data e		ent of to			1	ir-round i				base for		igures (p	ercent, (verage,		neaning d housin		oois, see	text)		<u> </u>		
Blocks								Units	in			Owner					Renter			per	r more sons room			
Within Census Tracts	Total popu- ta- tion	Ne- gro	In group quar- ters	Un- der 18 years	62 years and over	Total	Lack- ing some or all plumb- ing facili- ties	One- unit struc- tures	Struc- tures of 10 or more units	Total	Lack- ing some or all plumb ing focili- ties	Aver- age num- ber of rooms	Aver- oge value (dol- lars)	Per- cent Negro	Total	Lack- ing some or all plumb- ing facili- ties	Aver- age num- ber of rooms	Aver- age con- tract rent (doi- lors)	Per- cent Negro	Total	With all plumb- ing facili- ties	One- person house- holds	With female head of family	With raam- ers, board- ers, or lodg- ers
212 213 214 216 217 218 219 220 301	25 6 7 51 12 2 15 18 38	100 100 17 6 11		20 33 - 28 25 20 6 37	20 33 29 10 25 40 6 13	9 2 1 5 24 5 1 6 6		9 3 5 5 6 6 11		9 1 - 3 6 4 10		7.0 8.3 8.0	15800 45000 22900		- 3 24 2 - 2 1	· · · · · · · · · · · · · · · · · · ·	3.1	40	- - 100 - 	- 4 1 - 1			3 1 2 3	1 4 - 1 1
302 304 305 306 307 308 309 310 311 313	19 50 23 35 4 6 31 38 25 34	52 100 97 33 - - -		30 39 31 33 23 32 24 35	32 20 17 14 33 42 18 12 15	7 19 7 12 13 13 11 10	3 1 1 - - 1 -	7 19 7 12 13 9 8 11		7 6 4 	- - - -	6.6 5.8 5.6 7.1 5.6 7.6	31400 22100 13300 22700 18900 32400	17	11 3 11 3 3 1	ī 	4.4	68 38 	64 91 - - -	1 2 2 	- 2 2 	3 4 3 1 3	- 3 2 2 2 2 2 - -	1 2 1 - - - -
314	4 41 24 74 71 34 58 74 42 57	- - 1 1 - 2 -		34 21 27 35 32 16 26 23	20 4 13 15 24 27 14 23	1 9 21 22 14 25 29 15 22		12 9 21 22 14 25 29 15 17		12 7 20 18 13 18 25 15 21		9.4 6.5 6.7 6.8 7.1 6.5	40500 18800 47700 54800 20700 21300 28100 26900 27400	-	- 2 1 3 1 5 3 - 1	····		···· ··· ···			- - - -	1 1 2 5 4 6 1 5	- - - - - - - - - - - - - - - - - - -	-
403 404 405 406 408 408 409 410 411 412	26 43 148 2 8 44 49 36 50 47	26		12 42 28 25 11 31 14 26 34	15 12 13 30 18 28 30 15	11 57 24 16 15 19	1 	11 38 16 12 17 16		11 10 32 18 15 9 15 14	1 4	8.0 6.4 6.3 7.3 6.6 6.5	27800 36800 23300 28200 25600 22400 23300 43900		1 15 3 - 6 2 1	- 	4.1 5.2	77 151 		4		1 3 5 2 4 3 2	- 3 2 1 2 -	- - - - - -
413 414 415 501 502 503 504 505 506	21 58 13 18 11 39 33 14 34 34 43	9		24 24 31 33 27 33 24 14 32 9	33 28 8 28 18 18 18 50 24 33	8 21 4 7 3 13 13 8 12 18	1 	8 21 7 13 12 8 12 18		8 16 7 12 10 6 10 16	1 	7.6 7.4 8.4 7.0 9.0 7.9	54100 36600 55000 33300 36100 41300 41000 34200	- - - 10 - - -	- 5 - 3 1 2 2		9.0 					1 1 2 1 3 2 2 2	2	
507 508 509 510 511 513 514	13 62 34 65 33 5 47	8		15 52 12 22 24 45	46 13 27 28 18 20 15	5 17 15 26 13 3 13	- - 1 - - - -	5 17 15 21 13		4 14 13 15 9	- - - -	6.2 5.7 6.3	40600 25400 15900 15300 19400		1 2 11 4 2	····	4.6	82 			- - 1 - 	1 2 3 3 3 	- - 4 3 	- 1 2 - 1
8.01 104 205 209 210 213 215 215	197 2 22 34 56 1 5 20 14 43	37 27 59 100 50 40	28 98 	11 , 9 , 40 10 21 19	13 41 3 2 20 25 14 9	90 2 16 30 1 1 1 5 7 17	31 29 1 -	18 - 2 7 8	59 16 30 13 -	9 		5.6 5.6	16700 	22 - - - 20	77 16 27 13 6 11	28 26 1 -	2.2 2.0 1.3 2.2 3.7 4.2	97 178 96 53 60 69	17 26 17 27	5 1 1 -	5 1 1 -	53 12 20 10 3 4	7	5 2 - 3
8.02 101 102 103 104 105 106 107 108 109 #	1322 147 107 152 52 70 22 33 88	52 82 73 40 6 20 14 64 43	27	25 33 24 12 10 32 12 31	17 18 12 9 17 3 - 5 21 18	546 49 35 67 34 44 1 9 19 33	20 2 3 - - - 1	226 18 25 27 5 2 2 8 11 13		74 3 10 1 - 3 4 1	2	6.1 5.6 	9800	19 20 - 	451 41 32 56 32 43 5 14 29	18 2 3 - - - 1	4.0 3.8 4.7 3.8 3.0 2.9 5.4 3.1 4.2	70 60 65 72 77 79 83 60 56	47 71 69 46 3 14 - 20 71 28 80	49 11 5 - - - 5 3	44 10 3 - - - 5 3	190 14 8 19 17 22 2 8 10 2	95 14 10 7 3 3 4 8	38 3 2 2 2 2
110# 111 112# 113 115# 116 204 207 208 213	46 100 71 45 75 44 1 7 11 34 4	78 47 92 100 83 77 14 36 65 	9	41 27 37 56 21 14 27	7 17 16 13 23 23 23 64 18	13 29 25 11 25 19 1 2 6 15 4		8 15 14 4 17 5 6 5		2 5 2 1 3 4 2	····	6.6 	11300	· · · · · · · · · · · · · · · · · · ·	10 24 23 9 23 16 2 13 	1 7 3 3	4.7 5.0 4.2 4.3 5.1 4.6 4.1	60 75 56 62 65 53 	80 46 83 100 87 94 77 	3 5 5 3 1 	3 3 4 5 3 1 	2 8 2 10 8	4 56 34 4 3 	1 2 1 4 2 2

1			ent of to					ousing units		unimum	base for	derived t	igures (p	ercent,	average,	etc.) and Occupie	meaning ed housin		ibols, sei	e text)			<u></u>	
nt da								Units	in –			Owner					Renter			per	or more sons		<u></u>	
Blocks Within Census Tracts	Total popu- la- tion	Ne- gro	In group quar- ters	Un- der 18 years	62 years and over	Total	Lock- ing some or all plumb- ing focili- ties	One- unit struc- tures	Struc- tures of 10 or more units	Totol	Lack- ing some or all plumb- ing facili- ties	Aver- age num- ber of rooms	Aver- age value (dal- lars)	Per. cent Negro	Τσταί	Lack- ing some or all plumb- ing facili- ties	Aver- age num- ber of rooms	Aver- oge con- tract rent (dol- lors)	Per- cent Negro	per Total	With ali plumb- ing facili- ties	One- person house- holds	With female head of family	With room- ers, board- ers, or lodg- ers
308 309 310 311	5 35 109 64	20 9 16	- 8 -	20 20 11 11	20 14 22 27	2 18 46 39	- - 2	7 18 12	 - - -	4 18 5	 ī	7.4 6.8	17500	- II	13 27 32		3.8 4.2 4.1	83 90 91	31 7 28	-	- -	7 13 21	4 7 3	2 5 1
9 101 103 104 105 106 107 107 108 109 101	2996 10 10 37 118 70 59 29 69 157	96 100 87 100 100 100 100 100		35 30 20 35 45 39 36 28 42 47	13 10 20 3 12 14 9 7 6 8	977 2 4 15 38 25 19 11 20 44	39 	472 1 14 13 6 8 11 22	18 - - - - -	238 9 5 - 6 2 10	3	5.3 4.7 4.8 4.3 	8700 11000 7700 8800 6800	90 100 100 100 100	713 14 27 18 19 5 18 34	34 - - 1 - 1	3.6 3.9 3.6 3.3 3.1 3.4 3.4 3.7	51 91 47 46 41 43 44 55	97 86 100 100 100 100 100 100	203 11 5 7 1 6 12	193 11 5 7 1 6 11	205 9 3 9 1 5 8	228 1 6 - 2 5 13	74 2 3 1 1 2 3
112 113 114 115 116 203 204 205 206 207	276 103 40 38 121 86 50 53 130 -	100 61 100 93 99 98 100 99 -	21	41 36 35 45 25 47 26 25 32 -	7 13 8 5 23 6 26 17 13 -	86 30 12 13 52 30 19 20 37 1	- 2 1 2 1 1 3 2 	35 22 5 29 18 16 6 18		20 12 2 1 17 3 10 3 13	2	5.4 4.9 5.3 5.5	10000 7200 7200 11000 7000	100 50 88 90 	63 18 10 12 33 25 9 17 24	- 2 1 3 2	3.6 4.3 3.4 3.5 3.6 3.6 3.2 3.5 	51 53 59 43 47 48 48 37 45	100 61 100 97 96 100 100 100	20 4 5 3 5 8 2 3 9	20 4 3 4 7 2 3 9	13 8 3 6 17 9 6 4 6	18 4 2 6 9 6 5	5 1 - 1 4 2 - 2 4
209	68 67 96 77 171 30 34 107 92 167	100 100 100 100 64 100 100 100 97 99	3	37 34 29 35 37 47 24 25 38 30	6 9 17 16 15 17 12 16 14 11	22 19 27 23 56 8 13 40 28 63	1 - - 3 1 - 2 3 5	8 12 15 12 31 4 7 16 16 19	- - - - - 1 15	5 9 12 8 21 2 11 7 6		5.1 6.2 4.6	14500 9700 9500 7500 11800 7000 5400 9700	100 100 100 48 100 100 83	16 10 15 31 6 13 29 21 53	1 - - 2 1 - 2 3 5	3.3 4.0 3.7 3.5 4.1 3.3 3.5 3.2 3.9 3.2 3.9	48 52 49 51 62 35 47 48 58 47	100 100 100 100 74 100 100 100 95 100	6 3 5 6 9 1 3 7 7 12	5 5 9 1 3 7 7 11	4 1 5 4 6 1 4 5 17	5 8 9 6 10 3 - 6 8 14	2 2 1 3 - 1 4 5
303	70 67 75 51 105 123 76 64	100 100 94 100 100 100 98		36 31 33 14 26 33 47 45	6 19 16 39 17 17 11 6	24 21 31 32 32 23 16	23-14-1-	11 15 13 15 16 14 4		34388833	···· ···· - - - ····	5.1 5.9 6.3	11000 6500 9600	100 100 100 100	20 17 25 13 24 24 20 13	22	4.2 3.8 3.2 3.7 4.0 4.0 3.7 3.8	53 50 46 50 63 53 53 50 51	100 100 92 100 100 100 100	5 5 2 6 7 5	5 4 5 2 6 6 7 5	73837562	6 7 10 5 13 4 7 4	5 4 1 2 3 6 -
10.01 101 102 103 104 105 107 108 109 110 111	5313 51 61 35 60 47 86 57 55 58 45 87	27 12 11	13	37 35 25 43 32 34 30 35 26 22 13 30	16 24 25 6 15 11 20 18 15 31 33 23	1799 17 22 10 26 16 33 21 18 22 18 22 18 31	45 1 - 1 2 3 2	1154 15 14 7 15 11 26 11 10 10 10	28	677 11 13 10 4 11 7 6 12 11 18	21 1 1	5.9 5.9	9700 9300 9700 8800 9400 8800 10000 11100 10100 10500	9	1048 6 9 14 12 21 14 12 10 5 11	23 - - 1 2 - 2 2	4.3 4.7 4.3 4.0 3.9 4.3 4.3 3.5 4.3 4.1 4.4	59 67 73 54 54 58 57 55 55 55 55	25	197 1 2 1 2 3 4 1 2 - 2	193 1 2 1 2 3 4 1 1 2 2	335 2 2 8 4 11 7 3 2 4 5	356 2 1 3 3 2 3 2 3	49 - - 1 1 1 1 1 1 - -
112 114 115 116 117 201 202 203 204	54 63 98 144 198 847 17 122 69		5	24 32 21 31 34 55 59 23	22 24 25 13 15 9 18 24 33	21 25 36 48 76 243 4 53 35	- 1 2 1 2	13 16 24 35 43 68 28 31		12 12 17 22 17 8 13 20	- 1 2 - - 1 2	5.2 5.6	8300 9400 11600 10800 7900 8200 8200 8200		9 13 19 22 51 231 39	- - - 2 1	4.0 4.1 4.6 5.2 3.8 4.1 4.3	63 73 73 70 57 46 62 59	24 62	2 2 1 6 14 46 2	2 2 1 6 13 46 2	6 7 4 14 40 13	2 6 5 15 123 9	1 1 5 4
205 206 207 208# 209 210 211 212 213	52 39 72 120 43 74 107 77 69			14 31 21 16 28 39 33 17 20	31 15 29 23 26 20 12 27 32	23 15 35 51 17 20 39 34 32	1 - 1	17 7 25 31 11 14 23 25 14		14 4 19 23 7 8 14 16 9	1	5.9 5.5 6.0 5.4 6.3 6.0 5.1 5.3	7100 8600 8900 8000 7500 9100 9700 12600		9 10 12 24 9 11 24 18 22		4.1 4.4 4.0 4.5 4.2 4.8 4.3 3.8 3.8 3.2	86 50 62 56 56 76 57 45		1	1	4 3 8 12 3 1 7 10 9	6 3 7 3 5 10 6 4	1 - 2 1 - 3 1 1
214 215 301 302 303 304 305# 3064 307	87 66 136 209 19 27 24 15 43 58			25 32 29 37 26 17 20 35 17	30 30 7 11 15 42 40 19 35	37 24 48 72 7 10 14 5 13 24	- - - - - - 1	15 11 37 67 5 8 11 2 12 21		12 4 20 47 3 6 6 7 8 18	-	4.9 5.3 4.2 4.2 5.6	8200 1000 5700 10000 8400 8900	* * * * * *	25 20 22 22 22 4 4 7 5 5 6	1	3.3 3.9 4.2 4.4 3.4 4.2 5.4 5.2	50 67 65 75 44 39 53 64		3361	- 3 6 1 1 1 1	9 6 12 1 1 7 1 3 3	5 2 4 3 1 1 2 2 3	
308 309 310 311 312	84 39 77 7 40			31 18 22 20	14 23 22 23	32 20 32 4 16	- 1 - - 2	28 9 19 13		10 7 11 6	1 - -	5.9 4.7 5.1 4.8	8800 5700 9300 7200		21 11 21 10		4 6 3.4 4.3 4.4	69 55 54 51		1 1 -		4 7 10 5	5 3 4 1	

		Perc	ent of to	ital popu	lation	Yeo	r-round ł	housing l	nits						·····		d housin							
Blocks								Units	in —			Owner					Renter			pers	r more ions ioom			
Within Census Tracts	Tatal popu- la- tion	Ne- gro	In group quar- ters	Un- der 18 years	62 years and over	Total	Lack- ing some or all plumb- ing facili- ties	One- unit struc- tures	Struc- tures of 10 or more units	Total	Lack- ing some or all plumb- ing facili- ties	Aver- oge num- ber of rooms	Aver- age value (dol- lars)	Per- cent Negro	Total	Lack- ing some or all plumb- ing facili- ties	Aver- age num- ber of rooms	Aver- age con- troct rent (dol- lars)	Per- cent Negro	Total	With all plumb- ing facili- ties	One- person house- holds	With female head of family	With room- ers, board- ers, or lodg- ers
313 314 315 316 317 318# 319 320 321 322	20 27 3 96 63 63 83 83 88 114 140	10 35 57 40 27 68 61		10 15 34 29 32 40 34 51 47	20 26 7 14 6 7 5 4 6	9 11 29 23 20 26 24 26 39) - - - 1	7 9 11 14 23 24 26 35		2 5 14 11 7 15 20 21 29		4.4 5.1 5.0 5.1 5.0 5.0 5.0 5.0 5.1 5.3	6300 9500 11300 12100 13700 14100 15000	- 21 9 29 33 25 71 66	7 6 114 12 13 8 4 4 7		4.4 5.2 4.4 3.9 4.4 4.9 4.3	66 50 74 73 98 91 82	- 58 77 13 43	- - - - - - - - - - - - - - - - - - -	- - - 3 - 1 3 5 6 7	2 2 4 1 3 1 - 5	- - - - - - - - - - - - - - - - - - -	- - 1 2 1 - - 2 1
401 403 407 407 409 411 412 413 414 415	366 4 21 23 55 23 31 31 73 40 55	98 39 91 83 39 - 15 - 22		77 43 39 42 26 39 23 26 40 20	- 10 9 22 9 16 29 29 10 13	48 3 6 8 22 8 8 10 32 11	- 4 3 - 1 - 3 -	6 7 22 6 6 8 29 10	26 	- 1 5 4 2 4 3 12 5 6	- 3 3 - 1	- 4.6 4.8 4.8 6.2	- 4600 6200 6200	- 20 25 -	48 4 16 6 4 7 15 6 9	3	6.9 4.0 4.8 4.6 4.5 4.7 5.2	61 55 55 55 59 52 58	98 94 100 7 - 22	29 2 4 1 3 2 3 3 3	29 1 4 1 2 2 3 3 3 3	- 3 8 2 1 3 6 - 4	27 4 1 1 1 6 1	- - 2 1 2 3 1 1 1
416 417 10.02 101 102 103 104 105 107	33 23 4016 20 46 67 81 54 79 305	55 - - - - - - - -	-	24 22 30 40 33 42 41 24 18 36	27 26 11 15 11 2 4 - 5 7	13 7 1558 6 16 23 25 18 32 94	1 - 19 2 - - - 1	10 7 971 6 16 19 25 18 32 91	2	7 3 713 5 9 12 18 15 25 72	9 2 - - 1 -	5.6 5.4 5.3 5.3 5.0 5.5 5.2 5.5	7300 13300 7700 16100 17200 15100 12700 10600 14900		4 4 706 1 6 8 7 3 7 18	8 - - - -	4.0 4.5 4.6 4.7 5.1 4.9	83 107 112 80 102		1 - 79 1 - 2 - 1 1 3	1 - 76 1 - 2 - 1 1 3	1 223 1 1 1 3 4 5	3 149 1 1 5 3 2 8	- 29 1 - - 1
108 109 110 111 113 114 115 116 117 120 201 202 203	115 71 57 288 174 130 96 37 27 25 35 41	2		39 41 30 21 30 31 38 38 41 48 20 15	2 - 57 10 5 2 3 15 8 9 24	32 21 17 224 56 42 28 9 8 6 13 19	1	32 20 17 27 52 42 28 7 8 5 10	- 2	29 17 13 15 34 30 21 6 6 3 6 11		5.3 5.7 5.4 5.7 5.7 5.7 6.2	20300 19500 13200 15100 16500 14600 14200 14200 14200 14200 14200 14200		2 2 117 20 11 7 3 2 3 6 8	···· ··· ···	3.5 4.8 5.4 5.3 4.2 3.8	122 99 132 104 80 85		- 1 2 2 1 - 2 1 2 1 - 2 1 - 2 1 -	- 1 2 1 - 2 1 2 1 2 1	- 1 33 2 2 - - - - 4	- - 2 4 3 2 2 1 1 3	
203	41 5 6 91 40 33 9 80 10 13 125			80 17 28 25 21 33 50 20 23 31	24 33 7 10 21 33 5 - 23 5	1 33 17 15 3 22 5 5 45	3	23 17 7 22 3 3 12		15 11 2 15 2 3 9		4.7 5.4 5.2 	10900 9000 13800 12900		 17 5 11 3 2 35	2	4.1 3.2 4.1 5.2 	76 57 69 	6	···· 2 1 ···· 4 - 2	···· 2 - 1 ···· 4 - 2	2 2 2 2 2 2 3	 1 1 1 1 4	···· 1 - - 1
301	14 44 23 44 85 114 70 84 62 44			7 16 22 41 32 43 16 23 24 32	36 21 9 5 4 4 36 17 15 14	8 20 9 13 24 36 33 37 28 15		6 17 7 13 24 8 17 12 15 11	-	5 12 8 10 24 3 18 10 5 12		4.6 4.9 5.4 5.0 5.1 5.7 5.4 5.2 6.1	12300 12700 13900 12400 9100 13900		2 8 1 2 32 13 26 22 3 7	···· ··· ···	3.9 4.0 3.7 3.8 4.1 5.7	65 68 53 55 57 		- 23 5 1 1 1	- - - - - - - - - - - - - - - - - - -	1 3 1 2 1 4 9 11 8 3 3	1 - 1 9 9 4 2 2	- - - 2 1 1 -
312 313 314 315 401 402 402 404 # 404 #	29 23 41 32 65 53 102 127 85 4	-		24 30 29 28 20 34 16 21 24 	31 22 24 13 22 19 28 24 18 	11 21 15 30 17 44 59 38 2 28		9 5 5 14 16 28 31 21 		4 3 15 14 23 25 15 	···· 3 1 ····	6.1 5.4 5.4 5.3 	12600 11700 10300 10400 12900 		6 17 11 12 3 20 34 22 		5.0 3.6 3.9 3.9 4.1 3.8 3.6 	59 56 63 66 63 62 60 	-	- - - - - - - - - - - - - - - - - - -		5 9 4 7 3 12 20 9 7	2 3 3 6 3 2 8 3 2	2. 1 1 - 2 3
406 407 409 410 411# 412# 413 414	67 117 41 39 35 52 28 301 31	- - 15 11 75	-	27 27 39 18 37 37 14 34 16	15 13 7 23 14 2 11 7 19	28 42 17 12 11 14 13 100 14		26 10 9 9 8 6 50 14	-	22 6 8 4 3 25 8		5.1 4.7 5.3 5.2 5.0 4.9	11500 10300 10600 9300 10100 9800	- - - 40 -	18 9 5 10 9 74 5		3.8 3.7 4.2 4.7 3.8 3.9 5.0	86 64 72 67 72 79	- - - - - - - - - - - - - - - - - - -	3 1 1 13 -	3 1 1 13 -	5 3 1 1 3 10 2	2 10 2 1 2 9 1	1
10 102 103 <i>#</i> 104	80 31	62 100 100 100 100	2 - - -	34 37 53 29 46	17 5 4 3 11	1147 25 21 14 7	57 2 - 1 -	682 8 7 4 7	105 - - - -	222 4 2 - 2	11 	5.1 	6800 	31 	876 21 18 13 5	44 2 1 -	4.1 4.2 3.7 3.5 4.8	54 66 56 55	60 100 100 100 100	182 5 7 3 3	174 3 7 3 3	278 2 4 5 1	249 11 4 2	109 4 4

[Data exclude vacant seasonal and vacant migratory housing units. For minimum base for derived figures (percent, average, etc.) and meaning of symbols, see text]

1	<u> </u>	·····	ent of tot			~ ~~	-round h								average,	etc.) and Occupie	d housin							
Blocks								Units	in			Owner					Renter			per	or more sons room			
Within Census Tracts	Total popu- io- tion	Ne. gro	In graup quar- ters	Un- der 18 years	62 years and over	Total	Lack- ing some or all plumb- ing facili- ties	One- unit struc- tures	Struc- tures of 10 or mare units	Total	Lack- ing some or all plumb- ing facili- ties	Aver- age num- ber of rooms	Aver- age value (dol- lars)	Per- cent Negro	Total	Lock- ing some or all plumb- ing facili- ties	Aver- oge num- ber of rooms	Aver- oge con- tract rent (dol- lars)	Per- cent Negro	Total	With alt plumb- ing facili- ties	One- person house- holds	With female head of family	With room- ers, boord- ers, or lodg- ers
105 106 107 108 109 110 111 112 113 114	74 26 63 41 65 62 67 81 40	97 77 97 100 95 82 100 100 60		28 27 32 22 40 31 36 44 15	22 4 16 27 12 15 8 5 10 -	23 10 21 12 19 15 18 16 19		14 4 9 7 6 11 8 11 5		5 -4 5 1 4 -1 2		5.2		80 - 100 	16 10 17 7 16 11 18 14 16	2	4.2 4.0 4.2 5.0 5.2 5.2 4.8 5.0 4.4	49 50 68 55 62 60 74 66 56	100 90 100 100 94 73 100 100 56	7 2 1 3 1 5 6 -	7 2 1 3 1 5 6 -	23425-2	2 1 5 2 8 2 5 7 3	3 1 4 5 6 2 3 7
115 201 202 203 204 205 206 207 208	124 130 58 70 101 110 27 63 19 165	59 59 97 84 87 83 63 51 -	10 5 - 26 40 47 -	32 29 36 44 40 48 33 11 - 2	16 19 4 4 19 19 53 76	32 47 17 36 30 6 17 5 111	3	14 14 6 9 19 22 4 9 3 3	1 - - - - 104	10 7 5 1 2 8 1 3 4 -		5.6 5.0 4.8 5.6 	11300 9700 ~	50 14 100 50 -	21 38 12 16 34 22 5 13	3	4.6 4.2 4.5 4.1 3.9 4.6 3.8 3.6 - 2.5	61 58 63 58 52 70 39 48 - 38	52 63 83 88 85 91 80 85 - 46	5 5 2 8 6 5 2 3 1	5 5 2 8 6 5 2 3 1	12 11 3 1 7 6 3 6	4 9 6 12 10 2 2	6 4 1 2 5 - 2 4
209 211 212 213 213 214 215 216 217 218 219 219	43 55 79 34 21 37 57 19 23 22	100 60 82 97 62 - 14 -	88	30 40 28 53 24 32 21 21 21 22 14	19 9 6 29 11 18 26 13 27	10 16 22 7 9 11 17 8 7 9		10 9 15 7 9 11 17 6 7 9		2 2 6 1 2 4 9 4 3	···· ··· ···	4.7 4.6 	3500	 83 - - -	8 14 14 6 6 7 8 4 3 5	- - - - - - -	4.1 3.2 4.4 4.8 4.7 3.6 5.0 4.6	48 53 70 55 63 54 59 	100 64 86 100 67 - 13 - -	5634 - 321	5534 - 32	2213122	3484 4 1 1	3
220 221 222 301 302 303 304 305 306	28 19 18 63 15 2 39 35 52 38	53		21 11 17 37 33 10 29 21 29	25 32 39 14 20 33 29 21 34	10 9 8 21 7 1 17 13 20 17	- - - - - - - - - - - - - - - - - - -	10 9 8 19 4 8 9 6 16	- - - - - - - -	7 4 3 12 1 3 3 4 5		3.4 5.0 5.0	4700 6400 		3 4 5 9 4 14 10 16 12		3.8 4.3 4.3 3.4 3.8 4.4	51 54 49 46 50 50	21	2	2 ~ ~ ~ ~ ~ ~ ~ ~ ~ ~ ~ ~ ~ ~ ~ ~ ~ ~ ~	1 2 2 4 2 5 5 8 5	2 	1
307 308 309 310 311 312 313 314 401 402	17 22 46 74 48 56 215 65 75 69	- 9 4 30 78 54 31 74		12 18 39 31 23 34 43 31 33 58	53 41 17 31 29 7 15 4 9	8 14 28 16 20 74 22 23 17	1 4 1 6 - 1 11 1 1 3	7 13 22 12 14 58 15 21 15		3 2 5 11 5 6 12 5 6 1	1 2 - - 1	3.8 5.0 5.0 4.7 4.9 5.2 4.5	4100 5700 9200 4600 6200	- - - - - - - - - - - - - - - - - - -	3 12 14 13 58 15 15	2 -4 -1 10 -1 -3	3.2 4.4 3.6 4.5 4.2 4.1 4.5 4.5 4.5 4.8	47 63 44 59 55 57 66 52 54	- 13 6 18 15 78 53 20 69	34 34 24 6	- 3 4 - 2 2 2 2 4 6	291924 25352	2353313427	-
403 404 405 406 408 409 411 412 413	76 23 83 30 51 56 38 35 31 -	71 83 95 100 96 50 100 90 -		46 48 50 61 54 26 46 61 -	15 4 17 7 2 4 24 3 13 -	19 7 25 7 13 15 16 5 8 1	2 5 - 1 - 2	19 4 21 7 11 10 16 5 3 		6 2 2 - - - - - - - - - - - - - - - - -	2	4.8	4800	33	13 22 6 10 13 13 5 6		4.2 4.4 3.9 4.3 6.4 4.1 4.8 6.6 4.0 	50 51 60 74 54 52 71 52 71 52	54 80 82 100 90 39 	7 1 7 3 5 1 2 3	6 4 3 5 1 2 3 	2 8 1 1 1 7	10 4 9 4 5 6 2 - 4 	2
415 417 420	32 2	28 - 	- - 	3 	47 - 	1		···· ···					· · · · · · ·		•••	•••	•••			•••		•••	•••• •••	
12.01 101 109# 201 202 203 204 207 208 210 211 203 204 207 208 210 211 213 213 214 302 302 303 304 305	1721 13 11 12 33 49 9 - 12 10 47 7 77 77 11 11 1 1 3 4 4 3 4 3 4 3 4 3 4 3 4 3 4	100 100 91 99 100 100 100 100 100 100 10		37 15 9 27 50 64 37 49 50 60 30 29 36 33 33 11 34	13 15 27 14 33 5 10 - 8 30 13 9 - 10 14 28 27 0	608 4 10 48 3 11 15 2 3 4 18 27 3 1 18 27 3 1 18 4 5 7 7 17 28	60 1 3 2 8 - 1 1 6	336 32 7 8 8 3 6 5 10	3	99 	13 	5.3	7800	99	433 10 36 12 12 14 14 20 10 10 10 11 24	38 1 8 7 7 1 1 	3.7 1.5 3.6 3.2 3.5 4.1 3.6 3.4 3.5 3.4 3.5 3.5 3.4 3.5 3.5 3.4 3.5 3.5 3.4 3.5 3.5 3.4 3.5 3.5 3.4 3.5 3.5 3.4 3.5 3.5 3.5 3.5 3.5 3.5 3.5 3.5	48 38 41 52 52 64 43 43 38 42 43 45	99 90 97 100 100 100 100 100 100 100 100	125 10 3 3 5 3 6 4 4 7	115 	130 9 11 3 4 1 2 3 1 4 6	155 12 5 3 7 4 2 2 9	53 10 11 1 1 1 1 1 1 1 1 1 1 1 1
305 306 307 308 309	85 57 124 47 71	100 100 100 98 99	5 - -	51 35 46 34 37	9 18 -9 13 11	28 22 40 13 25	6 1 - -	18 9 16 10 10	-	2 1 7 3 3	···· ···	5.0	10600	100	24 18 26 8 21	4 - 	3,2 3,5 4,5 3,7	43 47 54 53	100 100 100	5 11 4 7	4 11 4 7	8 7 2 7	6 6 4 6	1 3 - 2

BLOCK STATISTICS

DURHAM URBANIZED AREA N.C. - 11

.....

			cent of to			1	r-round h				base for a						d housin				••••••••••	<u></u>		
Blocks								Units	in			Owner					Renter			per	ir more sons ráom			
Within Census Tracts	Total papu- la- tion	Ne- gro	In gràup quar- ters	Un- der 18 years	62 years and over	Total	Lack- ing some or all plumb- ing facili- ties	One- unit struc- tures	Struc- tures of 10 or more units	Total	Lack- ing some or all plumb- ing facili- ties	Aver- age num- ber of rooms	Aver- oge value (dol- lors)	Per- cent Negro	Total	Lack- ing some or all plumb- ing facili- ties	Aver- age num- ber of rooms	Aver- oge con- tract rent (dol- lars)	Per- cent Negro	Total	With all plumb- ing facili- ties	One- person house- holds	With female head of family	With room- ers, boord- ers, or lodg- ers
310 311 312 313 314 315 316 317 318 319# 320	43 76 41 84 30 37 104 61 61 56 99	100 100 100 100 100 100 100 98 100 100		47 32 49 50 47 32 42 36 37 13 35	2 20 12 6 23 11 15 15 12 25 20	13 28 13 21 8 10 41 25 39 28 29	1 	11 16 7 14 6 4 31 14 28 18 17		3 3 4 8 7 8 7 8 9	···· ··· 3 2 2 1	7.4 5.3 5.4 5.0 5.0 5.0	7800 7500 7500 7500 7100 6400	 100 100 100 100 100 100	7 23 10 16 7 28 16 24 18 15	- - - - 2 4 3 -	3.9 4.1 3.7 4.1 - 4.1 3.9 3.9 3.8 3.7 4.7	64 55 48 47 58 48 51 47 47 60	100 100 100 100 100 100 94 100 100 100	4 5 8 1 3 7 3 8 2 5	35271373725	1 4 2 2 1 7 7 8 12 7	4 5 7 2 13 8 12 7 6	- 1 - 2 1 5 1 4
12 02 102 113 202 203 204 205# 208 209	1872 251 657 65 47 20 97 73 50	100 100 100 100 100 100 100 100	1	45 54 61 20 30 43 30 18	12 	582 1 68 134 28 15 8 35 27 25	48 2 3 - 1 6 2 3	287 11 28 19 8 3 20 19 8	57 21 32 - - - - -	68 10 5 2 5 5	6 - 1	4.9 5.1 5.6 6.6 3.2	10100 	100 - - 100 100 100 100	478 67 132 16 10 6 32 18 20	42 2 3 - 1 6 2 2	4.2 4.6 5.1 4.1 4.8 3.2 3.4 3.8 3.1	49 53 53 56 58 50 40 46 41	100 100 100 100 100 100 100 100	106 10 39 3 1 2 7 5 2	95 10 39 3 1 2 4 4 2	128 5 11 2 4 18 4 11	238 44 91 6 4 2 10 8 3	43
210 211# 212# 301 302 303 305# 310 311#	34 50 61 57 82 24 28 49 22 13 25	100 100 100 100 100 100 100 100 100		27 26 49 23 25 50 43 59 15 32	38 10 20 31 4 - 27 14 23 28	20 22 20 33 12 7 14 4 6	1 6233 35 4 1	14 15 18 21 15 10 7 10 		4 11 6 5 - -	· · · · 3 - - - - - - - - - - - - - - - - - -	3.8 5.2 5.8 - - -	6200 12500 11000 - - - - -	100 100 100	14 13 7 20 23 8 7 14 5	- 3 2 3 3 5 4 	3.7 3.7 4.4 3.6 3.6 4.6 3.4 3.4 3.8 3.8 4.0	50 50 44 53 41 37 49 42 47 47	100 100 100 100 100 100 100 100 100 100	- 3 4 1 6 1 3 4 2	- 3 4 1 5 - 1 1 2	8 6 8 9 7 1 1 5 5	6 3 4 10 5 2 6 1	 3 7 5 - 1 2
313 314 315 # 316	66 32 66 3	100 100 100	-	32 25 32	17 9 17	2) 13 26 3	3 1 2 	14 6 22	1 	1 7 ····		5.3 	10200	 100 	20 13 16	2 1 2 	3.9 3.5 4.2	49 47 56	100 100 100	5 2 4 	5 2 4 	6 3 5	7 5 12	5 1 4
13.01 101 103 104 105 # 106 107 108 109	2224 54 118 136 16 47 39 29 24 42	100 100 100 100 100 100 100 100	3	24 20 35 24 13 26 10 14 8 19	19 26 13 22 56 11 3 28 46 19	796 17 39 44 7 20 2 11 10 15	23 	498 14 20 27 6 10 11 10 7		333 9 11 21 5 5 7 6 5		5.8 6.2 5.3 6.1 5.8 7.4 6.1 5.7 5.6	13200 8300 11300 11400 16500 13000 13300 9300	100 100 100 100 100 100 100 100 100	445 7 27 23 2 12 3 4 10	22 	3.9 3.6 3.9 4.8 3.9	57 53 48 63 66 77	100 100 100 100 100 100	81 3 7 - - - 1	81 3 7 - - - 1	185 3 10 8 1 8 1 2 1	162 4 8 11 2 2 2 5	74 - 2 5 2 1 - 1
110	62 56 21 26 62 128 68 43 32 76	100 100 100 100 100 100 100 100 100		37 25 31 23 22 13 21 6 4	10 13 38 8 16 20 32 28 25 26	19 27 11 10 25 48 26 15 14 27		15 3 11 8 14 44 26 9 11 23		9 10 4 7 26 23 8 9 21		5.0 5.3 5.2 6.0 6.8 6.6	14300 9500 11400 15300 11800 15800 15500 12500	100 100 100 100 100 100 100	10 26 1 5 18 22 3 6 5 6	2	3.7 3.3 4.0 3.8 4.5 4.8 4.4 5.2	70 54 51 79 90 61 55	100 100 100 100 100 100 100 100	337133	3 3 1 1 3 - - 1	5 10 1 4 8 3 3 3 3 3 3	3 3 2 2 4 7 6 1 4 4	1 - - 2 4 1 1 4 7
210 211 302 303 304 305 306 307 308 #	57 66 76 42 70 44 12 27 37 85	98 100 100 100 100 100 100 100 100		14 21 29 36 27 36 35 19 32 28	30 20 25 10 27 9 5 37 - 18	25 29 29 12 22 20 35 8 12 27	- - - - - -	25 14 21 12 . 13 . 4 11 . 7 . 4 19		20 14 20 8 7 1 6 3 4 9		5.6 7.1 5.0	14600 13300 14100 18800 17300 9700 12000	100 100 100 100 100 100 100	5 15 7 4 15 19 29 5 8 18	2 - 1 3	5.4 2.9 3.9 3.6 3.0 4.2 4.8 3.8 3.9	71 58 58 49 42 58 56 56	100 100 100 100 100 100 100 100	- 131325226	- 1 3 ~ 3 25 2 2 6	6 14 6 1 4 11 4 - 7	3 3 7 2 5 5 2 2 1 9	2 1 2 1 3 - 4 1 1 4
309 310# 311# 312	97 235 142 55	95 100 99 100	8 18 -	28 26 26 20	13 24 12 29	32 97 37 24	1 1 3 3	23 39 24 11	-	13 27 8 6		5.7	10200 12200 14200	92 100 100 100	18 65 28 17	1 3 3	4.5 3.5 4.1 3.8	60 49 64 53	100 100 96 100	6 12 6 1	6 12 6 1	7 31 6 8	6 18 11 7	5 6 3
13.02 101 102 103 104 105 106 107# 108 109	7945 255 47 20 69 40 122 62 28 103	99 100 100 96 100 98 100 100	29 76 	25 7 15 5 19 23 29 36 39 37	8 5 30 15 25 18 16 18 14 12	1915 20 16 10 24 11 53 22 8 34	28 - - 2 3 - 2	1167 16 16 10 19 7 28 16 8 25	214	848 12 14 6 13 5 21 5 4 20	13 - - - 1 - - 2	6.1 6.6 6.2 5.9 6.4 5.1 5.2	15800 23800 22900 11800 15700 8900 10300 18300	99 100 100 100 100 100 95 100 	875 8 2 3 1 1 6 28 15 4 12	13 1 3 	4.2 3.9 4.5 3.7 3.3 3.9 3.8	70 69 71 52 55 57 51	99 100 100 100 100 100 100	253 1 2 2 8 3 1 4	249 - - 2 2 8 3 1 2	268 4 3 1 8 1 21 5 - 3	361 5 - 2 5 8 5 3 8	118 - 2 2 4 2 2 1 1
110 111 112 114 115 116	52 39 21 15	100 100 100 100 100 100	19	13 21 23 5 10	23 25 13 48 47 39	12 17 10 8 15	- 1 - -	12 17 14 10 8 15		12 12 9 10 7 13		5.8 6.4 6.2 6.4	24800 11400 21700 18500 19600 14200	100 100 100 100 100 100	4 6 1 2		4.3	57	-	1 3 - -	- - -	1 5 3 1 2 5	- 3 1 2 1 1	3 2 2 - 2 - 2

[Data exclude vacant seasonal and vacant migratory housing units. For minimum base for derived figures (percent, average, etc.) and meaning of symbols, see text]

		1	ent of tol				r-round h				base for	derived t	igurës (p	ercent,	average,	etc.) and Occupie	meaning ad housin		bals, se	e fext]		<u></u>	<u></u>	
Blocks				<u>, </u>				Units	in —			Ówner					Renter			per	or more rsons room			
Within Census Tracts	Total popu- la- tion	Ne- gro	In group quar- ters	Un- der 18 years	62 γears and over	T otal	Lack- ing some or all plumb- ing facili- ties	One- unit struc- tures	Struc- tures of 10 or more units	Total	Lack- ing some or all plumb- ing facili- ties	Aver- oge num- ber of roams	Aver- age value (doi- lars)	Per- cent Negro	Totol	Lock- ing some or all plumb- ing facili- ties	Aver- oge num- ber of rooms	Aver- age con- tract rent (dol- lars)	Per- cent Negro	Total	With all plumb- ing facili- ties	One- person house- holds	With female head of family	With room- ers, board- ers, or lodg- ers
117 118 201 202 203# 204 205 206 207 208	10 1880 12 336 40 39 70 53 59 64	100 100 99 100 100 100 100 100	93 3 - - - -	40 2 42 30 30 31 41 34 25 30	1 17 14 15 13 9 11 12 14	3 67 3 103 17 10 24 15 20 21		25 67 8 10 16 15 17 21	12	18 53 8 10 11 12 11 18		5.2 5.6 5.3 5.2 5.3 5.1 5.2 5.3	17300 13300 13100 12100 13500 13500 13200 12600 15100	100 100 100 100 100 100 100 100	34 47 7 11 2 7 2		3.7 4.0 3.7 3.8 4.6	68 76 76 70 81	97 98 100 100 100	4 12 1 2 3 2 2 2	4 12 1 2 3 2 2 2	19 13 3 2 5 1 2 2	5 17 3 1 3 2 4	4 8 3 1 1 1 1 1
209 210 # 211 # 212 213 214 # 215 216 217 210	1 45 100 12 11 91 42 18 103 162	100 98 100 100 100 100 100 99 100		29 32 42 9 25 12 50 37 33	11 15 8 46 10 12 6 10 9	1 16 32 3 6 33 16 4 30 61		10 22 3 22 14 25 19		8 17 4 19 9 19		5.3 5.7 5.4 5.3 5.9	13500 11200 12300 17600	100 100 100 100 95 -	5 13 2 10 7 6 58		4.4 4.1 4.2 4.7 4.8 4.0	41 65 71 80 55 64	100 100 100 100 100 100	3 5 	3 5 	2 3 8 - 2 13	12 6 1 7 9	2 3 - - 1 2 2
302 303# 304 305 305 307 308 309 309 310 311 312	280 90 1331 556 19 61 59 64 34 30	95 100 100 100 100 93 100 100 100 100	- 1 52 - - - -	36 32 52 15 42 36 27 27 24 27	4 20 4 1 11 - 10 9 9 9 3	95 28 378 138 5 15 18 18 13 9	221	35 26 99 31 5 15 18 13 9	6 1 120 67 - - - - - - - -	18 50 26 5 13 17 15 9 6	1	6.2 6.4 5.4 4.7 4.3 4.7	9800 15300 26900 17800 23800 16500 13500 10400 10800	100 100 100 100 100 100 100 100	92 7 253 69 2 1 3 4 3		4.0 4.6 4.7 3.8 -	66 85 68 105 -	98 100 100 100 	10 3 91 6 3 5 1	10 3 91 6 -3 -5 -1	14 17 22 1 3	10 4 133 11 - - 1 1 4 -	2 18 12 1 1 1
312 # 313 314 315 401 402 403 # 405 406 407	143 31 82 134 51 136 64 27 50 58 4	100 100 97 100 99 100 100 100		30 19 36 16 22 28 26 22 26 22	11 7 4 9 26 11 17 7 26 10	44 12 19 38 24 46 20 9 20 25 3		43 9 19 38 24 44 18 7 14 14		38 7 17 32 21 39 6 13 10	2	5.1 5.2 5.5 6.0 6.5 5.6 4.5 4.9	16900 13200 13200 15000 22800 23400 18900 6100 9000 14800	100 100 97 100 100 100 100 100	6 4 1 5 2 7 11 3 6 13		4.0 5.0 4.7 4.8 3.3 3.7	86 100 81 63 53 57	100 80 100 100 100 100 100	6155-13122	6 5 5 3 2 2	4 1 2 8 6 2 1 5 8	10 3 2 8 1 1 6 3 2 4	7273
407 408 410 412 413 # 415 416	48 22 81 70 203 62 35 29	100 100 100 100 100 100 100		54 14 24 30 31 23 31 31 31	2 18 14 13 11 19 11 28	12 7 26 22 55 26 12		11 7 19 17 45 14 12 11		9 7 15 11 34 8 10 9		5.9 5.7 6.3 5.0 5.8 5.1	14300 14500 16800 16600 10200 17500 11300 22600	100 100 100 100 97 100 100	1 10 11 21 16 2 5		3.3 3.7 4.3 4.3 3.4	44 51 66 68 77	100 100 100 100	3 4 4 4 14 2 -	3 4 14 14 2 	4 4 6 3 7	2 	1 1 3 1 4 4 -
14 103 104 # 105 106 108 109 110 111	4343 18 42 22 19 526 130 277 132 66	100 100 100 100 100 99 100 99 100 100	2 - 74 - - -	41 22 55 41 5 39 48 53 47 24	9 11 5 5 16 7 5 7 12 6	1257 6 12 6 2 140 32 65 37 23	25 	611 3 8 3 124 23 10 7 14	134 	342 2 1 81 14 1 10	4	5.3	13200 14600 14600 13400	100 	882 4 12 5 52 17 63 37 12	20 7 - - -	4.2 4.8 4.6 4.6 4.6 4.6 4.6 4.4 4.2 4.0	60 76 45 68 57 51 58 95 79	100 100 100 98 100 98 100 100	236 1 4 1 32 9 20 7 1	231 1 4 1 28 9 20 7 1 9	181 1 2 13 8 8 2	369 2 - 19 12 37 15 3	55 2 1 - 2 2 2 2 -
112 113 114 115 116 201# 202 203 204 205 206	367 171 56 30 53 55 163 282 282 211 268	100 100 100 100 100 100 100 100 100		43 41 29 30 36 24 24 54 54 56 46 48	1 3 13 23 11 24 12 5 4 12 12	117 50 18 10 17 21 57 67 59 58 78		15 8 15 8 17 18 47 9 8 12 16	65 	7 11 9 14 11 35 1 - 5 5	- - - - - - -	5.5 5.8 5.9 5.2 5.3 5.0 5.0	18900 14400 21400 15300 12300 13400 9300	100 100 100 100 100 100 100	43 7 3 9 20 65 59 52 68	2	4.1 5.3 4.3 4.8 4.7 4.3 4.7 4.3 4.2	77 79 - 68 72 53 54 48 48	100 100 100 100 100 100 100 100	7 1 1 3 17 20 15	7 1 1 3 17 20 15	13 2 1 2 5 5 5 10 9	23 11 5 1 3 11 35 36 27 41	2 - - - - - - - - - - - - - - - - - - -
207	111 52 25 30 44 77 326 32 82 82	100 100 100 100 100 100 100 100		24 39 40 33 39 29 34 13 13	17 8 3 2 21 14 13 4	40 14 10 10 14 35 105 14 17	- - - 1 2 - -	39 13 7 10 3 22 66 7 9	-	32 10 3 - 9 42 5		4.8 4.9 6.0 5.0	1200 12100 	100 100 100 100 100 	8 4 10 14 22 59 14 12	-	4.1 3.8 3.9 3.1 3.6 3.5 3.4 3.3	68 78 53 45 45 48 49 59 52	100 100 100 100 100 100 100 100	2 3 1 3 6 2 22 1 3	2 3 1 3 6 2 22 1 3	5 2 2 1 10 17 5 3	7 3 6 4 1 25 2 1	5 1 - 2 10 - 1
303 305 306 307 308 310 311 312 313	64 41 59 6 7 68 54 26 61	100 100 100 100 100 100 100 81		27 39 42 17 50 41 35 43	11 15 14 17 29 12 7 19 13	25 10 22 3 17 17 9	2 - 1 - 2 1 - 1 -	7 10 2 13 8 13 8		3 7 - 3 8 3 8	-	5.0 	7600	100	22 3 22 14 8 6 8	1 2 1 1	3.2 3.1 3.6 3.5 3.8 3.9	53 58 55 55 48 49	100 100 100 100 100 83 100	3 6 5 3 3 3 3	3 3 6 5 3 3 3	4 10 2 3 3 4	8333	1 1 2 2 - 2

BLOCK STATISTICS

DURHAM URBANIZED AREA N.C. - 13

	(Data		cont of to			· · · · · · · · · · · · · · · · · · ·		housing unit		ninimum	bose for	derived t	igures (p	ercent, c	iverage,		meaning d housin		ools, see	texti				
Blocks								Units	in			Owner					Renter	*****		per	r more sons room			
Within Census Tracts	Total popu- la- tion	Ne-	In group quar- ters	Un∙ der 18 years	62 years and over	Total	Lack- ing some or all plumb- ing facili- ties	One- unit struc- tures	Struc- tures of 10 or more units	Total	Lack- ing some or all plumb- ing facili- ties	Aver- age num- ber of rooms	Aver- age value (dol- lars)	Per- cent Negro	Total	Lack- ing some or all plumb- ing facili- ties	Aver- oge num- ber of rooms	Aver- oge con- tract rent (dol- lars)	Per- cent Negro	Total	With all plumb- ing focili- ties	One- person house- holds	With female head of family	With room- ers, boord- ers, or lodg- ers
15 101 102 107 108 111 113 114 115	1517 152 44 	19 100 - 73	65 41 - - - 1	12 14 59 30 35 39 32 56 29	5 17 5 5 - 18 5 8 3 -	1031 435 35 17 1 98 64 64 113 42	6 4 2 - - - - - - -	189 40 4 15 7 3 1 17 18	123 109 - - 1 - 1 -	37 9 12 	1	5.6 5.0 5.8 5.8 5.8 	14900 8400 16400 14800	32 100 	943 388 33 4 95 64 63 102 42	5 4 1 - - - -	3.5 3.5 3.4 2.7 2.9 2.9 4.0 4.0	85 116 37 46 49 54 107	38 10 100 - 74 91 84 94 -	82 20 17 - 7 5 6 15 3	79 19 15 - 7 5 6 15 3	203 121 2 2 33 2 4 9 3	224 21 22 	21 11 - - 3 7 1
116 119 125 905 908 917 919 921	121 103 71 91 315 1983 3 187 2 1466	1 14 12 1 1 3 	5 - 100 100 99	23 18 31 40 1 1 1	2 3 9 13 - - - 	49 46 25 23 1 1 15		15 15 25 22 - 3	1 - - - - - - - - - - - - - - - - - - -	1					49 45 21 20 - - 15		3.8 4.3 4.8 5.1 	106 110 49 54 	- 10 10 - -	2 - - - - - - - - - - - - -	2 	10 6 - - - - - - - - - - - - - - - - - -	1235	2 1 1 - -
16	3383 99 24 32 29 79 73 45 85 42	4		38 42 38 38 23 49 45 51 46 50	6 1 - 3 18 - - - 1 -	1007 30 7 9 6 20 19 11 21 11	36 1 - - - - -	918 30 7 9 6 20 19 11 21 11	2	863 27 7 9 5 20 19 11 21 11	23 1 - - - - -	6.2 6.1 7.2 5.8 5.9 6.2 6.5 6.8	25800 25800 22500 33100 19500 21800 22500 24200 25800 24700	2	113 - - - - - -	12	4.9	88	8	38 1 - 1 1 1 1	31 - - 1 - 1 1 - 1 1	43 - - - - - - 1	48 1 1	6 - - - - - - - -
110 112 113 114 115 116 117 118 201 202	38 20 39 61 54 124 6 18 5 21			37 25 44 37 33 33 50 60 33	10 - 7 9 - 6 5	12 5 10 16 41 3 4 1 7		12 5 10 16 15 41 7		12 5 9 15 34 7		5.6 6.3 6.5 5.9 5.9 8.3	24400 27300 21300 22800 22300 23300 50000		- 1 1 7 		- 4.0 	51 	- - - 14 - - -			4		
203	86 22 27 10 17 54 4 105 13 2	- - - 39		45 41 37 40 24 35 48 23	5 4 	22 6 11 2 6 15 1 26 5 1	- - - - - - - - - - - - - - - - - - -	22 6 11 6 15 26 5 	-	22 6 7 15 25 3		7.7 7.7 6.7 7.0 8.2	45200 38300 43400 28000 37700 45500		- 1 - 2 					- - - - - -		- - - - - - - - - - - - - - - - - - -	- 2 2 1 	
214 215 217 218 313 314 315 316 317	42 10 2 194 14 21 6 210 3 38	80 11 - - 3		26 60 35 29 43 50 39 	7	15 2 1 5 5 1 58 4 15	- 3 2 - 4 	14 19 5 5 58		15 53 5 5 55 11	- 3 2 - 3 	4.4 5.4 5.6 5.9 	32500 6800 22300 21500 24900	- 9 - - 4 	- 8 - 1 -		- 4.3 - - 	- 84 - 		- 4 - 1 3 	- 2 - 1 3 	- 4 1 - 1 	2 - 1 	
403 901 902 903 905 905 906 907 913 # 917	33 16 4 105 4 20 425 2 497 247	63 - 1 11 		49 38 21 32 45 29 38 38	6 	9 5 10 33 2 5 145 1 141 74	- 2 - 10 - 7	9 5 10 33 5 121 136 61		7 5 28 4 96 122 68		5.0 6.2 6.5 5.6 6.0 6.0	20200 28700 18500 22400 25200	60 - - 1 5 4	1 4 3 145 16 4	···· ···· ··· 4 ···· 4		 86 -76		1 	1 	- 1 1 16 16	2 1 14 9	
918 923 101 102 103 104 105 106 107	70 169 3414 15 27 42 58 126 118 62 6	3		27 46 35 47 41 41 40 41 38 32 32 17	10 1 5 - 7 2 5 3 1 7 33 2	24 46 1128 6 8 12 15 36 35 22 3 3	2 	22 45 895 6 8 12 15 36 35 19	105	22 37 830 3 8 11 13 29 34 16 41	14 - - - 	7.0 5.7 5.9 5.4 6.0 5.4 5.4 5.0 4.7	19300 26300 21100 18400 20500 16500 13500 13500 12300	1	2 8 275 1 2 7 1 6	8 	5.8 3.8 5.0 4.0 3.1	114 - 84 94 	2	- - - - - - - - - - - - - - - - - - -	- - - - - - - - - - - - - - - - - - -	1 124 2 3 4 59	1 2 39 1 1 1 2 1 3	20
113 115 116 117 118	404 12 53 34 24	1 - - -	- - -	20 50 38 35 42	2 2 12 8	197 3 15 12 7	3	58 15 12 7	103 - -	41 13 11 7	- - -	6.4 6.2	25400 21000 24100		148 	···· ···· -	···· ···· -	···· - -	- - - -	-		- -		 i

[Data exclude vacant seasonal and vacant migratory housing units. For minimum base for derived figures (percent, average, etc.) and meaning of symbols, see text]

		r	ent of tal		·			ousing u								etc.) and Occupi	ed housir							
Blocks								Units	in			Owner					Renter			per	or more sons room		<u></u>	
Within Census Tracts	Total popu- la- tion	Ne- gro	in group quar- ters	Un- der 18 years	62 years and over	Total	Lock- ing some or all plumb- ing facili- ties	One- unit struc- tures	Struc- tures of 10 or more units	Tatal	Lack- ing some or all plumb- ing facili- ties	Aver- age num- ber af rooms	Aver- age value (dol- lars)	Per- cent Negro	Total	Lack- ing same or all plumb- ing facili- ties	Aver- age num- ber of rooms	Aver- age con- tract rent (dol- lars)	Per- cent Negro	Total	With all plumb- ing facili- ties	One- person house- holds	With female head of family	With room- ers, board- ers, or lodg- ers
201 203 204 206 206 207 207 210 210 211	95 84 28 23 44 84 9 120 46 28	1		37 45 46 35 46 43 22 28 33 39	- - - 2 22 3 9 7	28 21 8 7 12 22 3 46 16 8		28 21 8 7 12 22 13 16 8		28 21 8 6 12 22 44 14 8		5.4 6.7 5.9 6.2 6.8 4.4 6.5 6.1	20200 24000 24400 21300 25500 25600 25600 15300 24700 22200							- - - - - - - - - - - - - - - - - - -	- - - - - - - - - - - - - - - - - - -	- - - - - - - -	- 1 - 2 3 1	- - - - - - - - - - - - - - - - - - -
213 214 215 217 220 221 222 902 903 904	17 42 33 7 2 37 39 64 25 130		2	41 50 33 43 41 36 39 36 42	- - - - 3 5 4 3	5 10 9 2 2 9 10 18 7 37		5 10 9 9 10 18 7 37		5 8 9 9 13 6 35		5.8 6.5 5.7 6.8 6.8 6.6 6.0 6.1	25500 26300 22200 28100 26400 24400 21500 23000		- - - - - - - - - - - - - - - - - - -								- - - - - - - -	
905 906 907 908 909 913 914 915 916 917	73 111 15 148 30 7 70 6 484 82	11		40 36 53 40 27 14 39 33 31 46	1 12 - 9 13 29 7 - 9 2	20 31 3 46 12 3 19 2 170 22	1 	20 31 46 11 19 127 22		20 25 42 5 16 141 21	ī ī 7	6.4	21200 19000 17500 26500 23500 26800	4 20 1 5 -	6 4 7 3 24 1	-	4.8 4.7 	108	11111118	2 - 1 - 		1	3	
918 919 922	63 198 189	1 -	-	33 25 41	13 9 3	23 72 54	- 8 1	18 63 54	-	9 46 49	- 4 -	5.9	10700 19200 20900	-	13 24 5	4	4.4 4.3 4.8	95 94 147	- 4 -	1 2	1	4 9 1	2	2 -
17.02 101 # 103 104 105 106 107 108 109 111	4649 268 9 50 82 25 122 30 30 2		1	34 39 11 42 48 60 36 40 30	7 7 2 4 3 13 27	1499 85 4 14 20 5 33 8 9 1	29 2 - - - - - -	1359 83 14 20 5 32 8 9	59 	1128 72 13 19 5 33 8 5	19 2 - - - - - - - - -	6.3 6.8 7.7 7.4 6.6 6.3	20800 24100 31400 34500 32800 27600 23900 16300		310 5 	8	4.7 42	115 85 		38	34 	120 6	81 4 	12 1 - - - 1
112 113 114 115 116 117 118 119 120 121	27 60 41 36 28 12 22 26 28 23		-	30 38 34 36 29 25 36 42 36 26	4 3 5 3 4 42 9 - 13	8 17 14 12 11 5 7 8 8		8 17 14 12 11 5 7 8 8		7 15 14 12 10 3 7 6 8 8		5.4 5.6 5.8 5.5 6.0 5.2 5.1	20500 16700 18200 18000 19000 21600 19400 17800 21600		12			· · · · · · · · · · · · · · · · · · ·		2	2	1 2 1 3 1 - -		
122 123 124 201 202 203 204 205 206 207	15 35 39 42 13 99 60 2 441 120			33 37 33 33 23 41 32 35 26	- 3 10 5 8 5 3 5 7	5 10 12 11 6 28 19 137 44	1 1 1 - - - - - - - - - - - - - - - - -	5 10 12 11 6 28 19 136 44		5 8 11 11 6 27 16 39	1 	5.6 6.3 6.0 5.9 6.2 5.7	25500 19100 24300 27500 22500 23900 23900 20500 19200	1 1 1 1 1 1 1 1	1 2	···· ···· ···· ···· ····	5.5				1	2 1 2 1 9 2	2	
208 209 210 211 212 213 214 215 216 301	49 47 44 49 86 19 18 48 322 325			41 32 43 38 16 22 29 34 25	8 9 23 2 6 16 4 9 8	12 15 16 12 25 7 6 17 105 89	- - - - - - - - - - - - - - - - - - -	12 15 16 12 25 7 6 17 99 81		12 12 11 21 21 7 6 15 85 67		5.3 5.5 6.3 5.7 5.7 5.8 5.2 5.9	24500 16000 15200 20000 19500 20700 20200 15600 20600 16600		- 35 - 19 21		4.8	74 			21 1 1 3 1		1 2 1 - - 2 8 7	
302 303 304 307 310 401 403 404 405 406 407	99 38 71 24 88 87 20 34 57 44			36 11 28 42 30 26 35 41 16 36	10 34 4 13 7 16 5 15 25 25 2	35 17 24 5 32 32 10 11 24 13	 	31 14 22 5 29 31 10 11 24 13		12 13 17 3 26 18 6 8 17 11	1	5.7 5.0 5.5 7.0 5.6 5.8	13800 18800 17300 17500 16700 15200 12800 16500 15200		21 37 23 13 23 5 2		4.3 39 4.6 5.4	77 85 88 		2 1 3 - 1 1 1 1 1 1 1 1 1 1 1 1 1 1 1 1 1	2,19,11,11,11		4	1 1 - 1 + 1
408 409 411 412 414	91 105 188 2 26			43 42 15 42	4 2 5 12	25 29 97 1 8	- - - 	25 28 5 8	- 59 	21 28 3		61 	23600 24300 60000	-	3 86 1		4.2	165	-	1 - - -		224	1 4	

BLOCK STATISTICS

			ent of to			T	ar-round h				base for		- <u></u>				d housin		0015, 566				•	
Blocks								Units	s in			Owner	••••••••				Renter		_	per	r more sons			
Within Census Tracts	Total popu- la- tion	Ne- gro	In group quor- ters	Un- der 18 years	62 years and over	Total	Lack- ing some or all plumb- ing facili- ties	Qne- unit struc- tures	Struc- tures of 10 or more units	Total	Lack- ing some or all plumb- ing facili- ties	Aver- oge num- ber of rooms	Aver, age value (dol, lars)	Per- cent Negro	Total	Lack- ing some or all plumb- ing facili- ties	Aver- age num- ber of rooms	Aver- age con- tract rent (dol- lars)	Per- cent Negro	Totol	With all plumb- facili- ties	One- person house- holds	With female head of fomily	With room- ers, board- ers, or lodg- ers
415 416 503 504 505 506 507 508 509 510 511 514	17 9 13 88 96 48 71 226 17 4 34 41 217			53 33 39 36 33 27 48 34 29 38 37 39	- 8 4 15 6 4 12 6 7 7	4 3 29 31 16 18 76 6 1 9 13 74	···· ··· ··· ··· ··· ··· ··· ··	 27 29 15 16 71 5 9 12 73		 21 17 16 7 56 4 8 12 53	···· - - - - - -	4.7 5.8 5.6 5.6 5.5 5.6 5.5	 12400 15700 14200 15800 20500 18800 21500		 8 13 - 11 17 2 1 - 6	···· ··· ··· ··· ··· ···	 5.4 4.9 - - 8 4.4 5.2	 94 85 70 95 		···· ··· ··· ··· ··· ··· ··· ··	···· ··· ··· ··· ··· ··· ··· ··· ··· ·	···· 6 1 - 7 1 	······································	···· 2 - - - - - -
17.03 101 102 104 105 105 106 107 109 111 112 113 113 114 113	3084 2 92 39 7 9 11 13 27 24 133 31 264	34 		36 27 28 28 43 33 27 8 30 17 38 45 33	9 14 10 8 - 23 26 29 15 	991 1 31 13 2 4 4 4 11 9 35 9 83	132 3 10 3 47	859 30 13 11 7 9 32 9 78	43	580 25 8 8 4 7 14 3 42	48 4 	5.7 5.2 4.5 4.9 5.1 5.0	17100 10200 6800 7400 9500 13000	31 	327 5 3 7 2 21 4	74	4.6 5.3 5.4 3.6 	100 75 88 67	28 17 - - - - 52	79 2 - 7 2	48 - - - - - 	73 2 1 - 5	86 2 2 7 7	
202 203 205 208 210 901 902 903 904 905 905 906 908 909	32 53 38 125 4 55 9 29 19 24 1299 7 7 53 516 4 126	60 11 100 33 		47 40 18 38 64 67 31 37 63 843 36 32 37	9 18 6 4 7 5 5 19 13 10	8 17 14 40 2 11 37 6 5 3 404 2 1 16 166 2 40	- 5 1 2 1 2 14 5 33 5	8 17 14 37 11 36 4 4 299 16 164 34		425 50 9 23 9 4 1 5 249 13 106 25	10 1 1 - - - - - - - - - - - - -	4.4 5.0 5.1 5.5 5.0 5.8 5.1 5.1 5.1 5.1	8100 9800 11000 9800 13900 13900 22900 11200 16100 15200	83 60 17 100 19 - 46 43 4	38 3 4 5 14 121 3 56 	27 2 2 9 20 20 2	4.3 4.4 4.1 6.0 - 4.6 4.7 4.7	43 88 84 151 68	87 	13 1 2 5 5 19 14 3	3 1 - - - - - - - - - - - - -	15 - 1 - - - 8 1 13 4	16 3 1 2 1 - - 20 5 15	4 - 1 - 1 - 1 - 1 - 1 - 1 - 1 - 1 - 1 - 1
18.01 110 111 112 1151 1161 1171 1181 1191 1211 1211 1211 2011 2021 2031 2077 2074 2074 2084 2094	4107 29 87 249 † † † † † † † † † † † † † † † † † † †	25 -7 - † † † † † † † † † † † † † † † † † † †	ーー~3↑↑↑↑↑↑ ↑↑↑↑★★★★	36 35 30 33 t t t t t t t t t	9 21 10 11 † † † † † † † †	1234 9 30 82 † † † † † † † † † † † † †	129 1 2 4 t t t t t t t t t t t t t	1131 8 23 43 t t t t t t t t t t t t t	4	878 522 69 † † † † † † † † † † † † † †	63 	5.2 5.09 4.9 4.6 t t t t t t t t t t	13000 9800 14700 11800 † † † † † † † † † † † † † †	20 - 5 - 1 1 1 1 1 1 1 1 1 1 1 1 1 1 1 1 1	299 4 7 12 1 1 1 1 1 1 1 1 1 8	55 1 2 t t t t t t t t t t t t t t t t t t	4.6 9 4.9 4.1 1 1 1 1 1 1 1 1 1 1 1 1 1	69 65 69 1 1 1 1 1 1 1 1 1 1 1 1	- 25 - 1 1 1 1 1 1 1 1 1 1 1 1 1 1 1 1 1 1	145 1 2 8 † † † † † † † † † † † † † † † † † † †	126] 2 8 † † † † † † † † † † † † †	97 	6 87]2 51ttt 1ttt 1 tt 1 t 1 t 1 t 1 t 1 t 1 t	- 17
210	62 36 61 33 12 42 69 137 65 11 19 19 20 1 58 188	- - - - - - - - - - - - - - - - - - -	++ ++++	32 29 22 3 9 17 539 59 45 23 32 39 45 45 43 43 41 † † † †	9 8 8 3 6 17 -7 15 5 12 21 11 5 10 9 - t t t t t t	42 22 14 18 14 6 9 8 7 34 12 5 7 12 50 7 † † † † †	2 - - - - - - - - - - - - - - - - - - -	42 20 14 17 12 5 9 17 7 34 12 5 7 7 4 12 5 14 5 7 12 50 7 1 1 2 50 7 1 1 1 2 50 7 1 1 1 2 5 7 1 4 1 7 1 7 34 1 7 1 7 1 7 1 7 1 7 1 7 1 7 1 7 1 7 1	+++++++++++++++++++++++++++++++++++	22 14 13 6 9 4 5 11 5 18 8 4 12 37 7 40 6 † † † † †	- - - - - - - - - - - - - - - - - - -	4.8 5.2 4.8 5.9 5.4 5.4 5.4 5.4 5.4 5.1 5.0 1 5.0 1 5.2	11400 11400 14500 7000 14500 5200 5200 3000 8800 8800 9800 8800 9800 8800 * t t t t	- - - - - - - - - - - - - - - - - - -	10 6 1 5 4 7 2 6 4 2 2 - 4 8 - † † † † † †	2 	4.9 3.7 4.1 4.8 4.6 4.6 4.6 4.6 4.6 4.7 4.7 4.7 4.7 4.7 4.7 4.7	68 67 66 66 62 7 7 7 7 7	- - 20 - - - - - - - - - - - - - - - - -	3 2 - 2 - - 3 3 2 10 6 1 2 - 1 7 10 1 1 t t t t t t t	3 2 2 - 2 - 33266 12 - 157 - t t t t	3 	2 -242-141621354-+++ +++	

[Data exclude vacant seasonal and vacant migratory housing units. For minimum base for derived figures (percent, average, etc.) and meaning of symbols, see text]

1			nt of tot				r round h										ed housin							<u> </u>
Blocks								Units	in			Owner					Renter			per	or more rsons <i>room</i>			
Within Census Tracts	Total popu- la- tion	Ne- gro	in group quar- ters	Un- der 18 years	62 years and over	Totoi	Lack- ing some or all plumb- ing facili- ties	One- unit struc- tures	Struc- tures of 10 or more units	Total	Lack- ing some or all plumb- ing facili- ties	Aver- age num- ber of rooms	Aver- oge value (dol- lars)	Per- cent Negro	Total	Lack- ing some or all plumb- ing facili- ties	Aver- age num- ber of rooms	Aver- age con- tract rent (doi- lars)	Per- cent Negro	Total	With all plumb- ing facili- ties	One- person house- holds	With female head of family	With room- ers, board- ers, or lodg- ers
901 902 9031 9041 9051 906 907 909 909 909 928 930 930 931 9321 9331 9331	103 17 1 49 6 1 368 97 140 165 1 165 1 1 1 4 9 7	37 + + + + + + + - - - - - - - - - - - - -	- + + + + + + + + + + + + + + + + + + +	34 24 1 35 - 33 37 34 34 1 1 1 1	12 24 1 1 1 4 17 5 13 15 13 15 1 7 1 1 5	32 6 1 1 3 1 1 3 1 1 3 1 42 53 1 1 1 1 1 1 1 1 1 1 1 1 1	7 3 1 15 4 8 1 1 5	24 5 1 13 107 29 39 52 52 1 1 1 1 39		29 6 1 1 1 2 89 27 26 38 4 1 1 1	43 † † † † † †	5.0 3.8 t 5.8 5.2 5.4 5.0 5.3 t t t t	11100 19900 13600 15800 10200 10200 10800 1 10200 10800 1 10200	28 	3 - t 1 1 21 3 15 12 7 t t t			75 75 70 † †		3 1 12 12 4 4 4 4 1 1 2 4 4 4 1 1 1 2 4 4 4 1 1 1 1 1 1 1 1 1 1 1 1 1	1 - t t t 	2 i t t t t t t t t t t t t t	1 1 1 10 2 6 2 7 1 7 7 7 7	- - - - - - - - - - - - - - - - - - -
18.02	2891 129 3 84 192 25 53 7 7 173 122 66 47 195 27 32 19 32 21 19 32 21 19 32 21 19 32 21 19 32 24 41 136 682 24 114 132 66 62 14 114 111 146 10 7 7 5576	24 23) 5 1 1 7 7	35 36 44 33 48 40 7 26 337 37 344 88 400 7 260 382 41 33 42 1 537 36 434 43 440 23 355 234 40 23 307 30 307 30 302 30 302 30 303 30 303 30 303 30 303 30 303 30 303 30 303 30 303 30 303 30 303 30 303 30 303 30 303 30 303 30 303 30 303 30 303 30 303 <td>100 8 1 6 7 5 5 4 9 - 10 122 12 2 6 5 5 4 9 - 10 122 12 2 6 5 5 4 0 122 12 2 12 2 13 3 - 7 - 7 7 7 7 7 7 7 7 7 7 7 7 7 8 4 9 - 10 122 12 2 13 3 - 7 7 7 7 7 7 8 40 9 - 17 7 17 7 10 10 10 10 10 10 10 10 10 10 10 10 10</td> <td>9168 2248 25226351 5622216767965 104776114 100034 118612230 332250 332267 31253 1671,</td> <td>140 4 5 5 1 1 4 3 2 3 1 1 1 1 1 1 1 1 1 1 1 1 1</td> <td>867 37 21 25 25 20 6 52 41 22 16 54 15 25 20 6 52 41 22 16 54 16 54 16 54 11 227 34 117 39 942 55 27 65 10 27 34 117 27 27 27 27 27 27 20 20 20 20 20 20 20 20 20 20 20 20 20</td> <td></td> <td>628 24 21 15 5 5 29 30 10 39 4 7 9 5 5 10 4 4 7 7 9 22 20 9 22 20 9 22 20 9 22 20 10 32 21 10 39 4 7 7 9 5 5 5 10 10 39 4 7 7 9 22 20 10 39 4 7 7 9 5 5 5 10 10 39 4 7 7 9 22 20 10 39 4 7 7 9 22 20 9 22 20 9 22 20 9 22 20 9 22 20 9 22 20 9 22 20 10 32 22 20 9 22 20 10 32 22 20 9 22 20 10 32 22 20 9 22 20 10 32 22 20 10 32 22 20 9 22 20 10 32 22 20 9 22 20 10 32 22 20 10 10 10 10 10 10 10 10 10 1</td> <td>64 3 2 - - - - - - - - - - - - - - - - - -</td> <td>4.7 4.7 5.6 5.7 5.0 5.3 4.8 7.0 5.0 5.4 5.4 5.4</td> <td>12500 14100 13300 16800 16900 16300 16300 10200 10700 10700 15400 17500 16300 17500 16300 10700 10700 10600 10700 10600 10700 10600 10700 10700 10600 10700 10700 10700 10600 107000 107000 107000 107000 107000 107000 107000 1070000</td> <td>211 233 </td> <td>260 12 12 9 3 5 1 - - - - - - - - - - - - -</td> <td>64 1 2 3 4 - 4 - 1 24 3 24 3 24 3 24 3 24 3 24 3 </td> <td>4.5 3.84 5.0 4.87 4.8 4.7 4.8 4.7 4.8 4.7 5.89 4.8 5.39 4.8 5.39 4.8 5.39 4.8 5.39 4.8 5.39 4.8 5.39 4.8 5.39 4.8 5.39 4.8 5.39 4.8 5.39</td> <td>699 74 135 </td> <td>32 17 - - - - - - - - - - - - - - - - - -</td> <td>80 4 1 5 2 2 3 - - - - - - - - - - - - -</td> <td>59 4</td> <td>94 2 2 2 2 1 1 5 2 2 2 2 1 1 - - - - - - - - - - - - - -</td> <td>73 2 3 1 1 4 2 1 3 1 1 4 2 1 3 1 1 2 1 1 1 3 - 1 1 2 1 1 1 - 3 - 1 1 2 1 1 1 2 - 1 1 2 - 1 1 2 - 1 1 2 - 1 1 2 - 1 2 - 1 2 - 1 2 - 1 2 - 1 2 - 1 2 - 1 2 - 1 2 - 1 2 - - - -</td> <td>14 </td>	100 8 1 6 7 5 5 4 9 - 10 122 12 2 6 5 5 4 9 - 10 122 12 2 6 5 5 4 0 122 12 2 12 2 13 3 - 7 - 7 7 7 7 7 7 7 7 7 7 7 7 7 8 4 9 - 10 122 12 2 13 3 - 7 7 7 7 7 7 8 40 9 - 17 7 17 7 10 10 10 10 10 10 10 10 10 10 10 10 10	9168 2248 25226351 5622216767965 104776114 100034 118612230 332250 332267 31253 1671,	140 4 5 5 1 1 4 3 2 3 1 1 1 1 1 1 1 1 1 1 1 1 1	867 37 21 25 25 20 6 52 41 22 16 54 15 25 20 6 52 41 22 16 54 16 54 16 54 11 227 34 117 39 942 55 27 65 10 27 34 117 27 27 27 27 27 27 20 20 20 20 20 20 20 20 20 20 20 20 20		628 24 21 15 5 5 29 30 10 39 4 7 9 5 5 10 4 4 7 7 9 22 20 9 22 20 9 22 20 9 22 20 10 32 21 10 39 4 7 7 9 5 5 5 10 10 39 4 7 7 9 22 20 10 39 4 7 7 9 5 5 5 10 10 39 4 7 7 9 22 20 10 39 4 7 7 9 22 20 9 22 20 9 22 20 9 22 20 9 22 20 9 22 20 9 22 20 10 32 22 20 9 22 20 10 32 22 20 9 22 20 10 32 22 20 9 22 20 10 32 22 20 10 32 22 20 9 22 20 10 32 22 20 9 22 20 10 32 22 20 10 10 10 10 10 10 10 10 10 1	64 3 2 - - - - - - - - - - - - - - - - - -	4.7 4.7 5.6 5.7 5.0 5.3 4.8 7.0 5.0 5.4 5.4 5.4	12500 14100 13300 16800 16900 16300 16300 10200 10700 10700 15400 17500 16300 17500 16300 10700 10700 10600 10700 10600 10700 10600 10700 10700 10600 10700 10700 10700 10600 107000 107000 107000 107000 107000 107000 107000 1070000	211 233 	260 12 12 9 3 5 1 - - - - - - - - - - - - -	64 1 2 3 4 - 4 - 1 24 3 24 3 24 3 24 3 24 3 24 3 	4.5 3.84 5.0 4.87 4.8 4.7 4.8 4.7 4.8 4.7 5.89 4.8 5.39 4.8 5.39 4.8 5.39 4.8 5.39 4.8 5.39 4.8 5.39 4.8 5.39 4.8 5.39 4.8 5.39 4.8 5.39	699 74 135 	32 17 - - - - - - - - - - - - - - - - - -	80 4 1 5 2 2 3 - - - - - - - - - - - - -	59 4	94 2 2 2 2 1 1 5 2 2 2 2 1 1 - - - - - - - - - - - - - -	73 2 3 1 1 4 2 1 3 1 1 4 2 1 3 1 1 2 1 1 1 3 - 1 1 2 1 1 1 - 3 - 1 1 2 1 1 1 2 - 1 1 2 - 1 1 2 - 1 1 2 - 1 1 2 - 1 2 - 1 2 - 1 2 - 1 2 - 1 2 - 1 2 - 1 2 - 1 2 - 1 2 - - - -	14
101	19 5 76 41 46 36 41 46 36 7 9 9 9 111 62 17 11 2 9 7 67 92 23 62 128 44 56 62 128 44 56	7		37 60 46 39 37 44 40 55 56 44 40 53 56 44 40 53 56 44 14 30 35 37 17 32 41 43 32 33 40 31 31 32 33 33 33 33 33 33 31 31 32 31 32 33 33 33 35 35 35 35 35 35 35 35 35 35	- - - - - - - - - - - - - - - - - - -	10 20 13 13 13 10 33 32 17 5 2 1 2 4 21 27 8 14 36 16 17 38 26 26 27 8 14 38 26 26 27 8 14 15 20 16 14 38 20 16 38 20 16 16 16 16 16 16 16 16 16 16	- - - - - - - - - - - - - - - - - - -	6 18 13 10 32 16 5 21 26 8 14 32 16 32 16 5 21 26 8 14 32 16 32 		5 14 11 8 2 28 14 4 4 4 17 15 20 10 26 12 13 30 23		4.8 5.7 5.6 5.1 5.3 5.6 5.6 5.5 5.6 5.3 5.1 5.6 5.3	21300 14200 21500 18100 15600 18000 18000 18900 10400 12590 13700 14400 14800		I 5 8 4 2 - 12 6 4 9 3 4 7 3	2 1 1 	4.3 4.4 4.3 4.3 5.1 4.7 4.7 4.7 4.7 4.6	65 66 59 68 76	8	1 3 1 4 3 5 1 7 8 4 3		2 - - - - - - - - - - - - - - - - - - -		

BLOCK STATISTICS

DURHAM URBANIZED AREA N.C. - 17

		Perc	Percent of total population				Year-round housing units				Occupied hausing units													
Blocks								Units	ts in			Owner				····· - ·······	Renter			per	r more sons room			
Within Census Tracts	Tatal popu- la- tion	Ne- gro	In group quar- ters	Un- der 18 years	62 years and over	Total	Lack- ing some or all plumb- ing facili- ties	One- unit struc- tures	Struc- tures of 10 or more units	Total	Lack- ing some or all plumb- ing facili- ties	Aver- age num- ber of rooms	Aver- age volue (dol- lors)	Per- cent Negro	Total	Lack- ing some or all plumb- ing facili- ties	Aver- age num- ber of rooms	Aver- age con- tract rent (dol- lars)	Per- cent Negro	Tatol	With all plumb- ing facili- ties	One- person house- holds	With female head of family	With room- ers, board- ers, or lodg- ers
408 410 501 502 503 504 505 507	14 4 331 5 70 94 18 5 22 43	6		38 60 39 36 44 20 46 40	36 9 6 - 5 5	7 2 97 1 21 29 5 2 6 13	- 6. 5 2 - 1 -	7 92 20 29 5 6 13		4 43 12 22 5 5 11	2 2 2 1 2 	5.5 5.4 5.7 5.8 5.2 5.2 5.2	13100 17500 15700 16300 20200	-	3 51 9 6 -	4	4.9 4.1 5.2 -	91 58 68 -		- 8 	- 8 1 - 	2 5 2 2 - 1		
508 901 902 905 907 909 911 912 913 918	22 25 77 19 120 79 47 73 481 3		7	36 24 33 26 39 34 34 49 35	4 14 - 8 5 6 - 9	7 13 24 6 30 26 13 18 149 1	1 2 - 1 10 	7 8 19 6 30 25 13 18 147		6 8 15 6 22 19 13 18 127	- - - - - - - - - - - - - - - - - - -	5.3 3.9 4.8 5.7 5.7 5.2 5.6 5.1 5.5	17300 5700 14600 18800 14300 15900 21200 11400 15100		1 3 8 7 - 21	···· - - - 3	4.4 4.8 5.0 - 4.8	46 66 81 - 87		- - - - - - - - - - - - - - - - - - -	- 1 - 2 - - 2 8	5 2 3 1 10	- 1 - 1 9	
919 920 921 923 924 925 926 927 928 929 929 930	22 56 26 50 95 54 69 219 21 16	4 		27 39 35 34 33 26 44 40 38 50	- 7 12 2 12 22 4 4 4 - 13	7 12 7 16 30 19 18 63 6 4	- - - - - - - - - - - - - - - - - - -	7 11 7 16 25 18 16 59 5		- 7 16 19 15 14 47 2		5.0 5.3 5.7 6.1 5.8 5.4	8300 15900 13600 11900 18300 14400 		7 10 - 10 4 16 4 	- - 1 2 	4.9 5.1 	57 70 90 72 	10 - - 19 -	2 - 1 5 -	2 - - - - - - - - - - - - - - - - - - -	- - 3 2 1 3 -] - - - - - - - - - - - - - - - - - - -	1
932 933 935 936 937 938 939 940 947	112 39 80 72 42 7 43 222 26 364	13 1 - - 58 9	- 7 - 31 4	26 41 33 25 33 29 49 37 31 37	11 10 8 19 	46 12 25 24 11 2 12 67 5 106	3 1 1 1 1 1 1 1 2 12	38 12 23 18 11 8 65 4 100		29 12 17 10 50 5 73	1 - - - 2 4	5.8 5.7 4.8	12500 14900 13700 15400 18800 17300 14100	- - - 2 20 1	13 6 6 1 16 32	2 - 1 3 7	4.2 5.0 4.0 4.2 4.7 - 4.4	70 79 64 64 61	- 17 - 6 6	2 1 3 2 1 7 1	2 1 3 2 - 2 8 - 9	6 1 3 1 1 5	3 1 - 1 2 3 7	
948 949 951 963 964 967 969 972 973	12 215 59 2 199 92 210 45 106 279	2 	4	33 34 53 37 28 38 49 26 35	17 11 - 9 8 11 10 7	4 64 15 32 1 59 14 32 87	7 - 7 3 2 4 10	61 15 60 29 58 14 27 78		41 13 43 22 44 7 21 62	3 - - 3 2 - - - - - - - - - - - - - - -	5.7 5.4 6.2 6.0 5.7 5.4	14400 21700 14600 18100 21000 11400 11400 16200		21 1 18 10 15 5 11 23	3 3 1 3 4 7	4.9 4.9 4.9 4.9 4.9 4.2 5.1 5.3	68 75 68 71 66 63	- 5 - - 7 40 9 4	4 	2 2 4 1 2 4	4 - 8 4 1 2 5 7	- - - - - - - - - - - - - - - - - - -	1 - - - - 1 -
19 907 908 909 910 911	146 61 39 21 3 22			34 36 28 33 46	7 7 13 5	51 20 15 8 2 6	3 1 2 - 	49 20 15 8 		38 16 11 6 	1 	6.4 5.3	21100 24200 16600 23300 		8 3 - 2	1 -	4.3 	63 		2 - - - 1	2 - - 1	2 2 		
20.01 101 102 103 103 104 105 106 106 107 108 109 109 101 110 111 112 113 113 115 201 202 205 207 208 207 211 212 211 212	6200 1 45 141 23 181 121 108 31 136 1157 36 28 9 6 142 34 28 9 142 34 28 9 142 39 142 39 142 39 142 39 142 39 142 39 142 39 142 34 145 145 145 145 145 145 145 14	4		31 20 23 22 17 33 27 42 19 21 19 25 11 33 29 41 43 39 31 44 44	6 16 22 17 14 7 3 14 11 17 9 4 - 23 5 5	2327 1 16 60 10 8 38 42 8 42 8 54 11 4 3 50 11 78 2 11 51 7 25	48 - 2 1 1 1 - - 	1338 52 9 8 36 37 8 52 8 4 10 45 8 77 11 5 25	378 	1186 12 38 7 6 29 29 8 30 16 6 8 36 7 11 4 17 24	17 2 1 1 1 		25600 27400 15500 18300 17100 22500 19500 20800 17600 24300 24300 14200 19100 26300 26300 35900 35900 35900 	2	965 4 20 2 7 7 11 - 22 481 9 3 14 4 7 1 - -	29 1 	4.3 5.0 4.6 4.1 4.8 4.0 4.6 4.9 4.9 4.9 3.6 	130 91 90 96 121 139 113 87 71 	5	58 1 1 2 1 1 1 2 - - - - - - - - - - - - -	50 2 	272 13 1 2 4 - - - - - - - - - - - - -	$ \begin{array}{c} 110 \\ $	105 1 1 1 1 1 1 1 1 1 2 40 1 2 1 2 1 2 1 2 1
213 301 303 305 901 902 903	8 35 7 14 14 60 214 46	21 57 8		25 23 14 43 43 40 28 35	25 11 29 - 7 - 9 9	4 15 3 4 20 78 15	1 3 -	12 20 76 15	· · · · · · · · · · · · · · · · · · ·	11 16 57 14	··· ··· ···	6.1 6.0	18100 23200 24600 32700	- - - - - - - - - - - - - - -	2 2 19	···· ···· 2	 4.8	 ioi		2			1 2 4	

[Data exclude vacant seasonal and vacant migratory housing units. For minimum base for derived figures (percent, average, etc.) and meaning of symbols, see text}


Blocks Within Census Tracts		Peri	Cent of		opulatio	[Data exclude vacant seasonal and vacant migratory housing units. For minimum base for derived figures (percent, average, etc.) and meaning of symbols, see text] Percent of total population Year-round housing units																			
Within Census													Owner					Renter				or more rsons			
	Total popu- la- tion	Ne	grou - qua	qu	18	62 ears and over		Lack- ing some or all blumb- ing facili- ties	One- unit struc- tures	n Struc- tures of 10 or more units	Total	Lack- ing some or all plumb- ing facili-	Aver- age num- ber of rooms	Aver- age volue (dol- lars)	Per- cent Negro	Total	Lock- ing some or all plumb- ing facili- ties	Aver- oge num- ber of rooms	Aver- oge con- tract rent (dol- iors)	Per- cent Negro		room With oll plumb- ing focti- ties	One- person house- hoids	With temale head of family	With room- ers, boord- ers, or iodg- ers
904 906 9108 911 912 913 913 920 921 924	178 30 67 11 93 341 373 3 25 25 2		-		40 50 49 27 16 36 6 28	11 2 22 8 - 	56 8 18 5 39 121 198 1 1 1 1	6 - - - 4 -	56 8 17 5 37 93 11 	- 1 - 14 157 	43 8 16 4 28 70 1 	4	6.4 7.8 7.1 5.8 6.5 	43400 27700 22400 26600		6 1 8 42 154	2	5.0 5.0 4.2 4.7	83 103 112 155	17	1 3 2	1	4	(n)	2
925 926 930 931 932 934 935 936 940	27	2 3 4 3 7	- - - - - 1 2		36 33 42 51 47 43 42 50 48 32 29	- 7 6 2 2 - 17 - 4 5 4	4 5 22 11 109 7 16 28 96 139		23		5 22 9 103 7 4 12 25 80		6.0 6.1 8.2 7.2 7.3 7.8 7.1 4.4	23900 34200 31800 29600 30300 32200 12300 19300				55 38 4.3	- 		1-131-117 03	1. 1. 3. 1. 1. 1. 6. 6. 1.		1 - 1 - 1 - 1 - 1 - 1 - 1 - 1 - 1 - 1 -	
941 942 943 944 946 947 949 951	- 3 - 1 - 5 - 3 - 25 - 14	0 9 2 7 3 4	53 11 6 43 9 - 4		43 37 37 24 23 40 39	10 11 10 14 7 8 8	5 6 16 13 95 41 52	3 1 2 - 7 4 -	6 16 12 38	-	1 3 13 13 39 31 42	···· ··· ··· ··· ···	6.	24500 3 16300 2 18700 2 16900 5 25000	39	3 2 55 10 10	53	4.1 4.3 4.0	107 69 93		3			12 3 & - 7 4	
20.02	- 7 7 7 7 7 7 7 7 7 7 7 7 7 7 7 7 7 7 7	6 79 8 8 8 8 8 8 8 8 8 8 8 8 8 8 8 8 8 8	5	 - 	36 28 35 26 13 37 42 35 42 47	8 11 15 13 - 8 3 5 3 3 3	26	18			961 18 21 25 10 17 28 34 8	-	7	1 22800 1 22200 2 22000 5 23600 7 29300 3 26900 2 30900	-			3.6	109	2 2 2 2 2 2 2 2 2 2 2 2 2 2 2 2 2 2 2		I 	4		2
110 111 112 201 202 205 206 206 207	2 1 3 2	17 45 62 59 84 08 73 15 28 4	32 40 -		41 33 45 35 33 38 33 36 46	- 11 3 11 16 4 10 8 4	16 77 52 89 28 65 7		- 11 - 16 5 77 3 42 - 80 1 20 2 63 	5	82 12 56 7		5 77 5 1 6 - 7	9 30900 4 27300 6 16000 2 34300 6 21700 3 26100 7 36800	2	3 1	7 7 5		87 81 58			ĩ	4 H7 7 9 & 3 (2 10 7 7 	
209 210 211 212 213 214 301 302 303 304		45 25 55 77 48 21 537 71 37 9			29 35 42 48 42 52 40 32 32 11		37 15 15 15 17 12 12 12 12 12 12 12 12 12 12 13 20 1 1 1 2		2 14 1 2 - 1	7 5 9 2 5 1 0 0	- 11	5 5 7 7		15 4350 14 4910 14 4820 14 4820 14 4820 14 5650 12 4010 15 3880 21 5650			2	2 4							
305 306 307 308 309 310 311 313 401		30 14 24 113 54 14 13 15 64 10			43 21 29 41 35 36 39 20 31 40 40	1 3 2 1	- 4 4 3 3 1 1 7 5 3 2 2 0	4 3 1 7 4 - 3 - 6 1		8 31 7 	- 2	8 8 5 6 8		7.9 4380 7.7 4470 8.5 5280 8.5 5420 7.7 4370 8.8 4450 7.1 336	0 0 0 0 0 0		2 .			- - - -			-		-
403 404 405 406 408 408 408 410 411 412		24 24 18 25 6 26 30 22 44 23 40			38 17 28 17 31 43 27 23 22 22		7 39 22 33 23 10 9 14 1 4 23	7 7 9 3 9 7 8 8 8	-	7 7 9 8 9 7 18 8 13 26		7 9 7 9 7 18 8	1	8.3 525 8.1 508 8.9 505 8.3 581 8.4 457 6.3 365 8.3 409 8.3 496 7.4 394	00 00 00 00 00 00 00 00		-							- 	
413 414 415 913 101 102 103 103		40 79 105 8 4991 232 81 34 30	3 9 - 95 100 100 100		- 37 - 36 - 50 - 40 - 31 - 31 - 2	3 0 6 0 2	6 - 9 14 3			32	2 11		80 1 1	55 16 54 17 53 12 58 18	300 400	-		50 T	<u>5</u> 3	75 83 	88	2	ED ARI	創 1 -	12 30 1 1 1 1


BLOCK STATISTICS

		·····	ent of to					nousing u			Occupied housing units													
Blocks								Units	in			Owner					Renter			per	r more sons room			
Within Census Tracts	Total popu- la- tion	Ne- gro	In group quar- ters	Un- der 18 years	62 years and over	Total	Lock- ing some or all plumb- ing facili- ties	One- unit struc- tures	Struc- tures of 10 or more units	Tatal	Lack- ing some or all plumb- ing facili- ties	Aver- age num- ber of rooms	Aver- age value (dol- lars)	Per- cent Negro	Total	Lack- ing some or all plumb- ing facili- ties	Aver- age num- ber of rooms	Aver- age con- tract rent (dol- lars)	Per- cent Negro	Total	With all plumb- ing facili- ties	One- person house- holds	With female head af family	With roam- ers, board- ers, or lodg- ers
106 107 108 109 110 111 112 113 201	23 381 127 39 38 110 12 72 235 185	91 86 44 100 81 100 100 75 100	- 8 - 43 15 -	30 37 28 36 34 40 33 21 36 40	9 7 15 8 6 - 26 14 3	8 98 48 13 12 29 3 10 60 49	- 6 3 - - - - 3 4	8 94 48 12 29 51 49	2 - - - - - - -	7 74 35 8 11 25 10 45 47		6.7 5.6 5.5 6.1 5.2 5.6 5.4 5.4 5.9 7.4	14600 15800 12800 20700 18500 18300 14100 19300 31900	86 95 3 50 100 96 100 69 100	19 10 3 1 4 	6 2 3	4.4 4.1 4.7	84 55 64	79 10 91	10 1 1 3 2 9 2	8 1 1 3 2 9 1	1 7 3 - 1 6	2 8 4 - 4 1 7 5	6 1 - 1 1
203 204 205 206 208 209 210 211 212	58 33 32 20 21 41 27 6 120 127	100 88 80 100 100 100 100 100		35 36 31 25 14 27 19 33 38 35	5 18 16 10 29 17 7 17 16 9	16 10 12 8 11 12 9 2 33 40	- 2 - 3 4 1 5 7	16 10 12 8 11 12 9 33 40		15 10 12 8 11 9 6 27 34	- 2 3 4 1 3	5.3 5.7 5.8 5.5 6.0 4.8 5.2 4.7 5.8	17000 20500 23900 22700 11200 11100 11200 18000	100 90 92 88 100 100 100 100		- - - - 1	- - - 4.8			2 - - 2 3 3	2	1 1 4 - 3 2	2 1 - - - - - - - - - - - - - - - - - -	1
213 214 301 302 303 304 306 309 310	28 21 75 63 47 14 5 86 6 30	86 91 100 100 100 100 99 100 90	36	11 29 32 43 21 16 17 33	29 10 11 8 6 - 40 22 17 10	14 5 23 19 13 5 2 17 1 13	1 - - - - - - - - - - - - -	12 5 23 19 12 5 17		10 4 19 18 13 5 12 9		4.3 4.7 5.0 5.2 5.8 5.9 4.8	11000 11600 12200 13800 20300 15500 24800	80 100 100 100 100 100 100	3 4 1 - - - 5 			····	···· ··· i00	1 3 2 1 2 1 	- - - - - - - - - - - - - - - - - - -	4 3 1 3 1 	1 3 2 1 1 	1
312 315 316 317 318 319 320 321 401 402	42 21 34 19 17 19 2 215 117 38	100 100 79 100 100 100 96 100		41 19 21 32 59 16 42 42 40	12 14 12 11 - - 6 7	13 7 26 4 3 1 48 27 8	2 - 6 5 - -	13 7 25 48 27 8	-	12 6 14 42 23 8	2 3 4 -	5.2 5.3 5.3 5.2 5.4 5.9	16800 16200 18400 11300 18600 16600	100 100 79 95 100 100	1 	···· ···· ··· ···	5.0	···· ··· ··· ··· ···	100	- 	- 	2	- 	-
403 404 405 406 407 408 409 410 411 412	118 109 115 121 8 59 457 273 70 73	97 100 100 100 100 73 97 100 100		48 41 48 13 31 37 39 37 34	1 6 4 2 - 9 8 7 14 8	31 28 30 26 3 17 126 78 21 20	1 	31 28 30 26 15 124 76 21 19		30 26 27 25 15 109 62 11 12	1 	5.2 5.4 5.2 4.9 5.4 5.0 4.9 4.8	18700 17200 17600 15100 14400 12100 8200 9800	97 100 100 100 80 96 100 100	1 3 1 15 13 6 7	···· ··· 7 1 3	4.7 4.5 4.8 3.9	 76 68 82 79	 87 100 100	4 5 7 17 13 4 4	4 5 2 7 1 14 11 4 3	- 1 - 1 - 1 - 10 4 1	3 4 2 2 18 10 4 1	
901 902 904 906	277 76 4 248	82 99 	- - 3	40 38 32	8 5 12	77 25 1 76	17 1 20	77 25 	- - 	63 21 52	8 1 9	5.6 5.8 5.3	14700 23000 14900	86 95 42	10 1 21	5 10	5.1 4.6	47 66	50 33	10 2 6	7 2 2	5 2 11	8 2 6	6 1 2
20.04 101 103 104 105 106 107 108 109 110 111 112 113 114 201 204 304 306 304 314 902	2253 117 59 271 115 122 100 2 2 78 159 2 34 2 7 71 115 5 8 8 81	14 15 1 1 	2	35 40 31 43 28 36 43 71 47 20 25 33	9 17 55 12 3 1 7 5 4 13 9	712 34 93 7 39 33 4 1 25 46 1 8 1 20 20 1 10 225	48 10 5 3 - - - - - - - - - - - - - - - - - -	579 30 22 40 39 33 29 25 39 20 20 25		517 14 16 85 37 13 31 22 40 7 14 7 22	17 3 1 1 - - - - - - - - - - - - - - - - -	5.2 5.1 4.8 4.6 5.0 5.2 5.5 5.2 5.5 5.2 6.0 5.5 5.2 5.5 5.2 5.5 5.2 5.5 5.2 5.2	15700 8700 10300 17200 14900 12100 17200 16000 16100 14200 14200 18200 20200	11 14 6 - - - 13 - - - - - - - - - - - - - - - - -	170 16 7 8 1 200 3 	23 4 1 2 	4.8 4.3 4.4 5.6 5.5 5. 5.8 5.8	85 55 64 93 96 167 	14 19 - - - - - - - - - - - - - - - - - -	49 6 1 4 - 3 1 2 2	36 3 1 4 - 1 3 - - - 3 1 2 1 1 2 1 1 1 	···i ···i	47 4 - 4 - 2 3 2 2 3 - 1 2	''i ''i
904 905 911 914 915 918 919 919	3 12 49 36 230 135 64 30 316 92	45 6 53 16 - 7 8	4	50 31 8 44 32 22 57 30 30	- 8 19 7 11 25 3 12 14	1 3 15 20 62 45 25 5 96 33	 2 1 8 5 1 - 4 2	11 19 55 39 24 5 66 25	10	11 13 35 31 18 3 67 18	···· 1 - 3 1 1 1 -	5.3 6.0 5.4 5.1 5.1 5.1 5.5	19000 14800 16800 13300 14100 13100	46 54 7 6 	 4 22 14 7 2 26 13	···· ···· ···· ···· ···· ···· ···· ···· ····	4.6 4.8 4.9 5.0 4.4	83 105 75 72 73	27 36 - 4 8	3 10 2 - 3 5 3	1 - - - - - - - - - - - - - - - - - - -		2 - - 3 1 - - 11 1	1 - - - - - - -

Block Statistics

FAYETTEVILLE, N.C. URBANIZED AREA





HC(3)-167

U.S. DEPARTMENT OF COMMERCE BUREAU OF THE CENSUS

U.S. DEPARTMENT OF COMMERCE

Maurice H. Stans, Secretary James T. Lynn, Under Secretary Harold C. Passer, Assistant Secretary for Economic Affairs

BUREAU OF THE CENSUS

George Hay Brown, Director Conrad Taeuber, Associate Director David L. Kaplan, 1970 Census Coordinator

HOUSING DIVISION Arthur F. Young, Chief

ACKNOWLEDGMENTS – Many persons participated in the various activities of the 1970 census. Primary direction of the program was performed by Conrad Taeuber, Associate Director for Demographic Fields, assisted by David L. Kaplan, 1970 Census Coordinator, and in conjunction with Joseph F. Daly, Associate Director for Research and Development, William I. Merkin, Associate Director for Administration, John W. H. Spencer, Associate Director for Data Systems, and Edwin D. Goldfield, Assistant Director for Program Development.

This report was planned and written in the Housing Division under the supervision of Arthur F. Young, Chief, by Aaron Josowitz, Assistant Chief, Nathan Krevor, Chief, Coordination and Research Branch, and Paul F. Coe.

The Statistical Methods Division was largely responsible for developing new procedures to obtain a more accurate count of housing units. This work was supervised by Joseph Waksberg, Division Chief, Morton Bolsen and Walter M. Perkins, Assistant Division Chiefs, and Barnett Denton and Charles D. Jones.

Geographic plans and procedures were developed in the Geography Division under the supervision of William T. Fay, Chief, and Robert C. Klove and Gerald J. Post, Assistant Division Chiefs, with the assistance of Robert E. Durland, Margery H. Eliot, and Jacob Silver. Data collection activities were administered by the Field Division, Paul R. Squires, Chief, and Richard C. Burt and Dean H. Weber, Assistant Division Chiefs, with the assistance of John Kuntz and Stanley Matchett, as well as the directors of the Bureau's regional offices.

Systems and processing procedures were developed in the Systems Division, Sol Dolleck, Chief, under the direction of Morris Gorinson, Assistant Division Chief. Florence Wright assisted by Orville M. Slye, was responsible for the clerical procedures and Roger O. Lepage, assisted by John Murphy, Jr., C. Eden Moody, and Judith E. Jones, was responsible for the computer programing.

The manual processing and microfilming of the questionnaires were performed in the Jeffersonville Census Operations Division, under the supervision of Josenh F. Arbena, Chief, and Robert L. Hagan, Population and Housing Census Operations Manager, assisted by Charles L. Adams and John C. Campbell. William L. Pangburn supervised the microfilming operation.

FOSDIC and computer processing were performed in the Processing Division under the supervision of M. Douglas Fahey, Chief, and E. Richard Bourdon and James W. Shores, Assistant Division Chiefs. Development of the automatic microfilming equipment was directed by Anthony A. Berlinsky. Publications planning, editing, and printing were performed in the Administrative and Publications Services Division. Cecil B. Matthews, Chief, under the direction of Raymond J. Koski, John F. Lanham, Jr., and Gerald A. Mann.

Robert B. Voight, Special Assistant in the Office of the Director, and Sherry L. Courtland made many important contributions to the planning and coordination of the 1970 census program.

SUGGESTED CITATION

U.S. Bureau of the Census Census of Housing: 1970 BLOCK STATISTICS Final Report HC(3)-167 Fayetteville, N.C. Urbanized Area

U.S. Government Printing Office Washington, D.C., 1971

For sale by the Superintendent of Documents U.S. Government Printing Office Washington, D.C. 20402, or any Department of Commerce Field Office.

Price \$2.00

1970 CENSUS OF HOUSING

Block Statistics

FAYETTEVILLE, N.C. URBANIZED AREA

CONTENTS

		Page
	List of HC(3) Block Statistics Reports	11
	Introduction	١V
	Facsimiles of Questionnaire Page and Respondent Instructions	x
ТА	BLES	
1	Characteristics of Housing Units and Population, for Places of 2,500 Inhabitants or More: 1970	N.C1
2	Characteristics of Housing Units and Population, by Blocks: 1970	N.C2

Maps identifying the blocks covered herein are included in or accompany this report.

LIST OF HC (3) BLOCK STATISTICS REPORTS

The specific names listed below each State refer to urbanized areas; "Selected Areas" refer to other areas of the State which have contracted with the Census Bureau to provide block statistics.

Report number	Area	Report number	Area	Report number	Агеа	Report number	Area
						110111001	
	ALABAMA	36	Hartford	69	Decatur		MARYLAND
1	Birmingham	37	Meriden	70	Joliet	1 100	D. I.C.
2	Gadsden	38	New Britain	71	Peoria	106	Baltimore
2	Huntsville	39	New Haven	72	Rockford	107	Selected Areas
3 4		40	Norwalk	73	Springfield		
5	Mobile	41	Stamford	74	Selected Areas		
5 6	Montgomery Tuscaloosa	42	Waterbury			1	MASSACHUSETTS
7	Selected Areas				INDIANA		MASSACHUSETTS
'	Selected Aleas					108	Boston
			DELAWARE	75	Anderson	109	Brockton
	ALASKA	43	Wilmington	76	Evansville	110	Fall River
_		40	Wilmington	77	Fort Wayne	111	Fitchburg-Leominster
8	Selected Areas			78	Indianapolis	112	Lawrence-Haverhill
			DISTRICT OF COLUMBIA	79	Lafayette-West Lafayette	113	Lowell
	ARIZONA	44	Washington	80	Muncie	114	New Bedford
		44	Washington	81	South Bend	115	Pittsfield
9	Phoenix			82	Terre Haute	116	Springfield-Chicopee-Holyok
10	Tucson			83	Selected Areas	117	Worcester *
11	Selected Areas		FLORIDA	1		1	
		45	Fort Lauderdale-Hollywood		IOWA		
	ARKANSAS	46	Jacksonville		IUWA		MICHIGAN
		47	Miami	84	Cedar Rapids		MICHIGAN
12	Fort Smith	48	Orlando	85	Davenport-Rock Island-Moline	118	Ann Arbor
13	Little Rock-North Little Rock	49	Pensacola	86	Des Moines	119	Bay City
14	Pine Bluff		St. Petersburg	87	Dubuque	120	Detroit
15	Selected Areas	51	Tallahassee	88	Sioux City	121	Flint
		52	Татра	89	Waterloo	122	Grand Rapids
	CALIFORNIA	53	West Palm Beach	90	Selected Areas	123	Jackson
	unen unina	54	Selected Areas			124	Kalamazoo
16	Bakersfield	Ū.			KANSAS	125	Lansing
17	Fresno		0500014			126	Muskegon-Muskegon Heights
18	Los Angeles-Long Beach		GEORGIA	91	Topeka	127	Saginaw
19	Oxnard-Ventura-Thousand Oaks	55	Albany	92	Wichita	128	Selected Areas
20	Sacramento	56	Atlanta	93	Selected Areas		
21	Salinas	57	Augusta				
22	San Bernardino-Riverside	58	Columbus		KENTHOMY		MANNEGOTA
	San Diego	59	Macon		KENTUCKY		MINNESOTA
24	San Francisco-Oakland	60	Savannah	94	Lexington	129	Duluth-Superior
25	San Jose	61	Selected Areas	95	Louisville	130	Minneapolis-St. Paul
26	Santa Barbara			96	Selected Areas	131	Selected Areas
27	Simi Valley		16 8187 8 11				
28	Stockton		HAWAII				
29	Selected Areas	62	Honolulu		LOUISIANA		MI00(00100)
		63	Selected Areas	97	Baton Rouge		MISSISSIPPI
	COLORADO	00		98	Lafayette	132	Biloxi-Gulfport
	GOLUNADU			99	Lake Charles	133	Jackson
30	Colorado Springs		IDAHO	100	Monroe	134	Selected Areas
	Denver	64	Boise City	101	New Orleans		
	Pueblo		Second area	102	Shreveport		
	Selected Areas			''*	oniovopor	1	MISSOURI
			ILLINOIS	1		135	Kansas City
	0040050510115	65	Aurora-Elgin	1	MAINE	136	St. Joseph
	CONNECTICUT	66	Bloomington-Normal	103	Lewiston-Auburn	137	St. Louis
34	Bridgeport	67	Champaign-Urbana	103	Portland	138	Springfield
	Bristol	67	Chicago-Northwestern Indiana	104	Selected Areas	130	Selected Areas
ວວ	DITALUI	00	enreado-mortumezteru motana	001	ORIGUTED MIRES	103	SCIECTER MIRES

Report number

MONTANA

140 Billings

Area

141 Great Falls

142 Selected Areas

NEBRASKA

143 Lincoln

144 Ornaha 145

Selected Areas

NEVADA

146 Las Vegas 147 Reno

NEW HAMPSHIRE

148 Manchester

149 Selected Areas

NEW JERSEY

150 Atlantic City 151 Trenton 152 Vineland-Millville

153 Selected Areas

NEW MEXICO

154 Albuquerque 155 Selected Areas

NEW YORK

156	Albany-Schenectady-Troy
157	Binghamton
158	Buffalo
159	New York-Northeastern
	New Jersey
Part	1 – New York City
Part	2 – New York Portion
	Outside New York City
Part	3 – Northeastern New Jersey
160	Rochester
161	Syracuse
162	Utica-Rome
163	Selected Areas
	NORTH CAROLINA
	A (1) (11)

Asheville 164

- 165 Charlotte
- 166 Durham

Report number	Area	Report number	Area
1 167	Fayetteville	1 208	Wilkes-Barre
168		209	
169		210	Selected Areas
	Raleigh		
171	Wilmington		RHODE ISLAND
172	Winston-Salem	1	
173		211	Providence-Pawtucket- Warwick
	NORTH DAKOTA		SOUTH CAROLINA
174	Fargo-Moorhead		SUDIN CANULINA
	0	212	Charleston
í	OHIO	213	Columbia
1		214	
	Akron	215	
	Canton	1	
177	Cincinnati	1	SOUTH DAKOTA
178	Cleveland		SUDIN DAKUTA
179	Columbus	216	Sioux Falls
180	Dayton	217	Selected Areas
181	Hamilton		
	Lima		TENNESSEE
183	Lorain-Elyria	1	I CHNESSEE
184		218	Chattanooga
	Springfield		Knoxville
186	Steubenville-Weirton	220	Memphis
187	Toledo	220 221	Nashville-Davidson
188	Youngstown-Warren	222	
189	Selected Areas		
	OKLAHOMA		TEXAS
190	Lawton	223	Abilene
191		224	Amarillo
192	Tulsa	225	Austin
193	Selected Areas	226	Austin Beaumont
		227	Brownsville
	OREGON	228	
ſ	UNEOUN	229	
194	Eugene	230 231	El Paso
195	Portland		
196	Salem	232	
197	Selected Areas	233	Harlingen-San Benito
		234	
	PENNSYLVANIA	235	Laredo
		236	Lubbock
198	Allentown-Bethlehem-Easton	237	McAllen-Pharr-Edinbur
199	Altoona	238	Midland
200	Erie	239	Odessa
201	Harrisburg	240	Port Arthur
202	Johnstown	241	San Angelo
203	Lancaster	242	San Antonio Sharman Daniaan
204	Philadelphia	243	Sherman-Denison
205	Pittsburgh	244	Texarkana Texar City La Margua
206	Reading	245	Texas City-La Marque
I 207	Scranton	1 246	Tyler

t er	Area	Report number	Area
	Wilkes-Barre	247	Waco
	York		Wichita Falls
	Selected Areas	249	Selected Areas
	RHODE ISLAND		UTAH
	Providence-Pawtucket-	250	Ogden
	Warwick		Provo-Orem
	SOUTH CAROLINA	252	Salt Lake City
			VERMONT
-	Charleston		
5	Columbia	253	Selected Areas
i	Greenville Selected Areas		VIRGINIA
			THUSING
	SOUTH DAKOTA	254	
	,	255	Newport News-Hampton
i –	Sioux Falls	256 257	Norfolk-Portsmouth
	Selected Areas	257	Richmond
		258	Roanoke Selected Areas
	TENNESSEE	259	Selected Areas
;	Chattanooga		WASHINGTON
)	Knoxville	000	5
}	Memphis		Seattle-Everett
	Nashville-Davidson	201	Spokane Tacoma
2	Selected Areas	262 263	Selected Areas
		203	Selected Aleas
	TEXAS		WEST VIRGINIA
}	Abilene		Charleston
ŀ	Amarillo	265	Huntington-Ashland Wheeling
5	Austin		
5	Beaumont	267	Selected Areas
	Brownsville		
5	Corpus Christi		WISCONSIN
1	Dallas El Paso	268	Green Bay
	Fort Worth	269	Kenosha
,	Galveston	270	Madison
	Harlingen-San Benito		
	Houston	272	Milwaukee Racine
	l aredo	273	Selected Areas
	Lubbock		
	McAllen-Pharr-Edinburg		WYOMING
	Midland		WI OWSHO
	Odessa	274	Selected Areas
	Port Arthur		
	San Angelo		PUERTO RICO
	San Antonio		
	Sherman-Denison	275	Mayagüez
	÷ · _ ·	276	Ponco

276 Ponce

- 277 San Juan
- 278 Selected Areas

INTRODUCTION

GENERAL	IV
Urbanized areas	IV
Maps and block indentification	١V
Content of the tables	ν
Symbols	v
Data collection procedures	v
Processing procedures	VI
DEFINITIONS AND EXPLANATIONS OF SUBJECT CHARACTERISTICS	vi
Self-enumeration and census questionnaire	v
Comparability with 1960 data	VI
Total population	VII
Housing units and group quarters	VII
Year-round housing units	VII
Occupied housing units	VII
Race	VII
Tenure	VIII
Plumbing facilities	VIII
Units in structure	VIII
Persons per room	VIII
Average number of rooms	VIII
Average value	VIII
Average contract rent	VIII
One-person households	VIII
With female head of family	VIII
With roomers, boarders, or lodgers	ıx
ACCURACY OF THE DATA	IX.
Editing	IX.
Block number check	IX
FACSIMILES	х
Questionnaire page showing	~
100-percent housing questions	Х
Respondent instructions for the 100-percent housing questions	XI

GENERAL

This report presents statistics from the 1970 census, by blocks, on general characteristics of housing units and population. Legal provision for this census, conducted as of April 1, 1970, was made in the Act of Congress of August 31, 1954 (amended

August 1957), which codified Title 13, United States Code.

This report series contains 278 reports (as listed on page II). Most of the reports (236) relate to a specific urbanized area, as well as to some nearby contiguous territory included for reasons explained below in the section on "Urbanized areas." The remaining reports (42) relate to other types of areas (e.g., smaller cities, counties, etc.) where local authorities contracted with the Census Bureau to collect, process, and publish the data on a block basis. In 1960, a similar contractual technique was utilized but the basic block statistics program was limited generally to cities of 50,000 inhabitants or more (i.e., the built-up fringes around the cities were not covered).

A major portion of the information compiled from the 1970 Census of Housing will appear in Volume I. Housing Characteristics for States, Cities, and Counties. For a description of Volume I, as well as other elements of the data dissemination program of the 1970 Population and Housing Census, see the "Publication and Computer Summary Tape Program" statement at the end of this report.

Urbanized areas.—An urbanized area consists of a central city, or cities, and surrounding closely settled territory. The central city must have reported a population of 50,000 or more in 1960, in a special census conducted by the Census Bureau since 1960, or in the 1970 census. Under certain circumstances, "twin cities" with a combined population of 50,000 or more form the basis of an urbanized area. More detailed information on the criteria used to designate urbanized areas and determine their boundaries appears in the 1970 Census of Housing HC(1)-A reports and the 1970 Census of Population PC(1)-A reports.

As suggested by the rules above, the urbanized areas ultimately used in the tabulations of the 1970 census could not be completely recognized or defined until the final population counts were available. Since the precise delineation and numbering of blocks is guite costly and is therefore done only for areas where block statistics will be prepared, a preliminary determination of each urbanized area was made prior to the actual enumeration. The preliminary boundaries were purposely drawn somewhat beyond the anticipated final boundaries because the information on density of settlement was not yet available. Thus, for virtually all urbanized areas, there is some immediately adjacent territory for which the information was collected on a block basis. Because the extra cost of tabulating and publishing the block data for this type of territory is comparatively minor, data for blocks outside urbanized areas appear in the reports for those areas. On the other hand, block data are generally not provided for urbanized areas which are recognized for the first time in 1970.

Maps and block identification .---- The maps included with these reports identify the location and number of each block and the boundary and number of each census tract or block numbering area.

A block is usually a well-defined rectangular piece of land bounded by streets or roads. However, it may be irregular in shape or bounded by railroad tracks, streams, or other features. The block is the specific numbered area as shown on the map.

Census tracts are small areas into which large cities and metropolitan areas are divided for statistical purposes. Tract boundaries are established cooperatively by a local committee and the Bureau of the Census and are generally designed to achieve

some uniformity of population characteristics, economic status, and living conditions. Initially, the average tract had about 4,000 residents. Tract boundaries are established with the intention of being maintained over a long time so that comparisons may be made from census to census.

In untracted places, block numbering areas are used. They are established by arbitrarily dividing the city along major streets, railroads, or other physical boundaries to facilitate numbering the blocks in groups of fewer than 1,000. The boundaries of block numbering areas have no statistical significance but are merely for convenience in mapping and tabulating.

In numbering the blocks, a separate series is used for each census tract or block numbering area. Thus, the location of each block for which data are presented is determined by referring both to the block number and the census tract or block numbering area. In some cases, a city or other political boundary divides a block. The data shown are for the block represented by the land area as bounded and numbered on the block map.

The block number was assigned to each block on a map suitable for block numbering, prior to the enumeration. In some instances, the map was several years old and did not recognize construction of new streets or disappearance of others. Insofar as possible, the map was corrected for changes that were discovered prior to enumeration. In other cases, it was not feasible to make corrections. Hence the map does not always reflect the blocks as they existed on the ground at the time of the enumeration. For example, a block as shown on the map may have been divided into two blocks. The housing units in the newly subdivided blocks would be assigned the one block number shown on the map even though two blocks existed at the time of enumeration. On the other hand, two blocks as shown on the map may have been merged into one. In the enumeration, the intent was to identify which housing units were physically located in each of the two former blocks and assign the respective block number to each portion, even though only one block existed at the time of enumeration.

Content of the tables.—In the urbanized area block publication program, table 1 summarizes the statistics for each place of 2,500 inhabitants or more and table 2 contains the statistics for the individual blocks summarized to the tract or block numbering area. In the contract block program, one table provides statistics for individual blocks as well as summaries for each tract or block numbering area and each place or area.

In some instances, the blocked area excludes a part of a tract or excludes the rural portion of an extended city (a city having one or more large portions, usually at the boundary of the city, with relatively low population density). Therefore, the tract and place totals cover only the blocks included in this report.

Block identification, total population, and total year-round housing units are shown for every block containing living quarters. For some blocks, the table shows total population but no housing units because all the people live in group quarters. For other blocks, the table shows housing units but no population because all the units are vacant. Blocks (or tracts) with no year-round housing units and no population are shown on the map but do not appear in the tables.

Symbols.—Percents which round to less than 0.1 are not shown but indicated as zero. A dash "-" repre-

sents zero. Three dots " . . . " indicate that the data are being withheld to avoid disclosure of information for individual housing units, or that the base for an average, percentage, or ratio is too small for it to be shown. The symbol '#' next to a block number indicates that contract rent was allocated for 20 percent or more of the renter-occupied units. The dagger symbol (†) identifies blocks for which tabulations are not available because of processing errors. If there are any such blocks in the area covered by this report, population and housing unit counts for these blocks are presented on page XII; the summary figures for places and tracts (or block numbering areas) include data for these blocks; i.e., the totals contain the above-mentioned counts as well as imputed data for the various characteristics.

Data collection procedures. — The 1970 census was conducted primarily through self-enumeration. In 1960, self-enumeration was first introduced on a nationwide scale as a substitute for the traditional census direct interview.

A census questionnaire was delivered by postal carriers to every household several days before Census Day, April 1, 1970. This questionnaire contained certain explanatory information and was accompanied by an instruction sheet; in certain areas with comparatively large proportions of Spanish-speaking persons, a Spanish version of the instruction sheet was also enclosed.

In the larger metropolitan areas and some adjacent counties, altogether containing about three-fifths of the population of the United States, the household was requested to fill out and mail back the form on Census Day. Approximately 87 percent of the households did so. The mailedback forms were reviewed by the census enumerator (or. in some localities, a census clerk) and if the form was determined to be incomplete or inconsistent, a followup was made. The bulk of these followups were made by telephone, the rest by personal visit. For the households which did not mail back their forms, a followup was also made, in almost all cases by personal visit and in the remainder by telephone. Vacant units were enumerated by personal visit.

For the remaining two-fifths of the population, the household was requested to fill out the form and give it to the enumerator when he called; approximately 80 percent did so. Incomplete and unfilled forms were completed by interview during the enumerator's visit.

Three types of questionnaires were used throughout the country: 80 percent of the households answered a form containing a limited number of population and housing questions, and the remainder, split into 15percent and 5-percent samples, answered forms which contained these questions as well as a number of additional questions.

The subjects covered in this report are those which were collected on a 100-percent basis. That is, the questions for these subjects appeared on all three questionnaires, the 80percent, 15-percent, and 5-percent forms.

Processing procedures.—The 1970 census questionnaires were specially designed to be processed by FOSDIC (Film Optical Sensing Device for Input to Computers). Respondents and enumerators (and for some few items, census clerks) marked the answers in predesignated positions which could be "read" by FOSDIC, from a microfilm copy of the questionnaire, onto computer magnetic tape.

The tape containing the information from the questionnaires was processed on the Census Bureau's computers through a number of editing and tabulation steps. One of the end results of this operation was a computer tape from which the tables in this report were prepared on a cathode-ray-tube phototypesetting machine at the Government Printing Office. Another end result was the summary tape which is available for purchase, as described in the "Publication and Computer Summary Tape Program" statement at the end of this report.

DEFINITIONS AND EXPLANATIONS OF SUBJECT CHARACTERISTICS

Self-enumeration and census questionnaire.---As stated in the introductory text of this report, the 1970 census was conducted primarily through self-enumeration. The response, therefore, was based principally on the questionnaire and its accompanying instruction sheet. Furthermore, census takers were instructed to read the questions directly from the questionnaire in their telephone and personal visit interviews. The questionnaire page containing the housing questions asked on a 100-percent basis and the page of the respondent instruction sheet which relates to these questions are reproduced on pages X and XI, respectively. The definitions and explanations given below for each subject are, to a considerable extent, drawn from various technical and procedural materials used in the collection of the data. This material helped the enumerative personnel to understand more fully the intent of each question and thus to resolve problems or unusual cases. Also included is certain explanatory information to assist the user in the proper utilization of the statistics.

Comparability with 1960 data.—Although the 1970 data are generally comparable with the data collected

in 1960, certain changes have been introduced. The 1960 inquiry regarding owner occupancy has been subdivided to show a separate category for cooperatives and condominiums in 1970. The 1960 question on cooking equipment was broadened to cover "complete kitchen facilities" in 1970; i.e., an installed sink with piped water, a range or cookstove, and a mechanical refrigerator. On the other hand, the 1960 question on "condition of housing unit" (i.e., sound, deteriorating, or dilapidated) was eliminated because of serious problems with response reliability.

There have also been changes in the scope of some of the tabulations. Data on characteristics of housing units are limited in 1970 to yearround units because of the difficulty of obtaining reliable information for vacant units held for migratory labor or for seasonal occupancy. Moreover, the total counts of housing units given in this report for each block, tract or block numbering area, and place or area are limited to yearround housing units. (Counts of the total housing inventory, including vacant units held for migratory labor and seasonal occupancy, are given for census tracts in series PHC(1), and for States, cities, and counties in series HC(1)-A and HC(1)-B.)

The tabulations on value and contract rent refer to slightly different sets of housing units in 1970 than in 1960. Summarized generally, the difference is that the 1970 data exclude units on places of 10 acres or more whereas the 1960 data exclude units on farms; more specific information can be obtained by comparing the rent and value definitions in the present report with those in 1960 Census of Housing Volume I. Separate figures are shown in this report for occupied units with Negro head of household. In 1960, this type of tabulation related to the total of all

household heads other than white; Negro household heads constituted 95 percent of this total in 1960 for the Nation as a whole, but this proportion varied widely among areas.

Total population.—The total population is the count of all persons living in the block including those in group quarters. The population for each block is subdivided into the following groups expressed as percent of the total population: Negro, in group quarters, under 18 years, and 62 years and over.

In accordance with census practice dating back to 1790, each person enumerated in the 1970 census was counted as an inhabitant of his usual place of residence, which is generally construed to mean the place where he lives and sleeps most of the time. This place is not necessarily the same as his legal residence, voting residence, or domicile. In the vast majority of cases, however, the use of these different bases of classification would produce substantially the same statistics, although there may be appreciable differences for a few areas.

Implementation of this practice has resulted in the establishing of residence rules for certain categories of persons whose usual place of residence is not immediately clear. Furthermore, this practice means that persons were not always counted as residents of the place where they happened to be found by the census enumerators. Persons without a usual place of residence were, however, counted where they were enumerated. Detailed information on residence rules is given in the 1970 Census of Population PC(1)-A reports.

Housing units and group quarters.— All living quarters are classified in the census as either housing units or group quarters. Usually, living quarters are in structures intended for residential use (e.g., a one-family home, apartment house, hotel or motel, boarding house, mobile home or trailer, etc.). Living quarters may also be in structures intended for nonresidential use (e.g., the rooms in a warehouse where a watchman lives), as well as in tents, caves, old railroad cars, etc.

A housing unit is a house, an apartment, a group of rooms, or a single room occupied or intended for occupancy as separate living guarters. Separate living quarters are those in which the occupants do not live and eat with any other persons in the structure and which have either (1) direct access from the outside of the building or through a common hall or (2) complete kitchen facilities for the exclusive use of the occupants. The occupants may be a single family, one person living alone, two or more families living together, or any other group of related or nonrelated persons who share living arrangements (except as described in the next paragraph on group quarters). Both occupied and vacant housing units are included in the housing inventory, except that mobile homes, trailers, tents, etc. are included only if they are occupied.

Group quarters are living arrangements for institutional inmates or for other groups containing five or more persons not related to the person in charge. Group quarters are located most frequently in institutions, boarding houses, military barracks, college dormitories, fraternity and sorority houses, hospitals, monasteries, convents, and ships. A house or apartment is considered group quarters if it is shared by the person in charge and five or more persons unrelated to him, or if there is no person in charge, by six or more unrelated persons. Information on the housing characteristics of group quarters is not collected in the census.

Year-round housing units .---- Data on housing characteristics in the 1970 census reports are limited to yearround housing units; i.e., all occupied units plus vacant units intended for vear-round use. Vacant units intended for seasonal occupancy and vacant units held for migratory labor are excluded because it is difficult to obtain reliable information for them. In this report, the housing unit counts are also limited to year-round units. Counts of the total housing inventory, however, are given for census tracts in series PHC(1), and for States, cities, and counties in series HC(1)-A and HC(1)-B.

Occupied housing units.—A housing unit is classified as occupied if a person or group of persons is living in it at the time of enumeration or if the occupants are only temporarily absent, for example, on vacation. However, if the persons staying in the unit have their usual place of residence elsewhere, the unit is classified as vacant.

A count of vacant year-round units may be derived by subtracting the sum of owner- and renter-occupied from the total number of year-round units. The count of vacant year-round units thus obtained includes units for sale or rent, units sold or rented but not yet occupied by the new owner or renter, units held for the occasional use of the owner, and units held off the market for other reasons.

Race.—The classification by race shown for occupied housing units refers to the race of the head of the household occupying the unit. Units with Negro heads of household are shown separately as percentages of owner- and renter-occupied housing units. The concept of race as used by the Census Bureau does not denote clear-cut scientific definition of biological stock. Rather, the data represent essentially self-classification by people according to the race with which they identify themselves.

Tenure.—A housing unit is "owner occupied" if the owner or co-owner lives in the unit, even if it is mortgaged or not fully paid for. A cooperative or condominium unit is "owner occupied" only if the owner or coowner lives in it. All other occupied units are classified as "renter occupied" including units rented for cash rent and those occupied without payment of cash rent.

Plumbing facilities. --- The category "with all plumbing facilities" consists of units which have hot and cold piped water inside the structure as well as a flush toilet and a bathtub or shower inside the structure for exclusive use of the occupants of the unit. "Lacking some or all plumbing facilities" means that the unit does not have all three specified plumbing facilities (hot and cold piped water, as well as flush toilet and bathtub or shower inside the structure), or that the toilet or bathing facilities are also for the use of the occupants of other housing units.

Units in structure.—Statistics on the number of housing units in a structure are presented in terms of the number of units in one-unit structures and in structures of 10 or more units. The data on units in 10-ormore-unit structures, however, are based on responses to the inquiry on number of units at the building address (item A on facsimile of questionnaire), and therefore, may be understated in blocks containing structures with two or more addresses.

Persons per room.—"Persons per room" is computed by dividing the number of persons in the unit by the number of rooms in the unit. The category "1.01 or more persons per room" indicates an average of more than one person to a room. The figures are shown separately for all occupied units and for occupied units with all plumbing facilities.

Average number of rooms.—Rooms to be counted include whole rooms used for living purposes, such as living rooms, dining rooms, kitchens, bedrooms, finished recreation rooms, family rooms, etc. Not counted as rooms are bathrooms, porches, balconies, foyers, halls, half-rooms, kitchenettes, strip or pullman kitchens, utility rooms, unfinished attics, basements, or other space used for storage.

The average number of rooms (arithmetic mean) was computed by dividing the sum of the rooms for each tenure group by the number of owner- or renter-occupied units, respectively. The questionnaire contained a terminal category of "9 rooms or more." For purposes of the computation, the terminal category was given a mean value of 10. As a result, 10 rooms is the arbitrary maximum average which could be obtained for any block.

Average value.—Value is the respondent's estimate of how much the property (house and lot) would sell for if it were for sale. Value data are limited to owner occupied one-family houses on less than 10 acres, without a commercial establishment or medical office on the property. Cooperatives, condominiums, mobile homes, and trailers are excluded from the value tabulations.

The average value (arithmetic mean) was computed by dividing the sum of the values by the number of owner-occupied units for which value is shown. Value was reported in class intervals, the lowest and highest intervals being "Less than \$5,000" and "\$50,000 or more," respectively.

For purposes of the computation, the midpoints of the intervals were used except that a mean of \$3,500 was assigned for values less than \$5,000 and a mean of \$60,000 was assigned for values of \$50,000 or more. As a result, \$3,500 is the arbitrary minimum and \$60,000 is the arbitrary maximum average which could be obtained for any block. Average value is rounded to the nearest hundred dollars.

Average contract rent.—Contract rent is the monthly rent agreed to, or contracted for, regardless of any furnishings, utilities, or services that may be included. Contract rent data exclude one-family homes on a place of ten acres or more. The average contract rent (arithmetic mean) was computed by dividing the sum of the rental amounts by the number of renter-occupied units for which cash rent was paid: units for which no cash rent was paid were excluded from the computation. Contract rent was reported in class intervals, the lowest and highest intervals being "less than \$30" and "\$300 or more," respectively. For purposes of the computation, the midpoints of the intervals were used except that a mean of \$25 was assigned for rents less than \$30 and a mean of \$350 was assigned for rents of \$300 or more. As a result, \$25 is the arbitrary minimum and \$350 the arbitrary maximum average which could be obtained for any block. Average contract rent is rounded to the nearest dollar.

One-person households.—The data in this column refer to the number of housing units occupied by only one person.

With female head of family.—Housing units are occupied by either "families" or "primary individuals." The term "family" refers to the head of the household and all (one or more) other persons in the household related to the head by blood, marriage, or adoption. If nobody in the household is related to the head, then the unit is not occupied by a family but by a "primary individual."

A housing unit occupied by a "family" may or may not contain persons unrelated to the head of the family, such as roomers, boarders, servants, etc.

The category "female head of family" comprises all housing units occupied by families with female heads regardless of their marital status. Included are female heads of families with no spouse and female heads of families whose husbands are living away from their families, as for example, husbands in the Armed Forces living on military reservations.

With roomers, boarders, or lodgers.— This column refers to the number of housing units containing one or more roomers, boarders, or lodgers. Not included as "roomers, boarders, or lodgers" are foster children or wards, servants who live in, companions, and partners.

ACCURACY OF THE DATA

Editing .--- Human and mechanical errors occur in any mass statistical operation such as a decennial census. Errors during the data collection phase can include failure to obtain required information from respondents, obtaining incorrect or inconsistent information, and recording information in the wrong place or incorrectly. Errors can also occur during the field review of the enumerator's work, the clerical handling of the questionnaires, and the various stages of the electronic processing of the material. Careful efforts are made in every census to keep the errors in each step at an acceptably low lovel. Quality control and check measures are utilized throughout the census operation. As was done for the 1950 and 1960 censuses, evaluative material on many aspects of the 1970 census will be published as soon as the appropriate data are accumulated and analyzed. A major concern in the evaluation work is to ascertain, insofar as possible, the degree of completeness of the count of both population and housing units.

The objective of the processing operation is to produce a set of statistics that describes the Nation's housing as accurately and clearly as possible. To meet this objective, certain unacceptable entries were edited.

Whenever information was missing, an allocation procedure was used to assign an entry, thereby eliminating the need for a "not reported" category in the tabulations. The assignment was based on related information reported for the housing unit or on information reported for a similar unit in the immediate neighborhood. For example, if tenure for an occupied unit was omitted but a rental amount was reported, the computer automatically edited tenure to "rented for cash rent." On the other hand, if the unit was reported as rented but the amount of rent was missing, the computer automatically assigned the rent that was reported for the preceding renter-occupied unit.

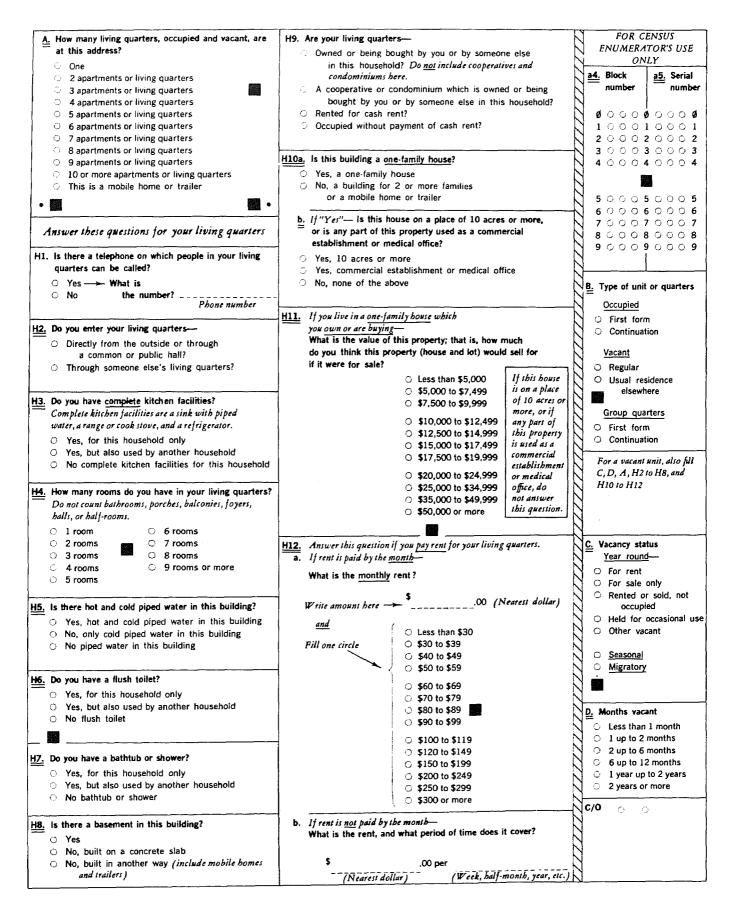
A similar procedure was used when the information reported for an item was inconsistent with other information reported for the unit. For example, if a housing unit was enumerated as having no piped water but having both a bathtub (or shower) and flush toilet for the exclusive use of the occupants of the unit, the computer edited water supply to "hot and cold water," a category considered to be consistent with the reported bathing and toilet facilities. Specific tolerances were established for the number of computer allocations that would be permitted. If the number of corrections was beyond tolerance, the questionnaires in which the errors occurred were clerically reviewed. If it was found that the errors resulted from damaged questionnaires, improper microfilming, faulty reading by FOSDIC of undamaged questionnaires, or other types of machine failure, the questionnaires were reprocessed.

Block number check .---- Through a detailed edit accomplished largely on the electronic computer, most of the errors in reporting block numbers were corrected. A control tape was created, listing the block numbers shown on the map for each enumeration district and each census tract. In certain large metropolitan areas, the control tape also contained the serial numbers assigned to each housing unit in the block. For each questionnaire, the computer compared the serial number and/or the block number, the enumeration district, and the census tract to the control tape. When an inconsistency was detected or when the block number on the questionnaire was blank, the computer changed the block number or assigned a number that was consistent with the control tape.

Specific tolerances were established for the number of block number changes and reassignments that would be permitted for each enumeration district. If the number was beyond tolerance, a clerical review was performed. In the clerical review, the enumerator's records were examined for comments and explanations, the addresses of the housing units involved were checked with the map, and block numbers were assigned as appropriate. Clerical review was required also when the control tape contained block numbers which were not reported by the enumerator.

INTRODUCTION-Continued

FACSIMILE OF QUESTIONNAIRE PAGE SHOWING 100-PERCENT HOUSING QUESTIONS



ACSIMILE OF RESPONDENT NSTRUCTIONS FOR THE 100-PERCENT IOUSING QUESTIONS

- A. Mark only one circle. This address means the house or building number where your living quarters are located.
- H1. Mark Yes and enter telephone number, even if the telephone is in another apartment or building.
- H2. Mark the second circle only if you must go through someone else's living quarters to get to your own.
- H3. The kitchen sink, stove, and refrigerator do not have to be in the same room.

Also used by another household means that someone else who lives in the same building, but is not a member of your household, also uses the equipment. Mark this circle also if the occupants of living quarters now vacant would also use the equipment.

- H4. Count only whole rooms used for living purposes, such as living rooms, dining rooms, kitchens, bedrooms, finished recreation rooms, family rooms, etc. Do not count kitchenettes, strip or pullman kitchens; utility rooms; or unfinished attics, basements, or other space used for storage.
- H5. Mark hot water even if you have it only part of the time.
- H6, H7. See instructions for H3 for meaning of Also used by another household.
- H8. A house has a basement if there is enclosed space in which persons can walk upright under all or part of the building. A house on a concrete slab has no basement and no air or crawl space below it. A house built in another way is one directly on the ground or resting on a foundation or posts to provide crawl space.
- H9. Owned or being bought means that the living quarters are owned outright or are mortgaged. Also mark Owned or being bought if the living quarters are owned but the land is rented.

Mark **Rented** for cash rent if any money rent is paid. Rent may be paid by persons who are not members of your household.

Occupied without payment of cash rent includes, for example, a parsonage, a house or apartment provided free of rent by the owner, or a house or apartment occupied by a janitor or caretaker in exchange for services.

- H10. A commercial establishment is easily recognized from the outside; for example, a grocery store or barber shop. A medical office is a doctor's or dentist's office regularly visited by patients. If your house is on a place of 10 acres or more and also contains a commercial establishment or medical office, mark Yes, 10 acres or more.
- H11. Include the value of the house, the land it is on, and any other structures on the same property. If the house is owned but the land is rented, estimate the combined value of the house and the land.
- H12. Report the rent agreed to or contracted for, even if the furnishings, utilities, or services are included.
 - a. If you pay rent by the month, write in the amount of rent and fill one circle.
 - b. If rent is not paid by the month, answer both parts of b. For example, \$20 per week, \$1,500 per year, etc.
- H13. If exact costs are not known, estimate as closely as possible. Report amounts even if bills are unpaid or are paid by someone else. If the bills include utilities or fuel used also by another apartment or a business establishment, estimate the amounts for your own living quarters. If gas and electricity are billed together, enter the combined amount on the electricity line and bracket ({) the two utilities.

CORRECTION NOTE

(The revisions described below are not reflected in the tables of this report.)

In Cumberland County tract 1, a portion of the data shown for block 103 refers to block 105. In addition, a portion of the data shown for block 118 refers to block 119. The corrected population and yearround housing unit counts for these blocks are: block 103--56 and 19, block 105--18 and 9, block 118--9 and 3, and block 119--19 and 14.

In Cumberland County tract 4, a portion of the data shown for block 211 refers to block 201. In tract 13 a portion of the data shown for block 102 refers to 204. In tract 25, a portion of the data shown for block 221 refers to block 902. The corrected population and year-round housing unit counts for these blocks are: tract 4, block 201--116 and 36 and block 211--163 and 46; tract 13, block 102--19 and 8 and block 204--36 and 15; tract 25, block 221--147 and 35 and block 902--585 and 176.

Table 1. Characteristics of Housing Units and Population, for Places of 2,500 Inhabitants or More: 1970

North Carolina

612 13 40

With room-ers, board-ers, ers, or lodgers

[<u></u>					r					base for		30, co (p											
							Units	in -			Owner					Renter			per	sons			
Tatal popu- lo- tian	Ne- gro	in group quar- ters	Un- der 18 γears	62 years and over	Total	Lack- ing some or all plumb- ing facili- ties	One- unit struc- tures	Struc- tures of 10 or more units	Total	Lack- ing some or all plumb- ing facili- ties	Aver- age num- ber of rooms	Aver- age value (dol- lars)	Per- cent Negro	Total	Lack- ing some ar all plumb- ing focili- ties	Aver- age num- ber of rooms	Aver- age con- tract rent (dol- lars)	Per- cent Negro	Total	With all plumb- ing facili- ties	One- person house- hoids	With female head of family	With room- ers, board- ers, or lodg. ers
2134 62 58 96 16 52 72 153 130	37 47 52 44 6 10 - 4 - 4	9 - - 5	28 29 33 35 6 25 24 19 28 35	15 7 19 9 50 15 16 29 15 8	806 21 20 37 8 28 31 30 64 62	178 	487 18 15 32 5 17 14 19 35 22	40 - - - - - - 17	151 10 5 4 1 5 11 11 10	8 	6.1 5.6 6.6 5.8 4.2 6.8 6.1	15300 13400 7400 17600 11100	31 10 60 10	549 9 15 29 4 22 20 15 47 41	144 	3.9 4.7 4.4 3.9 3.8 4.3 4.3 3.7 2.9	54 62 44 50 55 59 58 65 62	32 56 53 35 9 - 7 - 2	90 4 2 7 - 1 1 2 4 9	67 4 2 6 1 1 1 3 4	193 1 2 9 1 5 10 5 18 17	144 3 4 8 2 3 2 10 13 11	80 2 3 - 2 9 15 2
191 19 8 15 20 10 18 70 54 24	7	13	36 42 38 33 45 40 39 36 17 29	12 13 - - 17 11 19 17	60 6 2 4 3 4 13 22 24 12	2 	32 6 13 13 6 1	- - - - - - - - - - -	16 		5.7	9200 		41 6 5 12 15 12	2	4.3 3.8 4.2 4.2 3.9 3.8	53 47 51 60 66 53	5	10 	10 	10 	6 3 2 6 3 2	5 - 3 3 -
66 - 14 23 25 19 14 44 6 23	94 - 9 8 53 21 93 - 4	72	29 	11 43 35 12 5 29 7 83 9	21 2 23 17 3 10 7 17 4 13	2 7 3 - 7 1	17 1 3 12 6	- 23 - - - - - - - -	4 - 1 3					14 15 5 12 7	6 7 4 	1.0 3.3 3.1 4.4 3.8 3.4	52 62 52 60 34 61	93 	2		4 14 7 5 1 4 3	3 	5
6 22 8 6 20 17 186 23	- 67 30 100 71 4	- - - - - - - - - - - - - - - - - - -	27 13 33 30 35 23 17	33 36 38 17 12 10 41 20 -	8 2 21 8 11 43 10	- - - - - - - - - - - - - - - - - - -	1 4 20 7 9 38 1		3 2 3 2 11		6.8	···· ···· ···· 16600	100	4 1 20 5 5 27 8	2 - - 2	4.3 2.8 3.6 5.3 3.0	48 71 41 73 72	- 95 200 100 82 13	2 3 1 2 4 2	2 3 1 2 4 2		3 5 2 - 7 -	2 2 2 1 5 -
9 34 16 7 3 4 9 65 2 7	100 94 100 34	13 100	24 13 71 11 5	- 9 19 - 8 14	10 8 1 3 8 7 1 2	5 8 	· · · · · · · · · · · · · · · · · · ·		3		- 		· · · · · · · · · · · · · · · · · · ·	4 7 8 8 	5 8 -	4.9 3.4 2.1 -	61 43 44 -	100 88 	- 		···· 4 ···· 7 - ···	4 1 	2
36 6 24 27 38 58 69	58 100 67 87 100 100		36 17 29 30 18 50 29	14 50 33 15 16 9 22	13 4 9 10 12 16 22	5 5 8 12 14	13 9 10 12 12 22		1 1 2 3 8	···· ···· ··· 3	5.6	15900	···· ···· 100	11 5 8 9 13	5 4 8 7 11	4.7 3.6 5.0 3.3 5.1 3.8	40 31 38 29 37 33	48 100 75 100 100		- - 2 - 2 1	2 4 2 1 4	2 5 5 10	1 - 3 1 4
4110 78 59 10 56 44 82 6 12	74 55 100 100 75 59 33	2	49 41 36 43 27 48 50	7 8 12 7 14 6 50	1245 19 13 1 1 2 18 14 19 3 3	237 4 3 15 9 8 	805 18 13 17 14 17 	15 - - - - - - - -	241 11 9 4 6 	45 1 2 1 	5.2 6.1 5.8 5.2 	7900 8000 9300 	47 55 100 33 	805 8 4 16 10 12 	136 3 14 8 7 	4.1 4.9 3.5 3.5 4.8 	48 45 30 28 40 38	72 38 100 90 58 	305 3 4 4 2 5 	261 1 4 1 4 3	132 2 	364 2 3 1	36 - - - - - - - - - - - - - - - - - - -
55 44 58 11 16 51 30 25 35 66	- 22 36 100 100		46 41 35 50 26 17 24 37 52	7 11 7 36 	15 14 25 4 3 21 13 11 12 15	7 2 6 6 3 9 8 10	15 11 21 15 12 11 9 13		1 4 5 10 5 3 5	···· ··· ··· ··· ··· ··· ··· ··· ··· ·	5.4 5.1 5.6 5.0 	6200 8000 6200 5700 		10 15 10 7 6 7 9	2 3 6 2 6 6 7	3.8 3.9 3.7 4.4 4.2 4.0 4.4	45 48 34 45 33 43 43	- - 40 - 67 100 100	3 2 1 1 2 6	3 1 - - - 1	3 3 5 3 3 2 2	1 3 4 1 2 4 6	1 1 2 1
6 95 242 861 67 9 16 23 181 121 8 39	100 96 97 43 100 100 90 99 13 54	65 1 - - - -	50 11 54 30 44 38 26 49 59 39	53 3 4 18 - 6 22 4 5 50 10	2 15 77 245 27 4 8 15 56 35 55 15	11 5 43 23 3 9 3 - 2	12 44 163 26 8 13 45 21 5 11		7 3 28 4 3 5 11 1 2 4	5 6 2 -	5.3 5.7 4.6 5.0 	9900 8600 5700 13200	100 89 100 73	5 62 180 15 28 28 28 3 9	3 12 12 12 12 12 12 12 11	2.4 4.0 4.2 4.2 4.3 3.9 4.4	49 48 33 55 44 	100 95 95 33 93 100 	19 67 4 15 15 11 1	1 18 56 - - - 14 9	5 5 19 2 1 2 5 3 2	2 30 94 2 1 1 9 13 3	1 7 1 2 - 2
	popu- la- tion 2134 62 55 62 62 2153 130 191 19 8 5 20 10 19 19 19 8 5 20 10 19 19 19 8 5 20 10 19 19 19 8 5 20 10 10 19 19 19 8 5 20 10 10 19 19 19 19 8 5 20 20 10 10 10 19 19 19 19 8 5 20 20 20 20 20 20 20 20 20 20 20 20 20	$ \begin{array}{c c c c c c c c c c c c c c c c c c c $	Total popu- lo- tion in group $10 -1 10 -1 10 -1 10 -1 10 -1 10 -1 10 -1 10 -1 10 -1 10 -1 10 -1 10 -1 10 -1 10 -1 11 -1 11 -1 11 -1 11 -1 11 -1 11 -1 11 -1 11 -1-$	Total In Un- group lo- lo- lo- lo- lo- lo- lo- lo- lo- lo-	pop- tion group (p) <	Total In Un- 62 group Garage Total $popp$ Ne- quar B over Total 10 gro ters years over Total 2134 37 9 28 15 806 623 7 29 7 21 58 52 - 33 19 20 54 4 - 35 9 37 66 - 6 50 8 62 74 - 19 29 7 13 70 3 36 8 620 70 3 - 36 11 22 74 7 29 17 13 35 70 3 - 36 7 7 64 - 29 11 221 - - 70 - 33	$ \begin{array}{ c c c c c c c c c c c c c c c c c c c$	$ \begin{array}{ c c c c c c c c c c c c c c c c c c c$	$ \begin{array}{ c c c c c c c c c c c c c c c c c c c$	$ \begin{array}{ c c c c c c c c c c c c c c c c c c c$	Interval Interval	$ \begin{array}{ c c c c c c c c c c c c c c c c c c c$	$ \begin{array}{ c c c c c c c c c c c c c c c c c c c$	Total Januar Lake Lake <thlake< th=""> Lake Lake <</thlake<>	$ \begin{array}{ c c c c c c c c c c c c c c c c c c c$	Particle of the particle Particle of the particle Particle of the pa	Product of the purport of properties Properties Properties Properity of the purport of the purpo	Interface Interface <t< th=""><th>Particular biology Particular biology Partic</th><th>Partial Normal Participants Paritipants Participants <th< th=""><th>Verture Lotin - Down Letter Down Letter Arec Arec</th><th>Image: Problem of the problem Image: Problem of the problem Image: Problem of the pr</th><th></th></th<></th></t<>	Particular biology Partic	Partial Normal Participants Paritipants Participants <th< th=""><th>Verture Lotin - Down Letter Down Letter Arec Arec</th><th>Image: Problem of the problem Image: Problem of the problem Image: Problem of the pr</th><th></th></th<>	Verture Lotin - Down Letter Down Letter Arec Arec	Image: Problem of the problem Image: Problem of the problem Image: Problem of the pr	

[Data exclude vacant seasonal and vacant migratory housing units. For minimum base for derived figures (percent, average, etc.) and meaning of symbols, see text]

			ent of tot					ousing u	·	inimum i	case tor	derived fi	gures (p	ercent, i	average,	etc.) and Occupie	meaning d housin		bols, see	e text]				
Blocks								Units	in —		<u></u>	Owner					Renter			per	or more sons room			
Within Census Tracts	Total popu- la- tion	Ne- gro	ln group quar- ters	Un- der 18 years	62 years and over	Total	Lack- ing some or all plumb- ing facili- ties	One- unit struc- tures	Struc- tures of 10 or more units	Total	Lack- ing some or all plumb- ing facili- ties	Aver- age num- ber af rooms	Aver- age value (dol- iars)	Per- cent Negro	Total	Lock- ing some or ali plumb- ing focili- ties	Aver- age num- ber of rooms	Aver- oge con- troct rent (dal- iars)	Per- cent Negro	Total	With off plumb- ing facili- ties	One- person house- holds	With female head of family	With room- ers, board- ers, or lodg- ers
307 308 309 310 311 312 313 314# 316 317 318 319 319 310 311 312 314# 315 316 317 318 319 320 321	74 29 169 164 111 48 50 88 - 414 80 1 56 333 235	20 	8	37 45 37 35 42 38 32 40 57 48 50 67 69	10 7 16 8 10 6 12 13 - 9 - 5 1 1	44 9 56 40 18 16 37 117 25 2 13 71 58	29 - - 3 4 - - - - - - - - -	16 9 8 44 33 16 16 34 15 22 13 16 7	13 	6 2 20 17 7 12 13 6 2 1	2 3 2 1 2 1 	3.3 5.6 4.9 5.1 4.6 4.9 	 6300 6400 8700 7100 11900 	33 - - - - - - - - - - - - - - - - - -	22 5 32 17 8 4 16 104 11 5 62 45	12	3.2 5.6 4.2 4.6 4.6 4.6 4.0 4.0 4.0 4.3 4.3	41 49 64 55 55 55 52 45 51 50 48	9 - - - - - - - - - - - - - - - - - - -	6219813537 853525	3 2 1 9 8 1 2 4 37 8 5 35 25	11 1 9 5 2 1 7 13 1 2 -	6 2 1 9 6 3 4 61 4 2 42 34	1
3	3156 312 78 67 74 54 43 54 37 6 20 24 37 54 175 119 41 73 34 34 24 34 24 34 24 34 24 34 20 9 11 139 235 81 104 135 144 55 81 104 135 104 138 104 135 104 105 104 105 104 104 105 104 104 105 104 104 105 104 104 105 104 104 105 104 104 105 104 105 104 105 104 105 104 105 104 105 104 105 104 105 104 105 104 105 105 104 105 105 104 105 105 105 104 105 105 105 105 105 105 105 105	82 100 100 100 100 100 100 100 10	1	42 3 59 55 549 455 842 95 51 17 45 53 20 22 82 4 45 72 93 48 42 93 17 45 53 20 22 82 4 45 72 93 53 50 28 - 73 18 360 38 35 4 25 4 53 92 21 5 29 5 5 6 32 4 90 5 5 1 44 42	9 8 4 6 8 4 8 2 7 3 3 3 10 8 20 11 5 8 12 14 7 4 9 5 3 11 - 28 15 12 10 13 12 9 9 19 7 4 10 35 14 3 - 3 9 8 2 7 8 2 9 14 3 10 8 20 11 5 8 2 9 14 3 10 8 2 9 14 3 10 8 20 11 5 8 2 9 14 3 10 8 20 11 5 8 2 11 5 8 2 11 5 8 2 11 5 8 2 11 5 8 2 11 5 8 2 1 1 5 8 2 1 1 5 8 2 1 1 5 8 2 1 1 5 8 2 1 1 5 8 2 1 1 5 8 2 1 1 5 8 2 1 1 5 8 2 1 1 5 8 2 1 1 5 8 2 1 1 5 8 2 1 1 5 8 2 1 1 5 8 2 1 1 5 8 2 1 1 5 8 2 1 1 5 8 2 1 1 1 5 8 2 1 1 1 5 8 2 1 1 1 5 8 2 1 1 1 1 5 8 2 1 1 5 8 2 1 1 1 1 1 1 1 1 1 1 1 1 1 1 1 1 1 1	1012 87 222 30 24 5 12 10 4 6 5 4 12 6 17 2 17 80 33 9 44 9 16 32 2 32 8 10 8 12 8 12 2 6 11 7 2 17 0 33 9 44 9 16 33 9 44 9 15 8 8 22 8 30 24 5 12 10 10 10 10 10 10 10 10 10 10 10 10 10	533 64 19 23 27 23 24 4 6 5 4 2 4 7 23 9 0 10 6 -3 3 5 2 4 7 10 17 14 8 9 24 4 6 5 4 2 7 23 24 24 25 27 23 24 24 25 27 23 24 24 25 26 27 23 24 26 5 4 2 5 2 3 2 2 3 2 4 2 3 2 3 2 4 2 3 2 3 2 4 2 3 2 3	8864 81 21 26 24 21 26 5 11 14 12 17 5 11 6 17 5 20 21 14 14 26 21 24 5 11 14 26 27 11 14 26 27 27 27 27 27 27 27 27 27 27		334 5 3 2 2 4 3 6 1 1 2 2 5 7 4 9 3 8 6 6 2 8 2 5 9 6 8 2 6 1 1 2 2 7 4 9 3 8 6 6 2 8 2 5 9 6 8 2 6 8 2 6 1 1 1 2 2 6 1 1 1 2 2 6 1 1 1 2 2 2 4 3 6 1 1 1 2 2 2 4 3 6 1 1 1 1 2 2 2 4 3 6 1 1 1 1 2 2 2 4 3 6 1 1 1 1 2 1 2 1 2 1 2 1 2 1 2 1 2 1 1 2 1 1 2 1 2 1 1 2 1 2 1 1 2 1 1 2 1 2 1 1 2 1 2 1 1 2 1 2 1 2 1 2 1 2 1 2 1 2 1 2 1 2 2 1 2 1 2 1 2 1 2 1 2 1 2 1 2 1 2 1 2 1 2 1 2 1 2 1 2 1 2 1 1 2 1 2 1 2 1 2 1 2 1 2 1 2 1 1 2 1 1 2 1 2 1 2 1 2 1 2 1 1 2 1 2 1 1 2 1 1 1 1 2 1 1 1 1 2 1	$\begin{array}{c} 118\\ 26\\ \cdots\\ 3\\ 3\\ \cdots\\ 5\\ 9\\ 2\\ 3\\ \cdots\\ 1\\ 0\\ 0\\ 0\\ 1\\ 0\\ 0\\ 0\\ 0\\ 0\\ 0\\ 0\\ 0\\ 0\\ 0\\ 0\\ 0\\ 0\\$	5.2 5.0 5.3 5.7 4.3 5.7 4.8 5.1 4.8 5.1 4.7 5.3 4.7 5.1	8700 7200 7200 8200 8200 8200 11900 7500 8600 6500 6500 6500 6500 6500 8400 5700 6500 8400 5700 6500 8400 5700 15700 15700 8200 	82 100 100 100 100 100 100 100 100 100 10	543 40 15 14 15 15 14 15 15 16 16 16 16 16 15 16 16 16 16 16 16 16 16 16 16	317 26 14 13 14 15 12 4 15 16 4 6 6 4 4 8 8 13 11 7 25 22 3 6 1 1 17 9 72	4.4444393	42 53 33 36 28 29 45 34 46 54 14 41 41 42 37 54 54 54 54 54 54 54 54 54 54	78 100 100 100 100 100 100 100 10	204 29 7 6 4 4 3 2 2 3 1 2 6 11 5 2 2 7 1 4 4 6 7 12 6 8 4 6 5 2 1 1 1 8 9 7 6 4 4 4 3 2 2 3 3 1 2 2 3 3 1 2 2 3 3 1 2 2 2 3 3 1 4 4 4 5 2 2 3 3 1 4 4 4 5 2 2 3 3 1 2 2 1 3 2 2 2 3 3 1 2 2 2 3 3 1 2 2 2 3 3 1 2 2 2 3 3 1 2 2 2 3 3 1 2 2 2 3 3 1 3 2 2 2 2 3 1 3 2 2 2 1 3 3 1 3 2 2 2 2 3 1 3 2 2 2 3 3 1 3 2 2 2 1 3 3 1 3 2 2 2 3 3 1 3 2 2 2 1 3 3 2 2 2 2 2 2 3 3 1 3 2 2 2 2 2 2 2 3 1 3 2 2 2 2 2 2 2 2 2 2 2 1 3 3 2 2 2 3 3 1 3 2 2 2 2 2 2 2 1 3 2 2 2 2 2 2 2 2 2 2 2 2 2 2 2 2 2 2	85 82 - 1 - 1 - 1 - 224 - 3 2 - 22 136 5711114521 11 - 52 335	139 9 1 2 4 6 4 - 1 - 3 4 0 8 4 6 7 4 2 3 4 1 2 1 1 6 3 2 - 9 118	236 17 67 47 235 12 9 110457 45232 1672 12 7236243111 25178 2014	$\begin{array}{c} 24\\ 3\\ -\\ -\\ 1\\ 2\\ 2\\ -\\ -\\ -\\ -\\ -\\ -\\ -\\ -\\ -\\ -\\ -\\ -\\ -\\$
101 102 103 104 105 106 107 111 112 113 116 117 118 121 201# 201# 201# 204 205 206 207 208 209 210 211	73 31 9 57 52 24 58 12 56 32 131 100 40 404 91 103 54 152 27 7 5 129 75 129 75 179	97 1000 56 56 100 100 100 100 100 99 55 - - - 0 0 00 100 100 100 99 99 99 99		32 9 - 26 825 337 52 34 44 22 22 86 94 64 55 54 88 66 74 33 54 74 3	16 19 22 5 4 8 3 5 16 8 7 13 11 8 3 2 4 6 5 3 1 13	30 15 4 25 14 13 18 2 11 9 27 23 62 27 23 62 27 23 62 21 24 15 35 29 14 10 21 21 25 27 23 62 21 25 25 25 25 25 25 25 25 25 25	7 7 23 13 13 13 13 13 13 13 14 5 9 4 5 9 1 3 17 11 14 8 2 1 3 4 2 1 3 4 2 1 3 4 2 1 1 4 5 5 9 1 3 1 4 5 5 9 1 1 4 5 5 9 1 1 4 5 1 1 1 1 1 1 1 1 1 1 1 1 1 1 1 1	21 12 7 1 13 13 13 23 23 46 10 32 23 23 46 10 32 23 21 24 15 37 22 32 23 21 24 15 37 22 32 32 23 24 50		13 - - - - - - - - - - - - -	3 - - 6 3 1 5 2 1 2 1 2 1 2 4 - 1 3 3	5.1 5.4 4.9 5.4 5.3 5.0	9900 	100 100 100 100 100 100	14 8 17 10 18 12 12 26 4 21 13 52 22 3 3 11 5 5 3 12	2 4 16 14 10 18 7 1 1 9 2 5 2	3.9 4.1 3.5 3.2 3.2 4.0 3.9 4.0 3.9 4.0 3.9 4.0 3.9 4.0 3.9 4.0 3.9 4.0 3.9 4.0 3.9 4.0 3.9 4.0 3.9 4.0 3.9 4.1 4.1 4.1 4.1 5.5 3.2 4.1 4.1 5.5 3.2 4.1 4.1 5.5 3.2 4.1 4.1 5.5 3.2 4.1 4.1 5.5 3.2 4.1 5.5 3.2 4.1 5.5 3.2 4.1 5.5 3.2 4.1 5.5 3.2 4.1 5.5 3.2 4.1 5.5 3.2 4.1 5.5 5.5 7.5 7.5 7.5 7.5 7.5 7.5 7.5 7.5	41 50 27 26 34 34 56 54 55 56 77 89 116 64	100 100 100 100 100 100 100 100 100 100	5 	5 2 1 1 1 1 2 26 6 7 37 3 5 5 8	8 3 5 5 3 2 3 6 1 2 4 1 1 1 1 2 3 1 2 3 1 2 3 3 1 2 3 3 2 3 5 5 5 5 5 5 5 7 8 6 1 2 4 5 5 7 8 7 8 7 8 7 8 7 8 7 8 7 8 7 8 7 8	4 	

BLOCK STATISTICS

FAYETTEVILLE URBANIZED AREA N.C. - 3

Table 2. Characteristics of Housing Units and Population, by Blocks: 1970-Con. Cumberland County, N.C.

	(Dato e		vacant se			T	itory hou			ninimum i	base for a	derived f	igures (p	ercent, o	verage,		meaning d housing		ols, see	text]				
		Fell						Units				Owner					Renter			per	r more sons			
Blocks Within Census Tracts	Tatal popu- la- tion	Ne- gro	in group quar- ters	Un- der 18 yeors	62 years and over	Total	Lack- ing some or all plumb- ing focili- ties	One- unit struc- tures	Struc- tures of 10 or more units	Total	Lack- ing some or all plumb- ing facili- ties	Aver- age num- ber of rooms	Aver- age value (dol- lars)	Per- cent Negro	Total	Lock- ing some or all plumb- ing facili- ties	Aver- oge num- ber of rooms	Aver- age can- tract rent (dol- lors)	Per- cent Negro	per Total	With all plumb- ing facili- ties	One- person house- halds	With female head of family	With room- ers, board- ers, or lodg- ers
213 215 216 217 218 220 221 222 223 224	121 62 49 33 43 62 72 30 34 83 18	98 97 94 100 100 94 100 100 90		46 40 37 49 35 23 40 43 21 42 39	7 13 14 21 19 8 17 29 16 11	38 18 12 11 17 24 20 10 12 24 7	7 1 - 8 7 4 1 1 1	38 17 12 9 16 23 20 10 11 24 7		15 7 5 2 3 17 8 9 3 10 6	1 	4.9 6.6 5.4 5.5 5.6 5.3 4.9 5.0	15700 7300 13500 13300 7100 15500 10800 6700	100 86 80 100 100 100 100	22 10 7 8 12 7 12 1 9 14	6 1 - 7 3 3 1 -	4.7 4.9 5.0 4.3 4.0 4.9 4.2 4.1 4.6	51 54 43 34 52 64 55	100 100 100 100 100 100 83 100 84 -	63 23 32 25 22 31	53232142231	8 1 3 5 6 3 2 1 6 2	13 5 4 3 3 7 4 2 3 5 3	3
5	3669 25 4 25 53 23 43 53 23 43 99 51 7 70 44 79 27 44 48 1 53 19 19 48 51 53 56 54	1 48 2 - - - - - - - - - - - - - - - - -	1	34 36 31 35 36 33 36 31 29 25 23 39 11 25 25 17 16 16 16 127 21 37	12 8 7 13 15 17 13 14 16 16 43 30 21 11 44 21 13 8 26 42 7 12 38 18	1300 8 35 107 22 18 7 7 17 41 13 29 18 28 8 17 20 10 8 23 30 20 10 8 2 30 20 10 8 2 30 20 10 8 2 30 20 10 20 20 10 20 20 10 20 20 10 20 20 20 20 20 20 20 20 20 20 20 20 20	166 3 11 16 6 7 4 3 5 2 2 2 2 1 2 1 2 1 	1120 8 78 15 12 29 10 9 16 17 7 14 18 9 17 7 14 18 9 17 25 17 23 25 17 23		646 2 48 6 10 5 10 19 6 4 10 4 4 7 7 8 7 5 11 10 12 9	47 4 22 2 2 1 4 1 1 1 1 	5.1 4.9 5.0 4.9 4.8 4.2 4.7 4.8 4.2 4.7 4.9 5.1 5.1 5.1 5.2 5.1 5.2 5.1 5.2 5.2 5.2 5.2 5.2 5.2 5.2 5.2	9600 7500 16400 5400 9600 10900 4600 6200 11500 5500 6700 8300 8100 8700 8700 4700		527 5 43 12 5 5 5 5 5 5 5 7 4 5 5 22 3 9 9 10 11 3 3 19 6 8 26	85 2 6 7 3 5 5 2 - 1 2 2 1 2 2 1 2 2 2 	4.2 3.8 3.9 3.8 4.6 4.3 3.6 4.3 4.3 4.4 4.9 4.3 4.0 3.4 9 4.0 3.4 9 4.5	56 43 49 56 42 51 51 51 51 56 46 56 46 56 56 56 56 56 	3 60 - - - - - - - - - - - - - - - - -	147 1 10 10 1 4 1 1 2 2 10 1 4 4 1 2 2 4 4 - 1 2 2 10 1 1 4 4 - 1 2 2 10 10 1 1 4 4 - 1 2 2 10 10 1 1 4 - 1 2 2 10 1 1 - 1 2 - 10 1 - 1 - 1 - 1 - 1 - 1 - - - - - - - - - - - - -	127 1 7 1 1 1 1 4 4 2 1 2 4 - 1 2 4 - 1 - 1 - 1 - 	198 1 3 20 3 5 2 4 4 1 2 2 6 4 3 4 2 6 1 4 3 4 5 5 2 6 5 5 2 4 4 5 5 2 6 5 5 5 5 5 5 5 5 5 5 5 5 5 5 5 5	162 1 2 17 6 3 2 4 6 2 2 5 1 1 2 3 5 2 4 5 1	14 1 - - - - - - - - - - - - - - - - - -
202	54 52 13 66 483 325 47 211 59 19 30 27 16 415 87 92 35 68 92 35 68	39		36 18 23 42 27 31 28 16 40 43 18 40 43 18 40 43 18 41 50 33 47 67 25 33 47 27 31 28 40 40 40 40 40 40 40 40 40 40	15 5 23 - 2 8 8 7 21 20 15 7 9 - 20 15 7 9 - 7 11 20 15 5 7 7 9 - 7 11 20 15 5 7 9 - 7 11 20 1 20 1 20 1 20 1 20 1 20 1 20	21 12 4 19 29 16 11 7 9 20 7 3 19 7 6 7 15 55 5 4 12 20 7 15 55 5 4 12 20 7 3 19 7 6 7 19 7 6 7 19 7 8 9 22 7 7 3 19 7 8 9 7 7 8 9 7 8 9 7 8 9 7 8 9 9 9 7 8 9 7 8 9 7 8 9 7 8 9 7 8 9 7 8 9 9 7 7 8 9 7 8 9 7 8 9 7 8 9 7 8 9 7 8 9 7 8 9 8 9	- - - 4 - - 2 4 1 1 8 - - - - - - - - - - - - - - - - -	21 9 19 18 25 11 8 8 5 7 10 8 7 7 8 7 7 10 8 7 7 10 10 10 10 10 10 10 10 10 10 10 10 10		12 5 8 8 9 5 5 2 2 5 6 1 2 1 4 14 2 4 10		4.9 5.0 4.5.7 4.5.7 4.7 5.8 5.3 4.7 4.0 5.3 4.7 4.0 5.3 4.7 5.0 4.3 5.1 5.1 4.5 4.5 4.5 4.5 4.5 4.5 4.5 4.5 4.5 5.1 4.5 5.1 4.5 5.1 5.1 5.1 5.1 5.1 5.1 5.1 5.1 5.1 5	6200 7800 4800 6500 6500 8700 7700 7700 10400 7700 8500	in fritter i fritter fritter	885 	- - - - - - - - - - - - - - - - - - -	4.1 5.0 4.4 4.5 4.1 3.9 3.6 4.5 4.1 3.9 3.6 4.5 4.0 5.0 4.0 4.0 4.0 4.0 4.0 4.0 4.0 4.0 4	55 58 67 55 		······································	4 - - - - - - - - - - - - - - - - - - -	3 2 3 4 3 4 3 4 1 1 2 3 4 1 3 6 3 4 1 3 4 1 3 4 3 4 3 4 3 4 3 4 3 3 4 3 3 3 3 3 3 3 3 3 3 3 	2 2 4 3 3 3 1 1 2 2 3 1 1 1 3 1 1 1 3 1 1 1 3 1 1 1 3 1	
312 313 314 315 316 317 318 319# 402 403 405 406 407 408 409 411 412 413#	45 64 52 54 70 39 43 14 22 50 25 15 10 65 16 43 10 58		3	27 45 31 39 33 41 44 37 36 41 32 8 44 47 50 32 44 47 38	73 8793 3514 99160 2047 2096 5109 19	13 17 20 15 22 22 14 5 16 5 2 23 5 11 5 18	3 - 1 1 - - - - - - - - - - - - - - - -	11 15 12 19 22 14 15 5 16 9 5 5 8 5 11 5 16		9 11 7 12 13 16 7 5 3 8 7 4 3 9 2 9 4 12	2 - - - - - - - - - - - - - - - - - - -	4.4 5.1 4.7 5.2 5.3 5.3 5.3 5.3 5.4 5.0 4.7 5.2 5.2 4.8	7200 10100 7200 11200 14100 14500 13200 9200 7800 6600 11900	IT THEFT CLUTTES	4 6 11 39 25 7 7 2 2 1 3 2 1 6		3.8 4.2 3.7 4.2 4.0 4.9 3.7 4.3	79 72 49 62 59 55		2 3 - 1 4 1 1 4 2 1 1 1 2 3 2 2 2 - 3	3 - 1 3 1 1 3 2 1 1 1 2 3 2 2 - 3	1 - 2 2 2 2 2 2 2 2	$ \begin{array}{c} 1 \\ 1 \\ 4 \\ 2 \\ 3 \\ 2 \\ 2 \\ 2 \\ 2 \\ 1 \\ 1 \\ 4 \\ 4 \\ 4 \\ 4 \\ 4 \\ 4 \\ 4 \\ 4 \\ 4 \\ 4$	

[Data exclude vacant seasonal and vacant migratory hausing units. For minimum base for derived figures (percent, average, etc.) and meaning of symbols, see text]

	(Data ex		nt of to					ing units ousing u		inimum	base for i	derived f	igures (p	ercent,	average,	etc.) and	meaning d housin		bols, se	e text]				
											<u> </u>		······································								or more	<u> </u>		
Blocks Within Census Tracts	Total popu- la- tion	Ne- gro	In group quar- ters	Un- der 18 years	62 years and over	Total	Lack- ing some or all plumb- ing facili- ties	One- unit struc- tures	Struc- tures of 10 or more units	Total	Lack- ing some or all plumb- ing facili- ties	Owner Aver- oge num- ber of rooms	Aver- age value (dal- lars)	Per- cent Negro	Total	Lock- ing some or all plumb- ing facili- ties	Aver- age num- ber of rooms	Aver- age con- tract rent (dol- iars)	Per- cent Negro		with all plumb- ing facili- ties	One- person house- holds	With female head of family	With room- ers, board- ers, or lodg- ers
414 415 416 417	47 480 99 74	9		26 35 33 38	17 9 14 12	16 143 37 23	2 7 7 1	16 136 32 21		9 98 12 5	2	5.0 5.5 5.5 5.6	7600 13800 12500 7800		6 37 21 16	1 4 -	4.3 4.8 4.4 4.7	57 68 52 53	17 - - -	1 10 5 3	1 9 4 3	2 13 6 2	1 8 6 3	1
6 101 103 104 105 106 108 109	3229 142 43 29 30 31 68 153 35 63	23 3 - - - - - - -		41 40 42 45 47 45 38 45 31 44	3 6 - 14 3 - 3 1 9 -	1 120 43 12 7 8 10 21 40 15 19	61 2 - - - - - - -	839 41 12 7 8 10 21 40 15 19	95	649 29 7 4 8 21 27 8 16	25 1 - - - - - -	6.3 5.2 5.3 6.8 6.0 5.7 5.6 5.8 5.2	24300 14600 15400 24800 21700 17400 17500 20000	21	284 12 5 1 - 1 1 1 4 2	32 1 	4.2 4.5 5.0 5.2 	121 90 117 108 	23 8 - - - - - - - - - - - - - - - - - -	63 5 - - 1 4 -	52 4 2 - - 1 4 -	94 4 1 1 1 3 3	83 8 - 1 - 3 4 - 1	34 - - - 1 1
1 10# 1 11 1 12 1 13 1 14# 1 15 1 16 1 18 1 19	121 109 79 36 178 66 30 56 47 35			43 39 46 44 37 41 47 34 40 49	3 2 1 3 2 - 4 2 -	32 33 21 11 52 19 8 16 14 9		32 32 21 11 52 19 8 16 14 8		26 30 20 7 45 18 7 14 13 8		5.9 6.0 6.1 5.6 5.9 7.7 7.9 7.7 7.7 7.7	21600 22500 23000 20200 36700 43200 38400 40400 34700		52135		5.4 6.0 - - - -	135 159 - - -	1 1 1 1 1 1 1	2	2	- - 1	31-21-11-11-11-11-11-11-11-11-11-11-11-11	-2 1 -2 - - 1 - -
120 121 122 123 126 901 902 903	58 93 61 32 165 42 57 732 38 417	- - 89 74 97 38 100 33		48 39 47 45 42 34 45	2 - 4 25 4	14 22 18 9 51 15 16 397 13 116	1 - - - 17 12 24	14 22 18 9 51 15 16 126 12 113	- - - 94 1	13 18 17 8 37 10 9 96 3 91	1 - - 5 	7.4 7.5 5.5 5.8 5.3 5.7	32700 32400 34700 40900 14500 14000 13500 20100 30900	- - 87 70 89 66 22	1 4 3 5 165 9 17	- - - 9 9 10	5.0 3.7 3.6 4.1	113 132 42 90	- - - 100 10 100 82	- 4 22 3 10	- - 4 - 4 21 - 4	- 1 55 3 10	- - - - - - - - - - - - - - - - - - -	- - 1 - 2 18 - 1
904 <i>#</i> 906 907	40 28 115	83 - 9	-	43 18 41	8 7 5	14 13 32	3 - -	14 11 32	- - -	4 27	<u>-</u>	6.3	24600	- 15	12 7 4	3 - 	4.6 4.0	62 65	83 - 	2 - 2	2 - 2	1 3 2	2 1 2	
7 101 103 104 105 106 107 108 109	6461 54 96 53 22 15 34 236 19 10	4		35 22 34 28 46 13 12 27 11 20	8 41 17 13 5 27 21 11 21 10	2145 20 34 19 7 8 16 96 8 4	33 	1931 18 32 17 7 8 16 83 83 8	27 - - - - - - - - - - - - - - - - - - -	1566 16 24 15 6 12 64 7	14	7.8 7.4 7.1 8.7 5.8 6.3 6.1	31500 41800 40800 27100 39200 16400 23100 20400 27900 	2 - - - 5 - -	462 4 9 3 - 2 4 24 1	16 	4.7	110 84 98	7	47 - - 1 -	43 - 1 -	206 7 8 3 1 3 4 16 2	155 6 5 2 2 2 8 1	53 1 2 1 - - 1 1 1 1
110 111 113 114 115# 116 117 118 119	59 38 28 162 26 42 50 26 33 55	- - - - - 2		31 26 14 32 8 17 12 31 24 27	27 16 32 16 4 26 38 8 6 2	22 15 13 53 11 23 20 9 12 14		20 15 13 51 11 15 20 9 11 14		15 12 50 10 11 17 8 11 14		8.2 7.8 7.9 7.1 6.5 6.6 6.9 8.1	32500 43100 50600 41200 35000 24300 32500 29200 40700 46500		5 1 3 9 1 1 1		4.6	100 121 				2 1 8 - 1 -	3 1 3 1 2	
120 201 ≠ 204 205 206 207 208 209 210	43 196 140 25 38 43 88 80 25	42 16 77 100 3 - 9 15		28 36 33 35 48 53 30 38 31 24	14 13 9 12 - 5 8 6 16	15 59 39 5 12 14 31 34 12	- 8 5 3 1 2 - - -	15 54 38 5 12 12 6 16 10		15 43 36 2 4 9 4 16 8 8	23	6.6 7.9 5.3 4.1 5.3	39600 28200 47300 13300 14000 14100	19 11 6 -	- 14 2 3 1 10 15 22 3	6 	4.5 5.0 4.3 3.4	67 67 82 71 		4 321 42	- 3 - 1 2 1 - 4 2 -	2 6 - 2 1 4 6 3	193113331	- 2 4 2 - 2 1 - -
211# 212 213 214 215 216 217 218 219# 220#	27 22 6 10 20 53 29 83 91 45	41 68 - - - - - 9 4		11 36 33 60 40 45 28 39 26 29	4 5 - 4 17 4 8 18	14 8 2 8 14 10 21 39 21	1 3 - - - - - - -	10 8 8 14 10 21 39 21		3 5 13 10 19 23 9		7.7 8.2 9.1 5.7 4 3	60000 35500 56500 54300 24200 12900	40 - - 13 -	9 1 1 2 13 9		3.8	69 	22 	1		2	2	1 1
221 222 223 301 302 303 304 305 306	52 28 26 42 24 4 111 118 180 35	- - - - - - - - - - - - - - - - - - -		31 29 31 24 38 41 35 30 20	- 7 - 19 17 11 11 9 14	20 11 9 19 11 2 39 39 76 13		20 11 9 19 11 36 39 71 13		6 10 7 13 8 20 25 39 12	-	5.6 5.3 7.5 7.6 , 5.7 5.7 5.8	10800 18100 19300 43300 39200 16100 14500 13000 34300		12 1 2 4 2 12 13 28 1	-	4.3 5.3 4.9 4.3	100 		1 - - - - - - - - - - - - - - - - - - -	1	23145.6287	2 - 21	

BLOCK STATISTICS

	(Dota e		ent of to		·····	1	itory hou ir-round i				base for	derived	tigurës (p	ercent,	overage,		meaning d housin		ools, see	text]			*****	
Blocks								Units	in			Owner					Renter			per	or more sons room			
Within Census Tracts	Total popu- la- tion	Ne- gro	In group quar- ters	Un- der 18 years	62 years and over	Total	Lack- ing some or all plumb- ing facili- ties	One- unit struc- tures	Struc- tures of 10 or more units	Total	Lack- ing some or all plumb- ing focili- ties	Aver- age num- ber of rooms	Aver- age value (doi- lars)	Per- cent Negro	Total	Lack- ing some or all plumb- ing facili- ties	Aver- oge num- ber of rooms	Aver- age con- tract rent (dal- lars)	Per- cent Negro	Total	With all plumb- ing facili- ties	One- person house- holds	With female head of family	With room- ers, board- ers, or lodg- ers
307 308 310 311 312 313 314 315 316	87 86 35 27 182 16 161 53 17 121			30 34 44 33 13 26 45 35 50	8 14 9 - 9 25 8 8 - 4	27 28 11 7 62 6 72 15 5 28	-	27 27 11 7 62 4 23 15 5 28		22 26 11 7 40 5 16 15 5 26		6.5 6.8 6.8 8.6 6.9 6.3 7.8 8.8 9.0	25500 27600 31700 47500 30400 26200 40100 53000 50300	1 1 1 5 1 1 1 1	4 2 		4.6	83 167	21	1	1	1 2 - 5 1 21 1 -	122 6 52 3	
317 318 319 320 321 322 323 324 325 326	31 63 61 47 118 60 45 153 68 79			29 43 36 47 39 45 53 44 43 42	1 6 2 2 3 3 2 5 3 6	9 18 13 36 16 11 41 17 21	-	9 18 13 36 16 11 41 17 21		9 18 13 35 15 10 37 17 20		6.8 6.9 7.4 6.8 7.4 7.5 7.6 7.9 7.1	34200 25200 30100 33700 29500 34200 32500 38600 36900 31100		- - - - 3 -		: :: :: :: ::	· · · · · · · · · · · · · · · · · · ·	1 1 1 1 1 1 1 1			2	1 1 1 1 2	1 1 1 1 1 1 1 1 1 1
327 401 402 403 404 405 406 407 408 409	68 43 33 89 35 52 52 52 44 19 13			40 35 39 37 40 33 27 41 26 23	4 7 3 12 6 4 6 5 5 5 15	21 13 11 28 10 17 16 13 6 4		21 13 11 28 10 17 15 13 6		21 12 11 22 9 16 13 13 6		7.2 5.8 6.5 6.1 6.2 6.3 6.2 7.5 6.5	32400 24100 24300 26000 24700 30600 30600 35400 28300		1 4 1 3 -							1 2 3 1 - 1 2 1 -	1 - - - -	
410# 411 412 413 414 415 415 418 418 419	65 77 81 120 98 54 10 40 259 29	3		42 49 47 44 50 53 25 31	8 1 5 1 2 6 - - 3 3	19 20 19 32 23 14 3 9 102 9		16 20 19 32 22 14 9 47 9	3 - - - - - - - - - - - - - - - - - - -	13 16 18 28 22 12 9 38 8		6.7 6.5 8.2 7.4 7.3 7.9 7.9 6.5 5.5	26200 27000 43300 33400 34900 31900 41700 28400 20000		5 2 1 3 1 1 47		3.6 4.5	95 165 	40 - - - - - - - - - - -			2	1 3 	1 - 1 1 - 1 - 14 -
421 422 423 425 426 427 428 901 902 903 904	2 34 28 33 34 34 54 296 43			27 36 29 33 36 32 36 37 40 35	- 7 12 12 12 4 4 6 14	1 8 13 9 12 112 16 87 14		11 8 9 12 112 16 87 13		10 8 2 7 8 70 16 80 10		6.5 6.1 5.8 6.0 7.3 7.9 5.8	31300 25500 22000 18900 24600 36600 40500 20600		1 9 3 38 - 4		4.7 4.3 	85 87 -						- - - - - - - - - - - - - - - - - - -
8 102 105 106 106 109 110 112	3483 34 9 28 84 21 139 7 133 13	22 97 78 100 98 100 100 100 100	6 	22 35 22 71 39 29 32 57 9	20 9 11 14 13 55 8	1555 7 4 26 7 46 3 8 7	101 - 2 1 11 4 -	911 6 24 7 46 8 7	55 	561 5 4 21 2	11 3 	6.5 6.8 5.2	19800 14100 	10 80 100 	819 2 20 21 4 7	80 	4.1 4.3 4.4 3.0	85 57 54 	17 100 100 	50 I 4 I 3 2 -	37 1 4 1 2 	423 1 2 3 2 3	158 5 3 13 1	59 3 2 1 2 -
113 115 116 117 118 120 121 122# 123	18 99 39 114 50 23 69 29 75 29	100 32	- 7 - 11	44 38 31 24 32 12 7 4	9 10 18 16 39 42 10 31	4 38 16 45 22 16 40 22 42 42 22	4 1 - - 4 1 	23 10 28 13 8 22 9 18		11 7 24 10 9 15 3 16	···· · · · ·	5.5 6.1 8.0 5.7 7.4 6.7 	14400 17100 23300 23400 26800 19300 27100	27 - - - - - - - - - - - - - -	23 7 12 9 6 20 14 19		4.5 5.0 5.4 6.3 4.0 4.7 3.5 4.3	72 87 87 111 87 92 77 85	30 - - - - - - - - - -	2 3 1	··· 3 1 - - - - - -	6 2 7 7 14 7 11	4 2 4 1 -	···· 4 - 1 1
124 125 127 129 130# 201 202 203	7 10 73 11 56 74 19 78 79 11	11 55 4 11 10	62	10 12 9 29 31 11 31 14 18	29 20 8 4 20 21 18 13 9	4 3 45 26 15 35 47 5	1 - - - - -	5 3 12 6 4 24 15 4	9 - 11 - -	6 - 5 2 10 5 -	1	5.8 	 - 25200 		34 4 24 12 10 21 33 5		3.5 4.1 4.1 3.1 4.7 3.8 4.4	113 113 71 59 89 82 82 86	- 15 	···· 2 ···- 1 2 -	··· · · · · · · · · · · · ·	12 6 10 7 10 14 2	1 52 1 3 4	···· 2 ···· 2 ···· 2 4 1
204 205 # 206 208 # 208 # 210 211	26 78 72 70 57 31 35 97	97 58 - 4 3 - 4		27 27 18 41 33 23 17 19	4 15 13 4 12 29 23 19	10 30 32 27 22 14 21 45	-9 8 -1 1 	9 26 22 18 15 10 9 24	- - ! ! 1 -	5 8 5 8 5 7 4 14		6.2 5.9 5.6 7.0 6.4 6.1	10800 9800 23800 14500 15400	88 20 - - - -	4 22 22 11 15 7 12 25	8 8 1 1 -	4.2 3.6 3.9 4.7 4.6 4.1 4.6	53 66 86 68 99 88 73	96 50 7 - 4	244	- 1 2 4 1 1 - -	2 11 5 1 2 5 3 9	8 5 3 1 4 6	-22 2 1 2 1 1

		T		tal popul				iousing u			base for a		igures (p	ercent,	average,	etc.) and Occupie	meaning ad housir		bols, see	e lext)				
Blocks								Units	in –			Owner					Renter	<u></u>	· · · · · · · · · · · · · · · · · · ·	per	or more sons room			
Within Census Tracts	Tatal popu- la- tion	Ne- gro	in group quar- ters	Un- der 18 years	62 years and over	Total	Lack- ing some or all plumb- ing facili- ties	One- unit struc- tures	Struc- tures of 10 or more units	Total	Lack- ing some or all plumb- ing facili- ties	Aver- age num- ber of rooms	Aver- age value (dol- lars)	Per- cent Negro	Total	Lack- ing some or all plumb- ing facili- ties	Aver- oge num- ber of rooms	Aver- oge con- tract rent (dol- lars)	Per- cent Negro	Total	With all plumb- ing facili- ties	One- person house- holds	With female head of family	With room- ers, board- ers, or lodg- ers
212 213# 214 215# 216 217 218 219 220 221	41 12 12 27 6 30 17 57 31		16	20 8 22 33 20 41 16	22 42 33 67 44 17 27 24 16 19	18 10 5 9 12 3 17 8 22 17		7 5 6 12 10 8 8 7	2	6 2 4 3 12 4 4 7 5		7.7 7.5 6.4 6.8	28800 34600 18500 18000		11 6 1 5 - 8 13 8		3.1 3.8 4.8 5.4 3.5 3.6	81 82 110 109 77 89				4 4 3 1 3 4	1 - - - - - - - - - - - - - - - - - - -	1 - - - - -
222 223 224 301 302 303 304 306	15 47 116 82 4 24 29 3 10 15			7 49 28 15 25 24 	40 11 19 33 25 41 80 47	9 15 41 49 12 15 4 7 11	- 3 3 - 1	3 15 32 25 7 14 6		3 11 23 17 5 12 7	···· - - - - - -	6.1 6.0 6.4 7.8 7.3 7.0 7.1	14400 14200 19000 21000 22500 29000		6 3 17 26 5 3 1 3	- 2 3 3 	4.8 5.6 4.0 2.2	84 102 83 41	-			4 3 8 19 4 8 2 6	1 2 5 4 1 	- 2 3 1
307 308 310 313 313 314 315 316 317	15 58 126 29 74 46 12 36 31 30	- 2 7 - 3 -		20 19 10 21 16 13 25 19 10 23	33 33 21 17 16 30 - 22 23 17	7 36 82 16 36 22 5 19 15 13	- 2 13 2 - - - -	7 19 16 5 21 16 4 10 10 9		6 19 10 4 17 13 1 6 10 8	- - - - -	6.4 5.9	19600 19600 13600 13600 16500 26300 24800 19100		1 9 67 11 17 9 4 11 3 4 47	1 13 2 - - - -	3.0 3.4 3.5 3.4 3.4 3.4 3.6 	59 103 81 90 97 74				2 14 43 5 8 7 1 6 3 2 26	2332	
318 319 320 321 323 323 324 325 326 327	97 12 30 34 57 34 24 147 98 33	- - 2 - 54 100		5 8 13 35 30 32 38 19 27 39	19 17 13 6 19 9 17 19 15 15	61 7 14 12 18 9 8 72 38 8 8		14 3 12 16 9 8 50 31 6		12 1 8 9 16 7 7 39 10 1		5.9 7.0 6.6 5.9 6.1 6.0	25800 17700 22500 21500 17500 19100 16600 13900	- - - 8 40	4 6 2 2 2 2 2 2 2 2 2 5 6	- 11 4	4.1 5.2 4.2 3.8 4.1 4.5	92 72 114 70 43		- - 1 3 2		20 3 1 2 1 2 1 21 8 1	2 1 1 1 1 7 4 2	
9 101 103 304 105 106 107 109 109 109 109	6348 46 31 43 106 49 45 98 122 56	1		28 41 23 33 43 33 40 33 29 32	8 77 72 - 9 74	2483 12 10 15 29 15 15 35 44 18	14 1	1782 12 10 12 29 12 13 34 42 17	50 - - - - - - - - - - - -	1240 12 9 11 25 12 12 25 29 16	7	8.2 6.5 6.4 6.5 5.5 5.3 6.5	19800 38300 28900 32100 23000 23500 27800 17300 12400 14300		1070 1 4 3 3 7 15 2	7	4.3 5.4 4.9	102 118 98	1	53 - - - - - - - - - - - - - - - - - - -	52 - - - - - - - - - - - - - - - - - - -	359 - - 3 1 3 3 4 2	232 1 4 1 2 4 10 2	93 - - 2 - 1 1 -
111 112 114 115 115 116 117 118 119 120 121 121 121 121 122 121 121	57 95 51 42 72 68 33 25 26 31			30 30 41 31 40 34 15 16 27 7	5 4 5 3 6 15 12 12 10	22 39 15 14 20 25 14 10 12 19		19 38 15 13 20 25 7 10 8 5		11 16 13 11 17 16 7 8 8 4		5.6 5.8 6.5 5.8 5.8 5.6 5.8 5.8 5.8	13100 12400 19200 20600 17300 14900 13000 14400 12900	11101111	9 19 3 8 7 2 13		4.3 4.4 4.5 4.3 4.0 5.2	98 90 85 104 151				2 2 1 - 4 1 2 5 2	3 4 3 2 3 2 2 1 - - 3	
122 123 124 125 201 202 203 203 205 +	33 59 48 43 230 41 89 37 88 31	- 2 - - - - - - - - - - - - - - - - - -		30 34 40 42 32 27 19 46 38 23	12 10 8 9 5 10 18 3 3	13 19 17 14 76 15 35 13 33 13		12 19 17 14 63 15 26 13 31 10		7 13 9 7 54 5 23 9 11 5		5.7 5.9 6.1 6.6 6.6 5.7 5.6	13400 15000 11500 18900 21100 25000 19700 15300 12500 12300		6 6 18 10 10 3 21 7		5.5 4.2 5.0 4.4 4.8 4.7 5.2 5.3 3.9	90 93 89 108 84 95 94 108 98				222013282 3	3 3 2 8 1 4 2 2 2	- - 2 1 2 - 1 2
206# 207 209 210 211# 212 213 214 215	41 25 29 28 46 37 32 94 34 31			22 16 14 18 33 14 22 26 15 32	5 21 7 4 11 19 14 10	19 15 16 17 18 12 34 16 12	1	7 6 15 13 11 14 12 26 6 9	8	4 7 11 8 5 8 10 18 2 5		6.0 5.6 6.0 6.5 6.6 	15800 18200 14300 14700 16300 18500 14300		11 3 6 11 8 2 13 13 6 3		4.5 3.9 4.3 4.8 3.7 4.7	95 71 71 91 90 96				3 4 4 2 3 3 1 	-24	2
216 218 # 220 221 222 # 223 301 303	41 62 15 47 30 19 32 50 70			24 31 30 40 11 6 22 13	12 15 10 11 25 12 17	17 28 16 11 11 19 29 28		16 27 5 15 11 8 16 13 21		13 20 4 13 9 5 14 9 19		5.8 5.5 6.0 7.1 6.6 5.9 6.7 6.7	14800 16500 15400 18500 18800 18800 17500 22800		3 5 1 3 1 5 4 15 8	···· ··· ···	5.0 3.0 3.6 4.3	98 75 86 102		3	10111111	1 9 1 2 4 5 8 5	2 - 1 2 2 5	

			ent of to			7	ar-round				base for		igures (p	ercent, c	iverage,		d housing		jois, see	text)				
Blocks								Units	in —			Owner					Renter			per	r more sons room			
Within Census Tracts	Total popu- la- tion	Ne- gro	In group quar- ters	Un- der 18 years	62 years and over	Total	Lack- ing some or all plumb- ing facili- ties	One- unit struc- tures	Struc- tures of 10 or more units	Total	Lack- ing some or all plumb- ing facili- ties	Aver- oge num- ber of rooms	Aver- age value (dol- lars)	Per- cent Negro	Total	Lack- ing some or all plumb- ing facili- ties	Aver- age num- ber of raams	Aver- age con- tract rent (dol- lars)	Per- cent Negro	Total	With all plumb- ing facili- ties	One- person house- holds	With female head of family	With room- ers, board- ers, or lodg- ers
304 305 306 307 308 310 311 312	81 72 133 90 89 74 52 62 5 43	4	20	28 25 12 21 32 25 16 37	5 21 23 9 8 10 17 19 - 14	28 27 58 41 30 25 19 29 2 15		17 21 16 11 27 24 18 23	3	12 17 11 7 22 17 16 21		6.9 6.2 6.1 6.7 6.2 5.5 5.7 5.5	19300 21500 14100 23500 18000 19700 14900 13100		14 6 34 30 6 7 3 8		4.1 4.2 3.5 3.8 4.7 5.9 3.9 	100 98 81 95 90 123 74 		1	1	3 - 8 9 2 2 3 8 3	1 2 4 1 4 2 3	 5 3 - - 1
314 315 317 318 319 320 321 322 322	46 140 222 56 49 47 45 82 46 52			20 31 11 32 20 30 29 31 15 19	24 9 10 9 12 - 9 7 9 4	19 49 113 22 18 21 19 34 21 24	- - - 1 - 1 - 1 - -	18 42 34 17 11 14 22 8 14		12 35 15 15 11 14 12		5.9 6.3 5.3 5.5 5.4 5.6 8.2 5.8	19700 18600 18700 12900 13400 14300 14000 21700 18300		7 12 81 7 3 15 5 16 13 9	- - - - -	4.3 4.5 4.3 5.0 4.4 3.4 4.8 3.8 4.2	86 89 158 81 123 87 154 147				3 9 22 7 2 5 - 4 2 4	33727236	- 26 - 1 1
403 405# 406 408 410 411 # 412 413	152 54 17 149 69 125 89 59 56 84			20 41 6 28 33 40 29 31 38 37	67 67 62 33 26	68 16 58 21 33 29 17 19 25	 	35 12 4 52 21 33 29 16 18 24	12	18 8 34 18 29 25 11 13 19		5.8 5.8 6.1 5.8 5.7 5.7	20700 21300 14700 17800 24100 20100 19500 19500 21300		45 7 21 2 3 3 5 4 6	1 	4.0 5.0 3.0 4.8 5.2 5.7	157 113 107 123 143 139		- - - - - - - - - - - - - - - - - - -	-2	12 2 9 - 2 1	2 1 3 2 2 1 2 1	- - - - - - - - -
414 415 501 503 503 505 505 508	44 62 50 86 88 256 86 197 19 35	3		32 36 30 36 27 18 21 21 21 26 26	2 2 4 2 1 3 1 2 5 14	13 20 17 36 38 126 48 93 8 14		12 20 17 35 28 54 14 42 1 5		12 16 13 6 16 19 12 1 1		5.8 6.0 5.6 5.2 5.1 5.5 5.1	19700 18400 18400 16700 17200 18900 		1 3 4 22 17 99 39 75 6 13		4.5 4.2 4.1 3.9 4.1 4.2 4.1	105 110 85 78 80 86 78			- 1 1 1 1 1 2 -	1 2 3 4 29 7 19 1 2	1 4 15 2	- - 2 1 7 4 4 - -
509 510 511 515 516 517 518 519 520	33 146 14 35 151 36 41 6 40 25			30 36 36 36 27 67 50 56	3 1 9 8 3 15 - 8 4	14 58 8 13 53 10 12 2 10 12		3 20 6 9 42 10 12 	-	- 12 4 38 10 12 9 6		7.6 8.1 9.2	14300 44600 38000 53100 53100 53600 32100		14 45 7 9 13 - 1	- - - - - -	4.1 4.2 2.6 3.8 4.1 -	76 79 54 82 79 - -		- - - - - -	- - - - -	3 13 2 3 8 - - - 1	4 9 - 5 1 - 2 1	1 1 - - - - -
10	4291 92 59 62 48 48 40 44 104 157 6 104 144 57 104 45 71 22 8 33 50 126 53 29 24 44 45 71 122 8 00 125 53 29 24 44 45 120 120 53 50 54 56 59 59 59 59 59 59 59 59 59 59 59 59 59	777 10 - 4 6 93 100 100 100 100 100 99 98 94 100 100 100 99 94 100 99 94 100 99 94 100 99 94 100 99 94 100 99 94 100 99 94 100 99 94 100 99 94 100 99 94 100 100 99 97 98 94 100 100 99 97 97 97 97 97 97 97 97 97) 	41 48 44 43 33 50 53 20 47 44 48 39 30 55 44 44 41 18 50 27 85 27 85 27 85 27 85 27 85 27 85 27 85 20 8 20 8	5 2 5 - - - - - - - - - - - - - - - - -	1370 30 19 18 20 9 15 13 20 9 15 13 20 9 15 13 20 9 15 13 20 9 15 13 20 9 15 13 20 19 18 20 9 15 13 20 19 18 20 19 18 20 9 15 13 20 19 18 20 19 18 20 9 15 13 20 19 18 20 19 18 20 9 15 13 20 19 18 20 19 18 20 9 15 13 20 18 20 19 18 20 19 18 20 19 18 20 19 13 20 19 13 20 10 20 20 10 20 20 20 20 20 20 20 20 20 2	65. 2 2 2 	964 5 1 1 		624 25 18 18 23 18 18 18 18 18 11 1 4 1 6 6 8 15 21 7 8 8 6 6 7 18 10 5 6 4 14 20 20 8 11 8 12 5 18 18 20 18 18 20 18 18 20 18 18 20 18 18 20 18 18 20 18 18 20 18 18 20 18 18 20 18 18 20 18 18 20 18 18 20 18 18 20 19 19 19 19 19 19 19 19 19 19 19 19 19	22	6.8 6.3 5.9 6.4 5.2 6.6 6.7 5.3 5.3 4.9 4.9 4.7 5.2	12600 11200 10400 9800 100000 100000 100000 100000 1000000 100000000	74 4 6 100 100 100 100 100 100 100 100 100	607 3 1 	28 - - 1 2 - 4 1 3 3 - 1 1 - 1 1 1 - 	4.2 	70 70 85 85 861 74 70 85 861 74 70 70 70 70 85 85 861 74 70 70 85 85 861 74 70 85 85 85 85 85 85 85 85 85 85	78 	19432222	180 3 2 2 2 2 2 2 2 2 2 2 2 2 2 2 2 2 2 2	145 4 2 3 2 1 1 2 2 6 2 5 2 9 7 1 2 3 1 2 3 2 9 7 1 2 3 2 9 7 1 2 3 2 9 7 1 2 3 2 9 7 1 2 3 2 9 7 1 2 3 2 9 7 1 9 7 7 1 9 7 9 7	268 62 23 72 45695599276 33398331 4 477767342 	52

(ent of tol				tory hous r-round h										ed housir				<u></u>	<u></u>		
Blocks				42.				Units	in			Owner					Renter			per	or more sons room		<u> </u>	
Within Census Tracts	Total popu- la- tion	Ne- gro	in group quar- ters	Un- der 18 yeors	62 years and over	Total	Lack- ing some or all plumb- ing facili- ties	One- unit struc- tures	Struc- tures of 10 or more units	Total	Lack- ing some or all plumb- ing facili- ties	Aver- oge num- ber of rooms	Aver- age value (dol- lors)	Per- cent Negro	Total	Lack- ing some or all plumb- ing facili- ties	Aver- age num- ber of rooms	Aver- age con- tract rent (dol- iars)	Per- cent Negro	Total	With all plumb- ing facili- ties	One- person house- holds	With female head of family	With room- ers, board- ers, or lodg- ers
310 311 313 314 315 316# 317 901 902	34 20 132 102 174 11 48 27 1098 136	100 100 100 100 99 100 100 100 55 4		41 30 46 41 39 27 33 63 38 37	6 - 4 5 5 - 4 - 9 1	8 7 33 30 53 3 19 8 377 49	1 - 2 5 10 2 13 13	8 7 32 27 36 15 8 294 13		5 2 16 12 21 7 2 152 20	1 2 4 1 5	6.1 5.7	12000 11100 14300 11300 19100 12300	100 100 100 100 100 70 5	3 5 17 13 26 10 3 177 25	- - 3 1 4	4.2 4.5 4.8 3.5 3.8 4.2 3.9	65 63 66 73 75 96	100 100 100 100 100 42 -	2 11 6 12 1 3 34 4	2 10 6 9 1 2 32 4	1 6 2 4 3 1 37 4	3 20 5 8 2 3 53 3	- 1 2 2 - 9 2
11 101 102 103 104 105 106 107 108 109	4699 269 190 64 91 124 73 48 46 72	93 96 97 8 	15	40 50 52 52 48 45 48 52 56	3 1 - - 2 - 4 2 -	1261 73 56 15 27 34 25 13 17 20	23 - - - - - -	1118 73 55 15 27 31 8 13 16 20		725 60 46 9 18 26 1 9 8 12	8 1 - - - - - - - - - - - -	6.7 6.7 5.8 5.3 5.2 5.7 5.4 5.4	18700 23700 23300 16800 16900 15000 17300 15400	92 97 98 - - 100 100 100	319 3 2 6 7 8 21 1 2 2	9 1 	4.5 5.2 5.6 5.3 4.0	78 159 131 133 70	92 17 100 	148 3 2 3 3 3 2 3 3 2 3 4	145 3 2 3 3 3 3 3 3 3 3 4	103 1 3 - - 4 - 1	208 7 6 - 5 4 6 2 1 3	26 1 - - - -
110 111 112 113 114 115 116 117 118 119	37 44 53 44 47 18 1 27 42	100 100 100 98 100 100 98		57 52 51 55 33 26 48	- - - - - - - - - - - - - - - - - - -	8 13 12 10 11 8 2 4 14 10	1	8 9 12 8 11 5 10 8	- - - - - - - - - - -	7 7 9 3 8 4 1 2	1 	6.5 	16200 14200 23500 19400	100 100 100 100 	1 2 4 1 3 5 7	···· ···· ···· ···	 4.0 4.3		 100 86	2 4 2 3 1 - 4 1	1 4 2 3 1 - 4 1	- - - - - - - - - - - - - - - - - - -	2342-2	
120 121 122 123 124 126 127 128 129 201 #	39 47 25 34 21 68 92 81 576 96	100 100 100 100 100 100 100 100 100 99	33	62 47 36 38 33 54 57 56 45 40	3 9 4 12 - 2 1 3 3 3 3	9 16 11 14 7 24 21 22 204 30	- - - 2 - 3 -	6 12 11 13 4 17 21 157 29		5 6 3 5 1 3 8 16 97 23		5.8 5.0 5.9 5.9 6.3	10800 14700 6800 17700 19400 21900	100 100 100 100 100 100 100	2 5 4 17 11 2 51 5		4.6 4.1 4.5 4.6 5.2	57 59 80 78 79	100 100 100 100 100	4 4 3 5 7 4 22 1	4 4 1 3 - 5 7 4 20 1	1 3 - 1 5 3 1 3 2	5 1 3 8 6 4 3 3	- - - - - - - - - - - - - - - - - - -
202 203 204 205 206 207# 208 209 210 211	98 79 84 75 60 132 244 8 49 94	100 99 100 88 100 97 100 100 100 99		46 43 49 45 45 45 45 40 40	4 6 7 - 7 3 - 9	31 26 22 16 42 86 2 13 30	- - - 1 1	31 26 22 15 41 71 30		22 20 20 17 14 28 47 10 25		6.4 6.2 5.8 5.5 5.7 5.4	24900 21700 21400 18600 19800 18300 17300 18200 14800	100 100 88 100 96 100 100 96	3 2 1 4 10 26 2 4	···· ··· ī	4.9 4.3	83 77	· · · · · · · 100 100 · · ·	1 3 2 4 8 2 2	1 3 1 2 1 4 8 2 2	1 2 2 3 7 2 3	2 6 3 4 2 8 22 4	1 2 2 - 7 1
212 213# 214 217 218 219 212 220 221 225	119 187 44 9 27 78 218 4 721	99 100 100 100 100 100 100		4) 39 23 33 33 49 47 2	7 4 9 - 4 4 	33 61 16 1 9 20 86 1 10	- - - - - - - - - - - -	33 61 16 7 14 77 		26 51 14 7 24 		5.7 6.0 5.3	15100 17800 20500 15600 12600 	100 100 100 100 100 	7 9 1 7 13 36 10	ī ī 3	5.0 5.1 4.6 3.9 4.2 4.0	83 74 68 66 57	86 100 100 100 100 90	7 4 - 5 13	7 4 - 5 13 -	5 9 2 - 5 7 5 7	9 7 2 16 16	5 4 1 - - - -
12 101 102 103 104 105 104 105 106 107 108 109 109 109 109	5358 81 127 51 172 50 18 54 42 34	9	8	33 40 39 44 38 67 44 41 27	9 5 5 2 5 4 7 12	1666 25 39 16 47 14 3 16 12 13	44	1473 24 30 16 45 14 16 11 13	+	1018 22 27 16 29 10 10 8 8	18	6.0 5.0 5.2 5.5 5.5 5.3 5.0	13800 20700 16000 15700 13300 15000 11000 11300 10300	7	547 2 12 	17 	4.5 3.8 4.4 5.6 5.0	85 77 89 88 73	6 	109 2 1 6 1 1 2	107 2 2 1 6 1 1 2 1 2	180 1 7 3 4 2 - 3	176 1 4 7 5 1 , 3 3	32
110 111 # 112 113 114 115 116 116 117 118 119	23 38 12 37 33 28 32 33 23 226	4		48 24 32 21 14 19 21 35 37	8 25 9 21 6 18 22 4	6 17 72 12 14 13 11 13 73	- - - - - - - - - - - - - - - - - - -	6 14 5 10 11 13 4 13 72		3 7 5 8 10 9 4 12 4 50		5.2 4.9 5.6 6.0 5.8	12300 13300 12400 13100 14100 14200		3 10 2 4 3 7 1 3 17		4.3 3.9 5.1	91 82 89		1 1 - - 3		- 4 3 1 3 - 7 3 2 3	- 2 2 2	
120 121 122 123 124 125 126 127 120	49 32 50 68 64 20 73 195 128	94 96 34 	-	41 19 32 35 39 15 41 35 39	19 26 4 5 10 8 6 5	16 13 17 23 18 9 25 63 42		16 30 16 20 17 9 23 59 42		12 8 14 11 10 7 16 38 30	3	6.5 5.2 5.8 5.5 5.4 5.5 5.3	13300 19800 9100 12400 12300 12300 10300 10800 10800	88 100 55 - - - -	3 4 3 11 8 1 6 21 10		4.9 4.4 5.7 4.6 4.8	82 65 77 77 85		2 - 2 1 2 - 2 7 3	2 1 1 2 2 2 7 3	1 4 2 3 4 5	- 4 3 4 5 1 2 3 6	

	(Data e		ent of to			r		sing units		inimum	base for a	lerived ti	gures (p	ercent, d	iverage,		meaning d housing		ols, see					<u> </u>
_, ,								Units	in -			Owner					Renter	<u></u>		per	r more sons room			
Blocks Within Census Tracts	Total popu- la- tion	Ne- gro	in group quor- ters	Un- der 18 years	62 years and over	Total	Lack- ing some or all plumb- ing facili- ties	One- unit struc- tures	Struc- tures of 10 or more units	Total	Lack- ing some or all plumb- ing focili- ties	Aver- age num- ber of rooms	Aver- age value (dol- lors)	Per- cent Negro	Total	Lack- ing some or all plumb- ing facili- ties	Aver- oge num- ber of rooms	Aver- age con- tract rent (dol- lars)	Per- cent Negro	Total	With all plumb- ing facili- ties	One- person house- holds	With female head of family	With room- ers, board- ers, or lodg- ers
202 203 204 205 206 207 208 209 210 211	62 29 55 15 72 70 23 25 61 515	- - - 8 17 - - - 17		31 35 35 40 17 12 34 38	7 7 20 10 7 35 16 2 5	25 8 16 7 25 22 12 11 24 173		25 7 16 24 22 12 11 24 163		14 3 13 16 11 10 6 13 99		5.1 5.3 5.5 5.3 5.3 5.3 5.1 5.2	12100 14500 9900 8500 9600 10300 10900		9 5 2 4 6 10 1 5 8 58		4.8 4.8 4.7 5.7 5.2 5.6 4.4	83 81 96 86 84 75	- - 17 - 26	- - - - 16	22	3 - 3 - 2 5 3 20	2 5 4 3 1 1 20	12
212# 213 214 215 217 # 218 # 219 220 221	59 18 130 28 44 80 33 29 79	- 8 7 9 14 3 7 11		39 11 25 41 14 41 48 36 31 42	3 11 5 1 4 11 - 9 7 4	20 7 44 22 17 10 21 13 11 31		17 7 33 15 12 10 18 13 11 31		11 5 26 13 5 4 10 8 7 16		5.4 6.0 5.8 4.9 5.0 4.8 4.8 4.8 4.7 5.0	11800 14300 14200 12600 11000 11500 8400 12800		7 2 15 7 9 6 10 4 3 10		5.3 4.2 4.6 3.4 4.7 4.4 4.4	87 64 98 75 62 71 	13 14 17	1 - 2 2 - 3 6 1 1 3	1 - 2 2 - 3 6 1 1 3	3 - 1 3 1 1 4 2 8	3 - 3 2 1 2 3 1 1 4	
222 223 224 225 226 228 229 220 221 223 224 225 226 228 230 231	100 38 127 2 69 16 427 79 73 40	4 18 7 1 10 -		40 40 32 25 29 49 37 40	3 3 7 15 25 11 1 - -	29 11 53 24 7 144 19 25 12		29 11 44 91 17 20 12		26 6 24 11 5 76 11 13 9		5.2 5.0 5.1 5.4 5.5 5.5 5.2 5.1	13100 13800 12900 15800 17800 16800 18100 17200 17100	8 29 9 	3 5 20 11 60 7 11 3	2 	5.0 4.1 4.3 4.2 4.4 4.2 	99 86 79 103 114 	10 	2 1 1 - 6 4 2 -	21111042	1 5 1 10 2 -	3 3 1 2 16 2 -	1 1 - 2 4 - 1 -
232# 901 902 903 904 905	161 451 39 394 69	29 - 32 -	- 96	32 38 16 2 32	11 6 5 34 12	60 143 1 6 4 24	1 - 	4] 13] 6 		40 94 4 14	1 	5.6 5.6 6.0	23600 15600 19000	33 	17 45 2 10		2.8 4.3 5.6	71 83 99		3 8 - 	2 8 - 	9 18 - 3	7 20 1 3	ī i
13 101	2895 6 24 29 43 20 216 37 50 115	93 100 83 90 81 100 100 100 86 98	1	39 50 29 35 44 40 35 34 59	10 	903 1 9 7 13 7 7 9 11 18 27	154 8 4 10 1 12 1 1	807 8 5 13 7 60 11 16 11		393 6 6 7 21 11 5 -	57 , 3 5 1 	5.2 4.1 4.7 5.7 4.3 5.5 5.7 4.6	10400 5300 9200 9600 9900 10400 7700 7200	89 83 83 100 100 100 60	435 1 6 48 12 26	82 4 10 - 1	4.2 3.8 3.9 5.1 4.1	53 43 54 48 52	92 100 100 92 96	172 	137 - 1 2 10 1 1 9	155 	219 5 1 2 3 18 1 5 10	56 1 1 - - 1
110 112 113 115 116 117 120 201	50 129 49 48 40 22 19 59 25 43	100 100 96 100 100 100 58 64 100 100		60 50 67 35 43 32 37 14 24 35	2 3 - 8 8 9 11 32 8 16	10 32 8 14 12 5 29 7 11	2 5 - 4 - 2	10 32 7 11 12 12 4 29 7 10	11111111	5 23 7 8 3 2 4 10 1 4	2	4.6 4.7 4.3 5.8 	1 4000 9600 7300 8000 12900 	100 100 100 100 100 100 100	5 5 8 5 1 15 6 7	2 1 	4.2 4.2 3.6 4.5 3.6 4.7 6.0 4.4	55 51 61 62 39 55 	100 100 100 100 100 100 100 100	4 10 5 4 1 2 - 1 2	3 8 5 4 1 2 - 1 1	1 3 1 1 1 7 8 1 1	3 5 4 1 3 8 2 4	
203 206 # 208 209 210 211 212 213	38 31 66 62 79 42 22 29 6 70	92 100 100 87 96 100 100 97 100 99	- 8 36 28	34 26 24 32 26 41 31 	21 23 17 15 17 17 14 17 67 16	16 14 25 25 25 18 7 10 5 26	3 	10 13 21 22 25 17 7 6 5 26		5 7 9 5 11 7 1 3 15		5.4 5.6 5.6 6.0 6.3 4.9	12000 10000 12400 17800 10800 11800 	80 100 100 100 91 100 100	9 5 11 15 13 10 4 7 - 10	2 1 3 - 3 - - 4	4.3 4.2 3.9 4.1 4.3 3.7 4.3 3.7 3.9	49 55 52 50 52 43 55 43	100 100 100 92 100 86 100	1 3 6 3 2 1 2 3	1 2 6 3 2 1 2	4 4 5 5 6 1 3	6 5 4 5 7 1 - 3 4	2 1 3 1 1 - 1 2
214 215 218 219 220 221 222 301 # 302	8 276 19 4 62 31 140 2 45 51	98 100 118 97 100 96 100		50 37 47 32 43 42 26	9 - 11 13 10 18 18	2 88 6 1 22 10 41 4 15 17	 3 1 1 26 2 3	81 6 15 40 15 15 17		55 1 11 4 18 6 7	···· 3 ···· - 11 ··· 1	5.1 4.9 4.7 5.9	9600 13400 9100 7000 9800	98 18 100 100	29 5 10 5 19 6 10	1 1 11 2	4.3 4.0 4.1 4.6 4.4 4.2 4.0 3.9	57 61 49 42 39 45 40	93 100 20 100 100 100 67 100	13 1 1 2 11 6 2	13 1 2 5 5	11 2 2 8 4 3	24 - - 15 - 7	5 - 1 2 2 1 2
303 304 306 306 # 310 312 # 313 314 315 90	36 32 10 42 88 2 5 37 191 16 34 45 33	94 100 20 100 98 100 100 75 100 88 96 100		25 34 20 45 36 20 38 47 50 29 22 36	28 6 30 5 14 20 11 7 - 12 18 9	14 8 4 12 30 1 1 8 42 2 9 17	5 1 9 1 1 2	14 8 29 7 41 7 17		7 6 8 1 23 1 9 3	1 2 1 	5.9 5.2 6.4 5.1 	11700 10000 21400 9200 13500 	86 100 100 52 89	7 22 22 7 18 8 8 8	4 7 1 1 2	3.9 4.0 4.1 5.0 4.6 4.5 4.9 3.5	40 53 58 58 60 63 56 58 54	100 100 91 100 94 	3 2 13 2 2	1 3 13 2 13 2 1	1 10 5	4 13 4 7 6 2 3	22 2 1 23 1

1	(Data exc		nt of tot		T			ng units. Dusing un			ase for a	erived n	Jules (pr		ivelage,		meaning d housin							
	-							Units				Ówner					Renter			per	or more sons			
Blocks Within Census Tracts	Total popu- la- tion	Ne- gro	la group quar- ters	Un- der 18 years	62 years and over	Total	Lack- ing some or all plumb- ing facili- ties	One- unit struc- tures	Struc- tures of 10 or more units	Total	Lack- ing some or all plumb- ing facili-	Aver- age num- ber af rooms	Aver- age value (dol- lars)	Per- cent Negro	Total	Lock- ing some or all plumb- ing facili- ties	Aver- age num- ber of rooms	Aver- age con- troct rent (dol- lars)	Per- cent Negro	per Total	With all plumb- ing facili- ties	One- person house- holds	With female head of family	With raom- ers, board- ers, or lodg- ers
9 02#	217	100	-	55	3	54	24	51	-	28	12	4.3	6400	100	20	11	3.5	42	100	23	11	5	11	-
14 103# 104# 106 107 108 112 113	2825 140 158 192 25 91 11 22 49 91	22 30 17 51 20 		39 46 40 45 52 35 64 36 31 41	8 11 7 5 8 11 9 14 10 2	896 38 51 51 6 34 2 8 24 26	269 12 12 16 6 8 6 13 15	822 35 45 42 6 28 8 22 24		460 26 27 27 3 12 3 10 14	101 6 3 6 1 3 6	5.2 5.2 5.0 5.2 4.8 4.8 4.6	10000 9500 9800 10300 7100 6400 5300	21 39 7 37 	327 9 16 17 3 17 5 8 10	97 4 5 3 3 5 4 7	4.6 4.8 5.1 4.2 6.0 3.9 4.0	48 52 53 49 57 25 35 42	15 22 31 29 - - - -	150 10 8 10 3 6 1 2 8 2	87 6 4 5 - 6 1 1 4	97 2 2 2 2 7 4 4	111 5 4 5 - 3 1 3 3	12
115 118 119 120 121 122 123 124 201 202	28 25 89 44 56 28 156 204 505 20	- - - 13 61 100		21 44 34 30 43 36 39 35 40 45	11 8 14 5 4 5 8 8 10	15 9 28 14 17 7 48 69 146 6	14 3 - 2 - 2 - 15 77 4	15 9 25 14 14 7 46 67 135 4		6 2 9 6 10 6 33 47 74 4	5 - 1 3 38 	4.0 4.8 6.0 5.3 5.5 5.3 5.8 4.9	4000 12900 10800 14800 17300 11500 17500 6400	- - - 4 72	3 7 16 8 6 1 13 11 56 1	2 1 1 5 25	5.1 5.2 5.4 4.5 5.3 4.4	41 51 41 63 53 	- - - 27 38	2 6 - 1 7 6 37 1	- 5 - 1 7 3 13 -	2 3 1 10 3 21 - 7	3 2 3 3 - 6 7 21 1	- - - 5 -
203 204 205 206 207 208 209 210 211 212	32 29 13 13 16 17 29 3 38 19	94 24 62 - - - - - -		28 41 31 15 38 47 52 26 32	22 17 15 39 6 12 3 16	15 6 5 6 9 2 15 5	13 2 - 1 7 7 -	15 6 5 6 9 5		9 6 2 4 1 3 3 3 3	7 2 	4.4 6.0 	6400 7500 	89 17 	4 3 2 4 2 4 10 2		 4.7	 49	-	31 - 14	3 1 - 1 1 	2 1 1 1 1	22 23 12 3 1	
213 2154 216 221 221 222 223 224 #	9 117 107 260 39 18 79 53	- 37 1 - - 9		56 40 39 46 28 35 53	11 6 14 - - 5 6	2 35 34 83 10 6 39 14	8 11 8 - - 2 -	33 33 74 10 6 31 13		21 20 33 10 6 8 7	3 6 1 - -	4.8 5.4 5.4 5.6 5.3 5.6 5.9	8000 13000 10800 11500 10000 18700 8000	25 	10 10 42 - 17 6	1 3 6 - -	4.1 3.6 4.3 - 4.6 4.8	43 45 53 - 50 67	- 20 2 - - 17	7 2 15 1 2 3	4 2 11 1 - 2 3	2 4 6 - 2 2	2 4 15 - 4 -	- - 4 - - -
15 101 102 106 107 108 109 109 110 111 901 902 903	5 113 49	20	_	42 50 42 22 42 50 38 50 20 41 41 48	3 20 8 5 1 - 5 2 2	151 2 3 4 32 6 32 5 2 37 37 16 12	11 1 6 	132 27 5 23 5 36 16 11		90 21 6 30 3 12 8 5	3 - - 1 2	5.0 4.9 4.7 5.0 4.7 4.7 4.9 5.2	14000 13700 15000 16100 8800 16000	4	43 4 - 2 1 20 7 4	4 1 	4.3 4.4 4.4	71 	9	20 1 2 2 6 3 3	18 1 2 2 5 3 2	9 2 3 1 2 -	18 4 - 3 8 2	
16 101 102 103 104 110 111 112 113 115 116 117 118 119 120	28 130 113 50 12 12 37 7 49 112 17 53			46 29 47 44 50 14 43 43 47 43 53 38	8	31 14 2 3 17 2 17 29 4 17	3 1 	148 8 31 6 13 13 27 	- 	5 31 30 6 14 8 23 13	1 	4.9 4.0 5.1 5.4 4.8 3.8 4.4 4.9 	13300 14900 16600 9300 8900 10400			2	4.3 4.4 4.3 4.2 	81 111 64		20 2 - 1 4 2 8 2 	19 2 1 4 2 8 1 	15 2 1 5 2 3 1	8 2 - - 2 2 	1
121 122 101 102 103 104 105 106 106 107 108 109	- 15 - 5564 - 88 - 36 - 59 - 51 - 341 - 274 - 31 - 274		· · ·	- 47 - 50 - 31 - 34 - 47 - 47 - 45 - 52 - 33 - 32	7 2 2 2 6 - - 1 3 3 4 5	4 1593 21 14 19 12 91 74 74 7 8 20		1464 21 14 19 11 90 66 7 7 14		1115 19 12 18 11	8 3 1	5.4 5.2 5.6 5.3	16500 13900 14800 8800		363 2 1 1 1 18 18	9 6 	4.7 4.8 4.8 4.8 	97 94 84 79 68	2	168 3 	165 3 1 2 9 6 1 7 2	63 	156 3 1 2 - 4 6 - 2 4	36
110 111 112 113 114 201 202	- 15 - 16 - 8 - 12 - 12	4	- · 5 ·		7 5 8 5 6 2 3	51 28 52 22 34 73	22	25 45 20 15	-	20 26 15 30 16 19 45		4.9 5.8 5.0 4.7 4.7 4.7	9700 12200 11100 8300 10500 11600	-	21 11 21 5	- - -	4.3 4.0 4.2 4.0 4.3 4.3 4.3	67 86 95	7	2 7 6 9 8 2	5 2 7 6 9 8 2 8		4 2 7 2 6 8 2 N.C	1 2 1 2 4

	(Dato e)							ousing units		nimurn b	ase for d	erived tig	jures (pe	rcent, a	veruge, e		neaning a d housing]
		Perc	ent of to					Units				Owner					Renter			1.01 or pers	ons			
Blocks Within Census Tracts	Tatal popu- la- tion	Ne- gro	in group quar- ters	Un- der 18 yeors	62 years and aver	Total	Lack- ing some or all plumb- ing facili- ties	One- unit struc- tures	Struc- tures of 10 or more units	Total	Lack- ing some or all plumb- ing facili- ties	Aver- age num- ber of rooms	Aver- age value (dol- lars)	Per- cent Negro	Total	Lack- ing some or all plumb- ing facili- ties	Aver- age num- ber of rooms	Aver- age con- tract rent (dol- lars)	Per- cent Negro	per r Total	With all plumb- ing facili- ties	One- person house- holds	With female head of fomily	With room- ers, board- ers, or ladg- ers
203 205 206 208 209 210 211 212	49 292 9 18 23 53 50 52 59 103			33 46 22 28 57 45 42 46 44 52	2 3 	20 80 4 15 12 14 13 28	- - 1	9 79 13 12 14 13 26		7 61 9 7 12 9 22	- 	5.0 5.4 5.0 5.4 5.4 5.4 5.1 5.6	15300 12100 12000 11900 12400 14600		9 13 4 4 1 4 4		4.1 5.2 	103 104 		2 10 2 2 1 3 3	2 10 2 1 3 3 2 2	1 - - 2	13 1 2 1 5	1 4 7 1 - 1
214 215 216 301 303# 303# 305 306	59 112 97 87 80 68 62 94 118 56			41 50 38 44 38 43 37 40 51 38	2 1 3 1 - - 1 -	17 30 28 24 20 18 27 29 18		17 30 28 26 24 20 18 27 29 18		13 27 22 20 18 14 9 21 23 15		5.4 5.6 5.2 5.5 5.1 5.4 5.3 5.4 5.3 5.3	15900 18800 16300 17100 17200 15000 17600 17600 16700 17100		3 2 5 4 4 5 9 5 5 2 2	···· ··· ··· ···	5.0 5.4 5.3 5.0 5.4 	133 122 120 125		2 1 3 1 2 2 5 2	2 1 3 1 2 2 2 5 2		5 1 1 1 2 4 - 1	- - - 1 1 1
307 308 310 311 313 313 314 316 # 901	35 612 74 91 67 38 91 243 131 67	11 		46 52 55 39 49 42 46 50 45 48 37	- - 2 - 3 3 3 3 6 5	10 154 16 30 16 10 25 62 38 17 34		10 154 16 29 10 25 62 38 17 30		7 114 12 13 10 20 44 31 12 25		6.1 6.7 6.1 6.2 5.7 6.0 6.7 6.0 5.8 5.2	18800 25700 22000 22600 21000 20900 21500 18800 18300 9100 14600		28 4 6 2 - 2 11 4 5 8 15		5.3 6.2 6.2 5.6 4.0 4.3	121 129 150 103 59 94		17 2 - 2 - 1 2 2 3 3 4	17 2 - 2 - 1 2 2 3 - 3 4 11		22 1 3 2 1 - 6 4 6 3 12	6
902 <i>#</i> 903 18 102	254 165 3087 827 78	- 22	- - 2 8 	47 45 41 38 40	2 1 5 10 3	86 53 916 232 24	- - 2 1 -	84 53 858 210 24	42	58 41 639 147 21	- - 1 -	5.1 5.0 5.5 5.6 5.7 5.6	17100 17200 17200 19200 16100	- 1 1	4 223 68 3 7	 1 	4.8 4.9 5.3	107 105 124	- 2 2 -	68 28 3	7 67 28 3	14	4 92 25 4 2	6 2 -
105 106 107 108# 109 109 110	95 106 153 97 130 160 124	2		42 39 39 42 44 46 52	5 - 5 2 2 3 2 3 2	26 31 47 29 32 41 32		26 31 47 29 32 41 32		19 29 46 22 29 34 23		5.6 5.4 5.8 6.0 5.6 5.4	17500 18100 21500 19900 20300 16200		2 	 	5.8 5.5 5.7	 151		1 2 1 4 1 4	1 2 1 4 1 4	4 1 - 1	2 3 2 3 4 4	1
112 115 116 117 118 119 120 121 122 201	111 13 29 12 15 32 27 20 12 23	35	-	45 31 41 25 27 44 44 35 33 35	- 10 20 7 5 9	35 5 7 5 6 9 7 6 5 8		33 5 7 5 6 9 7 5 4 8		25 4 4 3 5 1 1 7		5.4 5.8 4.6			- 3			102 103					2	-
202 203 205 206 207 208 209 210 211	35 52 238 22 19 26 25 15			51 35 41 27 21 46 24 47 40 38	2 3 5 5 4 8 	11 23 72 10 8 7 9 5 6		9 18 62 7 7 7 6 5 5 4		4 42 3 6 5 3 4 3		5.3 5.2 5.7 6.6	9800 11300	- - - - - - - - - - - - - - - - - - -	- 6 - 14 - 29 - 2 - 1 - 3 - 1 - 3 - 1 - 2 - 2	1 	3.6	80 103				3 7 1 1 1 - 1 1 	277	
213 214 215 216 217 218 219 220 221	3 10 28 33 111 184 58 89			41 39 43	10 4 5 1 2 2	1 9 13 36 55 19 23 12	· · · · 	9 8 36 55 19 23 12	-			6.0 5.3 5.2 5.5	16900 18200 15500 16000 15200 16300				- 5.2	2 116	- - - - -					1 - - 7 - 7 1 4 - 2 - 2 -
19 101 102 103 104 105 106 107 108 109	28: 32 27 27 27 27 27 27 27 27 27 27 27 27 27	5 7 7 7 7		- 34 - 48 - 53 - 56 - 51 - 52	2 - 2	86 12 16 28 21 11 9 25		85 11 16 28 21 11		62 8 6 21 17 8		5.5 5.4 5.5 5.5 5.5 5.5 5.5 5.5 5.5	5 1790(6 1670(5 1920(5 1990(5 1960(5 1960(7 1920(2 1130(5 1450(5 1		- - - 5 - 2	2 · · · · · · · · · · · · · · · · · · ·	- · · · · · · · · · · · · · · · · · · ·) - - - -	-	5 1 - 2 2 1 2 5	6 1 1 2 2 2 1 2 6	2 	$\begin{array}{cccccccccccccccccccccccccccccccccccc$
111# 112 113 114# 115	- 279 - 114 - 33	2 4 5 3	2 -	- 49 - 49	1	96	-	- 80 - 31 - 90 - 11 - 2	- 5 - 3 -	- 64 - 21 - 63 - 12 - 15		- 5.9 - 6.0 - 5.0 - 5.0 - 6.	0 1860 6 1870 8 1670	0 0 0	- 1	6 9	4, - 5. - 5. - 5.	0 12 6 13 4 12	3 6 5	-	5 3 9 1 1	3 9 1	2 1	3 - 5 1 3 1 3 -

[Data exclude vacant seasonal and vacant migratory housing units. For minimum base for derived figures (percent, average, etc.) and meaning of symbols, see text}

			ent of tot					iousing u					gores (p		sverage,	etc.) and Occupie	d housin		0013, 581				<u></u>	
Blocks								Units	in~			Owner					Renter			per	or more sons room			
Within Census Tracts	Total popu- la- tion	Ne- gro	in group quar- ters	Un- der 18 years	62 years and over	Total	Lack- ing some or all plumb- ing focili- ties	One- unit struc- tures	Struc- tures of 10 or more units	Total	Lack- ing some or all plumb- ing facili- ties	Aver- oge num- ber of rooms	Aver- age value (dol- fars)	Per- cent Negro	Total	Lock- ing some or oll plumb- ing facili- ties	Aver- age num- ber of rooms	Aver- age con- tract rent (dol- lors)	Per- cent Negro	Totel	With all plumb- ing facili- ties	One- person house- holds	With female head of family	With room- ers, board- ers, or lodg- ers
116 117 118 119 120 121 123 124 120 201 202	113 62 67 43 87 115 209 110 111 127			52 48 54 40 54 55 51 46 48	1 2 3 5 3 - 1 - 2 2	30 15 15 28 32 57 32 28 33		30 15 15 28 32 57 32 28 33	1 1 1 1 1 1 1 1	23 10 13 12 19 19 37 21 19 25		5.3 5.5 6.2 5.6 5.8 5.3 5.6 5.2 5.8 5.5	20100 19600 22100 17200 16200 16200 18400 15800 17800 16100	- - 8 - 3 + -	5 4 2 3 7 9 12 6 9 8		5.4 5.1 5.3 5.5 5.6 5.8	130 128 144 127 123 124 124		2 - - - - - - - - - - - - - - - - - - -	22 - - - - - - - - - - - - - - - - - -	1 - - 2 2	3 - 2 3 4 5 7 2 3 6	
203 204 205 206 208 209 210 211 212	103 97 119 47 103 200 43 95 77 126			52 59 56 47 51 50 42 46 57 48	- - 2 1 1 - 3 3 1	25 22 30 14 30 52 12 24 18 34		25 22 30 14 30 52 12 23 18 34		19 20 19 8 23 41 11 20 13 27		5.5 5.5 6.0 5.5 5.7 5.8 5.4 5.4 5.4 5.5 5.6	16700 16900 18200 17000 17900 16700 16700 16700 15900 16700		5 1 9 6 4 9 1 3 4 6		5.8 5.9 5.8 5.4 5.2	125 128 131 143 123		3 3 1 - 1 3 - 4 1 3	3 3 1 - 1 3 - 4 1 3		4 7 2 5 6 - 5 3 5	- - - - - 1 1 -
213 214 215 216 217 218 220 221 222	46 101 70 61 91 59 86 82 95 152			44 51 43 46 59 52 52 42 55	- 1 2 - 1 - 7 1	16 27 16 20 27 13 23 19 31 39		16 27 16 20 27 13 23 19 31 39		8 37 11 14 18 8 16 13 21 32		5.5	19100 15500 14500 15800 14400 14700 14100 14500 14500 14500		5855655676		5.4 5.8 5.6 5.7 5.4 5.7 5.7 5.6 5.3	125 114 112 107 108 100 117 112 97 110		131 122332	1 3 1 - 2 3 3 2	1 1 1 - 2 2	2 3 4 8 2 5 2 8 1	
223 224 301 302 303 304 305 306 306 307 308	174 138 70 117 44 90 131 108 4 39	8 - - - 1 		48 54 59 42 41 51 44 51 	3 1 - 4 5 - 4 - 5	45 38 21 34 16 20 34 27 1 12	3	45 38 21 34 16 20 34 27 		31 28 14 22 12 16 23 18 9	3	5.5 5.0 5.2 5.3 4.9 5.3 5.2	13200 14400 13200 14100 13300 13300 14200 14200 14900 	7 	10 7 3 8 2 4 10 9 		5.1 5.4 5.1 5.2 5.2 5.4	107 108 104 , 115 122 		10 3 4 - 6 4 5	8 3 2 4 - 6 4 5 	2 3 - 1 2 	5 12 4 2 1 4 3 	2 - - - - - - - - - -
309 310 311 312 313 314 315 316 317 318	59 49 31 53 37 6 44 28 30			51 45 48 32 42 30 - 41 50 47	7 2 3 6 5 17 2 -	15 9 12 21 13 14 7 9		15 12 9 12 20 13 14 7 8		9 8 4 7 8 11 10 4 8		5.0 4.6 4.8 5.2 5.1	13500 10300 9800 11300 11900 11800 11800		5 4 4 12 1 3 3		5.4 4.3 	102 81 		232-21-31	2 3 2 - 2 1 3 1	1 - 2 3 2 : 1 -	1 2 7 1 2 2 2	1
401 402 403 404 404 405 406 406 407 407 407 408 407 408 407 408 407 407 407 407 407 407 407 407 407 407	3 55 42 35 20 37 39 36 17 17			35 43 60 35 35 26 25 41 12	4 	2 16 12 8 7 13 17 14 6 8		16 12 8 7 13 17 14 6 8		11 8 5 3 11 11 11 11 5	····	4.9 6.0 4.5 4.7 4.5	14200 10900 13800 12400 10800 10700			···· ···· ····	5.0	117 81		231	231-2	1 1 1 2 2	1 1 1 2 1 3	1
412 413 414 415 901 902 903 903 905	106 51 58 103 150 1193 38 20 549 116	1 		33 29 29 43 41 46 53 40 48 44	8 3 1 3 10 2 1	45 23 17 36 50 371 12 8 149 40	- - - - - - - - - - - - - - - - - - -	39 10 17 35 50 356 12 8 147 37		16 7 13 19 27 240 8 4 118 22	- - - - - - - - - - - - - -	5.3 5.2 5.0 5.4 5.5 5.7	14200 17900 12600 13900 13800 16000 18600 18600 18200 1300		21 11 4 10 19 83 1 2 25 10		4.1 3.9 5.0 4.8 5.5 4.5	93 88 103 112 106 119 78		1 1 4 34 1 10 2	- 1 1 4 33 1 - 9 2	3 3 2 5 20 1 4 5	4 1 3 2 3 8 - 22 1	- 1 3 3 - - 1
906 907 909 910 911 912 913 914	60 297 102 255 55 101 30 41 22			37 46 42 38 36 38 27 49 50	7 4 4 14 7 12 5	23 108 31 16 28 12 10 7	- 1 - 2 2 - 5 2 1	23 106 27 67 16 27 12 10 7		17 63 12 58 6 23 5 7 4	- - 2 - 1 2 - - - - - - - - - - - - - -	5.0 1 5.1 1 4.8 1 4.5 4.9 1 5.4	1800 2100 1700 6500 1400 4700		1 16 17 19 10 5 3 3 3		4.5 4.4 4.7 4.5 4.6	63 116 81 63 55		11 3 5 4 1 3 1	- 11 3 6 5 4 1 2 7	- 3 1 8 7 7 7	1 2 7 2 1 1 2	
20	5634 87 62 30 29 47 60 99 70 141	13		44 39 45 50 38 34 43 48 40 44	1 2 3 - 3 - 4 1	1747 26 16 7 9 15 16 32 23 43	42 - - - - 1 - -	1318 26 16 7 9 15 16 32 23 43	2	1097 23 13 6 9 13 16 19 19 26	25 - - 1 -	6.3 2 6.6 2 6.7 2 6.7 2 6.7 2 6.3 2 5.6 1 6.2 2	0300 3300 4300 44000 27700 5800 9700 9700 8800	13	513 3 1 2 7 4 11	11 	4.2 5.6 5.8	116 157 132	6	123	113 - - - 2 - 1	102	227 2 1 2 5 5 8	47

BLOCK STATISTICS

FAYETTEVILLE URBANIZED AREA N.C. - 13

	[Data e		ent of to			T		housing unit:		ninimum	base for i	derived fi	gures (p	ercent, c	sverage,	etc.) and Occupie	meaning d housin		ols, see	rextj				
Blocks								Units	in –			Owner					Renter			per	r more sons room			
Within Census Tracts	Total popu- ta- tion	Ne- gro	In group quar- ters	Un- der 18 years	62 years and over	Total	Lack- ing some or all plumb- ing facili- ties	One- unit struc- tures	Struc- tures of 10 or more units	Total	Lack- ing some or all plumb- ing focili- ties	Aver- age num- ber of rooms	Aver- age value (dol- lars)	Per- cent Negro	Total	Lack- ing some or all plumb- ing facili- ties	Aver- oge num- ber of rooms	Aver- age con- tract rent (dol- lars)	Per- cent Negro	Total	With all plumb- ing facili- ties	One- person house- holds	With female head of family	With room- ers, board- ers, or lodg- ers
110# 111 112 113 114 115 116 117 118 119	86 80 129 65 92 112 39 103 45 149	1		56 53 49 48 51 47 41 54 53 46		21 22 33 17 25 32 11 26 14 42	- - - 1 - - - 1	21 22 33 17 25 32 11 26 14 42		12 15 25 14 16 27 10 16 9 32	- - - - - -	5.8 5.8 6.0 5.7 5.7	18300 20200 18500 17700 19100 18700 21900 19900 17600 18800		8 5 3 9 4 - 9 4 10		5.9 5.0 6.6 5.7 5.6 6.0	140 130 151 129 144 	20 - - - - - - - - - -	3 2 1 2 3 1 3 - 1	3 2 1 2 2 1 3 1	- - - 1 - 1 - 1 - 2	5 2 6 2 6 3 5 4 8	1
201	84 114 142 87 68 31 80 103 84 79			54 58 45 38 49 51 49 52	4 	20 26 32 25 18 9 21 25 25 25	- - - - 1 - 1 - 1	20 26 32 25 18 9 21 25 25 25		17 24 25 18 15 6 11 19 15 16	1	5.9 5.7 5.5 7.0	21000 19200 20200 19600 16500 15800 15800 15800 15200 14800		2 2 7 6 3 1 9 6 9 5		5.3 6.0 5.4 5.5 5.1 5.8	125 143 118 136 134 133		1 4 2 4 1 2	1 4 1 2 - 2 4 1 2	- - - - - - - - - - - - - - - - - - -	3 7 9 3 1 3 3 4 5	- 1 1 - 2 1 -
211 212 213 214 214 215 216 217 217 217 217 217 217 217 200 200 200 200 200 200 200 200 200 20	93 81 38 34 53 138 38 473 14 106	- 12 - 8 8 8 6 2		46 45 32 40 49 29 30 57 41		26 21 11 15 40 15 178 33	1 - - - - - 3	26 21 11 15 40 15 60 		20 13 10 12 34 12 59 		5.9 7.0 5.9 5.3 5.3	15000 16500 15300 23200 22600 19300 18400 22400 27300	- - 10 - 8 3 3	3 7 1 2 6 3 112		5.9 5.7 2.6	132 138 72 	- - - - - 10 	5 3 - - 24 	5 3 - - 24 -	- 1 2 4 19	6 2 4 2 1 11 2 10 2	4
906 907 908 910 911 912 913	22 449 28 136 96 877 561	16 11 - 3 98	- 11 - -	27 40 32 49 53 32 54	14 3 - 1 - 1 -	13 136 15 34 31 369 140	16 - 1 2 3 5	8 99 11 34 31 106 138	1	4 77 28 24 155 121	10 1 1 4	6.0	16300 21000 22000 21300 22500	- 16 - 3 97	6 54 5 162 5	- - - 1	3.3 4.2 3.8 5.4 4.0 5.8	59 95 77 149 137	9 17 - 3 100	1 13 3 1 20 14	1 7 3 1 19 13	6 9 - 37 2	15 - 6 20 33	5 1 17 3
21 101 103 104 105 106 # 107 108 109 109 110 110 111 112 113 113 114 115 115 116 110 111 111 113 115 116 117 118 117 118 117 118 118 119 110 111 111 111 112 113 114 115 116 117 117 118 119 110 110 111 111 112 113 114 116 117 117 118 118 118 118 118 118 118 119 118 111 118 111 118 111 118 111 111 111 111 111 112 111 111 111 112 111 111 112 111 112 111 112 111 112 111 112 111 112 111 112 1111 111 1111 1111 1111	1620 73 52 6 6 3 4 4 7 16 31 105 55 36 86 86 86 86 205 62 205 62 100 77	2	1 	30 44 33 17 33 35 48 36 42 33 27 44 39 29 42 27 18	4 8 17 5 4 10 3 4 7 2 3 8 2 2 4 5 3	669 23 20 3 1 1 7 33 30 14 12 30 31 17 81 17 81 17 81 35 32 4	5 2 : : : : : : : : : : : : : : : : : :	334 23 19 5 33 9 30 14 12 22 31 14 14 33 14 14 31 14 18 15	36 	240 19 16 7 26 12 11 17 24 12 29 5 4 4 9	2 1	6.0 6.6 5.6 4.3 5.9 6.5 5.8 5.5 6.3 5.5 6.1 4.8 5.5 6.1 6.5 5.6 6.5 6.5 6.5 6.5	22200 22100 22100 21600 21600 24700 23200 18500 19800 19800 19800 19800 19800 19800 19800 19800 13000 22300 13000 22300		325 3 3 13 10 10 5 1 1 1 1 1 1 1 1 6 5 46 12 29 30 143	3	4.0 3.5 5.4 4.3 5.7 4.4 4.5 3.3 3.0 4.1	135 97 87 160 140 165 85 72 57 166	3	22 	21	76 2 2 2 2 4 4 - 5 2 2 11 1 1 4 34	46 2 1 2 1 3 1 2 3 3 4 3 1 8 3 3 4 3 3 4 3 3 4	39 2 - 1 - - 1 - 3 1 1 26
904 101 103 103 104 105 106 107 108 109	323 2937 112 100 116 95 81 63 15 28 4	7 18 4 12 13 1 14 35 -		13 34 37 36 55 40 42 35 20 54	2 - - 1 - - 20 11	234 1068 38 35 31 32 28 22 7 8 22 7 8 22	24 - - - 1 4	300 3 2 4 - - 6 8	17	524 35 31 30 27 27 20 4 3	8 1 - - - 	4.6 4.3 4.5 4.6 4.4 4.4 4.0	15800 	18 6 16 10 4 19 35 - -	499 3 4 - 4 1 2 2 4 	12 	3.7	90 	15 	88 2 1 5 3 1 3 1 3	82 2 1 5 3 1 3 1 2	101 2 5 3 4 5 1 2 	79 3 4 5 5 - 3 1	39 2 2 1 2 1 - 1 -
111 112 113 114 115 117 901 905	3 65 348 64 63 61 1437 92 124	44 27 8 3 18 9 14		34 32 33 32 25 25 31 46 40		1 26 130 25 25 27 534 29 42	···. 4 - - 11 - -	8 25 17 6 9 11 144 19 36	 	4 23 1 2 3 280 21 12	···· ···· ··· ···	4.6 4.6 6.0 5.4	14000 14000 29300 21800	26 22 22 14	21 102 23 23 23 20 237 5 23	12	3.6 3.6 3.5 3.7 4.0 3.2 3.7 4.4 4.1	76 86 77 85 89 96 121 72		3 12 4 1 2 37 2 7	3 11 4 1 2 33 2 7	5 12 4 1 4 4 7 2 2	5 2 1 2 35 2 2	6 1 1 18 3
23 101 102 104 105 106 107 108 109	3610 80 57 18 71 65 43 34 16 9	8 8 10 5 6 1		34 25 14 30 26 24 38 33	2 4 6 1 2 1 1 1	1352 31 26 9 36 27 21 14 6 3	28	792 10 9 16 16 10 8 6	9	516 4 - 2 3 -	14 	5.4 	17700 - - - - - - - - - - - - - - -	5 - - - - - - - - - - - - - - - - - - -	699 29 21 9 29 22 15 11 5	12	3.8 3.6 3.6 3.4 3.8 3.5 3.4 4.6	95 86 89 78 96 88 85 83 	8 3 10 9 7 9 -	80 2 - 3 3 1 - -	74 2 - 3 3 1 - -	101 2 1 4 - 3 1 -	85 - - - - - - - -	29 4 - - - 1

	(Data exc		ent of tot		T		-round h		T			enved 11	gures (p		iterage,	occupie Occupie	ed housin							
	F							Units	in —			Owner					Renter			per	or more sons room			
Blocks Within Census Tracts	Total popu- la- tion	Ne- gro	In group quar- ters	Un- der 18 years	62 years and over	Totai	Lack- ing some or all plumb- ing facili- ties	One- unit struc- tures	Struc- tures of 10 or more units	Total	Lack- ing some or all plumb- ing facíli- ties	Aver- age num- ber of rooms	Aver- age value (dol- lars)	Per- cent Negro	Total	Lack- ing some or all plumb- ing facili- ties	Aver- oge num- ber of rooms	Aver- age con- tract rent (dol- lars)	Per- cent Negro	Total	With all plumb- ing facili- ties	One- person house- holds	With female head of family	With room- ers, board- ers, or lodg- ers
110 111 112 113 114 115 201 202# 203	16 89 66 59 66 73 54 335 23 36	- - - - - - - - - - - - - - - - - - -		19 25 26 15 21 25 19 29 17 36	- 7 - 4 5 - 6	11 37 29 27 36 32 26 125 10 12		11 19 17 10 9 10 13 42 3 12		4 6 1 4 	···· ··· ··· ···	4.2 4.7 	 14100 21700	- - - - - - - - - - - - - - - - - - -	3 29 26 22 28 25 19 67 10 1		3.7 3.8 3.2 3.4 3.0 3.5 3.7 2.9	76 87 101 109 112 84 104 139	- 4 - 12 50 	- - - - - - - - - - - - - - - - - - -	- 1 1 2 - 9 2 -	 3 2 1 - 2 14 2 1	- 	
204 205 206 207 208 210 211 212 213	25 8 38 76 216 43 54 29 155 49	- 5 3 2 - - 3 -		40 25 45 53 40 49 48 48 51 51	- 3 - 3 - 2 - 1 2	10 4 11 21 72 14 13 7 42 15		4 11 21 68 13 13 7 42 15		6 10 17 49 11 10 6 26 12		6.2 6.3 6.9 5.8 5.7 6.2 5.8 5.5 5.4	24800 27800 22500 19800 21800 20800 14500 13500		1 2 11 2 3 1 10 2	···· ··· ···	4.2	85 104			- - 5 1 2 1 6 1	- 	- 15511642	
214 215 216 217 901 902 903 903 904 905	111 68 59 91 99 1030 39 39 34 22 115			30 43 36 42 44 35 15 36 24 32 27	1 33 92	38 19 17 28 33 388 16 16 16 9 45	1 - - 9 - 1 10	38 19 17 28 33 176 4 11 15 25		27 11 14 17 164 1 1 1 7 18	1 - - 4 6	5.1 5.7 5.6 5.2 4.9 5.3 4.1 5.3	13500 14800 13800 12500 11700 21200 5400	- - 8 28	10 6 11 178 15 13 12 27	- - 1 3 - 1 4	5.2 5.5 5.5 4.5 4.0 3.7 3.7 4.3 3.6	93 118 112 114 91 96 83 102 73 82	- 17 9 - 54 8 - 30	$\frac{1}{2}$	- 1 2 3 22 - 2 - 1 1	1 3 2 28 - - 3 8	1 2 3 5 25 1 1 4	219-11
24 101 103 104 # 105 106 107 108 109	4652 36 29 219 298 196 179 174 168 12	7 - 97 2 1 1 7 -		33 45 25 31 35 17 34 37 25	23 -3 1 1 4 1 1	1763 14 91 118 74 81 73 64 5	12 - - - - - - - - - - - -	613 7 13 44 35 21 13 21 5	14 1 	653 6 3 9 16 19 20 20 17 1	9 	4.8 4.0 4.6 4.5 4.7 4.3 4.8 4.7	17700 16000 14300	5	952 7 6 77 92 47 59 41 44 3	2	3.9 3.6 3.2 4.0 3.7 4.0 3.8 3.9 4.0	103 95 71 127 93 88 97 111 107	7 - 5 10 4 2 14 -	109 2 3 1 9 7 - 5 4	109 2 3 1 9 7 - 5 4 	104 2 1 4 5 6 4 5	111 - - - - - - - - - - - - - - - - - -	30 - - 1 3 -
110 111 112 113 114 115 116 117 118 901	87 147 353 110 33 83 41 55 33 1045	8 7 3 15 49 12 - 13	-	36 25 28 50 33 58 46 47 39 31		33 61 134 28 11 18 13 14 12 426		2 39 28 10 17 12 13 12 167		7 12 28 17 7 13 9 10 5 146		4.3 4.6 5.1 5.8 5.1 5.0 5.0 5.0	- 10600 16100 18100 16300 15300 17500 19000 16500	- - 46 11 - 14	21 46 106 9 3 3 1 4 217		4.0 3.6 3.8 5.0 3.7	107 100 90 127	10 7 5 11 - 10	2 2 11 4 - 5 3 2 1 22	2 2 11 4 - 5 3 2 1 22	1 5 10 1 - - 21	$\frac{1}{7}$	- 1 2 - 1 - - 13
903 904 905 906 907 908 # 909 910	8 240 584 75 41 241 114 51	13 - - 3 6		25 28 40 15 29 35 52 43	1 5 - -	16 87 27		1 32 11 16 49 27 16	7	1 21 188 8 1 39 20 10	5 	4.8 4.5 5.3 5.9 5.3 5.5	24900 19800 22200 17400 19000				4.0 3.7 4.2 4.2 5.2	95 117 103 142 128	13	6 14 - 2 3 -	6 14 - 2 3 -	7 14 4 1 3 - 2	2 24 2 1 5 2 1 1 89	2 1 - 1 4 - 53
25 102 103 104 105 106 107 # 108	22 147 42 86 25 62 75 170	- 1 3		41 33 36 30 28 39 35		7 49 14 27 7 14 24 50	21 - - - - 1 3 -	1778 5 43 14 18 7 13 22 45 43	12	3 35 11 18 7 10 16 40 35	15 	6.3 6.6 7.6 5.9 5.5 5.9 6.2 7.1	29700 27900 14600 19400 20900 23400	4	574 4 10 2 9 - 3 8 8 4	2 1 	4.8 4.8 3.9 4.8 4.9	115 106 135 	5	120 - - - 2 2 - - 1	119 - - - 2 2 2 2 -	103 1 3 - 5 3 2 -	1 - - - 1 2 4	- - - - - - - - - - - - - - - - - - -
110 111 112 113 114 115 116 117 118	56 45 14 13 115 29 33 26 48	5	· -	41 38 50 31 51 35 49 15 38	2 2 8 10 10 8 2	15 5 4 29 9 9 9 15	- - - - - - - - - - - - - - - - -	5 -29 9 9 9 15		14 4 22 8 7 6 13	- - - - - - - - - - - - - - - - - - -	6.8 6.3 7,1 6.4 5.9 6.0 5.8 5.6 4.8	15800 16400 17300 15300		5 	-	5.4	149 	17		4	1 2 1 - 1 - 4 8	2 	
120 201 202 203 204 205 206 207 208	237 10 10 7 - 7 - 7 - 42 - 38	-	· -	33 40 30 43	3 	84 3 4 1 3 13 12		43 13	- 	47 12 12		5.3 7.6 6.0	19600 32800		33 		4.2 	96 		2	2	B 1	6 1 	4


	1									base for a	Jerived J	gures (p	Brcent, C	iverage, i				1015, 588	Tex1]				
							Units	in			Owner					Renter			pers	sons			
Total popu- la- tion	Ne- gro	In group quar- ters	Un- der 18 years	62 years and over	Total	Lack- ing some or all plumb- ing facili- ties	One- unit struc- tures	Struc- tures of 10 or more units	Total	Lack- ing some or all plumb- ing facili- ties	Aver- age num- ber of rooms	Aver- age value (dol- lars)	Per- cent Negro	Total	Lack- ing some or all plumb- ing facili- ties	Aver- age num- ber of rooms	Aver- age con- tract rent (dol- lors)	Per- cent Negro	per a	With all plumb- ing facili- ties	One- person house- holds	With female head of family	With room- ers, board- ers, or lodg- ers
38 99 134 21 32 113 152 81 79 98	1		45 53 19 28 48 51 52 43 48	- - 3 2 3 3 1 2	10 31 34 6 11 31 35 19 21 30		10 31 34 6 11 31 35 19 21 30		8 22 26 5 9 27 26 17 19 20		6.3 6.4 6.3 6.0 5.7 6.3 6.4 6.1 6.5 5.8	21300 19700 20000 19800 21100 20000 19900 20900 20200 19200	(1 5 1 2 3 7 2 2 4		6.7 6.4 5.9 	163 135 128 		- - - - - - - - - - - 2	1 3 - 1 3 - 2	- - - - - - - - - - - - -	33 223614	
25 64 228 66 54 64 82 51 38 75	9 80 87 		52 42 51 44 39 50 46 49 37 27	- - 2 9 - 2 4 3 1	7 19 62 19 17 16 21 13 9 31	- - 2 -	7 19 62 19 17 16 21 12 6 9		7 14 11 14 17 12 18 10 5 6		5.1 6.3 6.8 5.8 6.5 5.9 6.2 5.0 6.5	18200 19600 19700 23000 21300 21700 22400 12800 19400	7 	- 3 15 3 - 4 3 2 4 20	- 	6.0 4.1	- 141 		1 - - 1 2 3 1 1	1 - 4 - 1 2 2 1 1	1 	1 2 5 1 1 4 3 4 2 2	
67 49 48 74 56 77 71 66 18 33	- 6 7 21 9 14 3 -		25 37 33 25 25 41 24 39 30	222 43 - 36 -	33 17 18 27 23 32 21 29 6 13		11 17 14 18 17 7 14 13 5 4		11 4 5 9 4 5 10 7 2 6		4.9 5.8 5.4 5.0 5.2 5.0 4.3	13900 16000 17000 16000 11900 11600		16 11 10 16 24 11 18 4 7		4.1 4.5 4.4 4.1 4.1 4.3 4.3 	113 88 93 97 103 114 92 102 	- 10 13 25 13 36 6 -	1 	1 	4 1 4 - 2 2 2	4 3 4 2 2 2 1 2	- 1 3 1 1 1 1
34 34 56 455 439 1034 504 31 23 32	- - 16 - -		38 41 52 40 52 44 41 61 39 38		12 12 18 152 120 300 149 8 7 9	- - 1 1 4 1 - -	2 12 18 98 120 289 128 8 7 9		8 6 11 75 72 236 98 7 5 9	- - - - - - - -	4.8 5.3 5.1 5.6 6.4 6.0 5.3 5.2 5.6	16000 16400 14800 17400 20200 23700 17500 14000 15400	15 1 1	3 4 66 30 39 42 - 2 -		4.6 5.0 5.9 4.7	111 129 130 118	1 1 38111	1 1 15 15 11 - 1	1 1 15 75 11 - 1	1 - 7 10 7 - -	1 - 3 17 20 36 4 2 2 -	- - 2 10 3 6 - - -
232 67 63 548 5		- 82 -	38 57 38 7 20	9 2 2 2 -	69 14 20 38 2	- - 1 	61 14 4 23	- 1 11 	49 12 8 11		5.8 6.1 5.0 6.0	20200 17400 23300		18 1 12 23		4.6 3.8 4.5	86 105 105 		7 4 2 4 	7 4 2 4	4 1 8 	4 2 - -	- - -
82 53 19 10	- - -		35 32 53 20	7 11 - -	25 17 5 3	- - -	25 17 5	- - -	22 16 4	 	6.1 6.1	19200 19700 	-	3 1 1	· · · · · · ·	···· ···· ···	•••• ••• •••		- - - 		 	2 2 -	- - -
2545 465 116 23 84 79 42 65 83 163	4 9 - - - - - -		46 39 47 52 62 56 64 63 39 51	1 4 3 4 - 2 - 4 -	728 144 31 8 20 23 8 17 25 41	12 11 - - - - - - - - - - -	497 94 28 8 20 23 8 17 25 41		483 87 26 4 15 17 7 13 23 37	7 6 	5.5 5.1 6.1 6.5 6.1 6.6 5.8 6.1 7.5	19900 14600 22900 21900 24600 20700 22200 29100	36	209 49 3 2 3 1 3 1 3	3 3 	4.5 4.1 	109 93 	88111111	72 14 1 2 1 - 2 -	70 12 1 2 1 2 - 2	36 7 1 - 1 1 1	102 18 4 1 4 2 7 4 5	25 4 - - - - - -
6 80 32 61 112 86 952 96	- - - 7 -		50 55 53 51 54 54 42 51	111111	4 15 8 15 32 20 290 27	···· - - - - - - -	15 8 15 32 20 112 27	- - - 1 -	14 7 11 20 17 161 22		6.0 6.6 5.6 5.6 5.6 4.7 5.9	21200 24100 20800 20000 18100 16000 19500	- - - - 4 -	1 4 11 122 4	···· ··· ···	5.2 4.3	135 106		2 - 2 3 3 41 -	2 - 2 3 3 41 -		1 2 10 2 31 6	2 - 1 1 1 16 -
7374 48 47 19 50 2 29 46 38 52 50 59 39 73 88 41	24		50 33 57 21 48 31 44 26 42 38 54 39 34 9 34 9 49	1 4 5 6 3 8 4 2 1 4 1	2087 14 12 7 13 1 9 16 14 18 14 12 26 23 11	19	2025 14 12 7 13 9 16 14 14 18 14 12 26 23 11		1490 9 6 3 11 11 12 9 9 8 6 17 17 8	10	6.0 6.8 6.7 5.9 6.1 5.8 6.3 6.3 6.3 6.3 6.3 6.2 7.2 7.2	22400 28300 30800 26700 24300 23400 24400 27200 30700 24400 26300 30400 30400 30400 20200	24	414 55 4 2 1 3 2 8 5 5 6 7 5 3	7	5.5 6.6 7.2 6.4 6.3 6.3 6.0 7.0	155 195 185 175 167 185 183 182 175	10	167 1 1 - - 1 - - 1 1 - - 1	157 1 - - - - 1 - 1 - 1 - 1 - 1 -	87 1 - 2 1 2 1 - 1 3 - 1 3 -	363 ! 3 	64
	Total popu- la- tion 38 99 134 21 32 11 32 21 132 22 81 32 152 81 32 254 66 4 64 228 66 4 64 228 66 4 64 228 66 4 64 228 66 4 65 4 66 4 65 65 77 77 16 66 8 33 34 34 33 32 222 67 67 67 67 73 34 435 55 81 99 99 99 90 10 4 55 81 10 25 25 67 77 10 66 66 66 4 66 4 66 4 65 65 65 67 77 71 66 66 77 77 10 66 66 77 77 10 66 66 77 77 10 66 66 77 77 10 66 66 77 77 10 66 66 77 77 10 66 66 77 77 10 66 67 77 77 10 66 67 77 77 10 66 67 77 77 10 66 77 77 10 66 77 77 10 66 77 77 10 66 77 77 10 66 77 77 10 66 77 77 10 66 77 77 10 66 77 77 10 66 77 77 10 66 77 77 10 66 77 77 10 66 77 77 10 66 80 22 82 55 82 55 82 55 82 55 82 55 82 55 82 55 82 82 55 82 82 83 83 10 22 84 83 84 85 85 85 85 85 82 85 85 82 85 85 82 85 82 85 82 85 82 85 82 82 85 82 85 82 85 82 85 82 85 82 85 82 85 82 85 82 85 82 85 82 85 82 85 82 85 82 85 83 82 85 83 83 84 85 85 85 85 85 85 85 85 85 85 85 85 85	Perc Perc Popu- form Image: Second Seco	Percent of to Total In group group Ne- quarticle 10- group 113 - 21 - 32 - 113 - 21 - 32 - 152 - 99 1 152 - 70 - 81 3 32 - 152 - 75 - 64 - 75 - 64 - 77 9 76 - 77 9 77 9 77 9 77 9 77 9 77 9 77 9 77 9 77 9 77 9 77 9	Percent of total popu- group In Un- group 10- tion group der 38 - - 38 - - 37 - - 38 - - 38 - - 38 - - 39 1 - 31 - - 32 - - 31 - - 32 - - 34 - - 35 - - 36 - - 37 - - 38 - - 39 - - 46 - - 47 - - 48 - - 49 - - 40 - - 41 - - 50 - - <	Percent of total population In Un 62 group der years ne group der group der years and group der group der years group der der group	Percent of total population Yea Total In Un- group 62 years years Percent years 38 - - 45 - 10 over Total 38 - - 45 - 10 over Total 38 - - 45 - 10 over Total 39 1 - 46 2 31 over 13 over - 131 - - 48 2 30 over - 19 over - 141 - - 53 1 - - 48 2 30 over - 152 - - 51 3 - - 19 over - - - 19 over - 10 over - - - - 19 over - 10 over - 19 over - 10 over - 19 over - 10 over - 10 over -	Percent of total population Year-round In Un 62 Pumbe group Lack. ing some In Un 62 pumbe group for ters percent 10 - 45 - 10 - 20 - 28 - 11 - 11 - - 53 1 - - 21 - - 28 3 1 - - 22 - - 28 3 1 - - 31 - - 14 2 30 - - 313 - - 48 2 30 - - 28 - - 52 - 7 - - 44 9 - 42 19 - - - 28 - - 27 1 31 - -	Percent of total population Year-round housing u In Un- group 62 group Un- bit of group 62 group Un- bit of group 63 group Un- group 64 group Un- group 67 group Un- group 67 group Un- group 67 group Un- group 67 group 10 group 0 0 134 - - 45 group - 10 group - 10 group	Percent of total population Year-round housing units In Un 62 Units in - In Un 62 plumb Structore Ne- graup der years plumb One- on 16n graup der years over Total lies Structore 16n graup der years over Total lies tures out 161 - 45 - 01 - 10 - 171 - 18 - 14 - 34 - 172 - 18 2 11 - 11 - 11 - 172 - 28 - 51 - 10 - 10 - 173 - 17 - 17 - 17 - 17 - 18 - 10 - 10 -	Percent of total population Year-tound housing units In Units in - Units in - In Units in - Iunits in - group in group in group in group group in group in group in group in group group in group in group in group in group group in group in group in group in group group in group in group in group in group group in group in group in group in group group in group in group in group in group group in group in group in group in group	Percent of tetal population Vear-round housing units Image: solution of tetal population Units in - Lack- ing some Lucits ing some Lack- ing some Total -	Percent of total population Year-round housing units Units in - Dummer Interpret processing of a stand of the stand	Percent of total population Year-round housing units Units in - Owner Interson Interson Interson Structors Struct	Percent of total population Year round housing units Units in - Durner Image: Struck into the struck intothe struck into the struck into the struck intothe stru	Parcent of total population Vear-trand housing units Units in - Dwner Image: Comparison of the population of the popula	Present of basic paperation Year strand basic ing units Denter Occupient Index group Group	Precar of total population Tent number decising with total field fie	Present of total population Present of total population Present of total population Present of total population Description Description Reserver Intel in is present of total population Intel is present of total population is is present of total population is present of total population is is present of total population is is </th <th>Present of Inschippedrature Present of Inschippedrature Present of Inschippedrature Present of Inschippedrature Description Description Rester Internet of Inschippedrature Internet of Inschippedrature</th> <th>Interface Gents Gents Gents Control Uate transmission Uate transmission Control Contro Contro Contro<!--</th--><th>Inclusion Product of head approximate Product of head approximate Data function Data function<</th><th>Secure of number particles Observed backing units Proceed backing units Units</th><th>Intrast of hand papeaks Tensore of hand papeaks Tensore of hand papeaks Tensore of hand papeaks Under some some some some some some some some</th></th>	Present of Inschippedrature Present of Inschippedrature Present of Inschippedrature Present of Inschippedrature Description Description Rester Internet of Inschippedrature Internet of Inschippedrature	Interface Gents Gents Gents Control Uate transmission Uate transmission Control Contro Contro Contro </th <th>Inclusion Product of head approximate Product of head approximate Data function Data function<</th> <th>Secure of number particles Observed backing units Proceed backing units Units</th> <th>Intrast of hand papeaks Tensore of hand papeaks Tensore of hand papeaks Tensore of hand papeaks Under some some some some some some some some</th>	Inclusion Product of head approximate Product of head approximate Data function Data function<	Secure of number particles Observed backing units Proceed backing units Units	Intrast of hand papeaks Tensore of hand papeaks Tensore of hand papeaks Tensore of hand papeaks Under some some some some some some some some

		Г	ent of to					lousing u			002E 10L		igures (p	ercent,	uveroge,	etc.) and Occupi	ed housir			e Textj			<u>.</u>	
Blocks					·			Units	in			Owner					Renter		····	pe	or more rsons room			
Within Census Tracts	Total popu- lo- tion	Ne- gro	In group quar- ters	Un- der 18 years	62 years and over	Total	Lack- ing some or all plumb- ing facili- ties	One- unit struc- tures	Struc- tures of 10 or more units	Total	Lack- ing some or all plumb- ing focili- ties	Aver- age num- ber of rooms	Aver- age volue (dol- lars)	Per- cent Negro	Tatal	Lack- ing some or all plumb- ing facili- ties	Aver- age num- ber of rooms	Aver- age con- troct rent (dol- lors)	Per- cent Negro	Total	With all plumb- ing facili- ties	One- person house- holds	With female head of family	With room- ers, board- ers, or lodg- ers
119 120 122 201 203 203 204 205	213 63 51 154 35 55 58 144 147 109	- - 2 7 8 - 1		53 52 49 49 49 66 38 55 48 45	1 3 - - - 1 2	54 15 12 42 16 11 18 33 41 33		54 15 12 42 16 11 18 33 41 33		42 12 37 7 8 13 29 31 25		7.1 6.5 7.0 7.3 6.9 5.6 6.1 6.3 5.4	28800 27000 30100 31800 25300 22000 22300 23700 24300	- - - - - - - - - - - - - - - - - - -	11 3 9 4 2 3 3 8 6		6.6 6.9 5.9 5.5	180 194 160 178		1 1 2 1 2 3 3	1 - - 1 - 3 3	1 2 - 1 -) 3 1 1 3 7 5	
206 207 208 209 210 211 212 213 214 215	123 172 134 144 76 73 177 307 42 95	1 7 5 10 3 4 10 6 10	4	51 53 25 49 43 53 51 53 41 46	1 4 - - 1 1 - 2 4	37 45 62 44 23 21 47 87 13 30		37 45 26 43 23 21 47 87 13 30		28 37 16 30 19 17 37 72 10 20		5.9	22500 23000 18400 18300 19700 18900 18800 22500 20800 20100	4 11 6 10 5 6 8 4 - 5	4 39 7 3 3 3 7 2 4		6.3 4.2 5.0 	178 172 172 141	· - 	4 6 3 5 1 3 6 3 - 1	4 3 5 1 3 6 3 - 1	4 11 1 2 3 1	8 10 3 8 3 5 5 18 1 6	-2 17 4 1 -2 1 2 2
216 217 302 304 305 306 308 308	171 293 274 49 66 732 166 260 103 107	5 2 - 42 99 98 94 99		54 56 51 39 51 52 51 50 60	- 1 2 3 1 1 1 -	42 75 71 17 22 43 74 26 22		42 75 71 17 20 217 43 74 25 22		26 55 53 13 16 149 33 62 22 20		5.2 5.8 5.5 6.1 5.6 6.0 6.0	18800 22300 21100 15300 17800 17400 21700 18800 22300 21600	4 2 - 44 100 100 100 95	13 17 14 3 4 37 7 6 2 1		5.2 5.7 5.4 4.9 5.4 6.0	128 159 144 106 123 138	- 6 - 16 100 100 	7 4 6 	7 4 6 - 31 5 7 2 5	1 3 1 9 5 1 1	4 21 9 4 5 43 12 15 2 6	2 2 2 - - 4 1 - -
307 310 312 313 316 901 902	113 183 83 39 64 43 42 358 881	99 100 99 100 100 19 98 16 12		58 56 59 48 23 62 47 49	2 - - 21 2 1 1	25 40 18 19 14 11 122 251		25 40 18 8 19 8 11 117 246		22 35 16 5 18 7 6 76 180	- - 1 2 1 4	5.9 5.8 6.0 6.3 4.1 5.2 5.7	20900 19800 20300 17300 21400 10800 21000 24300	96 100 94 100 100 - 83 13 12	2 5 2 1 7 3 23 48		5.2 4.4 4.0 5.9	115 106 171	100 14 13 2	4 4 3 2 4 9 10	4 8 4 3 1 7 8	22151167	6 7 3 1 3 16 34	- - - 1 6
	49709 46995 2714	21 22 9	60 60 49	22 21 29		5082 4781 301	86 86 ~	2206 2151 55	36 35 1	209 209	39 39 -	5.2 5.2 -	8600 8600 -	10 10 -	4692 4395 297	4) 41 -	5.1 5.1 5.3	117 117 123	24 25 4	667 612 55	638 583 55	30 29 1	64 58 6	13 13 -
35 101 102 103 104 105 106 108 109 110 111 112 113 114	4858 87 53 23 3 8 97 114 92 38 34 66 125	32 71 19 22 5 5 35 32 21 10		36 39 57 48 63 30 33 30 58 53 35 18	2 2 - - - - - - - - - - - - - - - - - -	1810 34 14 9 1 2 42 38 38 38 11 8 24 56	35	937 20 14 5 15 32 8 11 8 24 3	18 - - - - - - - - - - - - - - - - - - -	430 4 7 1 9 12 1 5 3 7 ~	13 	5.7 4.6 5.2	13900 12500 8800 9500 12300 9800	36	1192 21 6 6 27 25 34 6 5 15 53 23	16 	3.8 4.0 5.5 3.8 4.0 4.0 5.5 4.8 3.9 3.2	81 87 95 87 79 74 89 112 89 77 99	25 86 33 33 33 11 - 32 67 20 - 9	180 5 1 - 2 1 2 2 2	175 5 1 - 2 1 2 2 1 1 1 B	158 - - - - - - - - - - - - - - - - - - -	150 3 4 1 3 4 4 4 4	45
115 116 117 118 119 120 121 122 123	68 20 69 65 10 28 61 28	7 32 45 - 12 12		27 15 51 28 30 39 36 19	5 2 4 - 8	28 9 24 26 7 11 26 14		8 3 19 2 7 9 18 2		4 2 2 2 1 5	···· ···· ···	 - 5.4	 9800		6 18 24 4 8 14		3.8 4.0 4.2 3.5 3.8 4.5 3.7	117 117 64 79 76 98 75	13 33 50 	2	2 4 2 1 1	4 1 2 5 1 -	1 6 1 2	
123 124 125 201 204 205 206 206	36 38 34 21 265 22 9 40 8	36 40 21 17 5		25 26 27 24 28 23 33 35 25	6 3 19 2 9 - 25	16 16 20 11 102 9 3 12 4	1 - - - - 	5 20 5 18 5 12		3 1 		4.9 2	22400		12 15 10 8 79 4 		3.5 3.3 4.0 3.5 3.4 4.3	78 72 66 60 108 71 71	50 33 20 19 	12	1 3 1 12 1 1 	2 2 7 7 1	232-44-	4
208	27 20 23 21 22 23 192 65 72 48	23 39 23 7		37 40 44 29 18 39 31 35 40 23	- 5 4 5 - 9 5 5 8 -	9 7 9 9 76 24 28 21	2	5 5 5 7 56 14 25 4		2 3 5 7 3			3500		7 6 5 6 6 4 2 1 7 1 7	1	3 1 4 2 3 8 2 4 3 8 3 8 3 8 3 8	72 67 73 64 71 64 67 55 89	- - - - - - - - - - - - - - - - - - -	21171	2 1 1 5 2 4 -	21	1 1 7 2	
218 219 220 221 222	46 50 45 84 50	9 36 44 18 ~		26 40 42 35 26	2 	23 21 15 26 18		19 11 13 10 13		1 - 11 -	1	4.7	-		18 20 13 15 16	1 - - -	3.3 3.2 4.2 3.9 3.9	60 62 63 94 72	6 45 54 20 -	i 4 1 3	1 4 1 3	2 7 3 1	2	1 1 2 2

	1	Perc	ent of t	atal popi	ulation	Yea	r-round i	nousing u	nits							Occupie	ed housin	g units						
Blocks								Units	in —			Owner					Renter				r more sons room			
Within Census Tracts	Total popu- la- tion	Ne- gro	In group quar- ters	Un- der 18 years	62 yéars and over	Total	Lack- ing some or all plumb- ing facili- ties	One- unit struc- tures	Struc- tures of 10 or more units	Totol	Lack- ing some or all plumb- ing facili- ties	Aver- age num- ber of rooms	Aver- oge volue (dol- lars)	Per- cent Negro	Total	Lack- ing some or all plumb- ing facili- ties	Aver- age num- ber of rooms	Aver- age con- tract rent (dal- lars)	Per- cent Negro	Total	With all plumb- ing focili- ties	One- person house- hoids	With female head af family	With room- ers, board- ers, or lodg- ers
223 301 302 303 304 306 307 308 309	416 298 41 35 8 90 8 6 34 30	17 36 71 - 17 - -	1	31 26 27 43 38 17 25 59 53	22-3-3	179 141 21 15 4 46 4 3 7	3 3 	76 47 3 9 21 7	2 16 - - - 	20 39 1 1 9 6		5.3 4.9 5.8 7.0 5.8	11900 14900 14000 25000 16000	39 	127 84 18 11 31 1 2	2 1 1 1 	3.5 3.3 2.8 4.3 3.3	79 79 69 72 78 	17 35 72 - 29 - - -	17 8 2 - 4 	17 7 2 4 	15 18 4 1 11 	14 10 3 -	2 4 - 1
310 311# 313 314 315	66 35 497 10 936	12 100 41 100 70		38 49 37 60 49	2 	21 10 171 2 261	- 9 9	15 1 80 183		3 3 53 145	 6 3	5.3	9700 15800	49 74	16 7 107 	- - 2 6	4.5 3.9 4.1 	81 89 88 	6 100 28 	2 1 17 	2 2 1 16 41	1 1 8 16	1 14 34	- - 5 6

Block Statistics

GREENSBORO, N.C. URBANIZED AREA



DEPARTMENT OF COMMERCE BUREAU OF THE CENSUS



A UNITED STATES REPARTMENT OF

HC(3)-168

U.S. DEPARTMENT OF COMMERCE

Maurice H. Stans, Secretary James T. Lynn, Under Secretary Harold C. Passer, Assistant Secretary for Economic Affairs

BUREAU OF THE CENSUS

George Hay Brown, Director Conrad Taeuber, Associate Director David L. Kaplan, 1970 Census Coordinator

HOUSING DIVISION Arthur F. Young, Chief

ACKNOWLEDGMENTS - Many persons participated in the various activities of the 1970 census. Primary direction of the program was performed by Conrad Taeuber, Associate Director for Demographic Fields, assisted by David L. Kaplan, 1970 Census Coordinator, and in conjunction with Joseph F. Daly, Associate Director for Research and Development, William I. Merkin, Associate Director for Administration, John W. H. Spencer, Associate Director for Data Systems, and Edwin D. Goldfield, Assistant Director for Program Development.

This report was planned and written in the Housing Division under the supervision of Arthur F. Young, Chief, by Aaron Josowitz, Assistant Chief, Nathan Krevor, Chief, Coordination and Research Branch, and Paul F. Coe.

The Statistical Methods Division was largely responsible for developing new procedures to obtain a more accurate count of housing units. This work was supervised by Joseph Waksberg, Division Chief, Morton Bolsen and Walter M. Perkins, Assistant Division Chiefs, and Barnett Denton and Charles D. Jones.

Geographic plans and procedures were developed in the Geography Division under the supervision of William T. Fay, Chief, and Robert C. Klove and Gerald J. Post, Assistant Division Chiefs, with the assistance of Robert E. Durland, Margery H. Eliot, and Jacob Silver, Data collection activities were administered by the Field Division, Paul R. Squires, Chief, and Richard C. Burt and Dean H. Weber, Assistant Division Chiefs, with the assistance of John Kuntz and Stanley Matchett, as well as the directors of the Bureau's regional offices.

Systems and processing procedures were developed in the Systems Division, Sol Dolleck, Chief, under the direction of Morris Gorinson, Assistant Division Chief. Florence Wright assisted by Orville M. Siye, was responsible for the clerical procedures and Roger O. Lepage, assisted by John Murphy, Jr., C. Eden Moody, and Judith E. Jones, was responsible for the computer programing.

The manual processing and microfilming of the questionnaires were performed in the Jeffersonville Census Operations Division, under the supervision of Joseph F. Arbena, Chief, and Robert L. Hagan, Population and Housing Census Operations Manager, assisted by Charles L. Adams and John C. Campbell. William L. Pangburn supervised the microfilming operation.

FOSDIC and computer processing were performed in the Processing Division under the supervision of M. Douglas Fahey, Chief, and E. Richard Bourdon and James W. Shores, Assistant Division Chiefs, Development of the automatic microfilming equipment was directed by Anthony A. Berlinsky. Publications planning, editing, and printing were performed in the Administrative and Publications Services Division, Cecil B. Matthews, Chief, under the direction of Raymond J. Koski, John F. Lanham, Jr., and Geraid A. Mann.

Robert B. Volght, Special Assistant in the Office of the Director, and Sherry L. Courtland made many important contributions to the planning and coordination of the 1970 census program.

SUGGESTED CITATION

U.S. Bureau of the Census Census of Housing: 1970 BLOCK STATISTICS Final Report HC(3)-168 Greensboro, N.C. Urbanized Area

U.S. Government Printing Office Washington, D.C., 1971

For sale by the Superintendent of Documents U.S. Government Printing Office Washington, D.C. 20402, or any Department of Commerce Field Office.

Price \$2.50

1970 CENSUS OF HOUSING

Block Statistics

GREENSBORO, N.C. URBANIZED AREA

CONTENTS

		Page
	List of HC(3) Block Statistics Reports	11
	Introduction	ı٧
	Facsimiles of Questionnaire Page and Respondent Instructions	x
TA	BLES	
1	Characteristics of Housing Units and Population, for Places of 2,500 Inhabitants or More: 1970	N.C1
2	Characteristics of Housing Units and Population, by Blocks: 1970	N.C2
transfer of the		in and the first state of the local state of the state of t

Maps identifying the blocks covered herein are included in or accompany this report.

LIST OF HC (3) BLOCK STATISTICS REPORTS

The specific names listed below each State refer to urbanized areas; "Selected Areas" refer to other areas of the State which have contracted with the Census Bureau to provide block statistics.

numb	t er Area	Report number	Агеа	Report number	Area	Report number	Area
1	ALABAMA	36	Hartford	69	Decatur	I	MARYLAND
		37	Meriden	70	Joliet	100	n-Iti
1	Birmingham	38	New Britain	71	Peoria	106	Baltimore
2		39	New Haven	72	Rockford	107	Selected Areas
3	Huntsville	40	Norwalk	73	Springfield		
4	Mobile	41	Stamford	74	Selected Areas	ļ	
5	Montgomery Tuscaloosa	42	Waterbury			1	MASSACHUSETTS
7	Selected Areas	1		1	INDIANA		
'	Selected Aleas	ł				108	Boston
1		1	DELAWARE	75	Anderson	109	Brockton
	ALASKA	43	Wilmington	76	Evansville	110	Fall River
1.	Coloria di Annon	1	······································	77	Fort Wayne	111	Fitchburg-Leominster
8	Selected Areas		DISTRICT OF COLUMBIA	78	Indianapolis	112	Lawrence-Haverhill
		[DISTRICT OF COLOMBIA	79	Lafayette-West Lafayette	113	Lowell
	ARIZONA	44	Washington	80	Muncie	114	New Bedford
1	Phoenix			81	South Bend	115	Pittsfield
9				82	Terre Haute	116	Springfield-Chicopee-Holyoke
10	Tucson Selected Areas		FLORIDA	83	Selected Areas	117	Worcester
{ ''	Selected Areas					1	
1		45	Fort Lauderdale-Hollywood		IOWA	1	
	ARKANSAS	46	Jacksonville	04	Cadax Da-ida		MICHIGAN
12	Fort Smith	47	Miami	84 85	Cedar Rapids Davenport-Rock Island-Moline	110	A A
13	Little Rock-North Little Rock	48	Orlando	86 86	Des Moines	118	Ann Arbor
14	Pine Bluff	49	Pensacola De Decembro	87	Dubuque	120	Bay City Detroit
15	Selected Areas	50 51	St. Petersburg	88	Sioux City	120	Flint
1 ''	Selected Aleas	52	Tallahassee	89	Waterloo	122	Grand Rapids
		53	Tampa West Balan Baseb	90	Selected Areas	123	Jackson
	CALIFORNIA	54	West Palm Beach	30	Selected Aleas	124	Kalamazoo
16	Bakersfield	54	Selected Areas		KANGAO	125	Lansing
17	Fresno				KANSAS	126	Muskegon-Muskegon Heights
18	Los Angeles-Long Beach]	GEORGIA	91	Topeka	127	Saginaw
119	Oxnard-Ventura-Thousand Oaks	55	Albany	92	Wichita	128	Selected Areas
20	Sacramento	56	Atlanta	93	Selected Areas	1.20	
21	Salinas	57	Augusta	00		1	
22	San Bernardino-Riverside		Columbus				1011120071
23	San Diego	59	Macon		KENTUCKY	1	MINNESOTA
24	San Francisco-Dakland	60	Savannah	94	Lexington	129	Duluth-Superior
25	San Jose	61	Selected Areas	95	Louisville	130	Minneapolis-St. Paul
26	Santa Barbara			96	Selected Areas	131	Selected Areas
27	Simi Valley						
28	Stockton		HAWAII		LOUISIANA	į.	
29	Selected Areas	62	Honolulu		LUUISIANA	1	MISSISSIPPI
		63	Selected Areas	97	Baton Rouge	1	Mississirri
	COLORADO			98	Lafayette	132	Biloxi-Gulfport
l				99	Lake Charles	133	Jackson
30	Colorado Springs		IDAHO	100	Monroe	134	Selected Areas
31	Denver	64	Boise City	101	New Orleans		
32	Pueblo	l	-	102	Shreveport	l	MISSOURI
33	Selected Areas		ILLINOIS		·		
				i i i	MAINE	135	Kansas City
	CONNECTICUT	65	Aurora-Elgin			136	St. Joseph
		66	Bloomington-Normal	103	Lewiston-Auburn	137	St. Louis
34	Bridgeport	67	Champaign-Urbana	104	Portland	138	Springfield
35	Bristol	68	Chicago-Northwestern Indiana	105	Selected Areas	139	Selected Areas

Report number

Area MONTANA 140 Billings 141 **Great Falls** 142 Selected Areas NEBRASKA 143 Lincoln 144 Ornaha 145 Selected Areas NEVADA Las Vegas 146 147 Reno **NEW HAMPSHIRE** 148 Manchester 149 Selected Areas **NEW JERSEY** 150 Atlantic City 151 Trenton 152 Vineland-Millville 153 Selected Areas NEW MEXICO 154 Albuquerque Selected Areas 155 **NEW YORK** 156 Albany-Schenectady-Troy 157 Binghamton 158 Buffalo

New York-Northeastern 159 New Jersev Part 1 - New York City Part 2 - New York Portion **Outside New York City** Part 3 - Northeastern New Jersey 160 Rochester Syracuse 161 Utica-Rome 162 Selected Areas 163 NORTH CAROLINA

207

Scranton

164 Asheville

165 Charlotte 166 Durham

		•	
	Report	_	Report
1	number	Area	number
•	167	Fayetteville	1 208
	168	Greensboro	200
1	169	High Point	210
i	170		1210
	170	Raleigh	
	172	Wilmington Winston-Salem	
	173	Selected Areas	211
l	173	Selected Aleas	1 211
Ì		NORTH DAKOTA	1
	174	Fargo-Moorhead	
	1/4	rargo-moornead	212
ļ		0410	212
i		0110	214
i	175	Akron	214
	176	Canton	215
	177	Cincinnati	
1	178	Cleveland	í
	179	Columbus	216
	180	Dayton	217
	181	Hamilton	217
	182	Lima	
	183	Lorain-Elyria	
	184	Mansfield	218
	185	Springfield	218
	186	Steubenville-Weirton	215
	187	Toledo	220
	188	Youngstown-Warren	222
	189	Selected Areas	1 222
		OKLAHOMA	
	190	Lawton	223
	191	Oklahoma City	224
	192	Tulsa	225
	193	Selected Areas	226
	100		227
		OREGON	228
		UNEGON	229
-	194	Eugene	230
	195	Portland	231
	196	Salem	232
	197	Selected Areas	233
			234
		PENNSYLVANIA	235 236
		Alle states Bastlebase Factor	230
	198	Allentown-Bethlehem-Easton	238
	199	Altoona	239
,	200	Erie	240
,	201	Harrisburg	241
1	202	Johnstown	242
	203	Lancaster Obiledelebie	243
	204	Philadelphia Distributed	244
	205	Pittsburgh Reading	245
	206	Requiriy	246

rt ber	Area
8 9	Wilkes-Barre York
0	Selected Areas
	RHODE ISLAND
1	Providence-Pawtucket- Warwick
	SOUTH CAROLINA
2 3 4 5	Charleston Columbia Greenville Selected Areas
	SOUTH DAKOTA
6 7	Sioux Falls Selected Areas
	TENNESSEE
8 9 10	Chattanooga Knoxville Memphis Nashville-Davidson
2	Selected Areas
	TEXAS
13 14 15 16	Abilene Amarillo Austin Beaumont Brownsville
28 29	Corpus Christi Dallas
10 31	El Paso Fort Worth
32 33	Galveston Harlingen-San Benito
34	Houston
35 36	Laredo Lubbock
37	McAllen-Pharr-Edinburg
38	Midland
39	Odessa Doct Arthur
10 11	Port Arthur San Angelo
12	San Antonio

Sherman-Denison

Texas City-La Marque

Texarkana

Tyler

Report number Area 247 Waco 248 Wichita Falls 249 Selected Areas

UTAH

250 Ogden 251 Provo-Orem

252 Salt Lake City

VERMONT

253 Selected Areas

VIRGINIA

- 254 Lynchburg 255 Newport News-Hampton
- 256 Norfolk-Portsmouth
- 257 Richmond
- 258 Roanoke
- 259 Selected Areas

WASHINGTON

- 260 Seattle-Everett
- 261 Spokane
- 262 Tacoma 263 Selected Areas

WEST VIRGINIA

- 264 Charleston
- 265 Huntington-Ashland
- 266 Wheeling
- 267 Selected Areas

WISCONSIN

- 268 Green Bay
- 269 Kenosha
- 270 Madison
- 271 Mitweukee
- 272 Racine 273 Selected Areas

WYOMING

274 Selected Areas

PUERTO RICO

- 275 Mayagüez
- 276 Ponce
- 277 San Juan
- 278 Selected Areas

INTRODUCTION

GENERAL	IV.
Urbanized areas	IV.
Maps and block identification	IV
Content of the tables	۷
Symbols	v
Data collection procedures	v
Processing procedures	VI
DEFINITIONS AND EXPLANATIONS OF SUBJECT CHARACTERISTICS	VI
Self-enumeration and census questionnaire	vi
Comparability with 1960 data	VI
Total population	VII
Housing units and group quarters	VII
Year-round housing units	VII
Occupied housing units	VII
Race	VII
Tenure	VIII
Plumbing facilities	VIII
Units in structure	VIII
Persons per room	VIII
Average number of rooms	VIII
Average value	VIII
Average contract rent	VIII
One-person households	VIII
With female head of family	VIII
With roomers, boarders, or	іх
lodgers	
ACCURACY OF THE DATA	
	IX
Block number check	iX
FACSIMILES	Х
Questionnaire page showing 100-percent housing questions	х
Respondent instructions for the 100-percent housing questions	XI
0 ()	

GENERAL

This report presents statistics from the 1970 census, by blocks, on general characteristics of housing units and population. Legal provision for this census, conducted as of April 1, 1970, was made in the Act of Congress of August 31, 1954 (amended August 1957), which codified Title 13, United States Code.

١V

١V

IV

v

v

v

٧Ł

٧I

٧ł

This report series contains 278 reports (as listed on page II). Most of the reports (236) relate to a specific urbanized area, as well as to some nearby contiguous territory included for reasons explained below in the section on "Urbanized areas." The remaining reports (42) relate to other types of areas (e.g., smaller cities, counties, etc.) where local authorities contracted with the Census Bureau to collect, process, and publish the data on a block basis. In 1960, a similar contractual technique was utilized but the basic block statistics program was limited generally to cities of 50,000 inhabitants or more (i.e., the built-up fringes around the cities were not covered).

A major portion of the information compiled from the 1970 Census of Housing will appear in Volume I, Housing Characteristics for States, Cities, and Counties. For a description of Volume I, as well as other elements of the data dissemination program of the 1970 Population and Housing Census, see the "Publication and Computer Summary Tape Program" statement at the end of this report.

Urbanized areas.—An urbanized area consists of a central city, or cities, and surrounding closely settled territory. The central city must have reported a population of 50,000 or more in 1960, in a special census conducted by the Census Bureau since 1960, or in the 1970 census. Under certain circumstances, "twin cities" with a combined population of 50,000 or more form the basis of an urbanized area. More detailed information on the criteria used to designate urbanized areas and determine their boundaries appears in the 1970 Census of Housing HC(1)-A reports and the 1970 Census of Population PC(1)-A reports.

As suggested by the rules above, the urbanized areas ultimately used in the tabulations of the 1970 census could not be completely recognized or defined until the final population counts were available. Since the precise delineation and numbering of blocks is quite costly and is therefore done only for areas where block statistics will be prepared, a preliminary determination of each urbanized area was made prior to the actual enumeration. The preliminary boundaries were purposely drawn somewhat beyond the anticipated final boundaries because the information on density of settlement was not yet available. Thus, for virtually all urbanized areas, there is some immediately adjacent territory for which the information was collected on a block basis. Because the extra cost of tabulating and publishing the block data for this type of territory is comparatively minor, data for blocks outside urbanized areas appear in the reports for those areas. On the other hand, block data are generally not provided for urbanized areas which are recognized for the first time in 1970.

Maps and block identification .- The maps included with these reports identify the location and number of each block and the boundary and number of each census tract or block numbering area.

A block is usually a well-defined rectangular piece of land bounded by streets or roads. However, it may be irregular in shape or bounded by railroad tracks, streams, or other features. The block is the specific numbered area as shown on the map.

Census tracts are small areas into which large cities and metropolitan areas are divided for statistical purposes. Tract boundaries are established cooperatively by a local committee and the Bureau of the Census and are generally designed to achieve some uniformity of population characteristics, economic status, and living conditions. Initially, the average tract had about 4,000 residents. Tract boundaries are established with the intention of being maintained over a long time so that comparisons may be made from census to census.

In untracted places, block numbering areas are used. They are established by arbitrarily dividing the city along major streets, railroads, or other physical boundaries to facilitate numbering the blocks in groups of fewer than 1,000. The boundaries of block numbering areas have no statistical significance but are merely for convenience in mapping and tabulating.

In numbering the blocks, a separate series is used for each census tract or block numbering area. Thus, the location of each block for which data are presented is determined by referring both to the block number and the census tract or block numbering area. In some cases, a city or other political boundary divides a block. The data shown are for the block represented by the land area as bounded and numbered on the block map.

The block number was assigned to each block on a map suitable for block numbering, prior to the enumeration. In some instances, the map was several years old and did not recognize construction of new streets or disappearance of others. Insofar as possible, the map was corrected for changes that were discovered prior to enumeration. In other cases, it was not feasible to make corrections. Hence the map does not always reflect the blocks as they existed on the ground at the time of the enumeration. For example, a block as shown on the map may have been divided into two blocks. The housing units in the newly subdivided blocks would be assigned the one block number shown on the map even though two blocks existed at the time of enumeration. On the other hand, two blocks as shown on the map may have been merged into one. In the enumeration, the intent was to identify which housing units were physically located in each of the two former blocks and assign the respective block number to each portion, even though only one block existed at the time of enumeration.

Content of the tables.—In the urbanized area block publication program, table 1 summarizes the statistics for each place of 2,500 inhabitants or more and table 2 contains the statistics for the individual blocks summarized to the tract or block numbering area. In the contract block program, one table provides statistics for individual blocks as well as summaries for each tract or block numbering area and each place or area.

In some instances, the blocked area excludes a part of a tract or excludes the rural portion of an extended city (a city having one or more large portions, usually at the boundary of the city, with relatively low population density). Therefore, the tract and place totals cover only the blocks included in this report.

Block identification, total population, and total year-round housing units are shown for every block containing living quarters. For some blocks, the table shows total population but no housing units because all the people live in group quarters. For other blocks, the table shows housing units but no population because all the units are vacant. Blocks (or tracts) with no year-round housing units and no population are shown on the map but do not appear in the tables.

Symbols.—Percents which round to less than 0.1 are not shown but indicated as zero. A dash "-" repre-

sents zero. Three dots " . . . " indicate that the data are being withheld to avoid disclosure of information for individual housing units, or that the base for an average, percentage, or ratio is too small for it to be shown. The symbol '#'' next to a block number indicates that contract rent was allocated for 20 percent or more of the renter-occupied units. The dagger symbol (†) identifies blocks for which tabulations are not available because of processing errors. If there are any such blocks in the area covered by this report, population and housing unit counts for these blocks are presented on page XII; the summary figures for places and tracts (or block numbering areas) include data for these blocks; i.e., the totals contain the above-mentioned counts as well as imputed data for the various characteristics.

Data collection procedures. — The 1970 census was conducted primarily through self-enumeration. In 1960, self-enumeration was first introduced on a nationwide scale as a substitute for the traditional census direct interview.

A census questionnaire was delivered by postal carriers to every household several days before Census Day, April 1, 1970. This questionnaire contained certain explanatory information and was accompanied by an instruction sheet; in certain areas with comparatively large proportions of Spanish-speaking persons, a Spanish version of the instruction sheet was also enclosed.

In the larger metropolitan areas and some adjacent counties, altogether containing about three-fifths of the population of the United States, the household was requested to fill out and mail back the form on Census Day. Approximately 87 percent of the households did so. The mailedback forms were reviewed by the census enumerator (or, in some localities, a census clerk) and if the form was determined to be incomplete or inconsistent, a followup was made. The bulk of these followups were made by telephone, the rest by personal visit. For the households which did not mail back their forms, a followup was also made, in almost all cases by personal visit and in the remainder by telephone. Vacant units were enumerated by personal visit.

For the remaining two-fifths of the population, the household was requested to fill out the form and give it to the enumerator when he called; approximately 80 percent did so. Incomplete and unfilled forms were completed by interview during the enumerator's visit.

Three types of questionnaires were used throughout the country: 80 percent of the households answered a form containing a limited number of population and housing questions, and the remainder, split into 15percent and 5-percent samples, answered forms which contained these questions as well as a number of additional questions.

The subjects covered in this report are those which were collected on a 100-percent basis. That is, the questions for these subjects appeared on all three questionnaires, the 80percent, 15-percent, and 5-percent forms.

Processing procedures.—The 1970 census questionnaires were specially designed to be processed by FOSDIC (Film Optical Sensing Device for Input to Computers). Respondents and enumerators (and for some few items, census clerks) marked the answers in predesignated positions which could be "read" by FOSDIC, from a microfilm copy of the questionnaire, onto computer magnetic tape.

The tape containing the information from the questionnaires was processed on the Census Bureau's computers through a number of editing and tabulation steps. One of the end results of this operation was a computer tape from which the tables in this report were prepared on a cathode-ray-tube phototypesetting machine at the Government Printing Office. Another end result was the summary tape which is available for purchase, as described in the "Publication and Computer Summary Tape Program" statement at the end of this report.

DEFINITIONS AND EXPLANATIONS OF SUBJECT CHARACTERISTICS

Self-enumeration and census guestionnaire .--- As stated in the introductory text of this report, the 1970 census was conducted primarily through self-enumeration. The response, therefore, was based principally on the questionnaire and its accompanying instruction sheet. Furthermore, census takers were instructed to read the questions directly from the questionnaire in their telephone and personal visit interviews. The questionnaire page containing the housing questions asked on a 100-percent basis and the page of the respondent instruction sheet which relates to these questions are reproduced on pages X and XI, respectively. The definitions and explanations given below for each subject are, to a considerable extent, drawn from various technical and procedural materials used in the collection of the data. This material helped the enumerative personnel to understand more fully the intent of each question and thus to resolve problems or unusual cases. Also included is certain explanatory information to assist the user in the proper utilization of the statistics.

Comparability with 1960 data.—Although the 1970 data are generally comparable with the data collected in 1960, certain changes have been introduced. The 1960 inquiry regarding owner occupancy has been subdivided to show a separate category for cooperatives and condominiums in 1970. The 1960 question on cooking equipment was broadened to cover "complete kitchen facilities" in 1970; i.e., an installed sink with piped water, a range or cookstove, and a mechanical refrigerator. On the other hand, the 1960 question on "condition of housing unit" (i.e., sound, deteriorating, or dilapidated) was eliminated because of serious problems with response reliability.

There have also been changes in the scope of some of the tabulations. Data on characteristics of housing units are limited in 1970 to yearround units because of the difficulty of obtaining reliable information for vacant units held for migratory labor or for seasonal occupancy. Moreover, the total counts of housing units given in this report for each block, tract or block numbering area, and place or area are limited to yearround housing units. (Counts of the total housing inventory, including vacant units held for migratory labor and seasonal occupancy, are given for census tracts in series PHC(1), and for States, cities, and counties in series HC(1)-A and HC(1)-B.)

The tabulations on value and contract rent refer to slightly different sets of housing units in 1970 than in 1960. Summarized generally, the difference is that the 1970 data exclude units on places of 10 acres or more whereas the 1960 data exclude units on farms; more specific information can be obtained by comparing the rent and value definitions in the present report with those in 1960 Census of Housing Volume I. Separate figures are shown in this report for occupied units with Negro head of household. In 1960, this type of tabulation related to the total of all household heads other than white; Negro household heads constituted 95 percent of this total in 1960 for the Nation as a whole, but this proportion varied widely among areas.

Total population.—The total population is the count of all persons living in the block including those in group quarters. The population for each block is subdivided into the following groups expressed as percent of the total population: Negro, in group quarters, under 18 years, and 62 years and over.

In accordance with census practice dating back to 1790, each person enumerated in the 1970 census was counted as an inhabitant of his usual place of residence, which is generally construed to mean the place where he lives and sleeps most of the time. This place is not necessarily the same as his legal residence, voting residence, or domicile. In the vast majority of cases, however, the use of these different bases of classification would produce substantially the same statistics, although there may be appreciable differences for a few areas.

Implementation of this practice has resulted in the establishing of residence rules for certain categories of persons whose usual place of residence is not immediately clear. Furthermore, this practice means that persons were not always counted as residents of the place where they happened to be found by the census enumerators. Persons without a usual place of residence were, however, counted where they were enumerated. Detailed information on residence rules is given in the 1970 Census of Population PC(1)-A reports.

Housing units and group quarters.— All living quarters are classified in the census as either housing units or group quarters. Usually, living quarters are in structures intended for residential use (e.g., a one-family home, apartment house, hotel or motel, boarding house, mobile home or trailer, etc.). Living quarters may also be in structures intended for nonresidential use (e.g., the rooms in a warehouse where a watchman lives), as well as in tents, caves, old railroad cars, etc.

A housing unit is a house, an apartment, a group of rooms, or a single room occupied or intended for occupancy as separate living quarters. Separate living quarters are those in which the occupants do not live and eat with any other persons in the structure and which have either (1) direct access from the outside of the building or through a common hall or (2) complete kitchen facilities for the exclusive use of the occupants. The occupants may be a single family, one person living alone, two or more families living together, or any other group of related or nonrelated persons who share living arrangements (except as described in the next paragraph on group quarters). Both occupied and vacant housing units are included in the housing inventory, except that mobile homes, trailers, tents, etc. are included only if they are occupied.

Group quarters are living arrangements for institutional inmates or for other groups containing five or more persons not related to the person in charge. Group quarters are located most frequently in institutions, boarding houses, military barracks, college dormitories, fraternity and sorority houses, hospitals, monasteries, convents, and ships. A house or apartment is considered group quarters if it is shared by the person in charge and five or more persons unrelated to him, or if there is no person in charge, by six or more unrelated persons. Information on the housing characteristics of group quarters is not collected in the census.

Year-round housing units .--- Data on housing characteristics in the 1970 census reports are limited to yearround housing units; i.e., all occupied units plus vacant units intended for year-round use. Vacant units intended for seasonal occupancy and vacant units held for migratory labor are excluded because it is difficult to obtain reliable information for them. In this report, the housing unit counts are also limited to year-round units. Counts of the total housing inventory, however, are given for census tracts in series PHC(1), and for States, cities, and counties in series HC(1)·A and HC(1)-B.

Occupied housing units.—A housing unit is classified as occupied if a person or group of persons is living in it at the time of enumeration or if the occupants are only temporarily absent, for example, on vacation. However, if the persons staying in the unit have their usual place of residence elsewhere, the unit is classified as vacant.

A count of vacant year-round units may be derived by subtracting the sum of owner- and renter-occupied from the total number of year-round units. The count of vacant year-round units thus obtained includes units for sale or rent, units sold or rented but not yet occupied by the new owner or renter, units held for the occasional use of the owner, and units held off the market for other reasons.

Race.—The classification by race shown for occupied housing units refers to the race of the head of the household occupying the unit. Units with Negro heads of household are shown separately as percentages of owner- and renter-occupied housing units. The concept of race as used by the Census Bureau does not denote clear-cut scientific definition of biological stock. Rather, the data represent essentially self-classification by people according to the race with which they identify themselves.

Tenure.—A housing unit is "owner occupied" if the owner or co-owner lives in the unit, even if it is mortgaged or not fully paid for. A cooperative or condominium unit is "owner occupied" only if the owner or coowner lives in it. All other occupied units are classified as "renter occupied" including units rented for cash rent and those occupied without payment of cash rent.

Plumbing facilities. --- The category "with all plumbing facilities" consists of units which have hot and cold piped water inside the structure as well as a flush toilet and a bathtub or shower inside the structure for exclusive use of the occupants of the unit. "Lacking some or all plumbing facilities" means that the unit does not have all three specified plumbing facilities (hot and cold piped water, as well as flush toilet and bathtub or shower inside the structure), or that the toilet or bathing facilities are also for the use of the occupants of other housing units.

Units in structure.—Statistics on the number of housing units in a structure are presented in terms of the number of units in one-unit structures and in structures of 10 or more units. The data on units in 10-ormore-unit structures, however, are based on responses to the inquiry on number of units at the building address (item A on facsimile of questionnaire), and therefore, may be understated in blocks containing structures with two or more addresses.

Persons per room.—"Persons per room" is computed by dividing the number of persons in the unit by the number of rooms in the unit. The category "1.01 or more persons per room" indicates an average of more than one person to a room. The figures are shown separately for all occupied units and for occupied units with all plumbing facilities.

Average number of rooms.—Rooms to be counted include whole rooms used for living purposes, such as living rooms, dining rooms, kitchens, bedrooms, finished recreation rooms, family rooms, etc. Not counted as rooms are bathrooms, porches, balconies, foyers, halls, half-rooms, kitchenettes, strip or pullman kitchens, utility rooms, unfinished attics, basements, or other space used for storage.

The average number of rooms (arithmetic mean) was computed by dividing the sum of the rooms for each tenure group by the number of owner- or renter-occupied units, respectively. The questionnaire contained a terminal category of "9 rooms or more." For purposes of the computation, the terminal category was given a mean value of 10. As a result, 10 rooms is the arbitrary maximum average which could be obtained for any block.

Average value.—Value is the respondent's estimate of how much the property (house and lot) would sell for if it were for sale. Value data are limited to owner occupied one-family houses on less than 10 acres, without a commercial establishment or medical office on the property. Cooperatives, condominiums, mobile homes, and trailers are excluded from the value tabulations.

The average value (arithmetic mean) was computed by dividing the sum of the values by the number of owner-occupied units for which value is shown. Value was reported in class intervals, the lowest and highest intervals being "Less than \$5,000" and "\$50,000 or more," respectively.

For purposes of the computation, the midpoints of the intervals were used except that a mean of \$3,500 was assigned for values less than \$5,000 and a mean of \$60,000 was assigned for values of \$50,000 or more. As a result, \$3,500 is the arbitrary minimum and \$60,000 is the arbitrary maximum average which could be obtained for any block. Average value is rounded to the nearest hundred dollars.

Average contract rent.—Contract rent is the monthly rent agreed to, or contracted for, regardless of any furnishings, utilities, or services that may be included. Contract rent data exclude one-family homes on a place of ten acres or more. The average contract rent (arithmetic mean) was computed by dividing the sum of the rental amounts by the number of renter-occupied units for which cash rent was paid; units for which no cash rent was paid were excluded from the computation. Contract rent was reported in class intervals, the lowest and highest intervals being "less than \$30" and "\$300 or more," respectively. For purposes of the computation, the midpoints of the intervals were used except that a mean of \$25 was assigned for rents less than \$30 and a mean of \$350 was assigned for rents of \$300 or more. As a result, \$25 is the arbitrary minimum and \$350 the arbitrary maximum average which could be obtained for any block. Average contract rent is rounded to the nearest dollar.

One-person households.—The data in this column refer to the number of housing units occupied by only one person.

With female head of family.—Housing units are occupied by either "families" or "primary individuals." The term "family" refers to the head of the household and all (one or more) other persons in the household related to the head by blood, marriage, or adoption. If nobody in the household is related to the head, then the unit is not occupied by a family but by a "primary individual."

A housing unit occupied by a "family" may or may not contain persons unrelated to the head of the family, such as roomers, boarders, servants, etc.

The category "female head of family" comprises all housing units occupied by families with female heads regardless of their marital status. Included are female heads of families with no spouse and female heads of families whose husbands are living away from their families, as for example, husbands in the Armed Forces living on military reservations.

With roomers, boarders, or lodgers.— This column refers to the number of housing units containing one or more roomers, boarders, or lodgers. Not included as "roomers, boarders, or lodgers" are foster children or wards, servants who live in, companions, and partners.

ACCURACY OF THE DATA

Editing .---- Human and mechanical errors occur in any mass statistical operation such as a decennial census. Errors during the data collection phase can include failure to obtain required information from respondents, obtaining incorrect or inconsistent information, and recording information in the wrong place or incorrectly. Errors can also occur during the field review of the enumerator's work, the clerical handling of the questionnaires, and the various stages of the electronic processing of the material. Careful efforts are made in every census to keep the

errors in each step at an acceptably low lovel. Quality control and check measures are utilized throughout the census operation. As was done for the 1950 and 1960 censuses, evaluative material on many aspects of the 1970 census will be published as soon as the appropriate data are accumulated and analyzed. A major concern in the evaluation work is to ascertain, insofar as possible, the degree of completeness of the count of both population and housing units.

The objective of the processing operation is to produce a set of statistics that describes the Nation's housing as accurately and clearly as possible. To meet this objective, certain unacceptable entries were edited.

Whenever information was missing, an allocation procedure was used to assign an entry, thereby eliminating the need for a "not reported" category in the tabulations. The assignment was based on related information reported for the housing unit or on information reported for a similar unit in the immediate neighborhood. For example, if tenure for an occupied unit was omitted but a rental amount was reported, the computer automatically edited tenure to "rented for cash rent." On the other hand, if the unit was reported as rented but the amount of rent was missing, the computer automatically assigned the rent that was reported for the preceding renter-occupied unit.

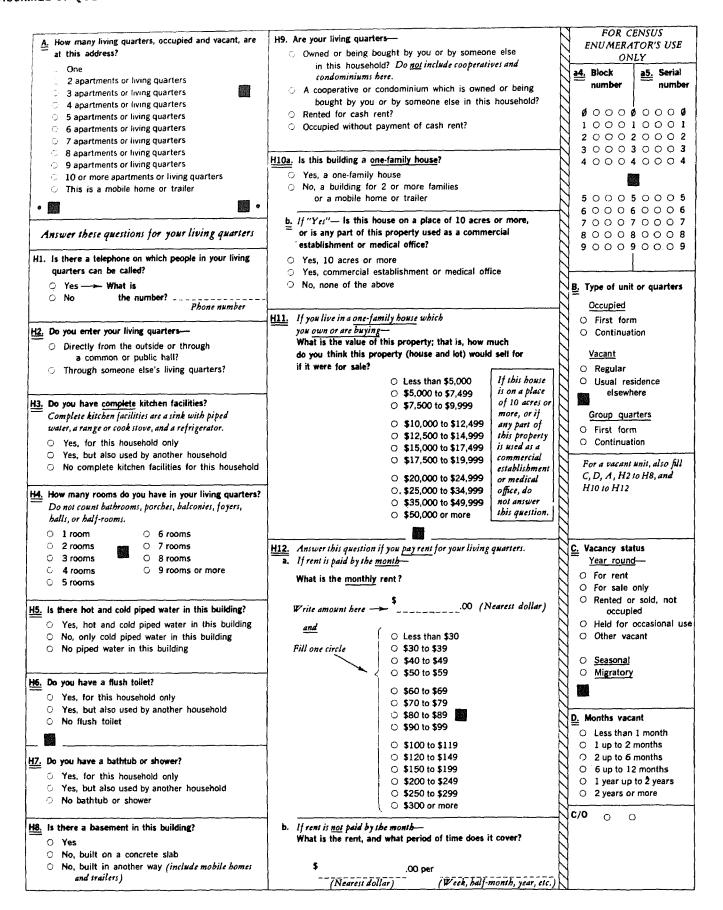
A similar procedure was used when the information reported for an item was inconsistent with other information reported for the unit. For example, if a housing unit was enumerated as having no piped water but having both a bathtub (or shower) and flush toilet for the exclusive use of the occupants of the unit, the computer edited water supply to "hot and cold water," a category considered to be consistent with the reported bathing and toilet facilities. Specific tolerances were established for the number of computer allocations that would be permitted. If the number of corrections was beyond tolerance, the questionnaires in which the errors occurred were clerically reviewed. If it was found that the errors resulted from damaged questionnaires, improper microfilming, faulty reading by FOSDIC of undamaged questionnaires, or other types of machine failure, the questionnaires were reprocessed.

Block number check .---- Through a detailed edit accomplished largely on the electronic computer, most of the errors in reporting block numbers were corrected. A control tape was created, listing the block numbers shown on the map for each enumeration district and each census tract. In certain large metropolitan areas, the control tape also contained the serial numbers assigned to each housing unit in the block. For each questionnaire, the computer compared the serial number and/or the block number, the enumeration district, and the census tract to the control tape. When an inconsistency was detected or when the block number on the questionnaire was blank, the computer changed the block number or assigned a number that was consistent with the control tape.

Specific tolerances were established for the number of block number changes and reassignments that would be permitted for each enumeration district. If the number was beyond tolerance, a clerical review was performed. In the clerical review, the enumerator's records were examined for comments and explanations, the addresses of the housing units involved were checked with the map, and block numbers were assigned as appropriate. Clerical review was required also when the control tape contained block numbers which were not reported by the enumerator.

INTRODUCTION-Continued

FACSIMILE OF QUESTIONNAIRE PAGE SHOWING 100-PERCENT HOUSING QUESTIONS



INTRODUCTION-Continued

FACSIMILE OF RESPONDENT INSTRUCTIONS FOR THE 100-PERCENT HOUSING QUESTIONS

- A. Mark only one circle. This address means the house or building number where your living quarters are located.
- H1. Mark Yes and enter telephone number, even if the telephone is in another apartment or building.
- H2. Mark the second circle only if you must go through someone else's living quarters to get to your own.
- H3. The kitchen sink, stove, and refrigerator do not have to be in the same room.

Also used by another household means that someone else who lives in the same building, but is not a member of your household, also uses the equipment. Mark this circle also if the occupants of living quarters now vacant would also use the equipment.

- H4. Count only whole rooms used for living purposes, such as living rooms, dining rooms, kitchens, bedrooms, finished recreation rooms, family rooms, etc. Do not count kitchenettes, strip or pullman kitchens; utility rooms; or unfinished attics, basements, or other space used for storage.
- H5. Mark hot water even if you have it only part of the time.
- H6, H7. See instructions for H3 for meaning of Also used by another household.
- H8. A house has a basement if there is enclosed space in which persons can walk upright under all or part of the building. A house on a concrete slab has no basement and no air or crawl space below it. A house built in another way is one directly on the ground or resting on a foundation or posts to provide crawl space.
- H9. Owned or being bought means that the living quarters are owned outright or are mortgaged. Also mark Owned or being bought if the living quarters are owned but the land is rented.

Mark **Rented** for cash rent if any money rent is paid. Rent may be paid by persons who are not members of your household.

Occupied without payment of cash rent includes, for example, a parsonage, a house or apartment provided free of rent by the owner, or a house or apartment occupied by a janitor or caretaker in exchange for services.

- H10. A commercial establishment is easily recognized from the outside; for example, a grocery store or barber shop. A medical office is a doctor's or dentist's office regularly visited by patients. If your house is on a place of 10 acres or more and also contains a commercial establishment or medical office, mark Yes, 10 acres or more.
- H11. Include the value of the house, the land it is on, and any other structures on the same property. If the house is owned but the land is rented, estimate the combined value of the house and the land.
- H12. Report the rent agreed to or contracted for, even if the furnishings, utilities, or services are included.
 - a. If you pay rent by the month, write in the amount of rent and fill one circle.
 - b. If rent is not paid by the month, answer both parts of b. For example, \$20 per week, \$1,500 per year, etc.
- H13. If exact costs are not known, estimate as closely as possible. Report amounts even if bills are unpaid or are paid by someone else. If the bills include utilities or fuel used also by another apartment or a business establishment, estimate the amounts for your own living quarters. If gas and electricity are billed together, enter the combined amount on the electricity line and bracket ({) the two utilities.

CORRECTION NOTE

(The revisions described below are not reflected in the tables of this report.)

The following figures refer to blocks in Guilford County for which tabulations are not available (see explanation of dagger symbol (\dagger) on page V of text):

Veren a service of

		Year-round
Block	Population	housing units
Tract 125.05 Block 203	43	14
Block 204	45	15
Block 205	49	16
Block 206	64	17
Block 207	213	56
Block 208	179	49
Block 209	93	33
Block 210	29	5
Block 211	110	27
Block 212	98	31
Block 214	67	23
Block 215	51	16
Block 216	65	22
Block 218	42	13
Block 219	42	16
Block 220	38	10
Block 221	133	34
Block 222	18	4
Block 223	96	35
Block 301	10	3
Block 302	69	27
Block 304	26	9
Block 306 Block 307	61	18
Block 308	96	27
Block 309	47	16
Block 310,	61 45	18
Block 311,	320	14
Tract 127,02 Block 212	470	90
Block 213	71	112 22
Block 215	38	12
Block 216	97	29
Block 218	39	10
Block 301	187	48
Block 302	94	25
Block 303	94	25
Block 304	14	2
Block 305	31	8
Block 306	48	16
Block 307	56	18
Block 308	37	10
Block 309	34	10
Block 310	23	6
Block 314	16	6
Block 315	164	40
Block 401,	45	12
Block 402	21	9
Block 403	97	30

In Guilford County, the following are counts for omitted blocks:

Block		Population	Year-round housing units
Tract 125.05	Block 303	13	4
	Block 305	25	7
Tract 127.02	Block 311	17	4
	Block 404	32	8
	Block 405	3	2
	Block 406	97	21
	Block 407	26	8

In Guilford County tract 120, the data shown for block 415 $\,$ (which is nonexistent) refer to block 210.

In Guilford County, portions of the data in tract 124.03, blocks 101 and 108 refer to tract 124.01, blocks 101 and 108 respectively. The corrected population and year-round housing unit counts for these blocks are: tract 124.01, block 101--352 and 94 and block 108--79 and 23; and tract 124.03, block 101--987 and 392 and block 108--135 and 38.

In Guilford County tract 126.01, the data shown for block 205 (which is nonexistent) refer to block 116. In tract 128.01, the data shown for block 205 (which is nonexistent) refer to block 201.

In Guilford County tract 134,02, a portion of the data shown for block 920 refers to block 919. In addition, the data shown for block 946 (which is nonexistent) refer to tract 135,01, block 946. The corrected population and year-round housing unit counts for these blocks are: tract 134.02, block 919--66 and 25 and block 920--2 and 1 and tract 135.01, block 946--10 and 5.

Table 1. Characteristics of Housing Units and Population, for Places of 2,500 Inhabitants or More: 1970

North Carolina

Ξ
tex
See
bols.
ΣΥΠ
ţ
ž
mec
pud
Ð
6 6
ğ
2
ent
(peri
Les -
figu
ved
deri
Ę
0.50
num base fe
in in
Ē
50
its.
5
usin
르
50
Ē
ŧ
d vacant
ŕ
10
0200
1 se
nooc
e vc
clud
o excl
iDoto e

		Percent	1 af total	Percent af total papulation		Year-round housing units	ousing units							Õ	cupied ho	Occupied housing units						
					·····		Units in	·		Owner	ner				Renter	ter		l.	1.01 or more dersons per room			
Places	Total Popula Negro q	, 9 Kegro	ln oup uar- ters	Un- 62 der years 18 ond years over	2 3 a 1 1 0 10 1	Lacking some or all plumbing tacili- ties	One unit struc- tures	Struc- tures of 10 or more units	total	Lacking some or all Ave fumbing num facili- ties ro	Average number Av of rooms (do	Average P value co (dollars) Neg	Per- cent Vegro	Lacking some or all plumbing facili- tatal ties	-	Average Average number of rooms (dol	Average con- tract P rent ci (dollars) Nec	Per- cent Vegro	With oil plumb- ing facili- ties	th b- ng person th- house- holds	e-female head is family	With room- ers, board- ers, t or v lodgers
Greensboro		144076 28	•	33	9 45553	577	34651	2175	25431	254	6.0 2	20100	16	8265 4	451	4.2	87	36 3	3136 3049	49 6880	0 4683	3 1424

	(Data e	7	ent of to				atory hou ar-round l			ninimum	base for	derived f	igures (p	ercent, c	overage,		meaning d housin		ols, see	text]				
Blacks								Units	in –			Owner					Renter			per	r more sons room			
Within Census Tracts	Total popu- la- tion	Ne, gro	ln group quar- ters	Un- der 18 yeors	62 years and over	Total	Lack- ing some or all plumb- ing facili- ties	One- unit struc- tures	Struc- tures of 10 or more units	Total	Lack- ing some or all plumb- ing facili- ties	Aver- age num- ber of rooms	Aver- age value (dal- lars)	Per- cent Negro	Tot o l	Lack- ing some ar all plumb- ing facili- ties	Aver- age num- ber of rooms	Aver- age con- tract rent (dal- lars)	Per- cent Negro	Total	With all plumb- ing focili- ties	One- person house- holds	With female head of family	With room- ers, board- ers, or lodg- ers
101 104 105 106 107 108 109 112 114	3237 14 51 77 13 214 20 30 10 63	17 37 100 100 90 80 100 100 83		35 36 55 44 39 36 30 50 10 44	7 7 6 12 - 1 10 7 10 2	1074 4 12 24 4 59 7 8 3 15	16 5 1 1 	925 12 24 59 7 8 	8	602 6 11 52 4 1 	5 1 1	4.9 4.2 4.7 5.2 	10000 4400 8300 13100	17 - 100 87 79	421 6 12 7 3 7	1) 	4.2 4.0 4.3 5.4 4.0	75 62 58 113 64	11 50 100 86 	111 4 5 6 - 3 5	1111 4 5 6 3 5	112 2 6 1 1	133 8 4 1	29
115 201 202 203 204 205 206 207 208	70 29 113 63 164 59 68 89 68 89 68 24	86 83 18 - - - -		46 45 35 48 27 37 46 42 41 38	 22734727 7	17 9 35 17 60 19 20 25 18 5		17 9 24 16 49 19 16 23 15 5		15 6 16 8 26 14 9 15 10 2		5.3 5.5 4.5 4.6 4.3 4.4 4.7 4.9	13300 13300 9900 8800 8100 9600 9300 9300 9300 10400	87 100 19 - 4 - - - - -	2 3 18 7 33 5 11 9 7 3		4.1 4.3 4.4 4.8 4.0 4.2 4.1	74 69 81 100 70 74 59	11 	2 - 633 - 4552	2 - 3 - 4 5 5 2	- 1 2 7 1 2 1 1	4 	-
209	93 24 15 248 105 43 50 35 18 51	6	-	37 38 13 34 35 16 32 29 33 35	5 13 27 6 5 9 4 - - 6	32 8 74 30 16 17 23 8 20		26 7 74 30 16 16 16 10 1		14 4 52 21 15 12 10		4.7 5.0 4.9 5.1 - -	9800 9500 10300 10300 10300 6500		18 4 3 22 9 1 5 17 6 9		3.8 4.5 4.9 4.2 3.1 3.8 4.1	65 80 83 75 68 73 72		2 - 53 1	2 - 5 3 - - - 1	7 2 2 4 1 2 4 2 2 2	5 1 5 4 2 2 4 1 3	2 - 2 2 2
307	76 48 16 61 52 18 68 67 60	3		33 25 6 38 23 15 6 43 37 27	1 28 6 25 27 33 - 8 10	26 17 24 20 10 27 25 24		24 17 24 20 10 25 24		14 10 5 22 15 8 4 5 13		4.2 5.1 4.4 5.2 5.0 4.4 4.8 3.8 4.5	6400 12000 7900 14800 10200 8900 8700 8700 6300 12100		12 7 1 2 5 1 19 17 11		3.9 5.0 4.6 3.5 4.1 3.9	72 85 70 67 70	8 	5 	5 1 - - 1 1 3 2 2 2	3 - 5 1 1 3 3	3 3 1 1 1 1 5 2 4	2 - - - - - - - - - -
402 403 404 405 406 408 409 410 411 412	32 33 98 39 18 37 43 53 79 82			34 39 37 26 39 32 38 36 27 38	12 6 5 6 8 3 2 17 6	10 13 46 13 6 9 19 16 29 25		10 12 15 13 6 9 19 16 29 25	4	2 8 7 4 7 16 12 24 15		4.4 4.1 5.1 5.0 5.2 4.8 5.2 5.1	8400 8100 10500 10600 10600 10800 8900 11100	- - - - - - - - - - - - - - - - - - -	8 4 23 5 2 2 3 4 4 9		4.1 4.0 5.6 5.1	64 75 84	- 17 - - - - 	2 3 5 - - 2 ! 4 4	2 3 5 - - 2 1 4 4	2 4 3 ! 1 - 1 2 4 2	- 10 - - 3 3 3 3	- - - - - - -
413 414 415 416 417 419 420	27 68 94 25 38 19 27		-	22 37 35 56 13 42 41	19 7 - 3 11 15	10 23 29 6 19 6 7		5 16 19 6 3 6 7	- - - -	4 10 18 5 1 4 4		6.2 5.2 5.2	9000 10400 14800		5 12 9 1 17 2 3		4.2 4.2 4.0 3.4	69 80 108 67 		-2 4 -2 2 -	- 2 4 - 2 2 -	1 4 1 - 6 - 1	341	- 1 - - -
102 101 103 104 105 106 107 108 109 109	3608 167 245 41 62 69 36 40 74 52	2		25 25 37 37 45 48 48 45 33	18 1 2 5 2 7 11 3 -	1588 84 107 13 18 19 12 11 18 16	27	871 8 33 13 18 19 12 11 18 16	300 74 9 - - - - - - -	699 4 11 13 19 10 9 15 14	5	5.3 4.9 5.5 5.3 5.7 5.3 5.7 5.3 5.7	12400 15100 13300 16000 15500 14000 15600 16500 16100	11111111	704 64 87 2 4 2 2 2 2 2	18 	4.0 4.0 4.1	103 131 110	7	33 1 2 2 1 1	31 1 2 2 1 1 1 1 1 1 1 1 1 1 1	333 13 12 1 2 - 2 - 1	121 5 11 2 3 1 1	36 4 12 - - - - 1
111 113 114 115 116 117 118 119 120 201 202	105 60 95 39 60 51 55 85 9 21			32 40 34 31 33 43 38 29 33 19	7 5 13 10 2 6 8 43	34 17 28 12 18 15 15 29 3 10 24		34 17 28 12 18 15 29 10		28 15 23 11 18 13 23 23 9		5.3 5.1 5.2 4.9 5.2 5.0 5.0	14100 11900 10600 10800 9700 11100 11500 8400 9800		6 2 5 1 - 2 2 6 1 16		5.3 5.0 5.3 4.0	106 110 85 87		2	2	211221	12321	1
202	63 17 8 18 71 43 13 50 38 39 56 33			25 24 - 17 35 8 18 18 15 34 24	18 47 25 28 38 19 23 28 32 8 32 8 14 12	24 7 3 9 26 14 7 20 14 16 19 10		7 26 14 7 13 14 16 14 5	1 1 1 1 1 1 1	, 9 25 11 6 11 12 16 11 2		5.2 5.2 4.9 4.5 4.5 4.1 5.2 5.1 5.0	8300 9700 8000 8600 8300 9600 9400 9900		2 3 1 9 2 7 8			94 86 78		- 1 2 - - 1 -		2 3 1 3 2 1 2 2 7	1 	1

[Data exclude vacant seasonal and vacant migratory housing units. For minimum base for derived figures (percent, average, etc.) and meaning of symbols, see text]

	<u> </u>		ent of tot			· · · · · · · · · · · · · · · · · · ·	r-round h			[etc.) and Occupi	ed housi		10015, 581		- <u></u>			
Blocks								Units	in			Owner					Renter			pe	or more rsons			
Within Census Tracts	Total popu- lo- tion	Ne- gro	In group quar- ters	Un- der 18 yeors	62 years and over	Total	Lack- ing some or all plumb- ing facili- ties	One- unit struc- tures	Struc- tures of 10 or more units	Total	Lack- ing some or all plumb- ing facili- ties	Aver- age num- ber of rooms	Aver- age value (dal- lars)	Per- cent Negro	Total	Lock- ing some or all plumb- ing facili- ties	Aver- age num- ber of rooms	Aver- age con- tract rent (dol- lars)	Per- cent Negro	per Tatal	With all plumb- ing facili- ties	One- person house- holds	With female head of family	With room- érs, boord- ers, or lodg- ers
217 218 220 303 304 305 306 306 308	16 26 34 11 56 127 32 26 10 108			25 12 18 32 17 44 50 50 3	19 27 47 36 21 29 - - 68 26	5 12 14 7 18 66 8 6 2 82 70	- - - - - 2 - - - - - - - - - - - - - -	5 12 14 7 18 34 8 4 1		4 10 14 6 10 25 7 3 	2	4.9 5.1 5.0 5.0 6.0 6.1	9000 9800 10800 6200 16200 16800 9900		1 2 - 1 8 36 1 3 82 23	···· 7 3	5.5 4.3 3.6 4.2	64 109 103 59		- - - 1		1 3 2 5 3 25 	1 2 2 4 6 - - 5 8	
310 311 312 313 314 315 316 317 401 402	35 20 12 21 8 3 16 15 126 77 50			31 10 8 29 13 7 34 34 40	23 25 42 33 38 31 73 14 8	15 10 8 7 4 2 6 7 34 21 14	2	10 8 7 6 7 34 19 14		7 6 7 2 3 32 20 12	1	5.8	8300 14500 9600 9100 35400 15500 15600		8 4 2 - 4 2		3.8	73				4 3 5	2 1 -2 1 1	
404 406 407 408 410 410 411 412 413	353 7 117 12 46 85 44 63 66	13	2	12 29 20 17 13 19 27 14 30	31 29 3 17 33 33 16 24 18	263 2 151 4 17 31 10 20 24		9 17 31 10 20 24	143	1 14 29 9 16 22		4.1 4.4 6.8 5.3 4.5	7800 8400 7900 6300 7300		210 53 2 1 4 2		3.4	85 183 	18 - 4 - 4 - 4 - 4 - 4 - 4 - 4 - 4 - 4 -	1		108 16 3 3 8	8 2 2 2 1 3 2	2 2 1 - -
103 104 107 108 109 110 111 112 112 113 114 114 115 114 115 114 115 116	1384 335 24 19 99 103 41 44 13 127			23 20 8 32 28 25 24 14 31 24	16 15 25 16 20 20 25 31 17	506 117 12 6 32 35 11 19 4 39		430 112 6 32 34 11 19 39	3	365 95 10 4 29 33 11 16 37 37		5.1 4.9 5.1 4.3 5.0	9600 9200 12300 9100 8400 9700 7600 10400		123 21 2 3 2 - 2 - 2 - 2 - 2 5		4.0 4.5	77 B4 79	4	36 8 	36 8 5 4 2 3 0	66 13 2 4 1 1	60 12 - 5 6 3 1 4	52
115# 117 118 202 204 210 211 218 220	118 42 28 62 90 45 56 6 9 123	18		22 19 11 26 30 20 11 - 33 29	25 14 11 8 10 9 13 - 11	42 13 11 25 48 13 35 4 3 37		42 13 11 25 11 13 7 36		37 13 9 23 9 3 31		5.0 5.0	8900 11000 11800 7300 9300		2 2 38 4 27 5		4.6	70		2 - 7 2	2111721.3	1 6 13 13 13	2 	1
104.01 102 103 104 105 106 110 111 112 113	2056 73 72 62 58 51 35 46 41 47			26 37 28 29 33 39 26 28 24 34	14 11 16 16 14 37 20 24 28	804 22 25 23 22 17 13 17 17 17	3	614 22 25 21 17 13 15 17	51	471 22 21 14 20 14 13 15 16 14	2	7.2 6.1 6.2 6.6 6.2 6.6 6.7 6.1 6.1	21700 24600 23500 23100 20200 16800		320 4 9 1 3 	1	4.5	131 99		8	8	163 2 1 4 3 4 2 4 1	68 2 2 4 - 5 2 2	20 - - - - - - -
114 115 116 117 118 119 120 202 202 204	42 67 155 112 60 82 27 27 27 27 27 15			5 33 22 18 5 17 26 22 27	24 9 8 - 18 2 4 19 7	21 25 77 35 36 9 10 1 6		21 17 34 24 10 16 9 10 6	- 1 - - - - - -	15 8 3 		5.1 5.6 	14100 13000 12200 14800 		4 17 71 57 34 18 1 3		4.0 4.3 4.3 3.7 4.1	96 97 96 121 76		1		3 7 23 23 11 3 1 2 2 1	4 11 2 3 1	3 - 2 3 2
208# 209 210 212 213 214 216 217 219	54 67 75 61 125 143 51 142 64 25			20 33 20 16 26 41 35 25 20 40 18	7 15 25 20 4 10 21 22 12 29	19 24 33 24 49 35 15 50 25 8 50		19 24 33 20 49 35 15 41 25 8	- - - - - - - - - - - - - - - - - - -	14 16 28 20 46 34 15 39 18 8 8		5.3 1 5.2 1 5.1 1 6.1 2 8.1 4 7.9 5 5.6 1	0500 1700 12700 3300 2300 2300 13900 18700 51600 9800 28600		5 7 5 4 3 1 11 7 42		4.2 4.6 4.4 5.7 5.9 5.0	84 73 109 343 84 - 278			2	2 7 8 5 12 - 7 3 - 23	N= 5337 27 4 2 1	1 23 1 2 1
221 222 104 02 101 102	103 72 4787 37 45	1		34 22 40	29 7 13 19 -	20 20 1592 13 13	4	20 1527 13 13	-	18 1393 13 12	2		35100 35400 53700	1	2 179 1	1 	5.0	117	3	12	11	171	2 107 1	20

BLOCK STATISTICS

GREENSBORO URBANIZED AREA N.C. - 3

[Data exclude vacant seasonal and vacant migratory housing units. For minimum base for derived tigures (percent, average, etc.) and meaning of symbols, see text]

		Per	cent of I			7		housing (average,	etc.) and Occupi	ed housir		0015, 500	e lext]			<u></u>	
Blocks								Unite	in -			Owner					Renter			per	or more sons room			
Within Census Tracts	Total popu- la- tion	Ne- gro	In graup quar- ters	Un der 18 years	62 years and over	Total	Lack- ing some or all plumb- ing facili- ties	One- unit struc- tures	Struc- tures of 10 or more units	Total	Løck- ing some or all plumb- ing facili- ties	Aver- age num- ber of rooms	Aver- oge value (dol- lars)	Per- cent Negro	Total	Lack- ing some or all plumb- ing facili- ties	Aver- age num- ber of rooms	Aver- age con- tract rent (dol- lars)	Per- cent Negro	Total	With oll plumb- ing focili- ties	One- person house- holds	With female head of family	With room- ers, board- ers, or lodg- ers
103 104 105 106 107 108 109 111 112	23 46 64 55 53 45 81 89 96 52			52 46 39 42 36 36 38 39 27 39	- 2 - 7 13 18 5 5 16 17	5 13 18 14 16 21 25 30 13		5 13 18 14 16 21 25 30 13		5 13 18 14 16 21 25 29 13		7.6 8.1 8.8 8.1 8.6 8.6 8.6 8.6 8.3	49500 47300 48900 53800 56700 56500 55000 51600 44000 58700									- - - 2 1 3	 - - 	
113 114 115 116 117 118 119 201 203 203	57 123 65 54 19 31 19 94 69	2425		37 40 32 22 37 32 19 11 30 29	16 8 11 20 11 11 36 37 19 20	17 33 23 17 17 5 12 8 37 28		17 33 22 17 17 5 12 8 36 28		16 30 17 16 17 5 12 8 32 25		6.8 7.2 8.3 8.2 7.8 8.4 7.9 7.4	49500 36500 35700 55900 50100 44500 48100 40000 35200 24200		 3 6 - - - 4 2		5.0	· · · · · · · · · · ·		- - - - -		2 - 3 1 1 1 2 1 6 6	2 1 2 1 1 - 6 2	
204	40 35 10 58 26 32 37 12 16 15	12		28 9 30 33 15 31 24 25 31 27	10 23 10 12 35 28 46 50 31 20	15 17 4 17 9 12 16 5 5 5	-	15 17 17 12 16 5 5		12 15 16 9 10 15 5 5		6.1 8.4 9.8 9.0 7.3 7.8 8.8 9.2	16800 21000 38000 56100 47600 44500 53000 60000 60000	-	3 2 1 - 2 1 - -	· · · · · · · · · · · · ·	· · · · · · · · · · · · · · · ·	· · · · · · · · · · · ·			-	1 7 3 4 1 1	3 	-
216	14 121 43 23 36 80 25 116 66 48	- - - - -		50 33 23 48 33 38 28 35 27 31	21 19 28 13 25 19 12 13 24 10	5 42 16 6 12 26 12 41 23 15		5 40 16 12 21 12 35 23 15		5 34 15 6 12 21 8 34 23 15		8.7 9.4 8.0 7.6 6.4 6.3 8.1	45500 50300 58800 52100 41800 39600 21100 23000 45200 43000		- 8 4 25 		5.6					2 9 2 - 1 2 2 5 2 1	1 3 1 - 1 1 4 2	2
307	62 55 46 26 49 82 52 58 45 29	4 4 1	-	24 36 22 35 25 18 31 33 29 24	27 27 30 12 31 28 14 7 11 31	26 19 17 9 21 32 17 19 21 21		16 19 17 21 32 17 19 8 11		17 19 17 8 20 30 17 17 2 9		8.6 9.4 9.3 7.4 7.9 7.8 6.6	38600 50000 58200 50000 37700 50800 12500 30300 3400		9 - - 1 - 2 19 3		4.1 - - - 4.1	82 			-	5 4 2 4 1 2 1 7 2	3 2 2 4 	1
402 403 404 405 406 407 408 409 401 402 403 404 405 407 408 409 401 402	56 20 41 34 33 66 23 19 65 56			21 30 29 35 12 35 35 11 32 34	23 10 17 18 18 12 4 26 3 2	25 7 16 12 13 23 9 9 21 18		24 7 14 12 11 17 7 9 21 18	-	19 5 13 12 11 16 6 17 12		6.2 1 6.0 1 6.2 2 5.5 1 5.6 1 5.2 1 5.5 1 5.5 1 5.0 1			5 2 3 - 2 7 3 3 4 6		4.0 4.3 5.5	88 95 110				6 	2 2 - 1 6 1 3 2	1
412 413 414 415 416 417 501 # 502 503	115 102 40 56 93 141 48 33 47 78		-	37 40 43 36 36 23 30 34 32	13 10 4 7 4 13 9 2 3	36 28 12 16 34 47 19 12 14 28		36 28 12 16 32 47 17 12 14 26		32 25 11 16 28 36 15 6 12 26		7.9 4 6.8 2 6.2 2 5.5 1 5.5 1 5.0 1 4.7 1 6.1 2	1000		3 1 5 10 4 5 2 2		5.0 5.4 	98 125				2 3 - 4 5 2 1 2	2 1 4 3 1 2 1	
504 505 506 509	53 194 63 54 75 34 26 160 46	27 13 - 3 1 -		41 47 36 35 39 41 35 50 41 30	8 	23 15 60 19 16 21 10 6 46 16		16 15 60 19 16 21 10 6 46 16		14 15 56 16 15 18 10 6 43 15		7.3 2: 6.2 20 6.1 2: 5.7 20 5.7 20 7.3 36 7.2 38 6.8 24	3300 3200 3300 3300 3300 3000 4800	14 9 - - - -	9 -4 2 1 3 - 2 1		4.1	76 	44 - - - - - - - - - - - - -	2 1 1	2 - 2 1 - 1 - - - -	5 1 1 - 2 1	4 1 2 1 1 1 7 7	1
515 517 518 519	63 43 43 73	-	-	38 33 33 34	8 16 12 7	20 14 14 23	-	20 14 14 23		19 12 12 21		6.9 24 7.2 42 8.3 43 8.0 48	2100		1 2 2 1	•••• ••• •••	· · · · · · · · · ·	· · · · · · · · · ·	-	- - -		2 1 2 1	2 - -	-
1052 101 102 103	2805 273 150 43	-		23 17 14 33	17 17 24 7	165 146 88 17	11 - - -	831 37 52 17	27 8 2 -	624 6 24 16	5	5.3 6.0 17	9400 7000 700	-	529 135 64 -	6 - - -	4.2 4.3 3.9 -	92 93 89		12	10 - - -	270 50 46 1	132 21 14 5	21 2 - -

N.C.-4 GREENSBORO URBANIZED AREA

	(Dato ex		ent of tot			· · · · · · · · · · · · · · · · · · ·		sing units ———— Iousing u			base for	derived I	igures (p	ercent,	average,	etc.) and Occupie	meaning ad housin		bols, se	e text]				
Blocks								Units				Owner					Renter			per	or more	<u> </u>		
Biocks Within Census Tracts	Total popu- la- tion	Ne- gro	in group quar- ters	Un- der 18 years	62 years and over	Total	Lack- ing some or all plumb- ing facili- ties	One- unit struc- tures	Struc- tures of 10 or more units	Total	Lack- ing some or all plumb- ing facili- ties	Aver- age num- ber of rooms	Aver- age value (dol- lars)	Per- cent Negro	Total	Lack- ing some or all plumb- ing facili- ties	Aver- oge num- ber of rooms	Aver- oge con- tract rent (dol- lars)	Per- cent Negro	Total	With all plumb- ing facili- ties	One- person house- hoids	With female head af family	With room- ers, board- ers, or lodg- ers
104 105 106 108 109 110 111 113 114 115	95 85 46 32 50 37 27 25 44 94			21 32 20 28 22 27 30 16 11 25	12 7 11 19 24 24 11 8 39 19	45 30 19 14 17 14 8 12 23 37		24 19 15 10 17 13 7 8 17 28		25 17 14 9 17 11 7 6 19 23		5.9 6.3 6.4 6.1 6.1 6.7 7.0 6.8 6.4 6.6	19100 19600 20300 19000 22000 23500 22100 23900 23900 20500		19 13 4 5 - 3 1 6 4 13		3.9 4.4 4.8 	88 97 105 				14 3 4 1 3 3 10 7	8 4 - 2 1 1 1 - 6	 - - - - 1
201 204 205 206 207 208 209 211 212 213	45 29 45 72 74 27 59 11 88 139			33 48 29 33 39 33 19 11 22	9 3 7 7 8 7 20 27 14 7	13 7 16 22 22 8 21 5 41 68		13 7 16 22 22 8 21 5 26 33		13 7 16 22 20 7 21 5 10 1		6.8 7.4 6.2 6.8 6.7 6.8 6.4 6.8 6.4	28300 30700 26500 29600 28100 28800 28500 22000 23300		- 2 1 - 31 65			- - - 87 85				1 3 1 1 1 2 7 19	- 2 2 2 2 2 5 1	
214 215 217 301 302 303 304 306	256 39 31 5 41 22 39 34 88 22	1		19 10 36 5 18 18 38 32 5	6 26 13 - 32 55 36 15 31 46	114 18 9 2 21 11 18 9 28 10	3	78 16 9 11 15 8 27 10	1' 	22 12 9 17 8 16 9 25 10	- - - - -	6.5 5.8 5.8 6.5 6.4 6.9 8.3 7.4 7.8	18100 21000 15400 20000 18600 25300 28300 27300 31000	-	92 6 - 3 2 3 -	3	4.0	87 				22 5 1 6 4 5 2 1	16 2 1 3 3 1	2
308 310 311 312 313# 314 315 316 317 319	45 22 29 80 50 39 33 28 24 17			40 27 24 31 24 23 33 32 8 18	33 27 24 19 12 18 33 18 33 12	15 8 11 27 18 14 11 9 8 6		15 8 11 24 13 13 11 9 8 6		15 7 10 22 11 12 11 8 8 5		8.8 8.1 7.0 7.5 6.8 7.3 8.4 8.5 8.3 10.0	41300 39500 25400 26900 20000 29100 31900 37000 38300 47000				3.4 5.1	107			12	3215523	1 2 2 2 1	1
320 321 322 323 326	64 60 72 35 40		- - 10	28 25 24 34 -	27 25 19 3 8	23 20 26 12 24	- - 2 -	23 20 26 11 2	- - 15	22 16 22 9 1	- - 2 	7.3 7.0	31600 32500 26700 28100		4 4 3 23		2.7	- 58	1 1 1 1			2 3 2 12	3 1 - -	
106.01 101 102 105 110 111 113 114 115 116	3298 168 328 90 63 55 191 29 60 144		2	25 35 28 22 21 18 20 55 27 13	16 11 15 26 19 24 16 	1318 52 114 34 24 20 93 7 26 83	14 1 4 2 - 2 2 1	929 52 110 30 18 20 32 7 10 1	13 - - - - - - - - - - -	796 45 102 27 16 18 28 6 9 -	9 1 4 1 - 1 1 -	7.5 5.6 5.8	16500 17300 16900 16900 16900 38900 17400 18500 16300 -		505 7 12 7 8 2 65 1 16 83	5 - - - 1 - - 1 - 1	4.3 5.3 5.4 4.3 4.9 3.9 4.1 3.9	97 105 106 71 108 108 112 107		32 6 2 - 1 - 4 1 -	31 6 2 - 1 - 4 1 -	288 6 12 6 5 1 35 1 6 33	120 4 12 3 2 2 5 -	19 - 1 3 - -
117 201 202 203 204 206 207 208 210 211	94 63 62 95 49 86 60 68 60 57			31 33 24 27 14 28 30 25 23 23	12 11 15 6 12 11 15 13 27 12	37 23 21 33 20 33 22 24 26 22	- - - - - 1 -	36 23 21 33 20 31 18 17 20 21		31 20 18 22 16 27 15 12 18 20		5.5 5.3 5.4 5.7 5.5 5.8 6.3 6.3 6.4	15800 12400 13700 13200 15100 17200 16600 17000 16000 18100		6330457262		4.5 5.0 6.2 4.7 5.0 3.8	102 108 151 106 100 103			- 3 1 - 1 - 1 -	85423621625	4323 - 343 - 3 - 3	
212 214 215 216 218 218 220 221 221 221 221 222 301	80 116 74 126 119 67 53 27 66 31	3		29 25 18 26 23 25 26 11 32 16	33 22 23 18 30 21 25 33 12 19	31 42 28 45 46 27 24 16 26 16		31 38 28 30 41 25 17 8 14 4		28 35 21 30 34 23 13 7 11 1		6.2 6.8 6.2 6.5 6.2 6.3 5.6	16800 15900 19000 18400 15000 15300 14300 16000 15000 		2 7 15 12 3 10 8 15 14	-	4.7 64 40 5.6 3.7 3.6 4.2 4.1 4.4	112 131 82 98 82 74 74 69 74				364 12 10 4 8 3 8 7 8	12263173-2	2
304 305 308 311 312 313 314 314	49 141 26 80 89 63 39 6 5 5			27 21 50 25 32 50 27 44 - - 8	29 5 - 10 - 18 8 33 40 50	22 68 10 37 38 2 22 11 3 2 22		12 11 7 8 13 22 11 	11 	11 25 7 7 9 18 4		5.4 4.0 4.8 5.7	14400 10900 15600	-	41 7 36 28 4 6 		4.4 3.6 3.9 3.9 4.2 	80 64 100 79 61		1 2 2		24 2 11 10 3 	4 1 7 6 1 3	1 1 1
318 319	25 28)	-	-	24 4	24 14	10 15	-	10 15	-	8 13	-	5.4 5.2	13600	-	2	• • •			-1	~	- [5	-	-

	10010 0	+	ent of to			· [· · · · · · · · · · · · · · · · · ·	ar-round h				base for		igores (p				ed housin							
Blocks								Units	in ~			Owner					Renter			per	r more sons room			
Within Census Tracts	Total popu- la- tion	Ne. gro	In group quar- ters	Un- der 18 years	62 years and over	Total	Lack- ing some or all plumb- ing facili- ties	One- unit struc- tures	Struc- tures of 10 ar more units	Total	Lack- ing some or all plumb- ing facili- ties	Aver- age num- ber of rooms	Aver- oge value (dol- lars)	Per- cent Negro	Total	Lack- ing some or all plumb- ing facili- ties	Aver- oge num- ber of rooms	Aver- oge con- tract rent (dol- lars)	Per- cent Negro	Total	With all plumb- ing facili- ties	One- person house- holds	With female head of family	With room- ers, board- ers, or lodg- ers
320 321	79 69	-	-	32 13	15 17	27 30	- -	27 30	-	21 24	-	5.6 5.3	12700 14400	-	6 6	-	5.3 5.2	114 116		-	-	3 7	1	-
106.02 101 102 103 104 105 105 106 107 108 109	3102 47 20 75 58 6 72 64 48 145	11 - - - - - - - - - - - - - - - - - -	1	24 13 35 19 31 - 19 10 15	21 26 15 17 14 33 17 22 27 15	1254 22 7 29 15 2 26 23 28 80	16 	919 15 7 25 13 19 22 19 27	1	678 17 6 23 12 10 16 11 7	2	6.6 6.9 6.3 6.8 7.2 7.4 6.7 6.7 5.9	18600 23300 19800 27200 23800 23800 26000 16000 16300	3 - 4	526 5 1 6 3 14 7 13 69	13 - - -	4.3 4.0 3.8 4.8 5.9 4.5 3.9	86 105 125 99 115 108 109	17 - - - - - - - - -	50 - - - - - - - - - - - - - - - - - - -	47 - 1 1 - 1	300 7 2 3 1 5 1 7 28	130 3 - - - 2 4 2 7	65 - - 1 - 2 2 3 4
110 111 112 113 201 202 203 205 206 207	81 34 31 55 97 52 13 15 56 4	- 12 85 - 14		9 21 3 16 3 50 31 7 30	24 29 68 27 13 2 23 13 7	46 16 25 33 15 6 10 19 1	- - - - - - - - - - - - - - - - - - -	16 11 16 19 12 3 2 12		8 7 13 5 1 2 2 6	- - - 	6.1 6.7 5.1 6.5 5.8 6.8	16000 14800 15200 20200 9900	- - - - - - - - - - - - - - - - - - -	37 8 6 11 27 12 4 8 12 		3.9 4.1 4.3 4.4 3.6 4.6 4.5 5.0	101 89 73 53 57 59 69	- - 7 83 - 17	 - 	1 - 5 3 2 - 1	16 4 9 7 5 2 3 5 3	1 2 4 7 4 - 1 2	1 1 5 4 - 2
208	33 58 42 48 9 19 60 81 126 54			24 24 21 23 - 21 20 30 14 24	36 16 24 13 33 16 25 17 22 41	14 21 19 15 6 10 22 29 59 23		11 15 16 15 6 20 21 48 19	1 1 1 1 1 1 1 1 1 1 1 1 1 1 1 1 1 1 1 1	5 10 8 4 6 12 16 35 18		5.4 7.4 5.8 5.5 6.0 5.8 5.6 5.7 6.9	9800 14900 9500 7500 12500 13100 11300 18600		8 10 7 2 1 10 13 21 4		4,4 4.3 6,1 6,0 5,2 4,8 4,4	69 68 80 62 81 98 90			- - - 1 ! 2 -	2 5 7 2 3 1 5 7 12 5	1 2 2 2 2 2 8 7 3	1 2 2 - 1 1 1 -
303	17 65 42 77 72 59 41 71 36 59	3		6 19 24 35 25 25 7 37 25 37	65 32 29 25 40 17 46 18 28 19	10 28 17 26 28 20 18 21 14 17		10 21 17 26 28 18 16 18 14 17		8 17 16 24 25 18 15 18 13 16		6.4 6.8 7.8 7.0	13100 15100 16300 20900 18200 23700 31300 23100 25900	1111111111	2 10 1 2 3 2 2 3 1	···· ··· ···	4.3 	76 		- - 1 1 -		592653 - 43 -	- 1 2 4 4 5 1 1 2 1	- - - - - - - - - - - - - - - - - - -
314 402 403 405 406 406 408 409	20 30 54 39 61 53 69 53 72		27	20 27 41 15 23 13 20 30 24	20 23 33 17 33 30 36 36 36 34 24	9 10 9 16 18 24 24 29 18 31		9 10 9 16 11 21 23 29 15 29		8 10 9 14 14 20 23 26 16 24		7.7 7.9 7.4 6.4 6.5 6.9 6.9	39200 25900 30600 24900 27000 20800 18500 19000 20900 15600	1 1 1 1 1 1 1 1 1	1 - 1 4 4 - 3 1 5			···· ····)02				2 1 3 4 9 5 5 5 2 6	1 - 1 - 523	- 2 1 1 1 2 2 - 1
501 502 503 504 505 507 508 509	29 26 96 108 67 100 70 83	- 37 43 96 76 64		28 8 34 39 30 32 40 19	7 19 9 4 21 8 4 7	12 18 35 36 25 39 24 39	- - 1 1 4 2 2	8 15 19 14 18 23 18 18		8 11 6 5 5 6 9		6.6 6.5 5.5 4.8 5.8 6.0 5.7 5.1	18800 16900 10100 7500 8200 5700 10800 12000	- 18 - 100 100 33 -	2 23 29 18 34 16 28		3.8 4.2 4.0 3.6 4.1 3.9	80 79 67 62 71 98	- 39 52 94 71 69 -	- 6 7 3 5 5 1	- - - - - - - - - - - - - - - - - - -	2 4 10 6 11 5 9	1 	- 2 3 3 1 1
102	7522 18 87 58 3 117 82 55 34 50	6 	53 - - - - - - - - - -	9 17 26 26 37 31 33 18 6	11 22 21 28 19 12 27 29 32	1796 6 42 23 3 40 30 21 14 34	25 - - - - - - - -	784 6 26 20 33 23 18 14 10	68 - - - - - - - - - - - - - - - - - - -	624 4 18 16 32 19 19 19 12 6	4	5.4 6.6 6.6 6.8 6.7 6.6 5.3	16300 11500 15200 21600 15600 15700 14300 17000	1	1083 2 21 7 7 9 1 2 26	19 	3.9 4.1 4.9 5.0 3.0	88 76 93 102 118	1	39 	38 - - - - 1 - - -	709 1 15 4 9 7 4 5 20	137 6 3 4 2 1 1	89 2 1 3 1 - 1 -
111 112 113 201 202 203 204 205 206 207	30 23 26 48 47 12 25 39 28 2 2 29 28 2 40	- - 52 - -		13 30 19 35 11 8 24 13 7	33 13 46 25 28 67 32 26 50 	19 6 11 18 21 6 10 25 20 1 20		9 6 9 16 16 6 9 8 8 6		8 9 12 15 5 6 7 7 		8.4 7.2 7.4 6.9 7.8 5.0 5.7 6.4 	17300 16500 17800 24200 18500 18000 12100 16300 		11 1 2 5 4 1 4 18 11 	- 	2.8 4.8 4.0 4.3 3.9	74 131 143 83 75				13 	1 - 4 - 2 1 1 	- - - -
209 209 210 211 301 302	40 65 17 47 28 20 48	6		10 9 12 15 15 8	28 35 17 39 40 17	36 12 24 24 12 23		13 1 9 6 3 4		9 1 10 4 3 6		6.7 • • •	16100	-	25 11 13 19 8 16		4.4 3.3 4.2 3.7 3.3 3.7	76 75 92 82 68 102		- - 1	1 - - 1	15 9 7 18 5 7	211	3

			ent of tot			Year	round h			_ <u></u>						Occupie	ed housir]
Blocks								Units	in			Owner					Renter			per	or more sons room			
Within Census Tracts	Total popu- la- tion	Ne- gro	In group quar- ters	Un- der 18 years	62 years ond over	Total	Lack- ing some or all plumb- ing facili- ties	One- unit struc- tures	Struc- turës of 10 or more units	Total	Lack- ing some or all plumb- ing focili- ties	Aver- oge num- ber of rooms	Aver- age value (dol- lars)	Per- cent Negro	Total	Lack- ing some ar all plumb- ing facili- ties	Aver- age num- ber of rooms	Aver- oge con- tract rent (dol- lars)	Per- cent Negro	Total	With all plumb- ing focili- ties	One- person house- holds	With female head of family	With room- ers, board- ers, or lodg- ers
303 304 306 307 308 309 311 312 401	25 37 480 55 87 69 116 52 108 76		28 99 19 11	- 15 12 7 25 4 13 4	28 38 - 15 29 41 12 27 15 38	17 24 1 34 54 40 55 37 55 58	1 2 3 - - - 2	2 5 7 4 12 2 17 7	- 5 - 1 17 1 16	1 3 4 6 7 2 13 10		6.8 7.6 7.1 6.1	12900		12 18 27 48 29 45 34 40 45	1 2	3.8 4.0 3.4 3.3 3.8 3.3 3.4 2.7	81 89 91 84 96 89 83 104 69		1 2 - - - - -		8 10 18 31 21 22 23 26 41	3 2 1 3 1 5 4	1 1 - 2 2 4 1 4 4
402 403 404 405 406 407 408 409 409 411	30 50 101 47 63 28 119 43 43 9	16 42 - - 1 -	22	20 29 11 11 7 15 14 16	30 18 19 21 25 21 23 9 19 44	26 21 44 26 37 17 61 20 22 4	- 1 2 3 - 1 	4 8 17 8 11 5 15 2 11		1 8 5 13 5 15 4 9	··· ··· ···	7.2	12000 11900 7800 17900 15000	- 38 - - - - - - -	20 16 34 20 22 12 41 16 11	2	3.5 4.5 3.9 3.3 3.4 3.4 3.6 4.6	69 82 97 79 80 69 74 87 84				14 10 12 12 17 10 20 6 6	- 2 9 1 4 3 4 - 3	3 1 4 5 3 10 3 1
412 503 504 506 507 508 509 510 511	7 40 5 44 7 53 10 7 57 48	11 19 		43 43 36 30 43 18 13	- 10 - 5 43 9 10 29 25 23	2 16 13 5 19 7 30 26	3 	2 5 7 4 18 6	· · · · · · · · · · · · · · · · · · ·	3 2 3 5 3 7	···· ···· ···· ···	6.0	12700		10 11 2 14 4 13 17	3	4.0 3.6 3.2 3.8 3.5	82 73 73 73 93 78	- - 9 - 14 - -	1 3 4 - 1 1	1 3 4 - 1 1	4 3 4 5 12 12	2	1 5 3 1 1
512 513 515 518 601 602 603 604 605 #	51 21 113 31 36 137 82 49 42 23	16 - - 2 -	12 29 44 - - - -	14 10 12 10 17 20 22 4 5 9	20 24 18 10 28 29 18 18 18 17 30	22 9 27 14 64 35 31 25 13	2 - - - - 1 - - - - - - - - - - - - - -	12 4 7 3 30 22 9 13 6		10 4 6 1 7 22 13 9 7 5	1 	5.2 7.3 6.1 6.2 5.3	17800 8800 13500 13200 12000 14800 		12 4 21 16 7 40 22 20 17 8	1	3.8 3.7 3.4 4.3 3.4 4.8 3.4 3.4 3.4 3.9 4.6	63 71 91 87 73 95 101 104 83		2		9 3 11 7 3 24 8 15 14 6	1 1 2 1 4 6 1 -2	
606# 607 611 612 613 614 615 701#	31 3382 14 21 18 16 18 55 16 53	11	100	16 29 10 17 25 33 18 - 9	19 -4 48 11 13 6 20 38 28	16 6 12 7 6 7 23 11 23		5 3 4 6 7 6 3 13 8 16		1 3 7 3 5 1 9 1 14	···· ··· ··· ··· ···	5.8 7.1 5.7	25800 11300 18800 14700		14 5 3 4 1 6 13 10 8		3.6 5.2 4.7 5.9 4.9 4.4	85 142 107 105 91				5323) - - 1 6 1	
703 705 705 707 708 709 710 711 712	27 36 37 31 30 41 35 59 37 15			15 25 30 16 23 27 14 24 5 20	26 22 24 29 30 12 29 9 41 7	14 13 12 12 16 16 21 20 9	- - - - - - - - - - - - - - - - - - -	10 10 11 10 12 16 14 17 14 9		6 9 8 9 12 8 13 16 15 5		7.1 6.8 6.4 6.2 6.2 6.2 6.9	1 4200 1 6600 2 2300 1 5900 20100 21100 1 7700 1 8300 2 2000 1 7800		7443 - 83543		5.3 5.9 	121				3331325644	1 2 3 1 1 -	
108.01 101 102 104 105 106 108 111 116	514 1 2 5 19 4 14 21 28 14	17 32 25	33	12 16 21 5 -	18 60 5 7 19 39 43	229 1 3 11 2 11 17 28 11	23 1 4 - 1	31 2 1 3	88 - - - 14 27 -	24 1 3	2	5.9 2	25400 		172 10 7 17 28 4	16 1 4 	2.6 3.2 2.9 3.0 1.0	76 107 77 72 81	5 10 25 -	10 1 	6 - - - -	122 7 3 13 28 3	12 1 2 	22 - 3
121 123 201 202 204 210 212 214 215 # 218	1 91 	58 - - - - - - - - - - - - - - - - - - -	100 16 69 10 - 91	9 	 33 31 33 19 3 19 3 28 11 60	1 - 4 33 4 1 20 18 27 15 11 5 5		···· 4 ··· 2 4 2 2 2 2	 12 19 11			5.4			22 20 12 18 10 5 5 5	1 	1.3 3.0 1.3 3.8 3.3 3.8 4.2 1.0 2.4	 85 64 84 67 78 57 65 37		221		- 13 19 4 10 4 10 5 5		
223 106.02 103 105 106	5 1812 21 71 26	- - 1	4 - 94 15	20 33 4	29 29 94 35	888 7 1 15	24	327 5 5	174	228 5 2	4	6.8	20700 31000 		594 2 13	17	3 9 3.1	114 66		37	36	364 2 9	82 	33 - -

			ent of to			· · · · ·	pr-round l									Occupie	ed housin							
						1		Units	ın			Owner					Renter			per	r more sons room			
Blocks Within Census Tracts	Tatal popu- la tion	Ne- gro	in group quar- ters	Un- der 18 years	62 γears and over	Total	Lack- ing some or all plumb- ing facili- tres	One- unit struc- tures	Struc- tures of 10 ar more units	Totol	Lack- ing some or all plumb- ing facili- ties	Aver- oge num- ber of rooms	Aver- age value (dol- lars)	Per- cent Negro	Total	Lack- ing some or all plumb- ing facili- ties	Aver- age num- ber of rooms	Aver- age con- tract rent (dol- lars)	Per- cent Negro	Total	With all plumb- ing facili- ties	One- person house- holds	With female head of family	With room- ers, board- ers, or lodg- ers
107 109 110 111 112 113 115 116 117 118	188 85 26 54 20 45 49 19 68 45		-	9 38 17 20 33 32 43 24	37 21 42 46 25 33 20 16 21 38	111 34 15 33 9 25 16 6 22 17		1 20 15 7 12 16 6 15 15	109 24 1 -	17 14 6 9 15 4 11		6.8 6.3 7.8 9.0 9.0 8.3 6.4 7.1	18500 21000 36000 37500 30500 31800 31800 16500 15600		110 14 1 25 3 14 - 2 11 7		4.3 4.0 4.0 2.9 	268 69 81 80 		4 - - - - - - - 3 1	4 - - - - - - - - - - - - - - - - - - -	57 12 7 20 3 12 2 1 7 3	2 1 2 3 2 1 1 	
119 120# 121 122 123 124 125 126 127 128	32 27 38 44 42 22 52 3 3 32	· · · · · · · · · · · · · · · · · · ·		16 22 13 18 14 12 28	38 26 45 34 21 46 31 19	16 13 19 20 17 32 1 3 18		13 7 15 14 10 1 12 5		13 8 11 11 2 4 3		7.0 6.5 6.7 5.5 	17400 33300 15600 10100 		3 5 7 8 18 16 24 13		5.0 4.1 4.8 4.5 3.6 4.0 	125 76 66 78 90 93 			- - 1 1 - - - - - - - -	4 6 5 9 10 13 7	2 - 5 1 2 4 	1 1 2 1 2
129 131 132 133 201 208 209 211# 212 213	54 6 7 3 25 41 39 26 35 47		-	30 33 14 32 34 28 31 26 40	17 33 14 15 23 19 9 9	21 2 2 9 12 16 11 15 14	- 	8 9 12 12 6 4 5		1 7 4 9 2 1 -	···· 2 ···· -	6.7 5.2	12300 12600		17 2 8 7 7 14 14	- 1 - 2 2	4.9 4.9 4.9 4.9 3.5 3.6	84 70 54 51 70 74		4 1 1 - 6	4	2 3 2 6 3 7 5	3 1 4 6 2 1 3	4
214 215 216 218# 220 221 222 223 225 227	86 57 17 85 59 57 4 20 4 30 36			16 19 18 17 10 21 17 19	19 12 24 12 36 32 10 37 33	42 31 9 73 35 2 13 4 13 25	- B 5 - - - - 1 -	13 8 5 11 6 5 1 4 3	1 21 10 	12 5 2 3 7 4 	- 	6.1 6.4 5.6 6.7	15400 - 		27 25 6 51 26 27 12 7	1 6 4 	3.7 3.6 5.5 3.4 3.3 3.2 2.8 4.4 3.5	75 78 71 84 67 67 96 95 74		1 2 1 3 1 	- - 2 - 3 - - - - - - - - - - - - - -	15 14 5 35 18 19 5 4	4 5 3 3 3 2 1	3 2 2 2 2 2
228 229 230 101 101 102 105 #	12 5 45 358 14 6 34 9	- - - - - - - - - - - - - - - - - - -	3	- 33 9 - 3 11	42 20 2 18 43 50 41 22	7 6 20 251 11 } 24 7	- 1 20 - 3	1 26 4 6	- 7 155 - 	3 1 15 1 4		5.2	15300 	20 	4 15 221 5 19 5	 - 19 - 3	3.1 1.9 4.2 3.7 2.0	52 53 68 77	- - 73 20 - 5	- 3 9 1 	- - - - - -	3 3 180 2 15 4		1 1 15 2 2
108 110 202 204 205 207 211 216	3 157 17 13 - 56 5	92 100 31 - 93			- 5 24 39 - 5	1 3 147 11 8 1 1 15	···· 1 7 6 ····	2 3 1 	···· 145 	 3 	···· 	···· 	···· 		146 8 8	 7 6	1.0 3.0 2.1 	46 35 48 72	- 92 100 13 - 85	4 - -	···· 4 - - 4	135 7 6	···· - - 1 ···· 6	4 1
101	10 17 17 2863 59 124	- 41 14 41 38	20 41 12 2 -	20 6 23 25 23	60 10 53 35 16 5 7	4 3 5 9 1412 26 63	 2 35 -	623 18 31		2 1 313 1	 6 	6.3 	 14300 		3 8 954 25 54 30	21 21	 2.6 3.8 4.1 3.9	83 82 73 75 75 74	- 50 19 40 43	 - - 39 2 3		 2 4 486 6 20	 - 142 4 8	 - 59 2 4
103	68 126 61 39 17 78 102 26 20 57 34 35 48 67 33 57	28 33 - 3 - 26 81 - 58 10 4 3 3 - 9 3 4		25 23 28 27 30 31 12 19 24 23 10 9 21 14 31 10 12 16	3 6 23 15 24 9 - 8 30 25 21 37 19 21 24 18	30 60 20 14 8 36 51 16 10 34 23 20 16 35 17 36		20 29 16 13 5 24 25 12 5 13 11 13 11 13 11 15 7	1 2 - 1 - 7 1 - - 6 2 - - -	- 4 93 6 - 1 4 4 5 12 9 9 4 6		- 7.1 5.4 4.8 - 4.6 6.5 6.4	18200 12900 13300 	- - - - - - - - - - - - - - - - - - -	30 56 4 5 29 45 14 5 29 45 14 5 29 15 6 7 22 29 15 22 26		4.0 4.0 4.0 4.0 4.0 4.0 4.1 4.4 3.1 3.2 3.3 4.4 3.6 4.0	105 73 71 81 88 73 62 76 76 76	43 37 29 - - 35 80 57 20 7 7 7 17 - 18 8 8 4			10 13 1 2 6 14 9 3 7 10 8 8 8 14 9 18	4 11 3 2 2 4 5 1 - 3 3 - 1 9 - 6	1 2 2 4 1 1 1 1 1 3
121 122 # 123 124 # 125 204 205	50 43 94 26 70 31 51	61	18 5 - - -	6 21 19 12 31 23 12	32 19 12 19 4 52 28	28 26 44 14 37 14 39	1 7 2 2 - 3	13 19 7 13 7 10		6 5 4 7 15	- - - - - - -	7.0 4.0 6.4	12300 9300 16700	-	19 14 34 5 29 7 19	1 2 2 1 - 1	3.7 3.4 4.0 3.8 3.0 3.8 5.1 3.1	66 68 91 89 73 113 86	- 74 100 -	- - - - - 1		10 14 10 9 	1 3 4 1 4 - 1	3 - 5 1 - 2 2

[Data exclude vacant seasonal and vacant migratory housing units. For minimum base for derived figures (percent, average, etc.) and meaning of symbols, see text]

[Ingig ex			al popule				ousing ur								Occupi	ed housin						*	
Blacks								Units	in —			Owner					Renter			per	or more sons room			
Blocks Within Census Tracts	Total popu- la- tion	Ne- gro	In group quar- ters	Un- der 18 years	62 years and over	Total	Lack- ing some or all plumb- ing facili- ties	One- unit struc- tures	Struc- tures of 10 or more units	Total	Lack- ing some or all plumb- ing facili- ties	Aver- age num- ber of rooms	Aver- age value (dol- lars)	Per- cent Negro	Total	Lack- ing some or all plumb- ing facili- ties	Aver- oge num- ber of rooms	Aver- age con- tract rent (dol- lars)	Per- cent Negro	Total	With all plumb- ing facili- ties	One- person house- holds	With female head of family	With raom- ers, board- ers, or lodg- ers
206 207 209 210 211 212 213 215 216 217#	63 105 84 91 55 104 77 89 138 44		25	16 11 31 20 26 21 4 17 40 18	19 21 17 42 24 12 14 33 17 16	40 71 31 57 19 42 71 41 41 47 16	1 - - - 2 2 2 2 1	6 19 15 15 15 17 16 18 26 12	1 31 	7 12 16 15 16 15 6 19 19 7		5.9 7.5 6.6 7.4 7.1 6.5 6.0 6.9 5.9 5.4	19400 18600 19500 13400 14100 12800 11300 10800		27 48 14 36 3 27 42 18 26 8	1 1 2 1 2	3.3 3.1 4.6 3.2 3.7 3.3 3.6 3.8 4.1	104 94 97 76 91 107 87 97 84	- 3 - - 25		1 -1 1 1 1 1	19 32 10 30 4 13 24 13 15 1	2 2 3 4 4 2 1 4 8 2	1 4 2 1 1 1 5 - 1
218# 219 220 221 222 223 224 225 226	95 81 49 55 88 81 48 70 30		12	38 32 29 35 14 22 48 14 30	6 17 16 9 19 16 13 1 17	34 20 25 24 54 33 17 40 13	2	24 17 9 10 11 15 13 5 10	- 	10 9 7 2 8 10 1 1 2		6.3 7.0 5.6 5.3 5.1	11100 18400 11700 9600 		20 11 12 22 42 23 15 35 9		5.0 4.9 3.7 4.0 3.2 3.9 4.6 4.0 4.1	93 81 83 76 68 61 69 84 62		1 3 1 2 3 1 ~	1 3 1 2 1 2 2 1 -	4 2 6 11 30 10 5 10 3	5 3 3 6 4 2 3 2 2 2	- - - 2 - 1 1
110 201 203 204 205 206 207 208 209	5268 30 42 79 14 38 56 40 46 43	100 100 100 100 100 100 100 100	42 - - - - - - -	19 10 31 46 50 16 39 33 39 28	8 40 17 6 29 11 5 8 9 5	1053 14 17 18 6 16 14 14 12 13	23	781 12 14 17 4 13 14 9 12 8	30	256 9 8 9 2 5 4 5 1 4	3	5.5 6.1 4.9 4.9 5.0 5.0 5.4	12900 10200 9400 8800 9200 	98 100 100 100 100 100 	760 5 8 2 10 9 9 11 9	19 	4.2 4.6 4.3 3.9 4.1 3.3 4.9 4.2	67 61 58 64 63 68 56 68 67	99 100 100 100 100 100 100 100 100	148 2 8 1 5 4 1	145 2 8 1 5 4 1	188 5 7 1 2 1 4 - 1 3	191 2 1 2 5 4 2	92 2 1 1 1 1 1 1 3
210 211 212 213 214 215 216 217 218 301	34 26 36 126 18 124 65 107 15 86	100 100 100 100 100 100 100 100 94	18	9 46 33 37 39 29 31 49 33 36	32 15 17 6 10 12 4 13 11	16 8 34 40 21 25 5 28	- - - - - -	12 8 13 22 6 34 18 21 2 28	3	6 2 8 - 19 8 5 - 2		4.8 5.6 5.3 4.4 5.4 -	8000 10800 12300 7200	100 100 100 100 100 	7 6 10 25 6 21 13 20 5 26 8		3.7 3.8 5.0 4.2 4.7 3.9 3.9 4.2 3.8 4.4 3.8 4.4 3.3	55 59 66 67 63 63 70 57 55 65	100 100 100 100 100 100 100 100 100 96	2 2 7 1 5 3 7 1 7	227153717	3425253226 3	2 	321513111
303 304 305 306 308 309 310 312 313	16 33 50 8 48 61 34 13 29 207	100 100 100 100 100 100 100 100 100		6 36 38 26 35 39 52 43	6 15 25 6 20 15 15 21 4	8 9 17 4 16 22 15 6 8 73	- 1 1 1 3 3 -	3 8 14 11 19 4 3 8 22						···· ···· ··· ··· 100	9 16 13 17 13 6 63 4	1	4.2 4.5 3.5 3.9 2.5 2.2 4.5 4.0	66 62 57 58 55 39 51 73	100 100 100 100 100 100 100	3 4 3 5 1 2 8	34.335-18	33 3 64 1 6	1 2 5 3 1 9 2	1 1 3 1 1 1 2
405 406 407 408 409 410 411 412 413 414	32 40 3 1080 29 40 212 36 42 80	100 100 100 100 100 100 100 100 100 94	91 15 -	25 38 14 18 45 19 24	16 13 31 33 7 11 36 26	12 11 30 11 16 57 18 14 26		11 12 10 16 26 13 13 21	- - - - -	11 10 8 1 3 6 10			25700 23200 13400 11300 15209	100 100 100 100 100 80	29 1 8 56 13 7 16		4.1 4.9 4.4 4.5 5.0 4.9	- 86 75 69 77 62	- 100 100 100 100 100	8 - 10 1 3 2	- 8 - 10 1 3 2	2 1 2 3 7 3 1 5	1 1 3 17 2 8	1 2 5 4 4
415 416 417 418 419 420 501 502 503		100 99 100 100 100 99 100 100			29 21 15 17 2 19 13 16 18	1 5 30 25 15 65 18 42 19 31		5 23 24 15 43 18 36 16 18 21	16	3 11 10 6 11 3 6 1		5.3 5.5 4.8 6.3 4.7 5.3	11500 9800 10000 14200 14200 12500	100 100 100 100 100	2 19 15 9 54 15 35 12 28 28	2	3.9 4.7 4.6 4.6 4.5 4.0 4.5 4.0 4.5	67 70 70 77 63 62 78 66 70	100 100 100 100 100 97 100 100	2 6 2 6 2 3 1 2 1	-26262312	11 4 3 11 3 8 4 4 9	2 4 4 3 10 3 12 2 6 6	1 4 2 2 2 1 6 2 - 2
504 506 507 508 513 513 514 515 516 523	52 30 18 23 61 7 27 27 9	97 100 100 100 100 100 100			12 7 22 17 21 14 19 7	28 11 8 11 19 2 12 10 7	 	10 7 10 14 12 10 1		3355		5.6 5.6 4.8 5.2	13500	100 100 100	8 4 14 2 4 6	1	4.8 3.7 3.8 3.2 4.0	58 52 58 60	88 100 100 17 100	2 1 4 1 - 282	2 1 4 1 - 1 - 278	4 1 3 1 3 264	1 2 4 4 3 -	- - - - - - - - - - - - - - - - - - -
111.01 101 103 104 106 106 108 111	372 78 59 109 63 336 1423 29	100 100 95 100 100 100 100		40 33 31 39 33 35 52	9 2 18 19 3 13 9 6 17 2	109 391 13	25 2 1 - - 3 1 -	51 11 12 9 12 57 95	68 9 1 7 13	14 4 6 1 15 2	4	5.4 5.4 4.3 5.0 - 5.0	12100 8300 - 9800	100 100 100	96 25 18 33 18 87 387 387	2 1 1 - 2 1	3.8 3.6 3.3 3.8 3.9 4.2 4.3 4.1	69 57 54 63 55 63 50 62 80	100 100 97 100 100 99 100 100	24 4 13 25 89 15	24 3 4 13 3 24 88 15	16 9 5 19 56 3	18 4 5 23 176 4 13	7 3 6 3 1 4 2 3 6

BLOCK STATISTICS

	(Data e		ent of to			1	itory nou ir-round t				DU3E 101		.go. co (p			Occupie	d housin							
								Units	in —			Owner					Renter			per	or more sons room			
Blocks Within Census Tracts	Total popu- la- han	Ne- gro	in graup quar- ters	Un- der 18 years	62 years and aver	Total	Lack- ing some or all plumb- ing facili- ties	One- unit struc- tures	Struc- tures of 10 or more units	Fotol	Lock- ing some or all plumb- ing facili- ties	Aver- oge num- ber of rooms	Aver- oge volue (dol- lars)	Per- cent Negro	Total	Lack- ing some or all plumb- ing facili- ties	Aver- age num- ber of rooms	Aver- age con- tract rent (dol- lars)	Per- cent Negro	Total	With oll plumb- ing tacili- ties	One- person house- holds	With female heod of family	With room- ers, board- ers, or lodg- ers
115 201 202 203 204 205 206 207 209	183 150 70 62 69 46 68 57 6 21	100 100 100 100 100 100 100 100	45	46 38 36 44 32 22 38 32 17 29	1 9 19 3 17 33 10 9 -	52 45 21 18 23 20 22 24 2 4	-2	19 29 21 16 19 17 17 10	3 3 - - - - - - - 	13 13 13 4 7 12 4 7		4.8 5.5 6.0 5.4 4.6 	8500 12500 9900 10400 9700 12100 	100 100 100 100 100 	36 29 7 13 16 6 17 16	2	4.0 4.5 5.0 4.2 4.2 4.2 4.2 3.4	74 67 74 67 56 57 60 59 	97 100 100 100 100 100 100 100	13 7 3 4 1 4 3 	13 6 3 4 1 4 3	7 5 4 3 6 4 5 7	4 9 4 2 6 2 3 6	6 4 2 1 2 4 3 2
210 211 212 213 214 215 216 217 301 302	11 29 122 82 62 188 44 23 80 131	55 97 67 100 100 100 100 96 100	46 75 - - - - -	36 14 7 21 31 37 16 26 26 45	9 24 54 31 18 4 18 13 11 5	1 12 17 32 24 53 17 10 32 46	- - - 1 - 1 - - -	11 2 28 20 15 13 6 29 24		9 14 11 10 1 10 5		5.6 5.6 5.5 6.5 5.0 6.2	13800 12600 12300 16900 8500	100 100 100 100 100	3 14 17 13 53 7 9 20 35		4.0 4.0 3.9 4.0 4.0 3.4 4.3 4.1	135 63 63 69 61 48 64 82	100 100 100 100 100 100 100	- - 1 2 13 1 2 2 8	- - - - - - - - - - - - - - - - - - -	2 4 6 3 2 7 6	2 6 7 3 4 4 11	3 2 1 9 5 1 4 5
303 306 308 309 310 312 313 314	190 56 16 56 - 46 105 114 30	100 100 98 	-	43 39 25 25 22 15 31 33	1 13 19 21 - 13 12 9 13	53 25 25 1 7 51 45 10	2 2 - - - 3 - 3 -	20 11 6 14 14 29 22 3	7 	2 2 3 3 5 12 5 -	···· ··· - -	5.0 4.8 4.8	 10800 8500	 100 100 80 -	50 21 3 19 11 39 36 9	2 2 - 3 -	3.9 3.6 3.5 3.7 3.2 3.9 4.7	70 52 63 59 60 73	100 100 100 100 100 100 100	16 3 - 3 1 3 7 2	16 3 - 3 1 3 7 2	7 8 - 5 19 8 2	15 7 3 4 8 9 3	11 - 2 1 2 5 1
111.02 101 102 103 104 105 106 107 108 109	2768 168 38 141 14 72 33 58 46	99 100 96 100 100 100 100 100 100	14~~.5	35 49 31 37 29 36 36 39 28 39	7 9 13 16 14 - 4 - 9 7	851 44 25 12 42 6 19 12 20 10	6 	808 43 16 11 37 3 19 12 12 10	10 	636 28 7 10 20 1 19 8 9 8	3	5.5 5.4 5.2 5.5 5.2 5.1 5.2 5.1	16400 11600 13200 11500 12100 12100 13400 13500 14200	99 100 100 100 100 100 100 100 100	179 14 15 2 19 4 - 2 11 2	3 1 2 -	4.6 4.3 4.2 4.5 4.1	82 79 91 70 56 	99 100 93 100 100 100	81 11 2 6 1 4 1 1 2	80 11 4 2 6 1 4 1 1 2	95 11 5 3 1 2 3 1 4	103 9 5 13 - 1 5 2	25 1 1 3 - - 1 1 1
110 111 112 113 114 115 116 117 118 201	73 76 77 34 90 30 88 93 88 88 87	100 100 100 100 100 100 100 100 99	8	26 34 40 27 43 30 34 38 32 35	6 7 4 7 5 4 6 7	22 21 20 10 27 10 24 28 26 26		22 21 20 10 26 10 24 28 26 26		18 21 18 10 23 9 22 24 20 21		5.8 6.0 5.7 5.2 5.5 5.3 5.4	12400 16100 17700 15800 16800 15100 15900 14200 13400 13000	100 100 100 100 100 100 100 100 100	4 - 2 - 3 1 2 2 6 4			···· 	···· 	323 2 1 322	3 2 3 - 2 - 1 3 2 1	2 3 2 5 - 2 1 3 2	8 1 1 3 - 2 2 3	2 1 - - - - 1 1 -
202 205 206 207 208 209 210 211 212 213	87 150 23 75 25 65 17 48 98 98 94	100 100 87 100 100 100 100 100 99 95		36 34 44 29 36 29 18 38 46 34	5 3 13 5 - 6 6 4 4 3	23 50 7 25 7 22 9 13 26 28		23 48 4 23 7 22 9 13 26 28		22 34 3 12 4 14 5 11 21 26		5.5 6.4 5.8 6.0 5.6 5.8	13100 16200 14500 14000 16000 17000 17900 19800	100 100 100 100 100 100 100 100 96	 2 4 0 3 6 2 2 2 1	····	4.8 5.7 4.0	102 73 74	100 100 100 100 	3 3 2 3 1 1 - 2 2	3 3 3 1 1 - - 2 2	1 3 1 2 2 1 1 	2 4 1 3 1 4 - 2 3	1 1 3 1 1 1 1
214 215 301 302 303 304 305 306 307	87 68 46 23 36 30 35 42 21 17	100 99 89 100 100 100 100 100	10	38 46 44 33 30 31 29 19 12	6 4 - 6 7 17 12 19 12	26 15 13 9 10 10 13 13 8 8	-	26 15 13 9 10 10 10 11 13 8 8		25 13 11 7 9 12 10 8 8	1	6.4 5.5 6.4 6.1 6.2 6.5 5.9 6.4	23400 20800 25300 25400 19300 19200 26100 21400 25300 26600	100 100 82 100 100 100 100 100 100	1 2 1 3 1 	···· ··· ···	···· ··· ···	••••	· · · · · · · · · · · · · · ·		- 1 2 1 1 - - - - - -	3 - - - 2 - 2 1	3 2 1 2 1 - -	
308 310 312 313# 314 315#	23 31 76 63 44 8 62	100 97 100 100 100 100		22 16 37 32 16 50 13	13 26 9 8 2 36	10 14 23 21 16 2 26	- - - - - -	9 14 23 19 13 		9 9 15 15 11		5.2 5.3 4.7 6.6	17600 14400 15700 11600 21000 17500	100 100 100 100 100 100	1 4 7 5 5 7		4.0 3.8 4.4 5.3	72 67 63 	 100 100 100 100	- 3 1 1 	- 1 3 1 1 	4 6 1 2 1 7	1 3 6 1	- 3 - - -
112 101 102 103 104 105 106 107 108 109 101 102	5544 10 25 52 53 39 46 84 94 17 83 55	100 100 100 100 100 97 100 100 100 100 100	11	32 40 27 42 23 48 33 36 12 37 16	12 10 44 17 9 18 9 14 17 12 12 12 31	1591 3 12 17 17 14 14 26 31 5 25 25 21	87 3 2 3 1 - - 2 -	983 10 7 5 4 18 20 5 18 19	1	408 1 3 4 1 6 9 2 8 13	9 - 	5.3 5.8	12600 15200 10700 10800 10700	100 100 100 100	1132 11 14 14 10 13 20 21 3 17 8	78 3 6 2 2 1 - 2 -	4.2 3.3 3.6 3.4 3.8 3.2 3.8 3.9 4.4 4.8	59 40 51 47 60 53 67 60 61 68	100 100 100 100 100 100 100 100 100	254 3 4 2 5 4 7 1 4 -	242 3 4 2 4 7 1 4 -	295 7 38 5 5 3 5 3 2 5	390 5 3 2 1 6 5 8 6	152 2 4 1 1 2 4 1 2 4 1 8 4

(Data exclude vacant seasonal and vacant migratory housing units. For minimum base for derived figures (percent, average, etc.) and meaning of symbols, see text]

		Perc	ent of to	tal popu			r-round h									etc.) and Occupi	ed housi							
Blocks Within								Units	in			Owner					Renter			pe	or more rsons room			
Census Tracis	Total popu- la- tion	Ne- gro	In group quar- fers	Un- der 18 years	62 years and over	Tatal	Lack- ing some or oll plumb- ing facili- ties	One- unit struc- tures	Struc- tures of 10 or more units	Total	Lack- ing some or all plumb- ing facili- ties	Aver- age num- ber of rooms	Aver- age value (dol- lars)	Per- cent Negro	Totol	Lack- ing some or all plumb- ing facili- ties	Aver- age num- ber of rooms	Aver- age con- tract rent (dol- lars)	Per- cent Negro	Total	With all plumb- ing facili- ties	One- person house- holds	With female head of family	With room- ers, board- ers, or lodg- ers
201 202 204 205 206 207 208 # 209 210	69 62 42 23 90 24 53 86 124 59	100 100 100 100 100 100 100 99 100 100		25 19 26 52 17 21 55 57 20	16 24 10 22 7 38 17 4 2 12	22 24 16 11 23 9 21 20 24 22	- 7 4 - - 1 -	21 22 5 8 7 9 16 9 18 20	11111111111	15 15 - 2 1 7 11 2 8 17		5.4 5.9 	11000 10500 	100 100 100 100 100 100	7 9 16 9 20 1 9 16 16 5	- 7 4	5.7 4.4 3.6 4.0 4.8 3.7 4.7 4.7 4.9 4.6	88 62 49 55 57 51 54 59 76	100 100 100 100 100 100 100 100	3 2 2 - 7 - 1 6 9 -	32 1 7 1 6 9	4 4 2 4 2 1 4 -	 7 3 4 9 3 7 6 5	-52 - 23)
301 302 303 304 305 307 308 309 310	95 108 136 140 23 66 20 29 54 84	100 100 100 100 100 100 100 100		35 19 35 24 9 36 20 31 26 31	10 20 9 10 26 3 15 7 24 12	30 40 42 60 11 24 7 9 17 21	- - - - - - - - -	21 31 38 26 11 18 7 9 12		16 19 21 16 6 7 2 2 6	:::::::::::::::::::::::::::::::::::::::	5.4 4.8 6.3 5.8 4.5 5.9	24100 15600 11100 23300 19800 9600 13400 	100 100 100 100 100 100 100	14 18 20 42 5 17 - 7 14 15	1	4.5 4.4 4.0 3.2 4.2 3.8 - 4.6 4.6 4.6 4.9	65 65 71 56 67 67 74 68 73	100 100 100 100 100 100 100 100	4257-2-138	4 2 5 7 -2 -1 2 8	3 6 17 3 3 1 - 2 3	495516 45	25-722-42
311 312 401 402 403 404 405 405 405 406 408 409 # 409 # 	96 39 107 140 83 75 75 44 30 30	97 100 95 100 100 100 100 100 100	8	34 41 24 30 16 49 30 17 33	15 5 15 17 31 9 18 33 17	23 10 34 35 24 30 19 15 8 10	- 42 - - 1	20 8 24 29 24 24 11 8 8 3		10 5 11 8 14 10 2 1 6 1		6.2 6.3 6.3 5.7	10400 11100 13600 10500 13500 9500	100 100 91 100 100 100 100 	13 4 23 27 9 18 17 14 2 9	4 2 - - - -	5.4 4.7 4.9 5.6 4.4 3.5 4.4 3.5	77 70 71 79 63 53 66 71	92 100 100 100 100 100 100 100	3 3 7 4 6 2 4	3 1 2 7 4 1 6 2 1 3	3 11 3 8 4 1 3	4 3 8 1 2 5 7 4 2 1	2 - 4 3 2 6 2 2 3 2
410# 411 413 501 502 503 505 506	45 63 73 20 55 27 49 72 76	100 98 99 88 100 100 100 100 100	14 - - - 6	20 25 29 18 50 38 33 25 18 37	27 16 11 12 5 6 22 25 19 8	16 23 26 15 7 18 10 19 24 23	- - - - - - - - - - - - -	11 12 18 9 7 2 9 19 12 16		8 3 4 1 1 8 6 7		5.9 - 6.6 7.3	10500 8809 14300 11300 7800	100 100 100 100 100	8 14 22 11 7 17 8 11 17 16	- 2 1 2 1 5	5.4 3.7 4.5 4.4 5.7 4.1 4.3 4.7 4.6 4.8	69 56 67 55 76 63 68 69	100 93 100 82 100 100 100 100 100	1231133135	1 2 3 1 1 3 2 1 2 5	3834423455	3 5 7 3 - 4 - 1 5	4 - 4 - 4 - 1 4 -
507 508 507 511 513 601 602 603# 604 605	34 51 41 579 67 58 31 56 9	100 98 100 100 100 100 100 100 100	- 99 19	32 18 20 - 25 16 29 38 44	12 20 20 60 16 29 13 18 33	10 25 22 3 28 23 8 20 3	- 2 2 5 3 - 5 	4 10 11 20 16 4 11		2 3 2 2 6 2 2	···· ···· ····	7.0	0800	···· ···· 100 ····	8 19 18 25 17 5 18	2 2 2 5 2 4	4.4 3.2 3.8 3.6 4.1 4.8 3.5	74 53 52 48 51 80 47	100 100 94 100 100 100	2 4 1 2 3 5	2 3 1 2 3 4	6 9 9 8 7	1 4 1 6 2 4 5	-4 !
606 607 608 609 610 611 612 701 702 703	8 67 69 42 63 82 114 182 184 43	100 100 100 100 100 100 100 100		13 57 44 33 40 62 55 48 48 48 51	13 5 7 11 4 5 8 9 19	3 13 23 25 19 25 50 44 9	3 7 1 1 -	7 11 5 12 10 11 16 19 5		24-3-12					10 12 19 19 19 25 48 41 7	26	4.9 4.8 3.6 4.7 4.8 4.4 4.5 4.7	54 49 62 57 53 54 50 52 55	100 100 100 100 100 100 100 100 100	7 4 1 6 4 6 11 36 4	6 2 1 6 4 6 11 16 4	1 4 9 6 - 4 5 -	3 2 2 5 10 15 23 24 5	2 5 - - - - -
704 706 707 708 709 710	223 47 135 39 41 96	100 100 99 100 100	-	56 30 36 33 37 37	8 19 10 26 27 14	57 15 51 14 14 39	- - 1 2	12 10 23 14 14 19		1 5 9 9		5.9	9800 7600 6400	100 100 100	56 10 47 5 3 34		4.2 4.1 3.7 5.0 3.3	51 55 64 51	100 100 100 100 100	14 1 6 - 2 5	14 1 6 	7 1 8 2 1 7	33 4 16 9 4 12	1 2 4 - - 4
133 101 102 103 104 105 105 106 107 108 109 109 109 109 109 109 109 109	4575 276 134 90 35 72 22 32 47 64	96 100 99 100 94 100 100 100 100	3 7 10	35 30 37 42 40 39 55 41 45 28	10 6 10 4 11 8 9 6 6 6	1305 82 32 19 9 18 5 8 11 21	49 - 4 - - - - - - -	1050 79 26 19 9 13 5 8 11 21		521 67 9 10 8 4 2 10 17	8	5.8 1 5.2 1 6.6 1 	2200 5200 1900 6400 0600 	93 100 100 100 75 	739 14 23 9 1 14 5 6 1 4	40		73 79 72 76 79 84 68	95 : 100 : 100 : 100 : 100 : 100 : 100 : 100 : 	209 7 5 1 2 2 1 3	198 7 5 1 2 2 1 3 -	179 4 1 2 2 1 2 2 2 2 2	212 9 3 2 1 2 2 2 2 2	104 3 1 - 1 - 1 -
110	35 17 30 103 142 96 62 34 96 38 90 275 48	100 100 100 98 100 98 100 94 98 100 99 97 83	12	29 41 40 29 26 44 31 41 27 41 43 38	3 10 16 5 15 3 6 16 4 7 10	12 5 9 30 39 21 14 10 37 11 25 75 12		12 9 30 34 18 10 23 11 25 75 7		11 39 23 20 13 8 5 15 4 12 40 5		5.4 1 5.7 1 5.7 10 5.5 12 6.0 12 4.8 10 4.7 5.2	3100 7000 4800 0900 2400 2000 0300 9100 9400 0000 	100 100 100 100 100 100 100 100 100 90 90 93 60	- 7 19 8 6 5 22 7 13 33 7		4343481586	80 67 73 76 71 71 71 74 77 69 81	- 100 100 88 100 100 96 100 96 100 97 86		124931-1492	- 1 3 6 3 1 - 8 1 4 10	11252164381	

ł

	(Data e	-						sing units		ninimum I	oase for a	erived fi	gures (p	ercent, c	iverage, i		meaning d housin		ols, see	tex1]				
		Perc	ent of to	101 0000	1011011		-100101	Units				Owner					Renter				r more sons			
Blocks Within Census Tracts	Total popu- fa- tion	Ne- gro	In group quar- ters	Un- der 18 years	62 years and over	Total	Lack- ing some or all plumb- ing facili- ties	One- unit struc- tures	Struc- tures of 10 or more units	Totol	Lack- ing some or all plumb- ing focili-	Aver- age num- ber of rooms	Aver- age value (dol- lars)	Per- cent Negro	Total	Lack- ing some or all plumb- ing facili- ties	Aver- age num- ber of rooms	Aver- oge con- tract rent (dal- lars)	Per- cent Negro		With all plumb- ing tocili- ties	One- person house- holds	With female head of family	With room- ers, board- ers, or lodg- ers
209	74 48 52 66 68 15 18 143 104 144	96 98 100 96 93 100 89 97 100 100	33 24 	39 21 40 32 43 27 34 37 36	8 10 3 10 13 17 5 12 11	20 16 10 16 17 6 39 22 41		20 16 10 9 13 6 29 22 40		10 7 3 6 2 - 3 7 13 17		5.1 5.3 7.3 4.4 5.9 5.0	9100 11600 11300 10800 14900 11300	100 86 83 83 80 100	10 9 7 10 15 6 3 31 9 22		4.5 4.6 4.1 4.2 5.0 5.0 5.0 5.8 4.6	76 68 74 69 72 62 76 84 78	90 100 100 93 100 97 100 100	4 - 2 - 3 657	4 2 1 3 - 5 5 7	2134	5 3 1 2 1 5 3 4	23221
306 307 308 309 310 311 312 313 314 315	144 13 17 20 69 103 75 46 119 47	100 85 100 100 99 95 97 94 93 100	12	40 15 41 30 35 38 36 24 30 26	6 31 47 15 13 9 9 22 14 4	41 5 7 17 27 18 14 35 13		37 5 7 15 26 17 14 25 8		22 3 6 13 9 8 2		5.1 6.3 6.2 5.8 6.0 6.4	11900 9700 11800 9900 8800 8700 	100 83 92 89 78 75 	19 2 4 11 13 8 4 27 9	- - - 3 1	4.7 5.4 5.1 5.3 4.9 4.3	79 73 80 86 76 65	100 100 92 100 100	9 1 3 2 5 2 5 2 5 2	9 1 1 3 2 5 2 5 2 5 2	9 3 3 1 2 7 3	7 1 5 7 2 4 5 2	
401 402# 403 404 405 406 407 408 409 410	51 64 130 77 51 56 4 13 43 118	100 97 93 97 100 100 31 88 89	5 - 14	41 33 22 39 43 43 43 23 26 33	10 22 19 12 6 11 15 7	16 17 39 15 13 6 13 42	1 4 	11 17 32 16 15 13 6 10 28		3 7 11 6 	2	6.3 5.8 5.3 	12000 8700 8300 	86 73 83 100	12 9 26 11 13 9 5 10 33 32	1	4.8 6.3 3.8 5.1 5.0 5.1 5.2 5.4 4.0 4.5	76 119 75 74 68 69 74 64	100 100 100 100 100 100 100 85 97	4 1 7 7 4 1 1 6 3	4 1 5 7 4 1 6 3	3 1 11 2 2 2 3 1 8	3 5 7 5 1 1 1 4 5	2 1 4 1 3 3 3 2 3 6
411 412 413 505 506 507 509 # 512 513	118 134 5 59 71 110 76 15 90 23	99 93 100 100 62 95 93 100 89 100		29 33 20 25 31 45 50 40 38 30	14 12 16 22 7 9 7 - 6 13	42 48 12 19 28 37 23 5 23 7	1 7 - 9 1 1 2 1	35 18 10 7 7 1 		7 5 6 5 2 2 - 4 -		5.1 7.6 6.5 5.3 6.6	9800 12300 11300 10300 	100 40 100 60 -	32 36 6 13 20 29 17 5 19 7	6 	4.3 4.3 5.8 4.2 3.4 4.5 3.6 3.0 3.7 5.4	67 70 76 77 60 83 62 71	97 100 45 97 94 100 84 100	9 3 6 7 8 1 5	6 3 5 7 8 5 5	6 3 7 7 4 - 7 1	8 6 13 13 13 2 2	9 2 2 3 3 2 2 2
114.01 102 103 104 107 108 109 114 202	2974 11 9 19 7 4 16 890 203	96 100 47 100 100 99 100	1	55 27 32 86 - 56 61 66	5 46 22 16 - - - 6 1	703 5 1 2 1 3 172 37	20 1 1 1	318 3 4 48 14	16 	157 - - - - - - - - - -	2	5.2	13800	92 	518 4 4 167 37	17 1	4.7 4.8 5.2	59 	94 	202 1 82 15	198 1 82 15	85 1 32 -	212 1 56 22	22
203# 204 205 206 207 208 211 301 302 304	184 304 55 331 120 68 54 86 226 73	100 92 86 98 93 100 100 86 100 99	4	67 68 36 36 37 35 44 54 45	4 2 11 4 2 3 7 8 5 1	26 50 16 105 45 27 17 21 66 19		7 16 15 50 7 5 12 21 30 18		14 33 1 13 17 12	1	5.6 5.5 5.2 4.9 4.8 5.1	13000 13800 14900 13200 11300 14800	86 97 100 100 100	-		5.6 5.5 4.1 4.2 4.2 4.2	52 54 65 82 78 62	100 91 95 100 100	19 27 12 12 2 4 13 3 7	19 26 1 12 1 2 4 13 3 7	20 3 2 2 1	13 21 26 9 5 3 4 33 3 3	1 3 4 2 1 2 1
305 308 309 310 311 401 403 404 405 406	118 29 5 10 16 51 8 1 1 15	100 100 100 100 100 100		46 45 40 20 50 20 75 	- 40 13 - 	25 7 2 5 4 2 1 1 2 3		25 6 3 		24 6 , 2 		5.1 5.0 	15700 13800 	100	1 1 3 	···· ···· ··· ··· ··· ···	···· ···· ···· ··· ···				····	····	2	····
407 # 409 410 413 414	22 23 3 9 49	100 74 33 80		5 17 33 45	32 22 22 8	11 5 1 5	2 - 1 2	9 1 9	- -			···· ····	···_ ···		3 4 7	···· ···· 2		 45	57	···· ··· 4			···· 1 3	
14.02 102 103 104 107 109 201 # 202 203 204 205	3045 138 224 173 171 49 111 88 122 56 22 31	56 99 89 65 33 - 27 - -	1	45 41 45 46 39 43 24 30 39 32 46 58	97564 621772 10	929 37 61 50 55 14 43 30 36 19 6 7		6		35 23 25 7 22 16 11	1	4.9 4.7 5.0 5.1 4.9 5.0 4.8 4.8 4.8 4.8	10900 10700 9900 11800 11500 9800 10400 9500 10600 9500	-	14 22 23 25 7 20		4.5 4.1 4.4 4.6 4.1 5.1	56 74 78 80 69 78 59 72 69 72 	82 57 16 - 29	16 10 6 2 1 3 8 1	157 7 16 10 6 2 1 3 8 8 1 3 4	1 7 6 5 1 8 5 5 3 -	226 9 6 3 5 1 3 2 2 2 2 2 1	

1				al popul	1		-round h						.			Occupie	d housin							
Blocks			-					Units	in			Owner					Renter		***	per	or more sons room			
Within Census Tracts	Tatal popu- la- tion	Ne- gro	In group quar- ters	Un- der 18 years	62 years and over	Total	Lack- ing some or all plumb- ing facili- ties	One- unit struc- tures	Struc- tures of 10 or more units	Tatal	Lock- ing some or all plumb- ing facili- ties	Aver- age num- ber of rooms	Aver- age volue (dol- lars)	Per- cent Negro	Total	Lack- ing some or all plumb- ing facili- ties	Aver- age num- ber af rooms	Aver- oge con- tract rent (dol- lars)	Per- cent Negro	Total	With oll plumb- ing facili- ties	One- person house- holds	With female head of family	With room- ers, boord- ers, or lodg- ers
206	175 45 130 129 228 288 171 162 297 61	3 4 72 51 55 81 91 74 55 79		35 20 61 56 45 51 56 53 50 44	8 40 6 8 17 9 2 9 12 2	54 23 36 37 80 86 48 50 84 16		54 17 20 17 45 13 5 6 14 15		41 - - 1 - 9		4.9 4.5 	9900 9600 	2 - - - - - - - - - - - - - - - - - - -	12 17 31 32 70 78 45 47 75 5		4.7 3.3 4.5 4.2 4.2 4.1 4.2 4.0 4.2 4.0	78 37 52 48 45 47 50 47 45 76	- 12 77 44 46 77 89 70 53 60	2 10 10 12 22 10 8 18 3	2 - 10 12 22 10 8 18 3	2 11 2 5 10 15 3 9 1	4 1 15 18 35 28 29 25 28 3	2 1 - 2 4 - 1 2 2 2
306 307 308 309 310	41 36 45 27 25	100 100 100 100 100	-	32 44 36 41 36	- 3 9 7 4	14 10 15 11 7		11 7 12 1 5		10 7 12 - 4		5.1 5.0 5.2 -	14800 14500 15100	100 100 100	3 3 10 3	•••• ••• •••	4.1	77	 100 	1 - 1	- 1 - 1	4	- 4	2 1 1 1
115 104 105 106 108 111 112 113	3489 30 42 42 59 34 71 43 67	3 23 59 21 7 30		30 30 38 29 48 21 32 47 28	15 27 10 21 9 18 6 21 18	1265 8 19 19 16 4 17 27 17 27	27 - - 1 2 1	1060 8 5 10 11 18 10 19	16 	639 1 3 4 7 7 9	9 	5.4 5.6 6.0 5.9	9700 6900 10000 8800	1 	575 7 16 14 10 8 14 8 18	17 - - - 1 2 1	4.5 5.1 3.7 4.0 4.4 5.1 3.9 4.4 4.3	70 50 77 69 78 64 62 62 57	5 14 - 80 25 14 38 -	94 1 2 1 2 1 9 2 2	93 1 2 1 2 8 2 2	227 1 5 6 - 3 6 7 7	150 - 4 2 4 1 2 1 6	33 - - 1 2 - 1 2 -
201 202 203 204 205 206 207 208 209 211	114 96 56 129 54 53 50 48 85 47	6 - 19 11 - - 6		33 28 27 43 32 45 38 19 31 26	14 17 4 11 9 6 12 10 12 19	40 30 17 44 22 16 14 18 34 20		36 27 17 33 18 12 14 15 20	1 1 1 1 1 1 1 1 1 1 1 1 1 1 1 1 1 1 1 1	22 17 11 15 9 5 7 7 11		5.1 6.0 5.4 5.1 5.2 5.1 5.3 5.0 4.7	10400 7100 8300 7700 8700 9300 7400 10200 7500 9900	5 - 7	15 13 6 24 13 10 4 11 22 8		4.9 5.5 4.7 4.6 4.0 4.2 4.7 4.4 4.9	66 69 72 73 64 64 88 68	- 	53+333211	531 3332 11	7 6 7 8 1 2 3 7 4	3 2 1 7 5 2 5 1 4 2	
212 213 301 302 303 304 305 306 307 308	53 88 140 169 87 138 55 26 89 11	8		26 48 34 25 23 33 24 12 27 27	25 10 9 14 15 13 16 42 17 27	19 23 42 60 35 49 19 14 37 5	1 1 3 1 1 2	19 42 60 33 49 15 14 30 3		11 9 21 36 19 29 10 12 20 20 2	1 - - - - - - - - - - - - - - - -	5.5 4.9 5.0 5.6 5.2 5.2 5.5 5.6 5.3	9000 8700 9400 11600 7900 9500 9300 10000 9200		8 14 20 22 16 19 9 14 3		5.0 4.6 4.8 4.5 4.9 5.1 - 4.6	61 63 82 77 60 69 68 72	13	7 1 4 1 2 	1 7 1 2 - 3 -	6 5 5 9 4 3 1 10 1	3 7 4 11 7 4 2 1	
309 310 311 312 401 402 403 404 405 406 407	11 37 22 42 48 54 51 35 111 60		27	9 30 18 19 33 20 31 17 30 30	18 14 27 21 13 13 13 14 29 14 18	3 13 8 17 15 21 16 15 38 21		9 8 13 15 21 14 15 36 21		7 5 12 9 17 9 12 21 13		6.0 6.0 5.5 5.8 5.1 5.6 5.3 5.6 5.3 5.6 4.7	14400 9800 9600 10700 9900 11000 11600 11600		5 3 5 6 4 7 2 16 7		4.0 3.4 6.0 5.0 5.1 4.3	53 55 73 73 73 81 77		1 1 - - 2 3 3	1 1 - - 2 3 3	2 1 5 1 3 2 4 3 2 2	2 - 1 1 1 7 2 4	2
408 409 410 411 413 413 501 502 504	54 53 54 52 39 51 47 38 49 39			26 23 25 21 24 19 21 27 41	15 25 17 23 14 9 8 8 26	18 20 20 15 17 18 15 15	1	18 16 17 18 15 15 14 15 10		12 14 12 13 12 11 11 10 9 4		6.4 5.8 5.4 5.3 5.5 4.6 4.6 4.3	10700 8500 9100 11000 9100 9300 7400 8800 8800		6 6 7 7 3 6 7 5 6 7		4.3 4.7 4.0 4.7 4.3 4.6 4.0 4.0 4.7	71 81 72 73 70 90 83 73 58		3 2 1 1 - 3 2 3	2	4 3 4 3 3 3 3 7 7	31122-311-	
505 506 507# 508 509 510 511 512# 513# 516	71 73 71 89 69 71 17 42 41 10 9	=		38 23 51 28 19 17 6 17 20 10 22	1 10 9 11 25 20 24 33 20 50 11	21 24 20 33 31 30 9 20 18 6 5	- - - - - - - - - - - - - - - - - - -	20 24 17 21 23 24 6 15 13 6 -		12 17 5 19 13 3 11 10 10	- - - 1 - - - - - - - - - - - - - - - -	4.8 4.8 6.0 5.6 5.2 5.2 5.2 5.9 6.4	9600 10000 12300 12400 9800 8500 8800 12400 		9 7 14 14 21 17 6 9 6 4 4		4.1 4.7 3.6 4.1 4.9 4.2 4.9 4.8	74 83 69 62 59 65 79 60 65		3142211	314211	3372528213	2 7 2 4 3 1 3 -	- 1 2 2 1 2 2 - -
\$16.01	3429 29 12 37 107 75 35 41 34 37 35 38			35 45 33 41 28 31 34 29 35 19 26 26	8 17 5 10 24 23 22 3 11 23 34	1098 8 3 37 23 10 15 14 17 13 15	14 	8 11 31 23 10 15 10 13 9	39 	5 9 7	6 1 1 - -	5.2 5.3 5.2 4.6 6.0 5.0 4.6 5.4 5.4 5.4 5.5	11200 8100 8900 5200 8800 9100 10900 11300		369 4 16 12 5 7 9 6 6	5	4.7 4.9 3.8 5.4 4.9 4.0 4.7 4.5	81 68 52 65 75 64 62 60		77 3 2 3 5 - 2 1 -	77 3 5 - 2 1 -	11 1 2 3 1 2 7 2 2	135 2 4 5 3 1 3 1 4 5 3	27 - - - - - - - - - - - - - - - - - - -

		7	ent of to				ar-round									etc.) and Occupie	d housin			12X1)			<u></u>	
Blocks								Units	in			Owner					Renter			per	or more sons room			
Within Census Tracts	Total popu- lo- tion	Ne∙ gro	In group quar- ters	Un- der 18 years	62 years and over	Fotal	Lock- ing some or all plumb- ing focili- ties	One- unit struc- tures	Struc- tures of 10 or more units	Total	Lack- ing some or all plumb- ing facili- ties	Aver- oge num- ber of rooms	Aver- age value (dol- lars)	Per- cent Negro	Total	Lack- ing some or all plumb- ing facili- ties	Aver- age num- ber of rooms	Aver- age con- tract rent (dol- lars)	Per- cent Negro	Total	With all plumb- ing facili- ties	One- person house- holds	With female head of family	With room- ers, board- ers, or ladg- ers
201 202 203 204# 205 206 207 208 209 210	79 64 227 79 129 57 84 55 50 111			28 25 42 47 47 33 33 48 41	9 19 5 1 3 7 5 7 4 5	27 22 64 20 33 15 22 18 13 31		27 22 62 20 33 15 22 18 13 31		16 52 14 26 12 22 14 13 25		5.6 5.4 5.4 5.3 5.8 5.5 5.5 5.6 5.4	8400 10000 12500 13200 12300 12900 11600 11400 13000 14200	-	11 6 10 5 7 3 - 3 - 5		4.5 5.5 4.7 5.8 4.7 	76 68 85 91 93 103		- 8 1 4 1 1 - 4	8 1 4 1 7 4	- 3 4 - 1 1 2 - 2	6 2 9 1 5 2 3 1 2 1 2 1	
211	72 96 51 73 36 19 49 379 140 86	-		47 39 49 33 32 35 43 24 35	4 2 7 8 5 2 7 3	19 28 12 24 10 6 16 111 62 29		19 28 12 24 10 6 16 111 19 25	- - - - -	15 23 7 15 8 5 14 79 11 20		5.3 5.1 5.0 5.2 5.1 5.3 5.0	10500 10800 11300 12100 10300 11300 8400 14000 10600 11800		4 5 9 2 1 2 30 48 9		5.2 4.4 4.6 4.9 4.4 4.1	77 91 91 117 63		3 1 4 1 - 10 1 2	3 1 4 - 1 - 10 1 2	1 2 1 3 1 3 7 10 6	2 5 1 1 16 3 5	- - - 1 - 4 -
304	56 64 55 37 22 56 84 52 16 34 34 26		-	38 44 38 18 20 37 31 32 27	11 9 6 - 5 14 10 4 25 - 15	19 21 17 12 8 21 25 16 7 11		17 10 15 12 8 11 25 16 7 11		7 8 11 10 6 16 9 6 3 2		5.1 5.0 4.8 4.3 4.4 5.3 5.2	12700 11800 9600 9900 11300 12300 9700 9300 7500		10 11 4 2 2 15 9 7 1 8 7		4.8 4.1 4.8 4.2 4.4 4.8 5.4	81 66 100 73 71 65 53		221	2 2 1 - 1 - 4 2 - -	2 5 - 2 1 2 4 2 1 -	4 1 1 - 1 4 2 - 1	2
403 404 405 406 408 409 410 411	3 22 43 100 111 89 78 32 33		-	14 35 24 33 33 26 31 21	5 14 8 7 10 14 3 27	16 36 35 31 30 11 13		7 16 36 35 31 30 7 13		6 7 26 22 23 22 6 11		4.8 4.6 4.8 5.2 5.3 5.4 4.8 5.7	10400 10500 10700 10000 10800 9400 10400 9900		1 7 10 13 8 7 5 1	······································	4.6 4.7 5.1 4.6 4.2	55 64 79 73 86 75		- - - - -	- - 2 1 -			- - 2 1 - 2
116.02 103 104 105 106 107 108 110 111 112	3259 3 11 9 6 9 101 71 24 85	8 55 100 68 23 17 100	1	40 36 11 33 22 42 44 46 49	5 18 22 - 11 3 4 8	930 2 4 5 2 4 26 19 8 12	5 - 1 1 - -	918 5 25 19 6 11	-	607 1 7 7 6 2	2	5.1 4.9 4.6 5.2	12000 19600 8000 10300 	2 - 43 - 	304 19 12 2 9	3 1 	4.7 4.6 4.5 3.9	86 	14 - 63 33 100	96 - 6 3 1 8	96 - 6 3 1 8	60 2 2 1 -	70 2 6 5 2 3	15 - 1 2 - 1
113 115 116 201 202 203 204 205 206	49 109 161 84 32 103 30 33 85 35	100 11 2 4		45 37 50 27 25 36 40 18 35 26	2 6 3 18 28 8 - 9 1 3	13 33 41 29 14 34 11 15 24 12	-	13 33 41 29 13 29 11 15 23 12	-	4 23 27 18 8 15 8 12 13 8		5.2 5.1 5.6 5.0 5.4 4.3 4.7 4.8	11100 11200 9000 11600 12000 12800 10400 10800 11300	17 	7 10 14 11 5 18 2 2 11 3 9		4.1 4.6 4.9 4.2 4.4 4.2 4.6 	56 85 97 81 71 82 82 	100 	5 4 4 2 - 4 - 1 1	5 4 2 - 4 - 1 1	1 5 1 4 1 2 	1 3 2 2 5 1 - 4 1 2	1 - - - - - -
207 209 211 213 213 214 215 216 217 218#	98 57 107 306 44 168 128 133 93 82 37	2 5 6 8	30	24 44 42 43 37 50 44 45 42 38	35 2 - 3 7 4 - 3 1 -	24 17 31 86 12 54 35 30 26 23 13		23 17 31 86 12 54 35 30 26 23 13		15 12 21 61 7 42 16 20 11 16 8		5.0 5.1 6.0 4.8 5.1 5.4 5.5 5.1	10900 11900 11500 12100 12000 10600 13900 12400 12000 11300	7	5 9 24 3 12 17 8 13 7 5		5.4 5.0 4.7 4.6 5.2 5.3 5.2 5.0 4.8	89 91 95 100 92 102 102 86 75	- - - - - - - - - - - - - - - - - - -	- 2 8 2 3 4 7 1 3	- 2 8 2 3 4 7 1 3 1	2 1 3 -7 1 - -2 4	1 1 7 1 2 1 2 1	
301 302 303 304 305 306 307 309 310	66 85 60 56 128 48 4 65 106 58			42 35 45 43 36 38 40 34 45	6 6 4 5 - 2	19 23 17 14 41 13 19 31		19 23 17 14 41 13 19 31		16 17 15 12 28 11 16 25		5.3 5.2 4.8 4.7 5.0 5.3 5.1 5.2 5.3	11400 11800 11900 10600 12100 13100 13100 13700		3 6 2 13 2 3 5 3	· · · · · · · · · · · · · · · ·	5.2 4.7 5.2	93 85 		2 3 2 3 2 3 2 1 3 2	2 3 2 3 2 3 2	2 	2 - - 3 - 1 2	
310 311 312 313 314	58 51 63 52 124			45 39 35 42 47	2 2 3 2 2	16 18 13 31		16 18 13 31		12 15 11 28		5.2 5.2 5.2	14000 13800 13100 13400	- - -	4 3 2 3	•••	· · · · · · ·	···· ···· ····		2 1 2	- 2 1 2	- 1 -	2 - 2	-

	<u> </u>		ent of tot				r-round h			ļ			190103 (etc.) and Occupi	ed housi			e lexij				
Blocks								Units	in —			Owner					Renter			per	or more rsons	[<u></u>	
Within Census Tracts	Total popu- la- tion	Ne. gra	in group quar- ters	Un- der 18 yeors	62 years and over	Total	Lack- ing some or all plumb- ing facili- ties	One- unit struc- tures	Struc- tures of 10 or more units	Total	Lack- ing some or all plumb- ing facili- ties	Aver- oge num- ber of rooms	Aver- oge volue (dol- lors)	Per- cent Negro	Total	Lack- ing some or all plumb- ing facili- ties	Aver- oge num- ber of rooms	Aver- age con- troct rent (dol- lors)	Per- cent Negra	Total	Vith oll plumb- ing facili- ties	One- person house- holds	With female head of family	With room- ers, board- ers, or lodg- ers
119.01 101 102 103 104 105 106 107 108 109 109 109 109 109 109 109 109	2210 128 16 60 53 12 255 46 62 5	7) - - - - - - - -	35 34 25 42 34 17 33 35 26 40	12 7 25 7 19 - 14 13 21 -	728 40 6 16 19 5 88 17 21 2	179 12 4 5 1 23 - 2	686 40 16 19 5 84 13 21		477 26 5 12 16 4 48 6 19	62 5 3 2 4 - 2	5.0 4.7 4.4 4.5 4.8 5.1 5.7 5.2	10300 8300 6200 7300 7500 10500 11300 11800	4 - - - - - - -	216 12 4 2 1 35 11 2	92 5 16 	4.3 4.3 4.3 4.4	50 48 44 61 	7	66 5 1 2 1 1 4 1	36 3 1 1 1 2 - 1	85 1 2 1 3 	56 3 1 2 6 2	10
110 111 112 901 902 903	6 17 12 17 358 207 956	3		29 42 29 32 31 38	- 6 10 12 12	3 6 3 7 127 74 294	2 2 36 31 56	6 7 125 73 263	 - 1	3 88 47 194	 16 10 16	5.1 4.9 5.1	10300 8900 11300	- - - 2 8	3 34 20 86	17 15 31	3.9 4.2 4.3	53 40 50	- - - 10 14		··· - - - - 6 3 20	1 20 12 28	1 10 4 26	···· · · · ·
119.02 104 105 106 109 110 111 112 113 201	5013 9 43 5 17 585 19 35 778 12	13 - - - - - - - - - - - - - - - - - - -		34 11 30 40 29 24 42 37 33 50	9 22 24 5 11 3 6 25	1619 4 13 1 253 5 10 259 5	267 9 - 3 18 2	1289 6 97 5 10 154 3	25 - 14 - - - -	1047 11 2 79 4 8 213 2	125 5 9	5.0 4.7 5.1	12100 14200 11500 5800 13100	9 - - 1 - 2 -	514 2 4 151 1 2 44 2	125 4 9	4.3	73 103 68	13 7 14 	158 1 10 1 18	92 1 8 1 	175 2 35 1 28	122 j 19 	21
202 203 205 205 207 209 210 211	29 17 15 39 31 76 49 95 182 22		-	38 59 60 36 16 45 35 42 37 32	7 12 7 10 13 11 6 3 9 18	8 4 3 13 10 21 16 25 57 8	3 3 7 5 1 6	8 13 10 21 16 24 47 8		6 9 12 15 18 37 4	2 2 1 1 - -	5.4 6.3	6500 7200 8700 13000 20800 22800 20400		2 3 1 9 1 6 19 3	 6 	4.0 3.7 3.6	42 57 68	 	1 1 6 1 2 4 1	1	1 3 2 9	 1 1 1 2 -	
213 214 215 301 302 304 306 # 309	17 65 63 139 136 26 50 106 46	8 6 25 21 37		12 43 26 33 37 32 35 28 33 26	24 11 9 10 8 11 19 10 9 22	7 18 21 20 41 44 8 19 35 17	34 5 29 9 - 8 6	7 18 19 20 40 42 8 15 32 16		5 11 13 11 32 32 8 15 17 9	1 -2 6 5 6 	4.4 4.9 5.1 4.5 5.0 4.9 5.4 4.8 5.5 4.9	9300 9000 7900 6400 9000 8600 8400 8400 8300 6400	- - 9 - 18 44	2 7 9 8 10 - 3 8 7	4 2 6 3 2 - 6 4	4.6 4.4 5.0 3.9 4.9 4.9	53 62 46 56 62 - - 51 33	14 - 40 - 22 -	- 3 - 4 8 6 1 - 2 2	- 1 7 4 1 - 2	2 2 5 2 6 - 3 5 4	2225512222	- 2 - 1 - 1 - -
311 312# 313 907 908 920 921 922 923 926	39 51 101 222 256 56 187 56 48 112	97 94 48 37 40 34 - 7 23 15		36 29 41 47 41 52 34 36 31 33	3 14 13 6 11 9 9 18 13 12	8 15 31 57 67 13 58 19 15 32	7 12 14 15 25 3 3 2 2 11	7 15 31 56 65 13 57 18 15 32		7 8 20 34 45 9 51 16 10 20	6 5 11 4 14 1 2 - 4	5.1 5.4 5.3 5.8	4800 4800 7800 10500 9200 15300 16900 20200 15400 1300	100 88 60 27 31 11 6 10 20	1 5 11 20 20 4 6 2 5 12	5 3 9 10 1 2 7	3.8 4.5 4.9 4.9 4.9 5.2 5.0	29 53 61 50 70 68	100 30 35 20 25	4 3 6 12 16 2 4 - 1 6	- 1 7 7 3 - 1 4	- 2 3 6 - 4 2 3	1 4 3 8 4 - 1 2	- - - - - - - - - - - - - -
927# 929 930 931 932 933	152 442 139 194 102 85	41 3 - 1 71		40 34 35 27 37 49	7 7 9 16 10 7	43 136 50 73 33 18	8 19 12 12 3 4	41 120 37 69 32 17	- - - - -	30 95 19 48 29 14	1 13 3 6 3 1	5.2 1 4.9 1 5.0 1	3000 3400 0000 0000 3200 1200	27 - - 3 64	12 40 28 19 3 3	6 5 6 	4.5 4.1 4.5 4.4	53 72 65 66	67 8 	4 12 2 1 3 6	2 7 1 - 2 4	3 17 5 9 4 1	4 8 3 1 2	- - - - -
120 101 102 103 104 105 107 108 109	3212 10 13 35 20 14 32 22 43			36 30 38 46 34 35 29 25 46 47	8 20 3 10 22 2	993 3 4 10 6 5 11 6 12	999 1 1 1 2 -	963 9 6 5 11 6 12	1	740 10 5 4 10 1 1 6	44 	5.0 4.4	2000 4100 8800 6400 2300	7	203 1 1 5 6	42 - 2 -	4.6	67 	-	67 	52 - - 1 - 3	80 1 1 2 1	50 	4
110 111 201 202 203 204 208 209 210	42 39 11 49 46 51 28 7 20 47	3		45 33 36 35 26 29 7 29 30 23	2 8 9 4 7 6 6 14 20 9	10 12 13 16 17 10 1 8 15	2 2 2 2 2 2 2 2 2 2 2 2 2 2 2 2 2 2 2	10 12 13 16 17 10 8 15		8 8 13 16 16 7 7 12	2	6.1 1 7.7 3 6.4 2 5.6 2 5.3 1 6.0 2 6.5 2	9300 0100 9200 5300 7700 3400		1 4 1 3 			· · · · · · · · · · · · · · · · · · ·		3	2	2	1 1 1 1 1	
212 213 214 415	33 12 8 50	- - 8	- - 40	36 33 28	6 25 40	9 4 8		9 7	 	7 7		• • •	6600 4500	-	2	•••			-	2	2	2		

	(Data e	,	ent of to			T	ntory hau				oase tor		gores (p		iverage, a		d housing		015, 586	lexii				
Blocks								Units	ín-			Owner					Renter			pers	r more sons room			
Within Census Tracts	Total popu- la- tion	Ne- gro	in group quar- ters	Un• der 18 years	62 years and over	Total	Lack- ing some or all plumb- ing facili- ties	One- unit struc- lures	Struc- tures of 10 or more units	Total	Lack- ing some or all plumb- ing facili- ties	Aver- oge num- ber of rooms	Aver- age volue (dol- lars)	Per- cent Negro	Total	Lack- ing some or all plumb- ing facili- ties	Aver- age num- ber of rooms	Aver- age con- tract rent (doi- lors)	Per- cent Negro	Total	With all plumb- ing facili- ties	One- person house- holds	With female head of family	With room- ers, board- ers, or lodg- ers
902 905 911 913 914 915 916 917 917 919	50 23 47 16 47 10 71 5 3 2	2		38 44 49 31 28 30 42 40	6 4 11 	16 6 11 6 20 4 20 2 1 1	1 	12 5 11 6 20 20 		8 4 10 5 6 		5.0 5.7 5.8 5.7 6.6	14500 18800 27300 17700 29700 		7 2 1 1 1 1 6 	1 4 	4.7 5.0 5.7	73 56 		2 	1 	2 1 1 1 	1	
920	46 13 576 172 37 1184 9 13 33 23	 9 3 - -		26 54 36 30 38 33 15 33 26	24 	19 4 196 53 12 343 4 9 10 8	1 10 7 2 40 3 1 -	18 194 53 11 329 6 10 8		13 146 45 7 255 3 6 5	1 3 2 1 19 	6.4 6.6 6.0 5.3 6.1 5.7 5.7 5.8	6500 27700 24800 11700 21900 18000	- 1 13 - 8 - - -	5 30 7 4 75 5 4 3	- 5 5 17 1	5.8 4.9 4.4 3.8	71 62 61	- 7 57 - 27 - -	1 3 30 1	1 3 2 1 21 	4 12 5 25 	2 4 1 14 	1
933 937 938 940 946	7 42 114 8 13	52 84 -	-	43 33 43 38 8	- 14 12 13 39	2 14 31 3 7	 2 11 1	13 30 7	- - 	12 25 5	1 7 	5.0 4.9 7.8	17100 8100	- 50 76 - -	1 5 	 3 	 4.8 	 	- 80 - -	27	2 6 	2 1 	· · · 4 · · · 1	-
124.01 101 103 105 105 107 107 108 109 110 111 111	1738 315 6 12 18 41 57 207 48 40	11 - - 2 -		40 50 56 51 39 37 42 38	7 1 25 - 11 11 2 3	498 85 2 4 10 16 61 14 11	36 - - - - - -	462 85 10 16 58 14 10	- 	395 77 10 14 51 13 10	19 	6.5 7.0 7.0 6.6 7.0 6.7 6.3	27100 30400 30300 30800 33100 29200 29500	8	89 4 2 9 1	17 - - 	4.6 4.8 	94 116 	16 - - - - - - - - - -	29 1 - 1	20 	28 1 2 4 -	26 1 1 - -	11
901 902 905 906 908 919 921 922	55 37 67 20 82 12 108 56 74 294 294	- - 7 20 22		35 24 40 45 35 8 31 34 43 43 43	13 22 6 10 25 11 11 4 8	16 15 19 6 24 5 40 17 23 74	- - - - - - - - - - - - - - - - - - -	16 13 18 6 24 5 15 23 72 11	-	16 9 15 22 3 13 12 17 62 9	1 	6.3 5.5 5.9 5.7 7.1 6.3 4.8	26800 26400 25500 27400 19700 20900 34000 21200	- - - - - - - - - - - - - - - - - - -	5 3 5 2 1 26 5 2 12	2 2 2 1 3	3.6 5.2 3.7 5.0 5.6	- 94 91	- - - 4 - 25	1 2 1 5 1 6	- 1 2 1 4 1 4 -	1 2 2 1 	- 2 1 2 3 2 3 2 3	
928	163 2838 106 188 38 19 45 54 33 69 26 63 37	66 15 5 9 84 63 2 15 6 4 -		49 37 47 26 32 37 47 44 33 41 42 38 46	7 7 11 13 - 12 1 15 3 -	41 851 25 72 12 4 13 14 12 21 6 18 9	16 93 3 6 1 1 1 - -	41 757 24 18 12 13 12 21 6 17 9		31 700 22 52 8 12 11 11 17 6 16 9	8 	5.7 5.7 5.7 4.2 5.4 5.5 6.1 6.5 6.6 7.4	17000 21100 21200 10300 9000 20200 28900 25600 18800 30700 35800	52 12 5 8 100 - - - - - -	10 131 3 20 2 1 3 2 2 	8 34 	3.9 4.5 4.0 	49 83 	100 24 - -	9 53 2 4 1 - - -	4 37 2 4 1 	3 60 11 2 1 2 1 - - 2	8 	2
204 205 206 901 902 903 904	140 36 7 161 134 29 21 96			39 22 14 41 41 41 48 34	2 4 5 3 3	40 12 3 46 38 8 6 33	-	40 12 38 38 8 6 33		39 12 38 36 8 6 29		7.0 5.9 5.7 6.8 6.3 5.8 5.7	33500 25200 24600 31300 23100 30200 19600		- - - - 2 2		4.1	···· 120 ····	-	- - - - - 1 3	· · · · · · · · · · · · · · · · · · ·	- - - - - - - -	22	
914 915 917 917 919 920 921 922 923	36 110 101 106 102 108 8 21 9 52			58 42 30 35 41 50 43 56 46	6 8 14 7 17 6 - 14 - 4	6 30 33 31 32 2 6 2 16	3 5 1 2 1 	6 28 25 32 25 32 6 		4 25 27 25 22 22 22 6 	3	5.4 5.7 5.2 5.2 5.4 5.7 	19400 20200 18300 16200 18300 21900 21900	8	2 5 6 4 9 10 	2 1 - - -	3.8 4.5 5.0 5.3 	91 113 85	-	4 2 2 2 2 2 1	3 2 2 2 2 2 2 2 1 	1 3 - 2 2 2	4 2 3 - 1	
924 925 927 928 930# 931 932 933	34 137 44 73 57 1 71 65 65 65	26 16 33 59 94 85 100		47 35 41 30 33 32 32 35 33	- 4 5 3 5 16 28 11 33	9 39 13 22 18 1 22 25 17 2	- - - 10 14 9	9 38 13 20 17 22 25 16		8 35 11 20 16 14 19 14	- 2 - - 4 11 6	6.8 6.1 5.9 5.9 5.6 4.9 5.1 5.0	28300 21100 21900 19900 17800 7600 14900	- 17 18 31 43 90 79	3 -2 2 8 3 3 		- 	- 45 	- - - 88 	1 2 1 - 2 4 4	1 1 - 1 2	- - - 5 6 2	1 2 3 2 2	

			ent of to			Τ	r-round h			muminin	case for	derived	igures (p	ercent,	average,		l meanin ied housi			e text]				
															<u> </u>			ng unirs		1.01	or more	Γ		
glocks Within Census Tracts	Total papu- la- tion	Ne. gro	in group quar- ters	Un- der 18 yeors	62 years and over	Total	Lack- ing some or all plumb- ing facili- ties	Units One- unit struc- tures	in — Struc- tures of 10 or more units	Total	Lack- ing some or all plumb- ing facili- ties	Owner Aver- oge num- ber of rooms	Aver- oge value (dol- lars)	Per- cent Negro	Total	Lock- ing some or all plumb- ing facili- ties	Aver- oge num- ber of rooms	Aver- age con- tract rent (dol- lars)	Per- cent Negro	per	With all plumb- ing facili- ties	One- person house- holds	With female head of family	With room- ers, board- ers, or lodg- ers
934 935 936	251 65 14	14 86 7	-	34 29 29	7 12 14	79 14 8	12 8 -	77 13 8	1 - -	66 12 4	9 6 	5.4 4.8	16500	15 92	12 2 2	3	4.3 	68 	25 	5	4 2 -	9 1 2	3 4 -	1 - -
124 G3 101 102 105 106 107# 108 109 111#	5109 1024 95 78 226 22 239 157 16 61	25	14	29 28 47 41 31 9 35 36 13 28	6 4 1 9 10 11 6 8	1 480 401 23 22 76 10 73 45 7 21	18 2 - 6 - 3 1 - 1	1131 169 23 22 75 10 71 41 5 18	85 40 - - - - - -	908 130 23 21 53 8 58 37 3 13	9 - - 3 - 1 - 1 - - 1	6.7 6.9 7.2 7.5 5.3 5.3 6.7 6.2	26300 27800 29700 33500 14800 18400 29100 22800 21000	2 2 - - - 3 - -	526 255 - 21 2 14 8 4 8	8 2 	4.2 4.0 4.4 4.6 5.6	115 136 72 70 121 83] - - - - - - - -	29 6 - 5 2 2 1	29 6 - 5 - 2 2 1	174 64 1 - 7 1 4 - 1 5	83 21 - 6 1 4 8 1 3	34 13 - 4 - 2 1 - 1
112 113 114 201 # 202 203 204 205	11 131 13 283 80 22 13 229 231			46 27 28 35 44 36 31 35 42	19 46 15 9 5 15 7 2	3 49 7 28 94 22 6 4 78 59		40 7 24 82 22 6 56 59	· · · - - - - - - - - - - - - - - - - -	32 5 20 67 22 6 32 54		7.0 5.4 6.6 6.2 6.4 6.3 6.3 6.9	26900 11800 19700 23300 25000 26300 26300 23500 26300		15 2 8 24 - - 45 5		4.4 4.9 4.4 - - 4.3 7.4	78		2 - 4 1 - - 1	2 	7 2 12 2 -	2 1 3 5 1 - 5 2	2 - 2 - 2
207 208 209 210 212 213 303 304 305 304	4 57 80 108 73 288 15 26 88 25		••••	44 43 35 22 32 33 4 24 28	2 1 4 15 9 7 27 15 16	1 15 24 35 26 108 5 12 30 9		15 23 34 26 83 5 9 26 9		15 19 19 23 76 28 9	2	5.7 6.3 6.7 6.9 7.6	21900 23400 22800 28400 30900 25500 31100 29700		4 15 1 25 3 4 2		5.3	125 117		2	1 2 1	1 3 1 2 23 1 2 4 1	1 4 - 3 - 2 1	
307 308 309 901 902 903	22 738 57 15 308 19 170	4	- - - - -	41 1 32 13 50 47 23	18 7 27 1 1	7 2 18 6 79 10 65	1 	7 18 6 77 10 43		5 18 3 72 5 13		6.4 7.5 7.4	24000 21800 31700 30000 35000	+	2 3 3 52		•••• ••• ••• ••• •••		- - - - 4	+		1 	- 1 - 3	
125.03 101 102 103 104 105 106 107 106 107 108 107 108	4465 718 14 34 121 77 57 58 42 46	3		34 41 32 36 47 37 43 43 24	3 4 - 3 1 4 - -	1509 204 9 12 38 20 18 17 11	7	1124 204 9 12 38 20 18 17 11 16	334	965 172 4 10 34 20 16 16 10 11	4	6.1 7.3 6.8 6.1 5.8 5.8 5.8 5.7	21700 23200 36300 29800 29400 21600 20500 20400 19000	29	485 22 - 1 2 - 1 1 5	3	4.7 5.1 - - - - 5.6	160 123 	350	23 11 	23 11 - - 1 -	167 7 1 5 1 1 1	88 16 	36
110 112 113 114 115 201 202 203 204 205 	781 44 24 288 54 30 76 76 76	3		25 34 35 33 23 26 33 36 32 31	2 2 9 8 2 6 7 3 4 4	341 14 13 7 122 21 8 25 26 23	1	68 14 13 7 15 21 8 25 26 23	229 - - 104 - - - - -	53 12 13 6 11 19 6 21 23 21		5.4 5.8 5.6 5.8 5.7 6.0 6.0	18400 19700 19800 25200 21100 18800 13500 19800 18600 17000	2	261 2 - 1 110 2 2 2 2 2 2 2 2	1 	4.4 	176 150 	2	3	3	67 	16 1 5 - 2	24
206 207 208 209 210 211 212 213 214 215	57 290 121 81 69 158 72 54 36 164			33 35 22 33 38 35 29 52 56 43	4 2 7 6 1 8 8 - - 4	21 98 56 27 24 51 24 12 8 46	22	20 96 55 27 24 51 24 12 8 46		17 89 48 19 32 22 11 8 43		6.2 5.6 4.8 6.0 5.4 5.3			4 7 6 7 3 9 2 1 - 3		7.1 5.5 4.7 5.3	217 192 81 				28555	2 9 7 1 1 4 1 - 4	-2
216 302 303 304 305 306 308	70 142 79 107 60 53 73 119		6 - - - -	37 35 42 39 35 43 37 44	14 4 3 2 3 2 3 2 3 2 2 3 2	19 41 23 29 19 16 20 30		19 41 23 28 19 16 20 30		17 35 21 27 17 15 18 29		5.9 2 6.0 1 6.0 1 5.0 1	7600 9500 7000 8400 0200	-	2 6 1 2 2 1 2 7	· · · ·	5.8	126		3] -] -	1	4	- 4 2 2 2 2 2	
901 902 903	1487 1314 148 25			24 23 24 28	4 4 1 28	643 570 64 9	5 5 - -	291 249 33 9	29 17 12 -	98 81 9 8	1 1 -	6.2 2	6400		519 466 52 1	4 - 	4.2 4.2 4.2	140 143 118	-	7 7 -	7 7 -	136 122 13 1	32 30 2	42 37 5 -

	(Data)		vacant se	~~~~~		r		sing units wousing u		inimum l	oase for a	derived fi	igures (p	ércent, c	overage, i	etc.) and Occupie	meaning d housin		ois, see	text]	·			
Blocks			OF N					Units				Owner					Renter				r more sons room			\neg
Within Census Tracts	Total popu- la- tion	Ne- gro	in group quar- ters	Un- der 18 yeors	62 years and over	Total	Lack- ing some or all plumb- ing facili- ties	One- unit struc- tures	Struc- tures of 10 ar more units	Total	Lack- ing some or all plumb- ing facili- ties	Aver- oge num- ber of rooms	Aver- age value (dol- lars)	Per- cent Negro	Total	Lack- ing some or all plumb- ing facili- ties	Aver- age num- ber of rooms	Aver- age con- tract rent (doi- lars)	Per- cent Negro	Total	With all plumb- ing focili- ties	One- person house- holds	With female head of family	With room- ers, board- ers, or lodg- ers
125 05 102 103 104 105 106 107 108 109 109	5113 61 86 87 42 99 67 71 54 117			31 38 20 32 26 46 21 14 15 34	11 5 13 20 10 25 32 24 17	1595 18 31 14 24 23 28 21 39	11 - - - - - - - - - -	1534 18 31 14 24 23 28 21 39	16 - - - - - - - - - - - -	1482 16 30 28 12 23 23 27 20 36		7.4 6.9 7.3 7.4 9.2 8.5 7.4 7.1 7.3 7.4	36600 29800 30500 37300 50200 44600 36900 34700 31800 32300		93 2 1 2 1 - 1 1 1	1	4.9 	132 		9 - - 1 1	9	95 3 4 - 2 1 3	62 - - 1 2 - 3 1	20 - - 1 - - 1
113 114 115 116 117 118 119 120 121 122	90 71 46 63 78 65 53 117 123 58			32 28 22 27 27 31 21 23 20 24	19 18 15 13 14 8 15 17 21 14	28 25 16 22 26 18 19 38 44 20		28 23 16 22 26 18 19 38 44 20		27 22 16 22 24 18 19 37 41 20		7.9 7.6 7.1 7.6 8.0 7.0 6.6 6.3 7.0	35500 38100 35200 39700 48200 31600 31300 27200 30400		 2 - - - - - - - - - - - - - - - - - -				, , , , , , , , , , , , , , , , , , ,	2	2	32 - 3 - 1 - 3 2 2	- 4 - 4 - 1 - 4 -	1
123 124 201 202 2031 2051 2051 2051 2051 2051	13 174 112 231 † † † † †			8 24 30 34 t t t t	15 17 13 10 1 1 1 1 1 1 1 1 1 1	5 62 36 71 † † †	- - 2 t t t t t t t t	5 62 36 71 † † †	- - - + + + + + + + + + + + + + +	5 61 36 70 † † † † †	- - 2 t t t t t t t	6.4 6.9 6.7 7.1 † † † †	24800 31400 29500 35400 t t t t t		- - + + + + + + + +	- 	- - - + + + + + + +			- - t t t t		- 5 1 4 † † † †	~6351 1111 1111	
2091 2101 2111 2124 2151 2161 2161 2197 2201	1 1 1 1 1 1 1 1 1 1 1	1 1 1 1 1 1 1 1 1 1 1	1 7 2 2 3 2 3 2 3 1 3 1 3 1 3 1 3 1 3 1 3 1	1 1 1 1 1 1 1	1 1 1 1 1 1 1 1	1 1 1 1 1 1 1 1 1	† † † † † † †	\$ \$ \$ \$ \$ \$ \$ \$ \$ \$ \$ \$ \$ \$ \$ \$ \$ \$ \$	1 1 1 1 1 1 1 1 1 1 1 1	† † † † † † †	† † † † † † †	1 1 1 1 1 1 1 1 1	† † † † † † † †	† † † † † † † †	1 1 1 1 1 1 1 1 1 1 1 1	† † † † † † † † †	† † † † † † †	+ + + + + + + + + + + + + + + + + + +	+ + + + + + + + + + + + +	* * * * *	7 7 7 7 7 7 7 7 7	† † † † † †	* * * * * * * * * * * * * * * * * * *	\$ \$ \$ 7 7 7 7 7 7 7
221t 222t 301t 302t 304t 306t 308t 309t	t 	* * * * * * * * * *	* * * * * * * * * * * * * * * * * * *	t t t t t t t	1 1 1 1 1 1 1 1 1 1	1 1 1 1 1 1 1 1 1 1 1 1 1	1 1 1 1 1 1 1 1 1 1 1	† † † † † †	1 1 1 1 1 1 1 1 1 1 1 1 1	† † † † † † † †	† † † † † † † †	† † † † † † †	† † † † † † † †	1 1 1 1 1 1 1 1 1 1 1 1 1	† † † † † †	₹ † † † † † † † † † †	† † † † † † † †	† † † † † † † †	† † † † † † †	* * * * *	1 1 1 1 1 1 1 1 1 1 1 1 1 1 1 1 1 1 1	* * * * * * * * * * * * * * * * * * * *	* * * * * * *	7 7 7 7 7 7 7 7 7 7 7 7 7 7 7 7 7 7 7
3101 3111 312 313 314 316 316 317 318 319	t 66 61 31 146 80 36 49 116	f t 	t t	t 44 23 26 42 44 42 45 16	t 2 3 10 2 6 3 -3	t 19 20 9 37 20 10 14 60	† + - - - - 1	t 19 20 8 37 20 10 14 19 23	t - - - - - - - - - - - - - - - - - - -	t 18 20 8 37 20 10 13 11	t + - - - - - -	t 6.7 6.7 7.9 7.6 7.5 7.2 8.1 7.5 8.4	t 27400 29500 39200 35800 31100 38700 38700 39500 41500	+ +	+ + - - - 46	+ - - - - 1	+ + - - - 3.3	† - - - 136	† - 	t t	* + - - - - - -	† 1 - - 2 21	1 1 - 2 - 3	1 1 - - 1 2
320 321 322	95 150 57		-	47 4 9 33	1 1 14	23 36 19	- 1	23 36 19	-	36 19	-	8.3	40800 25900	5	-	-	-	-	-	-	-	3	ī	-
125.06 101 102 103 104 105 201 202 203	3584 118 56 46 41 44 26 1057 106 92			43 45 52 39 36 35 42 46 48	4 3 - 7 5 1 -	975 29 13 10 9 296 30 24	2	970 29 13 10 9 14 9 296 30 24		900 28 12 10 9 14 7 265 25 21		7.7 7.9 8.1 7.7 8.3 7.7 7.3 7.7 8.2 8.3	38700 39900 33100 38800 42500 45800 35700 41300 43600 41800		33 - - - 1 12 12 1	1 	5.5 5.7 	146 		8 - 1 - 2 -	4 - - - - - - -	26 - - 2 5 1	18	1 - - - - - - - - - - -
204	36 98 100 28 44 43 49 41 17 75			44 37 46 54 59 51 47 39	3 10 3 - 2 - 2 13	9 32 23 7 12 9 10 10 4 23	-	9 31 23 7 12 9 10 10		9 26 23 7 11 9 10 10		8.3 7.5 8.2 8.0 8.6 9.3 9.6 8.7 8.1	46400 35200 40200 52500 48900 54200 54200 51300 45900		3	· · · · · · · · · · · · · · · · · · ·		· · · · · · · · · · · · · · · · · · ·	-				2	
302 303 304 305 306	57 58 36 111 47			33 40 47 39 34	9 7 6 4 6	19 16 9 28 16		19 16 9 28 16	-	17 9 28 15		6.9 6.4 6.7 7.5 6.3	34000 27600 26700 38200 28100		l -		 - - 			- - -	- - -			

			nt of tot					iousing u								etc.) and Occupi	ed housir						<u></u>	
Blocks								Units	in -			Owner					Renter			per	or more sons room			
Within Census Tracts	Total popu- la- tian	Ne- gro	In group quar- Iers	Un- der 18 years	62 years and over	Total	Lack- ing some or all plumb- ing facili- ties	One- unit struc- tures	Struc- tures of 10 or more units	Total	Lock- ing some or all plumb- ing facili- ties	Aver- oge num- ber of rooms	Aver- oge value (dol- lars)	Per- cent Negro	Total	Lack- ing some or all plumb- ing facili- ties	Aver- oge num- ber of rooms	Aver- age con- tract rent (dol- lars)	Per- cent Negro	Tetal	With all plumb- ing facili- ties	One- person house- holds	With female head of family	With room- ers, baard- ers, or lodg- ers
901 902 904	1023 33 102		- -	44 46 40	5 - 1	274 8 32	- - -	272 8 32		258 8 28	-	7.4 8.8 7.3	34800 40900 30600	-	9 ī		4.9 -	134	-	1	1 - -	11 ī	9 1	- - -
125 07 102 103 106 107 108 109 110	8027 51 124 110 183 62 68 94 93			39 43 28 38 46 38 32 32 28 32	4 14 2 1 6 8 4 12 13	2388 15 17 37 29 53 22 22 22 36 34	2	2310 15 17 34 29 53 22 22 22 36 33	61 - - - - - - -	2081 15 15 31 29 51 16 10 23 26	2	6.6 5.4 5.9 6.4 7.1 6.5 4.5 4.9 4.9 4.3	26400 18700 16200 25500 28700 25400 11300 12300 12100 11000		271 2 6 2 12 13 7		4.3 - 3.3 - 4.0 4.1 4.2 4.1	125 		27 - - - - - - - - - - - - - - - - - - -	27 - - 1 1 1 2	146 1 2 - 1 4 1 2 5	119 3 - 1 1 5 3	17 - - - - - - - 1 2 1
112 113 114 115 116 201 202 204# 205 206	78 80 42 109 5 13 18 53 4 27			44 39 41 28 - 54 33 23 	3 1 2 6 60 - 11 13 22	21 26 12 39 3 4 5 20 2 11		21 26 12 39 5 16 	-	20 25 9 26 14 6	- - - - - - - - - - - - - - - - - - -	5.8 6.1 6.6 4.8 5.7 5.0	18500 20500 19200 13300 19700 11300		1 32 2 5 5	· · · · · · · · · · · · · · · · · · ·	4 1	87 107 65		} 	1	- 	1 6 3 1 	
207 208 207 210 211 212 213 214 215 302	101 128 105 91 153 172 77 19 12 102	- - - -		45 45 42 33 40 42 21 42 26	4 2 5 5 5 5 25 15	29 35 30 23 48 53 21 6 4 37		29 35 30 23 48 53 21 6 37		23 34 26 19 45 44 20 5		5.7 6.2 6.6 7.8 5.7 5.7 5.7 5.4 5.2 	17900 17700 26300 36800 16600 15600 17100 15300 20400		6 3 4 3 8 1 1		5.7 4.9 	147		2 2 4 -	- 2 - 2 4 -	2 4 2 4 1 	3	- - - - - - - - -
303 304 305 306 307 308 309 310 311 312	99 98 134 85 92 103 73 46 44 69			22 41 39 32 41 42 43 35 32 35	14 5 6 1 2 - 2 5 1	38 29 41 30 27 29 20 12 16 21		38 29 41 30 25 28 20 12 16 21		33 21 39 24 24 25 19 12 15 19		6.4 7.3	14900 18100 15900 15000 21600 23600 29500 27500 26600 20700		582533 12		5.4 5.1 - -	117				313521	2 4 5 2 3 1 1 1 1	
313 314 315 316 317 318 402 403 407	52 26 42 56 53 175 2 4 139 79			42 39 38 30 28 19 41 34	6 -2 2 9 11 4 8	14 7 13 18 17 90 1 1 39 24		14 7 13 18 17 29 37 24	- - 59 	14 7 12 16 17 23 38 24		5.9 6.3 5.8 5.8 5.5	26300 21600 24900 18700 15100 15200 28800 28300		1 2 65		2.8	154				1 1 36 4	- 2 1 4 3	-
408 409 410 501 502 503 504 505	68 36 59 144 80 79 39 56 56 35			44 25 31 35 41 41 33 43 36 49	2 22 7 4 3 4 10 2 7 3	17 11 18 41 21 22 11 14 20 9		17 11 18 41 21 22 11 14 20 9		17 11 18 39 21 20 11 14 17 8		6.6 6.9 7.7 6.6 6.5 6.9 6.6	31800 27600 30800 36800 28600 29100 29100 29500 29300 29100				-						1 - - - - - - - - - - - - - - - - - - -	
507 508 509 510 511 512 513 514 515 516	84 111 86 56 45 120 169 993 102 105			26 35 37 45 36 45 41 44 39 48	4552222322	30 33 15 14 32 43 265 30 25		30 33 15 14 32 43 265 30 25		30 33 21 15 14 30 43 250 28 24		7,1 7.6 8.2 8.3 8.2 7.6 7.8 7.5 8.1	28700 31000 36000 43300 43600 37900 33000 38300 38300 36800		- - - - - - - - - - - - - - - - - - -	-						1 - - 1 1 4 1	3 4 1 - - -	
517 518 601 602 603 604 605 606 607 608 609	60 56 60 155 81 106 67 66 76 56	1 - 1 - 1 - 1 - 1 - 1 - 1 - 1 - 1 - 1 -		52 39 50 45 43 44 42 44 38 39	-221-45-11-	14 15 14 38 20 26 18 18 21 16		14 15 14 38 20 26 18 18 21 16		12 15 14 37 20 25 18 18 20 15		8.4 8.4 8.0 7.2 6.2 5.9 6.3 5.6	37300 44700 45000 40800 28600 28600 20600 19000 24800 21900		2	-	-		-			1	-	
610 611 612 613 614	74 190 79 82 70			50 37 33 35 44	- 1 6 2 -	19 62 31 25 20		19 62 29 25 20		17 53 22 20 15		5.6 4.6 6.4	21800 18200 12700 25800 15800		1 8 4 5	-	4.4 4 5 4 2	74 94 95	-	2	2	6 5 1	- 2 4 2 2	

			cent of t			Ţ	ar-round									etc.) and Occupi	ed housin							
Blocks								Unit	sin –			Owner					Renter			per	or more sons room			
Within Census Tracts	Total popu- la- tion	Ne- gro	In group quar- ters	Un der 18 years	62 years and over	Total	Lack- ing some or all plumb- ing facili- ties	One- unit struc- tures	Struc- tures of IO or more units	Total	Lock- ing some or all plumb- ing facili- ties	Aver- age num- ber of rooms	Aver- age volue (dol- lars)	Per- cent Negro	Total	Lack- ing some or all plumb- ing facili- ties	Aver- age num- ber of rooms	Aver- age con- tract rent (dol- lars)	Per- cent Negro	Total	With all plumb- ing facili- ties	One- person house- holds	With female head of family	With room- ers, boord- ers, or lodg- ers
615 616 617 618 619 620 621 622	52 71 115 81 34 57 32 88		-	40 28 41 44 41 46 38 35	10 9 2 	18 27 30 21 10 14 10 26		18 27 30 21 10 14 10 26	-	15 14 26 21 10 13 10 25		5.5 4.9 7.0 6.8 7.6 7.4 6.3 7.1	18400 13700 25500 28800 31300 31300 28500 28000		3 13 4 - 1 1		4.2 - 	104 				5 2 - 1 -	1 3 1 - 2 2	- - - 1
126.01 101 102 103 104 105 104 105 106 106 109 110 110 100	2622 175 51 36 93 125 95 56 48 74	7	7	30 36 20 31 20 22 31 30 40 32	18 6 16 19 22 12 6 9 6 3	871 61 24 11 40 47 33 19 19 25	68 4 - - - 1	762 39 15 11 36 46 33 19 13 23		486 30 14 9 31 30 28 14 5 14	23	5.3 6.0 5.2 6.6 5.3 5.4 5.3 4.4 4.9	10900 17100 11700 14900 12600 11900 11500 12200 8300 11100	7	325 28 6 2 8 15 4 5 12 9	33 1 1 	4.4 4.3 4.0 4.9 4.7 4.6 4.1 4.4	69 100 79 87 91 76 84	4 - - - - -	65 2 1 - 2 1 1 -	61 2 1 - 2 1 1 1	128 12 3 10 6 2 2	89 8 1 5 	
111 112 113 115 116 201 203 204 205 206	86 64 48 65 52 18 33 2 140 59	- 	39	34 36 29 32 10 33 33 42	14 8 23 8 39 11 9 99 10	33 21 20 23 13 9 13 3 1 20	3 3 1 7 5 2	27 17 18 19 11 - 10 20		19 9 10 8 10 1 6	1 2 1 3 	4.8 5.3 6.0 5.3 5.4 5.2 5.0	6900 8800 7100 6800 9800 5600		10 10 7 14 3 6 4 	1 	5.0 4.6 4.3 4.6 2.7 4.3	68 56 48 72 80 62		3 2 2 1 1 1	3 2 2 1 1 1	2 8334322 	4 2 3 1 1	2
207	102 31 61 74 75 25 23 7 11 4		-	42 16 25 28 39 24 13 14 9	10 23 18 15 19 28 35 43 27	29 14 26 28 22 10 17 5 5 3	1 1 - - - - - -	20 14 26 28 22 10 8 1 5		15 9 11 12 6 5 4 		4.7 4.8 4.4 4.8 5.3 4.2 5.4	8000 7000 7100 5700 4900 5100 9200		13 13 12 15 5 10 3	1 - 7	4.1 4.3 4.5 4.5 4.0 1.6	57 49 51 54 59 59		3 7 2 3 5 2 	7 -2 3 5 - 1 	1 3 1 7 3 1 1 10 1	 3 2 2 - 3	-
217 218 219 220 221 222 301 302 303 304	16 8 11 77 44 8 9 85 12 24	- - - - 44 1 -	22	19 13 9 49 41 - 42 58 46	31 38 27 23 9 50 56 6 -	8 3 21 12 4 5 24 4 8	- - - 5	8 5 17 12 5 21 8	-	4 9 3 4 13 4	···· ··· ··· ··· 2	5.7	6500 8000		4 2 8 9 1 11 3	···· 3	4.5 4.4 4.3	69 56 64 				2 1 2 1 2 2 	1 2 1 3 	
305 307 310# 314 316 316 317	39 53 17 25 4	100 100 - - 4 		33 31 47 18 21 24 32 	5 9 14 18 23 12 4 	6 17 23 17 19 7 8 1 1 5	3 6 1 - 2	6 17 23 15 18 7 8 5		4 13 17 6 6 6 	4 - - 1	4.8 5.3 5.8 4.7 4.8	9200 7100 8300 7000 10800 19400	100 100 	2 4 5 10 13 1 2 	····	5.0 3.6 4.3 	53 57 		2 5 2 - - - 		1 3 3 1 - 2	5551	
320 321 322	191 30 29	-	-	38 30 21	4 7 14	54 11 14	6 2	51 11 14	- - -	45 7 8	4 - -	5.8 2 5.4 1	1600 1800 9300	-	9 4 5	2 1	4.4	84 		4 -	3 -	5 3 2	3 2 4	-
101 102 103 1 104 1 105 1 106 1 107 2 109 1 110 1 111 1 112 1 113 1 114 1 115 201 202 202 203# 2 204# 2 205 1 206 207 208 1	518 34 195 544 195 544 136 80 300 59 81 37 28 65 89 89 89 89 89 71 42 00 89 67 42 00 89 89 89 89 89 89 55 55 55 58		1	41 41 36 40 429 329 339 23 31 46 51 46 49 30 47 40 47 350 42 47 428 47 28 47	4 - 4 4 - 36 9 3 3 - 1 - 1 2 2 - 6 7 3 4 - 2 3	1022 10 60 207 18 52 21 59 11 20 22 10 7 38 24 25 19 22 11 61 61 33 16 316	15 - 2 - 1 - 2 - 1 - 2 - 1 - 1 - 1 - 1 - 1	889 10 30 128 35 21 57 11 20 22 10 7 38 24 25 18 20 11 61 26 16 33 55	38 2 35 1 - - - - - - - - - - - - - - - - - -	711 41 73 14 37 12 42 8 16 19 7 38 23 29 12 25 14 31 14 31 14 14 15 16 19 7 38 23 29 12 25 14 31 14 31 14 14 14 14 16 16 16 16 16 16 16 16 16 16	8 2 1 - - - - - - - - - - - - - - - - - -	$\begin{array}{c} \\ 4.6 \\ 5.3 \\ 1 \\ 5.1 \\ 1 \\ 5.1 \\ 1 \\ 5.8 \\ 1 \\ 5.8 \\ 1 \\ 5.8 \\ 1 \\ 5.6 \\ 1 \\ 1 \\ 1 \\ 1 \\ 1 \\ 1 \\ 1 \\ 1 \\ 1 \\ $	7500 9200 3500 5500 1000 0000 9500 7500 1700 1400 1400 1400 0000 8600 7100 2000 		$\begin{array}{c} 273 \\ 18 \\ 110 \\ 4 \\ 12 \\ 9 \\ 15 \\ 3 \\ 2 \\ - \\ 1 \\ 2 \\ 10 \\ 9 \\ 5 \\ 1 \\ 2 \\ 2 \\ 2 \\ 2 \\ 2 \\ 2 \\ 2 \\ 2 \\ 2$	5 	····	88 76 68 91 51 75 62 75 62 75 75 70 74 59 93 		85 24 26 33 81 - - 21 24 31 1- -	85 2 4 26 1 3 3 8 1 - - 2 1 2 4 1 3 1 1 - -	59 4 3 2 2 4 - - - - 4 3 - 1 4 3 - 1 4 3 - 1 2 2 4 4 3 - 1 4 5 6 6 6 6 6 6 6 6 6	54 4 18 - 6 2 6 1 	$ 18 \\ 3 \\ 5 \\ 1 \\ - \\ $

		-	ent of to			1	r-round h				base for							ing units		e lexil	- <u>1</u>	- <u>.</u>		
Blocks								Unite	in			Owner					Renter			pe	or more rsons room			
Within Census Tracts	Total popu- fo- tion	Ne- gro	in group quar- ters	Un- der 18 years	62 years and over	Total	Lack- ing some or all plumb- ing facili- ties	One- unit struc- tures	Struc- tures of 10 or more units	Total	Lack- ing some or all plumb- ing facili- ties	Aver- oge num- ber of rooms	Aver- age value (dol- lars)	Per- cent Negro	Total	Lack- ing some ar ail plumb- ing facili- ties	Aver- age num- ber of rooms	Aver- oge con- tract rent (dol- lars)	Per- cent Negro	Total	With all plumb- ing facili- ties		With female head of family	With room- ers, board- ers, or lodg- ers
211 212 213 214 215 216 217 217 217 4 218 901 4 901 4 903	50 84 116 50 96 61 68 111 76 50			46 44 46 49 41 43 33 47 34	4 3 2 10 4 5 16	11 21 26 13 25 14 18 30 22 18	- - - - 1 2 1	11 26 13 25 14 16 30 22 17		11 18 22 13 23 12 10 19 11		5.3 5.4 5.5 6.1 5.9 4.4 5.5 5.5 5.6	18000 18000 18600 17600 19600 19000 6700 13900 16800 28800		- 3 4 - 2 2 8 11 9 5		- 4.3 4.5 5.0 5.2	81 67 65		2 - 4	2 -4 - 1 7 3 5 -	- - 1 1 1 2 3	1	
126.04 101 102 103# 103# 104 104 105 106 106 107 108 109 109	5094 311 104 79 121 114 119 90 111 69	-		40 35 39 44 47 41 43 41 48	4 4 1 2 4 5 1 5 -	1484 106 29 24 33 28 35 24 34 19	20 - - - - - - - - - - - - -	1360 65 29 24 33 28 35 24 34 19	28 3 - - - - - - - - - - -	1157 49 27 18 30 25 29 23 34 19	17	5.4 5.2 5.1 5.7 5.2 5.3 5.2 5.2 5.6	15700 14400 14400 14600 17300 15600 16400 16400 18800 19100		313 53 2 6 3 2 6 1 -	3	4.5 4.2 5.0 5.5 	106 150 123 158 		94 6 1 2 1 1	92 6 1 - 2 1 - -	84 8 1 1 1	111 12 5 2 5 2 1	16 2 1 - - - -
110 111 112 113 114 115 116 117# 118	107 87 45 84 102 115 348 110 52 33			46 44 36 49 44 35 44 42 27	1 - 2 - 1 6 7 - -	30 23 13 25 26 33 113 32 14 10		30 23 13 25 26 33 66 32 14 10		25 22 12 23 24 32 52 26 12 10		5.4 5.8 5.8 5.4 5.2 5.2 5.1	16300 16700 16100 18600 17000 17300 14700 14700 15500 14500		4 1 1 61 62 -	· · · · · · · · · · · · · · · · · · ·	4.0	 93 96		2 - 1 1 2 - 4 6 - 1	2 -1 - 2 - 4 6 - 1]]] 7 3	5 1 1 9 3 1	
120 121 122 123 125 126 201 202 203 205	51 53 31 4 2 100 208 39 67 79		-	33 28 39 40 48 33 37 48	2 - - 3 1 8 3 1	17 18 8 1 27 51 12 19 18	- - - - - - - - - - - - - - - - - - -	17 18 8 27 51 12 19 18		13 18 8 24 47 11 19 16	1 1 - 1 2	5.1 5.5 5.4 5.2 5.1 5.3	16500 16500 17500 16200 15400 16400 16400 16400		4 					1	201011	2	4 	
206 207 208 210 211 212 213 214 215	129 112 106 42 45 67 45 55 22 119			43 37 43 38 38 43 36 38 23 36	2 4 5 - 2 7 4 9 4	36 33 28 12 14 16 15 15 7 37	-21221	36 33 28 12 14 16 15 15 7 37		34 33 23 14 13 14 14 7 33	 	5.6 5.9 5.4 5.4 5.4 5.4 5.4 5.4 5.9 5.0	17000 15900 16800 15900 16500 17800 16200 17000 14800 17200		2 5 4 3 1 1 - 4		5.2	133		3 1 4 - 4 -	3 4 4 1	2	27211	
217 218 219 220 221 222 223 301 302 303	77 58 109 54 55 50 47 120 57 24			42 47 46 43 40 32 36 40 44 33	- 2 2 4 8 6 1 1 7	24 15 26 14 15 13 34 16 9		24 15 26 14 14 15 13 34 16 9		19 13 25 14 11 15 12 13 7	2	5.7 5.5 5.6 5.3 5.6 5.6 5.4 5.4 5.5	15900 15700 16300 16100 16700 13900 14700 16800 16800 16800 16700 0000		521-3-1232		5.6	· · · · · · · · · · · · · · · · · · ·		14 	1 4 1 1 1 1 1 1 1	3	2 2 1 2 2 1 1 1	
304 305 306 307 308 310 311 312 313 314	8 111 128 51 74 155 29 8 170 67	- - 5 - - -		13 37 42 47 32 36 21 75 29 33	13 7 1 10 8 12 21 - 9 9	3 29 31 15 26 46 10 2 59 26		29 28 14 26 43 10 43 14		27 24 14 14 24 10 22 4	- - - - -	5.3 4.6 5.1 5.2 5.0	4400 7200 1800 0200 7700 9500		2 7 1 22 - 36 22	···· - - - 1	4.6 4.4 4.3 	89 86 62 73 89	1 1 10 1 1 1 1	1 3 1 2 9 -		2 1 4 7 1 5 7	4 1 2 4 6 - - 1	2
315	30 35	Ξ	-	37 34	17 6	9 12	-	9 12	-	7 5	-		9100 4000	-	2 6	···· -	4.3	80	-	Ĩ	ī	2	-	-
26.05	2038 1 26 121 36 74 58 33 49 50	3	-	37 50 26 36 39 47 39 43 36	7 4 12 17 7 - 6 16	623 1 7 42 11 20 15 10 14 18	13 1 1 1 -	567 6 35 7 20 15 10 14 16		481 2 24 8 19 13 9 6 13	8	4.0 5.9 20 6.0 2 5.8 2 6.7 2	8800 3900 1600 3300 7100 7300	2	128 5 16 3 1 2 1 8 5	5	4.8 56 51 4.4 42	92 130 93 65 63	1	32 3 2 - 2 2	31	49 5 - - 3 4	40	13 - - - 1
111 112 114 201 202	142 128 9 10 4		- - - 	43 45 33 10	6 6 20	41 35 4 4 1		41 35 		32 32	-		7600 1000		83		54	100		3	32	• • •		1

(Data exclude vacant seasonal and vacant migratory housing units. For minimum base for derived figures (percent, average, etc.) and meaning of symbols, see text)

	(Dota e		acant se ent of to				tory hous			inimum t	ase for c	lerived fi	gures (pi	ercent, o	verage, e		d housing		ois, see	Text		,,- <u></u>		
								Units	in			Owner					Renter			per	or more sons			
Blocks Within Census Tracts	Tatal popu- la- tian	Ne- gro	in group quar- ters	Un der 18 years	62 years and over	Total	Lack- ing some or all plumb- ing facili- ties	One- unit struc- tures	Struc- tures of 10 or more units	Total	Lack- ing some or all plumb- ing facili- ties	Aver- age num- ber of rooms	Aver- oge value (dol- lars)	Per- cent Negro	Ťotal	Lack- ing some or all plumb- ing facili- ties	Aver- age num- ber of rooms	Aver- age con- tract rent (dol- lars)	Per- cent Negro	Total	With all plumb- ing facili- ties	One- person house- holds	With female head of family	With raom- ers, board- ers, or lodg- ers
203 204 205 207 208 209 210 901 902 903	48 29 65 2 145 117 114 53 579 17 128			38 38 40 32 42 52 51 32 41 32	8 3 3 11 5 - 6 7 12	13 11 19 1 47 30 13 190 3 41	- - - - - - - - - - - - - - - - - - -	13 9 19 45 32 30 13 153 40	-	12 10 16 44 26 26 10 136 37		5.4 5.1 5.6 5.8 6.0 5.6 5.4 5.5	18200 16400 18100 14400 20300 21100 18400 18600	- - - - - - - - - - - - - - - - - -	1 3 2 6 2 3 49 3		5.5 4.5			1 	1 1 1 1 7 2	1 3 4 3 - 15 	- - - 5 6 1 1 15 2	- - - - - - - - - - - - - - - - - - -
126.06 101 103 104 105 106 107 108 109	4560 11 16 44 89 26 38 33 44 73	10 - - - - - -		39 64 19 36 34 42 13 36 27 32	5 25 29 19 21 15 11 18	1397 2 5 15 28 7 18 10 15 26	37 1 2 4 - 1 2	1241 5 15 28 7 18 10 15 24 24	76 	975 3 9 16 5 11 10 13 12 22	16 1 2 1 - -	5.9 5.2 4.7 5.4 4.6 5.9 5.9 5.8 6.0	19900 16900 9300 8800 17300 14900 10800 20200	8	343 1 5 11 2 3 - 1 14 2	9 2	4.7 4.6 4.8 4.8	120 57 79 62		61 5 1 - -	59 5 1 - -	86 2 2 1 1 4	68 3 1 2 3 1	18
110 111 112 113 114 116 117 118 119 120	90 18 88 93 79 16 62 4 34 21 25	8		39 28 38 36 28 19 44 35 5 28	4 17 2 13 6 8 15 24	24 5 28 36 38 6 17 10 11	- - - - - - - - - - - - - - - - - - -	5 28 36 36 4 17 10 11	-	3 26 29 17 6 11 8 8		5.5 5.7 5.2 5.0 5.4 5.5 4.3 4.8	21900 22500 12000 22500 12400 12400 13100 6900	9.11	2 1 14 - 5 2 3	···· ··· ···	4.0	70 53			1 1 2 	- - - - - - - - - - - - - - - - - - -	1 1 1 1 1 1 1 1 1 1 1 1 1 1 1 1 1 1 1 1	
121 201 202 203 204 205 206 207 208 209	16 104 22 102 80 79 2 34 22 34 22	57 21 93 100 100 100	- - 13 41 -	19 35 27 41 49 53 41 32 50	19 7 9 6 8 5 12 18 14	7 30 7 29 19 16 2 8 5 9	331	7 30 7 29 19 16 8 5		5 14 13 13 6 6 2		5.0 4.9 5.0 5.2 5.8 5.8 	10200 9900 8300 10500 14400 8800 9600	79 23 92 100 100 	16 4 15 4 9 2 3 4 6	2	4.8 3.9 3.5	62 78 61 	44 13 100 	- 5 4 6 2 1 2	5 1 4 6 6 2	4 1 3 2 1 1 2 2 2 2 2 2 2 2 2 2 2 2 2 2 2	3 - - - - 2 2	- - - - 2 -
210 211 213 214 215 216 217 218 219 219 220	50 123 14 44 129 74 33 74 68 76	94 37 		22 33 29 36 24 39 42 51 47 42	32 14 29 14 12 3 6 1 2 3	16 41 6 15 46 21 10 15 15 25	322	13 41 5 46 21 10 15 15 15 25 32	-	9 27 4 11 26 17 10 14 14 14	12	5.1 5.0 4.7 5.6 6.1 6.0 6.3 6.3 6.3	13300 11000 13500 21000 20100 22800 24100 22800	41 	12 2 3 19 3 - 1 1 2	····	5.4 4.7 	75 78 	33	4 1 1 - 2 1 - 2 1	4 	2 2 8 1 1 - - 1	2 	2
301 302 303 304 305 306 307 309 310	116 62 91 108 37 19 18 75 109			38 37 42 29 43 26 50 44 47 49	3 3 1 8 - - 2	32 20 35 41 10 7 4 19 28 28		32 20 16 17 10 7 19 28 28		29 14 13 13 9 5 18 27 27		6.3 6.2 5.8 5.7 5.8 5.4 5.9 6.1	23600 20600 20600 18700 19600 16300 22600 21100 23800		2 5 16 26 - 2 1 -	···· - 	6.4 4.1 4.7	138 173 				2 5 2 1 1	1 2 2 2 1 1	
312 313 314 315 401 403 405 405 406	117 77 98 109 607 198 77 184 110 68	4	-	48 41 23 41 37 46 50 42 47		20 28 51 189 58 20 45 30 18		20 28 7 147 43 18 45 30 18	40 33 - 2 -	18 27 7 125 40 16 44 29 18		6.1 6.3 6.8 5.8 6.1 7.0 6.8 6.3	21700 21900 24100 25900 21000 22400 26600 26600 23100		2 1 39 47 18 3 - -		4.6 4.8 4.8 	175 171 166 			- - 1 3 - - - - -		1 4 7 6 2 - 1	- - - 1 -
408 409 410 411 412 414	56 46 21 71 -	-		45 39 19 41		1 16 15 9 19		16 15 9 19		16 13 8 18	· · · · - · · ·	5.9 6.1 5.4 5.3	22900 23800 18400 19400	-	1	 	- 		-			•••		- - -
127.01 101 102 104 105 106 107 108 109 110	4347 75 135 62 47 76 9 220 70 83 83			35 23 31 16 26 30 22 35 41 43 41	6 8 7 10 11 4 11 10 10 10	1401 29 46 23 15 27 4 70 18 21 21	29 - - - - - - - - - - - - - - - - - - -	1158 14 27 15 15 15 15 68 18 21 20	89 1 	12 12 10 10 12 50 14 18	15 	5.4 6.2 5.8 4.5 5.8 5.3 5.4 5.4 5.1 5.7 5.6	11900 9900 20100 12700 13500 15300 16400		488 17 34 13 5 15 20 4 3 1	7	4.4 4.1 4.3 4.2 4.8 4.1 4.4 	91 106 77 71 51 112 		3 1 2 4 3	- 3 1 1 2 4 3 1 1	6 5 1 4 9 - 1	108 	1 - - - - 2

BLOCK STATISTICS

	(Data ex		ent of tot					sing units iousing u		าเกาตาบกา	oase for (perived f	igures (p	bercent,	average,	etc.) and Occupie	meaning ed housir		iools, se	e text]]
Blacks				.,				Units	in			Owner					Renter			per	or more sons			
Blocks Within Census Tracts	Tatal popu- la- tion	Ne- gro	in group quar- ters	Un- der 18 years	62 years and over	Total	Lack- ing some or all plumb- ing facili- ties	One- unit struc- tures	Struc- tures of 10 or more units	Total	Lock- ing some or all plumb- ing facili- ties	Aver- age num- ber of rooms	Aver- oge volue (dol- lars)	Per- cent Negro	Total	Lack- ing some or all plumb- ing facili- ties	Aver- age num- ber of rooms	Aver- age con- tract rent (dol- lars)	Per- cent Negro	Total	With all plumb- ing facili- ties	One- person house- holds	With female head of fomily	With room- ers, board- ers, or lodg- ers
111 112 203 204 205 206 207 208 209 209 2010	26 100 131 127 96 79 67 105 27 15			31 41 30 34 39 33 40 40 41 47	- 3 - 4 8 2 - -	8 27 44 43 29 25 20 28 7 4		8 27 30 9 29 25 20 28 7	- 6 27 - - - -	7 23 18 1 25 22 17 24 6	-	5.6 5.4 5.6 5.4 5.4 5.7 5.5 5.5	18400 16100 16000 17100 19300 15900 17000 16800		1 4 26 42 4 3 3 4 1		4.7 4.4 	142 101				- 2 1 4 1 1 2 -	- - - - - - -	
211# 212 213 301 302 303 304 306	76 114 113 201 117 95 109 66 36 102			45 46 38 38 41 32 32 28 31	1 4 3 4 9 17 11 13	22 30 36 62 34 25 37 19 12 31		22 30 34 62 31 25 36 19 12 31		17 26 28 56 31 21 25 17 10 29		5.2 5.3 5.4 5.5 5.7 5.7 6.5 5.3 5.3	15900 16500 15400 16200 16600 16600 16600 16300 17300 16900		548323 10221		5.6 4.9 4.8	123 141 79 		2 3 1 1 1 2 2 2	23121112-2	1421-33-2	2632 - 252 	
307 308 310 401 404 406 406 410 411	43 94 123 32 517 40 17 23 35 62			30 23 29 34 37 38 35 39 37 32	14 11 15 13 7 10 12 9 3	16 34 47 10 1 184 13 5 7 12 23	1 6 2 10 - 1 2	16 34 47 10 145 11 5 7 12	- - - 14 - - - - 8	12 28 28 6 91 2 2 1 7 8	- 3 1 6 1	5.7 5.9 4.8 4.2 5.2 5.0 4.9	14400 18100 9300 7500 9800 8300 12200		3 5 15 4 73 11 3 6 4	1	5.4 4.5 4.0 4.2 4.2 4.2	53 53 81 55 58 		1 2 2 20 1 1 20 2	1 2 1 18 1 2	1 4 9 	261	
412 413 414 415	75 162 179 280			39 45 31 31	3 1 3 8	19 43 72 97	- - 1 3	19 43 21 67	- - 13 19	18 40 10 49			14900 14600 11400 12000		1 58 46	 1 1	3.8 4.2	83 88		2 5 3 6	2 5 2 6	- 9 7	3 10 4	2 2 3 2
127.02 102 103 104 105 106 107 108 109# 110#	9073 28 32 86 33 140 145 57 186 126	51 100 91 100 95 96 93 94 100	3	41 54 41 55 43 50 46 45 49	8 22 6 3 1 7 3	2509 6 11 25 9 35 35 17 50 28	59 - - - - 1 -	2275 6 11 25 9 35 35 35 17 44 28	44	1730 6 8 23 9 32 29 15 29 29 22	40 - - - 1	5.8 5.1 6.0 5.7 5.4 5.7 5.3	14600 15200 17300 19900 18500 17900 17100 14800 16000 14800	46 100 88 100 100 97 100 87 86 100	689 3 2 3 5 1 20 6	18 	5.0 6.2 4.5 5.2	85 	43 - - - - 60 - 95 100	283 1 - 1 4 5 3 5 7	270 1 - 1 4 5 3 5 7	221 - - - - - - - - - - - - - - - - - -	287 5 2 1 4 2 4 3 5	43 - - - - - - - - - - - - - - - - - - -
111 112 113 201 202 203 204 205 206 206	48 36 74 664 222 34 100 98 88 33	60 69 80 66 62 100 - -		44 50 38 43 42 56 41 35 42 36	- 3 4 11 9 2 - 3 9	12 10 20 173 66 8 26 31 23 11	- - 13 17 4 - -	12 10 20 171 66 8 26 31 23 8		12 9 19 146 48 21 28 21 21 2	- 7 10 4 - -	6,0 5,8 5,8 5,0 5,5 5,3 5,3	21400 18300 20800 17800 9800 8700 12700 15400 14900	58 67 79 64 56 100 - - -	- 25 15 - 4 3 2 8	- 6 6 - - -	5.2 4.7 	105 59		1 20 5 2 5 1 1	1 103151 11	- 1 10 10 1 2 1	1 2 5 1 2 4 3 1 2	
207# 208 210 211 2131 2131 2151 2161 2181	38 64 27 282 † † † 25 †	47 	- - 100 t t t t	45 45 37 † † † 28 †	3 6 11 77 † † † † †	11 15 11 + + + + + + + + + + 10 +	- 1 2 - 1 1 1 1 1 1 1 1 1 1 1	9 14 7 1 1 10 1	+++	2 11 6 - t t t 8 t	1 2 + + + + + + + + +	5.3 4.7 † † † 4.9 7	9200 15000 1 1 1 9300 1		9 4 - + + + + + - 7	- + + + + + +	4.3 t t t t t	70 7 7 7 7 7		25 	2 4 - t t t	212-***	322 E	
3011 3021 3031 3041 3051 3061 3071 3091 3101	† † † † † † †	****	† † † † † † † † †	* * * * * * * * * * * * * * * * * * *	† † † † † † †	† † † † † † † *	1 1 1 1 1 1 1 1 1 1 1 1 1 1	1 1 1 1 1 1 7 7 7 7	***	† † † † † † † † † † †	† † † † † † † † †	ままますすますで	t t t t t t t	* * * * * * * * *	† † † † † † † †	† † † † † † † †	7 7 7 7 7 7 7 7 7 7 7 7 7 7 7 7 7 7 7	7 7 7 7 7 7 7 7 7	╡╡╴╪╶╹╴╪╺╌╴╪╶╶╴┿	T T T T T T T	* * * * * * * *	† † † † † † † †	* * * * * * *	1 7 7 7 7 7 7 7 7 7 7 7 7 7 7 7 7 7 7 7
314t 315t 401t 402t 403t 408 408 409 410 411 412 412	t t t 66 34 30 17 8	t t t 	* * * *	t t 29 35 20 29 13	† † † 11 12 27 12 -	t t 25 13 13 6 5	+ + + + + + + + + - - - -	t t 23 11 13 3	† † † †	+ + + + + + + + + + + + + + + + + + +	t t t t 	t t 5.4 5.3 5.8	t T 12800 9800 13100	† † † † † † † † † †	† + + 15 5 4 1	† † † † † 	t t t 45 48 5.0	1 1 75 63	+ + + + +	+ + + + -		† † † ? 34 }	† † † † † † † † † † † † † † † † † † †	† † † † † 7 - 2 -
413 414 415	17 73 90	-		18 29 33	12 18 8	8 31 32	- - -	6 17 20	-	4 9 14	···· -	6.2 5.4	9300 9900	-	3 19 18	-	4 5 4 2	78 86	-	1 2 3) 2 3	2 5 7	23	-

			cent of to			r	r-round l									Occupie	d housin]
Blocks		<u> </u>						Units	in			Owner					Renter	····		per	r more sons room			
Within Census Tracts	Total popu- lo- tion	Ne- gro	ln group qvar- ters	Un- der 18 years	62 years and over	Total	Lack- ing some or all plumb- ing facili- ties	One- unit struc- tures	Struc- tures of 10 or more units	Tatal	Lack- ing some or all plumb- ing focili- ties	Aver- oge num- ber of rooms	Aver- age volue (dol- lars)	Per- cent Negro	Total	Lack- ing some or all plumb- ing facili- ties	Aver- age num- ber of rooms	Aver- age con- tract rent (dol- lars)	Per- cent Negro	Total	With all plumb- ing facili- ties	One- person house- holds	With female head of family	With room- ers, board- ers, or lodg- ers
416 417 418 501 502 503 504 505 506 507 508	14 22 1 33 182 71 7 389 102 13 134 19	- 		14 27 24 40 39 14 38 32 31 27 42	21 36 9 6 3 14 6 3 - 3 16	5 9 13 57 23 2 19 42 4 60 5	- 	5 7 12 54 23 116 18 19 5	- 17 26 	5 2 7 40 16 93 8 12 1		5.0 4.6 5.1 5.4 4.8 	8700 7900 13800 15200 13700 10300 10400	- 18 - 4 13 - -	6 15 5 22 26 43 4		5.0 4.5 4.3 5.2 5.0 4.2 3.9		- - 27 - 5 92 - 58 -	1 	1 	1 7 1 5 6 	2 2 8 2 6 5	- - - - - - - - - - - - - - - - - - -
510 511 512 513 515 516 517 601 602	78 107 73 50 40 116 217 817 98	90 89 93 88 95 95 94 85 100	-	35 43 41 36 33 43 52 71 45	3 4 - 4 1 1 1 2	24 29 21 17 13 31 51 137 23		24 29 21 13 31 51 66		21 24 19 12 7 27 47 15		5.5 5.4 5.3 5.5 5.3 5.3 5.3 5.4 5.7	14900 14600 14000 13500 14600 14200 14600 14300	76 88 84 75 86 85 85 47	3 5 4 6 3 1 109		5.0 5.7 5.7 6.3	i 10 130 57	80 100 84	1 5 1 1 4 12 63	1 5 1 1 4 12 63	3 2 1 2 1 3 4 3	2 6 3 2 - 2 5 55	
602	111 76 41 31 180 31 32 52 91	81 34 71 87 16 -		43 54 36 44 39 34 29 44 15 26	1 12 13 6 7 9 14 7	25 23 13 11 62 12 10 21 32		23 25 21 13 57 12 10 21 32		23 14 13 9 7 34 9 5 12 19	3	5.3 5.1 5.5 5.4 4.4 5.3 5.4 5.8 5.5 4.6	17500 15200 14000 8100 7000 11200 14700 12500 8900 9300	100 64 31 78 86 18 - - - - -	- 10 9 4 3 26 3 4 7 13		4.5 5.0 3.9 5.1 4.5	104 92 71 67 75	90 33 12 - - - -	4 8 3 2 7 1 - 1	4 3 7 - -	1 2 2 4 3 8 3 7 2 3	4 2 3 - 7 1 2 4 1	
613	32 37 24 13 52 7 27 23 73 50			31 19 8 15 17 26 17 26 30	19 22 38 31 23 71 26 22 10 12	13 15 12 8 23 8 9 26 25	- - - - - - -	11 12 10 4 17 8 9 22 23		7 8 9 4 10 4 7 3 14 10		5.9 5.8 6.0 7.2 5.9 5.5 5.7	9600 12500 14800 11500 17300 10200 9900		6 7 3 10 1 2 6 11 12		4.5 4.4 4.2 4.8 4.5 4.6	62 77 68 72 68		 	1 - - - - - - - - - - - - - - - - - - -	4 3 2 3 2 3 1 1 7 9	1 - - 3 1 7 1 2 1	
708 709 710 712 713 714 715#	83 58 51 90 68 154 50 101	10		36 33 39 20 41 46 30 43	10 2 23 7 2 2 2	26 21 17 31 22 39 15 26	- - - 1 -	26 21 17 31 22 39 15 26		20 15 10 30 19 34 11 15		5.6	10800 8000 9300 11600 12300 12100 13100 13800	- - 3 27	5 5 7 1 2 5 4 11		4.8 4.4 4.6 4.8 5.4	65 89 66 96 95	- - - 20 -	2 3 1 1 5 - 4	2 3 1 1 1 5 - 4	1 4 3 1 5 1 - 1	111114	
128.01 103 104# 105 107 109 110 111#	3090 160 145 45 15 298 29 118 46 113	32 79 8 100 93 81 97 100 100	6	41 47 46 27 53 46 45 48 52 50	5 5 11 7 5 10 - 3	913 42 41 16 4 73 8 31 8 29	13 3 1 - - - -	803 41 6 16 73 8 31 8 29	5	518 23 20 14 26 - 4 1 4	72	6.2 5.5 4.4 5.9 6.3	21000 14000 16700 18800 	11 61 5 100 46 - 	370 19 21 1 44 8 27 7 24	5 - - - -	4.6 4.3 4.3 4.5 4.5 4.7 4.7 4.8	95 89 110 98 81 102 83 97	48 84 10 89 88 100 100 100	76 8 10 1 11 2 4 3 6	75 8 10 - 11 2 4 3 6	62 5 4 1 3 1 - -	63 2 6 2 5 8 5	11
113 114 201 203 204 205 206 207 208	56 188 136 66 140 76 10 111 63 405	93 99 - - - - - - -	-	52 53 40 30 47 47 40 46 52 44	- 5 6 1 1 - 2 1	14 44 36 20 35 18 3 27 15 112	- 1 - 1 - 2 1 -	14 44 36 20 35 18 15 112		2 33 20 34 18 27 15 111	- - - - - - - - - - - - - - - - - - -	6.5 6.6 7.5 7.4 6.9 6.8	22900 23900 25200 25800 25800 27400 27300 24500		12 40 2 - - - - -	- 	4.8 4.9 - 	96 99 	100 98 - - - - - - - - - - - - -	1 7 3 - 3 - 4	1 7 3 - 3 - - 4		1 4 1 1 - 3	
209	32 125 35 18 19 161 67 46 51 7	2		16 28 23 39 26 21 36 30 24 14	9 10 11 16 3 6 2 18 -	13 45 15 8 75 23 17 18 7		13 39 15 5 26 20 15 13 6		6 31 11 2 6 8 13 4 8 1	1 - - - - -	5.4 4.0 4.6 4.5	16900 17000 14100 8800 9700 8800 	3	7 14 3 5 2 61 9 11 10 3	- - - - - -	4.1 4.0 4.0 4.3 4.3 4.4 4.1	65 71 69 124 65 77 78 		- - - 1 2 2	- - - 1 2 2	2 11 3 1 2 7 3 1 2	1 - 6 2 1 2	1 - - - - - - - - - - - - - - - - - - -
901 902 906 910 911 913 914 918 919 919 919	17 6 97 10 14 29 28 50 10 48	100		71 28 20 14 38 36 28 30 25	- 17 19 - 7 14 14 10 - 23	3 38 4 4 8 9 18 4 17		35 8 9 18 	· · · · - - · · · - - · · ·	28 2 4 13 	· · · · · · · · · · · · ·	 5.7	19800 19800 23000	-	 7 5 5 5 2	····	5.1 5.5 5.6 4.6	85 62 		···· ···· ···· ···· ····	1 1 	···· 7 1 	2 1 1 1 2	····

			ent of to					sing units tousing u		מוטימותוי 	base for	oerived t	ngures (p	ercent,	average,		ed housing		ndols, se	e text]			<u></u>	
Blocks								Units	in			Owner					Renter			pe	or more rsons room	1		
Within Census Tracts	Total popu- la- tion	Ne- gro	in group quar- ters	Un- der 18 years	62 years and over	Total	Lack- ing some ar all plumb- ing facili- ties	One- unit struc- tures	Struc- tures of 10 or more units	Toto!	Lack- ing some or all plumb- ing facili- ties	Aver- age num- ber of rooms	Aver- age value (dol- lars)	Per- cent Negro	Total	Lack- ing some or all plumb- ing facili- ties	Aver- age num- ber of rooms	Aver- oge con- tract rent (dol- lars)	Per- cent Negro	Total	With all plumb- ing facili- ties	One- person house- holds	With female head of family	With raom- ers, board- ers, or lodg- ers
128.02 101 102 104 105 106 107 108 107 110 111 111	4635 171 79 56 34 87 37 86 109 90	92 36 9 100 74 100 100 100 100 99	2	38 37 30 38 32 31 46 45 41 40	7 6 20 14 3 12 5 9 1 4	1379 47 30 11 12 32 9 21 34 25	11 2 1 - - - -	1047 45 30 11 8 29 7 21 15 25	119 	676 38 21 11 6 20 6 14 11 22	3	5.2 5.8 5.0 5.6 5.0 5.1 5.7 5.3 5.4 5.3	12700 12400 8600 14900 1300 14900 12300 12300 12700 15300 16100	89 37 5 100 83 100 100 100 100 96	633 8 7 4 9 3 6 21 1	6 2 - - - - -	4.1 5.4 4.3 	77 71 63 - 77 143 83	96 25 14 - 100 100 100 	210 4 5 1 2 1 5 3 4	209 4 5 1 2 1 5 3 4	181 5 - - 3 1 2 1 2	155 3 4 - 1 3 1 5 4 2	71 1 - 1 1 1 1 2 -
112 113 114 115 116 117 118 119 120 121	125 219 82 73 99 67 44 55 37 95	98 100 100 100 100 100 100 100 100		33 45 40 41 37 58 55 38 49 44	6 3 2 3 3 5 - 9 3 1	47 51 22 17 23 18 7 15 8 26		30 51 22 17 23 16 7 15 8 26		22 46 21 15 23 11 6 12 7 21		4.9 5.1 5.0 5.0 4.5 5.7 5.1 5.0 5.1	14000 11500 12500 11400 10800 10800 11000 10900 12000	100 100 100 100 100 100 100 100 100	21 2 - 7 1 2 5		4.1	77 	95 	2 14 4 4 5 4 2 2 3	2 14 4 4 5 4 2 2 3	6 1 5 - 1	45 2 3 3 1	31
122 123 124# 125# 125 126 127 128 129 201 202	326 101 123 102 2 49 68 20 131 20	100 100 99 100 100 100 100 44 100	3	42 44 43 40 43 40 40 49 30	7 2 8 8 2 15 25 5 -	75 24 29 28 1 14 19 6 36 9		75 22 29 24 14 19 6 31 9		66 21 21 10 8 6 26 5		5.1 5.3 5.5 5.3 5.1 5.3 5.1 5.3 6.2 5.0	11200 13200 15100 12300 12300 12200 10400 22000 12800	100 100 100 100 100 100 100 100 19 100	7 3 7 5 3 10 - 8 2		4.0 4.9 3.8 4.3 4.4	77 53 69 65	86 100 100 100 	17 6 7 5 2 5 2 5 2 5	17 6 7 5 2 5 2 5 2 5 -	3	7 4 4 3 2 1 3 -	3 1 2 2 2 1 1 1 1 1 1 1 1 1 1 1 1 1 1 1
203	15 149 73 61 28 23 24 29 23 69	100 100 100 100 100 100 100 100 100		53 38 48 41 54 22 46 31 22 53	- 5 6 3 4 - 10 10 6	4 42 19 18 6 8 6 10 8 17		30 17 18 6 8 6 10 8 16		23 15 14 5 3 7 7 9	1	5.1 5.0 5.4 6.0 4.8 5.4 5.4 5.1 5.4	12400 11200 14800 20300 13800 13800 16600 13800	100 100 100 100 100 100 100	18 2 4 1 3 3 1 7		4.0	75	100	7 4 3 1 2 1 4	7 4 3 1 - 2 1 - 4	2321113 -2 2	6 i 1 2 2	4
214 215 216 218 * 219 221 222 223 223 224	40 65 79 64 130 38 30 597 455 22	100 100 100 100 100 100 97 85 96 41	- - - 14 -	33 37 37 42 27 39 40 26 34 34 46	15 5 27 4 30 15 2 14	13 20 25 18 15 43 14 9 203 179 6		13 17 20 14 14 21 10 9 96 68 6	- - - 16 - 47 43 -	4 7 5 5 4 19 11 4		5.0 5.2 5.0 5.2 5.1 4.9	10200 10000 12300 8200 10500 	100 100 100 100 79 73 	8 13 19 10 37 13 5 173 152 2		4.1 3.4 3.9 4.1 4.0 5.0 3.9 4.0	72 58 58 56 68 75 72 82 77	100 100 100 100 100 100 100 100 100 98 97	3 5 4 2 1 8 2 20 19 2	35421 822 1992	2 8 4 3 5 5 4 2 4 6 7 2 3 7	- 3 4 4 13 3 2 18 25 -	1 2 2 2 1 7 14 -
128.03 103 103 104 105 106 901 902 903	3660 10 17 29 14 26 27 18 249 216 60	21 - - - 37 19		37 20 18 17 14 27 44 67 44 31 31	10 10 35 17 21 8 15 7 17 22	1137 4 7 12 7 9 8 5 70 71 15	121 2 - 2 17 16	1008 7 11 7 8 3 68 55 13	1	861 4 10 6 4 1 50 47 7	61 2 - 11 6	5.4 4.2 4.8 4.8 5.5 5.6 5.7	15000 7900 6600 8300 13100 10100	18 	244 3 2 3 4 3 15 24 8	54 	4.5 4.9 4.3 5 B	73 73 73 93 74	17 13 8 	101 	72 	128 4 2 1 1 1 8 16 3	63 - - - - - - 5	10
905 906 907 910 912 913 914 915	86 49 11 5 110 58 307 44 30 8	8 		26 49 18 	11 12 18 - 4 7 11 21 3	30 16 2 22 19 90 15 10 3	3 - - 5 25 1 -	30 16 2 22 18 89 15 10		23 8 5 14 14 63 13 7	2 13 		16400 9600 7600 19900 9900 14300 10400	13 	7 7 7 5 22 2 2	1 - - - - - - - - - - - - - - - - - - -	4.1 4.9 - 4.1 4.2 4.3	87 61 	- 100 82 	2 1 10 2 15 1 2	2 1 4 - 8 1 2	5 2 11 2	3	
916 918# 920 921 923 925 926 927 928	11 191 9 25 45 224 80 51 19	23 100 96 69 21 - 5		18 30 33 52 33 43 48 35 16	27 12 - - 9 6 - 4 11	5 60 5 6 13 59 20 17 6 47	- - - - 4	5 51 4 6 13 59 20 17 6 39		41 5 10 53 20 16 4 31	4 1 2 1	5.3 7.4 5.1 5.7 5.2 5.3	12400 26000 14900 17200 14500 14600 	17 80 80 21 - -	4 19 3 1 2 5 - 1 2 13	9 1 - 3	4.3	59 120 74	26	6 1 2 4 1 - -		8 1 3 - 1 2 6	3	
929 930 931 932 933 934 935# 936	131 541 36 28 49 49 119 47	82		32 38 28 39 22 33 38 38 38	15 8 3 7 22 14 4 -	47 165 11 7 23 15 41 16	4 - - - -	39 153 11 5 21 15 7 16		31 129 9 5 20 13 33 14	2	5.5 5.0 5.4 4.8 5.8 4,5	18300 14800 11200 17100 26300	2	34 2 3 2 3 2 7		4.6	78 92 -		10 1 2 1 2 -	10 1 2 1 2 -	13 1 6 6	9 	2

			ent of to			7	ir-round i				base for i				uver uge,		d housing			(iexi)				
Blocks								Units	. in			Owner					Renter			per	r more sons room			
Within Census Tracts	Total papu- la- tian	Ne- gro	ln group quar- ters	Un- der 18 years	62 years and over	Total	Lack- ing some or all plumb- ing facili- ties	One- unit struc- tures	Struc- tures of 10 or more units	Total	Lock- ing some or all plumb- ing facili- ties	Aver- age num- ber of rooms	Aver- age value (dol- lars)	Per- ceni Negro	Total	Lack- ing some or all plumb- ing focili- ties	Aver- age num- ber of rooms	Aver- age con- tract rent (dol- lars)	Per- cent Negro	Total	With all plumb- ing facili- ties	One- person house- holds	With female head at family	With room- ers, board- ers, or ladg- ers
937 938 939 940 941 #	33 91 176 27 304	- 43 - 1	-	52 40 31 15 32	7 12 19 9	7 26 55 12 100	- 2 - 6	7 26 54 10 71		7 26 53 10 74	1 2 5	5.7 5.8 5.9 5.3 5.1	13500 23800 19700 15200 12000	- 38 - 1	- 2 1 24		- - 4.5	- 91		2 1 1 - 8	2 1 - 8	 3 	1 - 2	
129 902 933 933 942 943 944 945 946 947 948 949	847 55 13 147 32 65 25 48 168 83 44 37 130	1		38 35 39 30 47 31 36 38 44 47 39 38 39	6 6 15 13 - 9 4 10 1 - 2 3 8	250 17 3 53 9 24 8 14 41 22 12 11 36	10 1 5 - - 1 1 -	226 14 9 18 7 13 40 22 12 12 11 36	-	181 9 	4	5.8 6.4 5.8 5.0 5.2 5.0 6.1 6.0 5.2 5.6 5.9	18600 14700 9100 14800 23400 20300 16900 18600 20900	1 1 1 1 1 6	66 8 9 8 1 - 2 1	6 1 	4.3 3.6 4.4 4.0 4.1 	56 55 49 51 78 	3	15 2 5 2 2 1 1 2 -	14 2 4 2 2 1 1 2 - -	22 1 11 2 3 1 2 -	10 2 3 1 - 1 1 2	2
132 101 105 106 111 113 118 119 120 120 903 915	280 13 66 8 3 6 3 5 4 62 18 84			38 23 46 50 38 17 60 34 28 36	7 8 5 - - - 11 16	91 4 19 2 2 1 2 1 1 1 1 2 0 6 32	3 1 2	91 19 20 6 32		73 18 17 6 20	1 	7.2 7.8 7.3 7.5 7.5	37900 47200 34900 42100 38300		7	2	5.4 	···· ··· ···	14	1	1	3 2 	1	1
133.01 901 903 904 905 906 906# 910	3088 3 175 20 6 188 86 67 123 131	1 1 24		33 36 30 33 30 19 31 32 27	9 10 	1017 53 5 62 36 20 38 50	26 3 1 1 1	898 53 5 61 25 17 36 49		841 42 5 43 23 17 30 39	17 	5.4 5.2 5.5 5.2	22700 12800 22000 18700 20600 31800 25200 16400		153 11 - 18 12 3 8 10	9 	4.6 5.1 4.8 3.8 4.5 4.6	84 96 66 94 79 67	4 - 6 	35 1 6 3 1 2	33 3 1 5 3 - 1 2	98 	44 - 5 2 1 2 1	6
913 914 917 918 920 921 922 923 924 925 926 927 928 929 930 933 933 934	8 416 12 178 147 42 12 3 200 163 232 22 351 119 30 23 106 218 7	1		38 32 33 29 31 19 42 31 34 37 36 37 40 33 30 35 34 14	13 9 8 14 12 14 8 2 10 7 5 5 7 6 9	3 140 4 61 51 13 4 1 78 52 72 6 105 31 10 9 9 39 68 3	····2 ···· 5 1 ···· 2 1 1 1 1 1 1 2 	126 49 13 7 47 66 6 6 6 104 31 10 9 9 38 67 		119 52 48 12 60 38 62 6 100 29 10 8 8 27 57 		7.5 6.8 5.6 5.5 8.3 7.6	18000 18100 16800 26700 15900 31900 32100 31900 23600 35900 23600 		20 9 3 1 18 14 6 - 2 2 - 3 10 	···· ··· ··· ··· ··· ··· ··· ···	4.6 4.7 4.0 4.4 4.8 4.9	64 72 106 81 104 	- -	4 2 2 3 2 1 1 2 2 	 4 1 - 2 3 2 - 1 1 - - 2 	10 6 - 15 9 4 - 4 	···· 7 ··· 2 2 2 ···· 8 5 - 2 1 - 2 1 ····	
134.01 101 102 103 104 105 107 108 109 109 109 101 102 103 104 105 107 108 109 110 201 202 203 204 205 206 207 208 209 301 302 303 304	6094 53 40 107 59 88 54 241 1246 292 87 80 65 136 65 136 65 136 299 77 62 29 77 26 41 52	8		38 42 38 49 40 40 40 40 40 41 37 507 43 57 45 37 45 37 45 37 45 37 45 37 45 37 45 37 45 37 45 37 45 37 45 37 45 37 45 37 45 40 40 40 40 40 40 40 40 40 40 40 40 40	5 - - - 20 - - 2 - - - 2 - - - 2 - - - 2 -	1849 17 12 27 18 21 14 16 65 352 97 20 21 37 7 28 27 28 17 10 25 7 13 16	139 - - - - - - - - - - - - - - - - - - -	1755 17 12 27 18 21 14 16 65 352 93 20 21 37 7 8 27 28 17 10 23 7 7 12		1540 17 12 27 14 19 15 64 329 81 20 20 20 20 20 25 7 7 81 28 16 8 16 8 15	98 	5.6 5.80 5.85 5.9 5.7 5.8 6.2 6.1 5.5 4.3 5.5 4.3 5.5 4.3 5.4 5.4 5.1	19100 18800 18300 20100 20500 19600 20500 19600 20200 18800 22200 18800 22200 18800 22200 18400 18400 18400 18400 18400 18400	7	233 	39 	4.8	82 		$ \begin{array}{c} 105 \\ 1 \\ 2 \\ 1 \\ 2 \\ 1 \\ 2 \\ 1 \\ 2 \\ 1 \\ 2 \\ 1 \\ 2 \\ 1 \\ 1 \\ 2 \\ 1 \\ 1 \\ 2 \\ 1 \\ $	78 1 1 1 1 1 1 1 1 1 1 1 1 1	1114 3 - - - - - - - - - - - - - - - - - -	79 - - - - - - - - - - - - - - - - - - -	

[Data exclude vacant seasonal and vacant migratory housing units. For minimum base for derived figures (percent, average, etc.) and meaning of symbols, see text]

			ent of tot				r-round h										ed housir							
Blocks								Units	in —			Owner					Renter			per	or more sons room			
Within Census Tracts	Total popu- la- tion	Ne- gro	in group quar- ters	Un- der 18 years	62 years and over	Total	Lack- ing some or all plumb- ing facili- ties	One- unit struc- tures	Struc- tures of 10 or more units	Total	Lack- ing some or all plumb- ing facili- ties	Aver- age num- ber of rooms	Aver- age value (dol- lars)	Per- cent Negro	Total	Lack- ing some or all plumb- ing facili- ties	Aver- oge num- ber of rooms	Aver- oge con- tract rent (dol- lars)	Per- cent Negro	Total	With all plumb- ing facili- ties	One- person house- holds	With female head of family	With room- ers, board- ers, or lodg- ers
305# 306# 307 401 402 405 405 405 408 408 409 410 411 #	89 90 6 42 376 62 4 25 2 10 6 23 69	1 100 23		30 41 50 41 36 42 60 60	8 9 - 2 2 4 67 13 7	31 26 1 102 18 1 9 1 2 9 21	10 11 4 5 - - 	26 26 11 100 18 9 9 9 20		17 17 5 92 13 8 5 13	47	5.2 4.4 4.8 6.2 6.0 6.8 5.2 5.1	10400 6300 21500 23400 39600 14500 20800	100 16 	13 9 5 3 7	6 4 2 2 - 	4.2 5.1 4.0 4.3 7.4	66 68 47 60 	8 - 100 67 - - - - - -	2 4 7 - 	1 2 5 - 1	2 6 3 4 1 2	23	
412 901 902 903 904 905 907	26 140 38 200 9 9 10	331	-	12 23 45 37 11 33 20	27 6 - 7 11 -	10 52 10 62 3 3 4		10 43 10 60 		6 38 10 55 		4.8 5.3 9.0 6.2	15800 15800 60000 26100	- - 7 - -	3 11 7 		4.3 3.9 5.0	78 103			4 - - 	2 4 5	5	
908 910 # 911 913 914 915 917	62 74 120 48 193 129 26 136 30 68	48 63 46 - 4 33 44		37 20 33 46 40 32 31 29 40 29	7 5 15 10 9 8 13 23 12	18 25 42 13 55 39 43 8 21	7 5 21 4 16 - 2 3 - 3	18 24 19 11 47 38 9 40 8 20	- - - - - - - - - - - -	16 16 33 12 49 36 8 35 7 15	6 20 4 13 - 1 2 - 3		15800 12700 10700 8600 15400 18000 28000 21800 18100 13400	44 - 75 39 - 14 47	28915318	3 1 3 1 -	4.3 5.1 5.2 5.8 5.6	91 	40 	1 2 3 10 - 3 1 3	- 2 2 4 - 3 1 2	3 10 4 5 - 4 1 1	3 2 5 2 1 1 2	- - - - - -
918 919 921 922 # 924 925 926 927 928	20 46 370 59 77 15 53 128 4 6	10 50 12 55 - 78 	2	15 28 40 34 27 20 45 33 	10 15 75 13 7 4 10 .33	10 18 126 21 23 7 14 40 1 3	4 4 3 7 - 1 11 	10 17 122 20 23 7 12 37		6 16 84 6 19 6 10 23 	2 3 2 4 1 8	4.8 5.3 6.2 5.2 5.2	7600 8400 20600 12800 19800 14800 7700 	17 50 	2 29 19 13 4 17 	2	4.7	64 73 	82 	1 6 2 4 5 3 2		5553218	3 2 4 - 1 6 	
929 930	104 81	5	-	34 28	8 7	36 28	1	34 20	-	26 22	-	5.2	12300 19900	4	8 6	-	4.8 4.3	94 	-	-	2	5	-	- 1
134.02	1364 42 264 37 2? 11 2 51 124 112	8		35 33 38 38 59 27 33 27 29	8 7 3 - - 4 15 8	433 17 90 11 6 4 1 14 47 33	37 - - - 1 5 1	377 13 56 11 6 9 42 30	3 - 3	340 10 75 11 6 11 33 24	16 - - - 1 1	4.9 4.7 5.3 5.7 5.5 5.5 5.2	15300 11400 14700 16800 20200 12800 14100 14100	6 	82 5 11 ~ 3 13 9	20	4.6 3.8 4.5 4.2 4.6	74 98 69 - - - 90 57	6	24 6 1 1 1 2	20 6 1 1 2	35 3 7 - 7 7	26 3 1 1 2	3
911 912 916 918 918 919 920 925 946	2 9 84 7 254 257 57 11 3 10			22 32 14 43 35 16 27	7 7 11 9 19 18 50	1 29 1 69 75 22 4 1 5	20 3 5	29 67 75 19 		24 52 63 16	11 1 1	5.6 5.3 5.7 5.8	18300 11300 17600 15900	27 6 - 	5 14 11 6	8 3 4	4.6 4.7 5.9 4.7	60 67	21	9 3 -		4 6 2 		
135.01 941	428 428	1 1	-	39 39	4	121 121	4	119 119	-	112 112	1		22100 22100	-	9 9	3 3	4.6 4.6	•••		4 4	4	3 3	6 6	
135.02 101 103 105 106 107 108 109 111	1438 144 3 25 5 153 52 9 19 32	2	1	36 37 40 40 44 31 33 37 31	7 8 	472 47 1 7 1 50 18 3 7 11	7 2 1 	361 45 7 31 17 7 11	1 	366 31 7 20 14 5 8	2	5.6 5.6 6.2 6.0	34600 15900 25900 23700 23600 28000 21700	1	95 14 28 3 1 3	52	4.3 4.6 	106 85 112	2	28 3 6 1	28 3 	44 5 2 1	41 3 6 1 	
112 201 202 203 205 206 207 208 209 209 210 210 210 211 212	4 10 50 20 48 29 43 13 11 34 6 37			30 26 35 21 35 26 31 36 41 30	10 12 25 21 7 2 31 9 - 33 11	1 4 15 8 20 9 13 5 4 10 4 12		14 8 14 9 13 5 10 		15 6 12 7 13 5 9		8.2 6.3 6.1 7.5 7.4 8.0	44600 43800 35300 24600 53100 54000 47200 		1 7 2 - - -		3.0	···· 94 ····				1 2 2	1 1 1 1	3

BLOCK STATISTICS


Data exclude vacant seasonal and vacant migratory bousing units	For minimum base for derived figures (percent, average, etc.) and meaning of symbols, see text]

		Perc	ent of to	tal pap	ulation	Yea	ir-round l	iousing (inits							Оссиріє	ed housin	g units						
Blocks								Ųnits	; in <u>-</u>			Owner					Renter			per	n more sons room			
Within Census Tracts	Total papu- la- tion	Ne- gro	In group quar- ters	Un- der 18 yeors	62 years and over	Total	Lack- ing some or all plumb- ing facili- ties	One- unit struc- tures	Struc- tures of 10 or more units	Total	Lack- ing some or all plumb- ing facili- ties	Aver- age num- ber of raoms	Aver- age value (dol- lars)	Per- cent Negro	Total	Lack- ing some or all plumb- ing facili- ties	Aver- age num- ber of rooms	Aver- age con- tract rent (dol- lars)	Per- cent Negro	Total	With all plumb- ing facili- ties	One- person house- holds	With female head of family	With room- ers, board- ers, or lodg- ers
213 214 215 216 217 218 219 220 221 222	114 13 31 51 28 14 50 48 26 28			37 46 39 35 39 7 34 27 27 25	4 8 3 - 4 29 6 8 - 14	34 5 11 15 9 5 18 17 9 9		34 4 10 14 9 4 18 15 9 9		34 30 12 9 5 14 14 9 8		7.3 8.1 6.6 7.9 6.4 7.1 6.9 6.7 5.9	41700 51800 40600 49400 39100 32800 34400 29700		2 1 2 - - 3 3 1							 2 - 2 2	2]]]]]]]]]]]]]]]]]]]	
910 911	47 241	47	3	40 41	11 3	13 77	3	10 4	- -	11 58	 	6.5 4.3	•••	27	2 19	···- _	4.2	i 30	· -	3 10	3 10	12	10	3

N.C. - 28 GREENSBORO URBANIZED AREA

Block Statistics

HIGH POINT, N.C. URBANIZED AREA



U.S. DEPARTMENT OF COMMERCE BUREAU OF THE CENSUS



HC(3)-169

U.S. DEPARTMENT OF COMMERCE

Maurice H. Stans, Secretary James T. Lynn, Under Secretary Harold C. Passer, Assistant Secretary for Economic Affairs

BUREAU OF THE CENSUS

George Hay Brown, Director Conrad Taeuber, Associate Director David L. Kaplan, 1970 Census Coordinator

HOUSING DIVISION Arthur F. Young, Chief

ACKNOWLEDGMENTS - Many persons participated in the various activities of the 1970 census. Primary direction of the program was performed by Conrad Taeuber, Associate Director for Demographic Fields, assisted by David L. Kapian, 1970 Census Coordinator, and in conjunction with Joseph F. Daly, Associate Director for Research and Development, William I. Merkin, Associate Director for Administration, John W. H. Spencer, Associate Director for Data Systems, and Edwin D. Goldfield, Assistant Director for Program Development.

This report was planned and written in the Housing Division under the supervision of Arthur F. Young, Chief, by Aaron Josowitz, Assistant Chief, Nathan Krevor, Chief, Coordination and Research Branch, and Paul F. Coe.

The Statistical Methods Division was largely responsible for developing new procedures to obtain a more accurate count of housing units. This work was supervised by Joseph Waksberg, Division Chief, Morton Boisen and Walter M. Perkins. Assistant Division Chiefs, and Barnett Denton and Charles D. Jones.

Geographic plans and procedures were developed in the Geography Division under the supervision of William T. Fay, Chief, and Robert C. Klove and Gerald J. Post, Assistant Division Chiefs, with the assistance of Robert E. Durland, Margery H. Ellot, and Jacob Silver. Data collection activities were administered by the Field Division, Paul R. Squires, Chief, and Richard C. Burt and Dean H. Weber, Assistant Division Chiefs, with the assistance of John Kuntz and Stanley Matchett, as well as the directors of the Bureau's regional offices.

Systems and processing procedures were developed in the Systems Division, Sol Dolleck, Chief, under the direction of Morris Gorinson, Assistant Division Chief. Florence Wright assisted by Orville M. Siye, was responsible for the clerical procedures and Roger O. Lepage, assisted by John Murphy, Jr., C. Eden Moody, and Judith E. Jones, was responsible for the computer programing.

The manual processing and microfilming of the guestionnaires were performed in the Jeffersonville Census Operations Division, under the supervision of Joseph F. Arbena, Chief, and Robert L. Hagan, Population and Housing Census Operations Manager, assisted by Charles L. Adams and John C. Campbell. William L. Pangburn supervised the microfilming operation.

FOSDIC and computer processing were performed in the Processing Division under the supervision of M. Douglas Fahey, Chief, and E. Richard Bourdon and James W. Shores, Assistant Division Chiefs. Development of the automatic microfilming equipment was directed by Anthony A. Berlinsky. Publications planning, editing, and printing were performed in the Administrative and Publications Services Division, Cecil B. Matthews, Chief, under the direction of Raymond J. Koski, John F. Lanham, Jr., and Gerald A. Mann.

Robert B. Voight, Special Assistant in the Office of the Director, and Sherry L. Courtland made many important contributions to the planning and coordination of the 1970 census program.

SUGGESTED CITATION

U.S. Bureau of the Census Census of Housing: 1970 BLOCK STATISTICS Final Report HC(3)-169 High Point, N.C. Urbanized Area

U.S. Government Printing Office Washington, D.C., 1971

For sale by the Superintendent of Documents U.S. Government Printing Office Washington, D.C. 20402, or any Department of Commerce Field Office.

Price \$2.00

HC(3)-169

1970 **CENSUS OF** HOUSING

Block **Statistics**

CONTENTS

Page

-		
	List of HC(3) Block Statistics Reports	li
	Introduction	۱۷
	Facsimiles of Questionnaire Page and Respondent Instructions	×
TA	BLES	
1	Characteristics of Housing Units and Population, for Places of 2,500 Inhabitants or More: 1970	N.C1
2	Characteristics of Housing Units and Population, by Blocks: 1970	N.C2

Maps identifying the blocks covered herein are included in or accompany this report.

HIGH POINT, N.C. **URBANIZED AREA**

LIST OF HC (3) BLOCK STATISTICS REPORTS

The specific names listed below each State refer to urbanized areas; "Selected Areas" refer to other areas of the State which have contracted with the Census Bureau to provide block statistics.

Report

number

36

37

38

39

40

41

42

43

44

45

46

47

48

49

50

51

52

53

54

55

56

57

58

59

60

61

62

63

64

65

66

67

68

Bloomington-Normal

Champaign-Urbana

Report number

ALABAMA

Area

- 1 Birmingham
- Gadsden 2
- 3 Huntsville
- 4 Mobile 5
- Montgomery 6 Tuscaloosa
- 7 Selected Areas
 - ALASKA
- 8 Selected Areas
- ARIZONA
- 9 Phoenix 10 Tucson
- 11 Selected Areas

ARKANSAS

- 12 Fort Smith
- Little Rock-North Little Rock 13
- 14 Pine Bluff
- 15 Selected Areas

CALIFORNIA

- 16 Bakersfield
- 17 Fresno
- Los Angeles-Long Beach 18 Oxnard-Ventura-Thousand Oaks 19
- 20 Sacramento
- 21 Salinas
- 22 San Bernardino-Riverside
- 23 San Diego
- 24 San Francisco-Oakland
- 25 San Jose
- 26 Santa Barbara
- 27 Simi Valley
- 28 Stockton
- 29 Selected Areas

COLORADO

- 30 **Colorado Springs**
- 31 Denver 32 Pueblo
- 33 Selected Areas

CONNECTICUT

- 34 Bridgeport
- 35 Bristol

r	Area	Report number	Area	Report number	Area
	Hartford	69	Decatur	1	MARYLAND
	Meriden	70	Joliet		
	New Britain	71	Peoria	106	Baltimore
	New Haven	72	Rockford	107	Selected Areas
	Norwalk	73	Springfield		
	Stamford	74	Selected Areas		
	Waterbury				
		}	INDIANA		MASSACHUSE
		1		108	Boston
	DELAWARE	75	Anderson	109	Brockton
	Will minute a	76	Evansville	110	Fall River
	Wilmington	77	Fort Wayne	111	Fitchburg-Leom
		78	Indianapolis	112	Lawrence-Haver
	DISTRICT OF COLUMBIA	79	Lafayette-West Lafayette	113	Lowell
	Mashington	80	Muncie	114	New Bedford
	Washington	81	South Bend	115	Pittsfield
		82	Terre Haute	116	Springfield-Chic
	FLORIDA	83	Selected Areas	117	Worcester
	Fort Lauderdale-Hollywood Jacksonville		IOWA		
	Miami	84	Cedar Rapids		MICHIGAN
	Orlando	85	Davenport-Rock Island-Moline	118	Ann Arbor
	Pensacola	86	Des Moines	119	Bay City
	St. Petersburg	87	Dubuque	120	Detroit
	Tallahassee	88	Sioux City	121	Flint
	Татра	89	Waterloo	122	Grand Rapids
	West Palm Beach	90	Selected Areas	123	Jackson
	Selected Areas			124	Kalamazoo
			KANSAS	125	Lansing
	CEODOLA		KANGAG	126	Muskegon-Musk
	GEORGIA	91	Topeka	127	Saginaw
	Albany	92	Wichita	128	Selected Areas
	Atlanta	93	Selected Areas		
	Augusta				
	Columbus		KENTUCKY		MINNESOTA
	Macon		KENTOORT	1	MINALOUIA
	Savannah	94	Lexington	129	Duluth-Superior
	Selected Areas	95	Louisville	130	Minneapolis-St. I
		96	Selected Areas	131	Selected Areas
	HAWAII				
			LOUISIANA		
	Honolulu				MISSISSIPPI
	Selected Areas	97	Baton Rouge	1 400	D ²¹ D D ²¹ D
		98	Lafayette	132	Biloxi-Gulfport
	IDAHO	99	Lake Charles	133	Jackson
	Data Otra	100	Monroe	134	Selected Areas
	Boise City	101	New Orleans	ł	
		102	Shreveport		MISSOURI
	ILLINOIS			125	Kanana City
	Aurora Elain		MAINE	135	Kansas City St. Joseph
	Aurora-Elgin	102	Lowiston Auburn	130	St. Joseph

- 103 Lewiston-Auburn
- 104 Portland Chicago-Northwestern Indiana
 - 105 Selected Areas

- skegon Heights

 - or
- t. Paul
- rt
- St. Joseph 136
- 137 St. Louis
- 138 Springfield
- 1 139 Selected Areas

Report Report Report Report number number number Area number Area Area MONTANA Favetteville 208 Wilkes-Barre 247 Waco 167 Wichita Falls 168 Greensboro 209 York 248 140 Billings Selected Areas **High Point** 210 Selected Areas 249 169 Great Falls 141 170 Raleigh 142 Selected Areas UTAH 171 Wilmington RHODE ISLAND Winston-Salem 172 250 Ogden Providence-Pawtucket-211 173 Selected Areas NEBRASKA Provo-Orem 251 Warwick Salt Lake City 252 143 Lincoln NORTH DAKOTA SOUTH CAROLINA 144 Omaha 174 Fargo-Moorhead VERMONT 145 Selected Areas 212 Charleston OHIO 213 Columbia 253 Selected Areas NEVADA Greenville 214 175 Akron Selected Areas 215 VIRGINIA 146 Las Vegas 176 Canton 147 Reno 177 Cincinnati 254 Lynchburg SOUTH DAKOTA 178 Cleveland **Newport News-Hampton** 255 **NEW HAMPSHIRE** 179 Columbus 256 Norfolk Portsmouth 216 Sioux Falls 180 Dayton Selected Areas 257 Richmond 217 148 Manchester Hamilton 181 Roanoke 258 149 Selected Areas 182 Lima 259 Selected Areas TENNESSEE Lorain-Elyria 183 Mansfield **NEW JERSEY** 184 WASHINGTON 218 Chattanooga Springfield 185 219 Knoxville 150 Atlantic City Steubenville-Weirton 186 260 Seattle-Everett 220 Memphis 151 Trenton 187 Toledo 261 Spokane 221 Nashville-Davidson 152 Vineland-Millville Youngstown-Warren 188 262 Tacoma 222 Selected Areas 153 Selected Areas 189 Selected Areas 263 Selected Areas TEXAS WEST VIRGINIA NEW MEXICO OKLAHOMA 223 Abilene 264 Charleston 154 Albuquerque 190 Lawton 224 Amarillo Huntington-Ashland 265 155 Selected Areas 191 Oklahoma City 225 Austin 266 Wheeling 192 Tuisa 226 Beaumont Selected Areas 267 193 Selected Areas NEW YORK 227 Brownsville **Corpus Christi** 228 WISCONSIN 156 Albany-Schenectady-Troy OREGON 229 Dallas 157 Binchamton 268 Green Bay 230 El Paso 158 Buffalo 194 Eugene 269 Kenosha 231 Fort Worth 159 New York-Northeastern 195 Portland Madison 270 232 Galveston New Jersey Salem 196 271 Milwaukee Harlingen-San Benito 233 Part 1 - New York City Selected Areas 197 272 Racine 234 Houston Part 2 - New York Portion Selected Areas 273 235 Laredo **Outside New York City** PENNSYLVANIA 236 Lubbock Part 3 - Northeastern New Jersey McAllen-Pharr-Edinburg 237 WYOMING 160 Rochester 198 Allentown-Bethlehem-Easton 238 Midland 161 Syracuse 199 Altoona 274 Selected Areas 239 Odessa 162 Utica-Rome 200 Erie 240 Port Arthur 163 Selected Areas Harrisburg 201 **PUERTO RICO** 241 San Angelo 202 Johnstown 242 San Antonio NORTH CAROLINA 203 Lancaster 275 Mayagüez 243 Sherman-Denison 204 Philadelphia 276 Ponce 244 Texarkana 164 Asheville 205 Pittsburah 277 San Juan 245 Texas City-La Marque Charlotte 165 206 Reading 278 Selected Areas 166 Durham 246 Tyler 207 Scranton

Area

INTRODUCTION

GENERAL	١V
Urbanized areas	IV
Maps and block indentification	IV
Content of the tables	v
Symbols	v
Data collection procedures	v
Processing procedures	Vi
DEFINITIONS AND EXPLANATIONS OF SUBJECT CHARACTERISTICS	VI
Self-enumeration and census questionnaire	VI
Comparability with 1960 data	VI
Total population	VII
Housing units and group quarters	VII
Year-round housing units	vn
Occupied housing units	VII
Race	VII
Tenure	VIII
Plumbing facilities	VIII
Units in structure	VIII
Persons per room	VIII
Average number of rooms	VIII
Average value	VIII
Average contract rent	VIII
One-person households	VIII
With female head of family	VIII
With roomers, boarders, or lodgers	IX
ACCURACY OF THE DATA	IX
Editing	iX
Block number check	IX
FACSIMILES	х
Questionnaire page showing 100-percent housing questions	x
Respondent instructions for the 100-percent housing questions	XI

GENERAL

This report presents statistics from the 1970 census, by blocks, on general characteristics of housing units and population. Legal provision for this census, conducted as of April 1, 1970, was made in the Act of Congress of August 31, 1954 (amended August 1957), which codified Title 13, United States Code.

١V

IV

IV

v

This report series contains 278 reports (as listed on page II). Most of the reports (236) relate to a specific urbanized area, as well as to some nearby contiguous territory included for reasons explained below in the section on "Urbanized areas." The remaining reports (42) relate to other types of areas (e.g., smaller cities, counties, etc.) where local authorities contracted with the Census Bureau to collect, process, and publish the data on a block basis. In 1960, a similar contractual technique was utilized but the basic block statistics program was limited generally to cities of 50,000 inhabitants or more (i.e., the built-up fringes around the cities were not covered).

A major portion of the information compiled from the 1970 Census of Housing will appear in Volume I. Housing Characteristics for States, Cities, and Counties. For a description of Volume I, as well as other elements of the data dissemination program of the 1970 Population and Housing Census, see the "Publication and Computer Summary Tape Program" statement at the end of this report.

Urbanized areas.—An urbanized area consists of a central city, or cities, and surrounding closely settled territory. The central city must have reported a population of 50,000 or more in 1960, in a special census conducted by the Census Bureau since 1960, or in the 1970 census. Under certain circumstances, "twin cities" with a combined population of 50,000 or more form the basis of an urbanized area. More detailed information on the criteria used to designate urbanized areas and determine their boundaries appears in the 1970 Census of Housing HC(1)-A reports and the 1970 Census of Population PC(1)-A reports.

As suggested by the rules above. the urbanized areas ultimately used in the tabulations of the 1970 census could not be completely recognized or defined until the final population counts were available. Since the precise delineation and numbering of blocks is quite costly and is therefore done only for areas where block statistics will be prepared, a preliminary determination of each urbanized area was made prior to the actual enumeration. The preliminary boundaries were purposely drawn somewhat beyond the anticipated final boundaries because the information on density of settlement was not yet available. Thus, for virtually all urbanized areas, there is some immediately adjacent territory for which the information was collected on a block basis. Because the extra cost of tabulating and publishing the block data for this type of territory is comparatively minor, data for blocks outside urbanized areas appear in the reports for those areas. On the other hand, block data are generally not provided for urbanized areas which are recognized for the first time in 1970.

Maps and block identification.---The maps included with these reports identify the location and number of each block and the boundary and number of each census tract or block numbering area.

A block is usually a well-defined rectangular piece of land bounded by streets or roads. However, it may be irregular in shape or bounded by railroad tracks, streams, or other features. The block is the specific numbered area as shown on the map.

Census tracts are small areas into which large cities and metropolitan areas are divided for statistical purposes. Tract boundaries are established cooperatively by a local committee and the Bureau of the Census and are generally designed to achieve

some uniformity of population characteristics, economic status, and living conditions. Initially, the average tract had about 4,000 residents. Tract boundaries are established with the intention of being maintained over a long time so that comparisons may be made from census to census.

In untracted places, block numbering areas are used. They are established by arbitrarily dividing the city along major streets, railroads, or other physical boundaries to facilitate numbering the blocks in groups of fewer than 1,000. The boundaries of block numbering areas have no statistical significance but are merely for convenience in mapping and tabulating.

In numbering the blocks, a separate series is used for each census tract or block numbering area. Thus, the location of each block for which data are presented is determined by referring both to the block number and the census tract or block numbering area. In some cases, a city or other political boundary divides a block. The data shown are for the block represented by the land area as bounded and numbered on the block map.

The block number was assigned to each block on a map suitable for block numbering, prior to the enumeration. In some instances, the map was several years old and did not recognize construction of new streets or disappearance of others. Insofar as possible, the map was corrected for changes that were discovered prior to enumeration. In other cases, it was not feasible to make corrections. Hence the map does not always reflect the blocks as they existed on the ground at the time of the enumeration. For example, a block as shown on the map may have been divided into two blocks. The housing units in the newly subdivided blocks would be assigned the one block number shown on the map even

though two blocks existed at the time of enumeration. On the other hand, two blocks as shown on the map may have been merged into one. In the enumeration, the intent was to identify which housing units were physically located in each of the two former blocks and assign the respective block number to each portion, even though only one block existed at the time of enumeration.

Content of the tables.—In the urbanized area block publication program, table 1 summarizes the statistics for each place of 2,500 inhabitants or more and table 2 contains the statistics for the individual blocks summarized to the tract or block numbering area. In the contract block program, one table provides statistics for individual blocks as well as summaries for each tract or block numbering area and each place or area.

In some instances, the blocked area excludes a part of a tract or excludes the rural portion of an extended city (a city having one or more large portions, usually at the boundary of the city, with relatively low population density). Therefore, the tract and place totals cover only the blocks included in this report.

Block identification, total population, and total year-round housing units are shown for every block containing living quarters. For some blocks, the table shows total population but no housing units because all the people live in group quarters. For other blocks, the table shows housing units but no population because all the units are vacant. Blocks (or tracts) with no year-round housing units and no population are shown on the map but do not appear in the tables.

Symbols.—Percents which round to less than 0.1 are not shown but indicated as zero. A dash "--" repre-

sents zero. Three dots " . . . " indicate that the data are being withheld to avoid disclosure of information for individual housing units, or that the base for an average, percentage, or ratio is too small for it to be shown. The symbol '#" next to a block number indicates that contract rent was allocated for 20 percent or more of the renter-occupied units. The dagger symbol (†) identifies blocks for which tabulations are not available because of processing errors. If there are any such blocks in the area covered by this report, population and housing unit counts for these blocks are presented on page XII; the summary figures for places and tracts (or block numbering areas) include data for these blocks; i.e., the totals contain the above-mentioned counts as well as imputed data for the various characteristics.

Data collection procedures. — The 1970 census was conducted primarily through self-enumeration. In 1960, self-enumeration was first introduced on a nationwide scale as a substitute for the traditional census direct interview.

A census questionnaire was delivered by postal carriers to every household several days before Census Day, April 1, 1970. This questionnaire contained certain explanatory information and was accompanied by an instruction sheet; in certain areas with comparatively large proportions of Spanish-speaking persons, a Spanish version of the instruction sheet was also enclosed.

In the larger metropolitan areas and some adjacent counties, altogether containing about three-fifths of the population of the United States, the household was requested to fill out and mail back the form on Census Day. Approximately 87 percent of the households did so. The mailedback forms were reviewed by the census enumerator (or, in some localities, a census clerk) and if the form was determined to be incomplete or inconsistent, a followup was made. The bulk of these followups were made by telephone, the rest by personal visit. For the households which did not mail back their forms, a followup was also made, in almost all cases by personal visit and in the remainder by telephone. Vacant units were enumerated by personal visit.

For the remaining two-fifths of the population, the household was requested to fill out the form and give it to the enumerator when he called; approximately 80 percent did so. Incomplete and unfilled forms were completed by interview during the enumerator's visit.

Three types of questionnaires were used throughout the country: 80 percent of the households answered a form containing a limited number of population and housing questions, and the remainder, split into 15percent and 5-percent samples, answered forms which contained these questions as well as a number of additional questions.

The subjects covered in this report are those which were collected on a 100-percent basis. That is, the questions for these subjects appeared on all three questionnaires, the 80percent, 15-percent, and 5-percent forms.

Processing procedures.—The 1970 census questionnaires were specially designed to be processed by FOSDIC (Film Optical Sensing Device for Input to Computers). Respondents and enumerators (and for some few items, census clerks) marked the answers in predesignated positions which could be "read" by FOSDIC, from a microfilm copy of the questionnaire, onto computer magnetic tape.

The tape containing the information from the questionnaires was processed on the Census Bureau's computers through a number of editing and tabulation steps. One of the end results of this operation was a computer tape from which the tables in this report were prepared on a cathode-ray-tube phototypesetting machine at the Government Printing Office. Another end result was the summary tape which is available for purchase, as described in the "Publication and Computer Summary Tape Program" statement at the end of this report.

DEFINITIONS AND EXPLANATIONS OF SUBJECT CHARACTERISTICS

Self-enumeration and census questionnaire .---- As stated in the introductory text of this report, the 1970 census was conducted primarily through self-enumeration. The response, therefore, was based principally on the questionnaire and its accompanying instruction sheet. Furthermore, census takers were instructed to read the questions directly from the questionnaire in their telephone and personal visit interviews. The questionnaire page containing the housing questions asked on a 100-percent basis and the page of the respondent instruction sheet which relates to these questions are reproduced on pages X and XI, respectively. The definitions and explanations given below for each subject are, to a considerable extent, drawn from various technical and procedural materials used in the collection of the data. This material helped the enumerative personnel to understand more fully the intent of each question and thus to resolve problems or unusual cases. Also included is certain explanatory information to assist the user in the proper utilization of the statistics.

Comparability with 1960 data.—Although the 1970 data are generally comparable with the data collected in 1960, certain changes have been introduced. The 1960 inquiry regarding owner occupancy has been subdivided to show a separate category for cooperatives and condominiums in 1970. The 1960 guestion on cooking equipment was broadened to cover "complete kitchen facilities" in 1970; i.e., an installed sink with piped water, a range or cookstove, and a mechanical refrigerator. On the other hand, the 1960 question on "condition of housing unit" (i.e., sound, deteriorating, or dilapidated) was eliminated because of serious problems with response reliability.

There have also been changes in the scope of some of the tabulations. Data on characteristics of housing units are limited in 1970 to yearround units because of the difficulty of obtaining reliable information for vacant units held for migratory labor or for seasonal occupancy. Moreover, the total counts of housing units given in this report for each block, tract or block numbering area, and place or area are limited to yearround housing units. (Counts of the total housing inventory, including vacant units held for migratory labor and seasonal occupancy, are given for census tracts in series PHC(1), and for States, cities, and counties in series HC(1)-A and HC(1)-B.)

The tabulations on value and contract rent refer to slightly different sets of housing units in 1970 than in 1960. Summarized generally, the difference is that the 1970 data exclude units on places of 10 acres or more whereas the 1960 data exclude units on farms; more specific information can be obtained by comparing the rent and value definitions in the present report with those in 1960 Census of Housing Volume I. Separate figures are shown in this report for occupied units with Negro head of household. In 1960, this type of tabulation related to the total of all

household heads other than white; Negro household heads constituted 95 percent of this total in 1960 for the Nation as a whole, but this proportion varied widely among areas.

Total population.—The total population is the count of all persons living in the block including those in group quarters. The population for each block is subdivided into the following groups expressed as percent of the total population: Negro, in group quarters, under 18 years, and 62 years and over.

In accordance with census practice dating back to 1790, each person enumerated in the 1970 census was counted as an inhabitant of his usual place of residence, which is generally construed to mean the place where he lives and sleeps most of the time. This place is not necessarily the same as his legal residence, voting residence, or domicile. In the vast majority of cases, however, the use of these different bases of classification would produce substantially the same statistics, although there may be appreciable differences for a few areas.

Implementation of this practice has resulted in the establishing of residence rules for certain categories of persons whose usual place of residence is not immediately clear. Furthermore, this practice means that persons were not always counted as residents of the place where they happened to be found by the census enumerators. Persons without a usual place of residence were, however, counted where they were enumerated. Detailed information on residence rules is given in the 1970 Census of Population PC(1)-A reports.

Housing units and group quarters.— All living quarters are classified in the census as either housing units or group quarters. Usually, living quarters are in structures intended for residential use (e.g., a one-family home, apartment house, hotel or motel, boarding house, mobile home or trailer, etc.). Living quarters may also be in structures intended for nonresidential use (e.g., the rooms in a warehouse where a watchman lives), as well as in tents, caves, old railroad cars, etc.

A housing unit is a house, an apartment, a group of rooms, or a single room occupied or intended for occupancy as separate living quarters. Separate living guarters are those in which the occupants do not live and eat with any other persons in the structure and which have either (1) direct access from the outside of the building or through a common hall or (2) complete kitchen facilities for the exclusive use of the occupants. The occupants may be a single family, one person living alone, two or more families living together, or any other group of related or nonrelated persons who share living arrangements (except as described in the next paragraph on group quarters). Both occupied and vacant housing units are included in the housing inventory, except that mobile homes, trailers, tents, etc. are included only if they are occupied.

Group quarters are living arrangements for institutional inmates or for other groups containing five or more persons not related to the person in charge. Group quarters are located most frequently in institutions, boarding houses, military barracks, college dormitories, fraternity and sorority houses, hospitals, monasteries, convents, and ships. A house or apartment is considered group quarters if it is shared by the person in charge and five or more persons unrelated to him, or if there is no person in charge, by six or more unrelated persons. Information on the housing characteristics of group quarters is not collected in the census.

Year-round housing units .--- Data on housing characteristics in the 1970 census reports are limited to yearround housing units; i.e., all occupied units plus vacant units intended for year-round use. Vacant units intended for seasonal occupancy and vacant units held for migratory labor are excluded because it is difficult to obtain reliable information for them. In this report, the housing unit counts are also limited to year-round units. Counts of the total housing inventory, however, are given for census tracts in series PHC(1), and for States, cities, and counties in series HC(1)-A and HC(1)-B.

Occupied housing units.—A housing unit is classified as occupied if a person or group of persons is living in it at the time of enumeration or if the occupants are only temporarily absent, for example, on vacation. However, if the persons staying in the unit have their usual place of residence elsewhere, the unit is classified as vacant.

A count of vacant year-round units may be derived by subtracting the sum of owner- and renter-occupied from the total number of year-round units. The count of vacant year-round units thus obtained includes units for sale or rent, units sold or rented but not yet occupied by the new owner or renter, units held for the occasional use of the owner, and units held off the market for other reasons.

Race.—The classification by race shown for occupied housing units refers to the race of the head of the household occupying the unit. Units with Negro heads of household are shown separately as percentages of owner- and renter-occupied housing units. The concept of race as used by the Census Bureau does not denote clear-cut scientific definition of biological stock. Rather, the data represent essentially self-classification by people according to the race with which they identify themselves.

Tenure.—A housing unit is "owner occupied" if the owner or co-owner lives in the unit, even if it is mortgaged or not fully paid for. A cooperative or condominium unit is "owner occupied" only if the owner or coowner lives in it. All other occupied units are classified as "renter occupied" including units rented for cash rent and those occupied without payment of cash rent.

Plumbing facilities. --- The category "with all plumbing facilities" consists of units which have hot and cold piped water inside the structure as well as a flush toilet and a bathtub or shower inside the structure for exclusive use of the occupants of the unit. "Lacking some or all plumbing facilities" means that the unit does not have all three specified plumbing facilities (hot and cold piped water, as well as flush toilet and bathtub or shower inside the structure), or that the toilet or bathing facilities are also for the use of the occupants of other housing units.

Units in structure.—Statistics on the number of housing units in a structure are presented in terms of the number of units in one-unit structures and in structures of 10 or more units. The data on units in 10-ormore-unit structures, however, are based on responses to the inquiry on number of units at the building address (item A on facsimile of questionnaire), and therefore, may be understated in blocks containing structures with two or more addresses.

Persons per room.—"Persons per room" is computed by dividing the number of persons in the unit-by the number of rooms in the unit. The category "1.01 or more persons per room" indicates an average of more than one person to a room. The figures are shown separately for all occupied units and for occupied units with all plumbing facilities.

Average number of rooms.—Rooms to be counted include whole rooms used for living purposes, such as living rooms, dining rooms, kitchens, bedrooms, finished recreation rooms, family rooms, etc. Not counted as rooms are bathrooms, porches, balconies, foyers, halls, half-rooms, kitchenettes, strip or pullman kitchens, utility rooms, unfinished attics, basements, or other space used for storage.

The average number of rooms (arithmetic mean) was computed by dividing the sum of the rooms for each tenure group by the number of owner- or renter-occupied units, respectively. The questionnaire contained a terminal category of "9 rooms or more." For purposes of the computation, the terminal category was given a mean value of 10. As a result, 10 rooms is the arbitrary maximum average which could be obtained for any block.

Average value.—Value is the respondent's estimate of how much the property (house and lot) would sell for if it were for sale. Value data are limited to owner occupied one-family houses on less than 10 acres, without a commercial establishment or medical office on the property. Cooperatives, condominiums, mobile homes, and trailers are excluded from the value tabulations.

The average value (arithmetic mean) was computed by dividing the sum of the values by the number of owner-occupied units for which value is shown. Value was reported in class intervals, the lowest and highest intervals being "Less than \$5,000" and "\$50,000 or more," respectively.

For purposes of the computation, the midpoints of the intervals were used except that a mean of \$3,500 was assigned for values less than \$5,000 and a mean of \$60,000 was assigned for values of \$50,000 or more. As a result, \$3,500 is the arbitrary minimum and \$60,000 is the arbitrary maximum average which could be obtained for any block. Average value is rounded to the nearest hundred dollars.

Average contract rent.—Contract rent is the monthly rent agreed to, or contracted for, regardless of any furnishings, utilities, or services that may be included. Contract rent data exclude one-family homes on a place of ten acres or more. The average contract rent (arithmetic mean) was computed by dividing the sum of the rental amounts by the number of renter-occupied units for which cash rent was paid; units for which no cash rent was paid were excluded from the computation. Contract rent was reported in class intervals, the lowest and highest intervals being "less than \$30" and "\$300 or more," respectively. For purposes of the computation, the midpoints of the intervals were used except that a mean of \$25 was assigned for rents less than \$30 and a mean of \$350 was assigned for rents of \$300 or more. As a result, \$25 is the arbitrary minimum and \$350 the arbitrary maximum average which could be obtained for any block. Average contract rent is rounded to the nearest dollar.

One-person households.—The data in this column refer to the number of housing units occupied by only one person.

With female head of family.—Housing units are occupied by either "families" or "primary individuals." The term "family" refers to the head of

the household and all (one or more) other persons in the household related to the head by blood, marriage, or adoption. If nobody in the household is related to the head, then the unit is not occupied by a family but by a "primary individual."

A housing unit occupied by a "family" may or may not contain persons unrelated to the head of the family, such as roomers, boarders, servants, etc.

The category "female head of family" comprises all housing units occupied by families with female heads regardless of their marital status. Included are female heads of families with no spouse and female heads of families whose husbands are living away from their families, as for example, husbands in the Armed Forces living on military reservations.

With roomers, boarders, or lodgers.— This column refers to the number of housing units containing one or more roomers, boarders, or lodgers. Not included as "roomers, boarders, or lodgers" are foster children or wards, servants who live in, companions, and partners.

ACCURACY OF THE DATA

Editing .---- Human and mechanical errors occur in any mass statistical operation such as a decennial census. Errors during the data collection phase can include failure to obtain required information from respondents, obtaining incorrect or inconsistent information, and recording information in the wrong place or incorrectly. Errors can also occur during the field review of the enumerator's work, the clerical handling of the questionnaires, and the various stages of the electronic processing of the material. Careful efforts are made in every census to keep the

errors in each step at an acceptably low lovel. Quality control and check measures are utilized throughout the census operation. As was done for the 1950 and 1960 censuses, evaluative material on many aspects of the 1970 census will be published as soon as the appropriate data are accumulated and analyzed. A major concern in the evaluation work is to ascertain, insofar as possible, the degree of completeness of the count of both population and housing units.

The objective of the processing operation is to produce a set of statistics that describes the Nation's housing as accurately and clearly as possible. To meet this objective, certain unacceptable entries were edited.

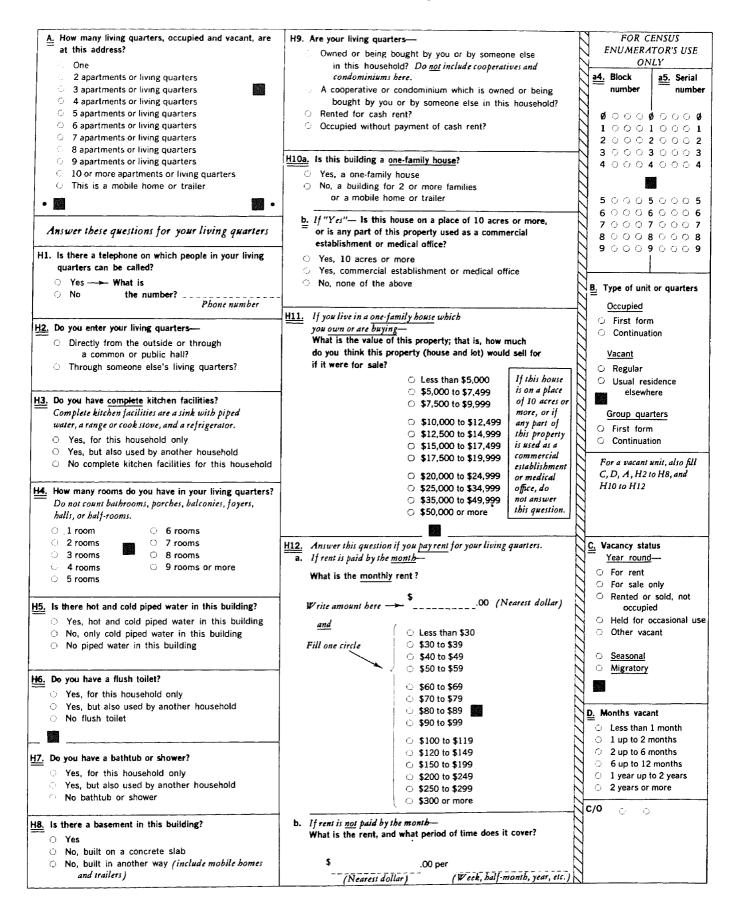
Whenever information was missing. an allocation procedure was used to assign an entry, thereby eliminating the need for a "not reported" category in the tabulations. The assignment was based on related information reported for the housing unit or on information reported for a similar unit in the immediate neighborhood. For example, if tenure for an occupied unit was omitted but a rental amount was reported, the computer automatically edited tenure to "rented for cash rent." On the other hand, if the unit was reported as rented but the amount of rent was missing, the computer automatically assigned the rent that was reported for the preceding renter-occupied unit.

A similar procedure was used when the information reported for an item was inconsistent with other information reported for the unit. For example, if a housing unit was enumerated as having no piped water but having both a bathtub (or shower) and flush toilet for the exclusive use of the occupants of the unit, the computer edited water supply to "hot and cold water," a category considered to be consistent with the reported bathing and toilet facilities. Specific tolerances were established for the number of computer allocations that would be permitted. If the number of corrections was beyond tolerance, the questionnaires in which the errors occurred were clerically reviewed. If it was found that the errors resulted from damaged questionnaires, improper microfilming, faulty reading by FOSDIC of undamaged questionnaires, or other types of machine failure, the questionnaires were reprocessed.

Block number check .--- Through a detailed edit accomplished largely on the electronic computer, most of the errors in reporting block numbers were corrected. A control tape was created, listing the block numbers shown on the map for each enumeration district and each census tract. In certain large metropolitan areas, the control tape also contained the serial numbers assigned to each housing unit in the block. For each questionnaire, the computer compared the serial number and/or the block number, the enumeration district, and the census tract to the control tape. When an inconsistency was detected or when the block number on the questionnaire was blank, the computer changed the block number or assigned a number that was consistent with the control tape.

Specific tolerances were established for the number of block number changes and reassignments that would be permitted for each enumeration district. If the number was beyond tolerance, a clerical review was performed. In the clerical review, the enumerator's records were examined for comments and explanations, the addresses of the housing units involved were checked with the map, and block numbers were assigned as appropriate. Clerical review was required also when the control tape contained block numbers which were not reported by the enumerator.

FACSIMILE OF QUESTIONNAIRE PAGE SHOWING 100-PERCENT HOUSING QUESTIONS



FACSIMILE OF RESPONDENT INSTRUCTIONS FOR THE 100-PERCENT HOUSING QUESTIONS

- A. Mark only one circle. This address means the house or building number where your living quarters are located.
- H1. Mark Yes and enter telephone number, even if the telephone is in another apartment or building.
- H2. Mark the second circle only if you must go through someone else's living quarters to get to your own.
- H3. The kitchen sink, stove, and refrigerator do not have to be in the same room.

Also used by another household means that someone else who lives in the same building, but is not a member of your household, also uses the equipment. Mark this circle also if the occupants of living guarters now vacant would also use the equipment.

- H4. Count only whole rooms used for living purposes, such as living rooms, dining rooms, kitchens, bedrooms, finished recreation rooms, family rooms, etc. Do not count kitchenettes, strip or pullman kitchens; utility rooms; or unfinished attics, basements, or other space used for storage.
- H5. Mark hot water even if you have it only part of the time.
- H6, H7. See instructions for H3 for meaning of Also used by another household.
- H8. A house has a basement if there is enclosed space in which persons can walk upright under all or part of the building. A house on a concrete slab has no basement and no air or crawl space below it. A house built in another way is one directly on the ground or resting on a foundation or posts to provide crawl space.
- H9. Owned or being bought means that the living quarters are owned outright or are mortgaged. Also mark Owned or being bought if the living quarters are owned but the land is rented.

Mark **Rented for cash rent** if any money rent is paid. Rent may be paid by persons who are not members of your household.

Occupied without payment of cash rent includes, for example, a parsonage, a house or apartment provided free of rent by the owner, or a house or apartment occupied by a janitor or caretaker in exchange for services.

- H10. A commercial establishment is easily recognized from the outside; for example, a grocery store or barber shop. A medical office is a doctor's or dentist's office regularly visited by patients. If your house is on a place of 10 acres or more and also contains a commercial establishment or medical office, mark Yes, 10 acres or more.
- H11. Include the value of the house, the land it is on, and any other structures on the same property. If the house is owned but the land is rented, estimate the combined value of the house and the land.
- H12. Report the rent agreed to or contracted for, even if the furnishings, utilities, or services are included.
 - a. If you pay rent by the month, write in the amount of rent and fill one circle.
 - b. If rent is not paid by the month, answer both parts of b. For example, \$20 per week, \$1,500 per year, etc.
- H13. If exact costs are not known, estimate as closely as possible. Report amounts even if bills are unpaid or are paid by someone else. If the bills include utilities or fuel used also by another apartment or a business establishment, estimate the amounts for your own living quarters. If gas and electricity are billed together, enter the combined amount on the electricity line and bracket ({) the two utilities.

CORRECTION NOTE

(The revisions described below are not reflected in the tables of this report.)

In Davidson County, tract 607, portions of the data shown for block 312 refer to block 302. In addition, the data shown for block 323 refer to block 324. The corrected population and year-round housing unit counts for these blocks are: block 302--24 and 7, block 312--29 and 9, and block 324--96 and 30.

In Guilford County tract 135.01, the data shown for block 215 (which is nonexistent) and portions of the data in blocks 101 and 102 refer to block 924. The data shown for block 141 (which is nonexistent) refer to block 961. A portion of the data shown for block 960 refer to block 916. The data shown for block 974 (which is nonexistent) refer to blocks 921 and 924. The corrected population and year-round housing unit counts for these seven blocks are: block 101--62 and 21, block 924--120 and 43, block 960--41 and 14, and block 961--142 and 39.

In Guilford County tract 138, the data shown for block 220 (which is nonexistent) refer to tract 136.02, block 220. The corrected population and year-round housing unit counts are: tract 136.02, block 220-72 and 22.

In Guilford County tract 140, a portion of the data shown for block 101 refer to block 107. The corrected population and year-round housing unit counts are: block 101--17 and 8 and block 107--40 and 17.

1970
More:
<u>0</u>
Inhabitants
2,500
of
Places
for
Population,
ond
Units
Housing
of
Characteristics
Table 1.

North Carolina

WC (200

IData exclude vocant seosonal and vacant migratary housing units. For minimum base far derived figures (percent, average, etc.) and meaning af symbols, see text)		
	see lext]	
	f symbols.	
	ond meaning o	
	etc.)	
	overage,	
	(percent,	
	gures	
	derived fi	
	e for	
	i bosi	
	ninimen	
	For n	1
	units.	
	ousing	
	ratary h	
	t nig	-
	VOCON	
Data exclude vacant seasona	puo	
Data exclude vacant sea	lonosi	
l'Data exclude vaca	as la	
l'Data exclude	V0C0	
lData ex	clude	
ĕ (ota ex	ļ
	<u>a</u>	l

Percent of lotal population Year-round housing units Total Units in- Indits in- Incking
Percent of lotal population Percent of lotal population array 62 array 62

BLOCK STATISTICS

(Data exclude vacant seasonal and vacant migratory housing units. For minimum base for derived figures (percent, average, etc.) and meaning of symbols, see text)

		1	cent of to	······			ar-round				buse ion		ingures (p	ercent,	uveruge,	etc.) and Occupi	ed housin		DOIS, SEE	Textj				
Blocks								Unit	s in			Owner					Renter			per	or more sons room			
Within Census Tracts	Total popu- lo- tion	Ne- gro	in group quar- ters	Un- der 18 years	62 years and over	Total	Lack- ing some or all plumb- ing facili- ties	One- unit struc- tures	Struc- tures of 10 or more units	Total	Lock- ing some or all plumb- ing facili- ties	Aver- age num- ber of rooms	Aver- age value (dol- lars)	Per- cent Negro	Total	Lack- ing some or all plumb- ing facili- ties	Aver- age num- ber of rooms	Aver- age con- tract rent (dol- lars)	Per- cent Negro	Total	With all plumb- ing facili- ties	One- person house- holds	With female head of family	With room- ers, board- ers, or lodg ers
601 905 909 910 911 912 912 913 914 914	896 3 108 64 104 186 119 44 167 101		4	31 38 44 28 32 23 39 29 26	12 10 10 10 18 9 18 15	294 1 32 18 35 57 42 12 60 37	17 	251 30 18 25 35 41 12 56 33		254 29 17 27 47 38 12 52 32	15 	5.9 5.1 5.6 5.8 4.9 7.7 8.9 5.4 5.6	24400 15700 19500 17700 10400 51400 54000 19500 15700		39 3 1 8 10 4 7 5	2	4.5 4.5 4.4 4.6	88 86 94 89		15 1 3 6 - 3 1	13 1 1 3 5 - 2 1	26 1 4 8 - 1 5 6	8 - 3 - 2 3	5 2 - 1 1 1
605 908 911 912 919 926 927 936 937	1371 63 32 58 16 237 23 196 219 124			32 21 28 26 13 33 22 38 39 32 30	10 25 3 10 13 9 13 6 7 11	455 28 9 22 9 75 7 61 63 41 52	38 3 1 - 9 - 1 3 7 4	414 27 9 17 8 69 7 50 56 39 51		357 23 7 15 62 4 49 53 38 38	16 1 - - 3 1 5	5.5 5.0 5.4 5.8 5.4 5.4 5.7 5.4 5.6 5.6	15100 16200 21600 14300 14300 14500 14500 11700		81 4 1 7 10 2 10 9 3	19 1 4 2 4	4.4 4.6 4.8 4.1 4.8 4.1	59 80 48 65 60 		30 1 1 - 3 5 2 4	25 1 1 - 5 - 3 4 1 1	47 4 - 4 2 6 - 5 2 6 9	26 3 - 4 5 4 3 2	3
938	259 2339 217 83 52 64 183 52 64 183 49 51 74 182 84 69 114 164 138 80 156 132 111 43 115 22 163			30 35 36 33 33 29 34 37 8 31 36 29 33 35 31 36 29 33 34 29 33 34 29 34 46 19 36 29 33 31 34 37 38 34 39 39	13 9112152 98829684114091011871186	88 720 67 27 15 54 17 16 25 52 25 52 25 52 25 39 44 28 34 44 28 34 4 16 38 10 49	9 43 4 - 1 2 2 3 - - 1 5 3 3 3 1 - 1 2 2 5 - - 5 3 3 1 - 1 2 2 5 - - - - - - - - - - - - - - - - -	81 584 27 15 17 53 15 15 15 15 15 16 31 40 23 31 40 23 31 40 23 31 40 23 31 40 23 31 40 23 31 40 23 23 40 23 23 40 23 23 40 23 23 40 23 23 40 23 23 40 23 23 40 23 31 40 23 30 7 7 7 16 23 23 23 23 23 23 23 23 23 23	2	561 61 21 26 47 14 9 20 13 36 20 13 33 44 39 24 41 10 15 8 23	4 18 3 - 2 2 2 - - - 2 2 - - - - - - - - - - - - -	5.3 5.6 6.7 6.0 5.2 5.4 5.2 5.2 5.3 5.4 5.2 5.3 5.4 5.2 5.3 5.4 5.3 5.2 5.3 5.4 5.3 5.4 5.3 5.4 5.3 5.4 5.3 5.4 5.3 5.4 5.4 5.3 5.4 5.4 5.4 5.5 5.5 5.3 5.4 5.4 5.5 5.5 5.5 5.5 5.5 5.5 5.5 5.5	14100 17400 29100 23300 18200 15100 14500 15100 14100 13100 14200 13300 19700 15500 15500 15500 15500 15500 15500 15500 15500 15500 15500 15500 15910 12800 19700		17 151 5 6 3 2 7 3 5 4 16 5 5 6 5 3 4 7 24 11 2 26	4 24 1 - 1 3 3 3 1 1 1 1 	4.6 4.4 5.2 4.5 4.9 4.9 4.9 4.9 4.9 4.4 4.2 4.8 5.0 4.4 4.2 4.8 4.1 4.5 	83 71 71 57 57 108 81 94 74 		7 612121-42224-5114-421518	*5 54 21 22 12 12 12 12 12 12 12 12 12 12 12	9 54 4 4 4 - 1 5 2 1 2 3 1 1 6 - 1 2 2 4	25 37 	- 1 5 1
	5282 74 112 36 25 28 236 52 3 72 77 25 41 38 41 25 208 56 29 72 89	20 17 76 1000 1000 1000 1000 37 68 61 1000 99 70 8 8 - - - - - - - - - - - - -		34 31 327 31 322 43 322 43 33 33 44 51 44 51 29 28 33 28 33 29 44 48 30 33 29 28 33 29 28 33 29 28 33 29 28 33 29 28 33 29 28 33 29 29 29 29 29 29 29 29 29 29 29 29 29	$\begin{array}{c} 11\\ 10\\ 5\\ 17\\ 20\\ 6\\ 4\\ 12\\ 9\\ 11\\ 13\\ 24\\ 12\\ 9\\ 11\\ 13\\ 13\\ 12\\ 9\\ 11\\ 13\\ 13\\ 13\\ 13\\ 13\\ 13\\ 13\\ 13\\ 13$	$\begin{array}{c} 1731\\ 19\\ 19\\ 41\\ 11\\ 9\\ 64\\ 21\\ 3\\ 19\\ 20\\ 7\\ 11\\ 14\\ 12\\ 8\\ 68\\ 20\\ 11\\ 24\\ 31\\ 24\\ 26\\ 18\\ 28\\ 9\\ 5\\ 1\\ 3\\ 21\\ 11\\ 20\\ 33\\ 16\\ 224\\ 20\\ \end{array}$	$\begin{array}{c} 197\\ 5\\ -\\ 1\\ 9\\ 5\\ .\\ .\\ 7\\ 7\\ 6\\ 7\\ 7\\ 1\\ 1\\ 1\\ 7\\ -\\ 6\\ 15\\ 9\\ 3\\ 8\\ 1\\ 6\\ -\\ .\\ .\\ 4\\ 1\\ 2\\ 6\\ 1\\ 1\\ 4\\ 1\end{array}$	1416 18 26 11 9 60 16 12 9 13 9 13 9 13 9 13 9 13 9 13 9 13 9 13 9 13 9 13 9 13 9 13 9 13 9 13 9 11 21 21 12 12 12 12 12 12 12		950 17 34 9 465 4 10 1 4 4 10 8 5 5 9 212 5 9 216 64 9 23 1 5 8 14 9 7 9 15 5 8 14 9 15 5 9 16 17 17 17 17 17 17 17 17 17 17 17 17 17	$ \begin{array}{c} 62 \\ 4 \\ 1 \\ - \\ \\ \\ \\ 1 \\ 4 \\ 3 \\ - \\ \\ \\ 1 \\ 2 \\ 3 \\ 5 \\ 1 \\ - \\ \\ 1 \\ 2 \\ 3 \\ 5 \\ 1 \\ - \\ 1 \\ 2 \\ - \\ 1 \\ 1 \\ 2 \\ - \\ 1 \\ 1 \\ 2 \\ - \\ 1 \\ 1 \\ 1 \\ 2 \\ - \\ 1 \\ 1 \\ 1 \\ 1 \\ 1 \\ 1 \\ 1 \\ 1 \\ 1 \\ 1$	5.8 5.4 7.6 7.1 7.9 6.1 7.9 6.1 5.7 5.7 5.7 5.7 5.7 5.7 5.7 5.7 6.2 5.3 4.4 6.2 5.3 4.4 6.2 5.3 4.4 6.2 5.3 4.4 6.2 5.3 4.4 6.2 5.3 7.0 7.0 7.0 7.0 7.0 7.0 7.0 7.0 7.0 7.0	17300 21700 20400 335000 35000 25200 13300 25200 13300 25200 8700 8700 8700 7200 8700 8700 8300 7200 8300 7200 8300 7200 8300 7200 8300 7400 9000 8300 9000 8200 7400 9000 8300 9000 8200 7400 9000 8200 7400 9000 8200 7400 8300 7200 800 7200 8300 7200 8300 7200 8300 7200 8300 7200 8300 7200 8300 7200 8300 7200 8300 7200 8300 7200 800 7200 800 7200 800 7200 800 7200 800 7200 800 7200 800 7200 800 7200 800 7200 800 7200 800 7200 800 7200 800 7200 800 7200 800 7200 800 7200 800 7200 800 7200 800 800 7200 800 7200 800 7200 800 7200 800 7200 800 800 7200 800 800 7200 800 800 7200 800 800 7200 800 800 800 7200 800 800 7200 800 800 800 800 800 800 800 800 800	12 - - - - - - - - - - - - -	728 2 6 1 15 3 45 10 6 6 11 3 42 6 4 14 18 20 4 8 24 8 16 3 4 10 6 6 1 15 15 10 6 6 11 3 42 6 4 1 15 15 10 6 6 11 3 42 6 4 1 10 10 10 10 10 10 10 10 10	124 2 2 7 6 5 6 5 6 1 4 1 4 4 4 4 4 4 3	4.2 4.2 4.6 3.5 4.3 3.7 3.8 3.9 4.4 3.9 4.4 3.9 5.2 8 4.6 3.9 5.2 8 4.6	58 58 49 69 38 53 65 53 65 52 60 55 56 57 58 550 56 50 56 50 56 50 56 50 56 57 58 59 50 56 50 56 50 56 59	25 - - - - - - - - - - - - - - - - - - -	$\begin{array}{c} 195\\ 3\\ 2\\ 1\\ -\\ 10\\ -\\ .\\ .\\ 7\\ 7\\ 3\\ 4\\ 8\\ 1\\ 1\\ 1\\ 1\\ 1\\ 1\\ 1\\ 1\\ 1\\ 1\\ 1\\ 1\\ 1\\$	147 12 10 	242 3 	165 _ 2 _ 1 _ 2 1 _ 3 4 2 4 5 2 2 _ 7 2 - 3 3 6 7 3 3 1 3 1 4 3 _ 1 2 1	30

[Data exclude vacant seasonal and vacant migratory housing units. For minimum base for derived figures (percent, average, etc.) and meaning of symbols, see text]

		J	ent of tot			,		iousing u			base for	derived	ngures (p	bercent,	averoge,	etc.) ond Occupi	ed housi	······	bols, se	e text]				
Blocks								Units	in –			Owner					Renter			per	or more sons room		~	
Within Census Tracts	Total papu- la- tion	Ne- gro	in group quar- ters	Un- der 18 years	62 years and over	Total	Lack- ing some or all plumb- ing facili- ties	One- unit struc- tures	Struc- tures of 10 or more units	Ĩotal	Lack- ing some or all plumb- ing focili- ties	Aver- age num- ber of rooms	Aver- age value (doi- lars)	Per- cent Négro	Total	Lack- ing some or all plumb- ing facili- ties	Aver- age num- ber of rooms	Aver- age con- tract rent (dol- lars)	Per- cent Negro	Totel	With oll plumb- ing facili- ties	One- person house- holds	With female head of family	With room- ers, board- ers, or lodg- ers
216 217 218 220 221 221 301 302 303	46 26 32 88 78 85 29 12 16 33	31 50 - - - - -		22 23 31 35 27 28 38 33 38 21	13 22 6 10 13 17 33 25 12	18 8 12 28 29 30 7 4 5 16	1 - - - - - - - - - - -	15 7 11 28 29 30 7 5 16		9 6 7 25 23 19 3 4		4.2 7.0 4.7 5.0 4.5 4.7 	10100 10800 10900 11300 8800 7800 8700		9 2 4 3 6 11 4 5	·	3.3 4.7 4.5 4.6	55 57 61 71		2 	2 - 2 - 2 - 3 3 1	4 1 2 4 1 1 6	2 1 2 1 1 1 	
304 305 307 308 309 311 312 313	90 18 3 172 30 7 18 37 17			28 22 61 27 30 29 22 32 35	8 - 13 3 22 5 12	34 6 1 4 58 9 2 8 11 5	- 	29 4 51 9 8 11 5		17 3 37 9 7 9 5	4	5.8 5.4 6.6	10000 18700 18800 22000 26000 24300		15 3 21 - 1 2	···· 1 ····	4.1 4.8 - 	73 66 - 	14	3	1 	3 	1 4 1 1 2 1	3
314 315 316 317 318 320 321 322 323 324	126 55 44 11 13 123 24 6 2 94		100	28 36 43 27 39 41 46 50 34	8 6 - 7 4 17 11	44 15 11 4 5 34 6 1 29	1 - - - - - - - - -	42 15 11 5 34 6 	-	42 10 9 4 24 6 - 23		6.3 7.2 8.2 9.3 -	29000 20300 41300 38900 51300 		2 5 2 9 - 5	1 2 - 	4.6	53		2		6 1 - - -	1	
326 401 402 404 405 406 407 409 410	53 7 32 40 51 18 34 48 192 143			30 29 41 35 49 17 44 33 34 34	8 14 13 - 4 17 6 17 13	22 2 11 10 15 5 9 15 66 46	- - - - - - - 1 4 -	19 11 9 5 9 15 58 39		12 10 8 7 5 9 14 37 26		8.0 7.8 6.7 5.6 7.2 6.6 5.4 5.6	28000 43500 32700 21300 28300 36400 27300 12000 10900		10 		3.9 	59 78 		- - - - 10 3		6 - 1 13 8	2 	
411 412 413 414 415 416 418 419 420 422	100 61 13 24 46 88 86 72 45 81 54	1 25 - 19 - -	12	51 44 8 21 35 38 40 35 22 38 40	5 8 31 17 13 4 17 20 10 5	26 13 6 10 17 26 30 24 19 25 19	- 2 - 1 4 2 1 - 2	22 13 6 8 14 22 21 7 23 7		7 4 6 7 8 2 6 9 5 10 5	- - - - - - -	7.0 5.6 5.1 5.5 5.5 5.4 5.0	16000 37900 14400 6900 8000 8300 7600 10200 10200		19 8 - 2 9 14 22 15 14 15 14 15	2 	5.2 4.6 	56 54 	25	65 	6 4 	3 - 1 2 6 4 5 4 5 4	73 1 24254 2	
422 423 424 425	56 26 18 118	10		45 4 28 31	50 6 11	19 9 51	3 2 11	8 2 14	1 10	6 1 11	ī ī	7.3	11000 18400	18	13 8 38	2 2 10	2.1 3.3 2.9	49 51 58	-	1 1 5	ĩ	15 3 11	ī.	
608 102 103 104 105 106 107 108 109	4366 3 168 9 19 39 91 598 2 29	54 59 100 84 100 900 81	1 	37 41 22 32 51 43 36 	10 11 21 3 8 10 7	1337 1 47 5 7 8 29 173 1 1	208 11 5 8 26 63 	1036 36 1 4 8 19 120	28	662 27 1 ~ 68 9	27 - - - - - - -	6.5 	12900	36 37 - 62	631 17 5 4 8 29 99 	173 10 5 5 8 26 56	4.2 3.6 3.2 3.7 4.0 3.7 3.9	55 38 27 38 35 34 45	71 100 100 100 100 90	225 	164 5 	200 6 2 7 19	184 11 2 5 41	39
111 112 113 114 115 115 116 117 121 122 122 123 121 123 121	13 28 8 146 174 44 55 8 48 18	100 47 94 64 4 35 17	2	8 25 27 43 36 27 75 40 11	23 14 50 14 8 23 22 	6 9 6 52 46 22 25 1 15 2	- -]]]]]]]]]]]]]]]]]]	6 9 6 37 42 5 14 	- - - - - - - - -	6 8 4 21 17 3 7 	2	5.8 6.7 6.1	26900 20800 113700 11500 115600	- 52 88 -	1 231 28 17 17	- - - - - - - - - - - - - - - - - - -	4.9 4.6 3.7 4.6 5.5 5.5	- 85 48 66 68 49 	- 29 93 24 6 - 40	- 2 13 1 - 1	- - 2 10 1 - - 1 - - - 2	- 4 7 15 8 3	1 4 12 1 5 	
124 202 203 204 205 207 208 209 210 211 212	23 33 39 20 34 2 59 41 19 91 82	30		44 36 13 10 15 22 24 11 40 32	4 21 10 55 41 22 22 37 9 15	10 12 16 11 15 3 19 14 10 31 29	1 	6 6 12 9 13 17 14 8 28 28 28		1 6 8 10 9 8 9 6 14	- - - - - - - - - - - - - - - - - - -	6.3 5.8 5.6 5.1 6.7 5.3 5.4 5.7	10300 11300 9400 7600 9700 9700 6600 8700		5 7 1 6 10 5 3 17 10	- 2 1 - 2 2 2	4.4 5.4 5.0 4.9 5.4 4.4	53 55 47 57 55 55 55 63	30	21 221		252.57297	1 - - - - - - - - - - - - - - - - - - -	
213 214 215	39 30 29	100 97		15 33 41	13 3	14 8 7	1 1 2	14 7 5	-	8 6 6	ĩ	4.9 4.8 4.7	13900 7900 7700	100 100	6 2 1	~ 	4.7	63 		2		a 7	1	-

BLOCK STATISTICS

HIGH POINT URBANIZED AREA N.C.-3

(Data exclude vacant seasonal and vacant migratory housing units. Far minimum base for derived figures (percent, average, etc.) and meaning of symbols, see text]

		·	cent of to			1	pr-round l			[iverage,	etc.) and Occupie	d housin			iex ()				
Blocks								Units	s in –			Owner					Renter			per	r more sons room	******	· · · · · · · · · · · · · · · · · · ·	
Within Census Tracts	Tatal popu- lo- tion	Ne- gro	In group quar- ters	Un- der 18 years	62 years and over	Total	Lack- ing some or all plumb- ing facili- ties	One- unit struc- tures	Struc- tures of 10 or more units	Totol	Lock- ing some or all plumb- ing facili- ties	Aver- age num- ber of rooms	Aver- age value (dol- lars)	Per- cent Negro	Total	Lack- ing some or all plumb- ing facili- ties	Aver- oge num- ber of rooms	Aver- oge con- tract rent (dol- lars)	Per- cent Negro	Total	With all plumb- ing facili- ties	One- person house- holds	With female head of family	With raom- ers, board- ers, or lodg- ers
216 217 218 221 221 301 302 303 # 304	11 133 22 77 20 442 27 21 20 22	100 100 100 100 100 91 		18 55 36 53 15 41 26 14 40 46	9 1 	4 27 4 15 8 113 14 10 7 8	- - - - - - - - - - - -	27 13 7 96 9 7 2	-	25 5 6 66 7 1 1	2	5.6 5.4 4.8 5.1 6.3	12800 8200 7000 10700 10800	i00 100 100 83 - -	2 10 2 42 6 8 6 6	 4 14 - -	4.5 4.2 3.2 4.6 4.3 3.8	48 50 58 49 42 47	100 91 13	8 29 2 1 2	 8 22 2 2 1 2	2 3 12 6 2 1	 5 13 2 1 2 2	
305 306 309# 310 311 312 313 314 315	14 226 7 47 18 27 81 13 36 10	36 32 - - - - - -		36 30 47 39 26 36 54 44 40	36 14 43 2 7 3 - 11 -	5 76 4 13 5 9 29 3 13 3	4 - 2 	5 70 13 5 8 15 		3 54 8 2 5 8 5	3 - 1	5.9 5.1 4.8 4.5 4.0	13900 10000 11500	20 - - - - - - - - - - - -	2 19 5 3 4 19 7	····	4.3 4.6 3.4 4.7	52 63 82 	42 - - - - - - - - - - -	1 8 2 1 5 	1 7 1 5 3	1 13 1 3 	8 2 2 4 	- 4 - 1
316 317 318 # 321 322 323 324 326 327 328 #	57 84 44 303 27 194 15 36 57 61	98 100 100 85 15 7 -		35 58 39 48 41 33 31 19 36	9 2 5 4 - 8 33 19 11 5	17 18 11 80 8 64 6 13 18 17	6 2 7 1 4 - 1	16 3 8 39 8 60 6 8 13 17		7 1 23 5 50 6 10 16	2 3	4.7 5.3 5.3 6.0 5.5 7.5 6.3 6.0 5.1	7200 8300 12000 17400 15100 16800 15000 15200	100 57 20 4 - -	10 16 5 54 3 12 7 8 1	6 2 5 1 - -	3.8 3.8 3.7 4.7 4.4 4.9	42 57 53 60 55 - 52 66 	90 100 100 85 8 - - -	4 12 29 - 4 - 1 2	3 11 2 27 - 3 - 1 1 2	3 9 4 2 1	3 7 1 17 3 1 1 -	- - - - -
328 # 329	112 61 4902	1) - 3	5	32 41 37	10 5	36 14 1557	2 - 170	32 14 1365		26 13 906	1 - 56	5.0 5.5 5.4	14700 13300 12800	4 - 3	10 1 622	1 106	5.1 4.3	65 54	10 - 3	3 2 167	2 2 137	4 229	3 1 132	- - 23
102 103 105 106 107 108 109 110	12 5 8 9 48 63 20 3 38		-	17 25 44 42 30 30 30	17 80 22 21 21 35 	6 3 4 2 12 21 6 1 15	1 2 3 - 	4 10 18 6 		4 5 11 4 	2	6.4 5.6 5.7	20500 6900		2 7 10 2 	···· ··· 2 1 ····	5.7 4.5	55 44		···· ···· ···· ···· ···· ···· ···· ····	···· ···· 2 3 2 ····	2 1 4 2 	···· ···· 3 2 1 ····	
112 113 114 116 117 118 120 121 121	11 16 5 3 43 44 70 18 23 5			9 44 35 39 30 33 22	9 19 40 7 24 6 17 20	4 3 1 17 11 25 6 8 2		5 13 8 22 6 8		5 8 5 12 6 5		4.5 4.6 4.6 4.7	23500 6200 11800 8300 12700 20000		···· 9 6 13 3	···· - - - 3 	3.6 4.0 4.1	 46 52 50 		···· 2 3 3 1 -		3	 	
124 201 203 204 205 206 # 207 208	35 35 34 1 24 19 31 78 28 30	6 		29 29 38 46 37 32 30 43 23	11 14 3 21 10 4 4 23	15 12 10 1 6 11 25 9 11	- - - - - - -	14 12 9 6 6 17 9 11		5 7 6 3 6 5 14 7 5	2 - - - - - - -	6.2 5.6 4.8 4.8 5.0 4.9	15300 10600 9200 9800 12300 14300 6800	14	10 5 4 6 11 2 6		4.2 6.2 4.2 3.9 5.3	63 51 81 83 		- - - - - - - - - - - - - - - - - - -	- - 1 - 1 2 1 -	6 3 1 1 1 2 2	1 1 2 3 1	
210 211 213 214 215 216 217 218 219	40 46 23 20 45 39 58 15 49 38			28 24 13 20 40 21 35 33 39 32	23 24 30 20 7 8 16 40 8 5	15 19 15 16 19 19 12	3 4 - 1 3 5 3 1	11 19 8 7 15 16 18 19 9		6 7 8 4 10 11 9 2 5 5	1 	4.7 , 4.4	7500 7600 9700 9800 11300 8700 5200 10000		9 12 	33	4.3 4.5 - 4.8 4.4 4.5 3.6 4.1 3.6	42 41 - 63 46 35 47 56		2 1 1 1 1 2 3	1 - - 1 - 1 - 1 - 2 3	6 5 1 2 3 1 4 6 }	1 - - 3 1 3 1 4 1	
220	25 44 34 86 53 22 42 5 10 27			52 32 36 53 41 20 60 44	8 7 15 8 8 18 12 - 4	7 16 14 31 12 8 14 2 2 10	- 2 1 7 2 3 2 2	7 16 8 10 12 7 13		4 9 7 1 4 9 7	2 1 1 1 	 4.7 	7000 12300 8400		2 6 9 23 11 3 4 2	5 11 	4.2 3.7 3.5 4.5	58 43 58 27 		2 1 5 1 2 2	2 1 4 - 1 2 2	2 2 3 2 1 1 1 2	1 3 2 2 2 3 2	- - - - - 1
309 310 311 313 313 314	2 59 27 31 12 30			32 41 26 42 40	9 4 - -	1 19 7 10 4 8		12 6 9	· · · · - - - · · ·	15 5 9 		6.4	11400 18300 10100 8800		4 2 1 3	•••• ••• •••	 	· · · · · · · · · ·	-	- - 1	1 1 - 		2 3 	···· 1

[Data exclude vacant seasonal and vacant migratory housing units. For minimum base for derived figures (percent, average, etc.) and meaning of symbols, see text]

			int of tot					ousing u					igures (p	ercent,		etc.) and Occupie	d housin							
Blocks								Units	in —			Owner					Renter			per	ir more sons room			
Within Census Tracts	Total popu- la- tion	Ne- gro	in group quor- ters	Un- der 18 years	62 years and over	Total	Lock- ing some or all plumb- ing facili- ties	One- unit struc- tures	Struc- tures of 10 or more units	Totol	Lack- ing some or all plumb- ing facili- ties	Aver- age num- ber af rooms	Aver- age value (dol- lars)	Per- cent Negro	Total	Lack- ing some or all plumb- ing facili- ties	Aver- age num- ber of rooms	Aver- age con- tract rent (dol- lars)	Per- cent Negro	Total	With all plumb- ing facili- ties	One- person house- holds	With female head of family	With room- ers, board- ers, or iodg- ers
315 316 317 318 319 320 401# 403 404	43 38 188 43 53 53 71 16 32 145			40 42 35 26 28 44 13 34 37	7 11 6 5 - 9 7 50 9 8	13 11 59 14 19 17 19 7 10 42	4	11 52 14 19 17 19 7 10 39		10 7 33 8 15 16 14 5 10 19	2 6 1 1 1 1	3.6 4.4 4.7 4.4 4.7 4.7 4.7 4.7 5.0 5.5	6700 7600 9100 8800 8000 10000 9100 5600 11500 16000		3 4 25 6 4 1 5 2 23	6 	4.3 4.0 4.2 3.9	58 52 65 36		4 5 9 2 1 - 4 - 8	3 5 7 2 1 - 4 - 8	3 2 10 1 - 1 1 1 3	1 3 1 1 2 2 2	
405 406 407 408 409# 410 411 413 414 415	129 11 37 28 44 9 27 17 6 24	16		40 9 43 25 48 22 33 29 83 17	11 9 3 4 7 15 6 - 25	39 4 8 9 12 3 9 8 1 1	2 1 1 	37 9 12 8 8 8		6 1 1 2 6 3		5.8	14200 12500 		32 7 8 10 7 2 7	2	4.2 4.4 4.5 3.4 5.0	39 29 31 25 31	- 14	8 1 5 2 1 	7	4 1 2	4	
416 502 503 505 505 506 507 508 508 509	63 9 19 114 39 45 35 29 37 37	3		35 33 42 37 13 38 14 10 32 11	18 44 16 5 33 27 11 21 8 22 19	23 4 8 34 19 15 15 14 13 17	1	22 6 21 14 15 15 12 11 17 16		19 5 15 10 10 14 10 8 15	1 - - 1 -	7.2 6.9 6.5 7.4 7.3 4.6 6.1	23300 18500 15400 21400 30400 22600 7100 15300	5 7 7	2 1 18 5 1 3 5 2 6	···· 4 ··· 1 ···	4.4 4.8 6.8 3.6 	73 96 92 50		1	1 4	3 1 2 4 2 2 4 3 6 3	2 1 2 1 3 1 - 4	
510 511 512 516 # 901 902 903 904 #	53 24 4 10 385 82 215 7 183 149 162	- 4 96 11 - 8	67 	21 21 73 57 29 43 35 37 33	17 17 4 6 16 29 8 10 7	18 9 1 3 56 19 75 2 59 48 59	2 10 14 14 3 3	8 33 19 73 57 40 55		6 9 7 53 53 38 44	- - - 2 8 4 1 2	6.3 5.9 4.7 5.4 5.3	7400 7900 9200 12600 13000	- 56 100 8 - 11	3 45 12 20 5 9	 9 12 6 2 2	5.2 4.0 4.7 4.8 5.1 4.8	52 25 49 68	- 2 100 15 - 11	3 8 3 5 2	- 2 2 2 2 2 2 4 2	20 5 6 6 8	2 3 2 6 2 4 3	- 2 - 1 1
905 907 908 909 910 911 912 914	42 46 57 26 33 105 237			33 36 30 44 35 42 32 37	19 13 4 9 20 8	12 14 15 8 7 38 79	1 2 4 	11 14 12 8 7 35 56		9 10 11 8 7 27 43	1 2 - 2 - 2 - 2 - 2 - 2 - 2 - 2 - 2 - 2	6.0 6.1 4.5 5.9 6.9 4.9 5.5	11400 18600 6200 20600 30000 9000 20900		3 3 - 10 36			57 74		2 1 5 - 4 10	1 4 - 3 7	1 3 - 5 13	1	
610 101 102 103 104 106 106 107 108	4369 137 25 30 62 242 165 33 61 63	2	3 	33 34 36 27 32 36 7 49 38 33	11 4 8 -2 5 67 - 2	1359 42 7 10 19 79 21 8 17 23	100 1 - - 1 - 3	1187 36 7 10 19 54 20 8 17 23	2	876 36 4 9 19 51 19 8 16 20	50 1 	5.4 5.6 5.7 5.3 5.3 5.9 6.3 5.2 5.2	15100 19500 21100 19800 20300 16800 20200 13800 11200		454 5 3 - 27 1 - 1 3	50 	4.5 4.0 	63 59 130	2	115	91 - - - - - - - - -	155 1 - 4 2 1 - 7	84 1 4 1 1	19
110 111 112 114 115 116 117 118 119 120	27 38 164 18 20 8 50 32 40 57			33 13 34 39 60 38 52 41 23 39	11 21 6 - - 2 13 5 -	9 17 54 5 4 12 10 13 17	2 4 3 	7 15 39 2 10 8 13 17		9 14 39 3 8 10 10	241	4.6 5.1 5.5 4.4 4.9 5.0	14800 10000 17300 11700 10100 12200	111111111	- 3 14 2 4 9 3 1	2 	- 4.7	66 60		1 2 - 2 2 1 1		245	1 2	
122 123 124 201 202 203 204 205 206 207	26 17 84 253 51 51 48 51 32 26		4	35 18 38 44 26 24 42 35 31 42	4 12 12 4 - 10 8 6 9	-9 7 25 66 14 17 13 14 11 7	1 1 5 3	9 7 23 66 14 17 13 14 11 7		8 7 20 33 12 16 13 14 9 6	2221	6.5 6.3 5.9	12500 31300 15300 21800 16600 15700 24300 25700 22200 23800		1 5 32 1 7 2	3	4.8 3.9	49	1 1 1 1 1 1 1 1 1	- 4 10 1 2 1 1		2311	1	1
208 209 210 211 212 213 214 216 217 218 301	17 47 199 105 95 8 20 18 54 54 84 17			29 30 39 32 25 45 28 33 21 47	12 - 7 - 7 - 4 - 13 - 11 - 2 - 19 	5 16 53 27 29 3 5 5 9 18 27 3	1	5 16 53 27 29 5 5 16 27		5 51 26 24 4 3 13 20		5.2 5.3 5.7 5.2 6.0 5.2 5.2	22300 19200 20000 15700 17100 13000 8800 		1215		4.6			34			1 3 1 1 1 1 1 2	

BLOCK STATISTICS

[Data exclude vacant seasonal and vacant migratory housing units. For minimum base for derived figures (percent, average, etc.) and meaning of symbols, see text]

	<u> </u>		ent of to			1	ir-round t									Occupie	d housin							
Blocks								Units	in –			Owner					Renter			per	r more sons room			
Within Census Tracts	Tatal popu- la- tion	Ne- gro	ln graup quar- ters	Un- der 18 yeors	62 years and over	Total	Lack- ing some or all plumb- ing facili- ties	One- unit struc- tures	Struc- tures of 10 or more units	Total	Lack- ing some or all plumb- ing facili- ties	Aver- age num- ber of rooms	Aver- age volue (dol- lars)	Per- cent Negro	Total	Lack- ing some or all plumb- ing facili- ties	Aver- age num- ber of rooms	Aver- age con- troct rent (dol- lars)	Per- cent Negro	Total	With all plumb- ing focili- ties	One- person house- holds	With female head of family	With room- ers, board- ers, or lodg- ers
302 303 304 306 309 + 310 312	17 40 84 27 39 28 63 71 28 30	21		24 28 33 36 57 43 32 21 27	24 8 19 3 8 17 25 3	7 14 29 9 11 6 20 25 10 12	- 1 2 - 1 - 2 4 1 -	7 14 29 9 11 6 11 24 10 10		6 13 20 9 10 5 4 19 5 5		4.7 4.6 4.8 5.3 5.1 5.0 5.6 5.8 4.6	10400 10100 13000 17700 18900 12800 9400 7800	- 20 - - 16 - -	1 9 1 15 5 5 5 5		4.8 	59 		1 1 2 - 3 5 2 1 -	112 13521 1	1 2 5 1 - 3 5 1 2	 - - ! 2] 2] 3	- - - - - 1 1
313 314 315 316 318 # 319 320 321	3 13 8 12 67 21 69 17 29 47			23 25 50 48 26 29 21 26	31 13 5 10 6 35 28	1 5 3 15 7 26 6 10 18	 1 4 - 1 2 3 -	 4 15 7 12 6 9	· · · · - · · ·	···· 5 1 4 9		5.2	···· 7700 ···· 15300		4 15 6 21 4 6 9	···· 4 - - 1	4.3 4.0 4.3 4.0 5.8	44 37 109 48 84		 6 2 - 2 -	· · · · · · · · · · · · · · · · · · ·	 2 6 1 2 4	···· ···· ···· ···· ···· ···· ···· ···· ···· ···· ···· ···· ···· ···· ····	···· ··· - 1 - -
404 406 408 # 409 410 412 # 413 414	24 29 84 35 53 16 48 52 89 54			21 31 27 46 28 13 25 42 34 35	25 10 21 9 25 50 29 8 19 9	10 13 29 11 21 10 19 15 34 16	- 1 - 1 - 1 - 2	10 11 27 7 10 4 15 15 31 15	-	5 7 15 3 6 6 9 4 20 4		6.6 6.0 5.0 6.8 6.0 6.2 5.4	18000 10400 8000 17300 12500 7700		5 14 15 4 10 11 12	- - - - - - - - - - - - - - - - - - -	6.6 6.2 5.6 4.8 4.1 4.0 5.5 4.7 4.9	93 63 63 69 53 47 52 43	-	- 1 3 1 1 2 4 1	- - - - - - - - - - - - - - - - - - -	3 4 2 6 6 5 3 1 1	2 2 1 2 2 1 2 2 3	1 - - - 1 1 -
415 416 417 418 419 420# 421 423 424	118 14 47 66 9 42 110 13 35 51	26		42 7 30 27 67 31 40 39 31 29	9 50 17 12 - 7 8 - 6 16	31 6 17 22 2 14 33 5 11 17	7 - 1 - 2 6 1 - 3	19 6 14 16 32 5 8 15		9 4 11 11 6 15 4 6 11	1 1 1 5 	5.6 5.1 5.0 4.8 5.5 5.2 4.8	8400 7000 8500 10200 5800 4900 6200		22 1 6 11 8 15 1 4 6	6 1 1 1 2	4.2 4.8 4.5 4.6 4.5 4.2	43 52 64 53 53	32 - - - - - - - - - - -	10 1 1 2 5 1 2 2	6 1 1 2 3 1 2 2	3 3 4 3 - 3	2 - 4 1	1 - 1 2 - - -
425 426 # 101 103 104 105 106 107 108 109 109	39 53 2382 127 110 33 68 108 76 36 36 33 66	2		36 21 30 36 24 27 33 21 17 39 29	23 17 9 5 9 6 9 7 16 28 9 11	15 24 782 41 37 10 22 31 30 14 10 24	4 2 43 - - - - 1	639 39 27 10 22 31 30 13 9 15		8 5 36 22 10 21 29 12 7 18	3	5.5 5.6 6.0 6.2 6.4 6.1 5.3 5.9	24300 19500 19000 25900 23800 22400 23900 19300 12900 12900 12000 11000	2 1 1 1 1 1 1 1	6 17 172 5 15 1 2 1 2 3 6	1 26 - 	4.3 4.2 4.3 4.0 4.3 3.2	57 44 67 82 - 50	2	2 1 51 - - - 1 4	2 1 39 1 - - - 1 4	4 65 1 5 - 1 4 1 2)	3 - 50 2 3 1 1 - 1 - 1 3	
111 112 113 114 115 116# 901# 902#	193 46 45 51 3 170 104 51 185 41		3	39 41 38 35 37 41 29 22	5 13 11 6 2 2 2 14 20	56 13 13 18 18 58 31 14 67 16	4 1 1 3 2	32 13 13 15 50 26 14 62 14		24 10 13 14 40 28 14 54 10	2	5.1 5.5 6.3 5.6 5.5 5.4	1 4900 9500 1 4600 1 5400 1 7600 1 8100 1 9000 1 3100 8100	- - - - - - - - - - - - -	32 3 4 18 3 13 6	4 2 3 2	4.3 4.2 4.5 4.2	73 64 67 57		6222 223 3315	5 2 2 2 2 3 1 4 -	3 1 4 5 2 7 4	3 3 1 3 4 	1
903 904 905 906 912 913 914	247 131 2 32 48 59 95 222	- - - 9 24 1		33 31 25 35 31 35 36	4 7 16 6 19 6 11	83 48 1 12 16 20 27 69	1 2 2 1 4 11 5	51 42 11 16 20 21 41		57 39 11 17 21 58	1 1 2 8 2	5.3 5.2 5.5 5.5 5.3	14600 18100 16000 18100 20600 14000	- - - 29 2	25 6 3 4 3 6 10	1 3 3	4.0 4.3 3.5 4.0	61 53 56	- - - 33 -	6 2 1 2 4 6	6 1 - - 1 4	4 6 3 3 6	4 2 - - 4 2 4	

[Data exclude vocant seasonal and vacant migrotory housing units. For minimum base for derived figures (percent, average, etc.) and meaning af symbols, see text]

		Perce	ent of tot	al popul	ation	Year	round h	ousing u	nits							Occupi	ed housin	g units						
Blocks								Units	in			Owner					Renter			per	or more sons room			
Within Census Tracts	Total popu- la- tian	Ne- gro	in group quar- ters	Un- der 18 years	62 years and over	Total	Lack- ing some or all plumb- ing facili- ties	One- unit struc- tures	Struc- tures of 10 or more units	Total	Lack- ing some or all plumb- ing facili- ties	Aver- age num- ber of rooms	Aver- age value (dol- lars)	Per- cent Negro	Total	Lack- ing some or all plumb- ing facili- ties	Aver- age num- ber of rooms	Aver- age con- tract rent (dol- lars)	Per- cent Negro	Total	With all plumb- ing facili- ties	One- person house- holds	With femole head of fomily	With room- ers, board- ers, or lodg- ers
33.02 901 902 903 904 906	590 434 50 3 39 64			26 24 34 21 36	6 5 8 5 5	221 164 18 1 16 22	8 3 2 1 2	129 82 15 9 22		164 127 9 12 15	4 1 2 1	5.1 5.0 5.2 5.3 5.1	15000 14900 10900 17500 16500		51 36 7 3 5	32	4.2 4.1 3.9 5.6	89 85 57 151	2 3 	6 5 - 1	6 5 1	22 14 3 2	7 5 	1 - -

[Data exclude vacant seasonal and vacant migratory housing units. For minimum base for derived figures (percent, average, etc.) and meaning of symbols, see text]

			ent of to				r-round l									Occupie	d housin							
Blocks								Units	in			Owner	,				Renter			per	r moré sons room			
Within Census Tracts	Total popu- lo- tion	Ne- gra	In group quor- ters	Un- der 18 years	62 years and over	Total	Lack- ing some or all plumb- ing facili- ties	One- unit struc- tures	Struc- tures of 10 or more units	Total	Lack- ing some or all plumb- ing facili- ties	Aver- age num- ber of rooms	Aver- age volue (dol- lars)	Per- cent Negro	Total	Lack- ing some or all plumb- ing focili- ties	Aver- age num- ber of rooms	Aver- oge con- tract rent (dol- lars)	Per- cent Negro	Total	With all plumb- ing facili- ties	One- person house- holds	With female head of family	With room- ers, board- ers, or iodg- ers
124.02 905 906 908	130 8 14 108	-		38 50 21 39	7 3 7 7	39 2 5 32	1 1	39 5 32		37 5 30	1 1	7.2 8.0 7.1	37000 46000 35000		1 ī	···· ···	···· 	···· ···· ···	- - -	2 2	2 2	1 1	1 -	
135.01 101 102# 103 104 105 106 107 108 141	2813 63 53 144 96 41 16 105 23 12		100	32 29 25 22 28 32 25 43 52	11 13 9 17 12 15 25 8 - 8	935 22 18 60 32 13 6 29 6 -	105 - - - - - - 4 - -	854 22 18 56 31 13 6 28 6		668 21 13 40 23 10 6 23 6	36 1 2 - 1 1 -	5.2 5.3 5.4 4.7 5.4 5.0 5.5 5.4 6.2	14500 13600 10900 12500 12600 12800 8800 18200 24200	-	249 1 5 19 9 3 - 5 -	66 5 3 -	4.3 4.4 4.0 4.7 3.6	58 63 61 71 49 	 - - - - - - - -	64 1 3 1 - 6 -	47 - 1 2 - 1 - 4 - -	85 2 - 8 - 1 1	69 3 1 5 7 - 1 -	6
215 901 903 904 910 911 912 914	2 67 78 72 22 150 36 30 38 4			37 28 35 27 32 39 40 50	 3 12 6 9 9 - 10 - 	1 20 26 22 7 56 10 8 12 1	1 1 5 2 12 - - 1	18 25 21 6 56 10 8 12		14 22 14 2 36 9 8 9	- - - 3 - 1	5.6 5.3 5.1 5.0 5.7 5.6 5.7	18400 16400 18600 23300 20000 20100		6 4 8 16 1 -	····	4.3 4.9 4.5	62 50 47 		1 2 2 1 -		1 1 2 5		
915 916 917 918 920 921 922 922 924	141 49 199 28 253 66 52 4 82 100			28 25 32 18 27 26 17 37 40	16 12 13 32 13 8 15 4 10	51 21 66 10 89 24 21 1 30 33	8 1 7 10 6 1 3	51 19 62 8 86 20 15 30 29		36 14 51 8 72 15 14 5 16	1 4 7 3 - 	5.6 5.6 5.3 6.0 5.0 5.2 5.4 4.2 5.1	11800 12400 14000 16000 12100 9300 10600 8000		15 7 15 2 16 8 7 24 16	7 1 3 3 1 2	4.2 4.4 3.9 4.8 4.0 3.6 4.0 3.9	53 53 60 52 50 54 58	- - - - - - - - - - - - - - - - - - -	5 6 1 2 5	2 - 4 - 1 2 - 3 5	7 6 5 1 10 1 4 5	3 } 7 8 2 1	2
928	31 2 7 19 52 22 8 21 27 103	45 	-	23 14 47 33 18 25 24 37 47	10 29 - 14 32 - 7 2	9 1 3 5 16 9 2 6 8 25	2 4 - 5 -	7 16 9 8 25		7 13 7 5 1 23		4.6 5.0 5.6 5.4 	11400 18800 29700		2 1 2 2 1 6 2	···· ··· ··· ··· ··· ···	5.3	· · · · · · · · · · · · · · · ·		2 1 - 1 2 1		1 3 1	4 - - 1 2	• • • • • • • • • • • • • • • • • • • •
953 954 955 956 957 959 960 961 974	48 26 23 20 95 74 43 130 36			29 50 30 25 35 34 19 34 34 36	13 8 9 10 11 5 16 8 8	14 6 8 29 26 15 39 11	- - - - - - - - - - - - - - - - - - -	13 4 8 15 23 10 25 11		9 4 2 24 20 13 27 10		6.9 5.4 4.4 4.8 4.3 4.4 5.8	26000 10100 12400 9700 9300 19800		5 2 3 6 5 5 2 1 1 1		5.6 4.2 4.8 3.4 4.3	55 55 		1 - - 4 2 - - 8 -	1 2 - 4 - 8 -	4 -2 1 -2 1 4 2	12 - 335 -	
135.02 304 307 308 309 310 311 312 314 315	4723 6 4 36 29 9 72 30 22 37	13		38 50 17 33 31 30 50 38	8 	1397 2 1 12 10 3 21 7 5 9	111 5 6 2 - -	1306 12 10 21 7 5 9		1110 7 5 7 5 7 5 9	56 3 2 1 -		23000 6200 20700 17300 24300 25400	9	256 4 4 4 	43 - -	4.7 	64 - -	16 	115 3 1 1 	90 2 - 1 -	133 2) 2 - -	102 2 2 - -	15 - - 1 -
317 318 320 321 403 404 406 407	31 44 42 9 126 76 32 39 24 5			36 55 43 56 41 21 41 46 63	- 5 - 13 3 8 8 8 60	9 9 13 2 37 30 10 8 5 3	1	9 9 13 37 30 10 8 5		9 9 11 31 8 - -	1		23200 24700 24300 18000 10200 		2 2 21 9 8 4		- 3.8 5.4 4.4 4.9	76 37 28 26		- 3 1 1 4	- - 3 1 4 	2 1 6 1 	1 1 4 2 1	
408# 409 410 413 413 415 416 416	72 33 10 36 58 18 37 50 24 52			21 15 30 14 40 33 22 36 25 21	14 18 10 22 5 6 8 6 8 19	23 14 5 15 16 13 16 7 21	32	23 13 5 15 16 13 16 7 21		15 5 14 16 6 13 15 7 21	3	6.1 6.5 5.6 6.4 6.0	7400 16400 22000 27700 24400 31100 27700 19600		882	1	5.9 4.8 - - - -	39 60 - - - - -		2	2	2 3 1 2 3 1 1 1 6	3 3 1 - 2	
419 420 421 422	79 62 39 21	111		43 32 44 38	6 3 29	20 20 11 7	- - -	20 20 11 7	+ + + + + + + + + + + + + + + + + + + +	19 18 10 6		6.0 5.4 6.1 5.8	17400 18400 22600 17300		1 2 1 1	 	 	· · · · · · · · · ·	- - -	 - -	 - 			

and the second se

A CONTRACTOR OF A CONTRACT OF

[Data exclude vacant seasonal and vacant migratory housing units. For minimum base for derived figures (percent, overage, etc.) and meaning of symbols, see text]

	(Data ex		ocont sec ent of tot			it migroto Year-		ng units ousing ur		nimum t	ase for a	lerived fi	gures (p	ercent, d	overage, a		meaning ed housin		bols, see	text]				
								Units		· · ·		Owner					Renter			per	or more			
Blocks Within Census Tracts	Total popu- la- tion	Ne- gro	In group quar- ters	Un- der 18 years	62 years and over	Total	Lack- ing some or all plumb- ing facili- ties	One- unit struc- tures	Struc- tures of 10 or more units	Totol	Lack- ing some or all plumb- ing focili- ties	Aver- age num- ber of rooms	Aver- oge value (dol- lars)	Per- cent Negro	Total	Lack- ing some or all plumb- ing facili- ties	Aver- age num- ber of rooms	Aver- age con- tract rent (dol- iars)	Per- cent Negro	per Total	room With oll plumb- ing facili- ties	One- person house- holds	With female head of family	With room- ers, board- ers, or lodg- ers
423# 424# 425# 426 427 428 901 904 905 907	78 77 119 41 80 135 889 126 5 7	94 100 82 - - 4 94 -		39 38 52 37 30 33 44 45 60 43	13 12 10 15 2 4 9 -	20 21 28 14 27 47 239 29 1 2	1 9 - 1 2 4 6 	20 17 28 14 27 44 239 28 		14 11 13 14 20 38 223 25	 	5.7 4.8 5.0 7.0 6.7 6.4 7.5 5.7	10600 10600 10800 30600 27100 28300 38500 15100	79 100 62 - - 2 84 - - 2 84 -	6 10 14 5 6 14 4	8 1 1	4.0 3.8 4.6 5.4 5.0 5.8	61 58 51 	100 100 79 - - 21 - -	6 7 1 	5 7 4 - 1 - 4 7 	2 3 1 3 4 8 5	5 5 1 3 15 2	2 2 - 1 - 1 - -
908 913 917 918 # 920 921 922 923	245 16 9 159 53 14 6 42 176	87 - - - - - - - - - - - - - - - - - - -		44 38 67 30 29 33 33 43 41	6 13 - 13 29 - 5 7	59 6 3 47 17 5 2 2 10 51	9 	49 6 47 11 5 9 49	- - - - - - - - -	46 5 7 4 8 49	4 	5.5 7.0 6.5 5.6 6.0 6.0	13500 29300 23100 25700 22700	91 - 5 - - - - -	12 2 10 1 2 1	4	4.4	72	58 - - - - - - - - - - - - - - - - - - -	16 	12 - - - - - - - - - - - - - - - - - - -	5	4	3
924# 925 927 927 929 929 930 931 932 933	58 184 62 64 413 18 144 138 6 85	-		40 46 31 33 39 39 31 39	5 2 16 22 16 7 6	20 48 21 138 6 42 47 3 29	4 2 3 26 - 7 2 4	13 47 21 21 132 6 39 14		5 43 19 19 109 6 35 38 12	1 2 1 17 5 3	5.8 6.4 5.6 5.3 5.5 4.7 4.2 4.6	24500 8600 11900 12000 21500 8800 8400 8800		14 4 2 2 24 - 7 9	3 6 2 2 2	5.0 4.4 4.6 4.0 3.5	84 53 63 67 67		25 	2 5 1 1 5 - 2 3 7	4 1 16 1 4 6	1 2 13 1 2	
136.01 101 102 103 105# 106# 107 108 109	2497 46 108 407 39 67 91 106 30 36	-	27	23 22 39 38 26 31 32 35 30 28	8 4 7 6 - 10 3 8 3 6	610 17 33 119 14 25 33 35 10 12	2	602 17 33 119 13 25 33 35 10 12		473 9 23 91 12 19 28 27 9 12	21	5.5 5.1 4.6 5.2 4.8 5.3 5.1 5.1 5.4 5.7	14600 12200 10900 12400 13200 13400 13300 15100 16000 13800		126 B 10 25 5 5 8 1		5.1 4.6 4.8 4.6 4.6 4.4 4.6	96 96 92 84 107 84 101		20 1 2 8 - 3 -	20 1 2 8 - 3 - -	69 4 1 7 2 5 6 1 2	49 3 29 1 3 21 	7
110 111# 112 113 201 202 203 204 205 207 207 207	29 77 43 679 27 53 58 38 61 105		100	31 39 14 - 33 30 24 16 26 33	10 16 40 - 4 9 16 11 16	10 24 22 9 19 21 15 20 31		10 21 22 - 9 19 21 15 20 31		8 15 17 - 5 19 17 13 20 26		5.1 6.4 6.2 4.6 5.7 5.1 4.8 5.9 5.9	11300 15700 14600 15500 22600 13700 13800 19900 18200		2 8 3 - 4 - 4 2 - 4		5.1	89		1 - 1 2	1	1 3 6 - 1 3 2 1 1		
208 209 211# 211 212 213 214 215	10 60 31 24 40 64			30 28 32 29 18 31 36	17 80 20 16 17 40 17	43 7 22 11 9 19 21 9		43 7 22 11 8 19 18 9		36 5 13 9 4 15 15 6		6.1 5.4 5.7 6.1 5.5 6.5 7.0	13800 14100 12400 14300		6 1 9 2 4 4 6 3	- - - 	5.3 6.2 4.8	115 112 80				231255	4 	
136.02 101 102 103 104 105 106 107 108 113	351 142 66 43 49 46 25 50		· 	30 34 28 35 21 27 24 36 22 34	20	1686 106 49 26 17 17 15 9 19 26	19 1 1 	1598 100 47 26 17 17 15 8 18 25	28 	91 39 19 13 13 13 6 14 20	9 	5.6 5.1 5.5 5.4 5.3 5.1 5.0 5.2 5.4 5.0	14400 13500 10200 11100 12100 12100 12100 12600 13400	1 	472 15 10 7 4 2 3 5 6 8	10 	4.8 4.9 4.8 4.9 4.8 4.9 4.8 4.5 4.4	79 79 87 75 63 83 69	211111111	89 6 1 2 - - - -	87 6 1 2 - - - - - - -	24) 9 2 8 ! 3 2 2 3 2 3 2 3 2 5	633992 - 122 4	
114# 115 116 118 119 203 204 205#	12 29 40 126 64 49 40 29			35 37 30 31 33 38	8 7 22 10 13 6 10 10 10	9 28 14 36 23 16 12 10		46 5 9 28 13 34 22 16 12 10	-	41 5 8 19 6 22 6 6 5 6 5 17		5.0 6.0 5.6 5.3 5.0 5.8 4.5 6.3 5.4 5.2 5.6	8800 9500		- - - - - - - - - - - - - - - - - - -		4.7 4.6 4.9 4.4 4.6 4.6	- 81 64 83 66 67 78 67			1 1 3 2 3 3 2 5	122132		
207 208 210 211 212 214 215 216		5		26 34 21 33	11 13 16 18 67 8	45 26 11 25 12 16 14		26 11 25 12		25 24 11 23 11 13		5.6 6.0 7.1 6.6 5.6 5.0 5.3	14500 17300 21300 21100 14400 13900 15500		20 2 2 1 3 4 4		5.4	78		4 1 1 1	4 - - - - - - - - - - - - - - - - - - -	4 3 5 5 2 1	4 3 	

BLOCK STATISTICS

		T	ent of to			T	itory hou ir-round t			าเทเตบก	base for a	derived 1	igures (p	ercent, i	overage,		meaning d housin		bols, see	text]				
Blocks								Units	s in			Owner					Renter			per	r more sons room			
Within Census Tracts	Total popu- lo- tion	Ne- gro	in group quar- ters	Un- der 18 γears	62 years and over	Total	Lack- ing some or all plumb- ing facili- ties	One- unit struc- tures	Struc- tures of 10 or more units	Total	Lack- ing some or all plumb- ing facili- ties	Aver- age num- ber of rooms	Aver- age value (dol- lors)	Per- cent Negro	Total	Lack- ing some or all plumb- ing facili- ties	Aver- oge num- ber of rooms	Aver- age con- tract rent (dal- lars)	Per- cent Negro	Total	With all plumb- ing facili- ties	One- person hause- halds	With female head of family	With room- ers, board- ers, or lodg- ers
217 218 # 220 201 # 301 # 302 305 306	43 24 30 48 44 71 57 20 30 99	10		19 8 23 33 21 17 18 7 30	16 33 43 6 34 42 39 70 47 14	16 11 13 15 16 29 24 13 15 34		16 8 13 15 16 26 24 10 15 34	-	14 6 12 14 14 24 20 5 15 27		5.7 6.3 5.6 6.9 6.6 7.0 6.1 8.4 6.1 6.3	13400 13100 18200 19600 17500 17200 19800 16800 16000		2 5 1 2 5 4 7 - 7		5.0 5.8 3.9 5.1	68 103 78				2 - 5 3 3 5 4 5 2 8	- - - - - - - - - - - - - - - - - - -	- - - 3 2 - 1
307	76 27 35 73 28 52 41 39 34 71			26 11 14 15 4 37 29 21 29 20	18 33 49 27 25 21 29 23 24 23	30 10 13 49 13 17 16 13 11 27	- - - - - - - - - -	30 8 12 9 13 16 13 11 27	- 28 - - - - - -	23 8 8 7 10 15 9 7 19		6.3 7.9 7.3 7.8 7.4 6.2 6.7 6.7 6.0 5.9	16300 17000 21300 17300 17700 12600 14900 16800 14600 15000		7 2 5 37 5 7 1 4 4 8	- - - - - - - - - -	5.7 5.4 3.1 3.6 5.3 5.6	94 67 35 71 97		1 1 1 - 2 -	1 1 1 - 2 -	8 2 28 3 3 1 1 5	6 2 4 1 2 1 2 2 1	- 3 4 3 2 2 1 2 - 2
317 318 401 402 405 405 406 407 408 409	52 109 116 60 67 82 121 92 103 17			19 22 25 23 33 27 34 42 46 29	27 17 12 12 12 12 14 12 14 12 11 8 -	22 40 42 24 22 30 39 26 29 5		22 37 42 24 22 30 39 26 29 5		19 22 32 21 13 25 28 15 18 2	1 - - - - - -	5.4 5.2 5.3 4.9 5.2 5.4 5.1 5.6 5.4	10600 10900 11300 12200 13000 11600 13100 12300 10400	-	3 18 10 2 8 4 10 11 11 3	3	4.9 4.9 4.9 4.9 4.4 5.0 5.3	74 91 97 81 91 72		1	- - - 1 1 2 2 2	5 6 6 5 - 6 3 4 3 -	4 5 1 3 5 2 5 -	33
410 411 413 413 502 503 504 506	17 18 55 65 27 51 31 121 83 48	10		6 39 35 40 37 33 42 34 35 33	29 7 5 11 18 10 12 7 7	8 6 15 15 8 18 39 24 16		7 3 15 14 8 18 39 24 16		5 2 9 5 4 9 6 34 16 11		4.8 4.9 5.4 5.7 5.3 5.3 4.9 5.1	11800 7000 8700 10800 12500 12400 12600		3 4 6 10 4 9 2 5 8 5		5.5 5.0 5.0 4.6 5.0 5.0	68 64 79 84 94 120		- 1 3 5 1 1 1 - 1 -	- 3 5 1 1 - 1 -	2 1 2 2 4 1 2	1 3 - 4 2 2 3 1 -	2
507 508 509 510 511 512	102 309 43 47 9 110	21 8 - - -		43 36 49 32 29	6 11 9 15 11 12	27 95 9 15 4 37	2 	27 95 9 15 37		23 71 4 9 	2 - 1	5.6 5.2 4,4 5.2	13600 12500 9600 11400	22 9 - - - -	4 24 5 6 7		5.0 6.2 4.5 4.6	79 75 80 88	4 - - - -	3 11 3 1 2	3 11 3 1 2	3 9 1 1 5	2 9 - 4	
137 101 102 104 105 106 108 109	5417 72 102 9 42 38 70 67 65 42	4		27 18 40 44 17 24 31 34 32 29	18 24 14 11 24 16 7 5 9 12	2079 29 31 17 17 22 18 21 14	14 	1695 26 31 11 15 21 18 19 14	135 - - - - - - - - - - - - -	1434 17 17 6 5 19 17 15 12	8 - - - - - -	5.3 4.9 5.7 5.2	27100 11800 11300 13500 31100 27600 30500 25200	6 - - - - - - -	591 12 13 10 12 2 1 6 2	6 1 	4.3 4.7 5.4 4.6 3.8 5.8	96 72 104 76 85 	1	29 1 2 	27 1 1 2 - - 1	430 5 3 2 3 2 - 1 2	160 2 1 2 - 1 -	52 3 - - - - - - - - - -
110 111 113 113 115# 116 117 118 201	39 78 63 32 195 54 24 54 33 11	8		28 47 32 47 30 9 17 15 24 18	21 5 13 11 28 42 4 15 -	13 21 19 68 23 10 36 11 4		13 21 19 67 23 10 11 9		12 19 18 9 56 15 8 3 2		6.8 7.3 6.8 7.3 6.3 4.9 5.1	31400 29100 30100 32900 21300 9600 11800 	8 - - - - - - - - -	1 1 1 8 28 9		5.2 5.6 2.9 4.2	78 83 106 56				2 1 2 7 6 1 16 1	1 - - - - - - - - - - - - - - - - - - -	- - - 4 - - - - - - - - - - - - - - - -
202	46 21 62 92 80 42 73 38 186 52			15 29 21 14 23 19 30 32 34 35	39 14 29 24 11 12 11 8 10 19	20 7 23 55 40 18 25 13 62 17		20 7 23 13 12 18 25 13 62 17		17 5 12 9 10 15 24 10 55 16	- - -	7.9 7.8	9200 11200 13400 13100 21700 18700 18500 21300 39700 36200		3 2 11 42 27 3 1 3 7 -		5. 4.0 4.1 6.4	69 124 131 122 -				3 1 21 13 3 2 1 7 1 3	127511242	1 2 2 1 1 3
212 213 214 215 216 217 301 302 303 304 305 306 307	44 28 40 10 68 72 106 60 20 57 22 28 22			25 14 40 27 33 1 30 20 21 14 18 32	25 25 3 40 21 26 43 23 30 30 30 30 32 46 27	15 12 11 3 25 25 74 21 7 20 8 11 7	- - - - - - 1 -	13 12 11 25 24 5 21 7 20 8 11 7	1 1 1 1 1 1 1 1 1 1 1 1 1 1 1 1 1 1 1 1	13 11 11 22 21 5 20 7 20 8 11 6		8.0 7.4 8.1 7.9 8.0 6.8 7.6 8.3 8.2 8.5 8.5 8.6 6.7	38800 32800 45900 34100 22000 30900 55000 46400 51900 43300 31300		2 1 		3.8	···· ···· 97 ···· - - -				321 6447 127 1	- - 2 4 6 2 1 - 1	- - - - - - - - - - - - - - - - - - -

[Data exclude vacant seasonal and vacant migratory housing units. For minimum base for derived figures (percent, average, etc.) and meaning of symbols, see text]

			ent of to		· · · · · · · · · · · · · · · · · · ·			iousing units			base for	derived f	igures (p	bercent,	overage,	etc.) and Occupi	meaning ed housi		ibols, se	e text]	<u></u>)
Blocks								Units	in			Owner					Renter			per	or more rsons room			
Within Census Tracts	Total papu- la- tion	Ne- gro	In group quar- ters	Un- der 18 years	62 years and over	Total	Lack- ing some or all plumb- ing facili- ties	One- unit struc- tures	Struc- tures of 10 or more units	Total	Lack- ing some or all plumb- ing facili- ties	Aver- age num- ber of rooms	Aver- oge volue (dol- lors)	Per- cent Negro	Total	Lock- ing some or all plumb- ing facili- ties	Aver- age num- ber of rooms	Aver- age con- fract rent (dol- lars)	Per- cent Negro	Total	With all plumb- ing facili- ties	One- person house- holds	With female head of family	With room- ers, board- ers, or lodg- ers
308 309 313 314 315 316 401 402 403	73 58 30 23 52 43 11 40 49 91			33 19 37 29 28 27 20 35 18	19 29 10 17 23 26 	26 32 8 19 17 3 15 18 42		24 9 8 19 16 15 18 34		20 5 8 7 18 16 15 14 36		7.8 8.3 6.7 7.1 7.3 7.0 6.9	25700 25200 18800 20200 37500 22000 21800		5 25 1 1 1 4 6		8.0 3.3 3.8	89 				6 17 2 3 5 1 3 15		4 - - 1 2 -
404 405 407 407 410 411 412 413 414	44 26 23 38 99 15 34 90 45 43			21 26 29 35 7 24 27 31 30	14 54 22 18 21 67 24 17 22 12	21 23 10 14 31 7 13 30 13 12	1	11 7 11 31 7 13 30 13 12	22 - - - - - - - - - - - - - -	10 5 11 29 7 12 28 11 10		8.6 7.5 7.6 7.3 8.3 7.7 7.4	16600 19300 20100 29100 50700 44200 26200 16900 17600		8 22 5 2 2 - 1 2 2 2 2 2 2 2		3.3 2.5 4.8	87 83 67			1	4 18 5 2 6 - 3 2 1	4 2 3 1 3 2	
415 # 416 501 503 503 505 505 506	45 61 13 59 24 23 59 38 42 22			16 18 23 44 17 13 24 37 31 32	24 15 15 25 35 34 13 19 14	18 29 19 15 11 24 12 15 9	- - 1 - - - 1 - -	12 7 4 5 7 4 16 12 15 9		7 4 2 1 4 1] 9 11 6		6.1 5.3 5.5	13200 12600 15900 12400 12300		11 24 16 7 11 22 3 2 3		4.4 3.9 4.3 3.9 4.1 4.6	59 115 55 56 80 63		- 2 1 2 - 1 1 1 1	- 2 1 2 - - 1 1 1 -	6 11 3 7 2 5 4 1 1 1	25 - 2 - 2 2 3 3 4	
508	65 34 89 35 84 63 52 87 102 108			31 27 25 34 17 14 37 28 28 32	15 29 20 16 13 17 10 15 13	27 16 33 11 33 40 18 34 33 37	1 - - - - - - - - - - -	26 16 33 7 13 34 33 37		18 9 32 1 32 6 13 31 32 33		6.1 5.7 6.1 5.5 6.8 6.3 7.2 6.5	10300 12400 19400 17700 17000 13600 19700 27700 23600		8 5 10 12 5 2 1 2	1 	4.6 6.0 4.7 2.5 2.4	74 80 93 97 103				8 3 8 1 6 23 8 5 2 4	5 -2 1 2 1 1 1 3 1	
603 604 605 606 607 608 610 611 612	71 13 44 113 57 35 58 188 9 12			20 23 30 21 39 17 28 34 42	24 54 16 20 9 23 16 17 56 -	31 6 18 49 17 18 21 60 5 3	- - - - - - - - - - - - - - - - - - -	23 6 18 45 17 18 21 60 5		23 6 17 40 16 16 17 56 4		6.8 6.4 6.4 6.4 6.4 7.1	25800 29200 27000 27500 22400 21600 35500 36400		7 1 7 1 - 4 3 1	- 	4.9 	89 	1 1 1 1 1 1 1 1 1 1 1 1 1 1 1 1 1 1 1 1			7 2 8 2 4 2 5 2	2 1 3 7 4 1 1	1 - - 1 2 - -
613 614 615 616 617 618 621 622 623 624 625	9 31 39 43 37 77 12 46 20 20 92	3 - 5 - 5 - 5 -		56 39 31 37 22 25 8 22 15 40 35	- 12 22 22 50 26 35 15 7	2 8 12 13 14 27 6 17 9 7 29	- - - - - - - - - - - - - -	8 12 13 12 25 6 17 7 29		8 12 13 10 23 6 17 8 5 20		7.8 8.2 9.5 7.9 9.7 6.9 9.1 8.2	48100 41700 49700 49300 39200 52100 28600 60000 43000 26000		- - 4 4 - 1 1 7		5.9	···· ··· ··· 145					1 - 1 3 1	
138 101# 102 103 104 105 106 107 108 109	5619 50 163 71 100 79 85 83 60 297	79 16 32 94 80 98 93 98 95 91		35 22 31 38 49 39 48 40 38 40	13 22 15 6 1 1 5 4 3 7	1739 17 53 18 20 20 19 20 16 74	68 	1319 17 49 18 20 20 19 20 16 74	62 - - - - - - - - -	850 9 43 15 15 17 15 14 66		5.6 5.9 5.8 5.5 5.8 5.5 5.8 5.1 5.7 5.3	13100 14700 16200 15100 16300 14300 14300 14400 14600 18300 13600	71 22 30 89 67 94 94 100 100 89	871 8 10 5 3 2 5 2 8	58	4.2 5.6 5.1 5.8 5.2 5.4	63 79 79 82	76 20 100 80 63	253 1 2 5 6 4 2 14	235 1 2 5 6 4 2 14	322 6 1 2 1 1 8	330 4 6 1 3 3 2 12	80
201	234 62 70 97 36 26 65 42 76 13	98 97 94 96 94 89 95 100 100		39 39 37 36 11 15 46 21 38 31	7 8 4 5 17 12 8 19 4 8	59 19 17 25 15 10 17 17 21 5	6	53 19 17 25 10 6 15 15 11 3	-	30 16 13 24 6 3 8 9 4 1	1 - - - - - -	4.8 5.2 5.3 6.0 4.9 4.4	13700 13200 11000 14200 12300 10000 11900	100 94 100 96 100 88 100 	29 3 4 1 8 7 9 8 17 4 26	5 - - 1 2 5	4.1 3.9 3.7 4.1 3.8 3.6 	61 58 63 68 56 59 59 45	97 88 86 100 100 100	19 3 4 3 1 5 1 7 1 8	14 3 4 3 - 1 5 1 5 1 5 1 7	5 1453 - 1 7	9 1 4 -2 -1 4 5 2 7	2 - 1 - 2 3 1 1
211 212 220 301 302 303 304 305	103 9 24 76 49 75 33 19	100 100 86 100 100 100		45 44 38 22 55 28 12 26	12 22 4 20 16 16 30 32	30 2 7 25 14 23 10 6	6 3 6 2 2	14 7 23 11 16 10 6		4 5 5 6 1 3	- - 2 1	4.8	12800 8300 12800 9100		26 2 20 9 17 9 3	2 1 5 2	3.5 3.9 4.7 4.1 4.8	40 59 57 54 54	100 100 67 100	4 4 3 2	2	- - -	1 7 4 7 1 3	- - 4 2 2

BLOCK STATISTICS

Statistics & Martin

(Data exclude vacant seasonal and vacant migratory housing units. For minimum base for derived figures (percent, average, etc.) and meaning of symbols, see text]

	(Doto e)		ent of to			1	r-round f				base for a						d housing			·····				
							 	Units	in-			Owner					Renter			per	r more sons room			
Blocks Within Census Tracts	Total popu- Jo- tian	Ne- gro	In group quar- ters	Un- der i8 γeors	62 years and over	Total	Lack- ing same or all plumb- ing facili- ties	One- unit struc- tures	Struc- tures of 10 or more units	Total	Lock- ing some or all plumb- ing facili- ties	Aver- oge num- ber of rooms	Aver- age value (dol- lars)	Per- cent Negro	Total	Lack- ing some or all plumb- ing facili- ties	Aver- oge num- ber of rooms	Aver- age con- tract rent (doi- lors)	Per- cent Negro	Total	With all plumb- ing facili- ties	One- person house- holds	With female heod of family	With room- ers, board- ers, or lodg- ers
306 307 308 313 401 402 403 404 405	48 59 559 14 140 56 80 90 66 58	100 98 100 100 100 100 100 97 97		17 24 47 21 59 32 45 34 35 36	23 19 15 7 4 18 6 2 11	20 19 194 31 22 22 31 18 17	1 1 2 1 7 1 	14 15 29 11 9 31 18 17	1	8 10 - 3 2 26 16 14		7.9 6.0 - - 5.0 5.0 5.0	12300 8100 	100 100 - 100 94 93	12 9 191 30 19 19 4 1 2	1 2 7 1 	4.3 4.9 3.8 4.6 3.8 3.9 	60 65 49 56 54 75 	100 100 98 100 100 100	2 39 11 3 8 3 2	2 1 39 10 3 7 3 3 2	5 5 62 6 2 7 1 2	3 4 81 7 2 2 1 3	4 1 1 3 ~
406 407 410 501 501 503 504 505	84 93 19 123 53 409 75 60 169 90	100 73 100 97 38 93 64 28 94 90		38 33 21 33 28 36 35 28 45 29	13 15 32 5 23 15 17 23 4 28	26 27 8 34 17 124 26 20 38 32	1 1 10 1 1	26 27 8 31 17 110 26 19 37 31		17 22 7 19 12 56 19 14 33 17	1	5.1 5.2 5.4 6.1 6.2 5.4 5.3 6.9 5.5 5.6	12100 13000 14200 14200 12800 12500 12300 15200 13900 13800	100 59 100 90 25 95 47 21 88 94	9 4 	- 1	4.3 4.7 6.2 4.4 5.0 6.2 4.4 5.4	78 65 102 64 81 85 79 70	100 100 20 94 57 17 100 93 93	2 4 5 17 17 1 8 2	2 4 - 5 1 16 1 1 8 1	8 3 -2 28 3 4 28 6	5 1 3 1 20 3 - 6 7	2
506	67 52 45 34 43 29 15 8 115 65	96 94 87 88 93 100 87 100 82 85		42 46 13 18 26 38 50 29 42	8 10 31 29 23 3 40 - 25 11	17 14 14 17 8 9 2 32 15	- - - - - -	17 13 14 11 10 6 9 30 13		6 5 11 6 3 5 20 7		5.0 4.4 5.8 7.3 5.4 5.9	11800 14000 11700 9800 11400 10500	83 100 91 83 100 75 71	11 9 3 8 14 5 4 8 7	2 2 2	4.4 5.0 4.4 3.6 3.8 4.8 4.9 4.7	68 84 50 55 62 61 68	89 88 100 100 67 75 57	4 - - 2 1 3 2	4 - - 2 - 2 - 2 - 2 - 2	1 3 4 2 5 4 1	2 3 4 1 2 - 1 5 1	1 2 2 - - - 8
517	70 13 57 9 64 166 34 63 39 56	44 54 13 3 -	9	36 15 25 44 20 8 18 21 18 32	20 15 19 30 39 12 16 23 11	17 3 19 25 95 12 25 17 23	1 	16 18 25 35 5 18 15 12	- 	10 10 20 26 2 17 7 11		6.4 6.5 5.8 6.4 5.9 6.0 6.2 5.3	9000 11400 12500 16000 11300 13900	10 10 5 4 -	9 5 67 10 8 9 11		5.1 4.8 2.7 4.4 4.8 4.4 3.7	74 75 83 85 64 62	3, 11211	1 2 2 2 1 -	2 1 2 2 2 1 -	 3 4 52 2 4 4 8 8	- 1 14 3 4 2 3	5
612 613	30 28 75	43 1		20 11 28	27 14 5	11 10 29	- - 1	11 10 18	- - -	6 10	-	5.3 6.0 5.2	12300 9600	50	4 19	 i	 3.8	· · · 71		3	3	1	3	-
139 101 102 104 105# 106 107 108 109 109 101 102 103 104 105# 107 108 109 110 201 203 204 205 206 207 208 209 210 301 302 303 304 305 306 307 308 309 309 3010 302 303 304 305 307 308 309 301 401 402 403 404 405 406 <t< th=""><td>5481 41 12 111 90 95 197 4 49 89 89 1081 148 47 23 64 200 116 64 47 23 33 45 59 23 33 45 55 55 55 55 55 55 55 55 55 55 55 55</td><td>75 95 100 100 100 100 100 100 100 100 100 10</td><td>1 24 23 </td><td>40 44 42 32 39 44 38 39 36 6 22 00 46 38 30 0 21 42 27 23 34 42 27 23 34 42 24 0 17 1 36 6 16 11 22 40 24 24 24 24 24 24 24 24 24 24 24 24 24</td><td>11 - 17 7 9 17 6 12 23 14 19 4 4 25 13 14 19 4 4 25 15 22 21 17 15 22 17 15 15 22 17 15 15 22 17 17 15 15 22 17 17 15 15 15 15 15 15 15 15 15 15</td><td>1627 6 33 27 359 31 231 42 16 9 9 29 51 33 205 11 11 11 19 9 21 11 11 11 11 19 8 9 17 14 21 17 14 21 17 14 22 17 33 23 1 23 1 23 1 23 1 23 1 23 1</td><td>72</td><td>1040 6 15 312 20 120 31 10 31 20 11 10 31 14 333 20 5 11 11 19 9 21 14 14 12 12 11 14 20 20 12 12 12 11 11 11 12 20 12 12 20 12 20 12 20 12 20 20 12 20 20 20 20 20 20 20 20 20 20 20 20 20</td><td>143</td><td>413 2 7 8 17 6 11 20 7 7 2 3 7 12 3 7 12 5 6 7 12 6 6 7 18 8 10 8 7 6 6 8 8 6 8 8 10 8 10 6 8 7 6 6 8 8 10 8 10 8 10 10 8 10 8 10 10 8 10 10 10 10 10 10 10 10 10 10</td><td>15</td><td>5.4 5.5 5.5 5.5 5.5 5.4 5.5 5.5 5.4 5.5 5.5</td><td>9700 7500 8800 10100 11700 113500 9100 113500 9100 10200 10200 10200 10200 9800 9800 9800 9800 9800 95</td><td>49 100 100 100 100 100 100 100 10</td><td>1156 4 5 17 15 46 0 202 34 9 7 26 21 7 8 1 3 5 4 4 7 2 3 4 8 6 7 1 1 4 4 4 7 2 2 4 4 4 4 4 4 4 4 4 4 4 4 4</td><td>53 :: 1 9 1 1 :: 9 1 1 :: 1 2 1 2 1 2 1 2 1 2 1 :: 1 ::</td><td>4.3 ,5 3.6 4.3 4.0 3.7 3.6 4.8 4.0 3.7 3.6 4.3 4.0 4.7 5.4 4.7 4.7 4.4 4.7 5.4 4.7 5.4 4.7 4.4 4.7 5.4 4.7 4.4 4.7 5.4 4.7 4.4 4.7 5.4 4.7 4.4 4.7 5.4 4.7 4.7 4.4 4.7 5.4 4.7 </td><td>64 49 49 74 61 66 72 61 66 66 66 66 67 67 73 73 73 73 73 73 73 73 73 73 73 73 73</td><td>73 100 100 100 100 100 100 100</td><td>322 2 2 2 322 2 32 2 32 2 32 3 32 3 3 3 3 3 3 3 3 3 3 3 3 3 3</td><td>305 2 4 5 93 10 5 5 3 1 1 2 2 1 2 2 1 2 2 2 2 2 7 7 19</td><td>7 2 3 3 10 4 2 3 2 - 1 2 - 1 1 2 - 8 8 2 1 1 2 1 3 3 3 4</td><td>313 1 7 8 4 6 4 68 10 7 1 5 9 5 1 1 2 2 1 2 2 1 2 2 1 2 7 3 4 1 1 5 1 8</td><td>76 - - - 2 2 7 7 7 4 4 2 2 - - - - - - - - - - - - - - - -</td></t<>	5481 41 12 111 90 95 197 4 49 89 89 1081 148 47 23 64 200 116 64 47 23 33 45 59 23 33 45 55 55 55 55 55 55 55 55 55 55 55 55	75 95 100 100 100 100 100 100 100 100 100 10	1 24 23 	40 44 42 32 39 44 38 39 36 6 22 00 46 38 30 0 21 42 27 23 34 42 27 23 34 42 24 0 17 1 36 6 16 11 22 40 24 24 24 24 24 24 24 24 24 24 24 24 24	11 - 17 7 9 17 6 12 23 14 19 4 4 25 13 14 19 4 4 25 15 22 21 17 15 22 17 15 15 22 17 15 15 22 17 17 15 15 22 17 17 15 15 15 15 15 15 15 15 15 15	1627 6 33 27 359 31 231 42 16 9 9 29 51 33 205 11 11 11 19 9 21 11 11 11 11 19 8 9 17 14 21 17 14 21 17 14 22 17 33 23 1 23 1 23 1 23 1 23 1 23 1	72	1040 6 15 312 20 120 31 10 31 20 11 10 31 14 333 20 5 11 11 19 9 21 14 14 12 12 11 14 20 20 12 12 12 11 11 11 12 20 12 12 20 12 20 12 20 12 20 20 12 20 20 20 20 20 20 20 20 20 20 20 20 20	143	413 2 7 8 17 6 11 20 7 7 2 3 7 12 3 7 12 5 6 7 12 6 6 7 18 8 10 8 7 6 6 8 8 6 8 8 10 8 10 6 8 7 6 6 8 8 10 8 10 8 10 10 8 10 8 10 10 8 10 10 10 10 10 10 10 10 10 10	15	5.4 5.5 5.5 5.5 5.5 5.4 5.5 5.5 5.4 5.5 5.5	9700 7500 8800 10100 11700 113500 9100 113500 9100 10200 10200 10200 10200 9800 9800 9800 9800 9800 95	49 100 100 100 100 100 100 100 10	1156 4 5 17 15 46 0 202 34 9 7 26 21 7 8 1 3 5 4 4 7 2 3 4 8 6 7 1 1 4 4 4 7 2 2 4 4 4 4 4 4 4 4 4 4 4 4 4	53 :: 1 9 1 1 :: 9 1 1 :: 1 2 1 2 1 2 1 2 1 2 1 :: 1 ::	4.3 ,5 3.6 4.3 4.0 3.7 3.6 4.8 4.0 3.7 3.6 4.3 4.0 4.7 5.4 4.7 4.7 4.4 4.7 5.4 4.7 5.4 4.7 4.4 4.7 5.4 4.7 4.4 4.7 5.4 4.7 4.4 4.7 5.4 4.7 4.4 4.7 5.4 4.7 4.7 4.4 4.7 5.4 4.7 	64 49 49 74 61 66 72 61 66 66 66 66 67 67 73 73 73 73 73 73 73 73 73 73 73 73 73	73 100 100 100 100 100 100 100	322 2 2 2 322 2 32 2 32 2 32 3 32 3 3 3 3 3 3 3 3 3 3 3 3 3 3	305 2 4 5 93 10 5 5 3 1 1 2 2 1 2 2 1 2 2 2 2 2 7 7 19	7 2 3 3 10 4 2 3 2 - 1 2 - 1 1 2 - 8 8 2 1 1 2 1 3 3 3 4	313 1 7 8 4 6 4 68 10 7 1 5 9 5 1 1 2 2 1 2 2 1 2 2 1 2 7 3 4 1 1 5 1 8	76 - - - 2 2 7 7 7 4 4 2 2 - - - - - - - - - - - - - - - -
408 409 410 411 507 503	57 43 64 57 42 98 31	95 95 94 91 69 60 19	-	35 26 40 24 43 39	11 19 5 11 14 6 10	15 14 18 15 13 24 9	- - - - 1	11 12 9 15 10 15 7		35 4 4 5 5 4	···· ···	4.8 4.6 6.2	9700	80 40 60	12 9 13 11 8 18 5		4.3 4.3 3.9 4.5 4.4 4.5 4.8	68 62 63 75 60 65 61	92 100 92 91 75 39 40	3 1 4 3 2 6	3 1 4 3 2 6 1	- 1 2 1 2 5	5 4 2 3 3 4	

N.C. - 12 HIGH POINT URBANIZED AREA

BLOCK STATISTICS

Data exclude vacant seasonal and vacant migratory housing units. For minimum base for derived figures (percent, average, etc.) and meaning of symbols, see text]

ſ	(Data ex									nimum t	ase for d	erived fi	gures (p	ercent, o	overagë,	etc.) and	meaning d housin		ools, see	e text]]
	1	Perce	ent of tot	al popule	ation	Year-	round ho														or more		<u> </u>	
Blocks Within Census Tracts	Total popu- la- tion	Ne- gro	In group quar- ters	Un- der 18 years	62 years and over	Total	Lack- ing some or all plumb- ing facili- ties	One- unit struc- tures	in – Struc- tures of 10 or more units	Total	Lack- ing some or all plumb- ing facili-	Owner Aver- oge num- ber of rooms	Aver- age value (dol- lors)	Per- cent Negro	Total	Lack- ing some or all plumb- ing focili-	Aver- oge num- ber of rooms	Aver- age con- tract rent (dol- lars)	Per- cent Negro		With oll plumb- ing faciti- ties	One- person house- holds	With female head of family	With room- ers, board- ers, or lodg- ers
504 505 506 508 605 606 607 608 608 607 701 702 704 706	40 121 87 115 172 23 152 152 84 38 63 84 38 63 26 12 24 19 28 6 13 69	13 42 36 31 11 57 99 9100 21 32 52 89 58 89 58 100 100 100 100 100 100 100	26	20 39 35 34 10 39 50 52 13 25 41 41 23 33 88 86 17 31	38 6 12 10 61 4 2 1 26 29 16 9 31 8 8 5 11 17 15 23	18 37 25 46 120 5 46 26 13 24 27 23 12 24 27 23 12 4 11 3 7 3 2 2 4		11 18 17 18 11 5 5 9 18 19 14 6 7 7	- 101 - 22 16 - - - - - - - - - - - - - - - - - -	8 8 5 2 1 1 - - 6 13 6 3 4 - - - 8 8 5 2 1 1 - - - 6 13 - - - - 8 8 5 2 1 1 - - - 8 5 2 1 - - - 8 5 2 1 - - - - - - - - - - - - - - - - - -		5.5 5.9 6.8 6.0 4.9 5.5 5.5	8300 8700 9200 9200 8500 9200 9300	- 40 31 - 100	10 28 19 39 118 44 255 7 11 20 17 7 7 7 7 7 9	- - - - - - - - - - - - - - - - - - -	4.6 4.7 4.0 2.9 4.1 4.2 4.7 4.3 4.2 4.7 4.3 4.9 4.2 3.9 4.2 3.9 4.2 5.0 6.0 4.7 4.7	67 56 69 54 40 74 76 60 61 57 64 45 55 69	30 37 31 100 29 65 77 86 100 100 29 9 100 100 29 9 100 100 29 9 100 100 29 9 100 100 29 9 100 100 29 9 100 100 29 9 100 100 29 9 100 100 29 9 100 100 29 9 100 100 29 9 100 100 29 9 100 100 29 9 100 100 29 9 100 100 29 9 100 100 29 9 100 100 100 29 9 100 100 100 29 9 100 100 100 100 100 100 100	-5 5 5 3 1 6 4 -2 2 4 	4653-64 12 24 1 : 1 : 1 : 2 2	5 8 3 1 9 1 2 3 3 9 4 7 7 1 1 4 2	3 3 3 7 5 1 3 10 4 2 7 1 5 4	1 2 2 3 3 - - - - 1 1 - 1 - - 2 4 2
709# 710 711 712#	49 22 49 85	100 100 100 100		25 32 31 41	16 23 18 6	14 8 15 26	1 1 1	14 8 14 17	-	5 3 8 -	"i	5.4 5.8 -	10300	100 100 -	5 6 24	1	4.4 4.3 3.8	67 73	100 100 100	1 3 7	1 2 7	- 2	3 1 4	22
140 101 107 109 110 111 112 113 202 203 204 205 206 207 208 209 209 210 211 213 213 213 213 214 215 301	3606 22 35 44 96 64 98 64 104 67 37 31 103 37 40 63 40 63 40 63 40 51 71 110	-	1 	27 23 31 25 26 20 27 11 15 22 20 27 11 31 29 15 20 22 28 8 8 25 30 20 20 20 21 21 21	15 27 23 18 9 30 16 14 18 27 16 23 20 48 14 13 12 14 16 14	1422 10 15 24 33 52 31 57 28 17 29 12 48 35 29 12 48 35 42 56 16 23 13 13 16 24 24 24 24 24 25 24 26 28 28 28 28 28 28 28 28 28 28	48 	39 12 19 11 11 12 8		13 5 2 7 7 7 16 26 26 11 15 7 7 10 5 5 12	1 	5.4 5.6 5.5 5.9 5.9 5.9 6.2 6.2	11800 12700	-	751 6 7 21 24 33 34 22 40 13 5 22 10 41 27 23 28 5 7 6 6 15 6 6 15 6 6 15 6 6 15 15 15 15 15 15 15 15 15 15	3) - 21 22 - 1 22 - 1 22 - 1 1 1 1 1 1 1 1 1 1 1 1 1 1 1 1 1 1 1	4.1 3.3 3.7 4.0 3.5 3.9 3.7 4.5 3.2 4.5 5.3 3.7 3.7 4.4 2 3.4 5.5 4.2 3.4 4.2 4.2 4.2 4.2	71 101 10 64 73 61 90 65 67 66 53 59 60 72 71 60 68 89 80 80 83 78 105 92 94			62	281 35 10 17 18 9 13 5 6 6 3 3 15 13 11 11 2 2 5 6 3	150 3 3 4 5 1 4 7 2 6 1 3 5 6 2 4 2 1 - 2 4 2 1 -	34
302 303 304 305 306 307 308 309 310 311 312 313 314 315 316 401	34 33 108 16 95 36 40 19			15 24 38 19 35 25 35 11	12 21 6 12 25 13 29 17 6 17 17 14 10 11	11 17 32 12 15 18 13 36 5 36 5 36 15 13 13 33	- 1 2 - 4 - - - - - - - - - - - - - - - - -	20 10 6 7 11 31 5 29 8		9 6 5 5 15 3 15 15 6 22		5.8 4.7 6.4 5.0 5.4 4.8	10000 9600 7900 8200 83000 80000 10400		- 7 - 23 - 13 - 10 - 10 - 10 - 7 - 7 - 7 - 7 - 17 - 17 - 11 - 11	2	5.0 4.3 4.7 4.2 4.1 5.9 4.4 4.5 4.5 4.5 3.2	72 67 61 57 56 54 57 69 49 50 		5	8 2 - - - - - - - - - - - - - - - - - -	4 3 9 -	46311	
402 403 405 406 406 408 408 410 411 412 413	10 56 56 64 64 12 12 54 64 12 54 54 15			60 43 38 44 38 27 21 21 30 24 33	- 14 13 16 11 1 27 50 16 14 16 14 16	14 24 4 23 11 14 18 5	···· 2 1	15 14 22 23 11 14 14 18 3 5				6.7 5.3 5.4 4.5 5.7 5.7 5.7	13500 13900 11600 10700 9100 10000				6.3 4.6 5.1	65 61 82 73	-		2 2 1 3 		1 2 1 2 2 2 4 2	
415 416 417 501 503 504 505 506 508 509 510	- 66 - 33 - 57 - 47 - 44 - 60 - 94 - 60 - 94 - 6			21 32 24 33 28 28 23 23 23 23 23 23 23 23 23 23 23 23 24 23 23 24 23 24 23 24 23 24 24 24 24 24 24 24 24 24 24 24 24 24	9 3 9 5 4 	36 23 13 20 17 16 22 19 26 18		9 21 11 18 16 12 20 17 24 18		4 9 11 14 14 13		5.4 5.4 5.9 5.6 6.1 6.2 7.3 5.1 5.0	14400 19900 22900 21100 29800 26300 36300 10900 11100		- 31 - 14 - 2 - 3 - 3 - 3 - 3 - 3 - 3 - 10		4.7 3.8	67 -58 74 85	-				4 1 2 2 1 2 2 2 2 2	

Data exclude vacant seasonal and vacant migratory housing units. For minimum base for derived figures (percent, average, etc.) and meaning of symbols, see text)

	(Data e	xclude	acant se	asonal a	nd voca					ninimum l	ase for a	lerived fi	gures (p	ercent, o	iverage, a	etc.) and			iols, see	text]			<u></u>	
		Perc	ent of to	tal popu	lotion	Yeo	r-round l	iousing u	nits							Occupie	d housing) units		1.01.0	r more			
Blocks								Units	in —			Owner					Renter			pers per i	ions	1		
Within Census Tracts	Tatal popu- la- tion	Ne- gro	la group quar- ters	Un- der 18 years	62 years and over	Total	Lack- ing some or all plumb- ing facili- ties	One- unit struc- tures	Struc- tures of 10 ar more units	Total	Lack- ing some or all plumb- ing focili- ties	Aver- age num- ber of rooms	Aver- age value (dol- lors)	Per- cent Negro	Total	Lack- ing some or all plumb- ing facili- ties	Aver- age num- ber of rooms	Aver- age con- tract rent (dol- lars)	Per- cent Negro	Tatal	With all plumb- ing facili- ties	One- person house- hoids	With female head of family	With room- ers, board- ers, or lodg- ers
511 512 513 514 515	75 15 18 41 69		11111	32 13 33 20 45	15 - 20 3	26 6 15 20	1	19 5 14 13		15 5 3 12 4	1 	5.3 5.8 5.5	9900 14000 10300		10 1 3 3 16		4.5 4.3	71 78		3 1 3	3 - 1 3	5 1 1 - 1	2 1 3 2	
141 101 102 103 104 105 106 107 108 109	2700 35 59 124 143 100 122 137 76 71	75 83 54 84 100 94 99 56 12 97	1 - - - 11	44 66 51 58 51 39 33 12 34	10 11 10 7 4 13 9 20 32 20	753 8 13 32 26 28 38 48 34 19	184 - 6 18 15 5 9 3	502 8 10 22 18 14 23 39 15 17		133 3 2 1 1 7 5 13 9 9	20 	5.6 6.0 6.2 6.2 6.2 5.9 5.3	10800 11600 8700 13300 10500 7100	62 86 80 62 100	579 5 10 29 22 19 29 33 23 9	154 - 6 15 10 4 7 -	4.2 6.4 6.3 4.2 4.0 4.2 3.6 4.4 3.8 4.8	55 63 53 49 58 55 55 73 54	71 60 60 79 100 95 100 55 9 89	199 1 2 6 11 9 7 7 1 4	144 1 2 5 10 1 5 7 1 4	119 2 1 6 1 6 14 11 3	121 2 1 7 6 6 9 5 3 2	68 32 33 1 3 4 4 4
110 111 201 202 203 204 205 206 207	56 21 341 48 63 109 132 89 100 83	96 91 99 77 35 60 99 100 100		48 52 47 50 44 38 49 46 49 35	4 	14 93 9 18 32 27 25 27 20	5 27 3 4 1 2 18 6	13 65 8 7 16 19 13 13 16	1 . 1 1 1 1 1 1 1	1 19 1 3 7 9 - 3 2	2 - - 	5.2 5.4 5.7	10600 9400 13300 	100 86 100 - 	13 71 8 14 21 18 25 24 18 19	4 24 3 1 3 1 2 17 5	3.8 3.9 5.0 3.7 4.2 4.6 3.8 3.8 4.3 4.3	56 54 60 60 55 56 54 42 48	92 99 88 36 48 100 100 100 100	5 26 3 4 9 11 8 12 8 6	3 14 3 4 7 18 4 6 5	1 14 2 1 1 5 6 2	4 16 1 2 3 5 3 3 4 10	2
208	76 73 34 80 157 98 54 47 19 74	100 95 97 63 19 15 4 42 7 5		50 41 51 51 39 32 47 43 23	9 14 3 5 11 6 15 5 12 23	19 19 13 21 43 34 16 13 5 21 13	5 11 11 5 6 5 2 1 2	15 15 11 20 25 21 16 11 3 11		7 1 2 5 9 6 3 1 1	1 2 2 2	4.7 5.4 5.2 4.8	5400 8800 11300 5300 	86 20 17	12 11 18 33 23 9 10 4 20 10	10 10 5 3 2 2 1	4.4 4.0 4.7 4.4 4.2 5.1 4.4 4.0 4.0	52 40 43 52 61 50 66 55 61 51	92 91 94 58 26 11 10 5	5 3 6 14 5 4 3 1 7	1 3 3 3 5 3 1 1 6 1	1 5 3 6 2 1 - 3 3	2 2 5 9 3 - 1 - 2 2	8 - - - 2 1 - -
313# 314 315#	22 14 43	37	-	50 35	23 7 14	13	- -	9	-	3				- 	5 10	-	3.0 4.3	5) 52	40 40	2 4	2 4	2 4	1 1	ŝ
142 101 102 103 105 106 107 108 109	5646 16 17 29 63 68 156 68 68 68 32	20	1	39 31 29 21 29 27 36 40 40 25	10 6 14 18 12 3 2 4 13	1824 4 12 20 23 45 19 21 12	187 	1360 20 22 45 17 21 12	15	722 11 16 18 36 12 16 10	37 - 1 2 -	5.0 4.4 5.0 4.9 5.0 4.8 5.1 4.9	9800 11900 12300 12000 12200 9200 11600 11500	2	1010 2 1 4 5 8 7 4 2	108 1 	4.2 4.8 5.3 5.0 	57 93 75 	25	282 	239 	274 3 2 1 2 1 1 1	295 - 2 1 3 1	34
110 111 112 113 114 201 202 205 206 207	15 44 19 132 59 76 66 27 114 119			20 25 26 32 36 28 36 22 40 29	7 9 21 18 17 18 26 6	5 14 9 44 23 28 22 11 35 39		5 14 9 43 19 26 22 11 35 39		5 12 7 30 8 19 15 9 27 35		5.8 5.8 4.6 5.5 5.3 4.8 5.1 5.3 4.8	10200 12600 10900 10600 10000 10100 11100 10400 11900 10200		-2 22 14 14 8 7 2 8 3		5.2 4.6 5.0 4.6 5.1	73 64 60 84 	1 1 1 1 1 1 1 1 1	- - 2 2 1 1 3	- 22 1 1 3	1 -4 6 3 2 1 4 2	1 8 1 2 3 - 2 2	
208 210 211 213 213 304 308 308	55 145 96 47 97 82 255 25 12 10			42 39 42 32 34 28 37 68 42	4 6 9 4 9 8 60	14 46 27 16 30 29 77 9 5 6	- - - 2 6 - 3	14 46 27 16 30 29 67 9 2 3		10 41 20 13 23 19 34 -		5.0 4.6 4.7 4.6 4.7 4.4 4.4 - -	9800 9400 10100 8800 9500 9400 9000		4 7 3 5 10 42 4 4 5	···· - - 2 ···· 2 ···	4.7 4.2 4.1 4.5 4.2	78 91 67 62 53	2	4 8 2 4 2 11 	4 8 5 2 4 2 11	- - - - - - - - - - - - - - - - - - -	5 2 1 1 12 	
309 310 311 312 313 314 315 401 402 403	13 43 36 44 82 50 176 43 86 71	- 19 100 71 48 39 -	19	23 12 36 57 52 50 48 19 41 37	15 33 17 5 4 2 5 16 5 7	7 17 15 12 19 15 45 18 28 20	3 8 2 5 6 2 11 2 6 2	2 8 11 9 15 14 32 11 18 18		- 8 1 4 2 9 7 9 6	5	4.5 5.2 5.7 5.2 5.0	11300 7900 10000 7600 8300		6 7 12 9 13 11 32 11 18 13	2 1 2 4 3 1 8 2 3 1	3.5 4.1 4.7 4.1 4.6 4.5 4.2 3.6 3.9 4.5	43 53 48 52 57 57 52 59 54 67 61		1 2 3 6 4 16 - 1 2 3	- 2 2 5 3 8 - 2 3	- 1 3 5 3 2	- - 2 3 2 6 1 6 1 6 1 2	
404 405 407 408 408 410 411 412	71 20 56 44 93 95 81 62 94	- - 1 15 79 67		38 50 39 27 33 35 38 40 55	14 15 2 14 7 16 22 10 1	26 5 22 16 34 41 28 15 20	3 5 7 8 2 8	24 8 12 21 27 21 9 15		16 2 9 11 12 8 3 3	2 5 	4.9 4.8 5.1 5.8 4.5 	9200 11000 7600 7800 5500 		8 17 6 18 23 18 11 16	1 	4.3 3.4 4.2 4.2 4.1 4.0 3.8 4.0	56 50 59 59 59 54 55	- - 4 11 91 81	3 2 3 5 7 6 11	- 3 2 3 4 6 4 7	1 	1 4 2 3 5 5 4	

N.C. - 14 HIGH POINT URBANIZED AREA

BLOCK STATISTICS

[Data exclude vacant seasonal and vacant migratory hausing units. For minimum base for derived figures (percent, average, etc.) and meaning of symbols, see text]

	(Data ex		ent of to				r-round h				base for	derived f	igures (p	percent,	overage,	etc.) and Occupi	meaning ed housir		bols, se	e textj]
Blocks								Units	in		<u> </u>	Owner					Renter			per	or more sons room			
Within Census Tracts	Total papu- la- tion	Ne- gro	In group quar- ters	Un- der 18 years	62 years and over	Totol	Lack- ing some or all plumb- ing facili- ties	One- unit struc- tures	Struc- tures of 10 or more units	Total	Lack- ing some or all plumb- ing facili- ties	Aver- age num- ber of rooms	Aver- age value (dol- lars)	Per- cent Negro	Total	Lack- ing some or all plumb- ing facili- ties	Aver- oge num- ber of rooms	Aver- oge con- tract rent (dol- lars)	Per- cent Negro	Totai	With ali plumb- ing focili- ties	One- person house- holds	With female head of family	With room- ers, board- ers, or lodg- ers
413# 414 501 503 504 506 506 507 508	39 68 53 43 10 7 4 37 8 1	97 93 76 49 - - 97 -	13 	36 44 55 49 14 49 25 	15 9 9 40 - 3 -	18 19 13 12 5 2 2 11 4 2	12 7 4 3 4 	15 11 10 6 3 7		6 2 4 2 - 1 	2	5.8	8300 	83 	9 13 8 4 9	7 4 3 6 3	4.1 3.6 3.8 3.8 4.1	59 44 51 59 55 	100 100 88 63 - - 89 - 	4 5 4 3 	2 3 1 2 	3 5 1 	6 3 4 3 	1 1
509 510 513 514 601 603 604 606	51 46 782 86 83 13 28 65 28 69	86 17 55 14 11 - 12 14 -	10	39 41 50 36 30 23 25 29 21 39	2 15 10 11 15 7 12 11 17	16 14 258 25 29 8 12 20 10 23	9 3 1 7 - - 2 3	14 12 78 19 7 3 4 9 8 18		3 6 3 8 3 - 2 4 1 3		7.3	7800	· · · · · · · · · · · · · · · · · · ·	11 6 247 17 22 7 10 16 9 20	6 2 1 6 - - 2 2	4.2 4.8 3.8 4.1 5.1 4.5 4.4 4.3 4.2	57 52 47 57 62 70 53 58 46 53	91 17 46 18 9 - 13 22 -	4 1 64 7 4 - 3 1 6	2 	4 1 86 3 5 4 5 1 3	4 2 4 9 4 5 1 3 4 1 4	1 - 4 - 2 3
607 608 609 610 611 612 613 614 615 616	19 100 52 22 33 84 122 48 50	21 8 - 2 - 14 13 - 6		42 55 25 17 27 36 31 42 33 38	11 8 25 27 23 15 13 8 15 14	7 19 18 19 10 11 29 32 13 18	4 2 1 1 - 2 3 -	5 17 14 19 9 11 28 30 12 15		1 4 7 12 6 5 16 12 3 5	···· ī ···· · ·	5.3 5.8 6.0 5.0 5.4 6.0 5.6	7400 7400 6200 9800 8900 7900 8700	· · · · · · · · · · · · · · · · · · ·	6 15 11 7 4 6 13 20 10 10	2 2 - - 1 1 -	3.7 4.2 4.1 5.1 4.5 4.9 4.4 5.0 5.0	55 58 53 61 57 56 55 55	33 7 - 31 15 - 10	1 12 2 - 2 2 9 3 2	182 - 22922	1 3 3 3 1 3 1	3 2 7 4 3 1 4 10 2 7	
617 618 619 620 621	24 89 61 41 56			38 43 44 37 29	8 2 10 14	8 31 17 12 23	1 2 1 - 1	10 16 12 23	-	2 6 11 5 12	1	4.7 4.8 5.2 4.9	11900 10300 6800		5 24 5 7 10	 - 	4.6 3.3 4.8 3.9 4.9	57 75 72 64		2 2 3 1	2 2 3 1 -	5	23725	- - T F
143 101 102# 103 104 105 106 107 108 109	3844 47 63 17 63 35 127 71 145 75	30 4 100 100 97 99 93 72 60		36 43 46 29 29 54 45 38 30 45	13 17 22 6 19 6 9 9 15 7	1232 18 17 3 21 9 41 23 52 21	172 10 2 1 1 8 7 10 10	986 8 15 18 9 25 13 38 9	15	458 1 8 3 4 3 12 3	43 - 1 	4.9 6.3 7.3 4.7 5.3	7700 11100 11200 7900 8300	17 100 100 100 100 42	718 16 9 13 5 31 19 34 16	114 10 2 1 5 7 6 7	4.3 4.0 4.6 3.8 4.1 4.1 4.6 3.9	57 43 52 61 63 50 56 60 58	31 13 100 100 100 100 95 71 69	210 3 5 1 4 10 5 6	175 2 4 1 3 8 2 4 3	186 5 4 4 6 5	165 2 5 7 2 12 8 3	50 1 1 1 1 2 3 1
110	24 17 107 182 41 39 13 66 168 47	12 2		42 6 41 37 27 33 31 32 28 21	13 9 13 17 18 46 14 20 30	9 8 35 59 17 18 4 22 63 16		6 26 44 8 9 15 43 11		3 13 19 4 1 5 22 8	1 2 5 3	6.0 5.3 3.8 5.0 6.6	7500 10900 8300 6200		4 8 20 38 13 13 13 16 38 7	2 1 3 4 8 2	4.6 4.3 4.3 4.0 4.2 3.8 5.0	64 61 56 63 52 54 53 48	- 20 - - - - 14	2 6 11 1 1 7	2 	I 5 7 5 2 5 19 3	18121	
202 203 204 205 207 208 209 210 211 212	65 15 15 12 17 21 19 18 26		11 	32 40 20 67 24 33 42 28 23	25 7 7 24 19 11 22 31	21 3 7 2 2 5 6 6 6 8	1 	21 5 6 8		12 4 3 5 3 5 6	- 	5.3 5.6 5.2	6800 7800 9300 9200		9 2 1 3 1 2	1	4.7	55		2	2	3	2	- 2
213	63 7 24 6 77 61 53 53 47 72	5		25 43 42 17 33 23 25 19 26	13 	24 3 7 22 20 20 20 19 20	- 4 2 2 - 3 9	23 7 32 20 20 20 19 18		17 3 17 12 11 16 16 14		4.9 3.9 3.7 3.5 4.0 4.2 4.7	11300 5700 5100 4000 5400 6800 7300		7 4 15 8 9 4 3 6	- 3 1 1 	4.1 3.5 3.6 3.3 4.5	68 55 54 55 60	14	- 2 . 2 6 3 4 . 5 5	1 .2 63 4 72 4	39 5 3 6 3 2 6	3 2 2 2 1 3 4	
301	76 62 61 26 97 13 20 12 55 45	16		25 34 33 42 43 54 45 33 24	22 15 3 12 9 8 5 33 11 7	24 22 17 7 29 3 7 5 18 20	4 2 1 - 4 2 2 1 1	24 22 17 7 28 7 5 14 5		17 11 8 4 7 2 2 5 2	1 1 - 2 1	4.3 3.7 4.9 5.2	5900 6400 7200 5200 5200 		7 11 7 3 20 4 3 12 17	3 1 1 	4.9 3.8 4.0 4.4 4.4 4.2 4.2	42 52 50 57 69 80		55414	4 5 4 1 4 - 1 -	67 	222	2
314 315 316	37 38 83			35 34 42	16 11 1	15 11 22	1 7 1	10 10 21		6 4 7		5.2 5.0	10000 7600	-	6 15	Ĩ	4.3 5.5 5.2	57 73 65	-	2 3 6	3	1	2	2

(Data exclude vacant seasonal and vacant migratary housing units. For minimum base for derived figures (percent, average, etc.) and meaning of symbols, see text]

	(Data		cont si					ising unit	<i></i>	ninimum	bose for	derived f	igures (p	ercent, i	overage,		meaning d housin		ools, see	text]				
Blocks								Units	in			Owner					Renter			per	r more sons room			
Within Census Tracts	Total popu- la- tion	Ne-	ln group quor- ters	Un- der 18 yeors	62 yedrs and over	Total	Lack- ing some or all plumb- ing facili- ties	One- unit struc- tures	Struc- tures of 10 or more units	Total	Lack- ing some or all plumb- ing facili- ties	Aver- oge num- ber of rooms	Aver- age value (dol- lars)	Per- cent Negro	Total	Lack- ing some or all plumb- ing focili- ties	Aver- age num- ber of rooms	Aver- age con- tract rent (dol- iars)	Per- cent Negro	Total	With all plumb- ing facili- ties	One- person house- holds	With female head of family	With room- ers, board- ers, or lodg- ers
317 318 319 # 401 402 403 405 408	12 38 20 67 24 44 73 2 58 15			33 42 30 27 29 30 37 43 27	8 8 5 16 8 11 6 2 27	4 11 6 25 9 18 23 1 18 18 4	1 1 1 - - 2 3	11 5 18 8 14 19 18		2 1 2 3 5 6	····	5.2 3.6 4.0 	7400 6700 7500 4000		9 5 12 5 12 17 	1 1 - 1 	4.6 5.4 4.3 4.0 4.3 4.4 4.1	61 51 75 47 51 61 		2 - 1 3 5 	1 1 3 5			
410 411 412 413 414 415 416 417 418 419	28 66 2 125 79 27 144 125 86 22	9 23 100 100 100 98 85 41		29 35 42 47 33 46 50 44 46	18 14 9 126 13 5 6 -	10 21 32 18 11 37 26 24 9	6 3 - 8 4 3 1	10 21 15 9 30 12 15 9		7 14 3 4 6 11 2 6 2	4 3 1	3.7 5.9 4.5 5.1 4.2	4700 5100 11300 8700 6600	- 100 100 50	3 7 29 14 3 25 23 16 5	2 3 5 3 1 1	5.0 4.2 3.9 4.4 4.5 4.1 4.4	58 53 52 58 64 55	- 29 100 100 100 88 20	1 2 5 1 10 10 8 2	1 	1 6 1 1 4 2 1 3	1 65 	1 4 2 2 3 2 1 -
420 421 422	95 8 37	92 84		41 63 51	4 - -	24 1 10	 2	24 5	- 	18 	··· <u>-</u>	5.3 	12900	100 - -	6 9	1 ;	4.7 3.9	70 51	67 89	5 4	4 3	3	۱ 3	
144.02 101 102 103 104 105 107 108 109 110 111 112 113 114	4171 15 62 2 38 75 64 146 84 31 36 235 7 22		3	35 60 31 26 39 42 36 27 36 44 32 14	9 -7 -7 -18 -3 -13 -13 -13 -13 -13 -13 -13 -14 -5	1286 3 19 14 21 43 29 11 12 75 3 7	21 1 1 	1246 19 20 43 29 11 12 72 7		975 18 16 14 40 25 5 61 2	5 1 - 1 - 1	6.2 6.5 5.9	17900 25200 22900 27200 22500 13000 8800 18800 13000		278 3 4 3 2 3 6 5 13 5	12 	4.6 4.5 4.2 4.2	83 83 65 92 57		54 3 1 1 1 2 3 	52 - - 3 1 1 - 1 2 2 	85 1 1	66 3 2 1 2 2 1	7
118 119 120 121 # 123 124	51 50 31 390 86 235 45			28 42 42 36 43 29 36	12 2 3 7 8 9 2	17 16 10 119 27 84 14		17 16 10 119 27 81		17 14 3 102 18 58 8		4.9 4.4	19900 22100 22300 11300 13900 8100		- 7 12 8 22 6	- 1 3 - 1	4.7 4.8 4.0 4.5 4.2	- 82 77 74 74 65	1 1 1 1 1 1	- 1 3 2	- - 1 3 2	- 1 2 2 5	1 - 1 2 5 8 1	- - 2 - 1 -
125# 127 201 202 203 204 205 206	59 4 19 75 61 31 26 42 55			46 11 36 39 29 31 29 27	3 32 3 7 13 - 12 13	17 2 9 23 20 12 9 14 17		16 9 15 20 12 9 14 17		11 6 10 9 6 5 8 16		5.0 6.3 5.2 4.6 5.1	10000 12800 10400 9300 10000 11300 12000 10500		5 13 11 5 4 6 1	- - - 1 	4.6 4.3 4.5 4.2 	67 91 81 113		4 2 - - 2	4 	2 2 3 2 - 2	1 2 1 1	
208	105 43 37 18 20 22 54 40 34 25		35	29 37 14 22 25 32 41 20 27 28	13 9 51 28 5 6 10 18 20	41 15 12 9 7 8 17 16 12 8	2	41 15 11 9 7 8 17 16 12 8		29 7 8 5 7 7 11 12 3		4.6 5.1 5.0 5.4 5.9 5.0 4.6	15100 10100 9100 11100 12800 20400 12600 10600 11400		12 3 1 2 10 5 5	2	4.7 4.7 4.3 5.0 - 5.2	69 73 79 84 81			1 2 - - - 1 1 1 1 -	6 4 2 4 - 1 2 2 2 -	2 	
301 303 304 305 306 307 308 309 301 302	320 26 260 81 153 124 132 59 10 20		32	22 35 38 43 36 40 36 39 20 25	33 8 7 3 8 2 2 7 20 20	76 8 77 24 46 34 41 19 4 8	2	54 8 77 22 46 34 41 19 		46 59 10 43 31 36 15 6		6.3 5.5 4.6 5.5 5.6 5.2 5.5	17800 16300 20400 9700 19400 19500 15700 13500 22700		26 2 18 14 3 5 3 	2 	4.4 4.8 4.1 4.8 	89 66 113		3 - 5 4 1 2 1 2 	3 - 5 4 1 2 1 2 	5 -4 2 3 - 1 3 	3 5 2 3 - 1 1 	
312 313 314 315	225 236 14 36	-		43 48 21 39	5 2 14 -	64 57 5 10		64 57 5 10	-	57 55 5 10		6.9 5.2	23400 26200 16000 17800		5 2 - -		5.8 –	106 _		2 1	2 1	1	3	- - -
144.04 101 102 104 105 105 108 109 110	2288 11 141 9 81 17 19 75 71 154	6 4		39 27 40 33 51 35 32 35 42 40	7 - 6 - 3 - 11 - 5 - 1 - 3 - 13 - 13 - 13 - 1	680 3 41 3 19 5 5 20 20 40	21	661 35 19 5 20 20 40		590 31 19 5 5 19 19 19 39		5.9 6.4 6.6 5.6 6.5 6.5	23200 21400 24500 28000 30300 28900 28900 28100	6	73 - - 1 1	9	4.9 4.6	80 76 	7 25	2) 1 	15 1 2 - 1 1	35 - - - -	35 2 1 1 1 2	4

[Data exclude vacant seasonal and vacant migratory housing units. For minimum base for derived figures (percent, average, etc.) and meaning of symbols, see text}

			ent of tot				r-round h				003610		ngures (uveruge,	etc.) and Occupi	ed housi						• <u>••••••</u>	
Blocks								Units	in —			Owner					Renter			per	or more rsons room			
Within Census Tracts	Total popu-		in group	Un- der	62 yeors		Lack- ing some or all plumb- ing	One- unit	Struc- tures of 10 or		Lack- ing some or all plumb-	Aver- age	Aver- age			Lack- ing some or all plumb-	Aver- oge num-	Aver- oge con- tract	D		With all plumb-	Qne-	With female	With room- ers, board- ers,
	la- tion	Ne- gro	quar- ters	18	and over	Total	facili- ties	struc- tures	more units	Tatal	ing facili- ties	ber of rooms	value (dol- lars)	Per- cent Negro	Total	ing facili- ties	ber of rooms	rent (dol- lars)	Per- cent Negro	Total	ing facili- ties	person house- holds	head of family	or lodg- ers
111 112 113 114 115 116 117 901 902	106 109 105 61 56 75 47 57 23 75			46 41 46 46 43 40 40 17 40	1 2 2 7 4 5 39 3	27 31 27 16 15 20 14 15 11 23		27 31 27 16 15 20 14 15 11 22		25 31 27 13 15 20 11 14 7 21		6.4 6.5 6.3 7.2 6.7 5.6 5.7 6.0 5.3	26000 27000 28600 32900 27500 23000 18100 12700 15300		2 3 2 - 2 - 2 - 2 - 2 - 2 - 2 -							1	2) - 1 - 1 2 1	
903 904 907 909 910 911 912 913	7 13 4 122 6 36 33 36 55 69	- 7 - 40 30		29 54 50 25 46 33 36 35	7	2 4 2 35 2 14 9 11 17 24	···· 1 	31 31 13 9 11 17 24	· · · · · · · · · · · · ·	25 14 7 11 14 21	···· ··· ··· ··· ··· ··· ··· ··· ··· ·	5.8 5.1 5.3 5.9 5.7 5.4	20900 14800 19800 21500 16600 17400	- - - - - - - - - - - - - - - - - - -	 10 1 2 3	····	4.4 	80 		···· 3 ··· 2 1	2	 2 3 - 1 7	···· 2 ··· 1 -	···· ··· ··· ··· ··· ··· ··· ··
914 918 919 920 921 922 923 923 924 925 927	42 11 7 97 50 138 67 9 116 78	- - 4 - 57 3	-	48 64 57 34 14 30 27 33 39 40	2 - - 20 7 19 11 10 13	11 2 30 23 51 28 2 33 23		10 30 23 49 26 33 22		9 26 18 39 21 32 14	- - 2 1 - -	5.2 5.9 4.9	18800 24400 17000 23000 14600 21700 9700		2 4 3 8 6 7	···· ··· ··· ··· ··· ··· ··· ··· ··· ·	5.3 5.7 5.3	71		1		1 3 5 6 1		- - - - - - -
144.05 101 102 103 104 105 106 107 107 109 110	3460 229 141 64 68 22 45 32 30 274		8 47	30 42 30 44 35 36 31 47 40 16	16 4 9 3 7 5 4 3 23 53	1081 55 16 22 7 12 8 52	6 2	922 62 16 20 7 12 8 45	55	833 46 46 16 21 7 10 8 7 36	3	5.8 5.0 5.6 5.6 5.6 5.6 5.6 5.9 5.5 5.5	18400 18800 19300 19500 18000 19500 21600 19500 12500 15700		213 16 7 1 2 1 1 5	2	4.4 4.7 4.1 - 	96 79 91 	1 	34 8 1 - 1 5	33 8 1 - 1 1 4	118 2 11 1 - - - 7	72 3 7 1 1 2 2	8
1 11 202 203 204 205 206 207 208 209 210	318 39 123 42 28 124 34 42 238 30		48 	11 36 33 19 36 35 35 31 37 13	68 13 6 14 7 2 12 5 4 30	85 14 39 16 9 52 11 12 73 14		37 14 39 14 9 38 11 12 73 14	35 - - 14 - -	75 11 32 13 9 26 9 11 66 12		4.8 4.4 5.8 5.1 5.4 4.7 5.0 5.6 6.0	16500 12700 10700 19000 11500 15500 14400 13200 19000 21000		9 2 7 3 - 16 2 1 3 2		4.3	205 105 59		1 3 1 2 1	1 3 - 1 2 1 1 1 -	44 2 1 1 2 1 - 3 3	8 -4 -2 5 1 -3 -	}
211 212 301 302 303 304 305 306 306 307	57 209 208 38 68 90 53 213 101 201			21 31 34 37 23 32 31 37 34	18 9 7 5 4 3 9 7 6 7	22 70 63 12 20 38 18 74 29 62		22 70 63 12 20 16 18 57 29 62	- - - 2 - 4 - -	19 52 55 10 17 9 14 51 26 56		6.0 6.1 5.6 5.9 5.8 6.3	12900 21100 19900 21100 20100 19000 16700 19700 24700 21600		3 12 6 1 29 3 20 2 5		5.3 6.0 4.0 4.5 5.8	55 128 126		1. (1) for a large	31-11-11-11-11-11-11-11-11-11-11-11-11-1	1 3 1 2 8 2 9 - 2	34627227	- - - - - - - - - - - - - - - - - - -
308 309 310 311 312 313 313 #	19 38 22 145 23 52			58 45 27 25 44 25	3 18 12 4 2	4 13 9 55 6 18		13 7 31 6 11		12 6 29 6 7		5.3 5.4 6.2	19200 15000 18600 26900 10500		1 3 26 11	···· 	4.0	72	1 1 1 1 1			2 2 6 -	2 1 3 1	
144.06 102# 103 104 105 107 108 109 110 111	2394 30 15 32 8 21 13 28 80 104	19 40 10 		42 20 40 34 25 43 31 36 36 35	5 17 7 6 - - 4 4 4 4	673 15 4 10 2 5 4 8 28 30	22 5 - - - - - - - -	631 15 10 5 8 28 30		493 8 10 5 8 18 29	6 3 	4.5 5.6 6.6 5.3 5.3 5.9	20200 22400	11 75 - - - - - - - - - - - - - - -	165 6 8 1	15 2 2	4.6 4.7 - 4.9	81 69 7 1 93	35 33 	60 	57 	- - 4	-	13
112 113 114 115 116 117 118 119 120 121 122 123	25 65 29 51 210 35 46 438 128 95 108 120			48 52 51 26 23 13 40 46 50 45 54	- 2 12 14 11 26 8 2 3 -	7 14 8 11 74 14 21 121 32 25 30 26	- - - 1 2 - 1 -	7 14 8 11 72 5 21 121 32 25 30 26		6 14 6 11 58 2 9 87 32 16 28 26		7.3 6.4 5.3 4.6 5.9 6.8 5.9 6.1	25000 27900 29600 14500 18000 10400 17900 24500 20100 20800 20300		1 15 11 32 9	1	4.9 4.3 4.6 5.0 5.1	101 73 88 86 94				1		3

BLOCK STATISTICS

in the second

~ ~

(Data exclude vacant seasonal and vacant migratory housing units. For minimum base for derived figures (percent, average, etc.) and meaning of symbols, see text]

		-	cent of to			1	r-round l			linimum	base for a	derived t	igures (p	ercent,	overage,		meaning ed housin		ools, see	text]				
Blocks								Units	in			Owner					Renter			per	r more sons room			
Within Census Tracts	Total popu- la- tion	Ne- gro	In group quar- ters	Un- der 18 years	62 years and over	Totol	Lack- ing some or all plumb- ing facili- ties	One- unit struc- tures	Struc- tures of 10 or more units	Total	Lock- ing some or all plumb- ing facili- ties	Aver- age num- ber of rooms	Aver- age value (dal- lars)	Per- cent Negro	Total	Lack- ing some or all plumb- ing facili- ties	Aver- age num- ber of rooms	Aver- oge con- troct rent (dol- lors)	Per- cent Negro	Totol	With all plumb- ing facili- ties	One- person house- holds	With female head of family	With room- ers, board- ers, or lodg- ers
124 125 901 902	78 128 394 113	5 72 ⊧00	-	46 45 44 61	- 1 4 4	20 32 108 24	- 4 6	20 32 97 4		19 32 59 1	- - 3	5.6 5.3 5.2	18400 16400 13000	3 71 	1 45 23	 1 6	4.5 3.7	 74 55	60 100	5 17 14	5 17 11	12	2 3 8 6	- 2 2
144.07 101 103 106 107 108 109 110 111	2629 195 41 24 36 11 64 49 18 18			34 23 34 17 39 36 39 43 39 33	7 4 15 17 - 9 2 4 6 -	837 80 14 11 10 3 18 12 4 6	18 2 2 - 1 - - 	702 29 14 11 10 18 11 6	57 23 - - - - - - - - - - - - -	620 15 11 8 5 17 12 5	7 1 2 1 	7.0 5.2 5.5 4.8 5.6 6.3 6.2 5.2	33300 9400 12100 1300 22700 25300 10800		211 65 3 5 1 	11 	4.1 4.0 4.6 	126 139 95 		18 4 - 1 	17 3 - 1 - 	88 15 1 2 - - -	48 6 2 1 1 	2
112# 113 114 115 116 117 118 119 120 121	37 54 25 82 25 20 22 58 74 187			30 17 40 27 28 35 32 41 38 28	16 28 4 11 8 - 5 3 1 16	14 26 8 29 10 6 7 15 20 64	1 1 - - - 3	9 4 8 29 10 6 7 15 20 62	20	8 7 16 9 3 7 15 20 56		6.6 4.7 4.9 5.6 6.1 7.1 6.5 6.2	26900 13400 9900 13500 13500 29500 31900 30800 20200		6 26 1 12 - 3 - 6	1 3 - - - 1	4.7 3.9 4.6 - 5.2	60 135 91 - - - 90				4 5 - - - 5	2 3 - 2 - 1 - 1 - 2 4	
124 125 201 # 203 203 204 205 206 207	41 18 33 63 85 47 7 18 184 18			44 39 36 43 29 43 71 44 25 50	7 - 6 8 5 6 4 -	12 9 15 24 13 2 5 80 4	- - - - - - - - - - - - - - - - - - -	12 5 9 15 24 73 5 30 	- - - - 13	11 5 9 10 22 13 5 23		8.4 10.0 7.8 6.1 6.0 5.7 5.7 7.3	50500 60000 48900 19800 20300 23300 23300 56500 35300		1 - - - - 57 		4,8 3.2	135 141 		2	- - - - - - - - - - - - - - - - - - -	1 - - - 27	- - - - - - - - - - - - - - - - - - -	
209	292 13 73 45 38 78 41 107 60 81			42 39 34 53 42 45 46 23 22 33	5 4 2 8 5 8 12 10	75 4 23 12 10 22 9 39 20 26	- - - 1 - 2 - -	74 23 12 10 22 9 36 20 26	1 . 1 1 1 1 1 1 1	73 23 11 9 20 9 36 20 24		8.2 8.4 7.7 8.0 7.9 7.2 6.6 6.4 7.6	49400 44700 40200 41700 36900 41000 34200 22400 39500		2 1 2 2 2			···· - - ··· - - - - - - -		- - - 1 - -	- - - - 1 - 1 -	1	5 1 1 2 2 2 2	
222 223 224 225	59 67 11 110		-	37 40 9 35	7 8 36 12	17 18 5 31		17 18 5 31		17 17 4 30		8.3 8.4 7.7	47900 46200 39000		 		 	- 			- - 1	 -	1 - - -	
144.08 101 102 103 105 106 107 108 109	1252 95 21 36 58 85 116 45 50 142			30 36 14 25 40 27 22 27 14 32	15 8 19 14 3 13 19 18 24 11	454 28 14 18 32 51 14 22 44	19 1 4 1	389 25 8 14 18 30 35 14 14 44		272 18 12 12 21 35 10 16 19	10 		10100 11500 12300 11900 10300 9500 10500 8900 11000		172 10 5 1 6 11 13 4 6 25	6 	4.4 5.0 4.6 4.7 4.2 4.2 4.2 4.5 4.7	67 64 61 95 75 68 74 76	1	33 - - 2 3 1 - 4	33 3 - - 2 3 1 - 4	67 3 2 2 6 12 3 3	38 1 2 2 1 1 3 5	8 - - - 1 1 1 2
110 111 112 113 113 114 116 117 118 119 120	40 91 26 14 18 84 16 25 50 40		-	33 37 35 14 26 18 31 48 38 48	28 9 4 7 28 20 38 4 18 5	16 32 10 7 45 40 6 8 16 10	1 2 1 1 3 - -	15 28 6 7 40 30 6 8 16 10		11 13 31 32 21 4 9 6	1 1 	5.2 4.8 4.8 5.4 4.9 5.0	9500 9700 12000 12000 8400 8700		5 17 5 11 18 2 8 7 4	2 1 1 	4.8 4.5 4.4 3.9 3.6 3.9 4.0	65 76 58 58 46 55 		2 5 - 4 - 1 2 3	2 5 - 4 - 1 2 3	6 2 1 7 6 1 3	-2 -254223 -	
121 124 312	81 13 6	-	-	33 23 33	11 8 -	26 5 2		14 5	- - ···	20 4 	1 	4.4 	7900 		۵ ۱ ۰۰۰	- 	5.2 	71		3	3 - 	3 - 	2 1 	
145.01 101 102 103 104 105 108 109 110 111 112 113 114 114	2853 34 30 45 127 21 59 35 58 7 36 24 258 28	1	2	35 15 17 20 35 24 40 41 43 39 38 40 36	12 18 27 22 11 10 15 3 7 - 3 4 5 7	915 17 13 17 41 10 24 12 19 2 11 9 75 7	96 - - - - - - - - - - - - - - - - - - -	832 14 13 16 40 3 15 9 11 11 8 70 7		480 9 10 11 30 5 13 6 5 8 5 36 2	43 1 - 1 - 2	5.9 4.4 5.7 4.8 5.6 4.9 5.0	9800 8000 8700 13800 15700 14800 9600 11200 11400 		403 8 3 6 9 4 11 6 14 3 39 5	38 - 2 1 - - - 3 -	4.4 3.8 4.5 4.2 3.5 5.2 3.6 4.4 4.8	63 71 66 68 70 70 66 		109 1 3 1 5 1 7 2	93 1 - - - - - - - - - - - - - - - - - -	108 3 2 5 1 4 2 1 2 -	63 - - 1 2 1 2 2 	12 - - - - - - - - - - - - - - - - - - -

10.00

- -

[Data exclude vacant seasonal and vacant migratory housing units. For minimum base for derived figures (percent, average, etc.) and meaning of symbols, see text)

	<u> </u>	· · · · · · · · · · · · · · · · · · ·	ent of to					iousing u						, er cens,	uveruge,	etc.) and Occupi	ed housi			e lexi)		<u>,</u>	<u></u>]
Blocks								Units	in			Owner					Renter			pe	or more rsons room			
Within Census Tracts	Total popu- la- tion	Ne- gro	ln group quar- ters	Un- der 18 yeors	62 years and over	Total	Lack- ing some or all plumb- ing facili- ties	One- unit struc- tures	Struc- tures of 10 or more units	Total	Lock- ing some or all plumb- ing facili- ties	Aver- age num- ber of rooms	Aver- age volue (dol- lars)	Per- cent Negro	Total	Lack- ing some ar all plumb- ing facili- ties	Aver- age num- ber of rooms	Aver- age con- tract rent (dol- lars)	Per- cent Negro	Total	With all plumb- ing facili- ties	One- person house- holds	With female head of family	With room- ers, board- ers, or lodg- ers
119 121 122 201 202 203 204 205 206 207	28 31 60 41 48 59 6 40 53 59			18 52 42 39 40 36 50 53 26 42	21 3 7 12 10 7 - 13 15	11 7 19 13 15 21 2 11 22 21	4 3 6 2 3 1 4	11 3 19 13 15 21 10 19 21		7 2 8 9 9 6 5 11 10	2 3 1 2 1 	5.1 4.8 4.9 4.9 4.2 4.2 4.7 4.7	6200 7100 10400 7600 11600 8200 11300 7900		4 8 3 14 5 8 9	···· ··· ··· ··· ··· ··· ··· ··	4.4 4.7 4.6 5.2 4.8 4.8	55 57 69 59 68 58		1 3 2 3 2 3 2 1 1	1 3 2 3 2 1 1	1 2 3 3 2 2	1 3 1 4 	- 2 2 - 1 1 -
211 212 213 215 215 217 218 219 301 302	130 27 94 53 41 91 23 25 137 94	7	51	37 26 15 26 22 33 26 40 34 30	8 30 53 13 15 9 17 12 18 11	36 10 16 17 18 29 8 7 44 29	- - 1 6 3 1 - 2 1	31 10 16 17 18 27 8 7 42 27		16 8 9 16 6 15 3 27 20	- 1 3 2 2 1	4.9 5.8 4.3 4.4 4.0 5.3 4.9 5.1	9800 9500 13600 8400 8300 9500 10000	-	18 2 6 1 12 12 4 4 17 9	31	4.2 4.5 4.0 4.7 4.3 4.1	64 52 53 63 67 69	6	5 1 4 - 4 1 - 5 1	5 1 3 4 5 	1 2 1 5 - 10 2	1 - - - 4 2	1
303	30 29 50 61 17 25 67 167 45			40 31 40 44 33 6 36 33 47 60	13 21 8 3 18 8 13 4 2	9 9 16 12 22 8 8 24 47 9	- - - - 2 5 2	9 9 13 12 16 8 15 45 9		5 6 7 9 8 6 10 19 5		4.8 4.5 5.0 4.6 4.3 5.4 4.7 4.4 4.2 4.2	6700 10800 9100 9500 12200 8700 8800 6800 5400 9700		4 3 3 13 2 14 26 4		3.8 4.3 - 4.1 4.2	68 74 64 59		2 1 2 5 2 - 2 2 12 3	2 - 2 5 2 - 2 2 2 11 2	12 32 55	1	
314 315 316 318 319 320 321	19 32 33 18 193 53 23 39		-	26 50 33 28 35 40 48 36	5 15 33 12 17 13 8	7 10 14 7 64 17 7 12	- 3 1 14 2 4 3	7 10 11 7 61 17 7 12		5 2 3 4 34 10 2 5	 8 1 	5.4 4.4 4.9 5.0	10200 8300 9700 6700		2 7 9 28 5 5 6	1 2 4 3 1	4.1 3.6 4.6 4.7 4.2 5.0	55 78 59 59 59		- 3 2 - 8 3 2 -	3253	 2 3 8 3 -	- 3 1	
145.02 101 # 103 # 104 105 106 107 108 109 110	3081 191 398 89 222 37 34 208 37 133			36 40 38 43 41 43 50 39 35 35	8 2 9 5 6 5 9 5 3 3	944 50 118 29 61 10 8 62 11 40	51 1 11 1 6 - 2 1 - -	903 50 113 29 58 10 8 62 11 39		682 37 80 21 30 6 47 11 34	29 4 - 4 - 2 1 	5.4 4.9 5.3 5.2 4.2 4.7 5.3 5.2	13300 13700 13100 12600 8800 7000 6100 15100 17700 17900		246 13 37 4 30 4 2 14 ~ 6	19 1 7 2 -	4.6 4.5 4.6 4.5 4.4 5.0	72 68 62 87 59 101		83 10 14 - 8 3 3 7 - 1	74 9 12 - 7 3 3 6 -	76 3 15 3 1 - 3	51 3 2 4 - 3 + 3	9 2 2
111 112 113# 114 115 116 117 118 119 120	96 71 61 25 44 32 85 50 51 76			45 44 21 48 43 41 33 28 29 40	3 	26 17 22 7 12 9 25 15 19 25	- - - 1 - - - - 3 3	26 17 22 7 10 8 25 15 19 22		23 14 17 7 10 5 22 15 12 17	22	5.9 5.1 5.6 4.6 5.2 5.0 5.3 5.2	13300 20309 10900 15700 12000 12300 13900 15200 11400 11300		3 3 5 - 2 4 3 - 6 7		4.0	61 		3372321	3372321	3 2 2 1 2 4 4	1	
122 123 202 203 204 205 206 207 208 # 209	17 152 75 11 14 87 26 34 138 3	-		29 43 33 9 29 28 23 53 22	18 3 12 46 - 10 12 - 28	5 47 24 5 30 10 9 50 1	1 6 - 3 1 1 5 	5 32 24 5 23 10 9 49		2 25 22 5 16 9 5 43	2 - - 1 1 5	6.0 5.8 5.8 4.7 5.4 6.0 5.0	14700 20000 17800 28000 10400 15300 7200 10400		3 20 2 - 12 1 4 5	3	3.9 4.4 5.2	84 67 75		1 2 2		3	2 - 22 - 6	
210 211 212 213 214 215 216 217# 218 219 219	88 4 16 7 14 23 25 69 98 65			34 57 - 22 20 33 35 34	11 13 14 13 16 3 6 5	30 1 5 2 7 10 10 21 30 21 19	2	30 5 7 10 21 30 20 19		21 5 5 12 24 19 9	2	5.2 5.6 5.0 4.8 5.4	8500 13200 13200 1300 14000 10800 1000 11800 10700		8 		4.8 	69 		4	3	5	3 2 1 2 1 	
220 221 222 145.03 101 102 103 104	55 60 60 3111 2 172 56 54	- - 6 2 -	-	27 35 35 37 44 43 26	8 3 8 4 5 9	17 17 19 984 2 49 18 18	- 1 	932 49 18		10 17 558 25 13 12	21 1 - 2	5.4 5.8 4.9 5.0 4.8	15800 13600 10400 9700 10900 10400 9200	3	7 2 392 22 3 6 5	28 28 2 2	5.0 4.3 4.5 4.3 3.8	68 58 48 67	- 6 9 - 1 -	94 8 4	85 7 4	1 83 1 1 3	2 2 83 4 - 1 3	12

[Data exclude vacant seasonal and vacant migratory housing units. For minimum base for derived figures (percent, average, etc.) and meaning of symbols, see text]

i			ent of to			r		housing u		[<u></u>			Occupie	d housing						<u></u>	
Blocks								Units	in			Owner					Renter			per	r more sons room			
Within Census Tracts	Total popu- la- tion	Ne- gro	In group quar- ters	Un- der 18 years	62 years and over	Total	Lack- ing some or all plumb- ing facili- ties	One- unit struc- tures	Struc- lures of 10 or more units	Total	Lack- ing some or all plumb- ing facili- ties	Aver- age num- ber of rooms	Aver- oge volue (dol- lars)	Per- cent Negro	Total	Lock- ing some or all plumb- ing facili- ties	Aver- age num- ber of rooms	Aver- age con- tract rent (dol- lars)	Per- cent Negro	Total	With all plumb- ing facili- ties	One- person house- holds	With femole head of family	With room- ers, board- ers, or lodg- ers
106 107 108 109 110 111 112 113 114 115	88 115 42 54 39 60 74 72 60 114			35 37 19 43 26 33 43 26 32 31	10 7 19 9 5 7 8 11 7 7	31 35 19 17 20 21 30 18 40	 	21 33 18 16 12 19 20 28 18 36		17 26 14 13 11 17 13 17 5 21		4.8 4.9 4.8 5.2 5.0 4.4 5.2 4.9 4.8 5.2	11200 11600 9500 9700 10100 10200 12200 9400 7200 12100		14 9 3 1 3 8 11 12 17		4.1 4.1 4.6 4.4 4.1 4.2	61 78 57 65 67 92		2 2 1 2 1 2 1 2 1 3 4	2 2 1 2 1 2 1 3 4	5 3 4 2 - 2 5 1 4	3 2 - - 1 2 2	
116 117 119 120 121 122 123 124 125 201	23 33 276 28 57 32 81 87 70 108			17 33 34 43 30 34 22 44 37 29	17 15 13 - 11 3 24 3 6 18	10 12 88 17 11 28 25 25 39	1 3 10 1 1 1 - 7	10 12 84 17 11 28 24 19 37		4 64 12 3 21 14 7 18	6 1 - 2	5.0 4.8 5.0 5.3 5.1 4.9 4.6 4.6	9100 11000 12100 13500 13400 11600 10400 8900		6 4 21 5 6 7 11 17 20	1 - - 5	3.3 4.4 4.2 4.8 3.7 3.9 3.8 4.8	47 71 53 73 66 69 70	- - 20 17 - - 6 5	1 5 1 2 1 3 6 2	1 2 1 2 1 1 3 6 2	3 	- 2 9 1 4 2 1 5	- - - - - - - - - - - - - - - - - - -
202 203 204 205 206 207 208 209 210 211	22 67 39 40 317 50 66 40 35 88	36 61 23 73 22 10 -	18	27 60 39 38 40 32 47 45 40 36	14 - 3 10 9 6 3 5 - 6	8 16 10 8 90 15 17 11 11 27	3 4 1 7 - 1 2 - 1	8 16 10 8 90 15 14 10 11 27	4 + 1 + 1 + 1 + 1 + 1	4 8 3 54 14 5 5 6 18		5.3 5.0 5.2 4.7 5.6 5.0 5.0 4.5	10000 9200 10600 9500 11800 9200 9300	50 67 9 7 - -	4 8 7 2 33 1 11 5 9	3 3 - - -	4.3 4.0 4.6 4.5 5.0 4.0 4.4	61 51 65 68 59 71 76	50 14 30 - - -	6 2 2 10 	- 3 - 2 - 2 - 3 - 3 - 3	} - 9 1 - 1	2 5 2 12 1 2 1 1 1 1	
212 213 214 215 216 217 218 219 220 221	71 49 96 11 16 88 61 43 55 35		12	44 39 27 56 35 43 35 31 34	6 2 1 9 - 9 7 5 2 3	20 15 31 27 20 13 20 14	111-11	20 15 30 27 20 13 18 8		14 9 4 15 6 6 11 3	- 	4.6 4.9 4.5 4.8 4.8 4.6 	10400 10900 8500 10400 7900 9700		6 25 12 10 7 9 10		4.0 4.5 4.1 4.2 4.2 4.0 4.0 3.7	77 76 68 67 76 71 69 69		1 4 1 2 2 -	1 4 1 2 2	2 3 	2 1 4 2 2	
146 101 102 103 104 105 106 107# 108 109	1184 103 8 137 27 52 36 35 23 13	32	17 	18 22 38 7 19 22 14 17 15	19 19 20 44 27 31 23 35 39	497 42 7 36 13 24 16 16 8 7	47 - 4 - 1 2 - 2	159 15 14 12 15 6 6 2	52 4 	108 11 10 8 12 4 5 1 1	5 1 	6.0 7.7 6.6 5.1 5.9 5.8	14300 10300 13800 13300 14400 		341 30 4 26 5 11 10 10 6 6	27 	3.6 4.0 3.7 4.2 4.8 4.5 4.9 6.8 3.2	71 76 72 75 59 62 73 32	23	29 1 - 1 1 -	26 1 	175 7 2 8 4 4 1	54 6 8 1 2 2 7	38 4 2 - 1 3 5 3 -
110# 112# 12# 144 115 116 117 118# 119# 120	25 42 24 37 8 4 7 24 41 50		42	36 21 13 5 - 14 8 27 26	24 19 29 24 50 57 33 10 28	10 23 9 34 5 3 18 16 24		4 7 1 3 8 4 7	29 	5 4 2 3 8 2 5		6.8 6.9 7.4			5 14 6 34 2 9 14	- - - - - - - - - - - - - - - - - - -	3.8 4.9 1.4 3.4 3.6 4.3	55 75 68 104 57 89 60		1 - - 1 2	1 1 	6 5 4 32 2 12 3 13	- - - - 2 3	1 2 - - - 2 1 2
122 123 124 125 127 128 129 201 205 208	4 8 3 4 70 108 8 2 6	275	···· 24 9 -	25 - 20 28 13 	13 13 13 4 25 67	3 4 2 27 54 5 2 3	 11 19 -	···· ···· 6 8 1 ····	···· ···· - - ···	···· ···· ··· ··· ··· ···	···· ··· ···	2.2	···· ···· ···		 20 33 4 	···· ···· 9 4 ····	2.6	49 66		···· ···· ···· ···	···· ···· 4 7 ····	 16 10 	···· ···· 3 4 ····	····
209 210 211 220 222 223 224 225 # 226	10 51 11 9 12 19 5 22 38 100	- 17 40 - 16	67 42 	30 20 18 - 16 40 5 37 4	20 20 18 33 8 11 - 9 11 7	3 2 5 9 2 3 2 15 13 8	 1 2	2 - 2 4 1		···· 1 1 ···· 4 2	···· ···· ····	····	···· ···· ···		3 6 14 9 6	···· ···· 2 -	3.2 3.9 3.7 1.0	55 83 69 123		···· ···· ··· ···		 5 7 6 7	···· ··· 1 2 	···· ··· ···
227 229 <i>#</i>	16 20	-	-	38 35	13 15	9 7	- -	3 6	-	-		-	-		6		4.3	52		ï	i		3	ï

(Data exclude vacant seasonal and vacant migratory housing units. For minimum base for derived figures (percent, average, etc.) and meaning of symbols, see text)

	[Dato ex		acant sea ent of tot				ory hous			ninimum	base for a	lerived f	figures (p	ercent,	average,		meaning ed housir			e text)	·····			
Blocks								Units	in	L		Owner					Renter			j pe	or more rsons room]		
Within Census Tracts	Totał popu- ła- tion	Ne- gro	in group quar- ters	Un- der 18 yeors	62 years and over	Total	Lack- ing some or all plumb- ing facili- ties	One- unit struc- tures	Struc- tures of 10 or more units	Total	Lock- ing some or all plumb- ing facili- ties	Aver- oge num- ber of rooms	Aver- age value (dol- lars)	Per- cent Negro	Total	Lack- ing some or olf plumb- ing facili- ties	Aver- age num- ber af rooms	Aver- oge con- tract rent (dol- lars)	Per- cent Negro	Total	With all plumb- ing facili- ties	One- person hause- holds	With female head of family	With room- ers, board- ers, or lodg- ers
315 101 102 104 105 106 107 108 107 108 109 110 109 110	5812 24 228 20 20 25 20 59 16 22	8		35 33 40 5 36 35 41 19 36	9 12 25 12 10 5	1792 8 72 5 9 7 6 16 7 6	127 5 1 - - -	1617 8 64 4 9 7 6 16 7 6		1356 8 48 4 7 6 16 7 6	55 	5.5 6.1 5.3 5.6 5.3 5.7 5.5 5.4 5.7	16000 20800 18300 19500 14100 18500 18000 26300 20600	6	413 21 1 1 - -	65 2 	4.5 4.5	72 67	9	130 5 1 - 1 -	102 - - - 1 - - - - - - - - - - - - - - -	143 	95 4 1 1 1	9 - 2
111 112 113 114 115 116 201 202 203 204	12 44 55 53 134 280 42 69 139 37			33 18 31 28 30 29 36 33 46	11 7 28 8 6 2 6 11	4 17 19 49 97 15 20 50 8	3 - 2 4 - 1 -	16 16 18 46 83 13 20 40 7		16 11 16 35 59 13 18 34 2	2	5.3 5.4 5.1 5.4 5.2 5.4 5.2 5.4 5.1 5.2	12200 11000 10300 15100 14100 16500 16800 13300		- 6 3 12 36 2 1 16 6	3	4.7 4.3 4.1 3.6 5.7	67 65 82 75 68		1226	- 1 2 2 6 - 1 2 3	2 2 3 11 2 9	1 6 12 1 1 4	
205 206 207 208 209 210 211 212 213# 214#	37 44 242 54 60 19 43 33 200 45		22 9 - - - - -	41 32 31 32 25 11 40 24 36 29	8 18 4 7 42 7 30 7 20	10 14 86 18 25 9 13 15 63 15	- 2 - - - - - - - - - - - - - - - - - -	10 13 81 13 18 18 12 13 13 31		8 11 63 17 13 7 10 6 23 9	1 1 2 7 3 7 7 7 7 7 7 7 7 7 7 7 7 7 7 7 7 7	5.9 5.0 5.7 4.5 4.9 5.0 4.7 4.3 5.4 6.3	13400 11000 16400 10000 11000 8300 7300 7500 13300 10900		2 21 12 2 8 40 6	···· ··· 2	4.5 3.7 4.1 3.7 5.3	69 76 96 85 75	1 1 1 1 1 1 1 1 1		1-3-1-61	1 2 2 2 1 4 5	126 - 12 - 31	
215# 216 217# 218 221 221 223 224 225	85 34 146 46 91 19 85 10 16 2			27 32 42 24 43 21 22 60 50	15 18 7 6 16 22 -	31 11 45 16 25 7 28 2 4 1	2 - - 1 5 	28 9 45 16 25 6 19		23 8 28 16 21 7 21 	2 - - - - - - - - - - - - - - - - - - -	5.4 6.6 5.7 5.9 5.8 5.1 4.8	10100 15400 17900 20600 14900 12500 12900		8 3 16 	- - - 5	3.9 5.4 - 4.3	68 64 37 		1 2 1 2	1 1 1 1	5 5 2 2	3 2 2 7 1 	
226 227 901 902 903 # 904 905 909 911 912	42 33 16 57 830 341 158 104 152 37	57 		45 36 44 51 37 37 39 41 43 16	5 3 - 8 11 3 2 5 30	10 9 4 13 229 101 46 29 39 15	- 2 9 13 - - - 3	10 9 13 220 94 45 29 38 15		8 9 12 189 79 42 23 37 11		5.6 5.1 5.4 5.8 5.6 5.3 5.6 5.4 6.7	16600 14900 15200 20200 15700 17900 17900 17400 16800	50 	2 - 38 20 4 6 2 4		5.2 4.4 5.5	88 64 148		2 1 16 12 1 2 4	2 1 13 8 T 2 4 -	2	83	2
914 915 916 917 918 920 921 921 922 923 924	86 52 40 41 62 65 13 53 595 133 126	2 58 22 24 54 100 25 49 6		41 21 50 44 29 29 39 32 40 29 36	12 10 5 10 6 15 9 9 6	23 16 12 9 19 21 4 19 163 49	3 5 2 1 5 3 1 30 4 2 5	22 16 10 9 19 20 17 144 42 40 41		19 12 10 9 13 16 17 123 37 38 33	2 1 1 2 1 1 8 2 1 2	5.8 4.4 5.2 5.7 6.1 5.2 5.3 5.3 5.8 5.4	13500 8900 12500 16000 15200 18500 17800 12900 16500 19400 14000	5 58 10 11 31 50 29 37 - 37 -	4 4 2 5 5 5 39 11 2 19	2 3 11 2 3	4.6 4.4 4.7 5.3	41 58 78	20 80 67 9	2 1 2 1 24 - 1 5		1 	3 3 2 - 1 - 5 2 - 3	
925 102 103 104 105 106 107 108 109 110	166 5175 88 81 92 36 10 15 2 57 57	2		36 25 32 32 36 - 20 25 19	8 15 4 10 14 30 27 25 18	52 1663 32 29 35 12 9 6 1 22 23	182 3 1 3 2 1 - 	1263 27 19 27 10 6 5 18 19		1123 22 18 15 3 2 11 15	70 2 2 1	5.2 4.6 5.5 5.1 6.6 	15600 11800 12200 11700 19800 22000 13500	2	498 10 10 19 6 3 3 10 7	96 1 1 1	4.2 3.9 4.0 4.3 4.0 5.0 3.3	73 66 73 68 50 69 85	2	155 1 1 1 1	113	147 5 3 8 1 2 7 3	105 2 2 1 1 3 2	15
111 112 113 114 115 116 117 118 119 120	6 74 22 14 77 89 23 64 4 211			33 37 41 36 49 24 9 19 	- 3 18 - 4 3 13 27 13	2 23 6 3 19 34 9 24 2 68	 1 1 2 - 1 2	23 6 19 21 7 21 53		20 6 10 14 7 21 46	1	4.8 5.0 5.0 4.9 5.6	20400 10600 11400 11600 11600 11700 18200 20300		3 - 8 19 2 3 22	···· 1 2	4.1 3.3	53 76 B8		6 1 	5	3	21	
121 122 123 124 125 126	15 21 27 17 10 16			20 29 41 47 40 44	7 - - - -	5 7 4 3 3		5 7 7 	- - 	4 7 5 	··· ···	5.3 5.4	14100		2	···-	 			-		 	1 	

BLOCK STATISTICS

Blocks Within		Perc	ent of to	atal popu	lation	Yea	r-round h	iousing u	nits							Occupie	ed housin	g units]
								Units	in	Owner						Renter			1.01 or more persons per room					
Within Census Tracts	Total popu- la- tion	Ne- gro	In g rou p quar- ters	Un- der 18 years	62 γeors and over	Total	Lack- ing some or all plumb- ing facili- ties	One- unit struc- tures	Struc- tures of 10 or more units	Total	Lack- ing some or all plumb- ing facili- ties	Aver- oge num- ber of rooms	Aver- oge value (dol- lars)	Per- cent Negro	Total	Lack- ing some or all plumb- ing facili- ties	Aver- age num- ber of rooms	Aver- age con- tract rent (dol- lars)	Per- cent Negro	Total	With all plumb- ing facili- ties	One- person house- holds	With female head of family	With room- ers, board- ers, or lodg- ers
127# 129# 130 131# 201 202 205 206	60 263 94 74 8 133 8 48 130 70	53		32 41 37 25 38 25 44 30 40	10 10 11 11 13 4 4 4	19 73 26 23 3 41 2 12 46 22	19 1 3 5 1	16 67 26 21 41 12 24 16		10 53 25 14 35 25 15	- 7 1 2 - 	5.1 5.6 5.7 6.4 5.7 4.5 5.0	13900 12700 20800 12200 25200 18900 15600 10900	42 	8 17 1 9 6 20 6	10 5 	4.8 4.9 4.8 4.0 3.4 3.8	116 100 69 69 	41	1 11 1 3 4 3	1 6 - 1 4 3	1 6 	1 10 3 3	
207 208 209 210 213 213 214 215 215 217 218	359 106 31 21 151 12 28 8 264 75			38 45 39 48 42 33 43 50 41 35	7 1 3 - 5 8 7 13 8 9	116 30 9 6 42 5 8 2 85 26	16 6 3 2 7 1 1 -	70 25 7 6 31 5 5 53 18		67 10 6 28 4 6 46 20	6 	4.9 5.6 5.8 5.0 5.2 5.3 4.4 4.3	11200 15900 12200 14100 8400 9500		45 18 3 14 1 1 34 5	9 6 3 6	4.2 4.4 4.5 4.1 4.0	80 64 62 59 57		12 6 1 	9 3 - 1 3 - 1 1 3	14 1 - 4 2 1 9 4	4 1 2 2	3 - - 1 - - - - - - - - - - - - - - - -
220 221 222 223 901 903 # 904 # 905	72 388 2 232 183 13 13 13 365 153 9			32 36 31 46 33 38 33 22	15 6 13 - 6 6 20 11	25 131 80 68 3 7 107 51 3	6 23 7 2 16 5	17 71 27 46 91 41		15 78 65 39 5 80 32	3 7 2 2 5 2 5 2	4.3 4.6 4.3 4.5 7.0 5.6 5.4	8300 14100 10000 8600 16900 18900 		10 53 15 26 2 5 19	3 16 1 2 10 3 	4.3 3.9 4.5 4.2 4.5	61 78 53 77 67 66		4 14 5 2 11 4 	2 7 10 4 8 3	4 16 5 12 7 6	1 10 3 8 5 6	1 - 2 1 -
906# 907	451 218	ī	-	36 40	7 2	141 62	8 2	129 62	-	113 58	3	5.5 5.3	20800 16500	-	21 4	5	4.4	73		8 7	7 6	4	52	2 -